

| Location | Tulsa, Okla. |
|------------|--------------------------|
| Enrollment | 3,919 (Fall 2017) |
| Nickname | Golden Eagles |
| Colors | Navu Blue and Vegas Gold |

| President | Dr. William Wilson |
|---------------------------|--------------------|
| Athletics Director | Mike Carter |
| Athletic Department Phone | 918-495-7151 |
| Ticket Office Phone | 918-495-6000 |

| Athletic Comn | Blake Freeland | |
|---------------|----------------|--------------------|
| Freeland's Em | ail | bfreeland@oru.edu |
| Twitter Info | @ORUMBB/#OR | UMBB / @bfreeland |
| Website | WW' | w.ORUAthletics.com |

| Colors | Navy Blue and Vi | egas Gold Tid |
|-------------------|-------------------------------|-----------------|
| <u>2017-18 SC</u> | HEDULE/RESULTS | |
| DATE | OPPONENT | TIME (CT) |
| <u>Nov. 10</u> | Avila # | W, 86-72 |
| <u>Nov. 13</u> | at Tulsa | L, 71-90 |
| Nov. 16 | at Oklahoma State ^ | L, 48-91 |
| Nov. 20 | vs. Montana ^ | L, 64-69 |
| Nov. 21 | at Pepperdine ^ | L, 76-80 |
| <u>Nov. 24</u> | at Penn State ^ | L, 48-86 |
| <u>Nov. 27</u> | (7-MM) Oakland | L (OT), 86-93 |
| <u>Nov. 29</u> | at Kansas State | L, 68-77 |
| Dec. 2 | at Little Rock | W (20T), 74-66 |
| Dec. 5 | at UNLV | L, 66-92 |
| Dec. 8 | Southern Nazarene | <u>L, 60-68</u> |
| Dec. 10 | (15-MM) Missouri State | W, 73-66 |
| <u>Dec. 16</u> | at (12-MM) Florida Gulf Coast | W, 83-64 |
| <u>Dec. 19</u> | at Arkansas | 7 p.m. |
| Dec. 21 | at Minnesota | 7 p.m. |
| Dec. 30 | Omaha * | 7 p.m. |
| Jan. 4 | Fort Wayne * | 7 p.m. |
| Jan. 6 | Western Illinois * | 7 p.m. |
| <u>Jan. 11</u> | at South Dakota State * | 7 p.m. |
| <u>Jan. 13</u> | at North Dakota State * | 2 p.m. |
| <u>Jan. 17</u> | at South Dakota * | 7 p.m. |
| <u>Jan. 20</u> | Denver * % | 7 p.m. |
| Jan. 23 | East Texas Baptist | 7 p.m. |
| <u>Jan. 27</u> | Nebraska Christian | 4 p.m. |
| Feb. 1 | at Fort Wayne * | 6 p.m. |
| Feb. 3 | at Western Illinois * | 2 p.m. |
| Feb. 8 | North Dakota State * | 7 p.m. |
| Feb. 10 | South Dakota State * | 7 p.m. |
| Feb. 14 | South Dakota * | 7 p.m. |
| <u>Feb. 18</u> | at Denver * | 2 p.m. |
| Feb. 22 | at Omaha * | 7 p.m. |
| Mar. 3-6 | Summit League Championsh | ip |
| | | |

- Homecoming

^ - Legends Classic

* - Summit League Game Home Games in **Bold**

%-Hall of Fame Weekend

Times listed are Central and subject to change

| 回路数据回 | |
|-------|--|
| | |
| | |
| 回線機械 | |

TEAM INFORMATION

for additional information on the ORU MBB team



ORU ONLINE

ORUAthletics.com for stats, game recaps, xtDayNumbers InfoGraphics and more



ORU SPORTS NETWORK ON ESPN3

Five of ORU's home games and at least nine games this season will be broadcast on ESPN3.

ORAL ROBERTS GOLDEN EAGLES 4-9 (0-0 Summit League Record Streak Ranking (AP/Coaches) Ranking (Mid-Major) NCAA RPI

| ague) | Head Coach | Paul Mills |
|-------|-------------------------------------|--------------------|
| 2 W | Record at ORU | 4-9 (First Season) |
| / | Career Record | Same |
| | Department Twitter | @ORUAthletics |
| 190 | Department Twitter MBB Twitter @OR | UMBB / # ORUMBB |
| | l | |

December 19, 2017 | 7 p.m. | Fayetteville, Ark. | Bud Walton Arena (19,200)

ARKANSAS RAZORBACKS

| Record | 8-2 |
|----------------------|---------|
| Streak | 3 W |
| Ranking (AP/Coaches) | RV / RV |
| NCAA RPI | 10 |
| | |

| • | | | |
|---|----------------|-------|---------------------------|
| 2 | Head Coach | | Mike Anderson |
| V | Record at Ark. | 136-7 | <u>6 (Seventh Season)</u> |
| / | Career Record | 246 | i-174 (16th Season) |
|) | Department Tw | itter | @ArkRazorbacks |
| | MBB Twitter | | @RazorbackMBB |

- ORU and Arkansas have met 11 times leading into Tuesday's contest, with the Razorbacks holding a 9-2 advantage in the series. Both of ORU's wins came at home, in 1996 and
- After passing the 1,000 point mark for his career, Albert Owens is now trying to become the next member of the 1,000-point, 500-rebound club. Owens currently has 462 career rebounds. 15 other players have reached both benchmarks during their ORU careers. Korey Billbury (2012-15) was the most recent to do so.
- Sophomore Emmanuel Nzekwesi earned his first career Summit League Player of the Week honor on December 18, after scoring 24 points and pulling down 11 rebounds in ORU's win over Florida Gulf Coast. This year, Nzekwesi was also named to the All-Tournament team for the Malibu Subregional of the 2017 Legends Classic.
- Entering the 2017-18 season, senior center Albert Owens was picked as a preseason first team All-Summit League selection while sophomore forward Emmanuel Nzekwesi earned preseason second team honors. Additionally, Blue Ribbon Sports tabbed sophomore guard Sam Kearns as The Summit League's Preseason Newcomer of the

| 4 | | | - DA | | |
|--------------------------|------|-----------|--------|--|--|
| | 69.5 | PPG | 88.1 💠 | | |
| | 78.0 | Opp. PPG | 74.0 🗲 | | |
| | .424 | FG % | .497 💠 | | |
| | .474 | FG % Def. | .417 🗲 | | |
| | .341 | 3FG % | .397 💠 | | |
| | .642 | FT% | .703 💠 | | |
| → | 36.1 | RPG | 35.7 | | |
| | -1.3 | +/- Reb. | +0.3 💠 | | |
| | 14.3 | APG | 16.6 💠 | | |
| | 13.7 | TPG | 10.7 🗲 | | |
| | 6.0 | SPG | 6.5 🗲 | | |
| | 3.5 | BPG | 5.2 💠 | | |
| *-Based on Previous Game | | | | | |

ORAL ROBERTS PROBABLE STARTERS *

| NO. | NAME | POS. | HT. | YR. | HOMETOWN |
|-----|----------------------|---------|--------|------|--------------|
| 24 | R.J. Fuqua | G | 5-11 | Fr. | Tulsa, Okla. |
| | Career high 15 point | s at Li | ttle R | lock | |

10 Sam Kearns G 6-0 So. San Antonio, Texas ORU career high 21 points at K-State

| | | | 1 | | |
|----|---------------|--------|--------|--------|-----------------------|
| 23 | Emmanuel N | zekwes | i F | 6-8 | So.Trophy Club, Texas |
| | 24 points, 11 | rebour | nds at | Florid | da Gulf Coast |

25 Javan White 6-10 R-So. Ames, Iowa Five double-doubles in the last six games

52 Chris Miller 6-8 So. Made first start of the season vs. Missouri State

| 01 | HER RETURNER | S ANI |) NEW | COMERS |
|----|----------------|-------|-------|--------|
| 2 | Austin Ruder | G | 6-3 | Sr. |
| 3 | Jontray Harris | G | 6-4 | R-Jr. |

| 2 Austin Ruder | G | 6-3 Sr. | Nixa, Mo. | 32 Kellen Manek | F | 6-7 | R-Fr. Harrah, Okla. |
|-------------------|---|-----------|---------------|-----------------|---|-----|---------------------------|
| 3 Jontray Harris | G | 6-4 R-Jr. | Austin, Texas | 33 Emir Ahmedic | F | 6-8 | Fr.Bosnia and Herzegovina |
| 20 Spencer Sutton | G | 6-4 R-Fr. | Tulsa, Okla. | 44 Albert Owens | С | 6-9 | Sr. Cedar Hill, Texas |

MEDIA INFORMATION

There are a number of ways to keep up with the Oral Roberts men's basketball team. All regular season games can be heard on the radio on "The Franchise" at 107.9 FM and 1270 AM. Free audio will also be available on www.ORUAthletics. com. Select home games will be broadcast live on ESPN3 and are also available on the go through the WatchESPN app, while the others will be broadcast for FREE at ORUAthletics. com. Finally, updates can be found on Twitter by following @ORUAthletics, @ORUMBB, @bfreeland or the hashtag #ORUMBB.

INTERVIEW PROCEDURES

During the week: Head Coach Paul Mills and players will be available for interviews up to 30 minutes prior to practice each day with advance notice. Contact the ORU Athletic Communications Department to arrange interviews and verify practice times.

After the game: Players and coaches will be available in the media room after a 10-minute cool-down period. For specific interview requests, please contact a member of the ORU Athletic Communications staff. At home games, members of the opposing team will **NOT** be taken to the media room unless otherwise specified. All requests for opposing coaches and players should go through the visiting SID.

QUICK FACTS (PRIOR TO THE 2017-18 SEASON)

FIRST YEAR OF BASKETBALL: 1965-66

OVERALL ALL-TIME RECORD: 907-641 (.586) (52 years) **NCAA TOURNAMENT APPEARANCES (REC):** 5 (2-5)

LAST NCAA TOURNAMENT:

2008 First Round (L, 82-63 vs. Pittsburgh)
2016-17 RECORD: 8-22 (7-6 H; 1-13 A; 0-3 N)

2016-17 SUMMIT LEAGUE RECORD/FINISH: 4-12/9th

2016-17 POST-SEASON: N/A
FINAL RANKING LAST YEAR: N/A
STARTERS RETURNING/LOST: 2/3
LETTERMEN RETURNING/LOST: 4/8

RETURNING REDSHIRTS: 3

NEWCOMERS: 6

ORU ATHLETIC COMMUNICATIONS

ASSOCIATE A.D.-ATHLETIC COMM./MBB: Blake Freeland

FREELAND'S PHONE: 918-495-7181

EMAIL:bfreeland@oru.edu

DIR.-ATHLETIC COMMUNICATIONS: Scott Slarks

SLARKS' PHONE: 918-495-6646

EMAIL: sslarks@oru.edu

ASST. DIR.-ATHLETIC COMMUNICATIONS: Jarrett Hardwick

HARDWICK'S PHONE: 918-495-7094

EMAIL: jhardwick@oru.edu


VOICE OF THE GOLDEN EAGLES: Adam Hildebrandt STUDENT ASSISTANTS: Jensen Cooper, Frida Cornelio-Ramos, Allan Guerrero, Jared Jones, Gabrielle Roesler, Ilana Silva, Sydney Stoever, Sarah Valcarcel, Darrell Walker

MEDIA RELATIONS FAX: 918-495-7142

WEBSITE: ORUAthletics.com

 $\textbf{MAILING ADDRESS:}\ 7777\ \mathsf{S.}\ \mathsf{Lewis}\ \mathsf{Ave}.$

Tulsa, OK 74171



PRESEASON HONORS ALBERT OWENS

Summit League

Preseason All-League First Team

Lindu's Sports

Preseason All-League Second Team

Athlon Sports

Preseason All-League Second Team

EMMANUEL NZEKWESI

Summit League

Preseason All-League Second Team

Athlon Sports

Preseason All-League Second Team

SAM KEARNS

Blue Ribbon Sports

Preseason Newcomer of the Year

STATISTICAL TRENDS, WINS AND LOSSES (2017-18)

| WINS (4 GMS) | , | LOSSES (9 GMS) |
|--------------|----------------------|----------------|
| 79.0 | Scoring Average | 65.2 |
| 67.0 | Opp. Scoring Average | 82.9 |
| .488 | FG Percent | .395 |
| .419 | FG Percent Defense | .499 |
| .324 | 3FG Percent | .348 |
| 12.5 | FT Made/Game | 11.8 |
| +9.8 | Rebounding Margin | -6.2 |
| 16.5 | Assists/Game | 13.3 |
| 13.8 | Turnovers/Game | 13.7 |
| 7.0 | Steals/Game | 5.6 |
| 3.8 | Blocks/Game | 3.3 |

SUMMIT LEAGUE STANDINGS (BASED ON PRESEASON POLL)



| | 2017-18 | 2016-17 |
|--------------------|---------|-------------|
| TEAM | OVERALL | CONFERENCE |
| South Dakota State | 9-5 | 8-8 |
| South Dakota | 11-3 | 12-4 |
| North Dakota State | 5-5 | <u>11-5</u> |
| Fort Wayne | 7-5 | 8-8 |
| Denver | 5-7 | 8-8 |
| <u>Omaha</u> | 3-10 | 9-7 |
| Oral Roberts | 4-9 | 4-12 |
| Western Illinois | 7-2 | <u>5-11</u> |

THIS WEEK'S SUMMIT LEAGUE SCHEDULE

| Dec. 19 | Western Illinois | at Eastern Illinois | TBA | Dec. 21 | North Dakota State | at UNC Wilmington | 6:00 p.m. |
|---------|------------------|-----------------------|-----------|---------|--------------------|-------------------|-----------|
| Dec. 19 | Oral Roberts | at Arkansas | 7:00 p.m. | Dec. 21 | Oral Roberts | at Minnesota | 7:00 p.m. |
| Dec. 19 | Drake | at South Dakota State | 7:00 p.m. | Dec. 21 | Montana St. | at Omaha | 7:00 p.m. |
| Dec. 19 | South Dakota | at UCLA | 8:00 p.m. | Dec. 21 | Northland | at South Dakota | 7:30 p.m. |
| Dec. 21 | Western Illinois | at Butler | TBA | Dec. 22 | Fort Wayne | at TBD | TBA |
| Dec. 21 | Fort Wayne | at Liberty | 11:00 AM | Dec. 22 | North Dakota State | at TBD | TBA |

NEXT ON THE SCHEDULE



at Minnesota • Dec. 21 Minneapolis, Minn. • 7 p.m.



Omaha • Dec. 30 Mabee Center • 7 p.m.



Fort Wayne • Jan. 4 Mabee Center • 7 p.m.

Last Time Out

The Basics

Score: Oral Roberts 83 - Florida Gulf Coast 64

Record: ORU (4-9) – FGCU (7-5) **Location:** Fort Myers, Fla. (Alico Arena)

FORT MYERS, Fla. – The Oral Roberts men's basketball team made a statement on the road Saturday night as the Golden Eagles top pulled away from No. 12 (MM) Florida Gulf Coast to with 83-64 and earn its second straight victory over a ranked mid-major program.

ORU held FGCU to less than 70 points for the first time this season, snapping a streak of 11-straight games to start the year, the second longest streak in school history. The Golden Eagles dominated the boards 40-20 against a team that is 25th in the nation in rebounding and 34th in rebounding margin.

The Golden Eagles got career scoring performances from Javan White (25) and Emmanuel Nzekwesi (24), with the duo each notching a double-double with 11 rebounds apiece. The duo combined for 22 rebounds, out-rebounding the entire FGCU team (20).

Brandon Goodwin led the FGCU offense with 20 points to lead a trio of double figure scorers. In his first game with the Eagles, Michael Gilmore added 10 points and a team high four rebounds.

Turning Point

ORU's lead was trimmed to four (55-51) with 13:02 to play before ORU mounted an 8-0 run. The Golden Eagles withstood a couple more FGCU spurts before pulling away for good at the five minute mark with a 7-0 run to push it from an eight point game to a 15 point advantage.

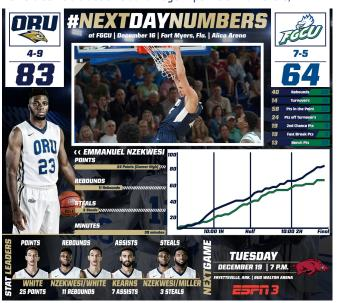
Individual Leaders

Oral Roberts: White led ORU in scoring with 25 points, while matching Nzekwesi with 11 rebounds each. Kearns had seven assists and Nzekwesi and Miller each recorded three steals.

Florida Gulf Coast: Goodwin hit three 3-pointers and scored 20 points to lead FGCU. Zach Johnson had eight assists and three steals. Gilmore was the leading rebounder with four.

Inside the Box Score

- ORU out-rebounded FGCU 40-20, including 17 offensive rebounds. The dominance around the basket extended to the scoring column as ORU out-scored FGCU 58-22 in the paint and 19-9 in second chance points.
- ORU also held a decisive advantage in points off turnovers, 24-12.





Official Basketball Box Score -- Game Totals -- Final Statistics

ORU vs FGCU 12/16/17 8:15 PM at Alico Arena (Fort Myers, FL)



ORU 83 • 4-9

| | | | Total | 3-Ptr | | Rel | boun | ıds ˌ | | | | | | | |
|----|--------------------|---|--------|--------|--------|-----|------|-------|----|----|----|----|-----|-----|-----|
| ## | Player | | FG-FGA | FG-FGA | FT-FTA | Off | Def | Tot | PF | TP | Α | TO | Blk | Stl | Min |
| 23 | Nzekwesi, Emmanuel | f | 9-13 | 0-2 | 6-6 | 4 | 7 | 11 | 2 | 24 | 4 | 4 | 0 | 3 | 39 |
| 25 | White, Javan | f | 11-14 | 0-1 | 3-5 | 5 | 6 | 11 | 0 | 25 | 0 | 2 | 0 | 0 | 38 |
| 52 | Miller, Chris | f | 2-5 | 0-0 | 0-0 | 2 | 3 | 5 | 4 | 4 | 1 | 3 | 0 | 3 | 19 |
| 10 | Kearns, Sam | g | 2-8 | 1-6 | 2-2 | 0 | 1 | 1 | 1 | 7 | 7 | 4 | 0 | 0 | 37 |
| 24 | Fuqua, R.J. | g | 4-7 | 2-3 | 0-0 | 0 | 1 | 1 | 5 | 10 | 4 | 0 | 1 | 0 | 22 |
| 03 | Harris, Jontray | | 1-3 | 0-1 | 0-0 | 0 | 2 | 2 | 1 | 2 | 2 | 1 | 0 | 2 | 22 |
| 20 | Sutton, Spencer | | 1-1 | 1-1 | 0-0 | 0 | 0 | 0 | 0 | 3 | 0 | 0 | 0 | 0 | 3 |
| 44 | Owens, Albert | | 4-12 | 0-0 | 0-0 | 1 | 2 | 3 | 0 | 8 | 0 | 0 | 1 | 2 | 20 |
| | Team | | | | | 5 | 1 | 6 | | | | | | | |
| | Totals | | 34-63 | 4-14 | 11-13 | 17 | 23 | 40 | 13 | 83 | 18 | 14 | 2 | 10 | 200 |

FG % 1st Half: 17-32 53.1% 2nd half: 17-31 54.8% Game: 34-63 54.0% 3FG % 1st Half: 2-9 22.2% 2nd half: 2-5 40.0% Game: 4-14 28.6% FT % 1st Half: 6-6 100.0 2nd half: 5-7 71.4% Game: 11-13 84.6%

FGCU 64 • 7-5

| | | | Total | 3-Ptr | | . Ket | oun | ias į | | | | | | | |
|----|---------------------|---|--------|--------|--------|-------|-----|-------|----|----|----|----|-----|-----|-----|
| ## | Player | | FG-FGA | FG-FGA | FT-FTA | Off | Def | Tot | PF | TP | Α | TO | Blk | Stl | Min |
| 24 | GILMORE, Michael | f | 4-9 | 0-1 | 2-3 | 0 | 4 | 4 | 3 | 10 | 2 | 0 | 0 | 1 | 27 |
| 32 | SIMMONS, Antravious | f | 3-4 | 0-0 | 0-0 | 3 | 2 | 5 | 3 | 6 | 1 | 0 | 0 | 1 | 25 |
| 05 | JOHNSON, Zach | g | 1-3 | 1-2 | 0-0 | 1 | 0 | 1 | 0 | 3 | 8 | 4 | 0 | 3 | 29 |
| 11 | TERRELL, Christian | g | 5-12 | 4-7 | 0-0 | 2 | 0 | 2 | 1 | 14 | 2 | 3 | 1 | 0 | 34 |
| 31 | MERCURIUS, Dinero | g | 2-7 | 2-7 | 0-0 | 0 | 0 | 0 | 2 | 6 | 0 | 1 | 0 | 0 | 21 |
| 00 | GOODWIN, Brandon | | 7-12 | 3-6 | 3-3 | 0 | 1 | 1 | 0 | 20 | 5 | 6 | 0 | 1 | 30 |
| 02 | KO, Joshua | | 0-0 | 0-0 | 0-0 | 0 | 0 | 0 | 0 | 0 | 0 | 0 | 0 | 0 | 0+ |
| 03 | ROGERS, Darnell | | 1-2 | 1-2 | 0-0 | 0 | 0 | 0 | 0 | 3 | 0 | 0 | 0 | 0 | 6 |
| 13 | SCOTT Jr, RaySean | | 1-3 | 0-0 | 0-0 | 0 | 2 | 2 | 3 | 2 | 0 | 0 | 0 | 0 | 11 |
| 15 | DOYLE, Ricky | | 0-1 | 0-0 | 0-0 | 0 | 0 | 0 | 2 | 0 | 0 | 2 | 1 | 0 | 9 |
| 20 | McADOO, Ryan | | 0-1 | 0-0 | 0-0 | 0 | 1 | 1 | 0 | 0 | 0 | 0 | 0 | 0 | 2 |
| 21 | ERNST, Brady | | 0-0 | 0-0 | 0-2 | 0 | 0 | 0 | 0 | 0 | 0 | 0 | 0 | 0 | 4 |
| 33 | MAHONEY, Dolan | | 0-0 | 0-0 | 0-0 | 0 | 0 | 0 | 0 | 0 | 0 | 0 | 0 | 0 | 2 |
| | Team | | | | | 2 | 2 | 4 | 1 | | | | | | |
| | Totals | | 24-54 | 11-25 | 5-8 | 8 | 12 | 20 | 15 | 64 | 18 | 16 | 2 | 6 | 200 |
| | | | | | | | | | | | | | | | |

FG % 1st Half: 14-29 48.3% 2nd half: 10-25 40.0% Game: 24-54 44.4% 3FG % 1st Half: 6-12 50.0% 2nd half: 5-13 38.5% Game: 11-25 44.0% FT % 1st Half: 1-1 100.0 2nd half: 4-7 57.1% Game: 5-8 62.5%

FT % 1st Half: 1-1 100.0 2nd half: 4-7 57.1% Game: 5-8 62.5% Officials: Jeff Pon (R), Christopher Ford, Ken Washington Technical fouls: ORU-None. FGCU-TEAM.

Attendance: 3316 FGCU Ranked #12 In CollegeInsider.com Mid-Major Poll

| Score by periods | 1st | 2nd | Total |
|------------------|-----|-----|-------|
| ORU | 42 | 41 | 83 |
| FGCU | 35 | 29 | 64 |

Last FG - ORU 2nd-00:42, FGCU 2nd-02:11. Largest lead - ORU by 20 2nd-02:26, FGCU by 3 1st-19:01. ORU led for 34:43. FGCU led for 04:18. Game was tied for 00:59. Paint T/O Chance Break Bench 58 24 19 19 13 22 12 9 5 25

Score tied - 0 times. Lead changed - 3 times.

Tweet of the Game



Brad Newitt @BNewitt · Dec 16

Really nice win for Oral Roberts. They are starting to gain some traction after a rough start to the season.



ORU Basketball @ORUMBB

FINAL from Dunk City. Golden Eagles with a statement on the road against Florida Gulf Coast. #ORUMBB #ORURiseUp

FGCII

- The Golden Eagles shot 54 percent (34-63) from the field, despite going 4-14 (29 percent) from 3-point range. ORU shot 85 percent (11-13) from the free throw line.
- FGCU shot 44 percent (24-54) from the field and 44 percent (11-25) from 3-point range. The Eagles were 5-8 (62 percent) from the free throw line.

News and Notes

- With his block in the first half, Owens moved into a tie with Rocky Walls (1994-98) for sixth all-time at ORU with 127 career blocks.
- ORU's +20 on the boards was the largest rebounding margin of the season and the largest since out-rebounding John Brown by 22 (60-38) on December 9, 2015.
- ORU matched its season high with 18 assists in the game.
- In addition to Nzekwesi and White's career scoring efforts, Chris Miller recorded a career best three steals.

HOME SWEET HOME

Since the start of the 2004-05 season, ORU is 134-37 (.801) at home and an amazing 90-21 (.810) in conference play in that time. During that stretch, the Golden Eagles have at least 10 wins in eight of the 12 years, including a 15-0 regular season mark in 2011-12.



| | OPPONENT | TIME LEADING | TIME TRAILING | TIME TIED |
|---|--------------------|--------------|---------------|-----------|
| | Avila | 39:03 | 0:00 | 0:57 |
| | Oakland | 2:58 | 36:38 | 5:24 |
| ` | Southern Nazarene | · 4:14 | 30:24 | 5:22 |
| | Missouri State | 16:36 | 19:11 | 4:13 |
| | Omaha | | | |
| | Fort Wayne | | | |
| | Western Illinois | | | |
| 1 | Denver | | | |
| | East Texas Baptist | | | |
| | Nebraska Christian | | | |
| | North Dakota State | | | |
| | South Dakota State | ! | | |
| | South Dakota | | | |
| | | | | |

TAKING ON THE BEST

ORU will play 12 games against nine different opponents who competed in the 2017 postseason. Included in that number are; six NCAA teams, two NIT teams and a CIT team.

| ORU vs. 2 | :017 POST | SEAS | ON TEAM | S | | | |
|----------------|-------------|---------|---------------|---------------------|----------|---------|-------------|
| TEAM | 2017 TOURN. | DATE | TIME/RESULT | TEAM 201 | 7 TOURN. | DATE | TIME/RESULT |
| at Oklahoma St | . NCAA | Nov. 16 | L, 48-91 | at South Dakota St. | NCAA | Jan. 11 | |
| <u>Oakland</u> | NIT | Nov. 27 | L (OT), 86-93 | at South Dakota | NIT | Jan. 17 | |
| at Kansas St. | NCAA | Nov. 29 | L, 68-77 | at Fort Wayne | CIT | Feb. 1 | |
| at FGCU | NCAA | Dec. 16 | W, 83-64 | South Dakota St. | NCAA | Feb. 10 | |
| at Arkansas | NCAA | Dec. 16 | | South Dakota | NIT | Feb. 14 | |
| at Minnesota | NCAA | Dec. 21 | | | | | |
| Fort Wayne | CIT | Jan. 4 | | | | | |

BALANCED ATTACK

| GAME | LEADING SCORER | 2ND SCORER |
|-----------------------|----------------|----------------------|
| Avila | Owens - 23 | Ruder - 15 |
| at Tulsa | Nzekwesi - 18 | Ruder - 13 |
| at Oklahoma State | Owens - 16 | Nzekwesi - 8 |
| vs. Montana | Ruder - 19 | Kearns - 10 |
| at Pepperdine | Nzekwesi - 17 | Owens - 16 |
| at Penn State | Nzekwesi - 11 | Harris - 9 |
| Oakland | Owens - 33 | Ruder - 20 |
| at Kansas State | Kearns - 21 | White - 14 |
| at Little Rock | Owens - 19 | White - 18 |
| at UNLV | White - 24 | Kearns/Nzekwesi - 10 |
| Southern Nazarene | Owens - 14 | White - 11 |
| Missouri State | Nzekwesi - 17 | White - 14 |
| at Florida Gulf Coast | White - 25 | Nzekwesi - 24 |
| at Arkansas | | |
| at Minnesota | | |
| <u>Omaha</u> | | |
| Fort Wayne | | |
| Western Illinois | | |
| at South Dakota St. | | |
| at North Dakota St. | | |
| at South Dakota | | |
| Denver | | |
| East Texas Baptist | | |
| Nebraska Christian | | |
| at Fort Wayne | | |
| at Western Illinois | | |
| North Dakota St. | | |
| South Dakota St. | | |
| South Dakota | | |
| at Denver | | |
| at Omaha | | |
| @ORUMBB / #ORUMBB —— | | |

COACHING STAFF

PAUL MILLS Texas A&M / 1996 4-9 / First Season



> VETERAN COACH

Although ORU is Mills' first NCAA head coaching job, Mills has been in the Division I ranks since 2002 when he joined Rice as the director of operations. For the past 14 years, Mills served on the staff of Scott Drew at Baylor.

> POSTSEASON EXPERIENCE

Mills and the Baylor Bears made nine postseason appearances during his 14 years on staff, including seven NCAA Tournaments. Baylor made the Elite Eight twice and made two additional appearences in the Sweet 16. The Bears were the 2008-09 NIT runner-up and the 2012-13 NIT champions.

RODNEY PERRY

Missouri State/2002 Associate Head Coach Second Season



TALVIN HESTER

Texas Wesleyan/2003 Assistant Coach First Season



SAM PATTERSON

Baylor/2008 Assistant Coach First Season



STEVE UPSHAW

Northeastern State/1992 Director of Operations 16th Season



IAIN LAYMON

Indiana/2017 GA/Video Coordinator First Season



FREDDIE ZAMORA

Ohio Christian/2016 Graduate Assistant First Season



| SITUATIONAL RECORDS | |
|-------------------------------------|-------------|
| | |
| ORU'S RECORD WHEN | |
| Leading at Halftime | <u>3-1</u> |
| Trailing at Halftime | 1-8 |
| <u>Tied at Halftime</u> | 0-0 |
| More Field Goals than opp. | 2-1 |
| Fewer Field Goals than opp. | 1-7 |
| More 3-pointers than opp. | 2-2 |
| Fewer 3-pointers than opp. | 2-5 |
| More Free Throws Made than opp. | 4-2 |
| Fewer Free Throws Made than opp. | 0-7 |
| More Free Throw Attempts than opp. | 4-2 |
| Fewer Free Throw Attempts than opp. | 0-7 |
| More Rebounds than opp. | 3-1 |
| Fewer Rebounds than opp. | 1-8 |
| More Assists than opp. | 1-2 |
| Fewer Assists than opp. | 0-7 |
| More Steals than opp. | 2-3 |
| Fewer Steals than opp. | <u>1-6</u> |
| More Turnovers than opp. | <u>1-6</u> |
| Fewer Turnovers than opp. | 3-2 |
| More Blocked Shots than opp. | 2-2 |
| Fewer Blocked Shots than opp. | 1-7 |
| <u>Home</u> | 2-2 |
| Away | <u> 2-5</u> |
| Neutral | 0-2 |
| Overtime | 1-1 |
| Leading with 3:00 to play | 4-0 |
| | |
| GAMES DECIDED BY | |
| 1-5 Points | 0-2 |
| 6-10 Points | 2-3 |
| 11-19 | 2-1 |
| 20+ points | 0-3 |
| | |

| GAME ORU-OPP DIFF SCORER Avila 23-36 -13 White-9 at Tulsa 14-21 -7 White-10 at Oklahoma State 11-51 -40 Miller-6 vs. Montana 15-15 0 Ahmedic-6 ws. Pepperdine 7-24 -17 Fuqua-5 at Penn State 21-41 -20 Harris-9 Qakland 7-11 -4 Miller-4 at Kansas State 9-19 -10 Harris-3 at Little Rock 3-15 -12 Harris-3 at Little Rock 3-15 -12 Harris-3 at UNLV 10-26 -16 Harris-3 Miller-4 Southern Nazarene 11-16 -5 Miller-6 Missouri State 10-17 -7 Ahmedic-5 at Florida Gulf Coast 13-25 -12 Owens-8 at Arkansas -14 Air Perri Wayne at South Dakota St. -2 Owens-8 at South Dakota St. <td< th=""><th>ORU BENCH PROD</th><th>UCTION</th><th></th><th></th></td<> | ORU BENCH PROD | UCTION | | |
|---|---------------------|----------|------|-----------|
| Avila 23-36 -13 White-9 at Tulsa 14-21 -7 White-10 at Oklahoma State 11-51 -40 Miller-6 vs. Montana 15-15 0 Ahmedic-6 Miller-6 vs. Pepperdine 7-24 -17 Fuqua-5 at Penn State 21-41 -20 Harris-9 Oakland 7-11 -4 Miller-4 at Kansas State 9-19 -10 Harris-7 at Little Rock 3-15 -12 Harris-3 at UNLV 10-26 -16 Harris-4 Miller-4 Miller-4 Miller-4 Miller-4 Miller-4 Miller-5 Missouri State 10-17 -7 Ahmedic-5 Harris-5 at Florida Gulf Coast 13-25 -12 Owens-8 at Arkansas at Minnesota Omaha Fort Wayne Western Illinois at South Dakota St. at South Dakota St. at South Dakota St. | | | | TOP BENCH |
| at Tulsa 14-21 -7 White-10 at Oklahoma State 11-51 -40 Miller-6 vs. Montana 15-15 0 Ahmedic-6 ws. Pepperdine 7-24 -17 Fuqua-5 at Penn State 21-41 -20 Harris-9 Oakland 7-11 -4 Miller-4 at Kansas State 9-19 -10 Harris-7 at Little Rock 3-15 -12 Harris-3 at UNLV 10-26 -16 Harris-4 Miller-4 Miller-4 Miller-4 Southern Nazarene 11-16 -5 Miller-6 Missouri State 10-17 -7 Ahmedic-5 Harris-5 at Florida Gulf Coast 13-25 -12 Owens-8 at Arkansas at Minnesota Omens-8 at Arkansas at Minnesota -12 Owens-8 at Arkansas at North Dakota St. -12 Owens-8 at North Dakota St. -12 Owens-8 -12 Owens-8 | GAME | ORU-OPP | DIFF | SCORER |
| at Oklahoma State 11-51 -40 Miller-6 vs. Montana 15-15 0 Ahmedic-6 | <u>Avila</u> | 23-36 | -13 | White-9 |
| vs. Montana 15-15 | at Tulsa | 14-21 | -7 | White-10 |
| Miller-6 vs. Pepperdine 7-24 -17 Fuqua-5 at Penn State 21-41 -20 Harris-9 Oakland 7-11 -4 Miller-4 at Kansas State 9-19 -10 Harris-7 at Little Rock 3-15 -12 Harris-3 at UNLV 10-26 -16 Harris-4 — Miller-4 Southern Nazarene 11-16 -5 Miller-6 Missouri State 10-17 -7 Ahmedic-5 Harris-5 at Florida Gulf Coast 13-25 -12 Owens-8 at Arkansas at Minnesota Omaha Fort Wayne Western Illinois at South Dakota St. at South Dakota Denver East Texas Baptist Nebraska Christian at Fort Wayne at Western Illinois North Dakota St. South Dakota St. | at Oklahoma State | 11-51 | -40 | Miller-6 |
| vs. Pepperdine 7-24 -17 Fuqua-5 at Penn State 21-41 -20 Harris-9 Oakland 7-11 -4 Miller-4 at Kansas State 9-19 -10 Harris-7 at Little Rock 3-15 -12 Harris-3 at UNLV 10-26 -16 Harris-4 Miller-4 Miller-4 Miller-6 Missouri State 10-17 -7 Ahmedic-5 Harris-5 At Florida Gulf Coast 13-25 -12 Owens-8 at Arkansas at Minnesota All South Dakota St. at South Dakota St. All South Dakota St. at South Dakota St. All South Dakota St. South Dakota St. All South Dakota St. South Dakota St. All South Dakota St | vs. Montana | 15-15 | 0 | Ahmedic-6 |
| at Penn State 21-41 -20 Harris-9 Oakland 7-11 -4 Miller-4 at Kansas State 9-19 -10 Harris-7 at Little Rock 3-15 -12 Harris-3 at UNLV 10-26 -16 Harris-4 Miller-4 Southern Nazarene 11-16 -5 Miller-6 Missouri State 10-17 -7 Ahmedic-5 Harris-5 at Florida Gulf Coast 13-25 -12 Owens-8 at Arkansas at Minnesota Omaha Fort Wayne Western Illinois at South Dakota St. at South Dakota Denver East Texas Baptist Nebraska Christian at Fort Wayne at Western Illinois North Dakota St. South Dakota St. | | | | Miller-6 |
| Dakland 7-11 -4 Miller-4 at Kansas State 9-19 -10 Harris-7 at Little Rock 3-15 -12 Harris-3 at UNLV 10-26 -16 Harris-4 Miller-4 Miller-6 Miller-6 Missouri State 10-17 -7 Ahmedic-5 Harris-5 at Florida Gulf Coast 13-25 -12 Owens-8 at Arkansas at Minnesota Omaha | vs. Pepperdine | 7-24 | -17 | Fuqua-5 |
| at Kansas State 9-19 -10 Harris-7 at Little Rock 3-15 -12 Harris-3 at UNLV 10-26 -16 Harris-4 Miller-4 Miller-4 Southern Nazarene 11-16 -5 Miller-6 Missouri State 10-17 -7 Ahmedic-5 Harris-5 at Florida Gulf Coast 13-25 -12 Owens-8 at Arkansas at Minnesota Omaha Fort Wayne Western Illinois at South Dakota St. at South Dakota St. at South Dakota Denver East Texas Baptist Nebraska Christian at Fort Wayne at Western Illinois North Dakota St. South Dakota St. South Dakota St. South Dakota St. South Dakota St. | at Penn State | 21-41 | -20 | Harris-9 |
| at Little Rock 3-15 -12 Harris-3 at UNLV 10-26 -16 Harris-4 Miller-4 Southern Nazarene 11-16 -5 Miller-6 Missouri State 10-17 -7 Ahmedic-5 Harris-5 at Florida Gulf Coast 13-25 -12 Owens-8 at Arkansas at Minnesota Omaha Fort Wayne Western Illinois at South Dakota St. at North Dakota St. at South Dakota Denver East Texas Baptist Nebraska Christian at Fort Wayne at Western Illinois North Dakota St. South Dakota St. | <u>Oakland</u> | 7-11 | -4 | Miller-4 |
| at UNLV 10-26 -16 Harris-4 Southern Nazarene 11-16 -5 Miller-6 Missouri State 10-17 -7 Ahmedic-5 Harris-5 at Florida Gulf Coast 13-25 -12 Owens-8 at Arkansas at Minnesota Omaha Fort Wayne Western Illinois at South Dakota St. at North Dakota St. at South Dakota Denver East Texas Baptist Nebraska Christian at Fort Wayne at Western Illinois North Dakota St. South Dakota St. South Dakota St. South Dakota St. South Dakota St. | - | | | Harris-7 |
| Miller-4 Southern Nazarene 11-16 -5 Miller-6 Missouri State 10-17 -7 Ahmedic-5 Harris-5 at Florida Gulf Coast 13-25 -12 Owens-8 at Arkansas at Minnesota Omaha Fort Wayne Western Illinois at South Dakota St. at North Dakota St. at South Dakota Denver East Texas Baptist Nebraska Christian at Fort Wayne at Western Illinois North Dakota St. South Dakota St. | at Little Rock | 3-15 | -12 | Harris-3 |
| Southern Nazarene 11-16 -5 Miller-6 Missouri State 10-17 -7 Ahmedic-5 Harris-5 at Florida Gulf Coast 13-25 -12 Owens-8 at Arkansas at Minnesota Omaha Fort Wayne Western Illinois at South Dakota St. at North Dakota St. at South Dakota Denver East Texas Baptist Nebraska Christian at Fort Wayne at Western Illinois North Dakota St. South Dakota St. | at UNLV | 10-26 | -16 | Harris-4 |
| Missouri State 10-17 -7 Ahmedic-5 Harris-5 at Florida Gulf Coast 13-25 -12 Owens-8 at Arkansas at Minnesota Omaha Fort Wayne Western Illinois at South Dakota St. at North Dakota St. at South Dakota Denver East Texas Baptist Nebraska Christian at Fort Wayne at Western Illinois North Dakota St. South Dakota St. | | | | Miller-4 |
| at Florida Gulf Coast 13-25 -12 Owens-8 at Arkansas at Minnesota Omaha Fort Wayne Western Illinois at South Dakota St. at North Dakota St. at South Dakota Denver East Texas Baptist Nebraska Christian at Fort Wayne at Western Illinois North Dakota St. South Dakota St. | Southern Nazaren | e 11-16 | -5 | Miller-6 |
| at Florida Gulf Coast 13-25 at Arkansas at Minnesota Omaha Fort Wayne Western Illinois at South Dakota St. at North Dakota St. at South Dakota Denver East Texas Baptist Nebraska Christian at Fort Wayne at Western Illinois North Dakota St. South Dakota St. | Missouri State | 10-17 | -7 | Ahmedic-5 |
| at Arkansas at Minnesota Omaha Fort Wayne Western Illinois at South Dakota St. at North Dakota St. at South Dakota Denver East Texas Baptist Nebraska Christian at Fort Wayne at Western Illinois North Dakota St. South Dakota St. South Dakota St. | | | | Harris-5 |
| at Minnesota Omaha Fort Wayne Western Illinois at South Dakota St. at North Dakota St. at South Dakota Denver East Texas Baptist Nebraska Christian at Fort Wayne at Western Illinois North Dakota St. South Dakota St. South Dakota St. | at Florida Gulf Coa | st 13-25 | -12 | Owens-8 |
| Omaha Fort Wayne Western Illinois at South Dakota St. at North Dakota St. at South Dakota Denver East Texas Baptist Nebraska Christian at Fort Wayne at Western Illinois North Dakota St. South Dakota St. South Dakota St. South Dakota at Denver | at Arkansas | | | |
| Fort Wayne Western Illinois at South Dakota St. at North Dakota St. at South Dakota Denver East Texas Baptist Nebraska Christian at Fort Wayne at Western Illinois North Dakota St. South Dakota St. South Dakota at Denver | at Minnesota | | | |
| Western Illinois at South Dakota St. at North Dakota St. at South Dakota Denver East Texas Baptist Nebraska Christian at Fort Wayne at Western Illinois North Dakota St. South Dakota St. South Dakota at Denver | Omaha | | | |
| at South Dakota St. at North Dakota St. at South Dakota Denver East Texas Baptist Nebraska Christian at Fort Wayne at Western Illinois North Dakota St. South Dakota St. South Dakota at Denver | Fort Wayne | | | |
| at North Dakota St. at South Dakota Denver East Texas Baptist Nebraska Christian at Fort Wayne at Western Illinois North Dakota St. South Dakota St. South Dakota at Denver | Western Illinois | | | |
| at South Dakota Denver East Texas Baptist Nebraska Christian at Fort Wayne at Western Illinois North Dakota St. South Dakota St. South Dakota at Denver | at South Dakota St | t | | |
| Denver East Texas Baptist Nebraska Christian at Fort Wayne at Western Illinois North Dakota St. South Dakota St. South Dakota at Denver | at North Dakota St | | | |
| East Texas Baptist Nebraska Christian at Fort Wayne at Western Illinois North Dakota St. South Dakota St. South Dakota at Denver | at South Dakota | | | |
| Nebraska Christian at Fort Wayne at Western Illinois North Dakota St. South Dakota St. South Dakota at Denver | Denver | | | |
| at Fort Wayne at Western Illinois North Dakota St. South Dakota St. South Dakota at Denver | East Texas Baptist | • | | |
| at Western Illinois North Dakota St. South Dakota St. South Dakota at Denver | Nebraska Christian | 1 | | |
| North Dakota St. South Dakota St. South Dakota at Denver | at Fort Wayne | | | |
| South Dakota St. South Dakota at Denver | at Western Illinois | | | |
| South Dakota at Denver | North Dakota St. | | | |
| at Denver | South Dakota St. | | | |
| | South Dakota | | | |
| at Omaha | at Denver | | | |
| | at Omaha | | | |

| LEADS, DEFICITS | AND MAR | GINS | | |
|--------------------------|------------|-----------|-----------|---------|
| | | | FINAL | BIGGEST |
| GAME I | .ARGEST + | LARGEST - | MARGIN | ORU RUN |
| <u>Avila</u> | 21 | 0 | +14 | 8 |
| at Tulsa | 1 | 20 | -19 | 6 |
| <u>at Oklahoma Stat</u> | <u>e 1</u> | 46 | -43 | 5 |
| vs. Montana | 2 | 14 | -5 | 6 |
| <u>Pepperdine</u> | 15 | 5 | -4 | 8 |
| at Penn State | 0 | 39 | -38 | 4 |
| <u>Oakland</u> | 2 | 11 | <u>-7</u> | 9 |
| at Kansas State | 1 | 14 | -9 | 8 |
| at Little Rock | 11 | 6 | +8 | 7 |
| at UNLV | 5 | 27 | -26 | 6 |
| Southern Nazarei | ne 5 | 13 | -8 | 7 |
| Missouri State | 7 | 11 | +7 | 6 |
| at Florida Gulf Coa | ast 20 | 3 | +19 | 9 |
| at Arkansas | | | | |
| <u>at Minnesota</u> | | | | |
| <u>Omaha</u> | | | | |
| Fort Wayne | | | | |
| Western Illinois | | | | |
| at South Dakota S | it. | | | |
| <u>at North Dakota S</u> | t | | | |
| <u>at South Dakota</u> | | | | |
| <u>Denver</u> | | | | |
| East Texas Baptis | t | | | |
| Nebraska Christia | n | | | |
| at Fort Wayne | | | | |
| at Western Illinois | ; | | | |
| North Dakota St. | | | | |
| South Dakota St. | | | | |
| South Dakota | | | | |
| at Denver | | | | |
| at Omaha | | | | |
| | | | | |
| | | | | |
| | | | | |

SUMMIT LEAGUE PLAYERS OF THE WEEK Week 1 (Nov. 13) Bryson Scott - Fort Wayne Week 2 (Nov. 20) Mike Daum - South Dakota State Week 3 (Nov. 27) Tyson Ward - North Dakota State Week 4 (Dec. 4) Bryson Scott - Fort Wayne Week 5 (Dec. 11) Paul Miller - North Dakota State Week 6 (Dec. 18) Emmanuel Nzekwesi - ORU / Mike Daum - SDSU

| Week 7 (Dec. 25) |
|-------------------|
| Week 8 (Jan. 1) |
| Week 9 (Jan. 8) |
| Week 10 (Jan. 15) |
| Week 11 (Jan. 22) |
| Week 12 (Jan. 29) |

| Week 13 (Feb. 5) | |
|-------------------|--|
| Week 14 (Feb. 12) | |
| Week 15 (Feb. 19) | |
| Week 17 (Feb. 26) | |
| | |



| COLLEG | EINSIDER.COM MID-MAJOR POLL | (DECEMBER 11, 2 | 017) | |
|------------|-----------------------------|-----------------|------|----------|
| RANK | TEAM (1ST PLACE VOTES) | RECORD | PTS | PREV. |
| 1. | Gonzaga (31) | 8-2 | 775 | 1 |
| 2. | Saint Mary's | 8-2 | 738 | 3 |
| 3. | Loyola Chicago | 10-1 | 681 | 9 |
| 4. | Albany | 10-1 | 662 | 6 |
| 5. | BYU | 8-2 | 624 | 7 |
| 6. | Northern Iowa | 8-2 | 571 | 12 |
| 7. | Charleston | 7-2 | 526 | 8 |
| 8. | Towson | 10-1 | 519 | 14 |
| 9. | UT Arlington | 7-3 | 493 | 2 |
| 10. | Louisiana | 7-2 | 474 | 11 |
| <u>11.</u> | Valparaiso | 8-2 | 451 | <u>5</u> |
| 12. | FGCU | 7-4 | 417 | 16 |
| <u>13.</u> | Vermont | 6-4 | 370 | 4 |
| 14. | Northern Kentucky | 7-3 | 340 | 10 |
| <u>15.</u> | Georgia Southern | 7-2 | 291 | 17 |
| <u>16.</u> | Central Michigan | 8-1 | 289 | NR |
| <u>17.</u> | Missouri State | 9-3 | 202 | 15 |
| <u>18.</u> | Furman | 7-3 | 166 | 23 |
| <u>19.</u> | Stephen F. Austin | 9-1 | 165 | NR |
| 20. | UC Davis | 7-2 | 132 | 25 |
| 21. | UC Santa Barbara | 8-2 | 124 | NR |
| 22. | South Dakota State | 8-4 | 116 | 19 |
| 23. | Evansville | 8-2 | 99 | NR |
| 24. | Portland State | 8-2 | 75 | NR |
| 25. | South Dakota | 9-3 | 73 | NR |

| NOTABLI | NOTABLE WINNING STREAKS | | | | | | |
|------------|---------------------------|------------|---------|--|--|--|--|
| WINS | SEASONS | DATES | COACH | | | | |
| 22 | 1971-72 | 12/20-3/18 | Trickey | | | | |
| <u>17*</u> | 1989-90 | 12/16-2/17 | Trickey | | | | |
| <u>15*</u> | 1990-91 | 1/17-3/4 | Trickey | | | | |
| <u>14</u> | 1969-70 | 12/6-1/22 | Trickey | | | | |
| <u>14</u> | 1995-96/1996-97 | 2/6-11/30 | Self | | | | |
| <u>13</u> | 2011-12 | 12/18-2/2 | Sutton | | | | |
| <u>13</u> | 1970-71/1971-72 | 1/22-12/9 | Trickey | | | | |
| 12 | 1972-73 | 12/20-1/29 | Trickey | | | | |
| <u>11</u> | 1975-76 | 1/19-3/1 | Hale | | | | |
| <u>11</u> | 2007-08 | 1/5-2/14 | Sutton | | | | |
| <u>10</u> | 2010-11 | 2/3-3/7 | Sutton | | | | |
| <u>10</u> | 1995-96 | 2/6-3/4 | Self | | | | |
| *-Accomp | olished at the NAIA level | | | | | | |



| A PRINCIPAL OF THE PRIN | | THE RESERVE TO SERVE THE PARTY OF THE PARTY | | |
|--|---------|---|---------|-------|
| RECORD BY | UNIFORM | | | |
| JERSEY | HOME | AWAY | NEUTRAL | TOTAL |
| Blue | 0-0 | 2-5 | 0-2 | 2-7 |
| Gold | 1-0 | 0-0 | 0-0 | 1-0 |
| Gray | 0-0 | 0-0 | 0-0 | 0-0 |
| White | 1-2 | 0-0 | 0-0 | 1-2 |
| | | | | |

OTHERS RECEIVING VOTES

Ball State 72, Oakland 64, New Mexico State 51, Mercer 51, Jacksonville State 47, Lipscomb 34, Georgia State 32, Belmont 31, Murray State 31, Akron 29, Bucknell 26, San Diego 23, Eastern Michigan 20, UNC Greensboro 19, Grand Canyon 17, UNC Asheville 17, Navy 16, Northern Colorado 14, Illinois State 13, Monmouth 12, Toledo 11, UC Irvine 8, Lamar 7, Liberty 7, Harvard 5, Wagner 5, Buffalo 4, Idaho 4, Penn 4, ETSU 3, Winthrop 3, Hawaii 1, Wofford 1.

| ORU RECORD BY STARTING LINEUP | | | | | | |
|-------------------------------|--------|---------------|---------------|----------------|--------|--|
| GUARD | GUARD | GUARD/FORWARD | GUARD/FORWARD | FORWARD/CENTER | RECORD | |
| Fuqua | Kearns | Ruder | Nzekwesi | Owens | 1-2 | |
| Kearns | Ruder | Nzekwesi | White | Owens | 0-5 | |
| Fuqua | Kearns | Nzekwesi | White | Owens | 1-2 | |
| Fugua | Kearns | Nzekwesi | White | Miller | 2-0 | |

GAME-BY-GAME STARTING LINEUP

*- First start of ORU career

| OPPONENT | G | G | G/F | G/F | С |
|----------------------|--------------|----------|----------|----------|--------|
| Avila | Fuqua* | Kearns * | Ruder * | Nzekwesi | Owens |
| at Tulsa | Fuqua | Kearns | Ruder | Nzekwesi | Owens |
| at Oklahoma State | Fuqua | Kearns | Ruder | Nzekwesi | Owens |
| vs. Montana | Kearns | Ruder | Nzekwesi | White | Owens |
| at Pepperdine | Kearns | Ruder | Nzekwesi | White | Owens |
| at Penn State | Kearns | Ruder | Nzekwesi | White | Owens |
| Oakland | Kearns | Ruder | Nzekwesi | White | Owens |
| at Kansas State | Kearns | Ruder | Nzekwesi | White | Owens |
| at Little Rock | Fuqua | Kearns | Nzekwesi | White | Owens |
| at UNLV | Fuqua | Kearns | Nzekwesi | White | Owens |
| Southern Nazarene | <u>Fuqua</u> | Kearns | Nzekwesi | White | Owens |
| Missouri State | Fuqua | Kearns | Nzekwesi | White | Miller |
| at Florida Gulf Coas | tFuqua | Kearns | Nzekwesi | White | Miller |
| at Arkansas | | | | | |
| at Minnesota | | | | | |
| <u>Omaha</u> | | | | | |
| | | | | | |

| OPPONENT | G | G | G/F | G/F | C |
|---------------------|---|---|-----|-----|---|
| Fort Wayne | | | | | |
| Western Illinois | | | | | |
| at South Dakota St. | | | | | |
| at North Dakota St. | | | | | |
| at South Dakota | | | | | |
| Denver | | | | | |
| East Texas Baptist | | | | | |
| Nebraska Christian | | | | | |
| at Fort Wayne | | | | | |
| at Western Illinois | | | | | |
| North Dakota St. | | | | | |
| South Dakota St. | | | | | |
| South Dakota | | | | | |
| at Denver | | | | | |
| at Omaha | | | | | |
| | | | | | |

OVERTIME 37-42 (1-1 This Season) Overall Overtime Record **Home Overtime Record** 13-13 Away Overtime Record 20-24 **Neutral Overtime Record** 4-5 **Double Overtime Record** 3-3 Triple Overtime Record 0-1 Last Single OT Played vs. Oakland, Nov. 28, 2017 (L, 86-93) Last Double OT Played at Little Rock, Dec. 2, 2017 (W, 74-66)

| SCORING BREAKDOWN | | |
|----------------------------|----------|-----------------|
| CLASS | PTS | РСТ. |
| Seniors (Owens/Ruder) | 260 | .288 |
| Juniors (Harris) | 34 | .038 |
| Sophomores | 495 | .548 |
| (Kearns/Nzekwesi/White/Mil | ler) | |
| Freshmen | 114 | .126 |
| (Sutton/Fuqua/Manek/Ahme | edic) | |
| SCORING | PTS | PCT. |
| Starters | 749 | .829 |
| Bench | 154 | .171 |
| SCORING | PTS | PCT. |
| Newcomers | 338 | .374 |
| Returners | 565 | .626 |
| | | 9 9 9 9 |
| OR OP ORU | 33 25 14 | 52 23 32 14 ORU |
| - 24 | | |
| | | |
| | | MALA NO DE |

HANGIN' A HUNDRED

Last Triple OT Played

ORU has been remarkably good when hitting 100 points. ORU has scored at least 100 in 107 games, and gone 100-7 in those contests. 11 of those games have come since 2000, and ORU holds a 10-1 record in those contests with the lone loss in triple OT on the road against IUPUI in 2004. The school record for points in a game is 155, scored in a 155-113 win over Union in 1972.



at IUPUI, Jan. 24, 2004 (L, 105-108)

NEW DIGS

During the offseason, the home of the Golden Eagles got a make over. In addition to a new logo, the Mabee Center court was redesigned and the men's basketball locker room got a complete renovation, making it one of the finest in the mid-major ranks.



MILES7

DNE WATCH

ALBERT OWENS

Owens has 127 career blocks and is tied with Rocky Walls (1994-98) for sixth all-time in ORU history.

Owens has 462 career rebounds to go with his 1,128 career points. With 41 more rebounds, he will become the 16th player in ORU history to join the career 1,000-point, 500-rebound

EMMANUEL NZEKWESI

Nzekwesi gathered in 193 total rebounds in his rookie season, adding seven in the season opener for 200 career boards.

ORU RECORD BY CONFERENCE

| | 2017-18 | 2016-17 | 2015-16 |
|---------------------|---------|---------|---------|
| American | 0-1 | 0-1 | 1-0 |
| ASUN | 1-0 | | |
| Atlantic 10 | | 1-0 | |
| Big 10 | 0-1 | 0-1 | |
| Big 12 | 0-2 | 0-2 | 0-1 |
| Big East | | 0-1 | |
| Big Sky | 0-1 | 0-1 | |
| Big West | | | |
| Colonial | | | 1-0 |
| Conference USA | | | 1-0 |
| Horizon League | 0-1 | 0-1 | 1-0 |
| Mid-American | | | |
| Missouri Valley | 1-0 | 0-2 | 1-1 |
| Mountain West | 0-1 | | 0-1 |
| Ohio Valley | | | 1-0 |
| PAC 12 | | | |
| SEC | | 0-1 | 0-2 |
| Southern | | | |
| Southland | | | |
| Summit League | | 4-12 | 6-11 |
| Sun Belt | 1-0 | 1-0 | |
| WAC | | | 0-1 |
| West Coast | 0-1 | | |
| Non-NCAA Division I | 1-1 | 2-0 | 2-0 |
| | | | |

LATE GAME FREE THROWS

| | | OVE | OVERALL | | FINAL 5 MIN/OT | | UTE/OT |
|-----------|-------------------|---------|---------|--------|----------------|--------|--------|
| # | NAME | FT-FTA | PCT. | FT-FTA | PCT. | FT-FTA | PCT. |
| 2_ | Austin Ruder | 8-9 | .889 | 0-0 | .000 | 0-0 | .000 |
| 3 | Jontray Harris | 6-8 | .750 | 1-2 | .500 | 1-2. | 500 |
| <u>10</u> | Sam Kearns | 27-32 | .844 | 8-10 | .800 | 5-6 | .833 |
| 20 | Spencer Sutton | 0-1 | .000 | 0-1 | .000 | 0-1 | .000 |
| 23 | Emmanuel Nzekwesi | 31-49 | .633 | 6-13 | .462 | 2-5 | .400 |
| 24 | R.J. Fuqua | 11-19 | .579 | 3-6 | .500 | 2-4 | .500 |
| 25 | Javan White | 29-54 | .537 | 5-11 | .455 | 1-6 | .167 |
| <u>32</u> | Kellen Manek | 2-4 | .500 | 0-0 | .000 | 0-0 | .000 |
| 33 | Emir Ahmedic | 4-6 | .667 | 0-0 | .000 | 0-0 | .000 |
| 44 | Albert Owens | 29-45 | .644 | 7-9 | .778 | 2-2 | 1.00 |
| <u>52</u> | Chris Miller | 9-16 | .563 | 0-2 | .000 | 0-2 | .000 |
| | Team | 156-243 | .642 | 30-54 | .556 | 13-28 | .464 |

| STATISTICAL MILESTONE COUNT | | | |
|-----------------------------------|--------|--------|---------|
| TEAM'S LEADING SCORER | SEASON | CAREER | CONSEC. |
| Albert Owens | 5 | 24 | 0 |
| Emmanuel Nzekwesi | 4 | 7 | 0 |
| Javan White | 2 | 2 | 1 |
| Austin Ruder | 1 | 1 | 0 |
| Sam Kearns | 1 | 1 | 0 |
| 10+ POINTS | SEASON | CAREER | CONSEC. |
| Albert Owens | 7 | 52 | 0 |
| Emmanuel Nzekwesi | 7 | 21 | 2 |
| Javan White | 8 | 13 | 6 |
| Sam Kearns | 7 | 7 | 0 |
| Austin Ruder | 5 | 5 | 0 |
| R.J. Fuqua | 4 | 4 | 1 |
| Chris Miller | 1 | 2 | 0 |
| Jontray Harris | 0 | 1 | 0 |
| 20+ POINTS | SEASON | CAREER | CONSEC. |
| Albert Owens | 2 | 18 | 0 |
| Emmanuel Nzekwesi | 1 | 3 | 1 |
| Javan White | 2 | 2 | 1 |
| Sam Kearns | 1 | 1 | 0 |
| LEADING REBOUNDER | SEASON | CAREER | CONSEC. |
| Albert Owens | 2 | 21 | 0 |
| Emmanuel Nzekwesi | 6 | 18 | 1 |
| Javan White | 7 | 10 | 6 |
| Chris Miller | 0 | 2 | 0 |
| Sam Kearns | 1 | 1 | 0 |
| 10+ REBOUNDS | SEASON | CAREER | CONSEC. |
| Emmanuel Nzekwesi | 1 | 7 | 1 |
| Javan White | 6 | 7 | 1 |
| Albert Owens | 1 | 1 | 0 |
| DOUBLE-DOUBLES | SEASON | CAREER | CONSEC. |
| Emmanuel Nzekwesi | 1 | 6 | 1 |
| Javan White | 5 | 5 | 1 |
| Albert Owens | 1 | 1 | 0 |
| | | | |
| ASSIST LEADER | SEASON | CAREER | CONSEC. |
| Sam Kearns | 9 | 9 | 7 |
| Albert Owens | 0 | 5 | 0 |
| R.J. Fuqua | 2 | 2 | 0 |
| Javan White | 1 | 2 2 | 0 |
| Emmanuel Nzekwesi Austin Ruder | 1 | | 0 |
| | 1 | 1 | 0 |
| Spencer Sutton | 1 | 1 | 0 |
| James Conley | 1 | 1 | 0 |
| GAMES STARTED | SEASON | CAREER | CONSEC. |
| Albert Owens | 11 | 69 | 0 |
| Emmanuel Nzekwesi | 13 | 42 | 13 |
| Javan White | 10 | 15 | 10 |
| Sam Kearns | 13 | 13 | 13 |
| Austin Ruder | 8 | 8 | 0 |
| R.J Fuqua | 8 | 8 | 5 |
| Chris Miller | 2 | 4 | 2 |
| | | | |

| GAMES W/ MADE 3-POINTER | SEASON | CAREER | CONSEC. |
|-------------------------|--------|--------|---------|
| Emmanuel Nzekwesi | 3 | 18 | 0 |
| Sam Kearns | 12 | 12 | 12 |
| Jontray Harris | 4 | 11 | 0 |
| Austin Ruder | 8 | 8 | 0 |
| R.J. Fuqua | 6 | 6 | 3 |
| Albert Owens | 1 | 5 | 0 |
| Javan White | 3 | 3 | 0 |
| Spencer Sutton | 3 | 3 | 1 |
| Kellen Manek | 1 | 1 | 0 |
| TEAM | 13 | | 162 |
| GAMES W/ A BLOCK | SEASON | CAREER | CONSEC. |
| Albert Owens | 8 | 64 | 1 |
| Javan White | 8 | 22 | 0 |
| Emmanuel Nzekwesi | 7 | 17 | 0 |
| Chris Miller | 3 | 10 | 0 |
| R.J. Fuqua | 2 | 2 | 1 |
| James Conley | 1 | 1 | 0 |
| Jontray Harris | 0 | 1 | 0 |
| TEAM | 13 | | 40 |

2017-18 STATISTICAL MILESTONES

20+ POINTS

ALBERT OWENS

23 points vs. Avila (11/10/17) 33 points vs. Oakland (11/27/17)

SAM KEARNS

21 points at K-State (11/29/17)

JAVAN WHITE

24 points at UNLV (12/5/17) 25 points at FGCU (12/16/17)

EMMANUEL NZEKWESI

24 points at FGCU (12/16/17)

10+ REBOUNDS

JAVAN WHITE

12 rebounds vs. Avila (11/10/17) 11 rebounds at K-State (11/29/17) 20 rebounds at Little Rock (12/2/17) 12 rebounds at UNLV (12/5/17) 11 rebounds vs. Southern Naz. (12/8/17) 11 rebounds at FGCU (12/16/17)

ALBERT OWENS

10 rebounds vs. Oakland (11/27/17)

EMMANUEL NZEKWESI

11 rebounds at FGCU (12/16/17)

5+ STEALS

R.J. FUQUA

9 steals vs. Avila (11/10/17)

3+ BLOCKS

EMMANUEL NZEKWESI

3 blocks at Pepperdine (11/21/17)

ALBERT OWENS

7 blocks vs. Oakland (11/27/17) 3 blocks at Little Rock (12/2/17)

DOUBLE-DOUBLES

ALBERT OWENS

33 points, 10 rebounds vs. Oakland (11/27/17)

JAVAN WHITE

14 points, 11 rebounds at K-State (11/29/17)

18 points, 20 rebounds at Little Rock (12/2/17)

24 points, 12 rebounds at UNLV (12/5/17)

11 points, 11 rebounds vs. Southern Naz. (12/8/17)

25 points, 11 rebounds at FGCU (12/16/17)

EMMANUEL NZEKWESI

24 points, 11 rebounds at FGCU (12/16/17)

5+ ASSISTS

AUSTIN RUDER

5 assists at Tulsa (11/13/17)

SAM KEARNS

7 assists at Pepperdine (11/21/17) 7 assists at Little Rock (12/2/17) 5 assists at UNLV (12/5/17) 8 assists vs. Missouri St. (12/10/17) 7 assists at FGCU (12/16/17)

THE LAST TIME ...

| THE LAST TIME | |
|---|---|
| ORU Scored 100 Points | 103 vs. Omaha (1/21/17) |
| Opponent Scored 100 Points | 102 at Fort Wayne (12/31/16) |
| ORU Scored 90-99 Points | 90 vs. South Dakota (1/18/17) |
| Opponent Scored 90-99 Points | 92 at UNLV (12/5/17) |
| ORU Scored Fewer than 60 Points | |
| Opponent Scored Fewer than 60 Points | |
| | |
| ORU Scored Fewer than 50 Points | 48 at Penn State (11/24/17) |
| Opponent Scored Fewer than 50 Points | |
| ORU Won by 30 Points | 32 (95-63) vs. John Brown (12/10/16) |
| Opponent Won by 30 Points | 38 (86-48) at Penn State (11/24/17) |
| ORU shot 65% from the floor | 67% (34-51) at Oakland (1/3/12) |
| Opponent shot 65% from the floor | 67% (31-46) vs. North Dakota State (1/5/12) |
| | 61.5% (40-65) vs. John Brown (12/10/16) |
| Opponent shot 60% from the floor | 67% (31-46) vs. North Dakota State (1/5/12) |
| | |
| ORU shot less than 35% from the floor | |
| Opponent shot less than 35% from the floor | |
| ORU shot 50% from beyond the arc | |
| ORU shot 75% from beyond the arc | 81.8% (9-11) at SLU (1/3/13) |
| Opponent shot 50% from beyond the arc | |
| ORU shot less than 20% from beyond the arc | 16.7% (3-18) at Oklahoma State (11/16/17) |
| ORU shot less than 10% from beyond the arc | |
| Opponent shot less than 20% from beyond the a | |
| ORU made 10 three-pointers | |
| • | |
| Opponent made 10 three-pointers | |
| ORU made 15 three-pointers | 15 vs. John Brown (12/10/16) |
| Opponent made 15 three-pointers | 20 at Fort Wayne (12/31/16) |
| ORU failed to make a three-point attempt | • • • |
| Opponent failed to make a three-point attempt | 0-15 vs. Little Rock (12/19/16) |
| ORU shot less than 50% from the FT line | 0.0% (0-4) vs. John Brown (12/10/16) |
| Opponent shot less than 50% from the FT line | 33.3% (3-9) at Creighton (12/17/16) |
| ORU had 20 Offensive Rebounds | 20 vs. Avila (11/10/17) |
| Opponent had 20 Offensive Rebounds | * |
| ORU had 20 Assists | 22 at Pepperdine (11/21/17) |
| ORU had 10 Steals | 10 at FGCU (12/16/17) |
| ORU committed 20 Turnovers | |
| Opponent committed 20 Turnovers | 24 at Little Rock (12/2/17) |
| | |
| ORU committed 25 Turnovers | 28 at Northwestern State (2/7/13) |
| ORU had two 20-point scorers | |
| ORU had three 20-point scorers vs. Omah | |
| ORU had five double-figure scorers | |
| Opponent had five double-figure scorers | · |
| ORU had six double-figure scorers | |
| Opponent had six double-figure scorers | |
| ORU had all 5 starters score in double figures | at Pepperdine (11/21/17) |
| ORU had only one player score in double figures | at Penn State (Nzekwesi-11) (11/24/17) |
| Opp had only one player score in double figures | vs. Tabor (14-Jedneak) (11/25/15) |
| ORU had two double-figure rebounders | at FGCU (White 11, Nzekwesi 11) (12/16/17) |
| Opp had two double-figure rebounders at McNee | se (13 - McFerrin, 11-Eackles, 10-Guidry)(2/1/14) |
| | at FGCU (White 11, Nzekwesi 11) (12/16/17) |
| An Opp had a Double-Double (PTS/REB) | |
| | 50 vs. South Dakota St. (1/12/17) |
| ORU scored 50 points in second half | 56 vs. Omaha (1/21/17) |
| | |
| | |
| ORU scored 60 points in a half | 60 at Omaha (2/26/16) |
| Opponent scored less than 20 points in first half | 18 at Little Rock (12/2/17) |
| | 18 at Little Rock (12/2/17) |
| Opponent scored less than 20 points in first half Opponent scored less than 20 points in the secon ORU defeated a ranked opponent | 18 at Little Rock (12/2/17) d half 17 vs. St. Gregory's (11/14/12) 64-42 (#8) at Xavier (12/18/11) |
| Opponent scored less than 20 points in first half Opponent scored less than 20 points in the secon | 18 at Little Rock (12/2/17) d half 17 vs. St. Gregory's (11/14/12) 64-42 (#8) at Xavier (12/18/11) |
| Opponent scored less than 20 points in first half Opponent scored less than 20 points in the secon ORU defeated a ranked opponent ORU won a single-overtime game | 18 at Little Rock (12/2/17) d half 17 vs. St. Gregory's (11/14/12) 64-42 (#8) at Xavier (12/18/11) 76-70 (OT) vs. FIU (11/22/15) |
| Opponent scored less than 20 points in first half Opponent scored less than 20 points in the secon ORU defeated a ranked opponent ORU won a single-overtime game ORU won a double-overtime game | 18 at Little Rock (12/2/17) d half 17 vs. 5t. Gregory's (11/14/12) 64-42 (#8) at Xavier (12/18/11) 76-70 (OT) vs. FIU (11/22/15) 74-66 (2OT) at Little Rock (12/2/17) |
| Opponent scored less than 20 points in first half Opponent scored less than 20 points in the secon ORU defeated a ranked opponent ORU won a single-overtime game ORU won a double-overtime game A Golden Eagle had a 20/10 Performance (PTS/REB) | 18 at Little Rock (12/2/17) d half 17 vs. St. Gregory's (11/14/12) 64-42 (#8) at Xavier (12/18/11) 76-70 (OT) vs. FIU (11/22/15) 74-66 (2OT) at Little Rock (12/2/17) at FGCU (White 25/11, Nzekwesi 24/11) (12/16/17) |
| Opponent scored less than 20 points in first half Opponent scored less than 20 points in the secon ORU defeated a ranked opponent ORU won a single-overtime game ORU won a double-overtime game A Golden Eagle had a 20/10 Performance (PTS/REB) A Golden Eagle had a 20/20 Performance (PTS/REB) | 18 at Little Rock (12/2/17) d half 17 vs. St. Gregory's (11/14/12) 64-42 (#8) at Xavier (12/18/11) 76-70 (OT) vs. FIU (11/22/15) 74-66 (2OT) at Little Rock (12/2/17) at FGCU (White 25/11, Nzekwesi 24/11) (12/16/17) Damen Bell-Holter (25/20) vs. NW St. (1/10/13) |
| Opponent scored less than 20 points in first half Opponent scored less than 20 points in the secon ORU defeated a ranked opponent ORU won a single-overtime game ORU won a double-overtime game A Golden Eagle had a 20/10 Performance (PTS/REB) A Golden Eagle had a 20/20 Performance (PTS/REB) A Golden Eagle Scored 30 Points | 18 at Little Rock (12/2/17) d half 17 vs. St. Gregory's (11/14/12) 64-42 (#8) at Xavier (12/18/11) 76-70 (OT) vs. FIU (11/22/15) 74-66 (2OT) at Little Rock (12/2/17) at FGCU (White 25/11, Nzekwesi 24/11) (12/16/17) Damen Bell-Holter (25/20) vs. NW St. (1/10/13) 33 - Albert Owens vs. Oakland (11/27/17) |
| Opponent scored less than 20 points in first half Opponent scored less than 20 points in the secon ORU defeated a ranked opponent ORU won a single-overtime game ORU won a double-overtime game A Golden Eagle had a 20/10 Performance (PTS/REB) A Golden Eagle had a 20/20 Performance (PTS/REB) A Golden Eagle Scored 30 Points An Opponent Scored 30 Points | 18 at Little Rock (12/2/17) d half 17 vs. St. Gregory's (11/14/12) 64-42 (#8) at Xavier (12/18/11) 76-70 (OT) vs. FIU (11/22/15) 74-66 (2OT) at Little Rock (12/2/17) at FGCU (White 25/11, Nzekwesi 24/11) (12/16/17) Damen Bell-Holter (25/20) vs. NW St. (1/10/13) 33 - Albert Owens vs. Oakland (11/27/17) 32 - Martez Walker vs. Oakland (11/27/17) |
| Opponent scored less than 20 points in first half Opponent scored less than 20 points in the secon ORU defeated a ranked opponent ORU won a single-overtime game ORU won a double-overtime game A Golden Eagle had a 20/10 Performance (PTS/REB) A Golden Eagle had a 20/20 Performance (PTS/REB) A Golden Eagle Scored 30 Points An Opponent Scored 30 Points A Golden Eagle had 15 Rebounds | 18 at Little Rock (12/2/17) d half 17 vs. St. Gregory's (11/14/12) 64-42 (#8) at Xavier (12/18/11) 76-70 (OT) vs. FIU (11/22/15) 74-66 (2OT) at Little Rock (12/2/17) at FGCU (White 25/11, Nzekwesi 24/11) (12/16/17) Damen Bell-Holter (25/20) vs. NW St. (1/10/13) 33 - Albert Owens vs. Oakland (11/27/17) 32 - Martez Walker vs. Oakland (11/27/17) 20 - Javan White at Little Rock (12/2/17) |
| Opponent scored less than 20 points in first half Opponent scored less than 20 points in the secon ORU defeated a ranked opponent ORU won a single-overtime game ORU won a double-overtime game A Golden Eagle had a 20/10 Performance (PTS/REB) A Golden Eagle had a 20/20 Performance (PTS/REB) A Golden Eagle Scored 30 Points An Opponent Scored 30 Points A Golden Eagle had 15 Rebounds A Golden Eagle had 20 Rebounds | 18 at Little Rock (12/2/17) d half 17 vs. St. Gregory's (11/14/12) 64-42 (#8) at Xavier (12/18/11) 76-70 (OT) vs. FIU (11/22/15) 74-66 (2OT) at Little Rock (12/2/17) at FGCU (White 25/11, Nzekwesi 24/11) (12/16/17) Damen Bell-Holter (25/20) vs. NW St. (1/10/13) 33 - Albert Owens vs. Oakland (11/27/17) 32 - Martez Walker vs. Oakland (11/27/17) 20 - Javan White at Little Rock (12/2/17) |
| Opponent scored less than 20 points in first half Opponent scored less than 20 points in the secon ORU defeated a ranked opponent ORU won a single-overtime game ORU won a double-overtime game A Golden Eagle had a 20/10 Performance (PTS/REB) A Golden Eagle had a 20/20 Performance (PTS/REB) A Golden Eagle Scored 30 Points An Opponent Scored 30 Points A Golden Eagle had 15 Rebounds A Golden Eagle had 20 Rebounds A Golden Eagle had 10 Assists | 18 at Little Rock (12/2/17) d half 17 vs. St. Gregory's (11/14/12) 64-42 (#8) at Xavier (12/18/11) 76-70 (OT) vs. FIU (11/22/15) 74-66 (2OT) at Little Rock (12/2/17) at FGCU (White 25/11, Nzekwesi 24/11) (12/16/17) Damen Bell-Holter (25/20) vs. NW St. (1/10/13) 33 - Albert Owens vs. Oakland (11/27/17) 32 - Martez Walker vs. Oakland (11/27/17) 20 - Javan White at Little Rock (12/2/17) 20 - Javan White at Little Rock (12/2/17) 10 - David Mason vs. Dallas Baptist (12/2/13) |
| Opponent scored less than 20 points in first half Opponent scored less than 20 points in the secon ORU defeated a ranked opponent ORU won a single-overtime game ORU won a double-overtime game A Golden Eagle had a 20/10 Performance (PTS/REB) A Golden Eagle had a 20/20 Performance (PTS/REB) A Golden Eagle Scored 30 Points An Opponent Scored 30 Points A Golden Eagle had 15 Rebounds A Golden Eagle had 20 Rebounds A Golden Eagle had 10 Assists An Opponent had 10 Assists | 18 at Little Rock (12/2/17) d half 17 vs. St. Gregory's (11/14/12) 64-42 (#8) at Xavier (12/18/11) 76-70 (OT) vs. FIU (11/22/15) 74-66 (2OT) at Little Rock (12/2/17) at FGCU (White 25/11, Nzekwesi 24/11) (12/16/17) Damen Bell-Holter (25/20) vs. NW St. (1/10/13) 33 - Albert Owens vs. Oakland (11/27/17) 32 - Martez Walker vs. Oakland (11/27/17) 20 - Javan White at Little Rock (12/2/17) 20 - Javan White at Little Rock (12/2/17) 10 - David Mason vs. Dallas Baptist (12/21/13) 10 - Manu Lecomte at Baylor (11/11/16) |
| Opponent scored less than 20 points in first half Opponent scored less than 20 points in the secon ORU defeated a ranked opponent ORU won a single-overtime game ORU won a double-overtime game A Golden Eagle had a 20/10 Performance (PTS/REB) A Golden Eagle had a 20/20 Performance (PTS/REB) A Golden Eagle Scored 30 Points An Opponent Scored 30 Points A Golden Eagle had 15 Rebounds A Golden Eagle had 20 Rebounds A Golden Eagle had 10 Assists An Opponent had 10 Assists A Golden Eagle had 10 Assists | 18 at Little Rock (12/2/17) Id half 17 vs. 5t. Gregory's (11/14/12) 64-42 (#8) at Xavier (12/18/11) 76-70 (OT) vs. FIU (11/22/15) 74-66 (2OT) at Little Rock (12/2/17) at FGCU (White 25/11, Nzekwesi 24/11) (12/16/17) Damen Bell-Holter (25/20) vs. NW 5t. (1/10/13) 33 - Albert Owens vs. Oakland (11/27/17) 32 - Martez Walker vs. Oakland (11/27/17) 20 - Javan White at Little Rock (12/2/17) 20 - Javan White at Little Rock (12/2/17) 10 - David Mason vs. Dallas Baptist (12/21/13) 10 - Manu Lecomte at Baylor (11/11/16) 9 - R.J. Fuqua vs. Avila (11/10/17) |
| Opponent scored less than 20 points in first half Opponent scored less than 20 points in the secon ORU defeated a ranked opponent ORU won a single-overtime game ORU won a double-overtime game A Golden Eagle had a 20/10 Performance (PTS/REB) A Golden Eagle had a 20/20 Performance (PTS/REB) A Golden Eagle Scored 30 Points An Opponent Scored 30 Points A Golden Eagle had 15 Rebounds A Golden Eagle had 20 Rebounds A Golden Eagle had 10 Assists An Opponent had 10 Assists | 18 at Little Rock (12/2/17) Id half 17 vs. 5t. Gregory's (11/14/12) 64-42 (#8) at Xavier (12/18/11) 76-70 (OT) vs. FIU (11/22/15) 74-66 (2OT) at Little Rock (12/2/17) at FGCU (White 25/11, Nzekwesi 24/11) (12/16/17) Damen Bell-Holter (25/20) vs. NW 5t. (1/10/13) 33 - Albert Owens vs. Oakland (11/27/17) 32 - Martez Walker vs. Oakland (11/27/17) 20 - Javan White at Little Rock (12/2/17) 20 - Javan White at Little Rock (12/2/17) 10 - David Mason vs. Dallas Baptist (12/21/13) 10 - Manu Lecomte at Baylor (11/11/16) 9 - R.J. Fuqua vs. Avila (11/10/17) |
| Opponent scored less than 20 points in first half Opponent scored less than 20 points in the secon ORU defeated a ranked opponent ORU won a single-overtime game ORU won a double-overtime game A Golden Eagle had a 20/10 Performance (PTS/REB) A Golden Eagle had a 20/20 Performance (PTS/REB) A Golden Eagle Scored 30 Points An Opponent Scored 30 Points A Golden Eagle had 15 Rebounds A Golden Eagle had 20 Rebounds A Golden Eagle had 10 Assists An Opponent had 10 Assists A Golden Eagle had 10 Assists | 18 at Little Rock (12/2/17) Id half 17 vs. 5t. Gregory's (11/14/12) 64-42 (#8) at Xavier (12/18/11) 76-70 (OT) vs. FIU (11/22/15) 74-66 (2OT) at Little Rock (12/2/17) at FGCU (White 25/11, Nzekwesi 24/11) (12/16/17) Damen Bell-Holter (25/20) vs. NW 5t. (1/10/13) 33 - Albert Owens vs. Oakland (11/27/17) 32 - Martez Walker vs. Oakland (11/27/17) 20 - Javan White at Little Rock (12/2/17) 20 - Javan White at Little Rock (12/2/17) 10 - David Mason vs. Dallas Baptist (12/21/13) 10 - Manu Lecomte at Baylor (11/11/16) 9 - R.J. Fuqua vs. Avila (11/10/17) |
| Opponent scored less than 20 points in first half Opponent scored less than 20 points in the secon ORU defeated a ranked opponent ORU won a single-overtime game ORU won a double-overtime game A Golden Eagle had a 20/10 Performance (PTS/REB) A Golden Eagle had a 20/20 Performance (PTS/REB) A Golden Eagle Scored 30 Points An Opponent Scored 30 Points A Golden Eagle had 15 Rebounds A Golden Eagle had 10 Assists An Opponent had 10 Assists An Opponent had 10 Assists A Golden Eagle had five Steals A Golden Eagle had five blocks An Opponent had five blocks | 18 at Little Rock (12/2/17) d half 17 vs. St. Gregory's (11/14/12) 64-42 (#8) at Xavier (12/18/11) 76-70 (OT) vs. FIU (11/22/15) 74-66 (2OT) at Little Rock (12/2/17) at FGCU (White 25/11, Nzekwesi 24/11) (12/16/17) Damen Bell-Holter (25/20) vs. NW St. (1/10/13) 33 - Albert Owens vs. Oakland (11/27/17) 32 - Martez Walker vs. Oakland (11/27/17) 20 - Javan White at Little Rock (12/2/17) 10 - David Mason vs. Dallas Baptist (12/2/17) 10 - Manu Lecomte at Baylor (11/11/16) 9 - R.J. Fuqua vs. Avila (11/27/17) 7 - Albert Owens vs. Oakland (11/27/17) |
| Opponent scored less than 20 points in first half Opponent scored less than 20 points in the secon ORU defeated a ranked opponent ORU won a single-overtime game ORU won a double-overtime game A Golden Eagle had a 20/10 Performance (PTS/REB) A Golden Eagle had a 20/20 Performance (PTS/REB) A Golden Eagle Scored 30 Points An Opponent Scored 30 Points A Golden Eagle had 15 Rebounds A Golden Eagle had 10 Assists An Opponent had 10 Assists An Opponent had 10 Assists A Golden Eagle had 10 Assists | 18 at Little Rock (12/2/17) d half 17 vs. St. Gregory's (11/14/12) 64-42 (#8) at Xavier (12/18/11) 76-70 (OT) vs. FIU (11/22/15) 74-66 (2OT) at Little Rock (12/2/17) at FGCU (White 25/11, Nzekwesi 24/11) (12/16/17) Damen Bell-Holter (25/20) vs. NW St. (1/10/13) 33 - Albert Owens vs. Oakland (11/27/17) 32 - Martez Walker vs. Oakland (11/27/17) 20 - Javan White at Little Rock (12/2/17) 10 - David Mason vs. Dallas Baptist (12/2/17) 10 - Manu Lecomte at Baylor (11/11/16) 9 - R.J. Fuqua vs. Avila (11/27/17) 7 - Albert Owens vs. Oakland (11/27/17) |

ABOUT ORU

Founded in 1963 by evangelist Oral Roberts, ORU is a 400-acre campus located in South Tulsa. ORU boasts a total enrollment of over 5,000 students from all 50 states and more than 30 foreign countries. Some famous ORU alums include entertainer Kathy Lee Gifford, Pulitzer-prize nominated author Clifton Taulbert and two-time NCAA track & field national champion and 2008 Olympic silver medalist Andretti Bain, 2012 NCAA outdoor national champion Jack Whitt and 2012 Olympians Prince Mumba (Track) and Dominique Allen (Women's Basketball). "The Simpsons" creator Matt Groening briefly attended ORU, and subsequently, many of the characters on the show are modeled after former ORU students and staff members. In fact, if you look closely over Ned Flanders' fireplace, his college diploma reads "Oral Roberts University".



ABOUT THE SUMMIT LEAGUE

In its fourth decade of Division I athletics, The Summit League offers 19 championship sports and has a combined enrollment of over 120,000 at nine institutions, including four located in top

60 U.S. metro populations and two land-grant universities. Member institutions include: Denver (University of Denver), Fort Wayne (Indiana University-Purdue University-Fort Wayne), IUPUI (Indiana University-Purdue University-Indianapolis), North Dakota State University, Omaha (University of Nebraska Omaha), Oral Roberts University, the University of South Dakota, South Dakota State University and Western Illinois University. Previously known as the Mid-Continent Conference, The Summit League rebranded in 2007 and has since produced eight NCAA Champions, and over 75 Academic All-Americans, 65 All-America selections and numerous former student-athletes competing at the highest professional level.

Since its inception in 1982, The Summit League recorded several transcendent moments that resonate on the national stage. While known as the Mid-Continent Conference, the league's first two decades produced a pair of appearances in the NCAA Men's Basketball Tournament's "Sweet 16" and the Women's College World Series as well as three individual NCAA Track and Field Champions.

To coincide with The Summit League's 30th Anniversary Season in 2011-12, the league released a list of its Top 30 Distinguished Contributors from the Division I era as selected by a panel of voters from member schools and the media. Four individual NCAA champions and three Olympic medalists, along with four NBA players and two World Series Champions headlined The Summit League's list of top student-athletes, coaches and administrators that was the jewel of the anniversary celebration. Included on the list where ORU alumni Andretti Bain, Dennis Bigley, Caleb Green, Prince Mumba, Krista Ragan, Jack Whitt and Ori Zuzic.

ORU BASKETBALL ON RADIO/TV

A total of five home games will be aired on ESPN3 and available through the WatchESPN app. The remaining home games will be available online for free through the ORU Sports Network at www.ORUAthletics.com.

All ORU games can be heard in northeastern Oklahoma on "The Franchise" 107.9 FM. Adam Hildebrandt is in his second season as the play-by-play voice of the Golden Eagles. Fans can also listen online at www.ORUAthletics.com. The pregame show begins 15 minutes prior to tip-off.

DEVELOPING WHOLE PERSON CHAMPIONS

Since ORU was founded in 1963, the school has been about developing the whole person, meaning that students (and student-athletes) who graduate, should be enriched in mind, body and spirit. Following that lead, the ORU Athletics Department is about Developing Whole Person Champions.



| | | SINULE U | AME TOP 1 | U |
|-----------------------------------|--|---|--|---|
| POII | | | | |
| RK | PTS. | NAME | OPP. | DATE |
| 1. | 68* | Greg Sutton | Oklahoma City (A) | 12/5/90 |
| 2. | 66 | Anthony Roberts | North Carolina A&T (F | H) 2/19/77 |
| 3. | 65 | Anthony Roberts | Oregon (NIT) (H) | 3/9/77 |
| 4. | 60* | Richard Fugua | University of the Sou | th (H)1/15/71 |
| | 57* | Richard Fugua | | 12/26/70 |
| 5. | | | St. Benedict (A) | |
| 6. | 54* | Greg Sutton | Arkansas Tech (A) | 11/27/89 |
| 7. | 52 | Ray Thompson | Prairie View A&M (A) | 1/16/92 |
| 8. | 51* | Richard Fugua | Jackson St. (H) | 1/28/7 |
| | 51 | Richard Fugua | Union (TN) (H) | 2/24/72 |
| | 51 | Richard Fugua | Moorhead (MN) St. (H | |
| | וכ | Ricilaru ruqua | Moorneau (MM) 31. (F | 1) 1/15/72 |
| REB | OUND | 5 | | |
| RK | REB | NAME | OPP. | DATE |
| 1. | 34 | David Vaughn | Brandeis (H) | 1/8/73 |
| 2. | 30 | Eddie Woods | Lamar (A) | 1/25/72 |
| 3. | 28 | Eddie Woods | Lamar (H) | 1/21/74 |
| ٥. 4. | 24 | | | |
| 4. | | Eddie Woods | UT-Pan American (H) | |
| | 24 | Eddie Woods | St. Francis (Pa.) (H) | 1/5/72 |
| 6. | 22 | Caleb Green | Southern Utah (H) | 2/28/04 |
| 7. | 21 | Mark Acres | Tulsa (H) | 1/12/84 |
| | 21 | Antonio Martin | West Texas St. (A) | 12/5/77 |
| | | | | |
| | 21 | Eddie Woods | St. Johns (A) | 3/21/72 |
| | 21 | Eddie Woods | Boston (A) | 2/26/72 |
| | 21 | Eddie Woods | Connecticut (H) | 12/29/7 |
| | 21 | Rocky Walls | Southern Utah (N) | 3/1/98 |
| | ISTS | | | |
| RK | | NAME | OPP. | DATE |
| 1. | 16 | Jonathan Bluitt | Oakland (H) | 1/20/09 |
| 2. | 15 | Haywoode Workman | n St. Louis (H) | 2/7/87 |
| | 15 | Arnold Dugger | Florida St. (H) | 3/1/77 |
| | 14 | | | |
| 4. | | Arnold Dugger | North Texas (H) | 2/12/77 |
| | 14 | Willie Irons | BYU (H) | 1/21/86 |
| 6. | 13 | Richard Fuqua | UT-Pan American (H) | 2/27/73 |
| | 13 | Ron Jones | Illinois St. (H) | 1/15/77 |
| | 13 | Robert Griffin | Stetson (H) | 2/17/79 |
| | | | * * | |
| | 13 | Jonathan Bluitt Six tied | UMKC (A) | 1/3/04 |
| 10. | 12 | | | |
| <u>FIEL</u> RK | <u>.D GOA</u> FGM | LS MADE NAME | OPP. | DATE |
| 1. | 25 | Richard Fugua | Moorhead St. (H) | 1/15/72 |
| | 25 | | | |
| | | Richard Fuqua | Trinity (H) | 2/17/72 |
| | 25 | Anthony Roberts | North Carolina A&T (F | |
| | 25 | Anthony Roberts | Oregon (H) *NIT* | 3/9/77 |
| 5. | 24 | Anthony Roberts | Florida St. (A) | 3/1/77 |
| | 24* | Richard Fugua | St. Benedicts (H) | 12/26/70 |
| 7. | 21 | Anthony Roberts | Illinois St. (A) | |
| 1. | | - | | 1/6/75 |
| | 21 | Anthony Roberts | North Carolina (N) | 12/27/76 |
| 9. | 20 | Anthony Roberts | Bowling Green (N) | 12/29/76 |
| 10. | 18 | Anthony Roberts | Illinois St. (H) | 1/31/76 |
| | 18 | Anthony Roberts | North Texas St. (H) | 2/12/77 |
| | 18 | Lamont Reid | Austin Peau (N) | 12/30/77 |
| | | | | , |
| FIEL RK | .D GOA FGA | LS ATTEMPTED NAME | OPP. | DATE |
| 1. | 49 | Richard Fugua | Illinois St. (H) | 2/14/73 |
| 2. | 47 | Richard Fugua | Trinity (H) | 2/17/72 |
| | | | 2 | |
| , | 47 | Richard Fuqua | Union (Tenn.) (H) | 2/24/72 |
| 4. | 46 | Richard Fuqua | UT-Pan American (A) | 3/6/72 |
| 5. | 44 | Richard Fuqua | St. Benedicts (H) | 12/26/70 |
| | 44 | Richard Fuqua | UW-Milwaukee (H) | 3/2/72 |
| 7. | 39 | Anthony Roberts | Florida St. (A) | 2/19/77 |
| 7. 8. | | Anthony Roberts | Illinois St. (A) | 1/6/75 |
| U. | 38 | | , , | |
| | 38 | Anthony Roberts | North Carolina (N) | 12/27/76 |
| 10. | 37 | Anthony Roberts | Oregon (H) | 3/9/77 |
| FIEL | D GOA | L PERCENTAGE (MI | N. 10 ATTEMPTS) | |
| | FG% | NAME FG | M-FGA OPP. | DATE |
| RK | | | I1-11 Butler (A) | 2/20/84 |
| RK | 1,000 | | 2-13 Okla. Baptist (H) | 11/24/84 |
| RK 1. | | loff Acros | c-io ukia Bantist (H) | 11/24/84 |
| RK 1. | .923 | | 1 1 7 | |
| RK 1. 2. | .923 .923 | Blake Moses 1 | 2-13 S.F. Austin (H) | 11/30/96 |
| RK | .923 | Blake Moses 1 | 1 1 7 | 11/30/96 |
| RK 1. 2. | .923 .923 .917 | Blake Moses 1 Warren Niles | 2-13 S.F. Austin (H) 1-12 St. Gregory's (H) | 11/30/96 11/14/12 |
| RK 1. 2. | .923 .923 .917 .909 | Blake Moses 1 Warren Niles 1 Woody Jones 1 | 2-13 S.F. Austin (H) 1-12 St. Gregory's (H) 0-11 UC-Irvine (A) | 11/30/96 11/14/12 12/23/85 |
| RK 1. 2. 4. 5. | .923 .923 .917 .909 .909 | Blake Moses 1 Warren Niles 1 Woody Jones 1 Clifford Crenshaw 1 | 2-13 S.F. Austin (H) 1-12 St. Gregory's (H) 0-11 UC-Irvine (A) 0-11 Rice (A) | 11/30/96 11/14/12 12/23/85 2/22/95 |
| RK 1. 2. 4. 5. | .923 .923 .917 .909 .909 | Blake Moses 1 Warren Niles 1 Woody Jones 1 Clifford Crenshaw 1 Tye Fields 9 | 2-13 S.F. Austin (H) 1-12 St. Gregory's (H) 0-11 UC-Irvine (A) 0-11 Rice (A) 7-10 TCU (A) | 11/30/96 11/14/12 12/23/85 2/22/95 1/6/94 |
| RK 1. 2. 4. 5. | .923 .923 .917 .909 .909 | Blake Moses 1 Warren Niles 1 Woody Jones 1 Clifford Crenshaw 1 Tye Fields 9 | 2-13 S.F. Austin (H) 1-12 St. Gregory's (H) 0-11 UC-Irvine (A) 0-11 Rice (A) | 11/30/96 11/14/12 12/23/85 2/22/95 1/6/94 |
| RK 1. 2. 4. 5. | .923 .923 .917 .909 .909 .900 | Blake Moses 1 Warren Niles 1 Woody Jones 1 Clifford Crenshaw 1 Tye Fields 9 Derrick Taylor 9 | 2-13 S.F. Austin (H) 1-12 St. Gregory's (H) 0-11 UC-Irvine (A) 0-11 Rice (A) 0-10 TCU (A) 0-10 UMKC (A) | 11/30/96 11/14/12 12/23/85 2/22/95 1/6/94 1/7/99 |
| RK 1. 2. | .923 .923 .917 .909 .909 | Blake Moses 1 Warren Niles 1 Woody Jones 1 Clifford Crenshaw 1 Tye Fields 9 Derrick Taylor 1 | 2-13 S.F. Austin (H) 1-12 St. Gregory's (H) 0-11 UC-Irvine (A) 0-10 TCU (A) 3-10 UKC (A) 3-10 UT-Arlington (H) | 11/30/96 11/14/12 12/23/85 2/22/95 1/6/94 1/7/99 12/17/01 |

| 3-P1 | <u>r field</u> | GOALS MADE | | |
|------|----------------|----------------------|----------------------|----------|
| RK | 3FG | NAME | OPP. | DATE |
| 1. | 11 | Greg Sutton | Oklahoma City (H) | 12/5/90 |
| 2. | 10 | Chris Riouse | Oakland (A) | 2/9/06 |
| 3. | 9 | Eric Perry | Chicago St. (H) | 2/3/00 |
| | 9 | Markius Barnes | UMKC (H) | 2/2.02 |
| | 9 | Ken Tutt | Chattanooga (A) | 12/16/06 |
| | 9 | Moses Ehambe | Western Illinois (A) | 2/14/08 |
| 7. | 8 | Luke Spencer-Gardner | Southern Utah (H) | 1/24/02 |
| | 8 | Moses Ehambe | Centenary (N) | 3/8/08 |
| 9. | 7 | 16 tied | | |

| 9. | / | 16 1100 | | |
|-----|---------|---------------|--------------------|----------|
| 3-P | T FG AT | TEMPTS | | |
| RK | 3FGA | NAME | OPP. | DATE |
| 1. | 17 | Robert Jarvis | North Carolina (A) | 12/13/08 |
| | 17 | Chris Riouse | Oakland (A) | 2/9/06 |
| 3. | 15 | Robert Jarvis | Texas A&M-CC (H) | 11/14/07 |
| | 15 | Ken Tutt | Chicago St. (A) | 1/17/04 |
| 5 | 1/ | Vric Martin | Miccouri St (A) | 12/1//16 |

Central Arkansas (A)

Southern Utah (A)

Chattanooga (A)

3/9/13

1/5/04

12/16/06

Western Illinois (A) 12/2/11

14

14

14

13

Warren Niles

Ken Tutt

Ken Tutt

Seven tied

.857 Dominique Morrison 6-7

| 2.01 | r ec de | RCENTAGE (MI | N E ATT) | | |
|------|---------|-------------------|-----------|---------------------|-----------|
| RK | | | 3FGM-3FGA | OPP. | DATE |
| 1. | 1.00 | Bobby Word | 5-5 | Incarnate Word (A |) 1/18/14 |
| | 1.00 | Mikey Manghu | m 6-6 | South Dakota (H) | 1/26/12 |
| | 1.00 | Luke Spencer-Gard | dner 6-6 | Utah Valley St. (A) | 12/11/04 |
| 4. | .900 | Eric Perry | 9-10 | Chicago St. (H) | 2/3/00 |
| 5. | .889 | Aaron Young | 8-9 | Denver (A) | 1/6/16 |
| 6. | .875 | Warren Niles | 7-8 | St. Gregory's (H) | 11/14/12 |
| | .875 | Marchello Veal | y 7-8 | Kansas (A) | 11/15/06 |
| 8. | .857 | Jerome Abbage | 6-7 | Louisville (A) | 1/2/93 |
| | .857 | Moses Ehambe | 6-7 | IUPUI (A) | 2/24/07 |

| FRE | FREE THROWS MADE | | | | |
|-----|------------------|------------------|------------------------|----------|--|
| RK | FTM | NAME | OPP. | DATE | |
| 1. | 17 | Caleb Green | Chicago State (H) | 2/4/06 | |
| | 17 | Caleb Green | Valparaiso (A) | 1/9/06 | |
| | 17 | Anthony Roberts | Oregon State (H) | 12/30/76 | |
| 4. | 16 | Anthony Roberts | North Carolina A&T (H) | 2/19/77 | |
| | 16 | Caleb Green | Centenary (A) | 1/20/07 | |
| | 16 | Caleb Green | Akron (H) | 12/2/06 | |
| 7. | 15 | Eldon Lawyer | Oglethorpe (H) | 2/5/72 | |
| | 15 | Mark Acres | Evansville (A) | 3/9/83 | |
| | 15 | Haywoode Workmar | Oklahoma (A) | 12/10/88 | |
| 10. | 14 | Six tied | | | |

| FRE | FREE THROWS ATTEMPTED | | | | | |
|-----|-----------------------|------------------|------------------------|----------|--|--|
| RK | FTA | NAME | OPP. | DATE | | |
| 1. | 22 | Caleb Green | Seton Hall (N) | 12/28/06 | | |
| 2. | 21 | Caleb Green | Valparaiso (A) | 1/9/06 | | |
| 3. | 20 | Anthony Roberts | Oregon State (H) | 12/30/76 | | |
| 4. | 19 | Caleb Green | Chicago State (H) | 2/4/06 | | |
| | 19 | Caleb Green | Louisiana-Lafeyyet (H) | 11/21/06 | | |
| | 19 | Caleb Green | Akron (H) | 12/2/06 | | |
| | 19 | Steven Roundtree | Indiana State (H) | 11/20/10 | | |
| | 19 | Korey Billbury | Tulsa (H) | 11/15/14 | | |
| | 19 | Obi Emegano | Omaha (A) | 2/19/15 | | |
| 10 | 18 | Five tied | | | | |

| FRE | E THRO | OW PERCENTAGE (I | MIN. 10 A | ГТ.) |
|-----|--------|--------------------|-----------|-------------------------------|
| RK | FT% | NAME | FTM-FTA | DATE PCT. |
| 1. | 1.000 | Eldon Lawyer | 15-15 | Oglethorpe (H) 2/15/72 |
| | 1.000 | Obi Emegano | 14-14 | Denver (H) 2/19/16 |
| | 1.000 | Obi Emegano | 12-12 | Western Illinois (H) 2/13/16 |
| | 1.000 | Ken Tutt | 11-11 | Southern Utah (A) 1/11/07 |
| | 1.000 | Dominique Morrison | n 11-11 | South Dakota St. (H) 1/7/11 |
| | 1.000 | Anthony Roberts | 10-10 | Santa Clara (H) 12/20/75 |
| | 1.000 | Charles Dorsey | 10-10 | Evansville (A) 2/4/85 |
| | 1.000 | Brian Miles | 10-10 | Southwest Texas (H) 1/17/87 |
| | 1.000 | Reggie Borges | 10-10 | Oklahoma Wesleyan (H)11/23/02 |
| | 1.000 | Dominique Morriso | on 10-10 | UMKC (H) 1/15/11 |
| | 1.000 | Shawn Glover | 10-10 | Southeastern La. (H)2/8/14 |

| BLC | BLOCKED SHOTS | | | | | |
|-----|---------------|----------------|-----------------------|----------|--|--|
| RK | BLK | NAME | OPP. | DATE | | |
| 1. | 9 | Kendrick Moore | Stephen F. Austin (A) | 12/14/02 | | |
| | 9 | Kendrick Moore | IUPUI (N) | 3/4/02 | | |
| | 9 | Antonio Martin | Oklahoma City (H) | 1/28/78 | | |
| | 9 | Alvin Scott | West Texas State (H) | 1/24/77 | | |
| 5. | 8 | Shawn Glover | New Orleans (H) | 2/6/14 | | |
| | 8 | Kendrick Moore | Wichita State (H) | 11/30/02 | | |
| 6. | 7 | David Vaughn | Trinity (H) | 2/17/73 | | |
| | 7 | Shawn King | Fort Wayne (A) | 1/10/08 | | |
| | 7 | Albert Owens | Oakland (H) | 11/27/17 | | |
| 8. | 6 | 11 tied | | | | |

| STEALS | | | | |
|--------|-----|--------------------|--------------------|----------|
| RK | STL | NAME | OPP. | DATE |
| 1. | 9 | Haywoode Workman | Oklahoma (H) | 12/29/88 |
| | 9 | Haywoode Workman | South Carolina (H) | 1/28/89 |
| | 9 | R.J. Fuqua | Avila (H) | 11/10/17 |
| 3. | 8 | Obi Emegano | Haskell (H) | 12/28/14 |
| 4. | 7 | Willie Irons | Coppin State (H) | 12/11/86 |
| | 7 | Akin Akin-Otiko | Texas (H) | 12/13/86 |
| | 7 | Tim Gill | John Brown (H) | 1/23/96 |
| | 7 | Larry Owens | Tulsa (H) | 12/3/05 |
| 8. | 6 | Arnold Dugger | Bowling Green (H) | 12/28/74 |
| | 6 | Michael Craion | West Virginia (A) | 11/11/11 |
| | 6 | Gary "Cat" Johnson | Prtland State (H) | 1/23/80 |
| | | | | |

^{*} Part of career spent at NAIA level ** Part of career prior to ORU's move to NCAA Major College Division

ORU SEASON TOP 10

| | RU SEASON | | | |
|------------|-----------------------------------|----------------------|--------------------|--------------|
| RK | NTS NAME | YEA | RS | PTS. |
| 1. | Richard Fugua | 1971 | | 1,006 |
| 2. | Anthony Roberts | 1976 | | 951 |
| 3. | Shawn Glover | 2013 | 3-14 | 703 |
| 4. | Caleb Green | | 6-07 | 698 |
| 5. | Sam McCants | 1973 | | 697 |
| 6. | Ray Thompson | 1991 | | 688 |
| 7. | Caleb Green | | 5-06 | 686 |
| B. | Dominique Morrison | 2011 | | 674 |
| 9. 10. | Obi Emegano Warren Niles | 2019 2012 | | 669 662 |
| U. | Wallell Miles | 2012 | -15 | 002 |
| REB | OUNDS | | | |
| RK | NAME | YEA | RS | REB. |
| 1. | Eddie Woods | 1971 | | 407 |
| 2. | David Vaughn | 1972 | | 385 |
| 3. | Antonio Martin | 1979 | | 334 |
| 4. - | Damen Bell-Holter | 2012 | | 328 |
| 5. | Eddie Woods | 1973 1997 | | 327 |
| 5. 7 | Rocky Walls Mark Acres | | | 325 |
| 7. 3. | Caleb Green | 1983 200 | 6-07 | 324 315 |
| 3. 9. | Caleb Green | | 6-07 4-05 | 306 |
| o. O. | | 1974 | | 301 |
| | ISTS | 13/4 | . / 3 | וטכ |
| ₹K | NAME | YEA | | ASST. |
| | Sam McCants | 1973 | | 208 |
| 2. | Arnold Dugger | 1976 | | 194 |
| 3. | Haywoode Workman | 1986 | | 188 |
| 4. | Jonathan Bluitt | | 4-05 | 178 |
| 5. | Arnold Dugger | 1974 | | 166 |
| 5. | Jonathan Bluitt | | 3-04 | 165 |
| 7. 3. | Luke Spencer-Gardne | | 2-03 | 164 |
| 3. 3. | Gary Johnson Gary Johnson | 1981 1980 | | 160 158 |
| o. 10. | Luke Spencer-Gardne | | 0-05 | 156 |
| IEL | D GOALS MADE | YEA | DC | FG |
| I. | Richard Fugua | 1971 | | 423 |
| 2. | Greg Sutton* | 1989 | | 417 |
| 3. | Anthony Roberts | 1976 | | 402 |
| 4. | Greg Sutton* | 1990 | D- 9 1 | 393 |
| 5. | Richard Fuqua** | 1970 |)-71 | 353 |
| 6. | Sam McCants | 1973 | | 304 |
| 7. | Ray Thompson | 1991 | | 284 |
| 8. | Anthony Roberts | 1975 | | 277 |
| 9. 10. | Anthony Jones* Shawn Glover | 1990 2013 | | 276 273 |
| | <u>.D GOALS ATTEMPTED</u> | | | |
| RK | NAME | YEA | | FGA |
| 1. 2. | Greg Sutton* Richard Fugua | 1989 | 9-90 -72 | 976 941 |
| ∠. 3. | Greg Sutton* | 1971 | | 941 858 |
| 3. 4. | Anthony Roberts | 1976 | | 739 |
| 4. 5. | Sam McCants | 1973 | | 725 |
| 5. 6. | Richard Fugua | 1972 | | 713 |
| 7. | Richard Fugua | 1970 | | 701 |
| З. | Clarence Thompson* | | 9-90 | 602 |
| 9. | Anthony Roberts | 1975 | | 573 |
| 10. | Anthony Roberts | 1974 | i-75 | 566 |
| FIEL RK | <u>.D GOAL PERCENTAGE</u> NAME | (MIN. 150 A YEARS | ATT.) ATT. | PCT. |
| l. | Rufus Freeman* | 1989-90 | 133-194 | .686 |
| 2. | Brian Miles | 1985-86 | 103-157 | .656 |
| 3. | Shawn King | 2006-07 | 105-163 | .644 |
| 4. | Marcus Lewis | 2007-09 | 165-278 | .594 |
| 5. | Caleb Green | 2003-04 | 177-300 | .590 |
| | Mark Acres | 1981-82 | 109-186 | .586 |
| | Michael Craion | 2011-12 | 144-247 | .583 |
| 5. 7. | | | | |
| | Mark Acres Leon Irving | 1984-85 1998-99 | 221-380 114-196 | .582 .582 |

| | FIELD GOALS MADE | | | |
|-----------------|------------------------------------|---------------------|------------------|--------------------|
| RK | NAME | YEAR | | ЗРТМ |
| 1. 2. | Greg Sutton* | 1990 | | 185 170 |
| 2. 3. | Greg Sutton* Clarence Thompson* | 1989 1989 | | 170 |
| ٥. 4. | Ken Tutt | 2003 | | 101 |
| 5. | Warren Niles | 2012 | | 96 |
| 6. | Tim Gill | 1997- | -98 | 95 |
| 7. | Tim Gill | 1995 | | 87 |
| 8. | Moses Ehambe | 2007 | | 86 |
| 9. | Robert Jarvis | 2007 | | 85 |
| 10. | Nathan Binam Ken Tutt | 1999 2006 | | 84 84 |
| | Robert Jarvis | 2008 | | 84 |
| | | | | |
| | FG ATTEMPTS | V= 4 = | | |
| RK 1. | NAME Greg Sutton* | YEAR 1990 | | 3PTA 463 |
| ı. 2. | Greg Sutton* | 1989 | | 463 443 |
| 2. 3. | Clarence Thompson* | 1989 | | 367 |
| 4. | Greg Sutton | 1988 | | 251 |
| | Robert Jarvis | 2008 | | 251 |
| 6. | Warren Niles | 2012 | | 243 |
| 7. | Ken Tutt | 2003 | | 225 |
| 8. 9. | Nathan Binam Ken Tutt | 1999 2006 | | 223 217 |
| 9. 10. | Moses Ehambe | 2000 | | 212 |
| 10. | WIUSES LIIdilibe | 2007 | -00 | LIL |
| | Γ FG PERCENTAGE (MI | | | |
| RK | | YEAR | 3M-3A | 3PCT |
| 1. 2. | Tim Gill Shawn Glover | 1997-98 2013-14 | 95-196 25-52 | .485 .481 |
| z. 3. | Luke Spencer-Gardne | | 39-84 | .464 |
| 4. | Chris Riouse | 2005-06 | 57-123 | .463 |
| 5. | Aaron Young | 2015-16 | 32-70 | .457 |
| 6. | Tim Gill | 1995-96 | 87-193 | .451 |
| 7. | Ken Tutt | 2003-04 | 101-225 | .449 |
| 8. | Aaron Young | 2014-15 | 29-65 | .446 |
| 9. 10. | Josh Atkinson Eric Perru | 2002-03 1999-00 | 68-153 82-185 | .444 .443 |
| 10. | Life i City | 1555 00 | OL 103 | .445 |
| | E THROWS MADE | | | |
| RK | | YEAR | | FT |
| 1. 2. | Caleb Green Greg Sutton* | 2006 1989 | | 278 252 |
| 2. 3. | Caleb Green | 2005 | | 235 |
| 4. | Greg Sutton* | 1990 | | 229 |
| 5. | Caleb Green | 2004 | -05 | 213 |
| 6. | Obi Emegano | 2014 | -15 | 205 |
| 7. | Obi Emegano | 2015 | | 198 |
| 8. | Dominique Morrison | 2011- | | 189 |
| 9. 10. | Richard Fuqua Damen Bell-Holter | 1971- 2012- | | 160 159 |
| | Barrer Ber Honer | LOIL | 13 | 133 |
| | E THROWS ATTEMPTE | | _ | |
| RK | NAME | YEAR | | FTA |
| 1. 2. | Caleb Green Greg Sutton* | 2006 1989 | | 366 328 |
| 2. 3. | Caleb Green | 2005 | | 308 |
| ٥. 4. | Caleb Green | 2004 | | 283 |
| 5. | Greg Sutton* | 1990 | | 280 |
| 6. | Obi Emegano | 2014 | | 260 |
| 7. 8. | Obi Emegano Dominique Morrison | 2015 | | 232 |
| | | 2011- | 1/ | 229 |

Damen Bell-Holter

 RRE THROW PERCENTAGE (MIN. 75 ATT.)

 RK
 NAME
 YEARS
 ATT.

 1.
 Bobby Hodge**
 1967-68
 93-28

 2.
 Steve Bontrager
 1980-81
 73-38

10. Richard Fuqua

Sam Potter

Ken Tutt

Bill Hull**

Tim Gill

Obi Emegano

Robert Jarvis

Tim Gill

3.

5.

6.

2012-13

1971-72

1983-84

2004-05

1996-97

1968-69 1995-96

2015-16

L. Spencer-Gardner 2002-03 115-135

2007-08 104-122

ATT.

93-102 73-81

82-94

87-100

85-99

78-91

64-75

198-232

211

210

PCT.

.912 .901

.872

.870

.859

.857

.853

.853

.852

.852

| BLO | BLOCKED SHOTS | | | | |
|-----|-------------------|---------|-----|--|--|
| RK | NAME | YEARS | BLK | | |
| 1. | Kendrick Moore | 2001-02 | 103 | | |
| 2. | Kendrick Moore | 2002-03 | 94 | | |
| 3. | Alvin Scott | 1976-77 | 81 | | |
| 4. | Shawn King | 2006-07 | 81 | | |
| 5. | Shawn King | 2007-08 | 68 | | |
| 6. | Rocky Walls | 1997-98 | 58 | | |
| 7. | Mark Acres | 1982-83 | 54 | | |
| | Marvin Washington | 1987-88 | 54 | | |
| 9. | Shawn Glover | 2013-14 | 53 | | |
| 10. | Ray Thompson | 1991-92 | 50 | | |
| | Damen Bell-Holter | 2010-11 | 50 | | |
| | | | | | |
| | | | | | |
| STE | ALS | | | | |

| STEALS | | | |
|--------|--------------------|---------|-----|
| RK | NAME | YEARS | STL |
| 1. | Haywoode Workman | 1987-88 | 103 |
| 2. | Haywoode Workman | 1988-89 | 93 |
| 3. | Greg Sutton* | 1989-90 | 88 |
| 4. | Greg Sutton* | 1990-91 | 81 |
| 5. | Earl McClellan | 1996-97 | 77 |
| 6. | Akin Akin-Otiko | 1986-87 | 72 |
| 7. | Sebastian Neal | 1991-92 | 68 |
| 8. | Gary "Cat" Johnson | 1981-82 | 63 |
| 9. | Earl McClellan | 1995-96 | 62 |
| 10. | Larry Owens | 2004-05 | 58 |

^{*} Part of career spent at NAIA level

^{**} Part of career prior to ORU's move to NCAA Major College Division

| | ORU CAREER TOP 10 | | | | | |
|-----|--------------------|-----------|--------|--|--|--|
| RK | NAME | YEARS | POINTS | | | |
| 1. | Greg Sutton | 1988-91** | 3,070 | | | |
| 2. | Richard Fugua | 1969-73* | 3,004 | | | |
| 3. | Caleb Green | 2003-07 | 2,503 | | | |
| 4. | Anthony Roberts | 1973-77 | 2,341 | | | |
| 5. | Dominique Morrison | 2008-12 | 2,080 | | | |
| 6. | Mark Acres | 1981-85 | 2,038 | | | |
| 7. | Ken Tutt | 2003-07 | 2,019 | | | |
| 8. | Warren Niles | 2009-13 | 1,984 | | | |
| 9. | Tim Gill | 1994-98 | 1,959 | | | |
| 10. | Haywoode Workman | 1986-89 | 1,506 | | | |
| REE | OUNDS | | | | | |
| RK | NAME | YEARS | REB. | | | |
| 1. | Eddie Woods** | 1970-74 | 1,365 | | | |
| 2. | Caleb Green | 2003-07 | 1,189 | | | |
| 3. | Mark Acres | 1981-85 | 1,051 | | | |
| /1 | Bocky Walle | 100/-00 | 9/16 | | | |

| RK | NAME | YEARS | REB. |
|-----|-------------------|---------|-------|
| 1. | Eddie Woods** | 1970-74 | 1,365 |
| 2. | Caleb Green | 2003-07 | 1,189 |
| 3. | Mark Acres | 1981-85 | 1,051 |
| 4. | Rocky Walls | 1994-98 | 946 |
| 5. | Damen Bell-Holter | 2009-13 | 878 |
| 6. | Antonio Martin | 1977-80 | 857 |
| 7. | Anthony Roberts | 1973-77 | 800 |
| 8. | Jeff Acres | 1980-85 | 797 |
| 9. | Carl Hardaway** | 1966-70 | 750 |
| 10. | Howard Suggs* | 1988-90 | 681 |
| | | | |
| | | | |

| RK | NAME | YEARS | ASST. |
|-----|----------------------|---------|-------|
| 1. | Luke Spencer-Gardner | 2000-05 | 534 |
| 2. | Jonathan Bluitt | 2002-06 | 509 |
| 3. | Arnold Dugger | 1974-77 | 501 |
| 4. | Greg Sutton* | 1988-91 | 490 |
| 5. | Gary Johnson | 1978-82 | 481 |
| 6. | Earl McClellan | 1993-97 | 413 |
| 7. | Willie Irons | 1984-88 | 393 |
| 8. | Eric Perry | 1996-00 | 383 |
| 9. | Tim Gill | 1994-98 | 377 |
| 10. | Haywoode Workman | 1986-89 | 376 |

| FIEL | FIELD GOALS MADE | | | | |
|------|--------------------|---------|-------|--|--|
| RK | NAME | YEARS | FG | | |
| 1. | Richard Fuqua** | 1969-73 | 1,273 | | |
| 2. | Greg Sutton* | 1988-91 | 1,024 | | |
| 3. | Anthony Roberts | 1973-77 | 1,006 | | |
| 4 | Caleb Green | 2003-07 | 821 | | |
| 5. | Mark Acres | 1981-85 | 799 | | |
| 6. | Dominique Morrison | 2008-12 | 687 | | |
| 7. | Ken Tutt | 2003-07 | 684 | | |
| 8. | Warren Niles | 2009-13 | 674 | | |
| 9. | Tim Gill | 1994-98 | 664 | | |
| 10. | Carl Hardaway** | 1966-70 | 608 | | |

| FIEL | FIELD GOALS ATTEMPTED | | | | |
|------|-----------------------|---------|-------|--|--|
| RK | NAME | YEARS | FGA | | |
| 1. | Richard Fuqua** | 1969-73 | 2,838 | | |
| 2. | Greg Sutton* | 1988-91 | 2,398 | | |
| 3. | Anthony Roberts | 1973-77 | 2,007 | | |
| 4. | Ken Tutt | 2003-07 | 1,619 | | |
| 5. | Warren Niles | 2009-13 | 1,594 | | |
| 6. | Caleb Green | 2003-07 | 1,524 | | |
| 7. | Dominique Morrison | 2008-12 | 1,475 | | |
| 8. | Mark Acres | 1981-85 | 1,416 | | |
| 9. | Tim Gill | 1994-98 | 1,391 | | |
| 10. | Haywoode Workman | 1986-89 | 1,262 | | |

| FIEL | FIELD GOAL PERCENTAGE (MIN. 2 SEASONS & 200 FGM) | | | | | |
|------|--|---------|----------|------|--|--|
| RK | NAME | YEARS | FGM-FGA | PCT. | | |
| 1. | Shawn King | 2006-08 | 232-389 | .596 | | |
| 2. | Brandon Conley | 2012-16 | 249-432 | .576 | | |
| 3. | Brian Miles | 1983-87 | 274-480 | .571 | | |
| 4. | Marcus Lewis | 2007-09 | 277-489 | .566 | | |
| 5. | Mark Acres | 1981-85 | 799-1416 | .564 | | |
| 6. | Steven Roundtree | 2010-13 | 370-684 | .541 | | |
| 7. | Caleb Green | 2003-07 | 821-1524 | .539 | | |
| | Michael Craion | 2009-12 | 311-577 | .539 | | |
| 9. | Reggie Clement | 1980-83 | 265-495 | .535 | | |
| 10. | David Vaughn | 1972-73 | 232-438 | .530 | | |
| | Kevin Ford | 2008-10 | 233-440 | .530 | | |

| 3-P. | 3-PT FIELD GOALS MADE | | | | |
|------|-----------------------|---------|------|--|--|
| RK | NAME | YEARS | 3PTM | | |
| 1. | Greg Sutton* | 1988-91 | 438 | | |
| 2. | Tim Gill | 1994-98 | 333 | | |
| 3. | Ken Tutt | 2003-07 | 319 | | |
| 4. | Warren Niles | 2009-13 | 292 | | |
| 5. | Eric Perry | 1996-00 | 214 | | |
| 6. | Clarence Thompson* | 1988-90 | 205 | | |
| 7. | Josh Atkinson | 1999-04 | 203 | | |
| 8. | Moses Ehambe | 2004-08 | 183 | | |
| 9. | Luke Spencer-Gardner | 2000-05 | 171 | | |
| 10. | Robert Jarvis | 2008-09 | 169 | | |
| | | | | | |

| 3-PT FIELD GOALS ATTEMPTED | | | | |
|----------------------------|--------------------|---------|-------|--|
| RK | NAME | YEARS | 3PTA | |
| 1. | Greg Sutton* | 1988-91 | 1,157 | |
| 2. | Warren Niles | 2009-13 | 780 | |
| 3. | Ken Tutt | 2003-07 | 775 | |
| 4. | Tim Gill | 1994-98 | 757 | |
| 5. | Eric Perry | 1996-00 | 565 | |
| 6. | Clarence Thompson* | 1988-90 | 553 | |
| 7. | Josh Atkinson | 1999-04 | 539 | |
| 8. | Robert Jarvis | 2007-09 | 459 | |
| 9. | Moses Ehambe | 2004-08 | 447 | |
| 10. | Dominique Morrison | 2008-12 | 424 | |

| 3-PT | FIELD GOAL PERCENT | <u> AGE (MIN. 10</u> | <u> </u> | |
|------|----------------------|----------------------|----------|------|
| RK | NAME | YEAR | 3M-ATT. | PCT. |
| 1. | Chris Riouse | 2004-06 | 76-161 | .472 |
| 2. | Tim Gill | 1994-98 | 333-757 | .440 |
| 3. | Aaron Young | 2014-17 | 90-217 | .415 |
| | Luke Spencer-Gardner | 2001-05 | 171-412 | .415 |
| 4. | Ken Tutt | 2003-07 | 319-775 | .412 |
| 5. | Moses Ehambe | 2004-08 | 183-447 | .409 |
| 6. | Phillip Owens | 1997-99 | 56-139 | .403 |
| 7. | James Kruse | 1994-97 | 49-122 | .402 |
| 8. | Mikey Manghum | 2009-13 | 44-111 | .396 |
| 8. | Clifford Crenshaw | 1993-97 | 134-302 | .392 |
| 9. | Anthony Jones* | 1990-91 | 59-151 | .391 |
| 10. | Chad Wilkerson | 1995-99 | 116-299 | .388 |

| FRE | E THROWS MADE | | |
|-----|--------------------|---------|-----|
| RK | NAME | YEARS | FT |
| 1. | Caleb Green | 2003-07 | 852 |
| 2. | Greg Sutton* | 1988-91 | 584 |
| 3. | Dominique Morrison | 2008-12 | 543 |
| 4. | Richard Fuqua** | 1969-73 | 458 |
| 5. | Obi Emegano | 2013-16 | 433 |
| 6. | Damen Bell-Holter | 2009-13 | 371 |
| 7. | Mark Acres | 1981-85 | 440 |
| 8. | Haywoode Workman | 1986-89 | 339 |
| 9. | Ken Tutt | 2003-07 | 332 |
| 10. | Anthony Roberts | 1973-77 | 329 |

| FRE | E THROWS ATTEMPTED | | |
|-----|--------------------|---------|------|
| RK | NAME | YEARS | FTA |
| 1. | Caleb Green | 2003-07 | 1134 |
| 2. | Greg Sutton* | 1988-91 | 765 |
| 3. | Dominique Morrison | 2008-12 | 668 |
| 4. | Richard Fuqua** | 1969-73 | 658 |
| 5. | Mark Acres | 1981-85 | 632 |
| 6. | Obi Emegano | 2013-16 | 530 |
| 7. | Rocky Walls | 1994-98 | 527 |
| 8. | Damen Bell-Holter | 2009-13 | 510 |
| 9. | Derrick Taylor | 1996-00 | 489 |
| 10. | Anthony Roberts | 1973-77 | 434 |

| FRE | E THROW PERCENTA | IGE (MIN. 75 A | TT.) | |
|-----|------------------|----------------|---------|------|
| RK | NAME | YEARS | ATT. | PCT. |
| 1. | Steve Bontrager | 1979-81 | 103-117 | .880 |
| 2. | Bill Hull** | 1967-69 | 104-121 | .860 |
| 3. | Bobby Hodge** | 1966-68 | 169-198 | .854 |
| 4. | Sam Potter | 1983-85 | 131-156 | .840 |
| 5. | D.J. Jackson | 2012-14 | 96-116 | .828 |
| 6. | Tim Gill | 1994-98 | 302-365 | .827 |
| 7. | Jalen Bradley | 2015-17 | 109-133 | .820 |
| 8. | Kenny Bohanon | 1992-94 | 116-142 | .817 |
| | Obi Emegano | 2013-16 | 433-530 | .817 |
| 10. | Robert Jarvis | 2007-09 | 191-234 | .816 |

| BLO | CKED SHOTS | | |
|-----|-------------------|------------|-----|
| RK | NAME | YEARS | BLK |
| 1. | Kendrick Moore | 2001-03 | 197 |
| 2. | Mark Acres | 1981-85 | 164 |
| 3. | Shawn King | 2006-08 | 149 |
| 4 | Damen Bell-Holter | 2009-13 | 139 |
| 5. | Alvin Scott | 1973-77 | 131 |
| 6. | Rocky Walls | 1994-98 | 127 |
| 7. | ALBERT OWENS | 2014-PRES. | 110 |
| 8. | Antonio Martin | 1977-80 | 106 |
| 9. | Shawn Glover | 2012-14 | 97 |
| 10. | Brandon Conley | 2012-16 | 94 |
| | | | |
| | | | |

| STE | ALS | | |
|-----|--------------------|---------|-----|
| RK | NAME | YEARS | STL |
| 1. | Haywoode Workman | 1986-89 | 250 |
| 2. | Earl McClellan | 1993-97 | 215 |
| 3. | Greg Sutton* | 1988-91 | 213 |
| 4. | Tim Gill | 1994-98 | 172 |
| 5. | Rocky Walls | 1994-98 | 166 |
| 6. | Caleb Green | 2003-07 | 164 |
| 7. | Gary "Cat" Johnson | 1978-82 | 163 |
| 8. | Willie Irons | 1984-88 | 157 |
| 9. | Mark Acres | 1981-85 | 150 |
| | Akin Akin-Otiko | 1983-87 | 150 |
| 10. | Eric Perry | 1996-00 | 145 |

^{*} Part of career spent at NAIA level ** Part of career prior to ORU's move to NCAA Major College Division



ORU Men's Basketball ORU Combined Team Statistics (as of Dec 16, 2017) All games



| RECORD: | OVERALL | HOME | AWAY | NEUTRAL |
|----------------|---------|------|------|---------|
| ALL GAMES | 4-9 | 2-2 | 2-5 | 0-2 |
| CONFERENCE | 0-0 | 0-0 | 0-0 | 0-0 |
| NON-CONFERENCE | 4-9 | 2-2 | 2-5 | 0-2 |

| | | | | | Total | | 3-Poir | nt | F-Thro | W | | Rebou | ınds | | | | | | | | | |
|----|--------------------|-------|------|------|---------|------|---------|-------|---------|------|-----|-------|------|------|-----|----|-----|-----|-----|-----|------|------|
| ## | Player | gp-gs | min | avg | fg-fga | fg% | 3fg-fga | 3fg% | ft-fta | ft% | off | def | tot | avg | pf | dq | а | to | blk | stl | pts | avg |
| 44 | Owens, Albert | 12-11 | 334 | 27.8 | 69-152 | .454 | 1-1 | 1.000 | 29-45 | .644 | 21 | 37 | 58 | 4.8 | 17 | 0 | 7 | 15 | 17 | 9 | 168 | 14.0 |
| 23 | Nzekwesi, Emmanuel | 13-13 | 416 | 32.0 | 58-135 | .430 | 4-28 | .143 | 31-49 | .633 | 33 | 47 | 80 | 6.2 | 34 | 1 | 26 | 27 | 10 | 19 | 151 | 11.6 |
| 25 | White, Javan | 13-10 | 361 | 27.8 | 59-111 | .532 | 4-9 | .444 | 29-54 | .537 | 44 | 63 | 107 | 8.2 | 35 | 1 | 20 | 27 | 10 | 10 | 151 | 11.6 |
| 02 | Ruder, Austin | 8-8 | 267 | 33.4 | 31-80 | .388 | 22-58 | .379 | 8-9 | .889 | 3 | 29 | 32 | 4.0 | 13 | 0 | 18 | 13 | 0 | 6 | 92 | 11.5 |
| 10 | Kearns, Sam | 13-13 | 460 | 35.4 | 39-106 | .368 | 27-69 | .391 | 27-32 | .844 | 5 | 28 | 33 | 2.5 | 31 | 1 | 58 | 30 | 0 | 7 | 132 | 10.2 |
| 24 | Fuqua, R.J. | 10-8 | 311 | 31.1 | 28-77 | .364 | 12-32 | .375 | 11-19 | .579 | 3 | 27 | 30 | 3.0 | 20 | 1 | 25 | 24 | 2 | 14 | 79 | 7.9 |
| 52 | Miller, Chris | 13-2 | 147 | 11.3 | 26-49 | .531 | 0-0 | .000 | 9-16 | .563 | 13 | 14 | 27 | 2.1 | 40 | 1 | 3 | 15 | 5 | 4 | 61 | 4.7 |
| 03 | Harris, Jontray | 11-0 | 225 | 20.5 | 12-44 | .273 | 4-21 | .190 | 6-8 | .750 | 8 | 22 | 30 | 2.7 | 25 | 1 | 16 | 7 | 0 | 3 | 34 | 3.1 |
| 33 | Ahmedic, Emir | 6-0 | 42 | 7.0 | 6-14 | .429 | 0-0 | .000 | 4-6 | .667 | 1 | 3 | 4 | 0.7 | 11 | 0 | 0 | 1 | 0 | 3 | 16 | 2.7 |
| 32 | Manek, Kellen | 7-0 | 19 | 2.7 | 2-5 | .400 | 2-4 | .500 | 2-4 | .500 | 1 | 2 | 3 | 0.4 | 3 | 0 | 1 | 2 | 0 | 1 | 8 | 1.1 |
| 20 | Sutton, Spencer | 11-0 | 70 | 6.4 | 4-12 | .333 | 3-8 | .375 | 0-1 | .000 | 3 | 3 | 6 | 0.5 | 5 | 0 | 6 | 3 | 0 | 1 | 11 | 1.0 |
| 01 | Conley, James | 2-0 | 23 | 11.5 | 0-2 | .000 | 0-2 | .000 | 0-0 | .000 | 0 | 3 | 3 | 1.5 | 1 | 0 | 6 | 3 | 1 | 1 | 0 | 0.0 |
| | Team | | | | | | | | | | 35 | 21 | 56 | | | | | 11 | | | | |
| | Total | 13 | 2675 | | 334-787 | .424 | 79-232 | .341 | 156-243 | .642 | 170 | 299 | 469 | 36.1 | 235 | 6 | 186 | 178 | 45 | 78 | 903 | 69.5 |
| | Opponents | 13 | 2676 | | 369-779 | .474 | 105-308 | .341 | 171-249 | .687 | 150 | 336 | 486 | 37.4 | 236 | - | 225 | 162 | 52 | 83 | 1014 | 78.0 |

| TEAM STATISTICS | ORU | OPP |
|------------------------|---------|---------|
| SCORING | 903 | 1014 |
| Points per game | 69.5 | 78.0 |
| Scoring margin | -8.5 | - |
| FIELD GOALS-ATT | 334-787 | 369-779 |
| Field goal pct | .424 | .474 |
| 3 POINT FG-ATT | 79-232 | 105-308 |
| 3-point FG pct | .341 | .341 |
| 3-pt FG made per game | 6.1 | 8.1 |
| FREE THROWS-ATT | 156-243 | 171-249 |
| Free throw pct | .642 | .687 |
| F-Throws made per game | 12.0 | 13.2 |
| REBOUNDS | 469 | 486 |
| Rebounds per game | 36.1 | 37.4 |
| Rebounding margin | -1.3 | - |
| ASSISTS | 186 | 225 |
| Assists per game | 14.3 | 17.3 |
| TURNOVERS | 178 | 162 |
| Turnovers per game | 13.7 | 12.5 |
| Turnover margin | -1.2 | - |
| Assist/turnover ratio | 1.0 | 1.4 |
| STEALS | 78 | 83 |
| Steals per game | 6.0 | 6.4 |
| BLOCKS | 45 | 52 |
| Blocks per game | 3.5 | 4.0 |
| ATTENDANCE | 8758 | 33820 |
| Home games-Avg/Game | 4-2190 | 7-3872 |
| Neutral site-Avg/Game | - | 2-3356 |

| Score by Periods | 1st | 2nd | OT | OT2 | Totals |
|------------------|-----|-----|----|-----|--------|
| ORU | 404 | 474 | 15 | 10 | 903 |
| Opponents | 467 | 523 | 22 | 2 | 1014 |

| <u>Date</u> | Opponent | | Score | Att. |
|-------------|-------------------|-----|-------|------|
| 11/10/17 | AVILA | W | 86-72 | 2521 |
| 11/13/17 | at Tulsa | L | 71-90 | 4437 |
| 11/16/17 | at Oklahoma State | L | 48-91 | 4268 |
| 11/20/17 | vs Montana | L | 64-69 | 0 |
| 11/21/17 | at Pepperdine | L | 76-80 | 1239 |
| 11242017 | at Penn State | L | 48-86 | 4463 |
| 11/27/17 | OAKLAND | Lot | 86-93 | 1754 |
| 11/29/17 | at Kansas State | L | 68-77 | 7273 |
| 12/02/17 | at Little Rock | Wo2 | 74-66 | 2111 |
| 12-05-17 | vs UNLV | L | 66-92 | 6713 |
| 12/8/17 | SOUTHERN NAZARENE | L | 60-68 | 2152 |
| 12/10/17 | MISSOURI STATE | W | 73-66 | 2331 |
| 12/16/17 | at FGCU | W | 83-64 | 3316 |

^{* -} Conference game



ORU Men's Basketball ORU Points-Rebounds-Assists (as of Dec 16, 2017) All games



| | | | | 01 | 02 | 03 | 10 | 20 | 23 | 24 |
|-------------------|----------|-------|---|------------|------------|------------|------------|------------|------------|----------|
| Opponent | Date | Score | | CONLEY,JAM | RUDER,AUST | HARRIS,JON | KEARNS,SAM | SUTTON,SPE | NZEKWESI,E | FUQUA,RJ |
| AVILA | 11/10/17 | 86-72 | W | 0-3-4 | 15-7-0 | DNP | 5-1-1 | 0-1-1 | 10-7-0 | 10-3-4 |
| at Tulsa | 11/13/17 | 71-90 | L | 0-0-2 | 13-3-5 | DNP | 9-2-4 | 0-1-0 | 18-9-2 | 10-4-1 |
| at Oklahoma State | 11/16/17 | 48-91 | L | DNP | 6-4-1 | 0-2-1 | 3-1-3 | 2-0-0 | 8-6-1 | 4-3-1 |
| vs Montana | 11/20/17 | 64-69 | L | DNP | 19-5-3 | 0-0-0 | 10-1-3 | DNP | 9-6-1 | 3-4-5 |
| at Pepperdine | 11/21/17 | 76-80 | L | DNP | 11-4-3 | 0-1-1 | 13-2-7 | DNP | 17-7-5 | 5-2-3 |
| at Penn State | 11242017 | 48-86 | L | DNP | 3-2-1 | 9-4-1 | 8-2-1 | 3-3-2 | 11-6-1 | DNP |
| OAKLAND | 11/27/17 | 86-93 | L | DNP | 20-5-3 | 0-0-2 | 15-4-4 | 3-1-3 | 5-5-3 | DNP |
| at Kansas State | 11/29/17 | 68-77 | L | DNP | 5-2-2 | 7-5-1 | 21-4-4 | 0-0-0 | 6-3-4 | DNP |
| at Little Rock | 12/02/17 | 74-66 | W | DNP | DNP | 3-7-3 | 9-4-7 | 0-0-0 | 10-7-3 | 15-5-0 |
| vs UNLV | 12-05-17 | 66-92 | L | DNP | DNP | 4-3-2 | 10-2-5 | 0-0-0 | 10-7-0 | 4-2-3 |
| SOUTHERN NAZARENE | 12/8/17 | 60-68 | L | DNP | DNP | 4-5-0 | 9-3-4 | 0-0-0 | 6-2-0 | 9-2-1 |
| MISSOURI STATE | 12/10/17 | 73-66 | W | DNP | DNP | 5-1-3 | 13-6-8 | 0-0-0 | 17-4-2 | 9-4-3 |
| at FGCU | 12/16/17 | 83-64 | W | DNP | DNP | 2-2-2 | 7-1-7 | 3-0-0 | 24-11-4 | 10-1-4 |
| | | | | | | | | | | |
| | | | | 25 | 32 | 33 | 44 | 52 | | |
| Opponent | Date | Score | | WHITE,JAVA | MANEK,KELL | AHMEDIC,EM | OWENS,ALBE | MILLER,CHR | _ | |
| AVILA | 11/10/17 | 86-72 | W | 9-12-2 | 7-2-0 | 0-0-0 | 23-9-1 | 7-2-0 | | |
| at Tulsa | 11/13/17 | 71-90 | L | 10-4-0 | 0-0-0 | DNP | 7-1-2 | 4-2-1 | | |
| at Oklahoma State | 11/16/17 | 48-91 | L | 3-2-2 | 0-0-0 | DNP | 16-6-0 | 6-2-0 | | |
| vs Montana | 11/20/17 | 64-69 | L | 3-5-1 | DNP | 6-1-0 | 8-4-0 | 6-3-0 | | |
| at Pepperdine | 11/21/17 | 76-80 | L | 12-4-1 | 0-0-0 | DNP | 16-4-2 | 2-2-0 | | |
| at Penn State | 11242017 | 48-86 | L | 2-4-2 | 0-0-0 | 3-0-0 | 3-5-0 | 6-1-0 | | |
| OAKLAND | 11/27/17 | 86-93 | L | 6-5-2 | DNP | DNP | 33-10-1 | 4-3-0 | | |
| at Kansas State | 11/29/17 | 68-77 | L | 14-11-0 | 0-0-0 | DNP | 13-5-1 | 2-3-0 | | |
| at Little Rock | 12/02/17 | 74-66 | W | 18-20-4 | DNP | DNP | 19-5-0 | 0-0-0 | | |
| vs UNLV | 12-05-17 | 66-92 | L | 24-12-3 | DNP | 2-1-0 | 8-2-0 | 4-1-0 | | |
| SOUTHERN NAZARENE | 12/8/17 | 60-68 | L | 11-11-2 | 1-1-1 | 0-0-0 | 14-4-0 | 6-1-0 | | |
| MICCOLIDICTATE | 40/40/47 | 70.00 | | 4404 | DND | | DND | 40.0.4 | | |
| MISSOURI STATE | 12/10/17 | 73-66 | W | 14-6-1 | DNP | 5-2-0 | DNP | 10-2-1 | | |



ORU Men's Basketball

ORU Team Game-by-Game Comparison (as of Dec 16, 2017) **All games**



| Opponent | 1st | 2nd | Score | Mar | Total FG | FG Pct | 3-Pointers | 3FG Pct | Free Throws | FT Pct | Rebo | unds | Assist | T/Over | Block | Steal | Fouls |
|-------------------|-------|-------|-------|------|-------------|-----------|-------------|-----------|-------------|-----------|-------|------|--------|--------|-------|-------|-------|
| AVILA | 45/30 | 41/42 | 86-72 | +14 | 35-75/26-60 | .467/.433 | 5-18/10-24 | .278/.417 | 11-20/10-18 | .550/.556 | 51/34 | +17 | 13/13 | 10/16 | 5/1 | 11/4 | 18/18 |
| Tulsa | 30/45 | 41/45 | 71-90 | (19) | 26-59/31-57 | .441/.544 | 6-20/8-21 | .300/.381 | 13-21/20-27 | .619/.741 | 34/35 | (1) | 17/13 | 19/14 | 3/6 | 5/9 | 25/22 |
| Oklahoma State | 27/44 | 21/47 | 48-91 | (43) | 20-60/35-70 | .333/.500 | 3-18/13-33 | .167/.394 | 5-8/8-11 | .625/.727 | 33/47 | (14) | 9/23 | 12/7 | 2/6 | 2/5 | 14/10 |
| Montana | 24/31 | 40/38 | 64-69 | (5) | 23-52/24-56 | .442/.429 | 8-16/4-22 | .500/.182 | 10-15/17-22 | .667/.773 | 31/34 | (3) | 13/18 | 16/10 | 3/4 | 6/10 | 18/18 |
| Pepperdine | 40/33 | 36/47 | 76-80 | (4) | 28-56/27-51 | .500/.529 | 8-20/7-17 | .400/.412 | 12-17/19-26 | .706/.731 | 27/32 | (5) | 22/14 | 14/13 | 4/2 | 3/5 | 23/19 |
| Penn State | 19/38 | 29/48 | 48-86 | (38) | 19-57/32-57 | .333/.561 | 6-16/9-20 | .375/.450 | 4-7/13-19 | .571/.684 | 30/38 | (8) | 8/16 | 18/10 | 3/7 | 7/14 | 13/13 |
| OAKLAND | 32/42 | 49/39 | 86-93 | (7) | 33-72/33-68 | .458/.485 | 10-22/10-24 | .455/.417 | 10-14/17-28 | .714/.607 | 38/46 | (8) | 18/21 | 11/10 | 9/2 | 6/3 | 24/18 |
| Kansas State | 34/42 | 34/35 | 68-77 | (9) | 21-57/29-60 | .368/.483 | 5-16/8-26 | .313/.308 | 21-26/11-17 | .808/.647 | 36/35 | +1 | 12/19 | 9/9 | 2/4 | 4/7 | 17/20 |
| Little Rock | 23/18 | 31/36 | 74-66 | +8 | 26-61/28-77 | .426/.364 | 6-22/4-30 | .273/.133 | 16-28/6-11 | .571/.545 | 53/42 | +11 | 17/17 | 24/16 | 6/3 | 4/5 | 13/24 |
| UNLV | 28/41 | 38/51 | 66-92 | (26) | 26-74/32-59 | .351/.542 | 4-14/9-17 | .286/.529 | 10-16/19-29 | .625/.655 | 35/47 | (12) | 13/27 | 11/15 | 1/4 | 9/5 | 26/19 |
| SOUTHERN NAZARENE | 26/30 | 34/38 | 60-68 | (8) | 17-52/22-53 | .327/.415 | 5-16/5-25 | .313/.200 | 21-35/19-23 | .600/.826 | 35/41 | (6) | 8/12 | 13/16 | 3/8 | 8/7 | 17/22 |
| MISSOURI STATE | 34/38 | 39/28 | 73-66 | +7 | 26-49/26-57 | .531/.456 | 9-20/7-24 | .450/.292 | 12-23/7-10 | .522/.700 | 26/35 | (9) | 18/14 | 7/10 | 2/3 | 3/3 | 14/18 |
| FGCU | 42/35 | 41/29 | 83-64 | +19 | 34-63/24-54 | .540/.444 | 4-14/11-25 | .286/.440 | 11-13/5-8 | .846/.625 | 40/20 | +20 | 18/18 | 14/16 | 2/2 | 10/6 | 13/15 |

Note: Game totals are displayed in the format TEAM/OPPONENT for each category



ORU Men's Basketball ORU Season/Career Statistics (as of Dec 16, 2017) All games



SEASON STATISTICS

CAREER STATISTICS

| SUMMARY gp-gs min/g fg% 3fg% ff% r/g a/g stl blk pts/g gp-gs min/g fg% 3fg% ff% r/g a/g stl blk pts/g Owens, Albert 12-11 27.8 .454 1.000 .644 4.8 0.6 9 17 14.0 107-69 22.5 .462 .240 .665 4.3 0.6 40 127 10.5 Nzekwesi, Emmanuel 13-13 32.0 .430 .143 .633 6.2 2.0 19 10 11.6 36-15 18.4 .510 .400 .577 5.4 0.9 16 32 6.9 Ruder, Austin 8-8 33.4 .388 .379 .889 4.0 2.3 6 0 11.5 8-8 33.4 .388 .379 .899 4.0 2.3 6 0 11.5 8-8 33.4 .388 .379 .579 3.0 |
|--|
| Nzekwesi, Emmanuel 13-13 32.0 .430 .143 .633 6.2 2.0 19 10 11.6 43-42 26.6 .441 .247 .648 6.3 1.4 37 25 10.3 White, Javan 13-10 27.8 .532 .444 .537 8.2 1.5 10 10 11.6 36-15 18.4 .510 .400 .577 5.4 0.9 16 32 6.9 Ruder, Austin 8-8 33.4 .388 .379 .889 4.0 2.3 6 0 11.5 8-8 33.4 .388 .379 .889 4.0 2.3 6 0 11.5 Kearns, Sam 13-13 35.4 .368 .391 .844 2.5 4.5 7 0 10.2 13-13 13-14 10.0 1.1 1 |
| White, Javan 13-10 27.8 .532 .444 .537 8.2 1.5 10 10 11.6 36-15 18.4 .510 .400 .577 5.4 0.9 16 32 6.9 Ruder, Austin 8-8 33.4 .388 .379 .889 4.0 2.3 6 0 11.5 8-8 33.4 .388 .379 .889 4.0 2.3 6 0 11.5 Kearns, Sam 13-13 35.4 .368 .391 .844 2.5 4.5 7 0 10.2 13-13 35.4 .368 .391 .844 2.5 4.5 7 0 10.2 Fuqua, R.J. 10-8 31.1 .364 .375 .579 3.0 2.5 14 2 7.9 10-8 31.1 .364 .375 .579 3.0 2.5 14 2 7.9 Miller, Chris 13-2 11.3 .531 .000 .563 2.1 0.2 4 5 4.7 41-4 10.7 .486 .000 .636 2.3 0.2 5 14 2 7.9 Miller, Chris 11-0 20.5 .273 .190 .750 2.7 1.5 3 0 3.1 29-0 13.7 .365 .280 .560 2.0 0.8 5 1 3.1 Ahmedic, Emir 6-0 7.0 .429 .000 .667 0.7 0.0 3 0 2.7 6-0 7.0 .429 .000 .667 0.7 0.0 3 0 2.7 Manek, Kellen 7-0 2.7 .400 .500 .500 0.4 0.1 1 0 1.1 7-0 2.7 .400 .500 .500 0.4 0.1 1 0 1.1 Sutton, Spencer 11-0 6.4 .333 .375 .000 0.5 0.5 0.5 1 0 1.0 11-0 6.4 .333 .375 .000 0.5 0.5 1 0 1.0 Conley, James 2-0 11.5 .000 .000 .000 .000 1.5 3.0 1 1 0.0 2-0 11.5 .000 .000 .000 1.5 3.0 1 1 0.0 Secondary 11.6 Secondary 11.5 2.454 1-1 1.000 29-45 .644 168 14.0 449-972 .462 6-25 .240 224-337 .665 1128 10.5 Nzekwesi, Emmanuel 58-135 .430 4-28 .143 31-49 .633 151 11.6 100-196 .510 4-10 .400 45-78 .577 249 6.9 |
| Ruder, Austin 8-8 33.4 .388 .379 .889 4.0 2.3 6 0 11.5 8-8 33.4 .388 .379 .889 4.0 2.3 6 0 11.5 Kearns, Sam 13-13 35.4 .368 .391 .844 2.5 4.5 7 0 10.2 13-13 35.4 .368 .391 .844 2.5 4.5 7 0 10.2 Fuqua, R.J. 10-8 31.1 .364 .375 .579 3.0 2.5 14 2 7.9 10-8 31.1 .364 .375 .579 3.0 2.5 14 2 7.9 Miller, Chris 13-2 11.3 .531 .000 .563 2.1 0.2 4 5 4.7 41-4 10.7 .486 .000 .636 2.3 0.2 5 14 2 7.9 Miller, Chris 11-0 20.5 .273 .190 .750 2.7 1.5 3 0 3.1 29-0 13.7 .365 .280 .560 2.0 0.8 5 1 3.1 Ahmedic, Emir 6-0 7.0 .429 .000 .667 0.7 0.0 3 0 2.7 6-0 7.0 .429 .000 .667 0.7 0.0 3 0 2.7 Manek, Kellen 7-0 2.7 .400 .500 .500 0.4 0.1 1 0 1.1 7-0 2.7 .400 .500 .500 0.4 0.1 1 0 1.1 Sutton, Spencer 11-0 6.4 .333 .375 .000 0.5 0.5 1 0 1.0 11-0 6.4 .333 .375 .000 0.5 0.5 1 0 1.0 11.0 Conley, James 2-0 11.5 .000 .000 .000 .000 1.5 3.0 1 1 0.0 2-0 11.5 .000 .000 .000 1.5 3.0 1 1 0.0 2-0 11.5 .000 .000 .000 1.5 3.0 1 1 0.0 2-0 11.5 .000 .000 .000 1.5 3.0 1 1 0.0 1.5 Nzekwesi, Emmanuel 58-135 .430 4-28 .143 31-49 .633 151 11.6 175-397 .441 24-97 .247 70-108 .648 444 10.3 White, Javan 59-111 .532 4-9 .444 29-54 .537 151 11.6 100-196 .510 4-10 .400 45-78 .577 249 6.9 |
| Kearns, Sam 13-13 35.4 .368 .391 .844 2.5 4.5 7 0 10.2 13-13 35.4 .368 .391 .844 2.5 4.5 7 0 10.2 13-13 35.4 .368 .391 .844 2.5 4.5 7 0 10.2 13-13 35.4 .368 .391 .844 2.5 4.5 7 0 10.2 13-13 35.4 .368 .391 .844 2.5 4.5 7 0 10.2 13-13 35.4 .368 .391 .844 2.5 4.5 7 0 10.2 10-8 31.1 .364 .375 .579 3.0 2.5 14 2 7.9 Miller, Chris 13-2 11.3 .531 .000 .560 2.1 0.2 4 5 4.7 41-4 10.7 .486 .000 .636 2.3 0.2 5 1 3.1 Ahmeric, Emir |
| Fuqua, R.J. 10-8 31.1 .364 .375 .579 3.0 2.5 14 2 7.9 10-8 31.1 .364 .375 .579 3.0 2.5 14 2 7.9 Miller, Chris 13-2 11.3 .531 .000 .563 2.1 0.2 4 5 4.7 41-4 10.7 .486 .000 .636 2.3 0.2 5 14 3.8 Harris, Jontray 11-0 20.5 .273 .190 .750 2.7 1.5 3 0 3.1 29-0 13.7 .365 .280 .560 2.0 0.8 5 1 3.1 Ahmedic, Emir 6-0 7.0 .429 .000 .667 0.7 0.0 3 0 2.7 6-0 7.0 .429 .000 .667 0.7 0.0 3 0 2.7 Manek, Kellen 7-0 2.7 .400 .500 .500 0.4 0.1 1 0 1.1 7-0 2.7 .400 .500 .500 0.4 0.1 1 0 1.1 Sutton, Spencer 11-0 6.4 .333 .375 .000 0.5 0.5 1 0 1.0 11-0 6.4 .333 .375 .000 0.5 0.5 1 0 1.0 Conley, James 2-0 11.5 .000 .000 .000 .000 1.5 3.0 1 1 0.0 2-0 11.5 .000 .000 .000 1.5 3.0 1 1 0.0 2-0 11.5 .000 .000 .000 1.5 3.0 1 1 0.0 2-0 11.5 .000 .000 .000 .000 1.5 3.0 1 1 0.0 2-0 11.5 .000 .000 .000 .000 1.5 3.0 1 1 0.5 Nzekwesi, Emmanuel 58-135 .430 4-28 .143 31-49 .633 151 11.6 175-397 .441 24-97 .247 70-108 .648 444 10.3 White, Javan 59-111 .532 4-9 .444 29-54 .537 151 11.6 100-196 .510 4-10 .400 45-78 .577 249 6.9 |
| Miller, Chris 13-2 11.3 .531 .000 .563 2.1 0.2 4 5 4.7 41-4 10.7 .486 .000 .636 2.3 0.2 5 14 3.8 Harris, Jontray 11-0 20.5 .273 .190 .750 2.7 1.5 3 0 3.1 29-0 13.7 .365 .280 .560 2.0 0.8 5 1 3.1 Ahmedic, Emir 6-0 7.0 .429 .000 .667 0.7 0.0 3 0 2.7 6-0 7.0 .429 .000 .667 0.7 0.0 3 0 2.7 Manek, Kellen 7-0 2.7 .400 .500 .500 0.4 0.1 1 0 1.1 7-0 2.7 .400 .500 .500 0.4 0.1 1 0 1.1 Sutton, Spencer 11-0 6.4 .333 .375 .000 0.5 0.5 1 0 1.0 11-0 6.4 .333 .375 .000 0.5 0.5 1 0 1.0 Conley, James 2-0 11.5 .000 .000 .000 .000 1.5 3.0 1 1 0.0 2-0 11.5 .000 .000 .000 1.5 3.0 1 1 0.0 2-0 11.5 .000 .000 .000 .000 1.5 3.0 1 1 0.0 2-0 11.5 .000 .000 .000 .000 1.5 3.0 1 1 0.0 2-0 11.5 .000 .000 .000 .000 1.5 3.0 1 1 0.5 Nzekwesi, Emmanuel 58-135 .430 4-28 .143 31-49 .633 151 11.6 175-397 .441 24-97 .247 70-108 .648 444 10.3 White, Javan 59-111 .532 4-9 .444 29-54 .537 151 11.6 100-196 .510 4-10 .400 45-78 .577 249 6.9 |
| Harris, Jontray 11-0 20.5 .273 .190 .750 2.7 1.5 3 0 3.1 29-0 13.7 .365 .280 .560 2.0 0.8 5 1 3.1 Ahmedic, Emir 6-0 7.0 .429 .000 .667 0.7 0.0 3 0 2.7 6-0 7.0 .429 .000 .667 0.7 0.0 3 0 2.7 Manek, Kellen 7-0 2.7 .400 .500 .500 0.4 0.1 1 0 1.1 7-0 2.7 .400 .500 .500 0.4 0.1 1 0 1.1 Sutton, Spencer 11-0 6.4 .333 .375 .000 0.5 0.5 1 0 1.0 11-0 6.4 .333 .375 .000 0.5 0.5 1 0 1.0 Conley, James 2-0 11.5 .000 .000 .000 1.5 3.0 1 1 0.0 2-0 11.5 .000 .000 .000 1.5 3.0 1 1 0.0 2-0 11.5 .000 .000 .000 1.5 3.0 1 1 0.0 2-0 11.5 .000 .000 .000 .000 1.5 3.0 1 1 0.0 2-0 11.5 .000 .000 .000 .000 1.5 3.0 1 1 0.0 2-0 11.5 .000 .000 .000 .000 .000 .000 1.5 3.0 1 1 0.0 2-0 11.5 .000 .000 .000 .000 .000 .000 1.5 3.0 1 1 0.0 2-0 11.5 .000 .000 .000 .000 .000 .000 .00 |
| Ahmedic, Emir 6-0 7.0 429 .000 .667 0.7 0.0 3 0 2.7 6-0 7.0 .429 .000 .667 0.7 0.0 3 0 2.7 Manek, Kellen 7-0 2.7 .400 .500 .500 0.4 0.1 1 0 1.1 7-0 2.7 .400 .500 .500 0.4 0.1 1 0 1.1 Sutton, Spencer 11-0 6.4 .333 .375 .000 0.5 0.5 1 0 1.0 11-0 6.4 .333 .375 .000 0.5 0.5 1 0 1.0 Conley, James 2-0 11.5 .000 .000 .000 1.5 3.0 1 1 0.0 2-0 11.5 .000 .000 .000 1.5 3.0 1 1 0.0 2-0 11.5 .000 .000 .000 1.5 3.0 1 1 0.0 2-0 11.5 .000 .000 .000 1.5 3.0 1 1 0.0 2-0 11.5 .000 .000 .000 .000 1.5 3.0 1 1 0.0 2-0 11.5 .000 .000 .000 .000 1.5 3.0 1 1 0.0 2-0 11.5 .000 .000 .000 .000 .000 .000 1.5 3.0 1 1 0.0 2-0 11.5 .000 .000 .000 .000 .000 .000 1.5 3.0 1 1 0.0 2-0 11.5 .000 .000 .000 .000 .000 .000 .00 |
| Manek, Kellen 7-0 2.7 .400 .500 .500 0.4 0.1 1 0 1.1 7-0 2.7 .400 .500 .500 0.4 0.1 1 0 1.1 Sutton, Spencer 11-0 6.4 .333 .375 .000 0.5 0.5 1 0 1.0 11-0 6.4 .333 .375 .000 0.5 0.5 1 0 1.0 Conley, James 2-0 11.5 .000 .000 .000 1.5 3.0 1 1 0.0 2-0 11.5 .000 .000 .000 1.5 3.0 1 1 0.0 2-0 11.5 .000 .000 .000 1.5 3.0 1 1 0.0 2-0 11.5 .000 .000 .000 1.5 3.0 1 1 0.0 2-0 11.5 .000 .000 .000 .000 1.5 3.0 1 1 0.0 2-0 11.5 .000 .000 .000 .000 1.5 3.0 1 1 0.0 2-0 11.5 .000 .000 .000 .000 .000 1.5 3.0 1 1 0.0 2-0 11.5 .000 .000 .000 .000 .000 .000 1.5 3.0 1 1 0.0 2-0 11.5 .000 .000 .000 .000 .000 .000 .00 |
| Sutton, Spencer 11-0 6.4 .333 .375 .000 0.5 0.5 1 0 1.0 11-0 6.4 .333 .375 .000 0.5 0.5 1 0 1.0 Conley, James 2-0 11.5 .000 .000 .000 1.5 3.0 1 1 0.0 2-0 11.5 .000 .000 .000 1.5 3.0 1 1 0.0 2-0 11.5 .000 .000 .000 1.5 3.0 1 1 0.0 2-0 11.5 .000 .000 .000 1.5 3.0 1 1 0.0 2-0 11.5 .000 .000 .000 .000 1.5 3.0 1 1 0.0 2-0 11.5 .000 .000 .000 .000 1.5 3.0 1 1 0.0 2-0 11.5 .000 .000 .000 .000 1.5 3.0 1 1 0.0 2-0 11.5 .000 .000 .000 .000 .000 1.5 3.0 1 1 0.0 2-0 11.5 .000 .000 .000 .000 .000 1.5 3.0 1 1 0.0 2-0 11.5 .000 .000 .000 .000 .000 .000 1.5 3.0 1 1 0.0 2-0 11.5 .000 .000 .000 .000 .000 .000 .00 |
| Conley, James 2-0 11.5 .000 .000 .000 1.5 3.0 1 1 0.0 2-0 11.5 .000 .000 .000 1.5 3.0 1 1 0.0 SCORING fg-fga fg% 3fg-fga 3fg% ft-fta ft% pts pts/g fg-fga fg% 3fg-fga 3fg% ft-fta ft% pts pts/g Owens, Albert 69-152 .454 1-1 1.000 29-45 .644 168 14.0 449-972 .462 6-25 .240 224-337 .665 1128 10.5 Nzekwesi, Emmanuel 58-135 .430 4-28 .143 31-49 .633 151 11.6 175-397 .441 24-97 .247 70-108 .648 444 10.3 White, Javan 59-111 .532 4-9 .444 29-54 .537 151 11.6 100-196 .510 4-10 .400 45-78 .577 249 6.9 |
| SCORING fg-fga fg% 3fg-fga 3fg% ft-fta ft% pts pts/g fg-fga fg% 3fg-fga 3fg% ft-fta ft% pts pts/g Owens, Albert 69-152 .454 1-1 1.000 29-45 .644 168 14.0 449-972 .462 6-25 .240 224-337 .665 1128 10.5 Nzekwesi, Emmanuel 58-135 .430 4-28 .143 31-49 .633 151 11.6 175-397 .441 24-97 .247 70-108 .648 444 10.3 White, Javan 59-111 .532 4-9 .444 29-54 .537 151 11.6 100-196 .510 4-10 .400 45-78 .577 249 6.9 |
| Owens, Albert 69-152 .454 1-1 1.000 29-45 .644 168 14.0 449-972 .462 6-25 .240 224-337 .665 1128 10.5 Nzekwesi, Emmanuel 58-135 .430 4-28 .143 31-49 .633 151 11.6 175-397 .441 24-97 .247 70-108 .648 444 10.3 White, Javan 59-111 .532 4-9 .444 29-54 .537 151 11.6 100-196 .510 4-10 .400 45-78 .577 249 6.9 |
| Nzekwesi, Emmanuel 58-135 .430 4-28 .143 31-49 .633 151 11.6 175-397 .441 24-97 .247 70-108 .648 444 10.3 White, Javan 59-111 .532 4-9 .444 29-54 .537 151 11.6 100-196 .510 4-10 .400 45-78 .577 249 6.9 |
| White, Javan 59-111 .532 4-9 .444 29-54 .537 151 11.6 100-196 .510 4-10 .400 45-78 .577 249 6.9 |
| |
| Puder Austin 31.80 388 22.58 370 8.0 880 02 11.5 21.90 328 22.58 370 8.0 000 02 14.5 |
| |
| Kearns, Sam 39-106 .368 27-69 .391 27-32 .844 132 10.2 39-106 .368 27-69 .391 27-32 .844 132 10.2 |
| Fuqua, R.J. 28-77 .364 12-32 .375 11-19 .579 79 7.9 28-77 .364 12-32 .375 11-19 .579 79 7.9 |
| Miller, Chris 26-49 .531 0-0 .000 9-16 .563 61 4.7 67-138 .486 0-0 .000 21-33 .636 155 3.8 |
| Harris, Jontray 12-44 .273 4-21 .190 6-8 .750 34 3.1 31-85 .365 14-50 .280 14-25 .560 90 3.1 |
| Ahmedic, Emir 6-14 .429 0-0 .000 4-6 .667 16 2.7 6-14 .429 0-0 .000 4-6 .667 16 2.7 |
| Manek, Kellen 2-5 .400 2-4 .500 2-4 .500 8 1.1 2-5 .400 2-4 .500 2-4 .500 8 1.1 |
| Sutton, Spencer 4-12 .333 3-8 .375 0-1 .000 11 1.0 4-12 .333 3-8 .375 0-1 .000 11 1.0 |
| Conley, James 0-2 .000 0-2 .000 0-0 .000 0 0.0 0-2 .000 0-0 .000 0 0.0 |
| TOTALS o-reb d-reb t-reb pf fo ast to a/to o-reb d-reb t-reb pf fo ast to a/to |
| TOTALS o-reb d-reb t-reb pf fo ast to a/to o-reb d-reb t-reb pf fo ast to a/to Owens, Albert 21 37 58 17 0 7 15 0.5 162 300 462 187 3 62 129 0.5 |
| Nzekwesi, Emmanuel 33 47 80 34 1 26 27 1.0 85 188 273 114 3 62 72 0.9 |
| White, Javan 44 63 107 35 1 20 27 0.7 73 120 193 93 3 32 48 0.7 |
| Ruder, Austin 3 29 32 13 0 18 13 1.4 3 29 32 13 0 18 13 1.4 |
| Kearns, Sam 5 28 33 31 1 58 30 1.9 5 28 33 31 1 58 30 1.9 |
| Fugua, R.J. 3 27 30 20 1 25 24 1.0 3 27 30 20 1 25 24 1.0 |
| Miller, Chris 13 14 27 40 1 3 15 0.2 38 58 96 111 3 9 50 0.2 |
| Harris, Jontray 8 22 30 25 1 16 7 2.3 12 45 57 37 1 23 15 1.5 |
| Ahmedic, Emir 1 3 4 11 0 0 1 0.0 1 3 4 11 0 0 1 0.0 |
| Manek, Kellen 1 2 3 3 0 1 2 0.5 1 2 3 3 0 1 2 0.5 |
| Sutton, Spencer 3 3 6 5 0 6 3 2.0 3 3 6 5 0 6 3 2.0 |
| Conley, James 0 3 3 1 0 6 3 2.0 0 3 3 1 0 6 3 2.0 |

PREVIOUS BOX SCORES

Official Basketball Box Score -- Game Totals -- Final Statistics Oral Roberts vs UNLV 12/5/2017 7:00 PM at MGM Grand Garden Arena (Las Vegas, Nev.)



Southern Nazarene vs ORU

12/8/17 7 p.m. at Tulsa, Okla. (Mabee Center)



Oral Roberts 66 - 2-8

| ## | Player | - 1 | FG-FGA | FG-FGA | FT-FTA | Off | Def | Tot | PF | TP | Α | ТО | Blk | Stl | Min |
|----|-------------------|-----|--------|--------|--------|-----|-----|-----|----|----|----|----|-----|-----|-----|
| 10 | KEARNS,SAM | 3 | 3-12 | 3-8 | 1-2 | 1 | 1 | 2 | 4 | 10 | 5 | 1 | 0 | 1 | 35 |
| 23 | NZEKWESI,EMMANUEL | f | 5-9 | 0-1 | 0-1 | 1 | 6 | 7 | 1 | 10 | 0 | 2 | 0 | 2 | 34 |
| 24 | FUQUA,RJ g | 9 | 2-11 | 0-2 | 0-1 | 0 | 2 | 2 | 4 | 4 | 3 | 2 | 0 | 1 | 31 |
| 25 | WHITE, JAVAN | f | 9-17 | 1-3 | 5-7 | 10 | 2 | 12 | 3 | 24 | 3 | 1 | 1 | 3 | 32 |
| 44 | OWENS,ALBERT 0 | 0 | 3-12 | 0-0 | 2-2 | 1 | 1 | 2 | 2 | 8 | 0 | 1 | 0 | 1 | 18 |
| 03 | HARRIS,JONT RAY | | 1-5 | 0-0 | 2-3 | 0 | 3 | 3 | 3 | 4 | 2 | 1 | 0 | 0 | 25 |
| 20 | SUTTON, SPENCER | | 0-1 | 0-0 | 0-0 | 0 | 0 | 0 | 0 | 0 | 0 | 0 | 0 | 0 | 4 |
| 33 | AHMEDIC,EMIR | | 1-4 | 0-0 | 0-0 | 0 | 1 | 1 | 4 | 2 | 0 | 1 | 0 | 1 | 13 |
| 52 | MILLER,CHRIS | | 2-3 | 0-0 | 0-0 | 0 | 1 | 1 | 5 | 4 | 0 | 1 | 0 | 0 | 8 |
| | TEAM | | | | | 4 | 1 | 5 | 0 | | | 1 | | | |
| | TOTALS | | 26-74 | 4-14 | 10-16 | 17 | 18 | 35 | 26 | 66 | 13 | 11 | 1 | 9 | 200 |
| | | | | | | | | | | | | | | | |

| FG % | 1st Half: | 11-34 | 32.4% | 2nd Half: | 15-40 | 37.5% | Game: | 26-74 | 35.1% |
|-------|-----------|-------|-------|-----------|-------|-------|-------|-------|-------|
| 3FG % | 1st Half: | 2-9 | 22.2% | 2nd Half: | 2-5 | 40.0% | Game: | 4-14 | 28.6% |
| FT % | 1st Half: | 4-6 | 66.7% | 2nd Half: | 6-10 | 60.0% | Game: | 10-16 | 62.5% |

| UNLV | 92 | - | 7-2 |
|------|----|---|-----|
| | | | |

| | | | i otai | 3-Ptr Kebounds | | | | | | | | | | | |
|----|----------------------|-----|--------|----------------|--------|-----|-----|-----|----|----|----|----|-----|-----|-----|
| ## | Player | FC | G-FGA | FG-FGA | FT-FTA | Off | Def | Tot | PF | TP | Α | TO | Blk | Stl | Min |
| 01 | CLYBURN,KRIS (| 3 | 3-4 | 1-2 | 1-1 | 4 | 4 | 8 | 2 | 8 | 3 | 3 | 0 | 0 | 26 |
| 10 | JUISTON,SHAKUR | f 9 | 9-12 | 0-0 | 1-2 | 1 | 6 | 7 | 3 | 19 | 3 | 1 | 0 | 3 | 28 |
| 24 | JOHNSON, JORDAN | 9 | 2-6 | 1-3 | 2-4 | 0 | 3 | 3 | 1 | 7 | 11 | 0 | 0 | 1 | 30 |
| 30 | MOORING, JOVAN | 9 5 | 5-11 | 3-7 | 2-2 | 0 | 1 | 1 | 0 | 15 | 4 | 4 | 0 | 0 | 27 |
| 44 | MCCOY,BRANDON (| 6 | 6-12 | 0-0 | 5-6 | 1 | 5 | 6 | 4 | 17 | 1 | 3 | 4 | 0 | 22 |
| 00 | GREEN,JAY | | 1-1 | 0-0 | 0-0 | 0 | 0 | 0 | 1 | 2 | 0 | 0 | 0 | 0 | 3 |
| 02 | SMITH, ANTHONY | | 1-1 | 1-1 | 1-2 | 1 | 1 | 2 | 0 | 4 | 0 | 0 | 0 | 0 | 13 |
| 03 | HARDY,AMAURI | | 3-5 | 3-4 | 1-2 | 0 | 1 | 1 | 1 | 10 | 1 | 0 | 0 | 1 | 20 |
| 11 | DEMBELE, CHEICKNA | | 1-3 | 0-0 | 2-4 | 4 | 1 | 5 | 2 | 4 | 1 | 2 | 0 | 0 | 13 |
| 14 | BECK,TERVELL | | 0-3 | 0-0 | 2-4 | 1 | 2 | 3 | 2 | 2 | 3 | 1 | 0 | 0 | 12 |
| 34 | DIONG, CHEIKH MBACKE | | 1-1 | 0-0 | 2-2 | 0 | 2 | 2 | 3 | 4 | 0 | 1 | 0 | 0 | 6 |
| | TEAM | | | | | 0 | 9 | 9 | 0 | | | 0 | | | |
| | TOTALS | 3 | 2-59 | 9-17 | 19-29 | 12 | 35 | 47 | 19 | 92 | 27 | 15 | 4 | 5 | 200 |
| | | | | | | | | | | | | | | | |

Deadball Rebounds: 7,1

| FG % | 1st Half: | 15-28 | 53.6% | 2nd Half: | 17-31 | 54.8% | Game: | 32-59 | 54.2% |
|-------|-----------|-------|-------|-----------|-------|-------|-------|-------|-------|
| 3FG % | 1st Half: | 4-9 | 44.4% | 2nd Half: | 5-8 | 62.5% | Game: | 9-17 | 52.9% |
| FT % | 1st Half: | 7-10 | 70.0% | 2nd Half: | 12-19 | 63.2% | Game: | 19-29 | 65.5% |

Officials: Chris Rastatter, Shawn Lehigh, Kelly Self Technical Fouls: Oral Roberts- None. UNLV- None. Attendance: 6713

| Score by periods | 1st | 2nd | Total |
|------------------|-----|-----|-------|
| Oral Roberts | 28 | 38 | 66 |
| UNLV | 41 | 51 | 92 |

Last FG - ORU 2nd-01:30, UNLV 2nd-00:44. Largest lead - Oral Roberts by 5 1st-08:24; UNLV by 27 2nd-00:44 ORU led for 8:26. UNLV led for 27:26. Game was tied for 4:08.

| | In | Off | 2nd | Fast | |
|--------------------|---------------|--------|---------|-------|-------|
| Points | Paint | T/O | Chance | Break | Bench |
| ORU | 40 | 20 | 18 | 4 | 10 |
| UNLV | 38 | 12 | 18 | 6 | 26 |
| Score tied - 3 tir | nes; Lead cha | nged - | 7 times | | |

ORU

Southern Nazarene 68 • 7-1

Total 3-Ptr

| | | lotal | 3-Ptr | | Rel | ooun | ıds | | | | | | | |
|----|------------------|--------|--------|--------|-----|------|-----|----|----|----|----|-----|-----|-----|
| ## | Player | FG-FGA | FG-FGA | FT-FTA | Off | Def | Tot | PF | TP | Α | TO | Blk | Stl | Min |
| 32 | Noah Starkey c | 5-6 | 0-0 | 0-0 | 1 | 4 | 5 | 5 | 10 | 1 | 0 | 1 | 1 | 29 |
| 03 | Micah Speight g | 7-14 | 3-10 | 4-5 | 0 | 4 | 4 | 2 | 21 | 2 | 2 | 1 | 2 | 36 |
| 13 | Chris Stephens g | 1-2 | 1-2 | 3-4 | 0 | 6 | 6 | 3 | 6 | 1 | 5 | 2 | 0 | 17 |
| 22 | Quaylon Newton g | 3-5 | 0-0 | 1-2 | 7 | 5 | 12 | 4 | 7 | 1 | 3 | 3 | 0 | 22 |
| 25 | Jhonathan Dunn g | 3-14 | 0-6 | 2-2 | 0 | 2 | 2 | 0 | 8 | 3 | 3 | 0 | 2 | 35 |
| 01 | RJ Palmer | 0-2 | 0-0 | 3-4 | 0 | 2 | 2 | 1 | 3 | 0 | 2 | 1 | 0 | 10 |
| 10 | Coleman Edwards | 0-4 | 0-4 | 0-0 | 0 | 1 | 1 | 0 | 0 | 0 | 0 | 0 | 0 | 9 |
| 11 | Jared Starkey | 0-0 | 0-0 | 2-2 | 1 | 2 | 3 | 4 | 2 | 1 | 0 | 0 | 0 | 9 |
| 15 | Zach Johnson | 0-2 | 0-2 | 2-2 | 1 | 2 | 3 | 1 | 2 | 3 | 1 | 0 | 1 | 23 |
| 33 | Ashton Charles | 3-4 | 1-1 | 2-2 | 0 | 1 | 1 | 2 | 9 | 0 | 0 | 0 | 1 | 10 |
| | Team | | | | 1 | 1 | 2 | | | | | | | |
| | Totals | 22-53 | 5-25 | 19-23 | 11 | 30 | 41 | 22 | 68 | 12 | 16 | 8 | 7 | 200 |

FG % 1st Half: 11-28 39.3% 2nd half: 11-25 44.0% Game: 22-53 41.5% 3FG % 1st Half: 3-14 21.4% 2nd half: 2-11 18.2% Game: 5-25 20.0% FT % 1st Half: 5-5 10.00. 2nd half: 14-18 77.8% Game: 19-23 82.61

ORU 60 • 2-9

| | | | Total | 3-Ptr | | Rel | oour | ıds | | | | | | | |
|----|--------------------|---|--------|--------|--------|-----|------|-----|----|----|---|----|-----|-----|-----|
| ## | Player | | FG-FGA | FG-FGA | FT-FTA | Off | Def | Tot | PF | TP | Α | TO | Blk | Stl | Min |
| 23 | Nzekwesi, Emmanuel | f | 2-9 | 0-1 | 2-5 | 0 | 2 | 2 | 1 | 6 | 0 | 2 | 1 | 2 | 28 |
| 25 | White, Javan | f | 3-5 | 0-0 | 5-8 | 5 | 6 | 11 | 2 | 11 | 2 | 3 | 0 | 0 | 33 |
| 44 | Owens, Albert | С | 5-13 | 1-1 | 3-6 | 2 | 2 | 4 | 2 | 14 | 0 | 2 | 1 | 2 | 29 |
| 10 | Kearns, Sam | g | 2-8 | 1-5 | 4-4 | 1 | 2 | 3 | 2 | 9 | 4 | 1 | 0 | 2 | 39 |
| 24 | Fuqua, R.J. | g | 2-8 | 2-5 | 3-6 | 0 | 2 | 2 | 2 | 9 | 1 | 4 | 0 | 1 | 39 |
| 03 | Harris, Jontray | | 1-4 | 1-3 | 1-2 | 0 | 5 | 5 | 3 | 4 | 0 | 0 | 0 | 0 | 16 |
| 20 | Sutton, Spencer | | 0-0 | 0-0 | 0-0 | 0 | 0 | 0 | 1 | 0 | 0 | 0 | 0 | 0 | 2 |
| 32 | Manek, Kellen | | 0-2 | 0-1 | 1-2 | 0 | 1 | 1 | 0 | 1 | 1 | 0 | 0 | 1 | 4 |
| 33 | Ahmedic, Emir | | 0-0 | 0-0 | 0-0 | 0 | 0 | 0 | 1 | 0 | 0 | 0 | 0 | 0 | 3 |
| 52 | Miller, Chris | | 2-3 | 0-0 | 2-2 | 1 | 0 | 1 | 3 | 6 | 0 | 1 | 1 | 0 | 7 |
| | Team | | | | | 5 | 1 | 6 | | | | | | | |
| | Totals | | 17-52 | 5-16 | 21-35 | 14 | 21 | 35 | 17 | 60 | 8 | 13 | 3 | 8 | 200 |

FG % 1st Half: 10-28 55.7% 2nd half: 7-24 29.2% Game: 17-52 32.7% 3FG % 1st Half: 2-7 28.6% 2nd half: 3-9 33.3% Game: 5-16 31.3% FT % 1st Half: 4-8 50.0% 2nd half: 17-27 63.0% Game: 21-35 60.0%

Officials: Toby Martinez, Chris Pacsi, Michael Swoboda Technical fouls: Southern Nazarene-None. ORU-None. Attendance: 2152

| Score by periods | 1st | 2nd | Total |
|-------------------|-----|-----|-------|
| Southern Nazarene | 30 | 38 | 68 |
| ORII | 26 | 34 | 60 |

Last FG - SNU 2nd-00:44, ORU 2nd-00:34. Largest lead - SNU by 13 2nd-07:00, ORU by 5 1st-10:13. SNU led for 30:24. ORU led for 04:14. Game was tied for 05:22.

Score tied - 6 times. Lead changed - 3 times.



Missouri State 66 • 9-3

15 Jarrid Rhodes f 24 Alize Johnson f 11 Jarred Dixon g

J.T. Miller
Mustafa Lawrence
Reggie Scurry
Ryan Kreklow
Tanveer Bhullar

Player 05 Obediah Church

Official Basketball Box Score -- Game Totals -- Final Statistics

Missouri State vs ORU 12/10/17 3 p.m. at Tulsa, Okla. (Mabee Center)

Rebounds

Total 3-Ptr Rebounds
FG-FGA FG-FGA FT-FTA Off Def Tot PF TP

7 2-2 0-0 0-1 3 2 5 2 4
7 6-14 2-9 0-0 3 2 5 2 14
7 3-13 1-6 2-2 1 6 7 2 9
7 4-8 1-2 0-0 2 1 3 2 9
7 4-9 1-3 4-5 0 5 5 1 13
7 0-0 0-0 0-0 0 0 0 1 0
7 5-7 0-0 1-2 2 4 6 3 11
7 2-4 2-4 0-0 0 0 0 4 6
7 0-0 0-0 0-0 0 2 2 1 1
7 2-4 2-4 7 10 1 2 2 2 1 0
7 1 1 2 2

26-57 7-24 7-10 12 23 35 18

Total 3-Ptr



36 34 38

3 200

66 14 10

ORU

| OR | U 83 • 4-9 | | | | | | | | | | | | | | |
|----|--|---|--------|--------|--------|-----|------|-----|----|----|----|----|-----|-----|-----|
| | | | Total | 3-Ptr | | Rel | bour | ıds | | | | | | | |
| ## | Player | | FG-FGA | FG-FGA | FT-FTA | Off | Def | Tot | PF | TP | Α | TO | Blk | Stl | Min |
| 23 | Nzekwesi, Emmanuel | f | 9-13 | 0-2 | 6-6 | 4 | 7 | 11 | 2 | 24 | 4 | 4 | 0 | 3 | 39 |
| 25 | White, Javan | f | 11-14 | 0-1 | 3-5 | 5 | 6 | 11 | 0 | 25 | 0 | 2 | 0 | 0 | 38 |
| 52 | Miller, Chris | f | 2-5 | 0-0 | 0-0 | 2 | 3 | 5 | 4 | 4 | 1 | 3 | 0 | 3 | 19 |
| 10 | Kearns, Sam | g | 2-8 | 1-6 | 2-2 | 0 | 1 | 1 | 1 | 7 | 7 | 4 | 0 | 0 | 37 |
| 24 | Fuqua, R.J. | g | 4-7 | 2-3 | 0-0 | 0 | 1 | 1 | 5 | 10 | 4 | 0 | 1 | 0 | 22 |
| 03 | Harris, Jontray | | 1-3 | 0-1 | 0-0 | 0 | 2 | 2 | 1 | 2 | 2 | 1 | 0 | 2 | 22 |
| 20 | Sutton, Spencer | | 1-1 | 1-1 | 0-0 | 0 | 0 | 0 | 0 | 3 | 0 | 0 | 0 | 0 | 3 |
| 44 | Owens, Albert | | 4-12 | 0-0 | 0-0 | 1 | 2 | 3 | 0 | 8 | 0 | 0 | 1 | 2 | 20 |
| | Team | | | | | 5 | 1 | 6 | | | | | | | |
| | Totals | | 34-63 | 4-14 | 11-13 | 17 | 23 | 40 | 13 | 83 | 18 | 14 | 2 | 10 | 200 |
| | FC N 1-11-16 17 22 F2 10 2-11-16 17 21 F4 00 C 24 62 F4 00 | | | | | | | | | | | | | | |

Official Basketball Box Score -- Game Totals -- Final Statistics

ORU vs FGCU

12/16/17 8:15 PM at Alico Arena (Fort Myers, FL)

FG % 1st Half: 17-32 53.1% 2nd half: 17-31 54.8% Game: 34-63 54.0% SFG % 1st Half: 2-9 22.2% 2nd half: 2-5 40.0% Game: 41-14 28.6% FT % 1st Half: 6-6 100.0 2nd half: 5-7 71.4% Game: 11-13 84.6%

SUMMIT

FG % 1st Half: 16-29 55.2% 2nd half: 10-28 35.7% Game: 26-57 45.6% 3FG % 1st Half: 5-13 38.5% 2nd half: 2-11 88.2% Game: 7-24 29.2% FT % 1st Half: 1-3 33.3% 2nd half: 6-7 85.7% Game: 7-10 70.0% ORU 73 • 3-9

Team

Totals

| UK | U /3 • 3-9 | | | | | | | | | | | | | | |
|----|--------------------|---|--------|--------|--------|-----|------|-----|----|----|----|----|-----|-----|-----|
| | | | Total | 3-Ptr | | Rel | boun | ds | | | | | | | |
| ## | Player | | FG-FGA | FG-FGA | FT-FTA | Off | Def | Tot | PF | TP | Α | TO | Blk | Stl | Min |
| 23 | Nzekwesi, Emmanuel | f | 6-13 | 2-3 | 3-5 | 3 | 1 | 4 | 2 | 17 | 2 | 1 | 1 | 1 | 36 |
| 25 | White, Javan | f | 5-7 | 2-2 | 2-6 | 1 | 5 | 6 | 3 | 14 | 1 | 1 | 1 | 1 | 33 |
| 52 | Miller, Chris | С | 4-4 | 0-0 | 2-5 | 0 | 2 | 2 | 4 | 10 | 1 | 2 | 0 | 0 | 17 |
| 10 | Kearns, Sam | g | 4-6 | 3-5 | 2-2 | 0 | 6 | 6 | 1 | 13 | 8 | 2 | 0 | 1 | 39 |
| 24 | Fuqua, R.J. | g | 3-9 | 2-7 | 1-2 | 1 | 3 | 4 | 0 | 9 | 3 | 1 | 0 | 0 | 34 |
| 03 | Harris, Jontray | | 2-4 | 0-2 | 1-1 | 0 | 1 | 1 | 3 | 5 | 3 | 0 | 0 | 0 | 27 |
| 20 | Sutton, Spencer | | 0-1 | 0-1 | 0-0 | 0 | 0 | 0 | 0 | 0 | 0 | 0 | 0 | 0 | 3 |
| 33 | Ahmedic, Emir | | 2-5 | 0-0 | 1-2 | 1 | 1 | 2 | 1 | 5 | 0 | 0 | 0 | 0 | 11 |
| | Team | | | | | 0 | 1 | 1 | | | | | | | |
| | Totals | | 26-49 | 9-20 | 12-23 | 6 | 20 | 26 | 14 | 73 | 18 | 7 | 2 | 3 | 200 |

FG % 1st Half: 13-27 48.1% 2nd half: 13-22 59.1% Game: 26-49 53.1% 3FG % 1st Half: 4-12 33.3% 2nd half: 5-8 62.5% Game: 9-20 45.0% FT% 1st Half: 4-5 80.0% 2nd half: 8-18 44.4% Game: 12-23 52.2%

Officials: Rob Keuneman, Eric Curry, John Hampton Technical fouls: Missouri State-None. ORU-None. Attendance: 2331

| Score by periods | 1st | 2nd | Total |
|------------------|-----|-----|-------|
| Missouri State | 38 | 28 | 66 |
| ORU | 34 | 39 | 73 |

Last FG - MSU 2nd-01:41, ORU 2nd-04:07. Largest lead - MSU by 11 1st-04:07, ORU by 7 1st-18:03. MSU led for 19:11. ORU led for 16:36. Game was tied for 04:13.

| Points | In Paint | Off T/O | 2nd Chance | Fast Break | Bench |
|------------|-------------|------------|---------------|---------------|----------|
| MSU ORU | 22 26 | 5 | 15 7 | 2 | 17 10 |

| FG | CU 64 • 7-5 | | | | | | | | | | | | | | |
|----|---------------------|---|--------|--------|--------|-----|------|-----|----|----|----|----|-----|-----|-----|
| | | | Total | 3-Ptr | | Rel | boun | ds | | | | | | | |
| ## | Player | | FG-FGA | FG-FGA | FT-FTA | Off | Def | Tot | PF | TP | Α | TO | Blk | Stl | Min |
| 24 | GILMORE, Michael | f | 4-9 | 0-1 | 2-3 | 0 | 4 | 4 | 3 | 10 | 2 | 0 | 0 | 1 | 27 |
| 32 | SIMMONS, Antravious | f | 3-4 | 0-0 | 0-0 | 3 | 2 | 5 | 3 | 6 | 1 | 0 | 0 | 1 | 25 |
| 05 | JOHNSON, Zach | g | 1-3 | 1-2 | 0-0 | 1 | 0 | 1 | 0 | 3 | 8 | 4 | 0 | 3 | 29 |
| 11 | TERRELL, Christian | g | 5-12 | 4-7 | 0-0 | 2 | 0 | 2 | 1 | 14 | 2 | 3 | 1 | 0 | 34 |
| 31 | MERCURIUS, Dinero | g | 2-7 | 2-7 | 0-0 | 0 | 0 | 0 | 2 | 6 | 0 | 1 | 0 | 0 | 21 |
| 00 | GOODWIN, Brandon | | 7-12 | 3-6 | 3-3 | 0 | 1 | 1 | 0 | 20 | 5 | 6 | 0 | 1 | 30 |
| 02 | KO, Joshua | | 0-0 | 0-0 | 0-0 | 0 | 0 | 0 | 0 | 0 | 0 | 0 | 0 | 0 | 0+ |
| 03 | ROGERS, Darnell | | 1-2 | 1-2 | 0-0 | 0 | 0 | 0 | 0 | 3 | 0 | 0 | 0 | 0 | 6 |
| 13 | SCOTT Jr, RaySean | | 1-3 | 0-0 | 0-0 | 0 | 2 | 2 | 3 | 2 | 0 | 0 | 0 | 0 | 11 |
| 15 | DOYLE, Ricky | | 0-1 | 0-0 | 0-0 | 0 | 0 | 0 | 2 | 0 | 0 | 2 | 1 | 0 | 9 |
| 20 | McADOO, Ryan | | 0-1 | 0-0 | 0-0 | 0 | 1 | 1 | 0 | 0 | 0 | 0 | 0 | 0 | 2 |
| 21 | ERNST, Brady | | 0-0 | 0-0 | 0-2 | 0 | 0 | 0 | 0 | 0 | 0 | 0 | 0 | 0 | 4 |
| 33 | MAHONEY, Dolan | | 0-0 | 0-0 | 0-0 | 0 | 0 | 0 | 0 | 0 | 0 | 0 | 0 | 0 | 2 |
| | Team | | | | | 2 | 2 | 4 | 1 | | | | | | |
| | Totals | | 24-54 | 11-25 | 5-8 | 8 | 12 | 20 | 15 | 64 | 18 | 16 | 2 | 6 | 200 |

FG % 1st Half: 14-29 48.3% 2nd half: 10-25 40.0% Game: 24-54 44.4% 3FG % 1st Half: 6-12 50.0% 2nd half: 5-13 38.5% Game: 11-25 44.0% FT% 1st Half: 1-1 10.00 2nd half: 4-7 57.1% Game: 5-8 62.5%

Officials: Jeff Pon (R), Christopher Ford, Ken Washington Technical fouls: ORU-None. FGCU-TEAM. Attendance: 3316 FGCU Ranked #12 In CollegeInsider.com Mid-Major Poll

| Score by periods | 1st | 2nd | Total |
|------------------|-----|-----|-------|
| ORU | 42 | 41 | 83 |
| FGCU | 35 | 29 | 64 |

Last FG - ORU 2nd-00:42, FGCU 2nd-02:11. Largest lead - ORU by 20 2nd-02:26, FGCU by 3 1st-19:01. ORU led for 34:43. FGCU led for 04:18. Game was tied for 00:59.

Off 2nd Fast T/O Chance Break 24 19 19 12 9 5

Score tied - 0 times. Lead changed - 3 times.

WHAT'S COMING BACK IN 2017-18

| CATEGORY | PERCENTAGE RETURNING |
|------------------|-----------------------|
| Games Started | 38.6 (58 of 150) |
| Min . Played | 35.1 (2,122 of 6,050) |
| <u>Points</u> | 42.8 (965 of 2,252) |
| Field Goals Made | 47.2 (383 of 810) |
| 3-Pt . FGs Made | 15.2 (33 of 216) |
| Free Throws Made | 39.9 (166 of 416) |
| Rebounds | 44.1 (456 of 1,034) |
| Assists | 18.4 (78 of 423) |
| Steals | 21.6 (35 of 162) |
| <u>Blocks</u> | 70.5 (62 of 88) |

RETURNING LEADERS

| Points per Game | Owens (17.4) |
|-------------------|----------------|
| Field Goals Made | Owens (206) |
| Field Goal Pct . | Owens (.492) |
| 3-Pt . FGs Made | Nzekwesi (20) |
| 3-Pt Pct. | Harris (.345) |
| Free Throws Made | Owens (107) |
| Free Throw Pct . | Owens (.728) |
| Rebounds Per Game | Nzekwesi (6.4) |
| Assists Per Game | Nzekwesi (1.2) |
| Blocks Per Game | Owens (1.2) |
| Steals Per Game | Nzekwesi (0.6) |
| | |


SQUAD BREAKDOWN

| Starters Returning (2) | Nzekwesi, Owens |
|--------------------------------|------------------------------|
| Starters Lost (3) | Anderson, Bradley, Martin |
| Others Returning (5) | Harris, Manek*, Miller, |
| | Sutton*, White* |
| Newcomers (5) | Ahmedic, Fuqua, |
| | Kearns, Ruder, Showman |
| Freshmen (4) Ahme | edic, Fuqua, Manek*, Sutton* |
| Sophomores (5) | Kearns, Miller, |
| | Nzekwesi, Showman, White* |
| Juniors (1) | <u>Harris</u> |
| Seniors (2) | Owens, Ruder |
| *Redshirted the 2016-17 season | า |



| WINS BY SUMMIT LEAGUE SCHOOLS SING | (Entering 2017-18) CE 2001 |
|------------------------------------|-----------------------------------|
| ORAL ROBERTS 1 | 305 |
| South Dakota ³ | 297 |
| North Dakota State 2 | 294 |
| South Dakota State ² | 293 |
| Omaha ⁴ | 286 |
| Denver ⁵ | 241 |
| Fort Wayne ² | 218 |
| Western Illinois | 164 |

- Played in the Southland for two seasons (2012-13, 2013-14)
 Joined the Summit League in 2007
 Joined the Summit League in 2012
 Joined the Summit League in 2013



2017-18 ROSTER

| NO. | NAME | POS. | HT. | WT. | CL. | HOMETOWN (HIGH SCHOOL/PREVIOUS SCHOOL) |
|-----|-----------------|------|------|-----|-------|---|
| 2 | Austin Ruder | G | 6-3 | 200 | Sr. | Nixa, Mo. (Nixa HS/Missouri State) |
| 3 | Jontray Harris | G | 6-4 | 180 | R-Jr. | Austin, Texas (Reagan HS/Hesston College) |
| 10 | Sam Kearns | G | 6-0 | 190 | So. | San Antonio, Texas (Clemens HS/North Platte CC) |
| 14 | Josiah Showman | G | 6-5 | 210 | So. | Tulsa, Okla. (Home-schooled / St. Gregory's) |
| 20 | Spencer Sutton | G | 6-4 | 215 | R-Fr. | Tulsa, Okla. (Holland Hall HS) |
| 23 | Emmanuel Nzekwe | si F | 6-8 | 230 | So. | Trophy Club, Texas (Byron Nelson HS) |
| 24 | R.J. Fuqua | G | 5-11 | 170 | Fr. | Tulsa, Okla. (Booker T. Washington HS) |
| 25 | Javan White | F | 6-10 | 230 | R-So. | Ames, Iowa (Ames HS) |
| 32 | Kellen Manek | F | 6-7 | 227 | R-Fr. | Harrah, Okla. (Harrah HS) |
| 33 | Emir Ahmedic | F | 6-8 | 250 | Fr. | Kladanj, Bosnia and Herzegovina (Southwest Christian Acad.) |
| 44 | Albert Owens | C | 6-9 | 262 | Sr. | Dallas, Texas (Trinity Christian HS) |
| 52 | Chris Miller | F | 6-8 | 261 | So. | Tulsa, Okla. (Booker T. Washington HS) |

HEAD COACH: Paul Mills ASSOCIATE HEAD COACH: Rodney Perry **ASST. COACHES:** Talvin Hester

Sam Patterson

DIR. OF OPERATIONS: Steve Upshaw **ATHLETIC TRAINER: VIDEO COORDINATOR: GRADUATE ASSISTANT:** Freddie Zamora **MANAGERS:**

John Joslin lain Laymon Jonathan VanKeulen,

Lorenz Ross, Luke Smith, Duncan White

PRONUNCIATION GUIDE

Austin Ruder Jontray Harris Sam Kearns

Emmanuel Nzekwesi

- RUDE-er JOHN-tray
 - curr-ns nez-uh-KWAY-zee
- R.J. Fuqua 24 25 33 Javan White
- f-YOU-quay
- JAY-vuhn uh-MEER ah-MED-itch Emir Ahmedic



| RETURNI | ERS | SEASON HIGHS | CAREER HIGHS |
|---------|---|---|--|
| #3 | Points: Field Goals: 3-pt Made: FT Made: Rebounds: Assists: Steals: | 9, at Penn State (11/24/17) 4. at Penn State (11/24/17) 1 (4x), Most recently vs. Southern Nazarene (12/8/17) 2, at K-State (11/29/17), at UNLV (12/5/17) 7. at Little Rock (12/2/17), vs. Missouri St. (12/10/17) 3, at Little Rock (12/2/17), vs. Missouri St. (12/10/17) 2, at FGCU (12/16/17) | Points: 11, vs. John Brown (12/10/16) Field Goals: 4, vs. John Brown (12/10/16), at Penn State (11/24/17) 3-pt Made: 3, vs. John Brown (12/10/16) FT Made: 4, vs. Montana (11/21/16) Rebounds: 7, at Little Rock (12/2/17), vs. Missouri St. (12/2/17) Assists: 3, at Little Rock (12/2/17), vs. Missouri St. (12/10/17) Steals: 2, vs. Montana (11/21/16), at FGCU (12/16/17) |
| #23 | Points: Field Goals: 3-pt Made: FT Made: Rebounds: Assists: Steals: | 24, at FGCU (12/16/17). 9, at FGCU (12/16/17) 2, vs. Missouri 51. (12/10/17) 6, at K-State (11/29/17), at FGCU (12/16/17) 11, at FGCU (12/16/17) 5, at Pepperdine (11/21/17) 3, vs. Montana (11/20/17), at FGCU (12/16/17) | Points: 24, at FGCU (12/16/17) Field Goals: 9, at FGCU (12/16/17) 3-pt Made: 2 (6x), Most recently vs. Missouri St. (12/10/17) FT Made: 6, at K-State (11/29/17), at FGCU (12/16/17) Rebounds: 17, vs. Rogers State (11/14/16) Assists: 5, at Pepperdine (11/12/17) Steals: 3 (3x), Most recently at FGCU (12/16/17) |
| #25 | Points: Field Goals: FT Made: Rebounds: Assists: Steals: Blocks: | 25, at FGCU (12/16/17) 11, at FGCU (12/16/17) 5, at UNLV (12/5/17), vs. Southern Nazarene (12/8/17) 20, at Little Rock (12/2/17) 4, at Little Rock (12/2/17) 3, at UNLV (12/5/17) 2, at Tulsa (11/13/17) | Points: 25, at FGCU (12/16/17) Field Goals: 11, at FGCU (12/16/17) FT Made: 5, at UNLV (12/5/17), vs. Southern Nazarene (12/8/17) Rebounds: 20, at Little Rock (12/2/17) Assists: 4, at Little Rock (12/2/17) Steals: 3, at UNLV (12/5/17) Blocks: 2, at Tulsa (11/13/17) |
| #44 | Points: Field Goals: FT Made: Rebounds: Assists: Steals: Blocks: | 33. vs. Oakland (11/27/17) 16. vs. Oakland (11/27/17) 7. at K-State (11/29/17) 10. vs. Oakland (11/27/17) 2. at Tulsa (11/13/17). at Pepperdine (11/21/17) 2, vs. Southern Nazarene (12/8/17), at FGCU (12/16/17) 7. vs. Oakland (11/27/17) | Points: 33, vs. Oakland (11/27/17) Field Goals: 16, vs. Oakland (11/27/17) FT Made: 10, vs. Fort Wayne (1/28/17) Rebounds: 10, vs. Oakland (11/27/17) Assists: 3 (4x), Most recently at South Dakota State (2/4/17) Steals: 3, vs. Western Illinois (2/8/17) Blocks: 7, vs. Oakland (11/27/17) |
| #52 | Points: Field Goals: FT Made: Rebounds: Assists: Steals: Blocks: | 10, vs. Missouri St. (12/10/17) 4, vs. Missouri St. (12/10/17) 2 (4x), Most recently vs. Missouri St. (12/10/17) 3 (3x), Most recently at K-State (11/29/17) 1 (3x), Most recently at FGCU (12/16/17) 3, at FGCU (12/16/17) 2, vs. Montana (11/20/17), at Penn State (11/24/17) | Points: 12, vs. John Brown (12/10/16) Field Goals: 6, vs. John Brown (12/10/16) FT Made: 3, vs. Loyola (11/19/16) Rebounds: 6, at Baylor (11/11/16), at Oklahoma (12/7/16) Assists: 2, vs. IUPUI (1/14/17) Steals: 3, at FGCU (12/16/17) Blocks: 2 (4x), Most Recently at Penn State (11/24/17) |

| NEWCON | /IERS | SEASON HIGHS | | | SEASON HIGHS |
|--------|---|--|-----|---|--|
| #2 | Points: Field Goals: 3-pt Made: FT Made: Rebounds: Assists: Steals: | 20, vs. Oakland (11/27/17) 6, vs. Montana (11/20/17), vs. Oakland (11/27/17) 5, vs. Montana (11/20/17) 4, vs. Oakland (11/27/17) 7, vs. Avila (11/10/17) 5, at Tulsa (11/13/17) 3, vs. Oakland (11/27/17) | #10 | Points: Field Goals: 3-pt Made: FT Made: Rebounds: Assists: Steals: | 21, at K-State (11/29/17) 6, at K-State (11/29/17) 5, vs. Qakland (11/27/17) 6, at K-State (11/29/17) 6, vs. Missouri St. (12/10/17) 8, vs. Missouri St. (12/10/17) 2, vs. Southern Nazarene (12/8/17) |
| #20 | Points: Field Goals: 3-pt Made: FT Made: Rebounds: Assists: Steals: | 3 (3x). Most recently at FGCU (12/16/17) 1 (4x), Most Recently at FGCU (12/16/17) 1, at Penn State (11/24/17), at FGCU (12/16/17) 3, at Penn State (11/24/17) 3, vs. Oakland (11/27/17) 1, vs. Avila (11/10/17) | #24 | Points: Field Goals: 3-pt Made: FT Made: Rebounds: Assists: Steals: | 15, at Little Rock (12/2/17) 5, vs. Avila (11/10/17) 2 (5x), Most recently at FGCU (12/16/17) 4, at Little Rock (12/2/17) 5, at Little Rock (12/2/17) 5, vs. Montana (11/20/17) 9, vs. Avila (11/10/17) |
| #32 | Points: Field Goals: 3-pt Made: FT Made: Rebounds: Assists: Steals: | 7, vs. Avila (11/10/17) 2, vs. Avila (11/10/17) 2, vs. Avila (11/10/17) 1, vs. Avila (11/10/17), vs. Southern Nazarene (12/8/17) 2, vs. Avila (11/10/17) 1, vs. Southern Nazarene (12/8/17) 1, vs. Southern Nazarene (12/8/17) | #33 | Points: Field Goals: FT Made: Rebounds: Assists: Steals: Blocks: | 6, vs. Montana (11/20/17) 2, vs. Montana (11/20/17), vs. Missouri St. (12/10/17) 2, vs. Montana (11/20/17) 1 (3x), Most recently vs. Missouri St. (12/10/17) 2, vs. Montana (11/20/17) |

| TEAM | SEASON HIGHS | | SEASON LOWS |
|--------------|--|--------------|--|
| Points: | 86, vs. Avila (11/10/17), vs. Oakland (11/27/17) | Points: | 48, at Oklahoma State (11/16/17), at Penn State (11/24/17) |
| Field Goals: | 35, vs. Avila (11/10/17) | Field Goals: | 17 vs. Southern Nazarene (12/8/17) |
| 3-pt Made: | 10, vs. Oakland (11/27/17) | 3-pt Made: | 3, at Oklahoma State (11/16/17) |
| FT Made: | 21, at K-State (11/29/17), vs. Southern Nazarene (12/8/17) | FT Made: | 4, at Penn State (11/24/17) |
| Rebounds: | 53, at Little Rock (12/2/17) | Rebounds: | 26, vs. Missouri St. (12/10/17) |
| Assists: | 18 (3x), Most recently at FGCU (12/16/17) | Assists: | 8, at Penn State (11/24/17), vs. Southern Nazarene (12/8/17) |
| Steals: | 11, vs. Avila (11/10/17) | Steals: | 2, at Oklahoma State (11/16/17) |
| Blocks: | 9, vs. Oakland (11/27/17) | Blocks: | 1, at UNLV (12/5/17) |
| Turnovers: | 24, at Little Rock (12/2/17) | Turnovers: | 7, vs. Missouri St. (12/10/17) |