



W 05_56

2017-18 GEORGIA LADY BULLDOGS GAME NOTES

Tray Littlefield Assistant Sports Communications Director

1 Selig Circle, Athens, GA 30602

Phone: (205) 504-4566 | Email: trayl@sports.uga.edu

TODAY'S GAME: GEORGIA (14-2, 2-1 SEC) VS. ARKANSAS (10-6, 1-2 SEC) // 7 PM // STEGEMAN COLISEUM (10,523)

2017-18 SCHEDULE/RESULTS

Record: 14-2, 2-1 SEC

Home 8-2 | Away: 6-0 | Neutral: 0-0

WOEEUBD (SECNT)

NOVEMBER

12	WOIT OND (SECINT)	¥¥, 33-30
16	at Virginia (ACCN)	W, 64-61
19	at Mercer (ESPN3)	W, 72-54
21	WESTERN CAROLINA (SECN	l+) W, 76-50
25	at BYU (BYUtv)	W, 79-63
27	TENNESSEE TECH (SECN+)	W, 56-48
30	FURMAN (SECN ₄)	W 79_44

DECEMBER

3	#2 TEXAS (SECN) Big 12/SEC Challenge	L, 81-53
14	at North Carolina A&T	W, 73-63
17	GEORGIA TECH (SECN)	W, 60-53
19	HOWARD (SECN+)	W, 87-47
21	WRIGHT STATE (SECN+)	W, 87-71
28	NORTH FLORIDA (SECN+)	W, 75-37
31	#3 MISS STATE (SECN)	L, 86-62

JANUARY

4	at Vanderbilt* (SECN+)	W, 81-52
7	at Kentucky* (SECN+)	W, 56-42
11	ARKANSAS* (SECN+)	7 P.M.
14	at Texas A&M* (SECN)	3 p.m.
21	AUBURN* (SECN)	3 P.M.
25	MISSOURI* (SECN+)	7 P.M.
28	at Florida* (SECN+)	2 p.m.

FEBRUARY

1	at LSU* (SECN+)	8 p.m.
4	OLE MISS* (SECN+)	2 P.M.
8	VANDERBILT* (SECN+)	7 P.M.
11	at Tennessee* (SECN)	3 p.m.
15	SOUTH CAROLINA* (SECN+)	7 P.M.
19	at Ole Miss* (SECN)	7 p.m.
22	at Alabama* (SECN+)	8 p.m.
25	FLORIDA* (SECN)	12 P.M

Home games listed in **BOLD**

* - Denotes SEC Game



WHERE TO WATCH

Network: SEC Network + Play-By-Play: Matt Stewart Analyst: Angel Gray Sideline: None



HOW TO LISTEN

Network: Georgia Bulldog Sports Network (IMG)

Play-By-Play: Jeff Dantzler

Athens Affiliate: 960 AM and 103.7 FM

FOLLOW THE LADY BULLDOGS



Georgia Women's Basketball



@UGA_WBB



GEORGIA LADY BULLDOGS

Head Coach: Joni Taylor
Career Record: 51-27 (3rd year)
Record at School: Same
Leading Scorer:
Caliya Robinson (12.3 ppg)

Leading Rebounder: Caliya Robinson (6.9 rpg)



ARKANSAS RAZORBACKS

Head Coach: Mike Neighbors Career Record: 108-47 (5th year) Record at School: 10-6 (1st year)

Leading Scorer:
Devin Cosper (16.7 ppg)
Leading Rebounder:
Kiara Williams (7.8 rpg)

OPENING TIP: GEORGIA WELCOMES ARKANSAS FOR SEC BATTLE

- » Georgia is back at home for the first time since New Year's Eve as the Lady Bulldogs host the Arkansas Razorbacks at 7 p.m. ET Thursday on SEC Network +.
- » The Lady Bulldogs come home to Athens after winning back-to-back games on the road last week. Georgia held both Vanderbilt (52 points) and Kentucky (42 points) to season-low point totals to improve to 6-0 on the road for the first time since 1999.
- » Georgia has won nine of the last 10 meetings against Arkansas and has only lost to the Razorbacks twice -- in 1990 and 2009 -- at Stegeman Coliseum in school history. The Lady Bulldogs own a 31-5 lead in the all-time series.
- » Que Morrison was named the SEC Freshman of the Week on Monday after sealing Georgia's win at Kentucky. The Lady Bulldog rookie from Riverdale, Ga., led all scorers with 14 points for the game, including seven made free-throws in the fourth quarter. The win was Georgia's first at Kentucky since 2013.
- » Caliya Robinson is Georgia's leading scorer (12.3 ppg) and rebounder (6.9 rpg) this season. Robinson has scored in double figures in five-straight games and currently leads the SEC in blocked shots with 51 total (3.2 per game) this season.
- » Head coach Joni Taylor picked up the 50th win of her career last Thursday against Vanderbilt. Taylor owns a 51-27 record (.654) since being named head coach in 2015.
- » Georgia is one of the most unselfish teams in the SEC. The Lady Bulldogs ranks fourth in both assists per game (17.3) and assist-to-turnover ratio (1.1). Taja Cole is fourth in the league with 76 dimes and has recorded three or more assists in 14 of 16 contests this season.

THE STARTING FIVE (BASED ON PREVIOUS STATS - NOT OFFICIAL)

GEORGIA	GEORGIA	#ORG	C ± ORGIA	GEORGIA	
TAJA COLE #0 R-SO // G		QUE MORRISON FR // G	#33 SR // F	CALIYA ROBINSON #4 JR // F	
MIN: 24.6	MIN: 20.1	MIN: 26.5	MIN: 27.6	MIN: 23.6	
PPG: 7.8	PPG: 4.3	PPG: 8.9	PPG: 11.9	PPG: 12.3	
FG%: 46.6%	FG%: 43.5%	FG%: 38.8%	FG%: 45.4%	FG%: 51.9%	
3FG%: 40.0%	3FG%: 0%	3FG%: 27.1%	3FG%: 39.4%	3FG%: 32.1%	
FT%: 50.0%	FT%: 56.0%	FT%: 70.0%	FT%: 67.9%	FT%: 61.8%	

SERIES HISTORY: GEORGIA VS. ARKANSAS

Overall: Georgia leads, 31-5 In Athens: Georgia leads, 15-2 In Fayetteville: Georgia leads, 13-3 Neutral Sites: Georgia leads, 3-0 Current Streak: Geeorgia has won nine of last 10 Last Meeting: Georgia 69, Arkansas 66 (2/2/17) Largest Margin of Victory: Georgia 87, Arkansas 54 (2/24/96)

Largest Defeat: Arkansas 66, Georgia 45 (2/24/02)



Players With Starting Experience at Georgia

No	. Name	Pos.	Ht.	CI.	EXP.	GP-GS	PPG	RPG	Hometown/Previous School
3	Stephanie Paul	G/F	6-1	So.	1L	31-13	4.0	2.4	Naples, Fla./Community School of Naples
4	Caliya Robinson	F	6-3	Jr.	2L	57-18	10.9	6.3	Marietta, Ga./McEachern HS
12	Haley Clark	G	5-9	Sr.	3L	85-35	2.6	2.0	Orlando, Fla./Edgewater HS
24	Simone Costa	G	5-10	Sr.	1L	31-10	4.5	1.7	Lisbon, Portugal/Independence CC
33	Mackenzie Engram	F	6-2	Sr.	3L	78-45	9.2	5.3	Powder Springs, Ga./Hillgrove HS

Other Returning Players

No.	Name	Pos	. Ht	CI.	EXP.	GP-GS	PPG	RPG	Hometown/Previous School
0	Taja Cole^	G	5-7	RS-So	TR	34-6	2.9	1.5	Richmond, Va./Louisville
25	Ari Henderson	G	5-7	So.	1L	5-0	1.0	0.2	Chamblee, Ga./Chamblee HS
51	Bianca Blanaru^	C	6-5	RS-Jr.	TR	58-19	1.4	3.3	Timisoara, Romania/Washington State

Newcomers

No	. Name	Pos.	Ht.	CI.	EXP.	Hometown/Previous School
2	Gabby Connally	G	5-6	Fr.	HS	San Antonio HS/Brandeis HS
11	Maya Caldwell	G	5-11	Fr.	HS	Charlotte, N.C./Davidson Day School
14	Jenna Staiti*	С	6-6	So.	TR	Cumming, Ga./Maryland
23	Que Morrison	G	5-7	Fr.	HS	Riverdale, Ga./McEachern HS
44	Malury Bates	F	6-2	Fr.	HS	Roanoke, Va./William Fleming HS

^{*} will sit out the 2017-18 season due to NCAA transfer rules

[^] transferred and sat out last season

	NUMERICAL ROSTER						
No.	Name	Pos.	Ht.	Cl./Exp.	Hometown/Previous School		
0	Taja Cole	G	5-7	R-SoTR	Richmond, Va. / University of Louisville		
2	Gabby Connally	G	5-6	FrHS	San Antonio, Texas / Brandeis HS		
3	Stephanie Paul	G/F	6-1	So1L	Naples, Fla. / Community School of Naples		
4	Caliya Robinson	F	6-3	Jr2L	Marietta, Ga. / McEachern HS		
_11	Maya Caldwell	G	5-11	FrHS	Charlotte, N.C. / Davidson Day School		
_12	Haley Clark	G	5-9	Sr3L	Orlando, Fla. / Edgewater HS		
14	Jenna Staiti*	С	6-6	So1L	Cumming, Ga. / University of Maryland		
23	Que Morrison	G	5-7	FrHS	Riverdale, Ga./McEachern High School		
24	Simone Costa	G	5-10	Sr1L	Lisbon, Portugal / Independence (Kan.) CC		
25	Ari Henderson	G	5-7	So1L	Chamblee, Ga./Chamblee HS		
33	Mackenzie Engram	F	6-2	Sr3L	Powder Springs, Ga. / Hillgrove HS		
44	Malury Bates	F	6-3	FrHS	Roanoke, Va. / William Fleming HS		
51	Bianca Blanaru	F	6-5	R-JrTR	Timisoara, Romania / Washington State University		

^{*} will sit out the 2017-18 season due to NCAA transfer rules.

COACHING STAFF

Head Coach: Joni Taylor (Alabama '02, third season at UGA as head coach and 16th overall)

Associate Head Coach: Karen Lange (Iowa '96, third season at UGA and 21st overall)

Assistant Coaches: Robert Mosley (Miles '99, sixth season at UGA and eighth overall) Chelsea Newton (Rutgers '05, third season at UGA and ninth overall)

PRONUNCIATION GUIDE

Bianca BLANARU (Blan-UH-roo)

MAYA (MY-uh) Caldwell

TAJA (Tah-juh) Cole

Simone COSTA (COST-uh)

ARI (Are-ee) Henderson

QUE (like the letter 'Q') Morrison

CALIYA (Cuh-lie-uh) Robinson

Jenna STAITI (STATE-ee)





Season Stats PPG RPG 7.8 2.6

Assists FG% 76 46.6%

3FG% 40.0%

FT% 50.0%

Career Highs Points: 15 at BYU, 2017 Rebounds: 7 at Virginia, 2017 Assists: 9 at Virginia, 2017

TAJA COLE (TAH-JUH)



Season Stats RPG FG% 3FG% FT% Assists PPG 6.8 1.8 35 40.2% 38.1% 82.1%

8

14

Assists

30

40

<u>Career Highs</u> Points: 11 at Mercer, 2017 **Rebounds**: 6 vs. North Florida, 2017 **Assists**: 7 vs. North Florida, 2017

GABBY CONNALLY

Highlights

Highlights

at Louisville in 2015-16

» Played a career-high 27 minutes at Kentucky (1/7) and finished with 10 points

» Had a career-best seven assist game against North Florida (12/28)

» Five-star recruit in 2015 class before signing with Louisville

» Solid outing against Georgia Tech with 10 points, including crucial 3-pointer in the fourth quarter

» Has scored in double figures in six games this season after only two double-figure scoring games

» Double-figures in first two road games of collegiate career (at Mercer and Virginia)

» Five-star recruit in 2017 signing class



Season Stats PPG RP 6.9 4.9

#2

Assists 51.8% 33.3%

<u>Career Highs</u>
Points: 18 at Vanderbilt, 2017 **Rebounds:** 10 vs. Howard, 2017 **Assists:** 3 vs. WCU (2016

66.7%

63.6%

» Career-high 18 point effort at Vanderbilt (1/4)

» One of the first players off the bench for Georgia

» Scored 16 points and had eight rebounds in the opener against Wofford (11/12)

» Started 10-straight games to end the 2016-17 season

» Third in the SEC in assists with 76 total (4.8 per game)

» Has three or more assists in 14 of 16 games

» Made progress in her freshman year -- averaged 2.2 ppg in non-conference play before upping that to 5.5 ppg in SEC games



Season Stats PPG RP

#3

RPG 6.9 Blocks 51

FG% 3FG% FT% 51.9% 32.1% 61.8%

CALIYA ROBINSON (CUH-LIE-UH)

STEPHANIE PAUL

Career Highs
Points: 30 vs. Minnesota (2017) Rebounds: 12 vs. UK (2017) Blocks: 7 (2X), last vs. Ark (2017)

Highlights

» Leads the SEC with 51 blocked shots (3.2 per game) this season » Naismith Trophy watch list, Preseason All-SEC Second Team, Katrina McClain Award watch list for top power forward

» 2017 SEC All-Defensive Team and 2016 SEC All-Freshman Team

» Ranks top-10 in scoring, rebounding and blocked shots among the SEC's returners
» No. 7 on Georgia's all-time blocked shots chart with 168 in her career; needs 11 for sixth place



Season Stats PPG RPG

6.3

2.7

FG% 3FG% Assists 48.8% 53.6%

Career Highs Points: 20 vs. Howard, 2017 Reb unds: 5. vs. North Florida. 2017 Assists: 3. 2X. last vs. North Florida. 2017 **Highlights**

Has scored in double figures four times
 20 points against Howard were most points scored by a UGA freshman since 2014 (M. Engram)
 Scored six-straight points in the fourth quarter in front of friends and family at NCA&T
 Four-star recruit in 2017 class

» Family started a non-profit organization called Children Empowering Children; wants to run her own non-profit one day



#11 Season Stats PPG RP RPG

4.3 2.4 FG% 3FG% FT% 43.5% 0% 56.0%

HALEY CLARK

MAYA CALDWELL (MY-UH)

<u>Career Highs</u>

Points: 10, vs. Miss. State, 2017 Rebounds: 8 (2X), last vs. UF, 2017 Assists: 9 vs. Ark (2/2/17)

Highlights

» Career high 10 points vs. Miss State (12/31) -- the first double-figure scoring game of her career » Georgia's starting point guard in all 31 games a season ago -- started only four games the previ-

ous two years combined; now plays at the No. 2 guard spot » Already a college graduate -- graduated with a degree in finance this past May (took just three

years) and is pursuing a master's in financial planning



Season Stats PPG RPG

8.9

#12

4.8

FG% Assists 38.8%

3FG% 27.1% 70.0%

Career Highs
Points: 19 vs. Wofford, 2017 Rebounds: 10 vs. #2 Texas, 2017 Assists: 5, vs. Wright State, 2017 QUE MORRISON (LIKE THE LETTER 'Q')

Highlights

» Named SEC Freshman of the Week (1/9) for her performances against Vanderbilt and Kentucky

» Hit seven free-throws in the fourth quarter at Kentucky and led all scorers with 14 points

» Her 19 points vs. Wofford were most by a UGA freshman in season-opener since National/SEC

Freshman of the Year Tasha Humphrey scored 25 against Furman in 2004 » First Georgia freshman to start a season-opener since 2012 (Shacobia Barbee)

» Five-star prospect in 2017 class



#23 Season Stats

3.6 1.6

Assists 14

FG% 31.6%

3FG% 30.8% 82.4%

<u>Career Highs</u>

Points: 14 vs. WCU (2016) Rebounds: 6 vs. Auburn (2017) Assists: 6 vs. BYU (2016)

Highlights

» Scored all nine points against Vanderbilt (1/4) in the second half

» Eight points, including a 2-for-4 mark from 3-point range, against Howard

» Started 10 games last season

» Was the team's back-up point guard last year -- is more comfortable at the shooting guard spot

» A native of Lisbon, Portugal



Season Stats RPG

0.6

#24

1.0

Assists FG% 15.4% 3FG% FT% 0% 0%

Career Highs Points: 3 vs. Kenn St (2016) Rebounds: 2, vs. North Florida, 2017 Assists: 1 vs. Wofford, 2017 ARI HENDERSON (ARE-EE)

3FG%

39.4%

MACKENZIE ENGRAM

FT%

FT%

70.0%

67.9%

SIMONE COSTA (COST-UH)

Highlights

» Walk-on who was awarded a scholarship this past summer

» Played in five games last season

» From nearby Chamblee, Ga., where she played for Chamblee High School

» Majoring in Civil Engineering



Season Stats RPG 11.9

#25

6.3

Blocks FG% 45.4% 21

Career Highs
Points: 23 vs. Kennesaw St (2016) Rebounds: 13 vs. UT (2017) Blocks: 5 at Kentucky, 2017

» Has scored in double figures in 12 of 16 games this season

» Double-double of 12 points and 11 rebounds at Kentucky (1/7) -- also had a career-best five blocks

» Member of 2017 SEC Community Service Team

» Missed most of her sophomore season due to a condition known as Pericarditis (inflammation of the tissues around the heart); her brother, Evan, was drafted in the first round of the 2017 NFL Draft



#33

#44

Season Stats PPG RP RPG 3.4 2.4

Blocks 7

FG% 3FG% 47.6% 0%

Career Highs
Points: 11, vs. Howard, 2017 Rebounds: 7, 2X, last at Vanderbilt, 2017 Blocks: 3, at Vanderbilt, 2017

MALURY BATES

Highlights

» Had her best game to date with 11 points, 7 rebounds against Howard (12/19)

» Sat out first six games due to stress fracture in her right foot; has played in four games

» Four-star forward from Roanoke, Va.

» Prepped at William Fleming HS » Also played lacrosse, competed in the high jump on the track team and was a middle blocker on the volleyball squad



1.7

#51

1.9

Season Stats Blocks 8 40.0% 30.0% Career Highs Points: 7 (2X), last vs. Utah (2016) Rebounds: 10 at Boise St. (2015) Blocks: 5 vs. ID St. (2014)

BIANCA BLANARU (BLAN-UH-ROO)

Highlights

Played two seasons at Washington State before transferring to Georgia at the end of the 2015-16 séason

» Native of Romania

» Played in 28 games in her first season and all 30 games in her final season with the Cougars



THE TAYLOR FILE

Date of Birth March 7, 1979

<u>Hometown</u> Meridian, Miss.

Family

Husband: Darius Taylor
Daughter: Jacie Elise (born Nov. 3, 2016)

Education

High School: Meridian ('97) Bachelor's: Alabama ('02) - Education

Coaching Experience

2015-pres.

Georgia (Head Coach)

2012-15

Georgia (Associate Head Coach)

2011-12

Georgia (Assistant Coach)

2010-11

LSU (Assistant Coach)

2008-10

Alabama (Associate Head Coach)

2007-08

Louisiana Tech (Associate Head Coach)

2005-07

Louisiana Tech (Assistant Coach)

2002-05

Troy (Assistant Coach)

Postseason Experience

2016 NCAA First Round (Georgia)

2014 NCAA First Round (Georgia)

2013 NCAA Elite Eight (Georgia)

2012 NCAA First Round (Georgia)

2006 NCAA First Round (Louisiana Tech) 2001 WNIT Second Round (Alabama)

2000 WNIT First Round (Alabama)

1999 NCAA Second Round (Alabama)

1998 NCAA Sweet 16 (Alabama)

Playing Experience

1997-01 Alabama

Honors

2016 Maggie Dixon Coach of the Year

2016 Georgia College Coach of the Year

2001 SEC Community Service Team

2000 SEC Community Service Team

1999 SEC Community Service Team

1997 Miss. HS Gatorade Player of the Year

JONI TAYLOR

3RD SEASON // 2016 SPALDING MAGGIE DIXON NATIONAL COACH OF THE YEAR // RECORD: 51-27 (.654)

HIGHLIGHTS

- » NCAA Tournament appearance in first season as head coach
- » Only the 12th head coach in SEC history to win 20 games or more in his or her first season
- » Teams have totaled six wins over top-25 teams in two years
- » 2016 Maggie Dixon National Rookie Coach of the Year and Atlanta Tip-Off Club Georgia College Coach of the Year
- » 2017 signing class ranked in the top-10 nationally by several recruiting services

On Sunday, April 12, 2015, Joni (Crenshaw) Taylor, a member of the Georgia Basketball Staff for four seasons, including three as associate head coach, was appointed just the second full-time head coach in the program's illustrious history.

In her first season at the helm of the Georgia Lady Basketball program, Taylor led her team back to the NCAA Tournament for the 32nd time in school history, compiling five wins against ranked opponents (most for a Georgia team since 2006-07) on their way to a 21-10 record and 9-7 mark in SEC action. The Lady

Bulldogs, who were picked ninth by league coaches in the preseason poll, finished strong in 2015-16, winning seven of their last nine regular season games to earn a No. 6 seed (just one game out of fourth place) in the SEC Tournament.

Georgia's 21-10 final record marked only the 12th time in league history that a first-year head coach won 20 or more games in his or her inaugural season at an SEC school, while her 12-1 start to the year was the third-best start for any SEC head coach in his or her first year with a program.

Taylor was honored for her successful first year as head coach, earning the prestigious WBCA Maggie Nixon NCAA National Rookie Coach of the Year Award, the Atlanta Tipoff Club's Whack Hyder College Coach of the Year Award and the Advocates for Athletic Equity Rookie Coach of the Year honor



Head coach Joni Taylor has been actively involved in the Athens community, creating the award-winning 'Beyond Basketball' group, which seeks to empower a diverse group of women. The group meets each month and discusses happenings in and around Athens.

Her success in year one was followed by a 16-15 record in 2016-17 after Georgia replaced nearly half its scoring from the previous year. The Lady Bulldogs defeated Tennessee, Auburn and LSU in the same season for the first time since 1997.

Taylor entered her current position as Georgia's head coach with 13 seasons of coaching experience at the Division I level, including seven within the Southeastern Conference.

She herself was a highly sought after basketball prospect. She was the 1997 Gatorade Player of the Year for Mississippi after leading Meridian High to a 67-7 record during her junior and senior seasons. She also won three state titles in track and field and was selected as the school's Homecoming Queen.

At Alabama, Taylor was a significant contributor to four teams that reached post-season play -- the 1998 and 1999 NCAA Tournaments and the 2000 and 2001 WNITs. She was a two-year starter and scored 716 points, grabbed 555 rebounds and blocked 103 shots, which is No. 4 among the Tide's career leaders.

Taylor also was a standout off the basketball court. She was recognized as one of the most influential African Americans on the Alabama campus in 2001, was named to the SEC's Community Service team for women's basketball in 1999, 2000 and 2001 and was awarded a post-graduate scholarship from the SEC for her community service record. She received her bachelor's degree in Education from Alabama in 2002.

Taylor married her husband, Darius, on August 1, 2015. The couple welcomed their first child, Jacie Elise, on Nov. 3, 2016.





NEWCOMERS MAKING A DIFFERENCE

» Three of Georgia's top six scorers this season are in their first years in Athens. Que Morrison (8.9), Taja Cole (7.8) and Gabby Connally (6.8) rank third, fourth and sixth, respectively, among the Lady Bulldogs' scoring leaders. The ninth-ranked recruiting class in the nation, according to ESPN.com, has been a welcome addition to this year's roster after Georgia played with just eight scholarship players a season ago.

QUALITY WINS FOR LADY BULLDOGS

» Georgia has six wins against teams that won 20 or more games and made postseason play a year ago, with the Lady Bulldogs' only two losses coming to top-10 squads Texas and Mississippi State. Georgia, which is ranked 34th in the RPI, has quality wins against Virginia, Mercer, BYU, Georgia Tech, Wright State and Kentucky -- all teams that won 20 or more games in 2016-17. During Joni Taylor's tenure, the Lady Bulldogs have recorded six wins against top-25 teams in three seasons.

STRONG NON-CONFERENCE PERFORMANCE

» Georgia finished with a 12-1 non-conference record for the second time in three years. In all, the Lady Bulldogs own a 33-8 non-conference record under Coach Taylor, a near 80-percent win percentage. This season, Georgia won its non-conference contests by an average margin of 17 points per contest.

GEORGIA'S OFFENSIVE OUTBURST

» The Lady Bulldogs pride themselves on defense, but Georgia has also been able to put up alot of points this season. In fact, this year's team has scored 1,155 points through 16 games, an average of 72.2 points per game, which is the most scored by a Georgia squad since 2007-08, when the team scored 1,201 points through the first 16 contests.

CALDWELL JOINS CONNALLY AND MORRISON AS FRESHMAN STARS

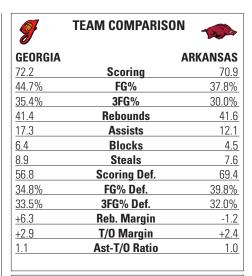
» Freshman guards Gabby Connally and Que Morrison got off to strong starts this season, but they are not the only Lady Bulldog rookies who have been impressive. As of late, it has been the play of guard Maya Caldwell, who has scored in double figures in two of the last six games with 20 against Howard (most for a Georgia freshman since 2014) and 15 against North Florida. Caldwell, who scored all 15 of her points in the second half against UNF, is the team's most efficient 3-point shooter, hitting 15-of-28 (53.6 percent) from behind the arc for the year.

BALANCED BULLDOGS

» Georgia's balanced scoring has helped the team to a fast start this season. Through 16 games, eight or more players have scored in 14 contests. The Lady Bulldogs, which played with just eight scholarship players last season, have been aided by newcomers who make up three of Georgia's top six scorers. Que Morrison leads the 2017 freshman class with 8.9 ppg.

LADY BULLDOGS' BENCH SHINES

» Georgia's bench play has been impressive this season. The Lady Bulldogs' bench players have outscored their opponents, 436-239, in the first 16 games, an average of 12.3 points per contest. During Georgia's outing against Howard on Dec. 19, the Lady Bulldogs outscored the Bison 54-14 and outmatched North Florida's bench 40-5 on Dec. 28. In the game against Vanderbilt on Jan. 4, Georgia's bench held a 41-15 edge.



GEORGIA VS. ARKANSAS SERIES HISTORY GEORGIA LEADS, 31-5

Home: 15-2 ◊ Away: 13-3 ◊ Neutral: 3-0

LAST 10 MEETINGS

2/28/10	W	Athens	69-48		
1/13/11	W	at Fayetteville	59-56		
2/3/11	W	Athens (OT)	57-54		
1/1/12	W	Athens	65-57		
1/17/13	W	at Fayetteville	57-53		
2/21/13	W	Athens	66-34		
1/16/14	W	Athens	60-58		
2/9/15	L	at Fayetteville	48-54		
2/25/16	W	Athens	72-57		
2/2/17	W	at Fayetteville	69-66		
#SEC Tournament					





STEGEMAN UNDERGOES RENOVATIONS Notes on Stegeman Coliseum's recent upgrade

» Georgia's video capacity was increased by nearly four times compared to what it was before

- » New center-hung scoreboard features 1008 square feet of HD video and 1054 square feet of LED sections
- » Additional LED Features include 800 suare feet on three ribbon boards, 500 square feet over 12 entry portals, 50 square feet over two tunnels and 375 square feet on one auxiliary board
- » \$8 million project also includes new black seats, improved LED lighting and state-of-theart sound system.



GEORGIA QUICK FACTS

G	E	N	Ī	E	R	A	١	L

Location	Athens, Ga.
Founded	1785
Enrollment	36,574
Nickname	Bulldogs
School colors	Red and Black
Facility Name	Stegeman Coliseum
All-Time Record at Stegeman	464-101
Capacity	10,523
Affiliation	NCAA D-I
Conference	SEC
President	Jere W. Morehead
	(Georgia, JD, '80)
J. Reid Parker Dir. of Athletics	Greg McGarity
	(Georgia, '76)
SWA/ Exec. Assoc. AD for Business	Stephanie Ransom
	(Georgia, '98)

2016-17 IN REVIEW

16-15
(7-9, 8th)
8/3
3/2
5

HISTORY

First Year of Sport	1973
All-Time Record	950-410 (.697)
NCAA Tournament Appearances	32

Joni Taylor (Third Season)

Alabama, '02 51-27 (.654)

COACHING STAFF

Record at Georgia

Head Coach

Alma Mater

Career Record	51-27 (.654)
Assistant Coaches (Alma N	Mater)
	Karen Lange (Iowa, '96)
	Robert Mosley (Miles, '99)
	Chelsea Newton (Rutgers, '05)
Director of Ops.	Meredith Mitchell
Player Personnel	Jon Bollier
Graduate Assistant	Celina Rodrigo
Strength & Conditioning	Josh Rucci
Creative Services	Ryan Leonard
Athletic Trainer	Maria White
Player Development	Katie Honeycutt

SPORTS COMMUNICATIONS

WBB Contact	Tray Littlefield
Littlefield's email	trayl@sports.uga.edu
Littlefield's phone	205-504-4566 (c)

FRESHMEN COMBINE FOR POINTS BARRAGE

» During Georgia's outing against Howard on Dec. 19, Lady Bulldog freshmen combined for 47 total points, led by a new career-high of 20 points from Maya Caldwell and 11 from Malury Bates. You have to go back to 2009 to find the last time a Georgia freshman class combined for that many points in a single game. That year it was Jasmine James (24), Anne-Marie Armstrong (14), Ebony Jones (6) and Jasmine Hassell (5) who combined to score 49 points in a December matchup against Southern Miss.

GEORGIA BEATS TECH FOR 35TH TIME

» The Lady Bulldogs won their sixth game in the last seven contests against Georgia Tech with a 60-53 win on Dec. 17. The victory, which improved Georgia's record to 16-0 against Tech in Athens and 35-5 overall, also gave the Lady Bulldogs a crucial win against a team with a top-40 RPI. Georgia now has five victories -- Virginia, Mercer, BYU, Georgia Tech and Wright State -- against teams that won 20 or more games last season.

7-0 START BEST IN JONI TAYLOR ERA

» The Lady Bulldogs, which currently sit at 14-2 this season, jumped out to a 7-0 record to begin the year, marking the best start in the Joni Taylor era. In Taylor's first season, her team started 12-1 in non-conference play en route to a NCAA Tournament appearance and 21-10 final record.

IT STARTS WITH DEFENSE UNDER TAYLOR

» Georgia prides itself on defense, and that has paid off this season. The Lady Bulldogs have held four opponents (BYU, Furman, Vanderbilt and Kentucky) to their season lows in scoring and. In all, the Lady Bulldogs are 19-0 under Coach Taylor when holding an opponent to 50 points or less and are 12-0 when an opponent shoots less than 40 percent this season.

MORRISON'S DEBUT AMONG BEST FOR UGA FRESHMEN

» Que Morrison's 19-point effort in the season-opener against Wofford puts her name among a prestigious group of Lady Bulldog freshmen. Morrison's total is the most for a Georgia rookie in a season-opening game since Tasha Humphrey scored 25 versus Furman at the beginning of the 2004-05 season. A closer look at the record book shows just how impressive her performance was compared to former Georgia greats.

NAME	POINTS/OPPONENT/DATE	POSTSEASON HONOR
#34 Tasha Humphrey	25 vs. Furman, 2004-05	National and SEC Freshman of the Year
#1 Ashley Houts	18 vs. Rutgers, 2006-07	SEC Freshman of the Year/Freshman All-America
#10 Jasmine James	15 vs. Oklahoma, 2009-10	Freshman All-America



ROBINSON NAMED TO NAISMITH, KATRINA MCCLAIN AWARD WATCH LISTS

» Lady Bulldog junior forward Caliya Robinson has received national attention for her efforts on the court. Among the SEC's returning leaders in scoring, rebounding and blocked shots, Robinson was named to the Citizen Naismith Trophy National Player of the Year Watch List, joining 50 of the top players from around the country. Before the season started, she was tabbed a Katrina McClain Award Watch List candidate, placing Robinson's name among the top 20 power forwards from across the country.

A TOP-10 SHOT BLOCKER

» Robinson has moved into the top-10 of the Lady Bulldogs' career blocked shots leaders. In just 73 games, Robinson has 168 blocks (2.3 per game), which ranks seventh-best in Lady Bulldog history. Perhaps even more impressive is that Robinson has done this in just 73 career games. It took Tasha Humphrey (who is currently in10th place with 119) 126 games, while Anne-Marie Armstrong (in ninth place) recorded 122 blocks in 133 contests.

FRESHMEN STEP UP AT CRUCIAL TIME

» In the final 10 seconds of the game at Virginia it was two freshmen guards that stepped to the line and sealed the game for the Lady Bulldogs. Gabby Connally was fouled with just nine seconds remaining and sunk two-straight to put her team up 62-58. After the Cavaliers hit a long 3-pointer on the next possession, Que Morrison knocked in two-straight free-throws to give her team a 64-61 lead with five seconds remaining.

GEORGIA BOASTS TOP WOMEN'S HOOPS PROGRAM

» The Lady Bulldogs have boasted one of the top women's basketball programs in the nation over the last three decades. During head coach Andy Landers' 36-year tenure, Georgia ranked No. 2 nationally in both NCAA Tournament appearances (31) and weeks ranked by the Associated Press (522). Georgia is also one of three DI basketball programs to post a winning record every season since women's athletics became under the auspices of the NCAA with the 1981-82 season. The Lady Bulldogs' 32 NCAA Tournament appearances rank second only behind Tennessee for most in the nation.

GEORGIA INKS THREE IN EARLY SIGNING PERIOD

A year after boasting one of the top classes in the country, Georgia filled most of its needs with the signing of Caitlin Hose, Kaila Hubbard and Donnetta Johnson in the early portion of the 2018 signing period. Below is more information on each of Georgia's signees.

CAITLIN HOSE // 5-9 // GUARD // HAZEL GREEN, ALA.

- The 5-foot-10 guard averaged 16.2 points, 6.5 rebounds and 5.6 assists to lead Hazel Green High School to the Alabama Class 6A state championship game this past year.

"Caitlin is a very bright young woman who has tremendous ability on the court," Taylor said. "Our staff enjoyed getting to know her and her family throughout the recruiting process, and I am glad she chose to be a Lady Bulldog. Caitlin knows what it takes to win. Her high school team has played for the state title as she became one of the top players in Alabama. She is also a high-character individual who has been a tremendous student throughout her high school career — something that is very important to us here at the University of Georgia."

Hose has already picked up several accolades over the past three seasons. This past year, she was named to the AL.com Super All-State second team and the Alabama Sports Writers Association 6A All-State second team. In addition, Hose garnered Al.com All-Huntsville Region first team honors.

KAILA HUBBARD // 5-10 // GUARD // JONESBORO, GA.

- Hubbard, who plays at Holy Innocents' Episcopal School, is rated as a top-50 player nationally and a four-star prospect according to ProspectsNation.com. ESPN's HoopGurlz ranks Hubbard as the No. 14 wing player in the country.

"What I love about Kaila is her toughness," Taylor said. "She is a versatile player who is strong and physical to the rim. She also thrives in transition, which makes her a perfect fit for our program. More than anything, Kaila is a winner and has been a part of a state championship team as well as two Nike National Championships. She is someone who has taken honors classes all throughout high school and has what it takes to be successful in anything she sets her mind to. We cannot wait to welcome Kaila to Athens and the University of Georgia."

DONNETTA JOHNSON // 5-11 // GUARD // QUEENS, NY

- Considered one of the top players in the 2018 class according to ProspectsNation.com and one of the top guard prospects nationally according to ESPN's HoopGurlz, Johnson is entering her senior season at Baldwin High School

"We are excited to welcome Donnetta to the Lady Bulldog family," Taylor said. "She is an athletic playmaker who can create off the dribble and finish in transition. For Donnetta, I also know that life beyond basketball is very important, and I look forward to our staff helping her grow throughout her college career. We are pleased to have Donnetta joining our program, and I think Lady Bulldog fans will enjoy watching her play over the next few years."

GEORGIA'S CLARK ALREADY A COLLEGE GRADUATE


» A three-time selection to the SEC Academic Honor Roll, Haley Clark graduated in just three years and received her diploma from UGA during graduation ceremonies this past May. Clark received her bachelor's degree in business and finance and is pursuing a master's in financial planning. One of her career goals is to work in corporate finance and help other athletes with financial planning.

A native of Orlando, Florida, Clark was Georgia's starting point guard in each of the team's 31 games last season. She ranked in the top-5 in the Southeastern Conference in assists per game during league play, averaging 4.7 per contest, with 122 total for the season. On a roster that featured just eight scholarship players, Clark played close to 33 minutes per game after starting just four contests in her previous two seasons combined.

CLARK, ENGRAM EARN LEADERSHIP AWARDS

» Haley Clark and Mackenzie Engram enter their senior seasons as the leaders for the Lady Bulldogs. That leadership ability did not go unnoticed by the UGA Athletic Association this past spring, as both Clark and Engram received awards recognizing their efforts in leadership and sportsmanship. The announcement was made at the annual student-athlete awards banquet in April.

Clark received the UGA Athletics Sportsmanship-Ethics Award, which is given annually to one female and male student-athlete who are selected based upon their displays of trustworthiness, respect, responsibility, friendship, caring and citizenship. Engram was chosen for the Clifford Lewis Leadership Award — an honor presented to one female student-athlete who demonstrates a commitment to a group of individuals above personal gain.



Georgia's Haley Clark graduated in just three years with a degree in finance. She is now pursuing a master's in financial planning.

Game-By-Game Miscellaneous Scoring (Georgia Total First)										
Opponent	Paint	Off T/O	2nd Ch.	Fastbreak	Bench					
Wofford	40-22	33-8	25-16	12-0	34-5					
at Virginia	34-26	17-18	10-8	6-2	16-12					
at Mercer	32-28	10-8	9-11	10-2	18-11					
Western Carolina	26-14	29-7	17-11	10-2	28-17					
at BYU	34-18	17-11	4-4	4-0	16-18					
Tennessee Tech	32-26	15-7	10-15	10-2	29-10					
<u>Furman</u>	34-12	33-13	15-9	14-0	35-24					
Texas	32-32	6-12	13-5	4-6	21-21					
at North Carolina A&T	32-20	7-11	13-19	8-2	19-34					
Georgia Tech	22-34	11-17	12-11	6-5	18-6					
Howard	38-10	28-13	19-12	6-0	54-14					
Wright State	38-26	19-14	16-5	11-7	32-18					
North Florida	30-14	30-5	15-4	16-0	40-5					
Mississippi State	32-28	10-27	13-19	4-0	20-11					
at Vanderbilt	34-30	23-11	21-10	2-2	41-15					
at Kentucky	22-12	17-12	12-7	4-0	14-18					
Arkansas										
at Texas A&M										
Auburn										
Missouri										
at Florida										
at LSU										
Ole Miss										
Vanderbilt										
at Tennessee										
South Carolina										
at Ole Miss										
at Alabama										
Florida										

2017-18 Game-by-Gam	e Starter	S			
Opponent	G	G	G	F	F
Wofford	Cole	Clark	Morrison	Engram	Robinson
at Virginia	Cole	Clark	Morrison	Engram	Robinson
at Mercer	Cole	Clark	Morrison	Engram	Robinson
Western Carolina	Cole	Clark	Morrison	Engram	Robinson
at BYU	Cole	Clark	Morrison	Engram	Robinson
Tennessee Tech	Cole	Clark	Morrison	Engram	Robinson
<u>Furman</u>	Cole	Clark	Morrison	Engram	Robinson
Texas	Cole	Clark	Morrison	Engram	Robinson
at North Carolina A&T	Cole	Clark	Morrison	Engram	Robinson
Georgia Tech	Cole	Clark	Morrison	Engram	Robinson
Howard	Cole	Clark	Morrison	Engram	Robinson
Wright State	Cole	Clark	Morrison	Engram	Robinson
North Florida	Cole	Clark	Morrison	Engram	Robinson
Mississippi State	Cole	Clark	Morrison	Engram	Robinson
at Vanderbilt	Cole	Clark	Morrison	Engram	Robinson
at Kentucky	Cole	Clark	Morrison	Engram	Robinson
Arkansas					
at Texas A&M					
Auburn					
Missouri					
at Florida					
at LSU					
Ole Miss					
Vanderbilt					
at Tennessee					
South Carolina					
at Ole Miss					
at Alabama					
Florida					



GEORGIA'S	2017 10 INI	ואווחוואו	MICCELLA	MENIICC	TATO
GEUNGIA S	ZU17-10 IIN	DIVIDUAL	WIISCELLA	AINEUUS S	IAIS
Double-Figure Sco	ring Game	s			
Player	14-15	15-16	16-17	17-18	Career
Taja Cole		2		6	8
Gabby Connally				4	4
Stephanie Paul			3	2	5
Caliya Robinson		10	24	12	46
Maya Caldwell				4	4
Haley Clark				1	1
Que Morrison				5	5
Simone Costa			5		5
Ari Henderson					
Mackenzie Engram	10	7	17	12	46
Malury Bates				1	1
Bianca Blanaru					
20-Point Plus Scor	ing Games				
Player	14-15	15-16	16-17	17-18	Career
Taja Cole					
Gabby Connally					
Stephanie Paul					
Caliya Robinson			8	1	9
Maya Caldwell				1	1
Haley Clark					
Que Morrison					
Simone Costa					
Ari Henderson					
Mackenzie Engram	1		1	1	3
Malury Bates					
Bianca Blanaru					
Double-Figure Reb	oundina G	ames			
Player	14-15	15-16	16-17	17-18	Career
Taja Cole					
Gabby Connally					
Stephanie Paul				1	1
Caliya Robinson		5	6	2	13
Maya Caldwell					
Haley Clark					
Que Morrison				1	1
Simone Costa					<u>.</u>
Ari Henderson					
Mackenzie Engram	1	1	4	3	9
Malury Bates			· 		
Bianca Blanaru		1			1
Double-Doubles					
Player	14-15	15-16	16-17	17-18	Career
Taja Cole					
Gabby Connally					
Stephanie Paul					
Caliya Robinson		4	6	2	12
Maya Caldwell					
Haley Clark					
Que Morrison					
Simone Costa					
Ari Henderson		-			
Mackenzie Engram	1	1	3	3	8
			3	3	δ
Malury Bates Bianca Blanaru					
DIGING DIGINGLA					

THE LAST MEETING - GEORGIA 69, ARKANSAS 66 (2/2/17)



Official Basketball Box Score – Game Totals – Final Statistics Georgia vs ARKANSAS 02/02/17 7 p.m. at Fayetteville, Ark. (Bud Walton Arena)

Rebounds

Total 3-Ptr



Georgia	69 ·	11-11,	3-6	SEC
---------	------	--------	-----	-----

		IOLAI	0-111		110	Douil	us							
**	Player	FG-FGA	FG-FGA	FT-FTA	Off	Def	Tot	PF	TP	Α	TO	Blk	Stl	Min
03	Stephanie Paul	0-4	0-2	0-0	2	4	6	2	0	- 1	1	0	0	21
33	Mackenzie Engram	2-10	0-2	3-5	2	4	6	1	7	- 1	2	0	0	20
01	Shanea Armbrister	5-11	2-5	2-2	3	5	8	0	14	3	- 1	0	1	27
11	Pachis Roberts	4-7	2-2	3-4	2	9	11	3	13	3	- 1	- 1	- 1	38
12	Haley Clark	1-4	0-0	4-8	0	5	5	3	6	9	6	0	0	40
04	Caliya Robinson	9-14	0-2	2-4	2	7	9	4	20	2	2	7	0	26
23	Halle Washington	2-3	0-0	1-2	0	1	1	5	5	0	0	1	- 1	14
24	Simone Costa	1-4	0-1	2-2	0	0	0	0	4	- 1	- 1	0	0	14
	Team				1	_ 1	2							
	Totals	24-57	4-14	17-27	12	36	48	18	69	20	14	9	3	200
15	t - FG %: 8-19 42.1% 2nd: 6-13 3FG %: 2-3 66.7% 0-2	46.2% 0.0%	3rd: 7-15 2-7	46.7% 28.6%	4th	3-10		30.0% 0.0%	Gam	e: 24- 4-1		42.1% 28.6%		Deadball lebounds

ARKANSAS 66 · 13-9, 2-7 SEC

			Total	3-Ptr		Re	boun	ds							
##	Player		FG-FGA	FG-FGA	FT-FTA	Off	Def	Tot	PF	TP	Α	TO	Blk	StI	Min
00	JACKSON, JESSICA	f	6-23	3-10	11-16	5	0	5	3	26	1	1	2	0	34
22	ZIMMERMAN, BAILEY	f	2-8	1-5	0-0	1	3	4	2	5	0	0	0	0	24
10	WILLIAMS, KIARA	С	3-5	0-0	0-3	5	2	7	0	6	2	- 1	0	1	22
03	MONK, MALICA	9	3-13	0-3	1-4	1	3	4	3	7	4	3	0	3	36
14	MASON, JAILYN	g	3-11	2-3	0-0	1	3	4	4	8	3	3	0	3	26
02	WILSON, AALIYAH		1-9	0-2	0-0	2	- 1	3	0	2	- 1	0	- 1	0	9
04	SWENSON, KEIRYN		1-3	1-2	0-0	0	1	- 1	3	3	0	0	0	1	14
20	STOUT, SYDNEY		0-2	0-2	0-0	1	- 1	2	2	0	0	0	0	0	6
21	COSPER, DEVIN		3-5	3-4	0-0	0	2	2	5	9	- 1	0	1	1	24
35	COOLEY, ALECIA		0-0	0-0	0-0	0	0	0	1	0	0	0	0	0	5
	Team					8	7	15				- 1			
	Totals		22-79	10-31	12-23	24	23	47	23	66	12	9	4	9	200
	1st - FG %: 5-21 23.8% 2r		28.6%	3rd: 4-16	25.0%	4th			33.3%	Gam			27.8%		Deadball
	3FG %: 3-10 30.0% FT %: 3-4 75.0%	3-6 1-5	50.0%	1-7 1-2	14.3% 50.0%		3-8 7-12		37.5% 58.3%		10- 12-		32.3%	F	lebounds 6 1

Officials: Beverly Roberts, Felicia Grinter, Bruce Morris Technical fouls: Georgia-None. ARKANSAS-None. Attendance: 163 Estimated Actual Attendance: 589 Fouled Out: Klesmass., #21 Cosper (10:93 4Q) Fouled Out: Klesmass.

Score by periods	1st	2nd	3rd	4th	Total
Georgia	18	16	21	14	69
ARKANSAS	16	16	10	24	66

WBB: GEORGIA FENDS OFF ARKANSAS, 69-66

FAYETTEVILLE, Ark. ---- Sophomore forward Caliya Robinson's 20-point effort spearheaded the Lady Bulldogs' (11-11, 3-6) 69-66 victory over the Arkansas Razorbacks Thursday night inside the Bud Walton Arena.

Georgia led by 13 points in the fourth quarter but the Razorbacks (13-9, 2-7) clawed back into the game in the last two minutes. Arkansas got as close as two points but the Lady Bulldogs held on to secure the win.

"She needed to see the ball go through the hole," Georgia head coach Joni Taylor said on Robinson's effort. "I'm happy for Caliya, she has struggled in the last couple games in SEC play but she really practiced well this week and we sat down to have a conversation about how to get her back going and I thought she did that tonight. She really carried us tonight. She put us on her back and made plays on both ends of the court."

Robinson's 20-point performance marked the sixth of her career, all this season. Redshirt senior Pachis Roberts notched her fourth double-double of the season with 13 points and 11 rebounds while senior guard Shanea Armbrister chipped in 14 points and eight boards.



2017-18 SEC STANDINGS

				_				_		
	W-L	Pct.	Н	Α	W-L	Pct.	Н	Α	N	Strk
Mississippi State	3-0	1.000	1-0	2-0	17-0	1.000	9-0	3-0	5-0	W17
Tennessee	3-0	1.000	2-0	1-0	15-0	1.000	9-0	3-0	3-0	W15
Georgia	2-1	.667	0-1	2-0	14-2	.875	8-2	6-0	0-0	W2
Missouri	2-1	.667	1-1	1-0	14-2	.875	8-1	3-0	3-1	W1
South Carolina	2-1	.667	1-0	1-1	13-2	.867	7-0	4-1	2-1	L1
Texas A&M	2-1	.667	1-0	1-1	13-4	.765	9-2	3-1	1-1	W2
Alabama	2-1	.667	0-1	2-0	12-4	.750	8-1	4-1	0-2	W2
LSU	2-1	.667	1-1	1-0	10-4	.714	5-1	4-2	1-1	L1
Ole Miss	1-2	.333	1-1	0-1	11-5	.688	9-1	1-3	1-1	W1
Auburn	1-2	.333	1-1	0-1	10-5	.667	7-1	2-2	1-2	L2
Arkansas	1-2	.333	1-1	0-1	10-6	.625	8-1	1-5	1-0	L2
Florida	0-3	.000	0-1	0-2	8-8	.500	5-5	2-2	1-1	L3
Kentucky	0-3	.000	0-2	0-1	8-9	.471	6-4	2-5	0-0	L8
Vanderbilt	0-3	.000	0-1	0-2	4-13	.236	2-6	2-5	0-2	L3

GEORGIA TEAM STAT RANKINGS

Category	NCAA	SEC
Assists per game	34th	4th
Blocks per game	9th	2nd
FG percentage	40th	6th
FG percentage def	19th	4th
FT percentage	285th	12th
Rebound Margin	52nd	6th
Scoring Defense	34th	4th
Scoring Offense	76th	6th
Steals per game	109th	7th
3-point FG percentage	64th	6th
Turnover margin	78th	6th

2017-18 PRESEASON ALL-SEC TEAM

Order of Finish

- 1. South Carolina
- 2. Mississippi State
- 3. Missouri
- 4. Texas A&M
- 5. Tennessee
- 6. Kentucky
- 7. LSU

8. Georgia

- 9. Alabama 10. Vanderbilt
- 11. Auburn
- 12. Ole Miss 13. Florida
- 14. Arkansas

Player of the Year

A'ja Wilson, South Carolina

First Team All-SEC

Raigyne Louis, LSU
Victoria Vivians, MSU
Morgan William, MSU
Sophie Cunningham, Missouri
A'ja Wilson, South Carolina
Jaime Nared, Tennessee
Mercedes Russell, Tennessee
Khaalia Hillsman, Texas A&M

Second Team All-SEC Caliya Robinson, Georgia

Taylor Murray, Kentucky Shandricka Sessom, Ole Miss Teaira McCowan, MSU Cierra Porter, Missouri Jordan Frericks, Missouri Tyasha Harris, South Carolina Anriel Howard, Texas A&M Danni Williams, Texas A&M

NATIONAL POLLS

AP PULL										
Rk.	Team	Record	Conf.							
1	Connecticut (32)	13-0	800							
2	Notre Dame	15-1	747							
3	Louisville	18-0	741							
4	Mississippi State	17-0	702							
5	Baylor	14-1	661							
6	Tennessee	15-0	641							
7	Texas	13-1	617							
8	Oregon	15-2	559							
9	South Carolina	13-2	557							
10	Ohio State	15-2	520							
11	Maryland	15-2	476							
12	Missouri	14-2	426							
13	Florida State	14-2	373							
14	UCLA	11-4	367							
15	West Virginia	14-2	320							
16	Duke	12-4	280							
17	Texas A&M	13-4	275							
18	Arizona State	13-3	227							
18	lowa	15-2	227							
20	Oklahoma State	12-3	224							
21	Rutgers	16-2	139							
22	Oregon State	11-4	136							
23	Michigan	13-4	115							
24	California	11-4	67							
25	Green Bay	12-2	51							
	ΙΙΚΑ ΤΩΠΑΥ Ο	OACHES POL	ı							

USA TODAY COACHES POLL

Rk.	Team	Record	Conf.
1	Connecticut (32)	13-0	800
2	Notre Dame	15-1	748
3	Mississippi State	17-0	731
4	Louisville	18-0	721
5	Baylor	14-1	658
6	Tennessee	15-0	626
7	Texas	13-1	601
8	South Carolina	13-2	564
9	Oregon	15-2	559
10	Ohio State	15-2	522
11	Maryland	15-2	473
12	Florida State	14-2	399
13	Missouri	14-2	382
14	UCLA	11-4	368
15	West Virginia	14-2	363
16	Texas A&M	13-4	282
17	lowa	15-2	265
18	Duke	12-4	260
19	Rutgers	16-2	164
20	Michigan	13-4	154
21	Oregon State	11-4	148
22	Oklahoma State	12-3	143
23	Arizona State	13-3	123
24	Green Bay	12-2	102
25	South Florida	12-4	79

GEORGIA'S RECORD WHEN

Overall Record
Home Games8-2
Road Games
Neutral Site Games0-0
SEC Games2-1
Home Games0-1
Road Games2-0
SEC Tournament Games
Non-Conference Games12-1
Home Games8-1
Road Games4-0
Neutral Site Games0-0
1100101 0110 00110011111111111111111111
N
November Games7-0
December Games5-2
January Games2-0
February Games0-0
March Games0-0
March Galles
Monday Games1-0
Tuesday Games2-0
Wednesday Games0-0
Thursday Games6-0
,
Friday Games0-0
Saturday Games1-0
Sunday Games4-2
Day Games8-1
Night Games6-1
Overtime Games
Televised Games
Leading at Halftime13-0
Trailing at Halftime1-2
Tied at Halftime. 0-0
Shot 40% or Better FG11-1
Shot Less Than 40% FG3-1
Opp. Shot 40% or Better FG2-2
Opp. Shot Less Than 40% FG12-0
Led In Rebounds11-1
Trailed In Rebounds3-1
Tied In Rebounds0-0
Committed Fewer Turnovers
Committed More Turnovers2-2
Committed Same Turnovers1-0
Scored 0-49 Points0-0
Scored 50-59 Points2-1
Scored 60-69 Points2-1
Scored 70-79 Points6-0
Scored 80-89 Points3-0
Scored 90+ Points 1-0
000100 00T 1 01110
All 10 40 D : 1
Allowed 0-49 Points5-0
Allowed 50-59 Points5-0
Allowed 60-69 Points3-0
Allowed 70-79 Points1-0
Allowed 80-89 Points
Allowed 90+ Points0-0





THE LAST TIME GEORGIA

Scored 100 points or more:

Dec. 17, 2007 - UGA 102, Mercer 45

Scored 115 points or more:

Nov. 22, 1998 - UGA 118, Oral Roberts 64

Scored less than 50 points:

Feb. 16, 2017 - No. 3 Miss. State 58, UGA 49

Scored 50 points in a half:

Nov. 12, 2017 - UGA 95, Wofford 56 (57 in 2H)

Allowed 100 points:

Jan. 14, 1999 - UGA 69, No. 1 Tennessee 102

Held opponent to 40 points or less:

Dec. 28, 2017 - Georgia 75, North Florida 37

Held opponent to 20 or less points in a half:

Jan. 7, 2018 - Georgia 56, Kentucky 42 (18 in the 2H)

Shot better than 60% from the field:

March 5, 2009 - UGA vs. Kentucky (63.3%)

Won an overtime game:

Feb. 23, 2017 - UGA 71, Alabama 65

Lost an overtime game:

March 3, 2016 - Vandy 54, UGA 49

Played a double-overtime game:

Feb. 5, 2017 - UGA 81, No. 25 Tennessee 78 (20T)

Played a triple-overtime game:

Never

Played a quadruple-overtime game:

Neve

Had at least 20 steals in a game:

Nov. 25, 2014 - vs. Georgia Southern (23)

Forced 30 turnovers in a game:

Nov. 30, 2011 - vs. S.C. State (30)

Had a player score 30 points:

Nov. 24, 2016 - Caliya Robinson (30) vs. Minnesota

Had a player score 40 points:

Dec. 6, 1997 - Coco Miller (45) vs. Charleston Southern

Had a player grab 15 rebounds:

Feb. 7, 2016 - Shacobia Barbee (15) vs. Ole Miss

Had a player grab 20 rebounds:

Dec. 4, 1986 - Katrina McClain (22) vs. Valdosta State

Had a player dish out 10 or more assists:

Nov. 15, 2015 - Shacobia Barbee (10) vs. Stetson

Had a player block five shots:

Jan. 7, 2018 - Georgia 56, Kentucky 42 (C. Robinson 6, M. Engram 5)

Had a player block 10 shots:

March 19, 1995 - Tracy Henderson (10) vs. Louisville

Had a player with seven or more steals in a game:

Dec. 1, 2013 - Shacobia Barbee (7) vs. Georgia State

Had two players record a double-double in same game:

Jan. 7, 2018 - Georgia 56, Kentucky 42 (C. Robinson - 12 pts., 11 rebs.; M. Engram - 12 pts., 11 rebs.)

Had a player record a triple-double:

Nov. 15, 2015 vs. Stetson - Shacobia Barbee vs. Stetson; 10 pts., 13 rebs., 10 assists

Had a player record a double-double in back-to-back games:

Shacobia Barbee -- Feb. 7, 2016 vs. Ole Miss (12 pts., 15 rebs.), Feb. 14 vs. LSU (14 pts., 10 rebs.)

Had a player record a double-double in three consecutive games:

Jasmine Hassell - Feb. 7, 2013 vs. Auburn (10 rebs., 15 points), Feb. 10, 2013 vs. LSU (12 rebs., 18 points), Feb. 17, 2013 vs. Florida (16 rebs., 16 points)

Had two players score 20 points in a game:

Feb. 19, 2017 vs. LSU -Pachis Roberts (28); Caliya Robinson (20)

Had five or more players score in double figures:

Nov. 12, 2017 vs. Wofford - Q. Morrison (19), S. Paul (16), C. Robinson (15), T. Cole (13), M. Engram (10)

Played a ranked opponent:

Dec. 31, 2017 - No. 3 Miss. State 86, UGA 62

Beat a ranked opponent:

Feb. 5, 2017 - UGA 81, No. 25 Tennessee 78 (20T)

Beat a ranked opponent at home:

Feb. 5, 2017 - UGA 81, No. 25 Tennessee 78 (20T)

Beat a ranked opponent on the road:

Feb. 4, 2016 - Georgia 65, No. 20 Missouri 50

Beat a ranked opponent on a neutral court:

March 25, 2013 - UGA 65, No. 23 Iowa State 60 in Spokane, Wash. (Second round of the NCAA Tournament)



Georgia 95, Wofford 56 Nov. 12, 2017 | Stegeman Coliseum | Athens, Ga.



Official Basketball Box Score – Game Totals – Final Statistics Wofford vs Georgia 11/12/17 2 pm ET at Stegeman Coliseum (Athens, Ga.)



Wofford 56 · 0-1

			lotal	3-Ptr		He	boun	ds							
**	Player		FG-FGA	FG-FGA	FT-FTA	Off	Def	Tot	PF	TP	Α	TO	Blk	StI	Min
05	Kelsey Lambdin	f	1-3	1-2	0-0	0	4	4	1	3	1	- 1	0	0	21
33	Marissa Bayer	f	2-7	0-0	0-0	6	3	9	4	4	0	2	0	1	24
01	Chloe Wanink	g	10-20	1-4	3-4	3	3	6	1	24	1	0	0	0	33
10	Cairo Booker	g	3-7	0-1	4-8	- 1	3	4	2	10	2	6	0	2	36
35	Da'Ja Green	g	1-13	0-1	8-10	- 1	3	4	5	10	1	7	0	0	32
12	Jamari McDavid		0-6	0-0	2-4	- 1	0	- 1	2	2	1	0	0	0	18
15	Hannah Morgan		0-0	0-0	0-0	0	0	0	1	0	0	0	0	0	2
24	Emily Ryan		0-1	0-1	0-0	0	0	0	0	0	0	2	0	- 1	7
25	Jamie Grob		1-1	0-0	0-0	- 1	1	2	2	2	0	- 1	0	0	16
32	Anna Claire Atha		0-1	0-0	1-2	0	1	- 1	0	1	0	- 1	0	0	11
	Team					5	2	7				- 1			
	Totals		18-59	2-9	18-28	18	20	38	18	56	6	21	0	4	200
1	st - FG %: 5-16 31.3% 2r 3FG %: 0-2 0.0% FT %: 3-5 60.0%	d: 7-16 1-2 3-4	43.8% 50.0% 75.0%	3rd: 3-13 1-2 3-5	23.1% 50.0% 60.0%	4th	3-14 0-3 9-14		21.4% 0.0% 34.3%	Game:	18- 2- 18-	9	30.5% 22.2% 64.3%		Deadball lebounds

Georgia 95 · 1-0

			lotal	3-Ptr		Hel	boun	ds .							
**	Player		FG-FGA	FG-FGA	FT-FTA	Off	Def	Tot	PF	TP	Α	TO	Blk	StI	Min
04	ROBINSON, Caliya	f	6-13	1-4	2-2	0	3	3	2	15	3	- 1	2	3	25
33	ENGRAM, Mackenzie	f	5-12	0-2	0-0	5	4	9	1	10	2	4	1	- 1	27
00	COLE, Taja	g	5-8	2-3	1-4	1	3	4	2	13	6	2	0	- 1	25
12	CLARK, Haley	g	2-6	0-1	0-2	3	1	4	2	4	4	- 1	0	- 1	24
23	MORRISON, Que	g	8-12	3-5	0-1	4	3	7	3	19	2	2	0	2	22
02	CONNALLY, Gabby		1-3	0-1	4-4	0	2	2	2	6	4	0	1	- 1	17
03	PAUL, Stephanie		5-6	0-0	6-10	7	1	8	4	16	0	- 1	1	0	15
11	CALDWELL, Maya		2-9	1-3	0-1	- 1	2	3	1	5	2	- 1	0	0	15
24	COSTA, Simone		2-3	1-1	0-0	1	1	2	3	5	0	0	0	- 1	14
25	HENDERSON, Ari		0-1	0-0	0-0	- 1	0	1	1	0	1	- 1	0	0	3
51	BLANARU, Bianca		1-3	0-0	0-0	1	2	3	4	2	1	2	1	0	13
	Team					- 1	4	5							
	Totals		37-76	8-20	13-24	25	26	51	25	95	25	15	6	10	200
1	st - FG %: 7-18 38.9% 3FG %: 3-9 33.3% FT %: 0-3 0.0%	2nd: 8-19 2-5 3-6	42.1% 40.0% 50.0%	3rd: 13-20 1-3 0-2	65.0% 33.3% 0.0%	4th:	9-19 2-3 10-1	6	17.4% 96.7% 96.9%	Gam	e: 37- 8-2 13-	20	48.7% 40.0% 54.2%		Deadball Rebounds 5

Officials: Kelly Johnson, Troy Winders and D'Lynn Schertz Technical fouls: Wofford-None. Georgia-None. Attendance: 3292

Score by periods	1st	2nd	3rd	4th	Total		In	Off	2nd	Fast	
Wofford	13	18	10	15	56	Points	Paint	T/O	Chance	Break	Ben
Georgia	17	21	27	30	95	WOF	22 40	33	16 25	12	5 34
			•	_	•						_

Game 2

Georgia 64, Virginia 61 Nov. 16, 2017 | John Paul Jones Arena | Charlottesville, Va.



Official Basketball Box Score – Game Totals – Final Statistics Georgia vs Virginia 11/16/17 7 p.m. at JPJ Arena, Charlottesville, Va.



Georgia 64 · 2-0

		Total	3-Ptr		Re	boun	ds							
22	Player	FG-FGA	FG-FGA	FT-FTA	Off	Def	Tot	PF	TP	Α	TO	Blk	Stl	Min
04	ROBINSON, Caliya r	7-13	1-3	0-0	2	7	9	4	15	2	4	- 1	2	28
33	ENGRAM, Mackenzie 1	6-12	1-3	0-0	3	2	5	3	13	2	2	3	2	33
00	COLE, Taja g	2-8	0-3	2-2	1	6	7	1	6	9	4	0	0	32
12	CLARK, Haley g	3-4	0-0	0-0	0	- 1	- 1	4	6	2	- 1	0	0	25
23	MORRISON, Que g	2-10	1-4	3-4	1	2	3	2	8	2	0	0	4	33
02		3-6	2-5	2-2	0	- 1	- 1	2	10	0	- 1	0	0	13
03	PAUL, Stephanie	3-7	0-1	0-0	2	- 1	3	0	6	0	- 1	0	- 1	12
11	CALDWELL, Maya	0-1	0-1	0-0	1	- 1	2	1	0	0	0	0	- 1	5
24	COSTA, Simone	0-4	0-1	0-0	0	2	2	1	0	0	- 1	0	0	12
51	BLANARU, Bianca	0-3	0-0	0-0	2	- 1	3	2	0	0	- 1	- 1	- 1	7
	Team				2	2	4							
	Totals	26-68	5-21	7-8	14	26	40	20	64	17	15	5	11	200
	1st - FG %: 7-18 38.9% 2nd: 6-16	37.5%	3rd: 8-19	42.1%	4th			3.3%	Gam			38.2%		Deadball
	3FG %: 2-5 40.0% 0-3	0.0%	1-6	16.7%		2-7		8.6%		54		23.8%	F	Rebounds

Virginia 61 · 1-2

			rotai	3-Ptr		He	boun	as							
22	Player		FG-FGA	FG-FGA	FT-FTA	Off	Def	Tot	PF	TP	Α	TO	Blk	Stl	Min
03	Lauren Moses	f	2-4	0-0	1-2	0	0	0	- 1	5	1	3	0	- 1	19
30	Felicia Aiyeotan	с	3-8	0-0	2-2	2	5	7	- 1	8	- 1	2	- 1	- 1	29
04	Dominique Toussaint	g	6-18	2-5	4-7	1	2	3	1	18	5	3	0	- 1	36
10	J'Kyra Brown	9	0-3	0-3	1-2	1	6	7	- 1	- 1	2	3	0	- 1	22
13	Jocelyn Willoughby	9	6-10	1-1	4-5	0	2	2	5	17	0	2	- 1	2	33
01	Brianna Tinsley		1-1	1-1	0-0	0	- 1	- 1	- 1	3	- 1	2	0	- 1	15
05	Khyasia Caldwell		0-0	0-0	0-0	0	0	0	0	0	0	0	0	0	0+
14	Lisa Jablonowski		0-3	0-0	0-0	0	3	3	- 1	0	0	2	0	0	18
23	Aliyah Huland El		3-4	2-3	1-2	2	5	7	2	9	2	2	- 1	- 1	20
32	Mone Jones		0-1	0-0	0-0	0	0	0	0	0	0	2	0	0	8
	Team					1	4	5							
	Totals		21-52	6-13	13-20	7	28	35	13	61	12	21	3	8	200
1	st - FG %: 7-15 46.7% 3FG %: 2-5 40.0% FT %: 3-5 60.0%	2nd: 3-9 0-2 3-5	33.3% 0.0% 60.0%	3rd: 3-14 0-0 0-0	21.4% 0.0% 0.0%	4th	8-14 4-6 7-10		57.1% 56.7% 70.0%	Gam	e: 21- 6- 13	13	40.4% 46.2% 65.0%		Deadbai Rebound 5

Officials: Joseph Vaszily, Susan Blauch, Pualani Spurlock Technical fouls: Georgia-None. Virginia-None. Attendance: 3170 VA: 13 fouled out at :41 (IV)

Score by period

ds	1st	2nd	3rd	4th	Total		In	Off	2nd	Fast
	16	13	17	18	64	Points UGA	Paint	T/O	Chance	Break 6
	19	9	6	27	61	VA VA	34 26	18	10 8	2

Last FG - UGA 4th-04:19, VA 4th-00:08. Largest lead - UGA by 14 4th-09:48, VA by 5 2nd-09:11. UGA led for 27:09. VA led for 08:29. Game was tied for 04:21.

Game 3

Georgia 72, Mercer 54 Nov. 19, 2017 | Hawkins Arena | Macon, Ga.



Official Basketball Box Score – Game Totals – Final Statistics Georgia vs Mercer 11/19/17 2:02 PM at Macon, Ga. / Hawkins Arena



Georgia 72 · 3-0

			Total	3-Ptr		Re	boun	ds							
**	Player		FG-FGA	FG-FGA	FT-FTA	Off	Def	Tot	PF	TP	Α	TO	Blk	Stl	Min
04	ROBINSON, Caliya	f	2-7	0-0	4-6	4	6	10	2	8	7	2	4	1	31
33	ENGRAM, Mackenzie	f	6-12	1-3	1-2	2	5	7	3	14	2	4	- 1	1	34
00	COLE, Taja	9	4-8	0-2	2-3	0	0	0	3	10	5	- 1	0	0	25
12	CLARK, Haley	9	3-3	0-0	3-5	1	- 1	2	1	9	3	2	0	0	29
23	MORRISON, Que	9	6-10	0-3	1-2	2	- 1	3	2	13	2	- 1	0	0	29
02	CONNALLY, Gabby		3-5	3-4	2-2	0	3	3	3	11	2	2	0	0	16
03	PAUL, Stephanie		2-3	0-0	0-2	-1	- 1	2	3	4	0	0	- 1	0	9
11	CALDWELL, Maya		0-0	0-0	0-0	0	3	3	1	0	0	- 1	0	0	11
24	COSTA, Simone		1-3	1-3	0-0	0	- 1	- 1	0	3	- 1	- 1	0	0	11
51	BLANARU, Bianca		0-0	0-0	0-0	0	2	2	2	0	0	- 1	0	0	5
	Team					2	- 1	3				- 1			
	Totals		27-51	5-15	13-22	12	24	36	20	72	22	16	6	2	200
16	t - FG %: 3-13 23.1% 2n		62.5%	3rd: 5-10	50.0%	4th			75.0%	Gam			52.9%		Deadball
	3FG %: 0-3 0.0%	3-5	60.0%	1-5	20.0%		1-2		50.0%		5-1		33.3%	F	Rebounds

Mercer 54 · 3-1

			lotal	3-Ptr		He	boun	as .							
**	Player		FG-FGA	FG-FGA	FT-FTA	Off	Def	Tot	PF	TP	Α	то	Blk	StI	Min
02	Amanda Thompson	f	3-6	0-0	2-2	1	2	3	3	8	0	- 1	0	0	24
34	Rachel Selph	f	3-5	0-0	0-0	3	3	6	5	6	0	0	- 1	1	28
00	KeKe Calloway	g	1-5	1-4	0-0	0	2	2	2	3	2	- 1	0	1	28
01	Sydni Means	g	3-9	1-2	0-0	0	3	3	3	7	7	3	0	2	37
24	Kahlia Lawrence	g	6-20	1-4	6-6	0	- 1	- 1	3	19	0	4	0	1	39
05	LaKaitlin Wright		0-0	0-0	0-0	0	0	0	0	0	0	0	0	0	1
11	Linnea Rosendal		0-2	0-1	0-0	0	0	0	1	0	0	0	0	0	2
22	Alex Williams		3-7	0-0	3-4	4	2	6	3	9	1	2	0	2	28
23	Kayla Potts		1-3	0-0	0-0	0	0	0	2	2	3	0	0	0	13
	Team					3	2	5				- 1			
	Totals		20-57	3-11	11-12	11	15	26	22	54	13	12	1	7	200
1	st - FG %: 3-10 30.0% 3FG %: 0-2 0.0%	2nd: 5-17 0-3	29.4% 0.0%	3rd: 6-16 0-3	37.5% 0.0%	4th	3-3	10	12.9% 00.0%	Game	3-1	11	35.1% 27.3%		Deadball ebounds
	FT %: 6-6 100.0%	2-2	100.0%	1-2	50.0%		2-2	10	00.0%		11-	12	91.7%		1,2

Officials: Ed Novak, Bonnie Pettus, Tommi Paris Technical fouls: Georgia-None. Mercer-None. Attendance: 2731

	2nd	3rd	4th	Total	l	In	Off	2nd	Fast	
Georgia 7	25	13	27	72	Points UGA	Paint	T/O	Chance	Break	Е
Mercer 12	12	13	17	54	MER	32 28	10 8	11	2	

Last FG - UGA 4th-00:04, MER 4th-00:01. Largest lead - UGA by 21 4th-00:04, MER by 7 2nd-09:46. UGA led for 27:25. MER led for 09:27. Game was tied for 03:08.

Bench 18 11

Game 4

Georgia 76, Western Carolina 50 Nov. 21, 2017 | Stegeman Coliseum | Athens, Ga.



Official Basketball Box Score -- Game Totals -- Final Statistics Western Carolina vs Georgia 11/21/17 7 p.m. ET at Stegeman Coliseum (Athens, Ga.)



Western Carolina 50 · 1-3

W	Western Carolina 30 1-3														
			Total	3-Ptr		Rel	ooun	ds							
**	Player		FG-FGA	FG-FGA	FT-FTA	Off	Def	Tot	PF	TP	Α	TO	Blk	StI	Min
11	Sherae Bonner	f	2-6	2-2	0-2	0	4	4	2	6	- 1	0	0	1	25
34	Julia Brown	f	5-13	0-3	0-0	1	4	5	2	10	0	2	0	0	22
03	Kyia Hough	9	1-2	0-0	0-0	0	0	0	2	2	2	5	0	0	13
04	Lauren LaPlant	g	2-3	1-1	2-2	0	0	0	0	7	2	- 1	0	- 1	16
31	Raziyah Farrington	9	1-4	1-1	5-6	1	3	4	1	8	0	- 1	0	0	28
02	Mariah Locklear		0-1	0-1	0-0	0	0	0	1	0	0	- 1	0	0	3
10	Erykah Russell		2-8	0-0	0-0	2	4	6	0	4	2	4	- 1	3	15
12	Nikki Johnson		0-1	0-1	0-0	0	0	0	0	0	0	- 1	0	- 1	9
14	Judith Martin Ruiz		1-3	0-1	1-2	0	0	0	1	3	- 1	2	0	2	15
20	Angel Allen		1-1	0-0	0-0	1	- 1	2	1	2	2	2	0	0	12
21	Tess Harris		2-5	2-5	1-1	0	- 1	- 1	0	7	2	- 1	0	- 1	15
23	JonTay Mitchem		0-0	0-0	1-2	0	- 1	- 1	2	- 1	0	- 1	0	0	10
32	Kennedy Rushin		0-0	0-0	0-0	1	0	- 1	1	0	0	0	- 1	0	8
33	Tembre Moates		0-2	0-0	0-0	0	2	2	1	0	0	0	0	0	9
	Team					2	2	4				- 1			
	Totals		17-49	6-15	10-15	8	22	30	14	50	12	22	2	9	200
1:	st - FG %: 6-12 50.0% 3FG %: 2-4 50.0% FT %: 2-2 100.0%	2nd: 3-11 0-2 1-2	27.3% 0.0% 50.0%	3rd: 2-12 1-3 4-7	16.7% 33.3% 57.1%	4th:	6-14 3-6 3-4		42.9% 50.0% 75.0%	Gam	e: 17- 6- 10-	15	34.7% 40.0% 66.7%		Deadball Rebounds 2

Georgia 76 · 4-0

			Total	3-Ptr											
**	Player		FG-FGA	FG-FGA	FT-FTA	Off	Def	Tot	PF	TP	Α	TO	Blk	Stl	Min
04	ROBINSON, Caliya	f	3-10	0-1	1-2	2	4	6	2	7	1	2	4	2	26
33	ENGRAM, Mackenzie	f	8-11	1-2	1-2	5	5	10	0	18	3	2	2	- 1	29
00	COLE, Taja	g	2-4	0-1	2-6	0	- 1	- 1	2	6	3	- 1	0	2	18
12	CLARK, Haley	g	3-5	0-0	2-2	- 1	3	4	1	8	3	0	0	2	17
23	MORRISON, Que	g	3-7	2-4	1-1	2	- 1	3	2	9	4	2	0	3	25
02	CONNALLY, Gabby		2-6	1-4	1-2	- 1	- 1	2	1	6	3	- 1	0	- 1	18
03	PAUL, Stephanie		2-8	0-0	1-2	5	2	7	4	5	0	2	0	0	13
11	CALDWELL, Maya		4-5	1-1	2-2	2	- 1	3	1	11	- 1	3	0	- 1	19
24	COSTA, Simone		1-5	0-3	0-0	- 1	3	4	2	2	2	- 1	0	3	17
25	HENDERSON, Ari		1-5	0-4	0-0	- 1	0	- 1	0	2	0	- 1	0	0	7
51	BLANARU, Bianca		1-4	0-0	0-0	- 1	3	4	1	2	0	0	3	0	11
	Team					2	3	5							
	Totals		30-70	5-20	11-19	23	27	50	16	76	20	15	9	15	200
18	st - FG %: 8-16 50.0% 2nd:	9-19	47.4%	3rd: 10-17	58.8%	4th	3-18	3 1	16.7%	Gam	e: 30-	70	42.9%		Deadball

3-5 60.0% 1-4 25.0%

3FG %: 1-5 20.0% FT %: 2-4 50.0% Officials: Lisa Mattingly, Tina Napier and Kylie Galloway Technical fouls: Western Carolina-None. Georgia-None Attendance: 2194

Score by periods	1st	2nd	3rd	4th	Total
Western Carolina	16	7	9	18	50
Georgia	19	24	24	9	76

Points WCU	In Paint 14	Off T/O 7	2nd Chance 11	Fast Break 2	Beno
UGA	26	29	17	10	28

Last FG - WCU 4th-05:15, UGA 4th-00:25. Largest lead - WCU by 1 1st-09:11, UGA by 35 3rd-00:05. WCU led for 01:47. UGA led for 37:24. Game was tied for 00:26.

Score tied - 0 times. Lead changed - 8 times.



Georgia 79, BYU 63 Nov. 25, 2017 | Marriott Center | Provo, Utah



Official Basketball Box Score – Game Totals – Final Statistics Georgia vs BYU 11/25/17 2:00 p.m. at Provo, Utah (Marriott Center)

Total 3-Ptr



Georgia 79 · 5-0

**	Player		FG-FGA	FG-FGA	FT-FTA	Off	Def	Tot	PF	TP	Α	TO	Blk	StI	Min
04	ROBINSON, Caliya	f	9-13	3-3	0-0	2	4	6	4	21	2	- 1	1	2	25
33	ENGRAM, Mackenzie	f	7-13	1-2	0-0	2	5	7	3	15	3	2	2	2	33
00	COLE, Taja	g	6-13	2-2	1-4	- 1	3	4	1	15	8	0	0	- 1	29
12	CLARK, Haley	g	0-1	0-0	1-4	- 1	2	3	1	1	- 1	- 1	0	- 1	28
23	MORRISON, Que	g	3-7	1-4	4-4	- 1	- 1	2	3	11	3	- 1	0	0	28
02	CONNALLY, Gabby		2-4	1-2	0-0	0	- 1	- 1	3	5	3	2	0	2	11
03	PAUL, Stephanie		2-2	0-0	2-2	0	2	2	2	6	1	0	0	0	13
11	CALDWELL, Maya		0-1	0-0	0-0	0	- 1	- 1	1	0	0	2	0	0	8
24	COSTA, Simone		2-5	0-1	0-0	0	- 1	- 1	2	4	2	2	0	0	16
51	BLANARU, Bianca		0-2	0-0	1-2	0	- 1	- 1	2	- 1	0	0	1	0	9
	Team					0	4	4							
	Totals		31-61	8-14	9-16	7	25	32	22	79	23	11	4	8	200
1		nd: 9-15	60.0%	3rd: 9-19	47.4%	4th:			31.5%	Gam	e: 31-	61	50.8%		Deadball
	3FG %: 1-3 33.3%	4-5	80.0%	2-4	50.0%		1-2		60.0%		8-1		57.1%	F	Rebounds

BYU 63 · 3-2

**	Player		FG-FGA	FG-FGA	FT-FTA	Off	Def	Tot	PF	TP	Α	то	Blk	Stl	Min
03	SALMON, Shalae	f	2-6	0-0	0-0	- 1	2	3	3	4	0	4	0	0	19
04	WAYMENT, Amanda	f	0-2	0-0	0-0	2	- 1	3	0	0	1	- 1	- 1	0	21
01	CHASE, Brenna	g	3-11	2-5	7-8	0	2	2	4	15	4	0	0	- 1	34
10	NAWAHINE, Malia	g	2-8	1-3	0-0	- 1	6	7	0	5	2	6	0	0	30
20	DEVASHRAYEE, Casssie	g	7-15	2-4	5-6	0	5	5	3	21	1	6	0	3	37
05	ALBIERO, Maria		0-0	0-0	0-0	0	0	0	0	0	1	0	0	- 1	3
11	EATON, Liz		1-6	0-2	2-2	2	2	4	3	4	1	0	0	0	13
13	JOHNSON, Paisley		2-4	0-0	0-0	0	- 1	- 1	3	4	2	- 1	0	- 1	13
22	HAMSON, Sara		2-3	0-0	3-7	- 1	4	5	3	7	0	2	2	0	22
33	MOODY, Jasmine		1-2	1-1	0-0	- 1	- 1	2	1	3	0	- 1	0	- 1	8
	Team					7	3	10							
	Totals		20-57	6-15	17-23	15	27	42	20	63	12	21	3	7	200
1	st - FG %: 4-17 23.5% 2nd: 2	-11	18.2%	3rd: 6-12	50.0%	4th	8-17		7.1%	Game	e: 20-	57	35.1%		Deadball
		-2 -6	50.0%	1-3 9-14	33.3% 64.3%		2-5		40.0% 00.0%		6-1		40.0%	F	Rebounds

Officials: Chuck Gonzalez, Kimberly Hobbs, Alecia Murray Technical fouls: Georgia-None. BYU-None. Attendance: 900

Score by periods	1st	2nd	3rd	4th	Total
Georgia	13	23	20	23	79
BYU	12	10	22	19	63

Last FG - UGA 4th-01:37, BY 4th-00:07. Largest lead - UGA by 22 3rd-04:38, BY by 2 1st-07:36. UGA led for 35:57. BY led for 01:23. Game was tied for 02:40.

Game 6

Georgia 56, Tennessee Tech 48 Nov. 27, 2017 | Stegeman Coliseum | Athens, Ga.



Official Basketball Box Score -- Game Totals -- Final Statistics Tennessee Tech vs Georgia 11/27/17 7 p.m. ET at Stegeman Coliseum (Athens,Ga.)



Tennessee Tech 48 · 1-4

			Lotai	3-Ptr		He	boun	as							
**	Player		FG-FGA	FG-FGA	FT-FTA	Off	Def	Tot	PF	TP	Α	то	Blk	StI	Min
25	HARPER, Asia	f	2-5	0-0	0-0	0	2	2	3	4	- 1	4	0	0	29
33	COLEMAN, MacKenzie	f	5-11	0-1	0-0	2	4	6	3	10	- 1	3	- 1	0	23
00	HARRIS, Akia	9	1-8	0-0	0-0	3	- 1	4	5	2	5	5	0	4	39
05	HICKSON, Yaktavia	g	6-14	0-0	2-2	- 1	5	6	5	14	0	7	0	2	31
20	BRADY, Kesha	g	2-5	1-1	3-7	2	4	6	3	8	3	2	0	2	24
02	BROCK, Jordan		0-3	0-2	0-0	0	4	4	1	0	- 1	2	0	- 1	22
11	ALEXANDER, Kentoria		0-3	0-2	1-2	0	2	2	0	- 1	- 1	- 1	0	0	12
23	OKEKE, Peace		0-1	0-0	0-0	0	0	0	0	0	0	0	0	0	0+
44	CANTRELL, Lacy		2-4	0-0	5-6	- 1	3	4	3	9	0	- 1	2	- 1	20
	Team					6	5	11				- 1			
	Totals		18-54	1-6	11-17	15	30	45	23	48	12	26	3	10	200
		3-15 0-2	20.0%	3rd: 4-8 0-1	50.0%	4th	6-18		33.3%	Gam	e: 18-		33.3%		Deadball Rebounds
	FT%: 0-0 0.0%	3-4	75.0%	3-4	75.0%		5-9		55.6%		11-	17	64.7%		2

Georgia 56 · 6-0

			Total	3-Ptr		Re	boun	ds							
22	Player		FG-FGA	FG-FGA	FT-FTA	Off	Def	Tot	PF	TP	Α	TO	Blk	StI	Min
04	ROBINSON, Caliya	f	4-7	0-0	2-4	- 1	5	6	2	10	2	4	6	3	29
33	ENGRAM, Mackenzie	f	1-8	0-2	3-4	2	7	9	4	5	2	2	- 1	2	25
00	COLE, Taja	9	1-4	0-0	0-0	2	0	2	1	2	4	6	0	- 1	26
12	CLARK, Haley	g	1-5	0-0	0-0	3	0	3	3	2	1	- 1	0	2	20
23	MORRISON, Que	g	3-10	0-4	2-6	- 1	4	5	2	8	2	2	0	0	26
02	CONNALLY, Gabby		2-5	1-2	2-2	0	0	0	0	7	0	- 1	- 1	3	16
03	PAUL, Stephanie		3-4	1-1	1-2	- 1	4	5	2	8	0	0	0	2	18
11	CALDWELL, Maya		6-12	0-1	0-1	3	- 1	4	1	12	1	0	0	0	22
24	COSTA, Simone		0-2	0-1	0-2	0	0	0	1	0	0	0	0	- 1	10
51	BLANARU, Bianca		1-3	0-0	0-2	- 1	0	- 1	1	2	1	0	- 1	- 1	8
	Team					- 1	4	5							
	Totals		22-60	2-11	10-23	15	25	40	17	56	13	16	9	15	200
11	t - FG %: 5-19 26.3% 2nd:		50.0%	3rd: 5-17	29.4%	4th			60.0%	Gam			36.7%		Deadball
	3FG %: 0-3 0.0% FT %: 1-2 50.0%	0-2	0.0%	0-3 2-7	0.0% 28.6%		7-1		56.7% 50.0%		10-		18.2% 43.5%	F	lebounds 6

Score by periods	1st	2nd	3rd	4th	To
Tennessee Tech	11	9	11	17	4

11 14 12 19

Off 2nd Fast T/O Chance Break 7 15 2 15 10 10 Points TTU UGA

Game 7

Georgia 79, Furman 44 Nov. 30, 2017 | Stegeman Coliseum | Athens, Ga.



Official Basketball Box Score – Game Totals -- Final Statistics Furman vs Georgia 11/30/17 7 p.m. ET at Stegeman Coliseum (Athens, Ga.)



Furman 44 • 5-2

			Total	3-Ptr		Re	boun	ds .							
**	Player		FG-FGA	FG-FGA	FT-FTA	Off	Def	Tot	PF	TP	Α	TO	Blk	Stl	Min
13	Kaitlyn Duncan	1	0-1	0-0	0-0	0	- 1	1	0	0	0	1	0	0	12
14	DeAnneisha Jackson	1	1-4	0-0	2-2	1	3	4	- 1	4	0	3	0	2	30
24	Cierra Carter	1	2-3	0-0	3-3	- 1	6	7	4	7	0	4	0	0	23
03	Stephania Oramas	g	1-7	1-1	1-2	- 1	0	1	0	4	0	7	0	- 1	22
10	Le'Jzae Davidson	g	2-8	1-4	0-0	0	3	3	- 1	5	0	2	0	0	21
02	Jarya Outten		0-4	0-2	3-6	0	- 1	1	2	3	1	3	0	2	19
05	Sydni Donovan		0-1	0-0	0-0	0	0	0	3	0	0	0	0	0	6
11	Hannah Sellinger		0-3	0-1	0-0	0	- 1	1	2	0	0	- 1	0	- 1	16
12	Tyah Hunter		3-6	0-0	1-6	1	0	1	2	7	0	1	0	0	19
21	Parker Tompkins		1-2	0-1	1-2	1	3	4	- 1	3	1	1	- 1	0	10
55	Celena Taborn		2-5	0-1	7-8	1	0	1	0	11	1	3	0	- 1	22
	Team					4	5	9				- 1			
	Totals		12-44	2-10	18-29	10	23	33	16	44	3	27	1	7	200
1:	st - FG %: 1-11 9.1% 2nd: 3-1	1	27.3%	3rd: 3-8	37.5%	4th	5-14		15.7%	Game	12-	44	27.3%		Deadball
	3FG %: 0-4 0.0% 1-0	3	33.3%	1-1	100.0%		0-2		0.0%		2-	10	20.0%	F	Rebounds

Georgia 79 · 7-0

			I Utai	3°F11		ne	DUUII	us							
**	Player		FG-FGA	FG-FGA	FT-FTA	Off	Def	Tot	PF	TP	Α	TO	Blk	Stl	Min
04	ROBINSON, Caliya	1	5-7	1-1	4-5	2	9	11	2	15	2	- 1	- 1	1	21
33	ENGRAM, Mackenzie	f	4-6	2-2	0-0	0	2	2	1	10	1	0	0	- 1	13
00	COLE, Taja	g	4-6	1-1	1-2	1	0	- 1	1	10	5	0	0	4	16
12	CLARK, Haley	g	2-4	0-0	0-0	1	- 1	2	3	4	1	3	0	0	20
23	MORRISON, Que	g	2-6	1-3	0-0	0	2	2	1	5	3	3	- 1	0	16
02	CONNALLY, Gabby		2-8	0-5	2-2	0	- 1	- 1	4	6	3	4	0	2	25
03	PAUL, Stephanie		2-8	0-1	4-4	3	4	7	3	8	1	- 1	0	2	26
11	CALDWELL, Maya		2-5	2-2	0-0	2	2	4	1	6	- 1	2	0	0	20
24	COSTA, Simone		1-5	0-0	5-6	0	2	2	1	7	0	2	1	3	18
25	HENDERSON, Ari		0-0	0-0	0-0	1	0	- 1	0	0	0	0	0	0	5
44	BATES, Malury		1-5	0-0	2-2	1	0	- 1	2	4	0	- 1	1	0	11
51	BLANARU, Bianca		2-3	0-0	0-0	1	0	- 1	5	4	0	2	0	0	9
	Team					2	2	4							
	Totals		27-63	7-15	18-21	14	25	39	24	79	17	19	4	13	200
1	st - FG %: 8-17 47.1% 2n 3FG %: 2-3 66.7% FT %: 0-0 0.0%	d: 8-17 4-7 2-2	47.1% 57.1% 100.0%	3rd: 6-13 1-2 12-15	46.2% 50.0% 80.0%	4th	5-16 0-3 4-4		31.3% 0.0% 00.0%	Game	7-1 18-	5	42.9% 46.7% 85.7%		Deadball lebounds 2

Score by periods	1st	2nd	3rd	4th	Total		In	Off	2nd	Fast	
Furman	4	9	17	14	44	Points	Paint	T/O	Chance	Break	Beno
Georgia	18	22	25	14	79	FUR UGA	12 34	13 33	15	14	24 35
											-

Game 8

#2 Texas 81, Georgia 53 Dec. 3, 2017 | Stegeman Coliseum | Athens, Ga.



Official Basketball Box Score -- Game Totals -- Final Statistics #2 Texas vs Georgia 12/3/17 4 p.m. ET at Stegeman Coliseum (Athens, Ga.)



#2 Texas 81 · 7-0

			iotai	3-PH		ne	Doun	us							
**	Player		FG-FGA	FG-FGA	FT-FTA	Off	Def	Tot	PF	TP	Α	TO	Blk	StI	Min
31	Caron-Goudreau, A.	f	1-4	1-2	3-4	1	4	5	5	6	0	2	1	2	17
40	White, Jatarie	f	6-15	0-0	1-2	3	3	6	3	13	0	2	0	1	26
10	Higgs, Lashann	g	3-8	0-1	6-6	2	2	4	0	12	5	0	0	1	20
11	McCarty, Brooke	g	4-9	1-4	3-4	0	3	3	1	12	2	3	0	3	33
23	Atkins, Ariel	g	6-9	3-3	2-2	0	9	9	- 1	17	2	1	2	0	30
01	Sutton, Alecia		2-7	0-1	0-2	1	2	3	1	4	4	1	1	2	23
04	Littleton, Destiny		0-0	0-0	0-0	0	0	0	0	0	1	0	0	0	4
05	Hosey, Jordan		2-6	0-1	0-0	1	2	3	4	4	0	2	1	1	15
12	Underwood, Jada		1-1	0-0	0-0	0	0	0	0	2	0	0	0	0	10
14	Aborowa, Olamide		3-4	0-0	0-0	1	- 1	2	3	6	0	0	0	0	15
15	Patterson, Chasity		0-0	0-0	0-0	0	- 1	1	0	0	0	0	0	0	2
33	Boothe, Rellah		2-6	1-1	0-0	1	2	3	1	5	0	1	0	0	5
	Team					5	3	8							
	Totals		30-69	6-13	15-20	15	32	47	19	81	14	12	5	10	200
1	st - FG %: 7-17 41.2% 2nd 3FG %: 1-3 33.3%	i: 10-16 2-4	62.5% 50.0%	3rd: 8-21 1-3	38.1% 33.3%	4th	: 5-15 2-3		3.3% 6.7%	Gam	e: 30-		43.5% 46.2%		Deadbal
	SFG %: 1-3 33.3% ET %: 7.8 87.5%	2-4	100.0%	1-3	50.0%		2-3		10.7%		15.		75.0%	н	Rebound

Georgia 53 · 7-1

			l otal	3-Ptr		He	boun	as							
##	Player		FG-FGA	FG-FGA	FT-FTA	Off	Def	Tot	PF	TP	Α	TO	Blk	StI	Min
04	ROBINSON, Caliya	f	2-8	0-4	0-0	0	3	3	4	4	0	2	4	2	22
33	ENGRAM, Mackenzie	f	6-19	2-6	3-5	2	3	5	3	17	0	2	2	2	36
00	COLE, Taja	g	2-7	0-1	0-0	0	3	3	1	4	3	5	0	0	25
12	CLARK, Haley	g	0-0	0-0	0-0	0	- 1	- 1	3	0	1	- 1	0	0	8
23	MORRISON, Que	g	3-7	0-1	1-1	2	8	10	3	7	1	- 1	0	0	29
02	CONNALLY, Gabby		3-8	1-3	2-2	0	0	0	1	9	2	3	0	0	25
03	PAUL, Stephanie		2-6	0-1	0-0	3	2	5	3	4	0	2	0	0	18
11	CALDWELL, Maya		4-7	0-1	0-0	0	2	2	1	8	1	0	0	0	23
24	COSTA, Simone		0-1	0-0	0-0	0	- 1	- 1	0	0	1	- 1	0	0	9
44	BATES, Malury		0-0	0-0	0-0	0	0	0	0	0	0	0	0	0	3
51	BLANARU, Bianca		0-1	0-0	0-0	1	0	- 1	2	0	0	0	0	0	2
	Team					3	4	7							
	Totals		22-64	3-17	6-8	11	27	38	21	53	9	17	6	4	200
1	st - FG %: 4-20 20.0% 2 3FG %: 1-6 16.7% FT %: 0-1 0.0%	nd: 7-18 1-5 3-3	38.9% 20.0% 100.0%	3rd: 8-16 1-3 0-0	50.0% 33.3% 0.0%	4th	3-10 0-3 3-4		30.0% 0.0% 75.0%	Game:	22- 3-1 6-	17	34.4% 17.6% 75.0%		Deadball lebounds 1

Officials: Beverly Roberts, Eric J Brewton and Metta Roberts Technical fouls: #2 Texas-None. Georgia-None. Attendance: 3390

Score by periods	1st	2nd	3rd	4th	Total
#2 Texas	22	24	21	14	81
Georgia	9	18	17	9	53



Georgia 73, North Carolina A&T 63 Dec. 14, 2017 | Corbett Sports Arena | Greensboro, N.C.



Official Basketball Box Score – Game Totals – Final Statistics Georgia vs N.C. A&T 12/14/17 5:30 pm at Greensboro, N.C. (Corbett Sports Center)



		72		۰.
Georg	ıа	13	٠	8-

a	orgia 73 · 0-1														
			Total	3-Ptr		Rel	boun	ds							
**	Player		FG-FGA	FG-FGA	FT-FTA	Off	Def	Tot	PF	TP	Α	TO	Blk	StI	Min
04	ROBINSON, Caliya	f	7-12	0-1	1-2	- 1	7	8	1	15	0	5	5	2	26
33	ENGRAM, Mackenzie	e f	3-8	1-1	4-5	- 1	7	8	1	11	0	0	1	0	29
00	COLE, Taja	g	6-9	1-1	2-3	0	1	- 1	3	15	7	- 1	0	0	33
12	CLARK, Haley	g	0-2	0-0	4-4	0	0	0	4	4	1	- 1	0	0	14
23	MORRISON, Que	g	2-8	0-2	5-6	2	5	7	1	9	1	- 1	0	0	32
02	CONNALLY, Gabby		0-2	0-2	0-0	0	0	0	1	0	1	3	0	0	6
03	PAUL, Stephanie		1-5	0-0	3-3	2	6	8	3	5	- 1	3	1	- 1	15
11	CALDWELL, Maya		3-5	1-2	1-2	2	2	4	0	8	0	0	0	- 1	23
24	COSTA, Simone		2-3	1-2	1-1	0	1	- 1	0	6	0	2	0	0	12
51	BLANARU, Bianca		0-1	0-0	0-0	- 1	2	3	1	0	0	0	0	0	10
	Team					2	2	4				2			
	Totals		24-55	4-11	21-26	11	33	44	15	73	11	18	7	4	200
	1st - FG %: 6-14 42.9% 3FG %: 1-3 33.3% FT %: 4-5 80.0%	2nd: 6-14 1-3 1-2	42.9% 33.3% 50.0%	3rd: 6-14 1-3 7-7	42.9% 33.3% 100.0%	4th:	6-13 1-2 9-12		16.2% 50.0% 75.0%	Gam	e: 24- 4- 21-	11	43.6% 36.4% 80.8%		Deadball Rebounds 4

N.C. A&T 63 · 3-6

			IUlai	3"Fil		ne	DOULL	us .							
**	Player		FG-FGA	FG-FGA	FT-FTA	Off	Def	Tot	PF	TP	Α	TO	Blk	StI	Min
22	HILL,Le'on	f	1-2	0-0	0-0	2	3	5	0	2	3	0	1	0	27
30	STORY, Quenswayla	f	5-11	0-2	0-0	- 1	1	2	1	10	1	3	0	0	29
02	BOSTICK,Shantell	g	1-3	0-0	1-2	0	5	5	3	3	1	0	0	0	27
03	MCCRAY, Cinia	g	2-10	0-3	2-3	4	0	4	1	6	4	- 1	0	1	25
12	FOY,C'Coriea	g	3-16	2-10	0-0	0	2	2	3	8	7	3	0	2	30
11	SCAIFE,Jade		2-3	0-0	1-2	- 1	0	- 1	2	5	0	0	0	0	11
15	LESSEARS, Alexus		2-5	0-0	0-2	- 1	6	7	4	4	0	- 1	0	0	12
21	GREEN,Kala		7-13	6-11	3-3	0	2	2	4	23	1	3	0	0	27
25	ALSTON, Chrishyanah		1-7	0-1	0-0	- 1	0	1	3	2	1	0	0	0	12
	Team					6	2	8							
	Totals		24-70	8-27	7-12	16	21	37	21	63	18	11	1	3	200
1	3FG %: 2-6 33.3%	7-16 1-4 0-0	43.8% 25.0% 0.0%	3rd: 6-23 2-9 4-5	26.1% 22.2% 80.0%	4th	6-15 3-8 0-0	3	0.0% 37.5% 0.0%	Game	8: 24- 8-2 7-1	27	34.3% 29.6% 58.3%		Deadball lebounds 2

Officials: Billy Smith, Keisha Thompson and Roy Jacksor Technical fouls: Georgia-None. N.C. A&T-None. Attendance: 450

Score by periods	1st	2nd	3rd	4th	Total
Georgia	17	14	20	22	73
N.C. A&T	15	15	18	15	63

Last FG - UGA 4th-01:36, NCATW 4th-00:10. Largest lead - UGA by 10 4th-00:02, NCATW by 5 1st-06:04. UGA led for 30:33. NCATW led for 04:59. Game was tied for 04:28.

Points UGA NCATW	In Paint 32 20	Off T/O 7 11	2nd Chance 13 19	Fast Break 8 2	Bench 19 34
------------------------	-------------------------	-----------------------	---------------------------	-------------------------	-------------------

Score tied - 4 times. Lead changed - 4 times

Game 10

Georgia 60, Georgia Tech 53 Dec. 17, 2017 | Stegeman Coliseum | Athens, Ga.



Official Basketball Box Score – Game Totals – Final Statistics Georgia Tech vs Georgia 12/17/17 1 p.m. ET at Stegeman Coliseum (Athens, Ga.)



22	Player		FG-FGA	FG-FGA	FT-FTA	Off	Def	Tot	PF	TP	Α	TO	Blk	StI	Min
11	Elo Edeferioka	f	5-13	0-0	1-2	7	3	10	1	11	3	3	- 1	1	34
13	Lorela Cubaj	f	3-9	0-0	3-4	4	4	8	0	9	1	2	0	2	25
24	Chanin Scott	g	4-9	2-2	0-0	4	2	6	1	10	1	2	0	- 1	31
33	Francesca Pan	g	4-13	1-6	2-2	0	2	2	4	11	1	3	- 1	0	29
41	Kierra Fletcher	g	2-9	0-0	2-2	0	3	3	4	6	2	0	1	- 1	27
00	Imani Tilford		0-3	0-1	0-0	0	- 1	- 1	3	0	0	0	0	- 1	13
01	Kaylan Pugh		0-4	0-0	4-4	- 1	4	5	1	4	0	- 1	0	0	20
12	Breanna Brown		0-0	0-0	0-0	0	0	0	0	0	0	0	- 1	0	5
21	Zaire O'Neil		1-4	0-0	0-0	2	2	4	4	2	0	2	1	0	12
55	Antonia Peresson		0-0	0-0	0-0	0	0	0	1	0	0	0	0	0	4
	Team					2	0	2				2			
	Totals		19-64	3-9	12-14	20	21	41	19	53	8	15	5	6	200
11	st - FG %: 6-17 35.3% 3FG %: 1-3 33.3% FT %: 2-2 100.0%	2nd: 3-15 0-1 8-8	20.0% 0.0% 100.0%	3rd: 3-16 1-3 0-0	18.8% 33.3% 0.0%	4th:	7-16 1-2 2-4		43.8% 50.0% 50.0%	Game:	19- 3- 12-	9	29.7% 33.3% 85.7%		Deadball lebounds 1,2

Georgia 60 · 9-1

			· IOIAI	. 0-1 11		110	oouii	uo .							
22	Player		FG-FGA	FG-FGA	FT-FTA	Off	Def	Tot	PF	TP	Α	то	Blk	StI	Min
04	ROBINSON, Caliya	f	6-7	0-1	0-0	0	5	5	3	12	2	1	2	0	25
00	COLE, Taja	9	2-5	0-1	0-2	0	2	2	0	4	2	2	0	- 1	24
12	CLARK, Haley	9	2-6	0-0	0-0	0	- 1	- 1	3	4	2	0	0	0	28
23	MORRISON, Que	9	1-8	1-4	5-6	2	3	5	0	8	5	2	- 1	0	35
33	ENGRAM, Mackenzie		6-12	0-1	2-2	4	6	10	2	14	4	3	2	- 1	33
02	CONNALLY, Gabby		4-8	1-2	1-2	0	2	2	1	10	- 1	2	0	- 1	18
03	PAUL, Stephanie		2-3	0-0	0-1	0	3	3	1	4	0	2	0	2	17
11	CALDWELL, Maya		2-3	0-0	0-0	0	- 1	- 1	0	4	0	- 1	0	0	9
24	COSTA, Simone		0-1	0-0	0-0	0	0	0	0	0	0	0	0	0	6
44	BATES, Malury		0-0	0-0	0-0	0	0	0	0	0	0	0	0	0	1
51	BLANARU, Bianca		0-0	0-0	0-2	0	- 1	- 1	2	0	0	- 1	0	0	4
	Team					2	2	4							
	Totals		25-53	2-9	8-15	8	26	34	12	60	16	14	5	5	200
15	st - FG %: 8-15 53.3% 3FG %: 1-2 50.0% FT %: 1-2 50.0%	2nd: 2-8 0-2 4-6	25.0% 0.0% 66.7%	3rd: 10-18 0-3 0-1	55.6% 0.0% 0.0%	4th	5-12 1-2 3-6		41.7% 50.0% 50.0%	Gam	e: 25- 2- 8-1	9	47.2% 22.2% 53.3%	F	Deadball Rebound 4

Score by periods	1st	2nd	3rd	4th	Total
Georgia Tech	15	14	7	17	53
Georgia	18	8	20	14	60

Last FG - GT 4th-00:45, UGA 4th-02:18. Largest lead - GT by 5 2nd-01:54, UGA by 12 4th-09:53. GT led for 15:50. UGA led for 21:42. Game was tied for 02:28.

Game 11

Georgia 87, Howard 47 Dec. 19, 2017 | Stegeman Coliseum | Athens, Ga.



Official Basketball Box Score – Game Totals – Final Statistics Howard vs Georgia 12/19/17 11 a.m. ET at Stegeman Coliseum (Athens, Ga.)



Howard 47 · 3-7

**	Player		FG-FGA	FG-FGA	FT-FTA	Off	Def	Tot	PF	TP	Α	TO	Blk	Stl	Min
12	MOORE,Curstyn	f	2-7	0-0	0-0	2	0	2	4	4	1	1	0	0	21
04	WILLIAMS, Ayonna	g	5-11	0-0	4-7	1	6	7	2	14	2	7	0	2	32
05	EDMOND,Sarah	g	3-10	1-5	2-5	2	0	2	1	9	1	4	0	0	34
10	DOPSON, Tajzhane	g	1-6	1-2	1-2	0	5	5	0	4	1	- 1	0	0	29
45	GRIFFIN, Danielle	*	1-6	0-0	0-0	0	0	0	3	2	0	2	0	- 1	26
00	JACOBS, Kelsie		0-1	0-0	2-2	0	0	0	0	2	0	0	0	0	3
03	MCCANTS, Asia		0-1	0-1	2-2	0	0	0	0	2	0	1	0	- 1	9
21	FITZGERALD-GREER,Sta		0-3	0-2	0-0	0	- 1	- 1	0	0	0	- 1	0	- 1	11
22	JOHNSON, Tariah		0-1	0-1	0-0	0	0	0	1	0	0	1	0	0	6
23	THORNTON, Jayla		2-3	2-2	1-2	0	0	0	0	7	0	0	0	- 1	14
32	JOHNSON, Aminata		1-3	1-1	0-0	0	2	2	1	3	0	2	0	0	15
	Team					4	3	7							
	Totals		15-52	5-14	12-20	9	17	26	12	47	5	20	0	6	200
	lst - FG %: 4-13 30.8% 2nd: 3	13	23.1%	3rd: 3-13	23.1%	4th	5-10	3 :	38.5%	Game:	15-	52	28.8%		Deadball
	3FG %: 0-3 0.0% 0	-2	0.0%	1-3	33.3%		4-6		66.7%		5-1	14	35.7%	F	lebounds

Georgia 87 · 10-1

			Total	3-Ptr		Re	boun	ds							
**	Player		FG-FGA	FG-FGA	FT-FTA	Off	Def	Tot	PF	TP	Α	TO	Blk	Stl	Min
04	ROBINSON, Caliya	f	3-6	0-0	2-6	2	4	6	0	8	3	0	2	2	18
33	ENGRAM, Mackenzie	f	3-8	0-0	0-0	2	2	4	1	6	- 1	- 1	0	0	16
00	COLE, Taja	9	2-3	2-3	0-0	1	0	- 1	1	6	3	1	0	0	16
12	CLARK, Haley	9	2-5	0-0	0-2	2	0	2	1	4	3	- 1	0	- 1	19
23	MORRISON, Que	9	3-6	1-2	2-2	0	2	2	1	9	3	1	0	2	18
02	CONNALLY, Gabby		3-7	1-2	0-0	0	4	4	3	7	5	- 1	0	2	23
03	PAUL, Stephanie		3-6	0-0	0-0	2	8	10	1	6	- 1	2	- 1	0	21
11	CALDWELL, Maya		7-9	3-4	3-4	3	- 1	4	1	20	3	- 1	0	2	22
24	COSTA, Simone		3-6	2-4	0-0	0	0	0	3	8	- 1	1	0	0	15
25	HENDERSON, Ari		0-2	0-0	0-0	0	- 1	- 1	0	0	0	- 1	0	0	7
44	BATES, Malury		5-8	0-0	1-2	4	3	7	2	11	0	0	- 1	0	12
51	BLANARU, Bianca		1-2	0-0	0-0	1	4	5	3	2	0	2	0	0	13
	Team					2	3	5				1			
	Totals		35-68	9-15	8-16	19	32	51	17	87	23	13	4	9	200
1	3FG %: 1-3 33.3%	2nd: 12-19 3-4	63.2% 75.0%	3rd: 10-16 4-6	66.7%	4th	1-2		43.8% 50.0%	Gam	9-	15	51.5% 60.0%		Deadball lebounds
	FT %: 1-2 50.0%	2-6	33.3%	4-6	66.7%		1-2		50.0%		8-1	16	50.0%		5

Score by periods	1st	2nd	3rd	4th	Total	
Howard	11	10	8	18	47	P
Georgia	14	29	28	16	87	H

Game 12

Georgia 87, Wright State 71 Dec. 21, 2017 | Stegeman Coliseum | Athens, Ga.



Official Basketball Box Score – Game Totals – Final Statistics Wright State vs Georgia 12/21/17 1 p.m. ET at Stegeman Coliseum (Athens, Ga.)



Wright State 71 · 9-3


							oou								
**	Player		FG-FGA	FG-FGA	FT-FTA	Off	Def	Tot	PF	TP	Α	TO	Blk	Stl	Min
25	SMITH, Lexi	f	3-4	0-0	0-2	3	2	5	1	6	0	2	0	1	24
03	VOGELPOHL, Emily	g	2-7	1-4	0-0	1	2	3	- 1	5	2	6	0	3	25
12	TAYLOR, Mackenzie	g	3-5	3-5	0-0	0	0	0	3	9	- 1	2	0	4	24
22	WELCH, Chelsea	g	9-13	2-2	5-5	0	4	4	2	25	10	3	0	0	38
23	SIMMONS, Symone	g	2-6	1-3	3-4	3	2	5	2	8	0	- 1	0	0	22
01	ADDERTON, Kiana		0-4	0-4	0-0	0	- 1	- 1	- 1	0	0	- 1	0	0	7
11	BECK, Jalise		1-2	1-1	2-2	0	0	0	0	5	0	0	0	- 1	11
14	SUMPTER, Nia		0-1	0-0	0-0	1	0	- 1	0	0	0	0	0	0	6
21	EVANS, Dasia		0-5	0-0	0-0	1	4	5	- 1	0	0	0	0	0	10
24	CLODFELTER, Carly		0-0	0-0	0-0	0	0	0	0	0	0	0	0	0	2
30	LLOYD, Breaunna		2-9	1-4	0-0	0	0	0	1	5	- 1	1	0	0	16
31	FRIERSON, Tyler		4-7	0-0	0-2	1	2	3	2	8	- 1	0	0	0	15
	Team					4	0	4				- 1			
	Totals		26-63	9-23	10-15	14	17	31	14	71	15	17	0	9	200
	let - EG %: 6-17 35.3% 2nd:	5-16	31.3%	3rd: 8-15	53.3%	4th	7-15		16.7%	Gam	e: 26-	63	41.3%		Deadball
	3FG %: 3-5 60.0%	3-10	37.5%	3-4	75.0%	401	0-6		0.0%	Jani	9-2		39.1%		lebounds
	ET 61 - 0.0 - 0.00/		400.00		00.707				0.00			40	00 74		Coodiias

Georgia 87 · 11-1

			Total	3-Ptr		Re	boun	ds							
**	Player		FG-FGA	FG-FGA	FT-FTA	Off	Def	Tot	PF	TP	Α	TO	Blk	Stl	Min
04	ROBINSON, Caliya	f	6-10	0-1	0-2	2	5	7	1	12	5	3	3	3	21
33	ENGRAM, Mackenzie	f	8-11	2-2	2-2	1	3	4	0	20	- 1	0	0	0	28
00	COLE, Taja	g	4-9	2-4	2-2	0	2	2	2	12	4	3	0	2	26
12	CLARK, Haley	g	0-1	0-0	0-0	0	- 1	- 1	- 1	0	2	3	0	0	12
23	MORRISON, Que	g	4-6	1-1	2-5	2	4	6	2	11	5	3	0	- 1	25
02	CONNALLY, Gabby		2-4	1-2	1-2	0	2	2	0	6	2	1	1	- 1	20
03	PAUL, Stephanie		3-5	0-0	2-2	4	- 1	5	1	8	1	1	0	0	16
11	CALDWELL, Maya		2-6	2-5	0-0	1	3	4	0	6	- 1	- 1	0	0	15
24	COSTA, Simone		2-4	1-2	0-0	1	- 1	2	2	5	2	- 1	0	0	20
25	HENDERSON, Ari		0-1	0-0	0-0	0	0	0	0	0	0	0	0	0	2
44	BATES, Malury		0-1	0-0	2-2	1	- 1	2	1	2	0	- 1	- 1	0	7
51	BLANARU, Bianca		2-2	0-0	1-2	1	- 1	2	2	5	0	- 1	0	0	8
	Team					1	- 1	2							
	Totals		33-60	9-17	12-19	14	25	39	12	87	23	18	5	7	200
15	st - FG %: 11-15 73.3% 2 3FG %: 1-2 50.0% FT %: 1-2 50.0%	2nd: 7-13 2-4 1-4	53.8% 50.0% 25.0%	3rd: 6-14 3-6 8-11	42.9% 50.0% 72.7%	4th	9-18 3-5 2-2		i0.0% i0.0% i0.0%	Gam	e: 33- 9-1 12-	7	55.0% 52.9% 63.2%		Deadball lebounds 3

Officials: Michael McConnell, Kelly Johnson and Jody Cantrell Technical fouls: Wright State-None. Georgia-None. Attendance: 2137

Score by periods	1st	2nd	3rd	4th	Total
Wright State	15	16	23	17	71
Georgia	24	17	23	23	87





Georgia 75, North Florida 37 Dec. 28, 2017 | Stegeman Coliseum | Athens, Ga.



Official Basketball Box Score – Game Totals – Final Statistics North Florida vs Georgia 12/28/17 2 p.m. ET at Stegeman Coliseum (Athens, Ga.)

Total 3-Ptr



North	Florida	37	• 7-7

**	Player		FG-FGA	FG-FGA	FT-FTA	Off	Def	Tot	PF	TP	Α	TO	Blk	StI	Min
22	FARMER, Keonna	f	6-12	0-0	1-2	2	2	4	3	13	2	2	0	3	29
24	RUMPH, Maiya	f	5-12	0-0	3-4	1	6	7	2	13	2	4	0	0	35
02	PURIFOY, Ty	g	0-4	0-2	0-0	0	1	1	3	0	3	4	0	0	30
03	TOLBERT, Tiffany	g	1-3	1-1	0-0	0	0	0	0	3	2	3	0	- 1	27
04	JACKSON, Adrienne	g	1-10	1-6	0-0	0	7	7	1	3	0	4	1	- 1	30
01	EMANUEL-WRIGHT, Ari		1-5	0-0	0-0	1	2	3	1	2	- 1	2	0	- 1	25
11	AUSTIN, Ta'Kyla		0-3	0-1	0-0	- 1	0	- 1	2	0	0	0	0	- 1	11
14	BARTLEY, Elli		1-1	1-1	0-0	0	- 1	- 1	0	3	- 1	2	0	0	13
	Team					3	2	5				- 1			
	Totals		15-50	3-11	4-6	8	21	29	12	37	11	22	1	7	200
15	st - FG %: 3-12 25.0% 2nd: 3FG %: 0-1 0.0%	2-13 0-3	15.4% 0.0%	3rd: 7-12 2-3	58.3% 66.7%	4th	3-13 1-4		23.1%	Gam	e: 15- 3-1		30.0% 27.3%		Deadball Rebounds

Georgia 75 · 12-1

**	Player		FG-FGA	FG-FGA	FT-FTA	Off	Def	Tot	PF	TP	Α	TO	Blk	StI	Min
04	ROBINSON, Caliya	f	6-11	1-1	0-0	3	3	6	0	13	1	0	1	1	16
33	ENGRAM, Mackenzie	f	4-9	1-3	0-0	- 1	1	2	1	9	- 1	- 1	0	3	22
00	COLE, Taja	g	2-4	0-2	3-4	- 1	5	6	1	7	4	- 1	0	2	23
12	CLARK, Haley	9	3-6	0-0	0-2	3	2	5	2	6	2	0	- 1	1	17
23	MORRISON, Que	g	0-3	0-2	0-0	0	3	3	1	0	1	2	1	3	17
02	CONNALLY, Gabby	_	1-4	1-1	1-2	0	6	6	0	4	7	2	0	3	20
03	PAUL, Stephanie		3-6	0-1	0-0	2	2	4	1	6	- 1	- 1	0	0	17
11	CALDWELL, Maya		5-8	4-5	1-1	4	1	5	1	15	3	- 1	0	0	23
24	COSTA, Simone		1-6	1-3	2-2	0	2	2	0	5	1	1	0	- 1	17
25	HENDERSON, Ari		1-4	0-2	0-0	- 1	1	2	0	2	0	0	0	0	4
44	BATES, Malury		3-3	0-0	0-2	- 1	1	2	5	6	0	3	- 1	0	12
51	BLANARU, Bianca		1-2	0-0	0-0	- 1	0	- 1	2	2	- 1	- 1	0	0	12
	Team					- 1	1	2							
	Totals		30-66	8-20	7-13	18	28	46	14	75	22	13	4	14	200
	1st - FG %: 9-18 50.0% 2nd		35.7%	3rd: 6-14	42.9%	4th			50.0%	Gam			45.5%		Deadball
	3FG %: 2-5 40.0%	2-6	33.3%	2-5	40.0%		2-4		60.0%		8-		40.0%	F	Rebounds

Officials: Laura Morris, Ed Sidlasky and Chaney Muench Technical fouls: North Florida-None. Georgia-None. Attendance: 2614

North Florida 6 4 16 11 37 Points	Paint	T/O	Chance		
	· unit	1/0	Chance	Break	Ben
Georgia 21 14 16 24 75 UNF	14 30	5 30	4 15	16	5 40

Last FG - UNF 4th-06:27, UGA 4th-00:46. Largest lead - UNF by 2 1st-09:37, UGA by 39 4th-01:45. UNF led for 01:13. UGA led for 36:36. Game was tied for 02:11.

Game 14

#3 Mississippi State 86, Georgia 62 Dec. 31, 2017 | Stegeman Coliseum | Athens, Ga.



Official Basketball Box Score -- Game Totals -- Final Statistics #3 Mississippi State vs Georgia 12/31/17 6 p.m. ET at Stegeman Coliseum (Athens, Ga.)



#3	Mississippi	State	86 •	15-0,	1-0

			Total	3-Ptr		Rel	boun	ds							
es	Player		FG-FGA	FG-FGA	FT-FTA	Off	Def	Tot	PF	TP	Α	то	Blk	Stl	Min
15	Teaira McCowan	С	12-15	0-0	2-6	9	4	13	2	26	0	2	0	1	34
01	Blair Schaefer	9	3-13	3-12	0-0	0	- 1	- 1	2	9	4	- 1	0	2	37
02	Morgan William	9	0-6	0-3	4-4	0	- 1	1	1	4	6	4	0	3	28
11	Roshunda Johnson	g	6-10	4-8	0-2	2	- 1	3	2	16	4	- 1	- 1	0	30
35	Victoria Vivians	9	7-16	2-4	4-4	2	5	7	2	20	2	0	0	2	32
10	Jazzmun Holmes		0-0	0-0	0-0	0	- 1	1	0	0	2	- 1	0	1	12
20	Nyah Tate		1-1	1-1	0-0	0	0	0	0	3	0	0	0	0	2
23	Bre'Amber Scott		0-0	0-0	0-0	0	0	0	- 1	0	- 1	0	0	0	2
24	Jordan Danberry		0-0	0-0	0-0	0	0	0	0	0	0	- 1	0	0	9
25	Zion Campbell		1-1	0-0	1-2	0	- 1	- 1	- 1	3	0	0	0	0	6
55	Chloe Bibby		2-3	1-1	0-0	0	- 1	1	0	5	0	0	0	0	8
	Team					4	- 1	5							
	Totals		32-65	11-29	11-18	17	16	33	11	86	19	10	1	9	200
1:	st - FG %: 7-20 35.0% 2nd 3FG %: 1-9 11.1% FT %: 1-2 50.0%	8-15 3-7 2-2	53.3% 42.9% 100.0%	3rd: 10-18 4-8 2-5	55.6% 50.0% 40.0%	4th	7-12 3-5 6-9	6	8.3% 0.0% 6.7%	Gam	e: 32-	29	49.2% 37.9% 61.1%		Deadball ebounds
۵.	orgia 62 · 12-2, 0-1	2-2	100.0.0		40.074		0.3		0.7.0				01.170		3
Ge	orgia 02 - 12-2, 0-1		Total	3-Ptr		Rel	houni	de							
22	Player			FG-FGA	CT.CTA		Def		PF	TP	Α	то	Blk	Sti	Min
04	ROBINSON, Caliya	ſ	6-12	1-3	0-0	3	4	7	- 5	13	1	1	6	1	20
33	ENGRAM, Mackenzie	1	5-13	0-1	0-2	1	6	7	3	10	0	1	1	0	32
00	COLE. Taia	9	3-6	0-0	0-2	1	0	1	1	6	7	3	0	1	29
12	CLARK, Haley	9	4-4	0-0	2-2	3	3	6	0	10	1	0	0	o	25
23	MORRISON, Que	9	1-5	1-2	0-0	2	3	5	1	3	2	4	0	0	28
ne	CONNALLY, Gabby	9	2-6	0-1	0-0	1	0	1	2	4	2	3	0	3	16
03	PAUL, Stephanie		3-4	0-0	0-0	1	0	1	4	6	0	5	1	1	20
11	CALDWELL, Maya		1-3	1-1	0-0	0	1	1	0	3	0	1	0	0	13
24	COSTA, Simone		0-0	0-0	2-2	0	1	1	0	2	1	- 1	0	0	9
44	BATES, Malury		1-1	0-0	0-0	0	0	ó	1	2	0	0	0	0	4
51	BLANARU, Bianca		1-2	0-0	1-2	2	0	2	ò	3	0	0	0	0	4
	Team					1	2	3	Ŭ	ŭ	Ŭ	1		ŭ	-
	Totals		27-56	3-8	5-10	15	20	35	17	62	14	20	8	6	200
1:	st - FG %: 7-14 50.0% 2nd		38.5%	3rd: 6-12	50.0%	4th			2.9%	Gam	e: 27		48.2%		Deadball
	3FG %: 0-1 0.0% FT %: 0-2 0.0%	1:3	33.3% 100.0%	1-2 0-2	50.0% 0.0%		1:2 3:4		0.0% 5.0%		5-		37.5% 50.0%	F	ebounds 3
Offic	cials: Bob Trammell, Missy Broo	ks and	Troy Winds	ers											
	nnical fouls: #3 Mississippi State														
Atte	ndance: 2934														
	re by periods	1st	2nd 3rd	4th	Total				In	0		2nd	Fa		

Last FG - MS 4th-00:38, UGA 4th-00:23. Largest lead - MS by 26 3rd-02:13, UGA by 4 1st-09:03. MS led for 31:31. UGA led for 07:51. Game was tied for 00:14.

Game 15 Georgia 81, Vanderbilt 52 Jan. 4, 2018 | Memorial Gymnasium | Nashville, Tenn.



Official Basketball Box Score -- Game Totals -- Final Statistics Georgia vs Vanderbilt 1/4/18 7 PM at Nashville, Tenn.(Memorial Gym)



Georgia 81 · 13-2, 1-1 SEC

			Total	3-Ptr		Re	boun	ds .							
**	Player		FG-FGA	FG-FGA	FT-FTA	Off	Def	Tot	PF	TP	Α	то	Blk	StI	Min
04	ROBINSON, Caliya	f	7-12	0-2	2-2	2	5	7	2	16	0	4	3	5	20
33	ENGRAM, Mackenzie	f	2-5	0-0	2-2	1	0	- 1	4	6	- 1	2	0	- 1	15
00	COLE, Taja	g	3-6	0-0	0-0	1	3	4	0	6	6	- 1	0	0	26
12	CLARK, Haley	g	2-6	0-0	0-0	0	- 1	- 1	1	4	0	3	0	- 1	24
23	MORRISON, Que	g	3-9	0-5	2-3	4	2	6	1	8	3	0	0	0	26
02	CONNALLY, Gabby		3-7	2-4	0-0	1	0	- 1	2	8	0	- 1	0	0	15
03	PAUL, Stephanie		8-10	1-1	1-2	1	3	4	4	18	- 1	2	0	- 1	27
11	CALDWELL, Maya		0-3	0-0	0-0	0	- 1	- 1	0	0	- 1	- 1	0	- 1	11
24	COSTA, Simone		3-5	1-3	2-2	3	- 1	4	2	9	- 1	0	0	- 1	17
25	HENDERSON, Ari		0-0	0-0	0-0	0	- 1	- 1	0	0	0	0	0	0	2
44	BATES, Malury		0-3	0-0	2-2	0	7	7	2	2	0	3	3	- 1	7
51	BLANARU, Bianca		2-2	0-0	0-0	1	0	- 1	1	4	0	2	- 1	0	10
	Team					1	2	3							
	Totals		33-68	4-15	11-13	15	26	41	19	81	13	19	7	11	200
1:	st - FG %: 9-19 47.4% 2nd: 9	-15	60.0%	3rd: 8-16	50.0%	4th	7-18	3 3	18.9%	Gam	e: 33-	68	48.5%		Deadball
	3FG %: 2-7 28.6% (0-0	0.0%	1-3	33.3%		1-5	2	10.0%		4-1	5	26.7%	F	Rebounds

Vanderbilt 52 • 4-12, 0-2 SEC

			1 Otal	0-1 11		. 110	oouii	us							
**	Player		FG-FGA	FG-FGA	FT-FTA	Off	Def	Tot	PF	TP	Α	TO	Blk	StI	Min
24	Newby, Autumn	1	2-6	0-0	0-3	0	5	5	4	4	2	4	1	- 1	35
00	Overbeck, Kayla	9	0-3	0-0	1-2	2	- 1	3	2	1	3	4	- 1	2	19
02	Hall, Chelsie	9	7-13	0-0	3-3	1	2	3	2	17	1	6	0	2	28
03	Bell, Rachel	9	4-8	2-2	0-0	0	2	2	1	10	0	4	0	0	22
33	Reed, Christa	9	2-4	0-1	1-2	2	2	4	1	5	0	2	0	0	18
10	Walker, Cierra		1-7	0-3	2-2	1	3	4	2	4	1	2	0	2	33
21	Whalen, Erin		1-6	0-2	2-2	0	0	0	0	4	1	0	0	- 1	13
22	Horrocks, Bree		1-1	0-0	0-0	0	- 1	1	1	2	0	- 1	0	0	5
31	Ejiofor, Blessing		1-3	0-0	3-4	2	- 1	3	2	5	0	- 1	- 1	0	9
35	Clemons-Green, K.		0-2	0-0	0-0	0	0	0	4	0	1	3	0	- 1	18
	Team					4	2	6				- 1			
	Totals		19-53	2-8	12-18	12	19	31	19	52	9	28	3	9	200
1	st - FG %: 4-10 40.0% 3FG %: 0-0 0.0% FT %: 1-2 50.0%	2nd: 6-11 1-2 3-5	54.5% 50.0% 60.0%	3rd: 7-17 1-3 3-3	41.2% 33.3% 100.0%	4th	2-15 0-3 5-8		13.3% 0.0% 62.5%	Game:	19- 2- 12-	8	35.8% 25.0% 66.7%		Deadball Rebounds 2,1

Officials: R:Jesse Dickerson, U1: Brian Hall U2:Pualani Spurlock Technical fouls: Georgia-ENGRAM, Mackenzie. Vanderbilt-None. Attendance: 2153

						_					
Score by periods	1st	2nd	3rd	4th	Total		In	Off	2nd	Fast	
Georgia	22	19	19	21	81	Points UGA	Paint 34	T/O 23	Chance	Break	Bench 41
Vanderbilt	9	16	18	9	52	VANDY	30	11	10	2	15

Last FG - UGA 4th-00:07, VANDY 4th-00:31. Largest lead - UGA by 29 4th-01:14, VANDY by 2 1st-07:26. UGA led for 37:44. VANDY led for 00:14. Game was tied for 02:02.

Score tied - 3 times. Lead changed - 2 times.

Game 16

Georgia 56, Kentucky 42 Jan. 7, 2018 | Memorial Coliseum | Nashville, Tenn.



Official Basketball Box Score -- Game Totals -- Final Statistics Georgia vs Kentucky 01/07/18 2:02pm at Memorial Coliseum, Lexington, Ky.



Georgia 56 · 14-2, 2-1 SEC

			lotal	3-Ptr		Re	boun	as							
**	Player		FG-FGA	FG-FGA	FT-FTA	Off	Def	Tot	PF	TP	Α	TO	Blk	Stl	Min
04	ROBINSON, Caliya	f	4-12	1-3	3-3	3	8	11	3	12	2	3	6	0	25
33	ENGRAM, Mackenzie	f	5-15	1-3	1-2	2	9	11	2	12	0	- 1	5	- 1	36
00	COLE, Taja	9	0-3	0-1	2-2	1	- 1	2	3	2	0	4	0	- 1	21
12	CLARK, Haley	9	0-4	0-0	2-2	1	1	2	2	2	3	1	0	1	12
23	MORRISON, Que	9	3-7	1-2	7-9	2	5	7	1	14	1	2	0	2	35
02	CONNALLY, Gabby		2-4	1-2	5-6	1	2	3	2	10	0	2	0	0	27
03	PAUL, Stephanie		0-2	0-0	0-0	1	3	4	4	0	1	2	1	- 1	16
11	CALDWELL, Maya		1-3	0-2	0-0	0	1	- 1	2	2	0	0	0	- 1	9
24	COSTA, Simone		0-4	0-2	2-2	0	3	3	3	2	2	3	- 1	2	16
51	BLANARU, Bianca		0-0	0-0	0-0	0	0	0	0	0	0	0	0	0	3
	Team					2	0	2							
	Totals		15-54	4-15	22-26	13	33	46	22	56	9	18	13	9	200
1	st - FG %: 5-12 41.7% 2nd: 3FG %: 3-5 60.0%	3-13 0-4	23.1%	3rd: 2-18	11.1% 25.0%	4th	5-11		45.5%	Game:	15-		27.8% 26.7%		Deadball Rebounds
	FT %: 2-3 66.7%	5-5	100.0%	4-6	66.7%		11-1	2 1	91.7%		22-	26	84.6%		A

Kentucky 42 · 8-9, 0-3 SEC

			- I Otal	0-1 11		. 116	oouii	us							
**	Player		FG-FGA	FG-FGA	FT-FTA	Off	Def	Tot	PF	TP	Α	TO	Blk	Stl	Min
20	Harrison, Dorie	f	2-11	0-0	1-2	4	5	9	2	5	2	4	0	1	25
22	Cann, Makenzie	f	2-8	2-6	4-4	0	5	5	2	10	0	2	0	0	34
45	Rice, Alyssa	С	0-1	0-0	0-0	0	3	3	3	0	0	- 1	2	0	15
04	Morris, Maci	g	4-10	0-3	1-3	0	0	0	1	9	0	- 1	1	2	21
24	Murray, Taylor	9	0-6	0-0	0-0	2	2	4	3	0	4	3	0	2	25
02	Poffenberger, Paige		0-2	0-1	4-4	0	2	2	3	4	0	- 1	0	1	14
03	McKinney, KeKe		1-6	1-3	0-0	0	2	2	2	3	0	2	1	1	20
12	Paschal, Amanda		0-0	0-0	1-2	0	0	0	0	1	0	0	0	0	4
14	Wyatt, Tatyana		0-4	0-0	2-4	0	1	- 1	1	2	0	- 1	1	0	10
32	Roper, Jaida		2-6	0-1	4-4	0	4	4	5	8	0	2	0	1	32
	Team					5	2	7				- 1			
	Totals		11-54	3-14	17-23	11	26	37	22	42	6	18	5	8	200
1	Ist - FG %: 4-14 28.6% 3FG %: 1-5 20.0% FT %: 1-4 25.0%	2nd: 3-11 0-3 8-11	27.3% 0.0% 72.7%	3rd: 1-11 1-2 2-2	9.1% 50.0% 100.0%	4th	3-18 1-4 6-6		16.7% 25.0% 00.0%	Game:	11- 3- 17-	14	20.4% 21.4% 73.9%		Deadball lebounds 5

Rebounds

Officials: Bryan Enterline, Carla Fountain, Jody Cantrell Technical fouls: Georgia-COSTA, Simone. Kentucky-Roper, Jaida. Attendance: 5782

Score by periods	1st	2nd	3rd	4th	Total]	In	Off	2nd
Georgia	15	11	9	21	56	Points UGA	Paint	T/O	Chance
Kentucky	10	14	5	13	42	UK	22 12	12	12 7

Total 3-Ptr

Last FG - UGA 4th-02:42, UK 4th-01:14. Largest lead - UGA by 15 4th-02:42, UK by 2 1st-04:01. UGA led for 29:39. UK led for 06:11. Game was tied for 04:04.





INDIVIDUAL SUPERLATIVES

GEORGIA	CATEGORY	OPPONENT
21, Caliya Robinson vs. Brigham Young (11/25)	Points Scored	26, by Teaira McCowan, Mississippi State (12/31)
13, Mackenzie Engram vs. Wright State (12/21)	Points Scored/Quarter	11, 4x last by Chelsie Hall, VU (1/4)
15, 3x last by Maya Caldwell vs. North Florida (12/28)	Points Scored/Half	18, by Chloe Wanink, Wofford (11/12)
9, Caliya Robinson vs. Brigham Young (11/25)	Total Field Goals	12, by Teaira McCowan, Mississippi State (12/31)
19, by Mackenzie Engram vs. Texas (12/3)	Total FGs Attempted	20, 2x last by Kahlia Lawrence, Mercer (11/19)
.857 (6-7), Caliya Robinson vs. Georgia Tech (12/17)	Highest FG Percentage (min. 5 att.)	.800 (12-15), by Teaira McCowan, Miss. State (12/31)
.800 (.800), by Stephanie Paul vs. Vanderbilt (1/4)	Highest FG Percentage (min. 10 att.)	.800 (12-15), by Teaira McCowan, Miss. State (12/31)
.333 (5-15), Mackenzie Engram vs. Kentucky (1/7)	Highest FG Percentage (min. 15 att.)	.800 (12-15), by Teaira McCowan, Miss. State (12/31)
4, by Maya Caldwell vs. North Florida (12/28)	3-Point Field Goals	6, by Kala Green, NCA&T (12/15)
6, Mackenzie Engram vs. Texas (12/3)	3-Pt. FGs Attempted	12, by Blair Schaefer, Miss. State (12/31)
1.000 (3-3), Caliya Robinson vs. Brigham Young (11/25	3-Pt. FGs Percentage (min. 3 made)	1.000 (3-3), by Ariel Atkins, Texas (12/3)
7, by Que Morrison vs. Kentucky (1/7)	Free Throws Made	8, by Da'Ja Green, Wofford (11/12)
10, by Stephanie Paul vs. Wofford (11/12)	Free Throws Attempted	10, by Da'Ja Green, Wofford (11/12)
.833 (5-6), 2x by Que Morrison last vs. Georgia Tech (12/17)	Free Throw Percentage (min. 5 att.)	1.000 (6-6), 2x last by Lashann Higgs, Texas (12/3)
.600 (6-10), by Stephanie Paul vs. Wofford (11/12)	Free Throw Percentage (min 10 att.)	.800 (8-10), by Da'Ja Green, Wofford (12/12)
7, Stephanie Paul vs. Wofford (11/12)	Offensive Rebounds	9, by Teaira McCowan, Mississippi State (12/31)
9, Mackenzie Engram vs. Kentucky (1/7)	Defensive Rebounds	9, by Ariel Atkins, Texas (12/3)
11, 3x, last by Caliya Robinson & Mackenzie Engram vs. Ker	ntucky (1/7) Total Rebounds	13, by Teaira McCowan, Mississippi State (12/31)
9, Taja Cole vs. Virginia (11/16/17)	Assists	10, by Chelsea Welch, Wright State (12/21)
6, Taja Cole vs. Tennessee Tech (11/27)	Turnovers	7, 3x last by Ayonna Williams, Howard (12/19)
6, 3x by Caliya Robinson, vs. TT (11/27), MSST (12/31)	, UK (1/7) Blocked Shots	2, 3x last by Alyssa Rice, Kentucky (1/7)
5, C a ya Robinson vs. Vanderbilt (1/4)	Steals	4, 2x last by Mackenzie Taylor, Wright State (12/21)
36, V ackenzie Engram vs. Texas (12/3)	Minutes Played (Including OT)	39, 2x last by Akia Harris, Tennessee Tech (11/27)

TEAM SU	JPERL/	ATIV	ES
---------	--------	------	----

UGA High	UGA Low	Category	Opponent High	Opponent Low
95 vs. WOF (11/12)	53 vs. TEX (12/3)	Points	86 by MSU (12/31)	37 by NF (12/28)
30 vs. W0F (11/12)	7 vs. MER (11/19)	Points/Quarter	27 by UVA (11/16)	4 by FU (11/30), NF (12/28)
57 vs. WOF (11/12))	25 vs. TTU (11/27)	Points/Half	49 by MSU (12/31)	10 by NF (12/28)
37 vs. W0F (11/12)	15 vs. UK (1/7)	Field Goals Made	32 by MSU (12/31)	11 by UK (1/7)
76 vs. WOF (11/12)	51 vs. MER (11/19)	FG Attempts	70 by NCA&T (12/15)	44 by FU (11/30)
.550 (33-60) vs. WSU (12/21)	.278 (15-54) vs. UK (1/7)	FG Percentage	.540 (27-50) by MER (11	1/19) .204 (11-54) by UK (1/7)
9,2x vs. HU (12/19), WSU (12/21)	2 vs. TTU (11/27), GT (12/1	7) 3-Point FG Made	11 by MSU (12/31)	1, by TTU (11/27)
21 vs. UVA (11/16)	8 vs. MSU (12/31)	3-Pt. FG Attempts	29 by MSU (12/31)	6 by TTU (11/27)
.600 (9-15) vs. HU (12/19)	.176 (3-17) vs. TEX (12/3)	3-Pt. Percentage	.462 (6-13) by UVA (11/16), TI	EX (12/3)
22, vs. UK (1/7)	3 vs. MSU (12/31)	Free Throws Made	18, 2x last by FU (11/30	4 by NF (12/28)
26 vs. NCA&T (12/15), UK (1/7)	8 vs. 3x last vs. MSU (12/3	31) FT Attempted	29, by FU (11/30)	6 by NF (12/28)
.857 (18-21) vs. FU (11/30)	.435 (10-23) vs. TTU (11/27	FT Percentage (min 10 att.)	.917 (11-12) by MER (11/1	9) .583 (7-12) by NCA&T (12/15)
25 vs. W0F (11/12)	8 vs. GT (12/17)	Offensive Rebounds	20 by GT (12/17)	7 by UVA (11/16)
33, vs. NCA&T (12/15), UK (1/7)	20 vs. MSU (12/31)	Defensive Rebounds	32 by TEX (12/3)	15 by MER (11/19)
51 vs. W0F (11/12), HU (12/19)	32 vs. BYU (11/25)	Total Rebounds	47 by TEX (12/3) 2	26 by MER (11/19), HU (12/19)
25 vs. WOF (11/12)	9 vs. TEX (12/3), UK (1/7)	Assists	19 by MSU (12/31)	5 by HU (12/19)
15, vs. WCU (11/21), TTU (11/27)	4 vs. TEX (12/3), NCA&T (1	2/15) Steals	10 by TTU (11/27), TEX	(12/3) 3 by NCA&T (12/15)
13, vs. UK (1/7)	4 vs. BYU (11/25), HU (12/	19) Blocked Shots	5, 3x last by UK (1/7)	0, by HU (12/19), WSU (12/21)
20 vs. MSU (12/31)	11, vs. BYU (11/25)	Turnovers	28, by VU (1/4)	10 by MSU (12/31)



POINTS

Season: 15 2X, last at NCA&T (12/14/17) Career: 15 2X, last at NCA&T (12/14/17)

REBOUNDS

Season: 7 at Virginia (11/16/17) Career: 7 2X, last at Virginia (11/16/17)

ASSISTS

Season: 9 at Virginia (11/16/17) Career: 9 at Virginia (11/16/17)

BLOCKS

Season: x x x Career: 1 2X, last vs. Cen Ark (3/18/16)

STEALS

 Season:
 4
 Furman (11/30/17)

 Career:
 3
 Valparaiso (12/5/15)

MINUTES

Season: 33 at NCA&T (12/14/17) Career: 33 at NCA&T (12/14/17)

MISCELLANEOUS STATS

DOUBLE-DIGIT POINTS

Season: 6 Career: 8

DOUBLE-DIGIT REBOUNDS

Season: X Career: X

DOUBLE-DOUBLES

Season: x Career: x

20-POINT GAMES

Season: x Career: x

#0 TAJA COLE

Guard » 5-7 » RS-Sophomore » Richmond, Virginia/University of Louisville

HIGHLIGHTS

- » Third in the SEC with 76 assists (4.8 per game)
- » Has three or more assists in 14 of 16 contests
- » Scored six points and recorded six assists in road win at Vanderbilt (1/4)
- » Seven assists against Mississippi State (12/31)
- » Had a 12-point effort against Wright State (12/21)
- » Scored a career-high 15 points at BYU (11/25) with 11 of those coming in the second half
- » Tied her career high with 15 points at NC A&T (12/14)
- » Has scored in double figures in six games this season after only two double-figure scoring games at Louisville
- » Scored 13 points in Georgia debut against Wofford (11/12)
- » Transferred to Georgia from Louisville
- » Sat out 2016-17 season due to NCAA transfer rules
- » Was part of a Louisville team that went 26-8 overall and an impressive 15-1 in ACC play. The Cardinals finished their season in the second round of the 2016 NCAA Tournament
- » Played in all 34 games, drawing six starts, during her freshman season with the Cardinals
- » Five-star recruit in the 2015 class

2017-18 GAME-BY-GAME

#00 COLE, Taja

				Total	ı	3-Poin	ters	Free th	rows		Rebou	nds								
Opponent	Date	gs	min	fg-fga	pct	3fg-fga	pct	ft-fta	pct	off	def	tot	avg	pf	а	t/o	blk	stl	pts	avg
WOFFORD	11/12/17	*	25	5-8	.625	2-3	.667	1-4	.250	1	3	4	4.0	2	6	2	0	1	13	13.0
at Virginia	11/16/17	*	32	2-8	.250	0-3	.000	2-2	1.000	1	6	7	5.5	1	9	4	0	0	6	9.5
at Mercer	11/19/17	*	25	4-8	.500	0-2	.000	2-3	.667	0	0	0	3.7	3	5	1	0	0	10	9.7
WESTERN CAROLINA	11/21/17	*	18	2-4	.500	0-1	.000	2-6	.333	0	1	1	3.0	2	3	1	0	2	6	8.8
at BYU	11/25/17	*	29	6-13	.462	2-2	1.000	1-4	.250	1	3	4	3.2	1	8	0	0	1	15	10.0
TENNESSEE TECH	11/27/17	*	26	1-4	.250	0-0	.000	0-0	.000	2	0	2	3.0	1	4	6	0	1	2	8.7
FURMAN	11/30/17	*	16	4-6	.667	1-1	1.000	1-2	.500	1	0	1	2.7	1	5	0	0	4	10	8.9
#2 TEXAS	12/3/17	*	25	2-7	.286	0-1	.000	0-0	.000	0	3	3	2.8	1	3	5	0	0	4	8.3
at N.C. A&T	12/14/17	*	33	6-9	.667	1-1	1.000	2-3	.667	0	1	1	2.6	3	7	1	0	0	15	9.0
GEORGIA TECH	12/17/17	*	24	2-5	.400	0-1	.000	0-2	.000	0	2	2	2.5	0	2	2	0	1	4	8.5
HOWARD	12/19/17	*	16	2-3	.667	2-3	.667	0-0	.000	1	0	1	2.4	1	3	1	0	0	6	8.3
WRIGHT STATE	12/21/17	*	26	4-9	.444	2-4	.500	2-2	1.000	0	2	2	2.3	2	4	3	0	2	12	8.6
NORTH FLORIDA	12/28/17	*	23	2-4	.500	0-2	.000	3-4	.750	1	5	6	2.6	1	4	1	0	2	7	8.5
#3 MISSISSIPPI STATE	12/31/17	*	29	3-6	.500	0-0	.000	0-2	.000	1	0	1	2.5	1	7	3	0	1	6	8.3
at Vanderbilt	1/4/18	*	26	3-6	.500	0-0	.000	0-0	.000	1	3	4	2.6	0	6	1	0	0	6	8.1
at Kentucky	01/07/18	*	21	0-3	.000	0-1	.000	2-2	1.000	1	1	2	2.6	3	0	4	0	1	2	7.8
Totals		16	394	48-103	.466	10-25	.400	18-36	.500	11	30	41	2.6	23	76	35	0	16	124	7.8

Games played: 16 Minutes/game: 24.6 Points/game: 7.8 FG Pct: 46.6 3FG Pct: 40.0 FT Pct: 50.0 Rebounds/game: 2.6 Assists/game: 4.8 Turnovers/game: 2.2 Assist/turnover ratio: 2.2 Steals/game: 1.0

OVERA	LL C <i>i</i>	AREE	R STA	TISTIC	S																				
					To	tal		3-P	oint		Fre	ee-Thi	ow	Rel	boun	ds									
Year	GP	GS	Min	Avg	TFG	TFGA	.Pct	3FG	3FGA	.Pct	FT	FTA	.Pct	Off	Def	Tot	Avg	PF	F0	Ast	T0	Blk	Stl	Pts	Avg
2015-16*	34	6	517	15.2	34	103	.330	10	36	.278	19	27	.704	17	35	52	1.5	48	0	66	42	2	26	97	2.9
2017-18	16	16	394	24.6	48	103	.466	10	25	.400	18	36	.500	11	30	41	2.6	23	0	76	35	0	16	124	7.8
TOTAL	50	22	911	18.2	82	206	.398	20	61	.328	37	63	.587	28	65	93	1.9	71	0	142	77	2	42	221	4.4

* freshman season at Louisville

SEC CA	REE	R ST	ATISTI	ICS																					
					To	tal		3-P	oint		Fr	ee-Thi	row	Re	boun	ds									
Year	GP	GS	Min	Avg	TFG	TFGA	.Pct	3FG	3FGA	.Pct	FT	FTA	.Pct	Off	Def	Tot	Avg	PF	F0	Ast	T0	Blk	Stl	Pts	Avg
2017-18	3	3	76	25.3	6	15	.400	0	1	.000	2	4	.500	3	4	7	2.3	4	0	13	8	0	2	14	4.7
TOTAL	3	3	76	25.3	6	15	.400	0	1	.000	2	4	.500	3	4	7	2.3	4	0	13	8	0	2	14	4.7





POINTS

Season: 11 at Mercer (11/19/17) Career: 11 at Mercer (11/19/17)

REBOUNDS

Season: 6 North Florida (12/28/17) Career: 6 North Florida (12/28/17)

ASSISTS

Season: 7 North Florida (12/28/17) Career: 7 North Florida (12/28/17)

BLOCKS

Season: 1 3X, last vs. Wright State (12/21/17) Career: 1 3X, last vs. Wright State (12/21/17)

STEALS

Season: 3 4X, last vs. Miss State (12/31/17) Career: 3 4X, last vs. Miss State (12/31/17)

MINUTES

 Season:
 27
 at Kentucky (1/7/18)

 Career:
 27
 at Kentucky (1/7/18)

MISCELLANEOUS STATS

DOUBLE-DIGIT POINTS

Season: 4 Career: 4

DOUBLE-DIGIT REBOUNDS

Season: x Career:

DOUBLE-DOUBLES

Season: x Career: x

20-POINT GAMES

Season: x Career: x

#2 GABBY CONNALLY

Guard » 5-6 » Freshman » San Antonio, Texas/Brandeis HS

HIGHLIGHTS

- » Scored 10 points and played a season-high 27 minutes in the win at Kentucky (1/7)
- » Went 2-for-4 from 3-point range in a road win at Vanderbilt (1/4); both 3-pointers came within three minutes of her entering the game as she finished with eight points against the Commodores
- » Had career-best seven assist game against North Florida (12/28)
- » Big performance against Georgia Tech (12/17) with 10 points; stole an inbounds pass and threw the ball into Caliya Robinson, who converted in the final seconds of the third quarter; she also hit a crucial fourth-quarter 3-pointer
- » Scored in double figures in first two road games of collegiate career 10 at Virginia and 11 at Mercer
- » Knocked in two crucial free-throws to give Georgia a 62-58 lead with nine seconds remaining at Virginia
- » Nine-point effort against No. 2 Texas (12/3)
- » Played 17 minutes in Georgia debut vs. Wofford; finished with six points and four assists
- » Prepped at Brandeis High School in San Antonio, Texas; played for head coach Jennifer Brewer
- » A five-star prospect who was ranked as the eighth-best point guard and top-50 recruit in the 2017 class by ESPN's HoopGurlz

2017-18 GAME-BY-GAME

#02 CONNALLY, Gabby

				Tota	ı	3-Poin	ters	Free th	rows		Rebou	nds								
Opponent	Date	gs	min	fg-fga	pct	3fg-fga	pct	ft-fta	pct	off	def	tot	avg	pf	а	t/o	blk	stl	pts	avg
WOFFORD	11/12/17		17	1-3	.333	0-1	.000	4-4	1.000	0	2	2	2.0	2	4	0	1	1	6	6.0
at Virginia	11/16/17		13	3-6	.500	2-5	.400	2-2	1.000	0	1	1	1.5	2	0	1	0	0	10	8.0
at Mercer	11/19/17		16	3-5	.600	3-4	.750	2-2	1.000	0	3	3	2.0	3	2	2	0	0	11	9.0
WESTERN CAROLINA	11/21/17		18	2-6	.333	1-4	.250	1-2	.500	1	1	2	2.0	1	3	1	0	1	6	8.3
at BYU	11/25/17		11	2-4	.500	1-2	.500	0-0	.000	0	1	1	1.8	3	3	2	0	2	5	7.6
TENNESSEE TECH	11/27/17		16	2-5	.400	1-2	.500	2-2	1.000	0	0	0	1.5	0	0	1	1	3	7	7.5
FURMAN	11/30/17		25	2-8	.250	0-5	.000	2-2	1.000	0	1	1	1.4	4	3	4	0	2	6	7.3
#2 TEXAS	12/3/17		25	3-8	.375	1-3	.333	2-2	1.000	0	0	0	1.3	1	2	3	0	0	9	7.5
at N.C. A&T	12/14/17		6	0-2	.000	0-2	.000	0-0	.000	0	0	0	1.1	1	1	3	0	0	0	6.7
GEORGIA TECH	12/17/17		18	4-8	.500	1-2	.500	1-2	.500	0	2	2	1.2	1	1	2	0	1	10	7.0
HOWARD	12/19/17		23	3-7	.429	1-2	.500	0-0	.000	0	4	4	1.5	3	5	1	0	2	7	7.0
WRIGHT STATE	12/21/17		20	2-4	.500	1-2	.500	1-2	.500	0	2	2	1.5	0	2	1	1	1	6	6.9
NORTH FLORIDA	12/28/17		20	1-4	.250	1-1	1.000	1-2	.500	0	6	6	1.8	0	7	2	0	3	4	6.7
#3 MISSISSIPPI STATE	12/31/17		16	2-6	.333	0-1	.000	0-0	.000	1	0	1	1.8	2	2	3	0	3	4	6.5
at Vanderbilt	1/4/18		15	3-7	.429	2-4	.500	0-0	.000	1	0	1	1.7	2	0	1	0	0	8	6.6
at Kentucky	01/07/18		27	2-4	.500	1-2	.500	5-6	.833	1	2	3	1.8	2	0	2	0	0	10	6.8
Totals		0	286	35-87	.402	16-42	.381	23-28	.821	4	25	29	1.8	27	35	29	3	19	109	6.8

Games played: 16 Minutes/game: 17.9 Points/game: 6.8 FG Pct: 40.2 3FG Pct: 38.1 FT Pct: 82.1 Rebounds/game: 1.8 Assists/game: 2.2 Turnovers/game: 1.8 Assist/turnover ratio: 1.2 Steals/game: 1.2 Blocks/game: 0.2

OVERA	LL C	AREE	R STA	TISTIC	S																				
					To	tal		3-P	oint		F	ree-Th	row	Re	ebour	nds									
Year	GP	GS	Min	Avg	TFG	TFGA	.Pct	3FG	3FGA	.Pct	FT	FTA	.Pct	Off	Def	Tot	Avg	PF	F0	Ast	T0	Blk	Stl	Pts	Avg
2017-18	16	0	286	17.9	35	87	.402	16	42	.381	23	28	.821	4	25	29	1.8	27	0	35	29	3	19	109	6.8
TOTAL	16	0	286	17.9	35	87	402	16	42	.381	23	28	821	4	25	29	1.8	27	0	35	29	3	19	109	6.8

SEC CA	REE	R ST/	ATISTI	CS																					
					Tot	tal		3-P	oint		Fr	ee-Thr	ow	Re	boun	ds									
Year	GP	GS	Min	Avg	TFG	TFGA	.Pct	3FG	3FGA	.Pct	FT	FTA	.Pct	Off	Def	Tot	Avg	PF	F0	Ast	T0	Blk	Stl	Pts	Avg
2017-18	3	0	58	19.3	7	17	.412	3	7	.429	5	6	.833	3	2	5	1.7	6	0	2	6	0	3	22	7.3
TOTAL	3	0	58	19.3	7	17	.412	3	7	.429	5	6	.833	3	2	5	1.7	6	0	2	6	0	3	22	7.3





POINTS

Season: 18 at Vanderbilt (1/4/18) Career: 18 at Vanderbilt (1/4/18)

REBOUNDS

Season: 10 Howard (12/19/17) Career: 10 Howard (12/19/17)

ASSISTS

Season: 1 7X, last at Kentucky (1/7/18) Career: 3 Western Carolina (12/28/16)

BLOCKS

Season: 1 6X, last at Kentucky (1/7/18) Career: 2 Western Carolina (12/28/16)

STEALS

Season: 2 3X, last vs. Ga Tech (12/17/17) Career: 2 5X, last vs. Ga Tech (12/17/17)

MINUTES

Season: 27 at Vanderbilt (1/4/18) Career: 29 Western Carolina (12/28/16)

MISCELLANEOUS STATS

DOUBLE-DIGIT POINTS

Season: 2 Career: 5

DOUBLE-DIGIT REBOUNDS

Season: 1 Career: 1

occion.

DOUBLE-DOUBLESSeason: x Career: x

20-POINT GAMES

Season: x Career: x

#3 STEPHANIE PAUL

Guard/Forward » 6-1 » Sophomore » Naples, Fla./Community School of Naples

HIGHLIGHTS

- » Physical guard who is one of the first players off the bench for the Lady Bulldogs
- » Scored a career-high 18 points off an 8-for-10 shooting performance at Vanderbilt (1/4)
- » First double-figure rebound game of career came against Howard (12/19) when she tallied 10 boards » Played crucial minutes against Georgia Tech
- » Recorded career highs in points (16) and rebounds (8) in the first game of the 2017-18 season against Wofford (11/12)
- » Scored eight points against Tennessee Tech (11/27) with six of those coming in the second half
 » Solid outing against Furman (11/30) with eight points and seven rebounds; hit 4-for-4 from the FT line
- » Started 10-straight games to end the regular season and 13 games overall in 2016-17
- » Georgia was 8-5 with her as a starter last year
- » Scored in double figures three times
- » Averaged 2.2 ppg in non-conference games and upped that to 5.5 ppg during SEC play

2017-18 GAME-BY-GAME

#03 PAUL, Stephanie

				Tota	al	3-Poin	ters	Free th	rows		Rebou	nds								
Opponent	Date	gs	min	fg-fga	pct	3fg-fga	pct	ft-fta	pct	off	def	tot	avg	pf	а	t/o	blk	stl	pts	avg
WOFFORD	11/12/17		15	5-6	.833	0-0	.000	6-10	.600	7	1	8	8.0	4	0	1	1	0	16	16.0
at Virginia	11/16/17		12	3-7	.429	0-1	.000	0-0	.000	2	1	3	5.5	0	0	1	0	1	6	11.0
at Mercer	11/19/17		9	2-3	.667	0-0	.000	0-2	.000	1	1	2	4.3	3	0	0	1	0	4	8.7
WESTERN CAROLINA	11/21/17		13	2-8	.250	0-0	.000	1-2	.500	5	2	7	5.0	4	0	2	0	0	5	7.8
at BYU	11/25/17		13	2-2	1.000	0-0	.000	2-2	1.000	0	2	2	4.4	2	1	0	0	0	6	7.4
TENNESSEE TECH	11/27/17		18	3-4	.750	1-1	1.000	1-2	.500	1	4	5	4.5	2	0	0	0	2	8	7.5
FURMAN	11/30/17		26	2-8	.250	0-1	.000	4-4	1.000	3	4	7	4.9	3	1	1	0	2	8	7.6
#2 TEXAS	12/3/17		18	2-6	.333	0-1	.000	0-0	.000	3	2	5	4.9	3	0	2	0	0	4	7.1
at N.C. A&T	12/14/17		15	1-5	.200	0-0	.000	3-3	1.000	2	6	8	5.2	3	1	3	1	1	5	6.9
GEORGIA TECH	12/17/17		17	2-3	.667	0-0	.000	0-1	.000	0	3	3	5.0	1	0	2	0	2	4	6.6
HOWARD	12/19/17		21	3-6	.500	0-0	.000	0-0	.000	2	8	10	5.5	1	1	2	1	0	6	6.5
WRIGHT STATE	12/21/17		16	3-5	.600	0-0	.000	2-2	1.000	4	1	5	5.4	1	1	1	0	0	8	6.7
NORTH FLORIDA	12/28/17		17	3-6	.500	0-1	.000	0-0	.000	2	2	4	5.3	1	1	1	0	0	6	6.6
#3 MISSISSIPPI STATE	12/31/17		20	3-4	.750	0-0	.000	0-0	.000	1	0	1	5.0	4	0	5	1	1	6	6.6
at Vanderbilt	1/4/18		27	8-10	.800	1-1	1.000	1-2	.500	1	3	4	4.9	4	1	2	0	1	18	7.3
at Kentucky	01/07/18		16	0-2	.000	0-0	.000	0-0	.000	1	3	4	4.9	4	1	2	1	1	0	6.9
Totals		0	273	44-85	.518	2-6	.333	20-30	.667	35	43	78	4.9	40	8	25	6	11	110	6.9

Games played: 16 Minutes/game: 17.1 Points/game: 6.9 FG Pct: 51.8 3FG Pct: 33.3 FT Pct: 66.7 Rebounds/game: 4.9 Assists/game: 0.5 Turnovers/game: 1.6 Assist/turnover ratio: 0.3 Steals/game: 0.7 Blocks/game: 0.4

OVERA	LL C/	AREE	R STA	TISTIC	S																				
					Tot	al		3-P	oint		Free	-Thro	W	Rel	boun	ds									
Year	GP	GS	Min	Avg	TFG	TFGA	.Pct	3FG	3FGA	.Pct	FT	FTA	.Pct	Off	Def	Tot	Avg	PF	F0	Ast	T0	Blk	Stl	Pts	Avg
2016-17	31	13	491	15.8	48	134	.358	6	29	.207	21	31	.677	28	47	75	2.4	47	0	22	53	6	11	123	4.0
<u>2017-18</u>	16	0	273	17.1	44	85	.518	2	6	.333	20	30	.667	35	43	78	4.9	40	0	8	25	6	11	110	6.9
TOTAL	47	13	764	16.3	92	219	.420	8	35	.229	41	61	.672	63	90	153	3.3	87	0	30	78	12	22	233	5.0

SEC CA	REE	R ST/	ATISTI	CS																					
					To	tal		3-P	oint		Free-	-Throw	v	Re	boun	ds									
Year	GP	GS	Min	Avg	TFG	TFGA	.Pct	3FG	3FGA	.Pct	FT	FTA	.Pct	Off	Def	Tot	Avg	PF	F0	Ast	T0	Blk	Stl	Pts	Avg
2016-17	16	8	269	16.8	35	78	.449	5	18	.278	13	20	.650	18	28	46	2.9	27	0	14	27	2	2	88	5.5
2017-18	3	0	63	21.0	11	16	.688	1	1	1.000	1	2	.500	3	6	9	3.0	12	0	2	9	2	3	24	8.0
TOTAL	19	8	332	17.5	46	94	.489	6	19	.316	14	22	.636	21	34	55	2.9	39	0	16	36	4	5	112	5.9





POINTS

at BYU (11/25/17) Season: Career: Minnesota (11/24/16)

REBOUNDS

11 2X, last at Kentucky (1/7/18) Season: Career: Kentucky (2/9/17)

ASSISTS

at Mercer (11/19/17) Season: at Mercer (11/19/17) Career:

BLOCKS

6 3X, last at Kentucky (1/7/18) Season: 2X, last at Ark (2/2/17) Career:

STEALS

Season: at Vanderbilt (1/4/18) at Vanderbilt (1/4/18) Career:

MINUTES

at Mercer (11/19/17) Furman (12/5/16)

MISCELLANEOUS STATS

DOUBLE-DIGIT POINTS

Season: 12

DOUBLE-DIGIT REBOUNDS

Season: 3 Career:

DOUBLE-DOUBLES Season:

12 Career:

20-POINT GAMES

9 Season: Career:

#4 CALIYA ROBINSON

Forward » 6-3 » Junior » Marietta, Ga./McEachern High School

HIGHLIGHTS

- » First in the SEC in blocked shots with 51 (3.2 per game)
- » Naismith Trophy Watch List for National Player of the Year
- » On Katrina McClain Award Watch List, which recognizes the top power forward in the country
- » Preseason All-SEC Second Team
- » One of eight active SEC players with 500 career points, 400 rebounds and 100 assists
- » Ranks seventh in UGA history with 168 career blocks (2.3 per game); needs 11 to move into sixth place (Bar-
- » Second double-double of the season with 12 points and 11 rebounds at Kentucky (1/7)
- » Solid outing with 16 points and seven rebounds at Vanderbilt (1/4); also had five steals against the Commodores, which was a career high
- » Scored a team-high 13 points against Mississippi State (12/31)
- » Picked up three quick fouls in the first half against #2 Texas and saw limited action
- » First double-double of the season and 11th of career with 15 points, 11 boards against Furman (11/30)
- » Season high 21-point effort at BYU (11/25); hit 70 percent of her shots and 3-for-3 from 3-point range against the Cougars
 - » 2017 SEC All-Defensive Team
- » Averaged just 5.8 ppg in the first eight SEC games last season she tripled that to 16.5 ppg in the final eight SEC regular season contests

2017-18 GAME-BY-GAME

#04 ROBINSON, Caliya

				Tota		3-Poin	ters	Free th	rows		Rebou	nds								
Opponent	Date	gs	min	fg-fga	pct	3fg-fga	pct	ft-fta	pct	off	def	tot	avg	pf	а	t/o	blk	stl	pts	avg
WOFFORD	11/12/17	*	25	6-13	.462	1-4	.250	2-2	1.000	0	3	3	3.0	2	3	1	2	3	15	15.0
at Virginia	11/16/17	*	28	7-13	.538	1-3	.333	0-0	.000	2	7	9	6.0	4	2	4	1	2	15	15.0
at Mercer	11/19/17	*	31	2-7	.286	0-0	.000	4-6	.667	4	6	10	7.3	2	7	2	4	1	8	12.7
WESTERN CAROLINA	11/21/17	*	26	3-10	.300	0-1	.000	1-2	.500	2	4	6	7.0	2	1	2	4	2	7	11.3
at BYU	11/25/17	*	25	9-13	.692	3-3	1.000	0-0	.000	2	4	6	6.8	4	2	1	1	2	21	13.2
TENNESSEE TECH	11/27/17	*	29	4-7	.571	0-0	.000	2-4	.500	1	5	6	6.7	2	2	4	6	3	10	12.7
FURMAN	11/30/17	*	21	5-7	.714	1-1	1.000	4-5	.800	2	9	11	7.3	2	2	1	1	1	15	13.0
#2 TEXAS	12/3/17	*	22	2-8	.250	0-4	.000	0-0	.000	0	3	3	6.8	4	0	2	4	2	4	11.9
at N.C. A&T	12/14/17	*	26	7-12	.583	0-1	.000	1-2	.500	1	7	8	6.9	1	0	5	5	2	15	12.2
GEORGIA TECH	12/17/17	*	25	6-7	.857	0-1	.000	0-0	.000	0	5	5	6.7	3	2	1	2	0	12	12.2
HOWARD	12/19/17	*	18	3-6	.500	0-0	.000	2-6	.333	2	4	6	6.6	0	3	0	2	2	8	11.8
WRIGHT STATE	12/21/17	*	21	6-10	.600	0-1	.000	0-2	.000	2	5	7	6.7	1	5	3	3	3	12	11.8
NORTH FLORIDA	12/28/17	*	16	6-11	.545	1-1	1.000	0-0	.000	3	3	6	6.6	0	1	0	1	1	13	11.9
#3 MISSISSIPPI STATE	12/31/17	*	20	6-12	.500	1-3	.333	0-0	.000	3	4	7	6.6	5	1	1	6	1	13	12.0
at Vanderbilt	1/4/18	*	20	7-12	.583	0-2	.000	2-2	1.000	2	5	7	6.7	2	0	4	3	5	16	12.3
at Kentucky	01/07/18	*	25	4-12	.333	1-3	.333	3-3	1.000	3	8	11	6.9	3	2	3	6	0	12	12.3
Totals		16	378	83-160	.519	9-28	.321	21-34	.618	29	82	111	6.9	37	33	34	51	30	196	12.3

Games played: 16 Minutes/game: 23.6 Points/game: 12.3 FG Pct: 51.9 3FG Pct: 32.1 FT Pct: 61.8

Rebounds/game: 6.9 Assists/game: 2.1 Turnovers/game: 2.1 Assist/turnover ratio: 1.0 Steals/game: 1.9 Blocks/game: 3.2

OVERA	LL C	AREE	R STA	TISTIC	cs																				
					Tot	al		3-P	oint		Free	-Thro	N	Rel	ooun	ds									
Year	GP	GS	Min	Avg	TFG	TFGA	.Pct	3FG	3FGA	.Pct	FT	FTA	.Pct	Off	Def	Tot	Avg	PF	F0	Ast	T0	Blk	Stl	Pts	Avg
2015-16	28	1	543	19.4	98	204	.480	5	18	.278	22	38	.579	54	105	159	5.7	51	1	36	47	48	16	223	8.0
2016-17	29	17	793	27.3	173	353	.490	11	41	.268	39	70	.557	57	144	201	6.9	77	2	48	66	69	28	396	13.7
2017-18	16	16	378	23.6	83	160	.519	9	28	.321	21	34	.618	29	82	111	6.9	37	1	33	34	51	30	196	12.3
TOTAL	72	2/	171/	23 E	32/	717	//0//	25	97	207	92	1/12	677	1//0	221	//71	6 5	165	/	117	1/17	160	7/1	Q15	11 2

SEC CA	KHTT	R STA	ATISTI	CS																					
					To	tal		3-F	Point		Free	-Throv	v	Re	boun	ds									
Year	GP	GS	Min	Avg	TFG	TFGA	.Pct	3FG	3FGA	.Pct	FT	FTA	.Pct	Off	Def	Tot	Avg	PF	F0	Ast	T0	Blk	Stl	Pts	Avg
2015-16	16	1	317	19.8	56	120	.467	4	8	.500	10	18	.556	26	58	84	5.3	29	0	19	32	27	10	126	7.9
2016-17	16	8	420	26.3	79	179	.441	3	17	.176	17	35	.486	30	81	111	6.9	43	1	25	38	43	10	178	11.1
2017-18	3	3	65	21.7	17	36	.472	2	8	.250	5	5	1.000	8	17	25	8.3	10	1	3	8	15	6	41	13.7
TOTAL	35	12	802	22.9	152	335	.454	9	33	.273	32	58	.552	64	156	220	6.3	82	2	47	78	85	26	345	9.9







POINTS

Season: 20 Howard (12/19/17) Career: 20 Howard (12/19/17)

REBOUNDS

Season: 5 North Florida (12/28/17) Career: 5 North Florida (12/28/17)

ASSISTS

Season: 3 2X, last vs. North Florida (12/28/17) Career: 3 2X, last vs. North Florida (12/28/17)

BLOCKS

Season: x x x Career: x

STEALS

Season: 2 Howard (12/19/17) Career: 2 Howard (12/19/17)

MINUTES

Season: 23 4X, last vs. North Florida (12/28/17) Career: 23 4X, last vs. North Florida (12/28/17)

MISCELLANEOUS STATS

DOUBLE-DIGIT POINTS

Season: 4 Career: 4

DOUBLE-DIGIT REBOUNDS

Season: x Career: x

DOUBLE-DOUBLES

Season: x Career: x

20-POINT GAMES

Season: 1 Career: 1

#11 MAYA CALDWELL

Guard » 5-11 » Freshman » Charlotte, N.C./Davidson Day School

HIGHLIGHTS

- » Team's best 3-point shooter with a 53.6 percent clip from behind the arc
- » Finished with a team-high 15 points against North Florida (12/28) -- all of those points came in the second half
- » Scored a career high 20 points against Howard (12/19); scored 14 of those points in the second half
- » First Georgia freshman to score 20 points in a game since Mackenzie Engram in 2014
- » Scored six-straight points in the fourth quarter to save the Lady Bulldogs against NCA&T (12/14); did so in front of friends and family who made the short drive from Charlotte to Greensboro to watch her play
- » Solid outing with 12 points and four rebounds against Tenn Tech (11/27/17)
- » Finished with 11 points against Western Carolina (11/21)
- » Played 15 minutes and finished with five points in Georgia debut vs. Wofford (11/12)
- » Saw considerable playing time with 11 minutes at Mercer (11/19)
- » Prepped at Davidson Day School in Davidson, N.C.; played for head coaches Zakia Vanhoose and Jeff Lafaye
- » A four-star prospect and top-100 recruit according to ESPN's HoopGurlz; ranked as the No. 13 overall guard prospect in the country and No. 4 recruit in the state of North Carolina according to HoopGurlz

2017-18 GAME-BY-GAME

#11 CALDWELL, Maya

				Tota		3-Poin	ters	Free th	rows		Rebou	nds								
Opponent	Date	gs	min	fg-fga	pct	3fg-fga	pct	ft-fta	pct	off	def	tot	avg	pf	а	t/o	blk	stl	pts	avg
WOFFORD	11/12/17		15	2-9	.222	1-3	.333	0-1	.000	1	2	3	3.0	1	2	1	0	0	5	5.0
at Virginia	11/16/17		5	0-1	.000	0-1	.000	0-0	.000	1	1	2	2.5	1	0	0	0	1	0	2.5
at Mercer	11/19/17		11	0-0	.000	0-0	.000	0-0	.000	0	3	3	2.7	1	0	1	0	0	0	1.7
WESTERN CAROLINA	11/21/17		19	4-5	.800	1-1	1.000	2-2	1.000	2	1	3	2.8	1	1	3	0	1	11	4.0
at BYU	11/25/17		8	0-1	.000	0-0	.000	0-0	.000	0	1	1	2.4	1	0	2	0	0	0	3.2
TENNESSEE TECH	11/27/17		22	6-12	.500	0-1	.000	0-1	.000	3	1	4	2.7	1	1	0	0	0	12	4.7
FURMAN	11/30/17		20	2-5	.400	2-2	1.000	0-0	.000	2	2	4	2.9	1	1	2	0	0	6	4.9
#2 TEXAS	12/3/17		23	4-7	.571	0-1	.000	0-0	.000	0	2	2	2.8	1	1	0	0	0	8	5.3
at N.C. A&T	12/14/17		23	3-5	.600	1-2	.500	1-2	.500	2	2	4	2.9	0	0	0	0	1	8	5.6
GEORGIA TECH	12/17/17		9	2-3	.667	0-0	.000	0-0	.000	0	1	1	2.7	0	0	1	0	0	4	5.4
HOWARD	12/19/17		22	7-9	.778	3-4	.750	3-4	.750	3	1	4	2.8	1	3	1	0	2	20	6.7
WRIGHT STATE	12/21/17		15	2-6	.333	2-5	.400	0-0	.000	1	3	4	2.9	0	1	1	0	0	6	6.7
NORTH FLORIDA	12/28/17		23	5-8	.625	4-5	.800	1-1	1.000	4	1	5	3.1	1	3	1	0	0	15	7.3
#3 MISSISSIPPI STATE	12/31/17		13	1-3	.333	1-1	1.000	0-0	.000	0	1	1	2.9	0	0	1	0	0	3	7.0
at Vanderbilt	1/4/18		11	0-3	.000	0-0	.000	0-0	.000	0	1	1	2.8	0	1	1	0	1	0	6.5
at Kentucky	01/07/18		9	1-3	.333	0-2	.000	0-0	.000	0	1	1	2.7	2	0	0	0	1	2	6.3
Totals		0	248	39-80	.488	15-28	.536	7-11	.636	19	24	43	2.7	12	14	15	0	7	100	6.3

Games played: 16 Minutes/game: 15.5 Points/game: 6.3 FG Pct: 48.8 3FG Pct: 53.6 FT Pct: 63.6 Rebounds/game: 2.7 Assists/game: 0.9 Turnovers/game: 0.9 Assist/turnover ratio: 0.9 Steals/game: 0.4

OVERA	LL C	AREE	R STA	TISTIC	S																				
					To	tal		3-P	oint		F	ree-Th	row	Re	bou	nds									
Year	GP	GS	Min	Avg	TFG	TFGA	.Pct	3FG	3FGA	.Pct	FT	FTA	.Pct	Off	Def	Tot	Avg	PF	F0	Ast	T0	Blk	Stl	Pts	Avg
2017-18	16	0	248	15.5	39	80	.488	15	28	.536	7	11	.636	19	24	43	2.7	12	0	14	15	0	7	100	6.3
ΤΩΤΔΙ	16	Λ	248	15 5	39	ደበ	488	15	28	536	7	11	636	19	24	43	27	12	n	14	15	Λ	7	100	63

SEC CA	REE	R ST	ATISTI	CS																					
					To	tal		3-F	oint		Fr	ee-Th	row	Re	boun	ds									
Year	GP	GS	Min	Avg	TFG	TFGA	.Pct	3FG	3FGA	.Pct	FT	FTA	.Pct	Off	Def	Tot	Avg	PF	F0	Ast	T0	Blk	Stl	Pts	Avg
2017-18	3	0	33	11.0	2	9	.222	1	3	.333	0	0	.000	0	3	3	1.0	2	0	1	2	0	2	5	1.7
TOTAL	3	0	33	11.0	2	9	.222	1	3	.333	0	0	.000	0	3	3	1.0	2	0	1	2	0	2	5	1.7





#12 HALEY CLARK

Guard » 5-9 » Graduate » Orlando, Fla./Edgewater HS

HIGHLIGHTS

- » First double digit scoring game of career came against Mississippi State (12/31) when she scored 10 in the first half
- » Tied a then career high with nine points at Mercer (11/19) » Starting point guard in all 31 games last season
- - » Moved over to the No. 2 guard spot this season
 - » SEC Academic Honor Roll
 - » Ranked sixth in the SEC with 3.9 assists per game in 2016-17
- » Drew a start in every game after only starting four times the previous two years combined
- » Graduated in just three years with a degree in finance; pursuing master's in financial planning

2017-18 GAME-BY-GAME

				Tota	al I	3-Point	ers	Free th	rows		Rebou	nds	- 1							
Opponent	Date	gs	min	fg-fga	pct	3fg-fga	pct	ft-fta	pct	off	def	tot	avg	pf	а	t/o	blk	stl	pts	avg
WOFFORD	11/12/17	*	24	2-6	.333	0-1	.000	0-2	.000	3	1	4	4.0	2	4	1	0	1	4	4.0
at Virginia	11/16/17	*	25	3-4	.750	0-0	.000	0-0	.000	0	1	1	2.5	4	2	1	0	0	6	5.0
at Mercer	11/19/17	*	29	3-3	1.000	0-0	.000	3-5	.600	1	1	2	2.3	1	3	2	0	0	9	6.3
WESTERN CAROLINA	11/21/17	*	17	3-5	.600	0-0	.000	2-2	1.000	1	3	4	2.8	1	3	0	0	2	8	6.8
at BYU	11/25/17	*	28	0-1	.000	0-0	.000	1-4	.250	1	2	3	2.8	1	1	1	0	1	1	5.6
TENNESSEE TECH	11/27/17	*	20	1-5	.200	0-0	.000	0-0	.000	3	0	3	2.8	3	1	1	0	2	2	5.0
FURMAN	11/30/17	*	20	2-4	.500	0-0	.000	0-0	.000	1	1	2	2.7	3	1	3	0	0	4	4.9
#2 TEXAS	12/3/17	*	8	0-0	.000	0-0	.000	0-0	.000	0	1	1	2.5	3	1	1	0	0	0	4.3
at N.C. A&T	12/14/17	*	14	0-2	.000	0-0	.000	4-4	1.000	0	0	0	2.2	4	1	1	0	0	4	4.2
GEORGIA TECH	12/17/17	*	28	2-6	.333	0-0	.000	0-0	.000	0	1	1	2.1	3	2	0	0	0	4	4.2
HOWARD	12/19/17	*	19	2-5	.400	0-0	.000	0-2	.000	2	0	2	2.1	1	3	1	0	1	4	4.2
WRIGHT STATE	12/21/17	*	12	0-1	.000	0-0	.000	0-0	.000	0	1	1	2.0	1	2	3	0	0	0	3.8
NORTH FLORIDA	12/28/17	*	17	3-6	.500	0-0	.000	0-2	.000	3	2	5	2.2	2	2	0	1	1	6	4.0
#3 MISSISSIPPI STATE	12/31/17	*	25	4-4	1.000	0-0	.000	2-2	1.000	3	3	6	2.5	0	1	0	0	0	10	4.4
at Vanderbilt	1/4/18	*	24	2-6	.333	0-0	.000	0-0	.000	0	1	1	2.4	1	0	3	0	1	4	4.4
at Kentucky	01/07/18	*	12	0-4	.000	0-0	.000	2-2	1.000	1	1	2	2.4	2	3	1	0	1	2	4.3
Totals		16	322	27-62	.435	0-1	.000	14-25	.560	19	19	38	2.4	32	30	19	1	10	68	4.3

#12 CLARK, Haley

Games played: 16 Minutes/game: 20.1 Points/game: 4.3 FG Pct: 43.5 3FG Pct: 0.0 FT Pct: 56.0

Rebounds/game: 2.4 Assists/game: 1.9 Turnovers/game: 1.2 Assist/turnover ratio: 1.6 Steals/game: 0.6 Blocks/game: 0.1

SEASON & CAREER HIGHS

POINTS

Miss State (12/31/17) 10 Season: Miss State (12/31/17) Career: 10

REBOUNDS

Miss State (12/31/17) 2X, last vs. Florida (1/22/17) Season: Career:

ASSISTS

Wofford (11/12/17) Season: Career: at Arkansas (2/2/17)

BLOCKS

North Florida (12/28/17) Season: Career: 1 4X, last vs. North Florida (12/28/17)

STEALS

3X, last vs. Ga Tech (12/17/17) Season: 3 4X, last at 0k State (12/3/16)

MINUTES

at Mercer (11/19/17) Season: Tennessee (2/5/17)

MISCELLANEOUS STATS

DOUBLE-DIGIT POINTS

Season: Career:

DOUBLE-DIGIT REBOUNDS

Season: Career Χ

DOUBLE-DOUBLES

Career:

20-POINT GAMES

Career:

OVERA	LL CA	AREE	R STA	TISTIC	S																				
					Tot	tal		3-P	oint		Free	-Thro	W	Rel	boun	ds									
Year	GP	GS	Min	Avg	TFG	TFGA	.Pct	3FG	3FGA	.Pct	FT	FTA	.Pct	Off	Def	Tot	Avg	PF	F0	Ast	T0	Blk	Stl	Pts	Avg
2014-15	25	3	403	16.1	14	46	.304	0	3	.000	22	27	.815	5	29	34	1.4	47	1	39	57	3	19	50	2.0
2015-16	29	1	334	11.5	14	42	.333	1	4	.250	13	22	.591	7	32	39	1.3	42	2	38	40	6	13	42	1.4
2017-18	16	16	322	20.1	27	62	.435	0	1	.000	14	25	.560	19	19	38	2.4	32	0	30	19	1	10	68	4.3
TOTAL	101	51	2078	20.6	96	276	.348	2	11	.182	94	148	.635	38	171	209	2.1	229	10	229	239	13	72	288	2.9

SEC CA	REE	R ST/	ATISTI	CS																					
					To	tal		3-F	oint		Free	-Throv	v	Re	boun	ds									
Year	GP	GS	Min	Avg	TFG	TFGA	.Pct	3FG	3FGA	.Pct	FT	FTA	.Pct	Off	Def	Tot	Avg	PF	F0	Ast	T0	Blk	Stl	Pts	Avg
2014-15	10	3	195	19.5	7	18	.389	0	1	.000	16	20	.800	4	15	19	1.9	21	1	18	29	1	6	30	3.0
2015-16	14	0	92	6.6	2	9	.222	0	0	.000	8	14	.571	2	9	11	8.0	9	0	4	16	1	4	12	0.9
2016-17	16	16	542	33.9	18	63	.286	0	0	.000	24	39	.615	2	51	53	3.3	59	4	75	74	1	14	60	3.8
2017-18	3	3	61	20.3	6	14	.429	0	0	.000	4	4	1.000	4	5	9	3.0	3	0	4	4	0	2	16	5.3
ΤΩΤΔΙ	43	22	290	20.7	33	104	317	0	1	000	52	77	675	12	80	92	21	92	5	101	123	3	26	118	27







POINTS

Wofford (11/12/17) 19 Season: Career: 19 Wofford (11/12/17)

REBOUNDS

Texas (12/3/17) Season: Career: Texas (12/3/17)

ASSISTS

5 2X, last vs. Wright State (12/21/17) Season: Career: 5 2X, last vs. Wright State (12/21/17)

BLOCKS

 2X, last vs. Ga Tech (12/17/17) Season: 1 2X, last vs. Ga Tech (12/17/17) Career:

STEALS

at Virginia (11/16/17) Season: at Virginia (11/16/17) Career:

MINUTES

2X, last at Kentucky (1/7/18) Season: Career: 2X, last at Kentucky (1/7/18)

MISCELLANEOUS STATS

DOUBLE-DIGIT POINTS

5 Season: 5 Career:

DOUBLE-DIGIT REBOUNDS

Season:

DOUBLE-DOUBLES

Career:

20-POINT GAMES

Career:

#23 QUE MORRISON

Guard » 5-7 » Freshman » Riverdale, Ga./McEachern HS

HIGHLIGHTS

- » Named SEC Freshman of the Week on Jan. 9 after a 14-point performance at Kentucky (1/7); hit seven free-throws in the fourth quarter against the Wildcats
- » Impressive freshman debut -- is team's third-leading scorer with 8.9 ppg
- » Has scored in double figures in five games
- » Scored eight points and had six boards at Vanderbilt (1/4)
- » Finished with 13 points at Mercer (11/19), scoring 10 of those in the second half
- » Her 19 points against Wofford represented the most points by a Georgia freshman in a season-opener since 2004-05, when eventual SEC and National Freshman of the Year Tasha Humphrey scored 25 against Furman
- » First Lady Bulldog freshman to start in a season-opener since 2012 (Shacobia Barbee)
- » Followed her performance against Wofford with eight points and four steals at Virginia
- » Hit two free-throws put Georgia up by three with six seconds to go against the Cavaliers
- » Season-best 10 rebounds against Texas (12/3)
- » Played a season-high 35 minutes in win against Georgia Tech (12/17)
- » Prepped at Georgia powerhouse McEachern High School in Powder Springs, Ga.; played for head coach Phyllis Arthur
- » A five-star prospect and the No. 31 overall recruit in the nation in the 2017 class according to ESPN's HoopGurlz

2017-18 GAME-BY-GAME

#23 MORRISON, Que

				Total		3-Poin	ters	Free th	rows		Rebou	nds								
Opponent	Date	gs	min	fg-fga	pct	3fg-fga	pct	ft-fta	pct	off	def	tot	avg	pf	а	t/o	blk	stl	pts	avg
WOFFORD	11/12/17	*	22	8-12	.667	3-5	.600	0-1	.000	4	3	7	7.0	3	2	2	0	2	19	19.0
at Virginia	11/16/17	*	33	2-10	.200	1-4	.250	3-4	.750	1	2	3	5.0	2	2	0	0	4	8	13.5
at Mercer	11/19/17	*	29	6-10	.600	0-3	.000	1-2	.500	2	1	3	4.3	2	2	1	0	0	13	13.3
WESTERN CAROLINA	11/21/17	*	25	3-7	.429	2-4	.500	1-1	1.000	2	1	3	4.0	2	4	2	0	3	9	12.3
at BYU	11/25/17	*	28	3-7	.429	1-4	.250	4-4	1.000	1	1	2	3.6	3	3	1	0	0	11	12.0
TENNESSEE TECH	11/27/17	*	26	3-10	.300	0-4	.000	2-6	.333	1	4	5	3.8	2	2	2	0	0	8	11.3
FURMAN	11/30/17	*	16	2-6	.333	1-3	.333	0-0	.000	0	2	2	3.6	1	3	3	1	0	5	10.4
#2 TEXAS	12/3/17	*	29	3-7	.429	0-1	.000	1-1	1.000	2	8	10	4.4	3	1	1	0	0	7	10.0
at N.C. A&T	12/14/17	*	32	2-8	.250	0-2	.000	5-6	.833	2	5	7	4.7	1	1	1	0	0	9	9.9
GEORGIA TECH	12/17/17	*	35	1-8	.125	1-4	.250	5-6	.833	2	3	5	4.7	0	5	2	1	0	8	9.7
HOWARD	12/19/17	*	18	3-6	.500	1-2	.500	2-2	1.000	0	2	2	4.5	1	3	1	0	2	9	9.6
WRIGHT STATE	12/21/17	*	25	4-6	.667	1-1	1.000	2-5	.400	2	4	6	4.6	2	5	3	0	1	11	9.8
NORTH FLORIDA	12/28/17	*	17	0-3	.000	0-2	.000	0-0	.000	0	3	3	4.5	1	1	2	1	3	0	9.0
#3 MISSISSIPPI STATE	12/31/17	*	28	1-5	.200	1-2	.500	0-0	.000	2	3	5	4.5	1	2	4	0	0	3	8.6
at Vanderbilt	1/4/18	*	26	3-9	.333	0-5	.000	2-3	.667	4	2	6	4.6	1	3	0	0	0	8	8.5
at Kentucky	01/07/18	*	35	3-7	.429	1-2	.500	7-9	.778	2	5	7	4.8	1	1	2	0	2	14	8.9
Totals		16	424	47-121	.388	13-48	.271	35-50	.700	27	49	76	4.8	26	40	27	3	17	142	8.9

Games played: 16 Minutes/game: 26.5 Points/game: 8.9 FG Pct: 38.8 3FG Pct: 27.1 FT Pct: 70.0

Rebounds/game: 4.8 Assists/game: 2.5 Turnovers/game: 1.7 Assist/turnover ratio: 1.5 Steals/game: 1.1 Blocks/game: 0.2

OVERA	LL C	AREE	R STA	TISTIC	S																				
					To	tal		3-P	oint		F	ree-Th	row	Re	ebour	nds									
Year	GP	GS	Min	Avg	TFG	TFGA	.Pct	3FG	3FGA	.Pct	FT	FTA	.Pct	Off	Def	Tot	Avg	PF	F0	Ast	T0	Blk	Stl	Pts	Avg
2017-18	16	16	424	26.5	47	121	.388	13	48	.271	35	50	.700	27	49	76	4.8	26	0	40	27	3	17	142	8.9
TOTAL	16	16	/12/	26.5	/17	121	200	12	/10	271	32	E٥	700	27	//0	76	/I Q	26	n	//0	27	2	17	1/12	20

SEC CA	NREE	R ST	ATISTI	CS																					
					To	tal		3-F	oint		Fr	ee-Th	row	Re	boun	ds									
Year	GP	GS	Min	Avg	TFG	TFGA	.Pct	3FG	3FGA	.Pct	FT	FTA	.Pct	Off	Def	Tot	Avg	PF	F0	Ast	T0	Blk	Stl	Pts	Avg
2017-18	3	3	89	29.7	7	21	.333	2	9	.222	9	12	.750	8	10	18	6.0	3	0	6	6	0	2	25	8.3
TOTAL	3	3	89	29.7	7	21	.333	2	9	.222	9	12	.750	8	10	18	6.0	3	0	6	6	0	2	25	8.3





#24 SIMONE COSTA

Guard » 5-10 » Senior » Lisbon, Portugal/Independence (Kan.) CC

HIGHLIGHTS

- » Scored a season-high nine points -- all in the second half -- at Vanderbilt (1/4)
- » Hit 2-for-4 from 3-point range and finished with eight points against Howard (12/19)
- » Had seven points, three steals against Furman (11/30)
- » Drew 10 starts last season

2017-18 GAME-BY-GAME

- » Averaged 4.5 points and 1.7 rebounds
- » Served as the team's back-up point guard but is more comfortable playing the No. 2 spot
- » Finished fourth on the team in assists with 46 total (1.5 per game)

0 219 18-57

.316 8-26

SEASON & CAREER HIGHS

n	n	ī	R	ī	Ŧ	0
۲	U	L	ľ	V	Ш	S

Vanderbilt (1/4/18) Season: Career: 14 Western Carolina (12/28/16)

REBOUNDS

2X, last at Vanderbilt (1/4/18) Season Career: Auburn (2/12/17)

ASSISTS

2 4X, last at Kentucky (1/7/18) Season: BYU (11/16/16)

BLOCKS

3X, last at Kentucky (1/7/18) Season: Georgia Tech (11/20/16) Career:

STEALS

3 2X, last vs. Furman (11/30/17) Season: Career: 2X, last vs. Furman (11/30/17)

MINUTES

Wright State (12/21/17) Season: 40 Western Carolina (12/28/16) Career:

MISCELLANEOUS STATS

DOUBLE-DIGIT POINTS

5 Season: Career

DOUBLE-DIGIT REBOUNDS

DOUBLE-DOUBLES

Career:

20-POINT GAMES

#24 COSTA, Simone

Total Rebounds Opponent Date 3fg-fga ft-fta def fg-fga avg pct pct WOFFORD 11/12/17 .667 1.000 0-0 0 0 0 14 .000 2 2.0 3 5 5.0 2-3 1-1 at Virginia 11/16/17 2 20 1 0 1 0 0 0 12 0-4000 0-1 000 0-0 000 2.5 at Mercer 11/19/17 11 1-3 .333 1-3 .333 0-0 .000 1.7 0 0 2.7 WESTERN CAROLINA 11/21/17 .200 0-3 .000 0-0 2.3 17 1-5 .000 2 2.0 at BYU 11/25/17 16 2-5 .400 0-1 .000 0-0 .000 0 2 2 0 2.8 TENNESSEE TECH 11/27/17 000 000 10 0-2 000 0-1 0-2 0 0 0 1.7 0 0 2.3 **FURMAN** 11/30/17 18 1-5 .200 0-0 .000 5-6 .833 1.7 3.0 #2 TEXAS 12/3/17 0-1 .000 0-0 .000 0-0 1.6 at N.C. A&T 12/14/17 12 2-3 .667 .500 1.000 1.6 0 0 3.0 1-2 1-1 **GEORGIA TECH** 12/17/17 6 0-1 000 0-0 .000 0-0 000 1.4 0 0 HOWARD 12/19/17 15 3-6 .500 2-4 .500 0-0 .000 0 0 1.3 3 0 WRIGHT STATE 12/21/17 20 2-4 .500 1-2 .500 0-0 .000 1.3 NORTH FLORIDA 12/28/17 17 .167 .333 1.000 0 2 1.4 0 0 3.5 1-6 1-3 2-2 5 #3 MISSISSIPPI STATE 12/31/17 9 0-0 000 0-0 .000 2-2 1.000 0 1.4 0 1 1 0 0 2 3.4 at Vanderbilt 1/4/18 17 3-5 .600 1-3 .333 2-2 1.000 3 1.5 2 0 0 3.7 at Kentucky 01/07/18 16 .000 0-2 .000 2-2 1.000 3 1.6 3.6 Totals

.308 14-17

Games played: 16 Minutes/game: 13.7 Points/game: 3.6 FG Pct: 31.6 3FG Pct: 30.8 FT Pct: 82.4

Rebounds/game: 1.6 Assists/game: 0.9 Turnovers/game: 1.1 Assist/turnover ratio: 0.8 Steals/game: 0.8 Blocks/game: 0.1

.824

20

26 1.6 20 14 17 2 12

OVERA	LL C/	AREE	R STA	TISTIC	S																				
					Tot	tal		3-P	oint		Free	-Thro	w	Rel	oun	ds									
Year	GP	GS	Min	Avg	TFG	TFGA	.Pct	3FG	3FGA	.Pct	FT	FTA	.Pct	Off	Def	Tot	Avg	PF	F0	Ast	T0	Blk	Stl	Pts	Avg
2016-17	31	10	635	20.5	42	139	.302	18	65	.277	39	54	.722	14	40	54	1.7	51	0	46	59	8	19	141	4.5
2017-18	16	0	219	13.7	18	57	.316	8	26	.308	14	17	.824	6	20	26	1.6	20	0	14	17	2	12	58	3.6
TOTAL	47	10	854	18.2	60	196	.306	26	91	.286	53	71	746	20	60	80	1.7	71	0	60	76	10	31	199	4.2

SEC CA	REE	R ST	ATISTI	CS																					
					To	tal		3-F	oint		Free	-Thro	v	Re	boun	ds									
Year	GP	GS	Min	Avg	TFG	TFGA	.Pct	3FG	3FGA	.Pct	FT	FTA	.Pct	Off	Def	Tot	Avg	PF	F0	Ast	T0	Blk	Stl	Pts	Avg
2016-17	16	4	260	16.3	18	59	.305	7	26	.269	15	20	.750	5	20	25	1.6	25	0	19	26	4	8	58	3.6
2017-18	3	0	42	14.0	3	9	.333	1	5	.200	6	6	1.000	3	5	8	2.7	5	0	4	4	1	3	13	4.3
TOTAL	19	4	302	15.9	21	68	.309	8	31	.258	21	26	.808	8	25	33	1.7	30	0	23	30	5	11	71	3.7







#25 ARI HENDERSON

Guard » 5-7 » Sophomore » Chamblee, Ga./Chamblee HS

HIGHLIGHTS

- » Walk-on who earned a scholarship this past summer (2017)
- » Played in five games total last season » Hit the first field goal of her career in the fourth quarter against Western Carolina (12/28)
- » Scored first points of Lady Bulldog career off three free-throws late in the game against Kennesaw State

SEASON & CAREER HIGHS

POINTS

2 2X, last vs. North Florida (12/28/17) 3 Kenn State (11/29/16) Season: Career:

REBOUNDS

Season: Career: North Florida (12/28/17) North Florida (12/28/17)

ASSISTS

Wofford (11/12/17) Season: Wofford (11/12/17) Career:

BLOCKS

Season: Career:

STEALS

Season: 1 Western Carolina (12/28/16) Career:

MINUTES

4X, last vs. Howard (12/19) Season: Career: 4X, last vs. Howard (12/19)

MISCELLANEOUS STATS

DOUBLE-DIGIT POINTS

Season: Career: Χ

DOUBLE-DIGIT REBOUNDS

Season: Χ Career:

DOUBLE-DOUBLES

Career: Season: Χ

20-POINT GAMES

Season: Career:

2017-18 GAME-BY-GAME

#25 HENDERSON, Ari

				Tota	ı	3-Point	ers	Free th	rows		Rebou	nds								
Opponent	Date	gs	min	fg-fga	pct	3fg-fga	pct	ft-fta	pct	off	def	tot	avg	pf	а	t/o	blk	stl	pts	avg
WOFFORD	11/12/17		3	0-1	.000	0-0	.000	0-0	.000	1	0	1	1.0	1	1	1	0	0	0	0.0
WESTERN CAROLINA	11/21/17		7	1-5	.200	0-4	.000	0-0	.000	1	0	1	1.0	0	0	1	0	0	2	1.0
FURMAN	11/30/17		5	0-0	.000	0-0	.000	0-0	.000	1	0	1	1.0	0	0	0	0	0	0	0.7
HOWARD	12/19/17		7	0-2	.000	0-0	.000	0-0	.000	0	1	1	1.0	0	0	1	0	0	0	0.5
WRIGHT STATE	12/21/17		2	0-1	.000	0-0	.000	0-0	.000	0	0	0	0.8	0	0	0	0	0	0	0.4
NORTH FLORIDA	12/28/17		4	1-4	.250	0-2	.000	0-0	.000	1	1	2	1.0	0	0	0	0	0	2	0.7
at Vanderbilt	1/4/18		2	0-0	.000	0-0	.000	0-0	.000	0	1	1	1.0	0	0	0	0	0	0	0.6
Totals		0	30	2-13	.154	0-6	.000	0-0	.000	4	3	7	1.0	1	1	3	0	0	4	0.6

Games played: 7 Minutes/game: 4.3 Points/game: 0.6 FG Pct: 15.4 3FG Pct: 0.0

Rebounds/game: 1.0 Assists/game: 0.1 Turnovers/game: 0.4 Assist/turnover ratio: 0.3

UVEKA	LL C	AKEE	K SIA	112110	55																				
					Tot	tal		3-P	oint		Free	-Thro	w	Re	boun	ds									
Year	GP	GS	Min	Avg	TFG	TFGA	.Pct	3FG	3FGA	.Pct	FT	FTA	.Pct	Off	Def	Tot	Avg	PF	F0	Ast	T0	Blk	Stl	Pts	Avg
2016-17	5	0	10	2.0	1	3	.333	0	0	.000	3	4	.750	0	1	1	0.2	1	0	0	0	0	1	5	1.0
2017-18	7	0	30	4.3	2	13	.154	0	6	.000	0	0	.000	4	3	7	1.0	1	0	1	3	0	0	4	0.6
TOTAL	12	0	40	3.3	3	16	.188	0	6	.000	3	4	.750	4	4	8	0.7	2	0	1	3	0	1	9	8.0

SEC CA	REE	R ST	ATISTI	CS																					
					То	tal		3-P	oint		Free	e-Thro	w	Re	boun	ds									
Year	GP	GS	Min	Avg	TFG	TFGA	.Pct	3FG	3FGA	.Pct	FT	FTA	.Pct	Off	Def	Tot	Avg	PF	F0	Ast	T0	Blk	Stl	Pts	Avg
2017-18	1	0	2	2.0	0	0	.000	0	0	.000	0	0	.000	0	1	1	1.0	0	0	0	0	0	0	0	0.0
TOTAL	1	0	2	2.0	0	0	.000	0	0	.000	0	0	.000	0	1	1	1.0	0	0	0	0	0	0	0	0.0





POINTS

Wright State (12/21/17) Season: Career: Kennesaw State (11/29/16)

REBOUNDS

at Kentucky (1/7/18) Season: Career: Tennessee (2/5/17)

ASSISTS

Season: Georgia Tech (12/17/17) Georgia Tech (12/17/17) Career:

BLOCKS

at Kentucky (1/7/18) Career: at Kentucký (1/7/18)

STEALS

North Florida (12/28/17) Season: at Florida (2/26/17) Career:

MINUTES

36 2X, last at Kentucky (1/7/18) Season: Career: Tennessee (2/5/17)

MISCELLANEOUS STATS

DOUBLE-DIGIT POINTS

46 Career: Season: 12

DOUBLE-DIGIT REBOUNDS

9 Season: 3 Career: **DOUBLE-DOUBLES**

8 Career:

20-POINT GAMES

3 Season: Career:

#33 MACKENZIE ENGRAM

Forward » 6-2 » Senior » Powder Springs, Ga./Hillgrove HS

HIGHLIGHTS

- » Double-double with 12 points and 11 boards at Kentucky (1/7); also blocked a career-high five shots against the Wildcats
- » Strong start to senior season with five-straight double figure scoring games, including a double-double against WCU
- » Has scored in double figures in 12 of 16 games
- » Season-high 20 point effort against Wright State (12/21)
- » Strong showing against Georgia Tech with a double-double of 14 points and 10 rebounds; also set a career high with four assists vs. Tech
- » The bright spot for Georgia against Texas (12/3) with a team-best 17 points
- » Led the team with 14 points at Mercer (11/19)
- » Hit 6-of-12 from the field and scored 13 points at Virginia (11/16)
- » Scored 10 points and brought down nine rebounds in 2017-18 opener against Wofford (11/12)
- » Came on strong especially late in the season last year, with seven double-figure scoring games in the last 11 regular season
- » Averaged 11.3 points and 6.0 rebounds per game for the year -- both were third-best on the team behind All-SEC members Pachis Roberts and Caliya Robinson

2017-18 GAME-BY-GAME

#33 ENGRAM, Mackenzie

				Total	ı	3-Poin	ters	Free th	rows		Rebou	nds								
Opponent	Date	gs	min	fg-fga	pct	3fg-fga	pct	ft-fta	pct	off	def	tot	avg	pf	а	t/o	blk	stl	pts	avg
WOFFORD	11/12/17	*	27	5-12	.417	0-2	.000	0-0	.000	5	4	9	9.0	1	2	4	1	1	10	10.0
at Virginia	11/16/17	*	33	6-12	.500	1-3	.333	0-0	.000	3	2	5	7.0	3	2	2	3	2	13	11.5
at Mercer	11/19/17	*	34	6-12	.500	1-3	.333	1-2	.500	2	5	7	7.0	3	2	4	1	1	14	12.3
WESTERN CAROLINA	11/21/17	*	29	8-11	.727	1-2	.500	1-2	.500	5	5	10	7.8	0	3	2	2	1	18	13.8
at BYU	11/25/17	*	33	7-13	.538	1-2	.500	0-0	.000	2	5	7	7.6	3	3	2	2	2	15	14.0
TENNESSEE TECH	11/27/17	*	25	1-8	.125	0-2	.000	3-4	.750	2	7	9	7.8	4	2	2	1	2	5	12.5
FURMAN	11/30/17	*	13	4-6	.667	2-2	1.000	0-0	.000	0	2	2	7.0	1	1	0	0	1	10	12.1
#2 TEXAS	12/3/17	*	36	6-19	.316	2-6	.333	3-5	.600	2	3	5	6.8	3	0	2	2	2	17	12.8
at N.C. A&T	12/14/17	*	29	3-8	.375	1-1	1.000	4-5	.800	1	7	8	6.9	1	0	0	1	0	11	12.6
GEORGIA TECH	12/17/17	*	33	6-12	.500	0-1	.000	2-2	1.000	4	6	10	7.2	2	4	3	2	1	14	12.7
HOWARD	12/19/17	*	16	3-8	.375	0-0	.000	0-0	.000	2	2	4	6.9	1	1	1	0	0	6	12.1
WRIGHT STATE	12/21/17	*	28	8-11	.727	2-2	1.000	2-2	1.000	1	3	4	6.7	0	1	0	0	0	20	12.8
NORTH FLORIDA	12/28/17	*	22	4-9	.444	1-3	.333	0-0	.000	1	1	2	6.3	1	1	1	0	3	9	12.5
#3 MISSISSIPPI STATE	12/31/17	*	32	5-13	.385	0-1	.000	0-2	.000	1	6	7	6.4	3	0	1	1	0	10	12.3
at Vanderbilt	1/4/18	*	15	2-5	.400	0-0	.000	2-2	1.000	1	0	1	6.0	4	1	2	0	1	6	11.9
at Kentucky	01/07/18	*	36	5-15	.333	1-3	.333	1-2	.500	2	9	11	6.3	2	0	1	5	1	12	11.9
Totals		16	441	79-174	.454	13-33	.394	19-28	.679	34	67	101	6.3	32	23	27	21	18	190	11.9

Games played: 16 Minutes/game: 27.6 Points/game: 11.9 FG Pct: 45.4 3FG Pct: 39.4 FT Pct: 67.9

Rebounds/game: 6.3 Assists/game: 1.4 Turnovers/game: 1.7 Assist/turnover ratio: 0.9 Steals/game: 1.1 Blocks/game: 1.3

OVERA	LL C <i>i</i>	AREE	R STA	TISTIC	cs																				
					Tot	tal		3-P	oint		Free	-Thro	W	Rel	boun	ds									
Year	GP	GS	Min	Avg	TFG	TFGA	.Pct	3FG	3FGA	.Pct	FT	FTA	.Pct	Off	Def	Tot	Avg	PF	F0	Ast	TO	Blk	Stl	Pts	Avg
2014-15	31	7	623	20.1	90	204	.441	15	42	.357	43	54	.796	56	82	138	4.5	66	2	18	63	20	22	238	7.7
2015-16	16	14	390	24.4	52	138	.377	9	33	.273	18	32	.563	29	58	87	5.4	40	2	14	26	8	12	131	8.2
2016-17	31	24	908	29.3	131	315	.416	22	81	.272	65	94	.691	60	126	186	6.0	87	3	44	51	18	47	349	11.3
2017-18	16	16	441	27.6	79	174	.454	13	33	.394	19	28	.679	34	67	101	6.3	32	0	23	27	21	18	190	11.9
TOTAL	94	61	2362	25.1	352	831	.424	59	189	.312	145	208	.697	179	333	512	5.4	225	7	99	167	67	99	908	9.7

SEC CA	REE	R ST/	ATISTI	CS																					
					То	tal		3-F	oint		Free-	-Throv	,	Re	boun	ds									
Year	GP	GS	Min	Avg	TFG	TFGA	.Pct	3FG	3FGA	.Pct	FT	FTA	.Pct	Off	Def	Tot	Avg	PF	F0	Ast	T0	Blk	Stl	Pts	Avg
2014-15	16	5	333	20.8	48	105	.457	11	27	.407	16	22	.727	25	47	72	4.5	39	2	11	38	16	9	123	7.7
2015-16	3	1	51	17.0	3	17	.176	1	7	.143	1	4	.250	1	3	4	1.3	6	0	2	5	0	2	8	2.7
2016-17	16	15	456	28.5	64	158	.405	10	40	.250	40	56	.714	35	57	92	5.8	50	3	20	24	8	25	178	11.1
2017-18	3	3	83	27.7	12	33	.364	1	4	.250	3	6	.500	4	15	19	6.3	9	0	1	4	6	2	28	9.3
TOTAL	38	24	923	24.3	127	313	.406	23	78	.295	60	88	.682	65	122	187	4.9	104	5	34	71	30	38	337	8.9







#44 MALURY BATES

Forward » 6-3 » Freshman » Roanoke, Va./William Fleming HS

HIGHLIGHTS

- » Suffered a stress fracture in her right foot earlier this fall and missed the first six games of the season
- » Set new career highs in rebounds (7) and blocks (3) at Vanderbilt (1/4)
- » Was second on the team in scoring with 11 points against Howard (12/19)
- » Prepped at William Fleming High Šchool in Roanoke, Va.; played for head coach Ronald "Champ" Hubbard
- » McDonald's All-America nominee in 2017
- » A four-star prospect according to ESPN's HoopGurlz; ranked as the No. 7 overall post prospect and a top-100 recruit by the same recruiting service
- » A Virginia High School Coaches Association First-Team All-State performer in both her junior and senior seasons
- » ESPN's HoopGurlz rated her as the third-best prospect in the state of Virginia
 » Was the VHSL 4A West Region Player of the Year in 2016 and made the all-state and all-region teams in 2016 and 2017

2017-18 GAME-BY-GAME

#44 BATES, Malury

				Tota	al	3-Point	ers	Free th	rows		Rebou	nds								
Opponent	Date	gs	min	fg-fga	pct	3fg-fga	pct	ft-fta	pct	off	def	tot	avg	pf	а	t/o	blk	stl	pts	avg
FURMAN	11/30/17		11	1-5	.200	0-0	.000	2-2	1.000	1	0	1	1.0	2	0	1	1	0	4	4.0
#2 TEXAS	12/3/17		3	0-0	.000	0-0	.000	0-0	.000	0	0	0	0.5	0	0	0	0	0	0	2.0
GEORGIA TECH	12/17/17		1	0-0	.000	0-0	.000	0-0	.000	0	0	0	0.3	0	0	0	0	0	0	1.3
HOWARD	12/19/17		12	5-8	.625	0-0	.000	1-2	.500	4	3	7	2.0	2	0	0	1	0	11	3.8
WRIGHT STATE	12/21/17		7	0-1	.000	0-0	.000	2-2	1.000	1	1	2	2.0	1	0	1	1	0	2	3.4
NORTH FLORIDA	12/28/17		12	3-3	1.000	0-0	.000	0-2	.000	1	1	2	2.0	5	0	3	1	0	6	3.8
#3 MISSISSIPPI STATE	12/31/17		4	1-1	1.000	0-0	.000	0-0	.000	0	0	0	1.7	1	0	0	0	0	2	3.6
at Vanderbilt	1/4/18		7	0-3	.000	0-0	.000	2-2	1.000	0	7	7	2.4	2	0	3	3	1	2	3.4
Totals		0	57	10-21	.476	0-0	.000	7-10	.700	7	12	19	2.4	13	0	8	7	1	27	3.4

Games played: 8 Minutes/game: 7.1 Points/game: 3.4 FG Pct: 47.6 FT Pct: 70.0

Rebounds/game: 2.4 Turnovers/game: 1.0 Steals/game: 0.1 Blocks/game: 0.9

SEASON & CAREER HIGHS

POINTS

Howard (12/19/17) Season: Howard (12/19/17) Career:

REBOUNDS

2X, last at Vanderbilt (1/4/18) Season: Career: 2X, last at Vanderbilt (1/4/18)

ASSISTS

Season: Career:

BLOCKS

at Vanderbilt (1/4/18) Season: Career: at Vanderbilt (1/4/18)

STEALS

at Vanderbilt (1/4/18) Season: at Vanderbilt (1/4/18)

MINUTES

12 2X, last vs. North Florida (12/21/17) Season: Career: 12 2X, last vs. North Florida (12/21/17)

MISCELLANEOUS STATS

DOUBLE-DIGIT POINTS

Career: Season:

DOUBLE-DIGIT REBOUNDS

Season: Career Χ **DOUBLE-DOUBLES**

Career:

20-POINT GAMES

Season: Career:

OVERA	LL C	AREE	R STA	TISTIC	CS																				
					To	tal		3-P	oint		F	ree-Th	row	Re	ebour	nds									
Year	GP	GS	Min	Avg	TFG	TFGA	.Pct	3FG	3FGA	.Pct	FT	FTA	.Pct	Off	Def	Tot	Avg	PF	F0	Ast	T0	Blk	Stl	Pts	Avg
2017-18	8	0	57	7.1	10	21	.476	0	0	.000	7	10	.700	7	12	19	2.4	13	1	0	8	7	1	27	3.4
TOTAL	8	0	57	7.1	10	21	.476	0	0	.000	7	10	.700	7	12	19	2.4	13	1	0	8	7	1	27	3.4

SEC CA	REE	R ST/	ATISTI	CS																					
					Tot	tal		3-P	oint		Fr	ee-Th	row	Re	bound	ds									
Year	GP	GS	Min	Avg	TFG	TFGA	.Pct	3FG	3FGA	.Pct	FT	FTA	.Pct	Off	Def	Tot	Avg	PF	F0	Ast	T0	Blk	Stl	Pts	Avg
2017-18	2	0	11	5.5	1	4	.250	0	0	.000	2	2	1.000	0	7	7	3.5	3	0	0	3	3	1	4	2.0
TOTAL	2	0	11	5.5	1	4	.250	0	0	.000	2	2	1.000	0	7	7	3.5	3	0	0	3	3	1	4	2.0





POINTS

Wright State (12/21/17) Season: Career: 2X, last vs. Utah (2/27/16)

REBOUNDS

Howard (12/19/17) Season: Career: at Boise State (12/3/15)

ASSISTS

3X, last vs. North Fla (12/28/17) Season: 11X, last vs. North Fla (12/28/17) Career:

BLOCKS

Western Carolina (11/21/17) Season: Career: Idaho State (11/16/14)

STEALS

2X, last vs. Tenn Tech (11/27/17) Season: at Hawaii (11/22/15)

MINUTES

13 2X, last vs. Howard (12/19/17) Season: Career: Washington (2/22/15)

MISCELLANEOUS STATS

DOUBLE-DIGIT POINTS

Season: Career: Χ

DOUBLE-DIGIT REBOUNDS

Season: Career Χ

Career:

20-POINT GAMES

DOUBLE-DOUBLES

Season: Career:

#51 BIANCA BLANARU

Center » 6-5 » RS-Junior » Timisoara, Romania/Washington State University

HIGHLIGHTS

- » A native of Timisoara, Romania who played each of the past two seasons at Washington State University
- » Appeared in all 30 games, making 19 starts during her sophomore season at WSU
- » Made 28 appearances during her freshman year with the Cougars
- » Earned Pac-12 All-Academic honorable mention following the 2015-16 season
- » Part of WSU's frontline that set the single-season blocks record, swatting away 22 of the Cougars' 120 total blocked shots during the 2015-16 campaign
- » Her 22 blocked shots during her sophomore season were good for the third-best total on the team
- » Set the Washington State University record for single-game blocked shots by a freshman with five against Idaho State during the 2014-15 season

2017-18 GAME-BY-GAME

#51 BLANARU, Bianca

				ı	1				1				1							
				Tota	al la	3-Point	ers	Free thi	rows		Rebou	nds								
Opponent	Date	gs	min	fg-fga	pct	3fg-fga	pct	ft-fta	pct	off	def	tot	avg	pf	а	t/o	blk	stl	pts	avg
WOFFORD	11/12/17		13	1-3	.333	0-0	.000	0-0	.000	1	2	3	3.0	4	1	2	1	0	2	2.0
at Virginia	11/16/17		7	0-3	.000	0-0	.000	0-0	.000	2	1	3	3.0	2	0	1	1	1	0	1.0
at Mercer	11/19/17		5	0-0	.000	0-0	.000	0-0	.000	0	2	2	2.7	2	0	1	0	0	0	0.7
WESTERN CAROLINA	11/21/17		11	1-4	.250	0-0	.000	0-0	.000	1	3	4	3.0	1	0	0	3	0	2	1.0
at BYU	11/25/17		9	0-2	.000	0-0	.000	1-2	.500	0	1	1	2.6	2	0	0	1	0	1	1.0
TENNESSEE TECH	11/27/17		8	1-3	.333	0-0	.000	0-2	.000	1	0	1	2.3	1	1	0	1	1	2	1.2
FURMAN	11/30/17		9	2-3	.667	0-0	.000	0-0	.000	1	0	1	2.1	5	0	2	0	0	4	1.6
#2 TEXAS	12/3/17		2	0-1	.000	0-0	.000	0-0	.000	1	0	1	2.0	2	0	0	0	0	0	1.4
at N.C. A&T	12/14/17		10	0-1	.000	0-0	.000	0-0	.000	1	2	3	2.1	1	0	0	0	0	0	1.2
GEORGIA TECH	12/17/17		4	0-0	.000	0-0	.000	0-2	.000	0	1	1	2.0	2	0	1	0	0	0	1.1
HOWARD	12/19/17		13	1-2	.500	0-0	.000	0-0	.000	1	4	5	2.3	3	0	2	0	0	2	1.2
WRIGHT STATE	12/21/17		8	2-2	1.000	0-0	.000	1-2	.500	1	1	2	2.3	2	0	1	0	0	5	1.5
NORTH FLORIDA	12/28/17		12	1-2	.500	0-0	.000	0-0	.000	1	0	1	2.2	2	1	1	0	0	2	1.5
#3 MISSISSIPPI STATE	12/31/17		4	1-2	.500	0-0	.000	1-2	.500	2	0	2	2.1	0	0	0	0	0	3	1.6
at Vanderbilt	1/4/18		10	2-2	1.000	0-0	.000	0-0	.000	1	0	1	2.1	1	0	2	1	0	4	1.8
at Kentucky	01/07/18		3	0-0	.000	0-0	.000	0-0	.000	0	0	0	1.9	0	0	0	0	0	0	1.7
Totals		0	128	12-30	.400	0-0	.000	3-10	.300	14	17	31	1.9	30	3	13	8	2	27	1.7

Games played: 16 Minutes/game: 8.0 Points/game: 1.7 FG Pct: 40.0 FT Pct: 30.0

Χ

Rebounds/game: 1.9 Assists/game: 0.2 Turnovers/game: 0.8 Assist/turnover ratio: 0.2 Steals/game: 0.1 Blocks/game: 0.5

OVERA	LL C/	AREE	R STA	TISTIC	CS																				
					To	tal		3-P	oint		Fr	ee-Thi	row	Re	boun	ds									
Year	GP	GS	Min	Avg	TFG	TFGA	.Pct	3FG	3FGA	.Pct	FT	FTA	.Pct	Off	Def	Tot	Avg	PF	F0	Ast	T0	Blk	Stl	Pts	Avg
2014-15*	28	0	169	6.0	7	50	.140	0	0	.000	0	10	.000	13	24	37	1.3	45	1	3	16	9	1	14	0.5
2015-16*	30	19	246	8.2	30	80	.375	0	0	.000	8	19	.421	30	33	63	2.1	49	0	7	48	22	11	68	2.3
2017-18	16	0	128	8.0	12	30	.400	0	0	.000	3	10	.300	14	17	31	1.9	30	1	3	13	8	2	27	1.7
TOTAL	74	19	543	7.3	49	160	.306	0	0	.000	11	39	.282	57	74	131	1.8	124	2	13	77	39	14	109	1.5

^{*} freshman and sophomore seasons at Washington State

SEC CA	REE	R ST	ATISTI	CS																					
					Tot	tal		3-F	Point		Fr	ee-Thi	row	Re	boun	ds									
Year	GP	GS	Min	Avg	TFG	TFGA	.Pct	3FG	3FGA	.Pct	FT	FTA	.Pct	Off	Def	Tot	Avg	PF	F0	Ast	T0	Blk	Stl	Pts	Avg
2017-18	3	0	17	5.7	3	4	.750	0	0	.000	1	2	.500	3	0	3	1.0	1	0	0	2	1	0	7	2.3
TOTAL	3	0	17	5.7	3	4	.750	0	0	.000	1	2	.500	3	0	3	1.0	1	0	0	2	1	0	7	2.3







2017-18 Georgia Basketball Georgia Combined Team Statistics (as of Jan 09, 2018) All games



RECORD:	OVERALL	HOME	AWAY	NEUTRAL
ALL GAMES	14-2	8-2	6-0	0-0
CONFERENCE	2-1	0-1	2-0	0-0
NON-CONFERENCE	12-1	8-1	4-0	0-0

					Total		3-Poi	nt	F-Thro	W		Rebou	ınds									
##	Player	gp-gs	min	avg	fg-fga	fg%	3fg-fga	3fg%	ft-fta	ft%	off	def	tot	avg	pf	dq	а	to	blk	stl	pts	avg
04	ROBINSON, Caliya	16-16	378	23.6	83-160	.519	9-28	.321	21-34	.618	29	82	111	6.9	37	1	33	34	51	30	196	12.3
33	ENGRAM, Mackenzie	16-16	441	27.6	79-174	.454	13-33	.394	19-28	.679	34	67	101	6.3	32	0	23	27	21	18	190	11.9
23	MORRISON, Que	16-16	424	26.5	47-121	.388	13-48	.271	35-50	.700	27	49	76	4.8	26	0	40	27	3	17	142	8.9
00	COLE, Taja	16-16	394	24.6	48-103	.466	10-25	.400	18-36	.500	11	30	41	2.6	23	0	76	35	0	16	124	7.8
03	PAUL, Stephanie	16-0	273	17.1	44-85	.518	2-6	.333	20-30	.667	35	43	78	4.9	40	0	8	25	6	11	110	6.9
02	CONNALLY, Gabby	16-0	286	17.9	35-87	.402	16-42	.381	23-28	.821	4	25	29	1.8	27	0	35	29	3	19	109	6.8
11	CALDWELL, Maya	16-0	248	15.5	39-80	.488	15-28	.536	7-11	.636	19	24	43	2.7	12	0	14	15	0	7	100	6.3
12	CLARK, Haley	16-16	322	20.1	27-62	.435	0-1	.000	14-25	.560	19	19	38	2.4	32	0	30	19	1	10	68	4.3
24	COSTA, Simone	16-0	219	13.7	18-57	.316	8-26	.308	14-17	.824	6	20	26	1.6	20	0	14	17	2	12	58	3.6
44	BATES, Malury	8-0	57	7.1	10-21	.476	0-0	.000	7-10	.700	7	12	19	2.4	13	1	0	8	7	1	27	3.4
51	BLANARU, Bianca	16-0	128	8.0	12-30	.400	0-0	.000	3-10	.300	14	17	31	1.9	30	1	3	13	8	2	27	1.7
25	HENDERSON, Ari	7-0	30	4.3	2-13	.154	0-6	.000	0-0	.000	4	3	7	1.0	1	0	1	3	0	0	4	0.6
	Team										25	37	62					5				
	Total	16	3200		444-993	.447	86-243	.354	181-279	.649	234	428	662	41.4	293	3	277	257	102	143	1155	72.2
	Opponents	16	3200		317-912	.348	76-227	.335	198-290	.683	206	355	561	35.1	275	-	175	303	34	119	908	56.8

TEAM STATISTICS	UGA	OPP
SCORING	1155	908
Points per game	72.2	56.8
Scoring margin	+15.4	-
FIELD GOALS-ATT	444-993	317-912
Field goal pct	.447	.348
3 POINT FG-ATT	86-243	76-227
3-point FG pct	.354	.335
3-pt FG made per game	5.4	4.8
FREE THROWS-ATT	181-279	198-290
Free throw pct	.649	.683
F-Throws made per game	11.3	12.4
REBOUNDS	662	561
Rebounds per game	41.4	35.1
Rebounding margin	+6.3	-
ASSISTS	277	175
Assists per game	17.3	10.9
TURNOVERS	257	303
Turnovers per game	16.1	18.9
Turnover margin	+2.9	-
Assist/turnover ratio	1.1	0.6
STEALS	143	119
Steals per game	8.9	7.4
BLOCKS	102	34
Blocks per game	6.4	2.1
ATTENDANCE	31992	15186
Home games-Avg/Game	10-3199	6-2531
Neutral site-Avg/Game	-	0-0

Score by Periods	1st	2nd	3rd	4th	Totals
Georgia	255	285	303	312	1155
Opponents	206	208	230	264	908

	Date	Opponent		Score	Att.
	11/12/17	WOFFORD	W	95-56	3292
	11/16/17	at Virginia	W	64-61	3170
	11/19/17	at Mercer	W	72-54	2731
	11/21/17	WESTERN CAROLINA	W	76-50	2194
	11/25/17	at BYU	W	79-63	900
	11/27/17	TENNESSEE TECH	W	56-48	2115
	11/30/17	FURMAN	W	79-44	2084
	12/3/17	#2 TEXAS	L	53-81	3390
	12/14/17	at N.C. A&T	W	73-63	450
	12/17/17	GEORGIA TECH	W	60-53	4290
	12/19/17	HOWARD	W	87-47	6942
	12/21/17	WRIGHT STATE	W	87-71	2137
	12/28/17	NORTH FLORIDA	W	75-37	2614
*	12/31/17	#3 MISSISSIPPI STATE	L	62-86	2934
*	1/4/18	at Vanderbilt	W	81-52	2153
*	01/07/18	at Kentucky	W	56-42	5782

^{* -} Conference game





2017-18 Georgia Basketball Georgia Combined Team Statistics (as of Jan 09, 2018) Conference games only



RECORD:	OVERALL	HOME	AWAY	NEUTRAL
ALL GAMES	2-1	0-1	2-0	0-0
CONFERENCE	2-1	0-1	2-0	0-0
NON-CONFERENCE	0-0	0-0	0-0	0-0

					Tota	l	3-Poi	nt	F-Thr	ow	ı	Rebou	nds									
##	Player	gp-gs	min	avg	fg-fga	fg%	3fg-fga	3fg%	ft-fta	ft%	off	def	tot	avg	pf	dq	а	to	blk	stl	pts	avg
04	ROBINSON, Caliya	3-3	65	21.7	17-36	.472	2-8	.250	5-5	1.000	8	17	25	8.3	10	1	3	8	15	6	41	13.7
33	ENGRAM, Mackenzie	3-3	83	27.7	12-33	.364	1-4	.250	3-6	.500	4	15	19	6.3	9	0	1	4	6	2	28	9.3
23	MORRISON, Que	3-3	89	29.7	7-21	.333	2-9	.222	9-12	.750	8	10	18	6.0	3	0	6	6	0	2	25	8.3
03	PAUL, Stephanie	3-0	63	21.0	11-16	.688	1-1	1.000	1-2	.500	3	6	9	3.0	12	0	2	9	2	3	24	8.0
02	CONNALLY, Gabby	3-0	58	19.3	7-17	.412	3-7	.429	5-6	.833	3	2	5	1.7	6	0	2	6	0	3	22	7.3
12	CLARK, Haley	3-3	61	20.3	6-14	.429	0-0	.000	4-4	1.000	4	5	9	3.0	3	0	4	4	0	2	16	5.3
00	COLE, Taja	3-3	76	25.3	6-15	.400	0-1	.000	2-4	.500	3	4	7	2.3	4	0	13	8	0	2	14	4.7
24	COSTA, Simone	3-0	42	14.0	3-9	.333	1-5	.200	6-6	1.000	3	5	8	2.7	5	0	4	4	1	3	13	4.3
51	BLANARU, Bianca	3-0	17	5.7	3-4	.750	0-0	.000	1-2	.500	3	0	3	1.0	1	0	0	2	1	0	7	2.3
44	BATES, Malury	2-0	11	5.5	1-4	.250	0-0	.000	2-2	1.000	0	7	7	3.5	3	0	0	3	3	1	4	2.0
11	CALDWELL, Maya	3-0	33	11.0	2-9	.222	1-3	.333	0-0	.000	0	3	3	1.0	2	0	1	2	0	2	5	1.7
25	HENDERSON, Ari	1-0	2	2.0	0-0	.000	0-0	.000	0-0	.000	0	1	1	1.0	0	0	0	0	0	0	0	0.0
	Team										4	4	8					1				
	Total	3	600		75-178	.421	11-38	.289	38-49	.776	43	79	122	40.7	58	1	36	57	28	26	199	66.3
	Opponents	3	600		62-172	.360	16-51	.314	40-59	.678	40	61	101	33.7	52	-	34	56	9	26	180	60.0

TEAM STATISTICS	UGA	OPP
SCORING	199	180
Points per game	66.3	60.0
Scoring margin	+6.3	-
FIELD GOALS-ATT	75-178	62-172
Field goal pct	.421	.360
3 POINT FG-ATT	11-38	16-51
3-point FG pct	.289	.314
3-pt FG made per game	3.7	5.3
FREE THROWS-ATT	38-49	40-59
Free throw pct	.776	.678
F-Throws made per game	12.7	13.3
REBOUNDS	122	101
Rebounds per game	40.7	33.7
Rebounding margin	+7.0	-
ASSISTS	36	34
Assists per game	12.0	11.3
TURNOVERS	57	56
Turnovers per game	19.0	18.7
Turnover margin	-0.3	-
Assist/turnover ratio	0.6	0.6
STEALS	26	26
Steals per game	8.7	8.7
BLOCKS	28	9
Blocks per game	9.3	3.0
ATTENDANCE	2934	7935
Home games-Avg/Game	1-2934	2-3968
Neutral site-Avg/Game	-	0-0

Score by Periods	1st	2nd	3rd	4th	Totals
Georgia	51	43	41	64	199
Opponents	35	51	49	45	180

_	Date	Opponent		Score	Att.
*	12/31/17	#3 MISSISSIPPI STATE	L	62-86	2934
*	1/4/18	at Vanderbilt	W	81-52	2153
*	01/07/18	at Kentucky	W	56-42	5782

^{* -} Conference game





2017-18 Georgia Basketball Georgia Team Game-by-Game Comparison (as of Jan 09, 2018) All games



Opponent	1st	2nd	Score	Mar	Total FG	FG Pct	3-Pointers	3FG Pct	Free Throws	FT Pct	Reboi	ınds	Assist	T/Over	Block	Steal	Fouls
WOFFORD	38/31	57/25	95-56	+39	37-76/18-59	.487/.305	8-20/2-9	.400/.222	13-24/18-28	.542/.643	51/38	+13	25/6	15/21	6/0	10/4	25/18
Virginia	29/28	35/33	64-61	+3	26-68/21-52	.382/.404	5-21/6-13	.238/.462	7-8/13-20	.875/.650	40/35	+5	17/12	15/21	5/3	11/8	20/13
Mercer	32/24	40/30	72-54	+18	27-51/20-57	.529/.351	5-15/3-11	.333/.273	13-22/11-12	.591/.917	36/26	+10	22/13	16/12	6/1	2/7	20/22
WESTERN CAROLINA	43/23	33/27	76-50	+26	30-70/17-49	.429/.347	5-20/6-15	.250/.400	11-19/10-15	.579/.667	50/30	+20	20/12	15/22	9/2	15/9	16/14
BYU	36/22	43/41	79-63	+16	31-61/20-57	.508/.351	8-14/6-15	.571/.400	9-16/17-23	.563/.739	32/42	(10)	23/12	11/21	4/3	8/7	22/20
TENNESSEE TECH	25/20	31/28	56-48	+8	22-60/18-54	.367/.333	2-11/1-6	.182/.167	10-23/11-17	.435/.647	40/45	(5)	13/12	16/26	9/3	15/10	17/23
FURMAN	40/13	39/31	79-44	+35	27-63/12-44	.429/.273	7-15/2-10	.467/.200	18-21/18-29	.857/.621	39/33	+6	17/3	19/27	4/1	13/7	24/16
#2 TEXAS	27/46	26/35	53-81	(28)	22-64/30-69	.344/.435	3-17/6-13	.176/.462	6-8/15-20	.750/.750	38/47	(9)	9/14	17/12	6/5	4/10	21/19
N.C. A&T	31/30	42/33	73-63	+10	24-55/24-70	.436/.343	4-11/8-27	.364/.296	21-26/7-12	.808/.583	44/37	+7	11/18	18/11	7/1	4/3	15/21
GEORGIA TECH	26/29	34/24	60-53	+7	25-53/19-64	.472/.297	2-9/3-9	.222/.333	8-15/12-14	.533/.857	34/41	(7)	16/8	14/15	5/5	5/6	12/19
HOWARD	43/21	44/26	87-47	+40	35-68/15-52	.515/.288	9-15/5-14	.600/.357	8-16/12-20	.500/.600	51/26	+25	23/5	13/20	4/0	9/6	17/12
WRIGHT STATE	41/31	46/40	87-71	+16	33-60/26-63	.550/.413	9-17/9-23	.529/.391	12-19/10-15	.632/.667	39/31	+8	23/15	18/17	5/0	7/9	12/14
NORTH FLORIDA	35/10	40/27	75-37	+38	30-66/15-50	.455/.300	8-20/3-11	.400/.273	7-13/4-6	.538/.667	46/29	+17	22/11	13/22	4/1	14/7	14/12
#3 MISSISSIPPI STATE	27/37	35/49	62-86	(24)	27-56/32-65	.482/.492	3-8/11-29	.375/.379	5-10/11-18	.500/.611	35/33	+2	14/19	20/10	8/1	6/9	17/11
Vanderbilt	41/25	40/27	81-52	+29	33-68/19-53	.485/.358	4-15/2-8	.267/.250	11-13/12-18	.846/.667	41/31	+10	13/9	19/28	7/3	11/9	19/19
Kentucky	26/24	30/18	56-42	+14	15-54/11-54	.278/.204	4-15/3-14	.267/.214	22-26/17-23	.846/.739	46/37	+9	9/6	18/18	13/5	9/8	22/22

Note: Game totals are displayed in the format TEAM/OPPONENT for each category $\,$



TAJA COLE 5-7 • R-So. • Guard Richmond, Va.



GABBY CONNALLY 5-6 • Fr. • Guard San Antonio, Texas



STEPHANIE PAUL 6-1 • So. • G/F Naples, Fla.



CALIYA ROBINSON 6-3 • Jr. • Forward Marietta, Ga.



MAYA CALDWELL 11 5-11 • Fr. • G Charlotte, N.C.



HALEY CLARK 12 5-9 • Sr. • Guard Orlando, Fla.



JENNA STAITI 6-6 • So. • Center Cumming, Ga.



QUE MORRISON 23 5-6 • Fr. • Guard Riverdale, Ga.



SIMONE COSTA 5-10 • Sr. • Guard Lisbon, Portugal

24



ARI HENDERSON 5-7 • So. • Guard Chamblee, Ga.



MACKENZIE ENGRAM 6-2 • Sr. • Forward Powder Springs, Ga.



MALURY BATES 44 6-3 • Fr. • Forward Roanoke, Va.



BIANCA BLANARU 51 6-5 • R-Jr. • Center Timisoara, Romania



JONI TAYLOR Head Coach



KAREN LANGE Associate Head Coach



ROBERT MOSLEY Assistant Coach



CHELSEA NEWTON Assistant Coach



MEREDITH MITCHELL Director of Operations



JON BOLLIER Director of Player Personnel



CELINA RODRIGO Graduate Assistant

