	AN	ISAS RAZORE	BACKS
MBB SID: Mike Cawood EMAIL: <u>tmcawood@uark.e</u>	<u>du</u>	ARKANSAS RAZORBACKS 2021-22 SEASON IN REVI NCAA ELITE 8 • FINAL NATIONAL RANKING: #8 COACHES / #17 /	
CELL: 479-236-2090	2	@RazorbackMBB	www.ArkansasRazorbacks.com
ARK RANK OPPONENT Date Day AP/COACH Rank AP/Coach Television	Time (CT)/ Result		QUICK HITS/LOOKING FORWARD:
Nov. 9 Tues   #16/15   MERCER SECN+	W 74 61	RAZORBACKS	Arkansas reached the NCAA Elite 8 for
Nov. 13 Sat   #16/15   GARDNER-WEBB SECN+	W 86 69	OVERALL 28-9 Eric Musselman (San Diego '87)	the second straight year. • Arkansas became the first school to beat
Nov. 17 Wed   #16/15   NORTHERN IOWA SECN+	W 93 80	SEC 13-5 at UA: 73-28 (3rd) Collegiate: 183-62 (7th)	the AP #1 team in the regular season and AP #1 in the NCAA Tournament.
Nov. 22 Mon  #13/12  vs. Kansas State + <u>ESPNEWS</u>	W 72 64	2021-22 Highlights	Arkansas led the NCAA in both free
Nov. 23 Tues   #13/12   vs. Cincinnati + <u>ESPN2</u>	<u>W 73 67</u>	Was 28-9 overall     Mon at least 28 games for sixth time in school history and the most wins	throws made and free throw attempts. • Arkansas led the NCAA in total attendance.
Nov. 28 Sun   #13/12   Penn SEC Networl	<u>W 76 60</u>	since 1994-95 (32-7).	<ul> <li>In the record book</li> <li>FT Made - All: 633 (3rd) - SEC: 301 (4th)</li> </ul>
Dec. 1 Wed  #10/9  CENTRAL ARKANSAS SECN Plus	<u>W 97 60</u>	^ Won at least 25 games for the second straight year and the 15th time in	FT Att - All: 833 (9th) - SEC: 401 (4th)
Dec. 4 Sat   #10/9 LITTLE ROCK SEC Network	<u>W 93 78</u>	school history. ^ 53 wins over the last two seasons is most wins in back-to-back years since	FT Pct - All: .760 (3rd) - SEC: .751 (3rd) Rebs - All: 1,399 (4th) - SEC: 682 (1st)
Dec. 7 Tues   #12/10   CHARLOTTE SEC Network	<u>W 86 66</u>	the Razorbacks won 63 in the 1993-94 and 1994-95 seasons.	After going 1-5 at one point, Arkansas won 18 pf its final 22 games, including
Dec. 11 Sat   #12/10   vs. RV/RV Oklahoma @ <u>ESPN2</u>	<u>L 66 88</u>	^ 73 wins in the three-year Eric Musselman era is the best start to a Razorback coaching tenure by 11 wins (Eddie Sutton won 62 games in his	nine start to start the stretch.
Dec. 18 Sat   #24/19   vs. HOFSTRA &	<u>L 81 89</u>	first three seasons.	• JD Notae became the 33rd All-American in school history, earning a total of seven
Dec. 21 Tues   RV/RV   ELON SEC Network		Was 13-5 in the SEC     Won 13 SEC games in back-to-back seasons.	honors in 2021-22, including four 3rd team selections He additionally became the
Dec. 29 Wed  -//v   at Mississippi State * SEC Network		^ Won at least 13 SEC games for the sixth time with the school record being	second Hog to be named USBWA District Player of the Year.
Jan. 4 Tues  -//v   VANDERBILT * SEC Network		14 SEC wins. ^ Arkansas finished fourth in the SEC regular season (although the Hogs	Jaylin Williams was named to Seth Davis'
Jan. 8 Sat  -//v  at Texas A&M * SEC Network		had a chance to win the SEC title on the final day of the season).	All-Glue team and the CollegeInsider Defensive All-American team.
Jan. 12 Wed MISSOURI * SEC Network		<ul> <li>Arkansas earned a double bye at back-to-back SEC Tournaments for the first time since it was instituted (2013).</li> </ul>	<ul> <li>JD Notae (consensus 1st team) and Jaylin Williams (1st coaches/2nd media) were</li> </ul>
Jan. 15 Sat at #12/12 LSU * <u>ESPN2</u>	<u>W 65 58</u>	• Reached the Elite 8 for the second straight year	named All-SEC. Williams added SEC All-
Jan. 18 Tues SOUTH CAROLINA * SEC Network		Arkansas and Houston were the only two schools to reach the Elite 8 in each of the last two years.	Defensive team honors.
	<u>W ot 76 73</u>	^ It was the 11th Elite 8 appearance, and the Hogs make their 13th Sweet 16.	Much To Early Preseason Poll
Jan. 26 Wed at Ole Miss * SEC Network		It was the first time Arkansas made back-to-back Sweet 16 appearances since earning three straight in 1994 (national champion), 1995 (national	Moments after the 2021-22 season was
Jan. 29 Sat WEST VIRGINIA % ESPN2	<u>W 77 68</u>	runner-up) and 1996 (Sweet 16).	completed, the national publications picked Arkansas among their favorites
Feb. 2 Wed   RV/RV   at Georgia * ESPNU	<u>W 99 73</u>	^ Arkansas' six wins in the NCAA Tournament over the past two seasons were more NCAA wins than the program had experienced in the previous 23	for the 2022-23 season. #1 ESPN.com (Jeff Borzello)
Feb. 5 Sat   RV/RV   MISSISSIPPI STATE * SEC Network		seasons (5 dating back to 1998).	#1 Stadium.com (Jeff Goodman) #1 SI.com (Kevin Sweeney)
Feb. 8 Tues   RV/RV   #1/2 AUBURN * ESPN2	<u>W OT 76 73</u>	• Was ranked 8th in the final coaches poll ^ It marked the second straight year the Razorbacks finished the year	#1 247Sports.com (Kevin Flaherty)
Feb. 12 Sat  RV/RV  at RV/RV Alabama * SEC Network		ranked among the top 10, finishing 6th in 2020-21.	#2 NCAA.com (Andy Katz) #2 BustingBrackets.com (Tristan Freeman)
Feb. 15         Tues         #23/24         at Missouri *         SEC Networl           Feb. 19         Sat         #23/24         #16/13 TENNESSEE *         ESPN		<ul> <li>^ Since 1996, Arkansas has only finished in the coaches poll top 25 six times.</li> <li>^ The last time Arkansas had back-to-back top 10 finishes in the coaches</li> </ul>	#3 TheAthletic.com (Seth Davis)
	W 58 48	poll was 1994 (#1) and 1995 (#2). (Arkansas finished among the coaches top	#5 CollegeHoopsToday.com (Jon Rothstein) #6 CSBSports.com (Gary Parrish)
Feb. 22         Tues         #18/18         at Florida *         ESPN2           Feb. 24         Sate         #18/18         #1/2 (NENTLICKY *         CDC	<u>W 82 74</u>	10 in six straight years (#4 in 1990; #5 in 1991; #10 in 1992; #10 in 1993; #1 in	#6 Sporting News (Mike DeCourcy) #7 USA Today (Scott Gleeson)
Feb. 26 Sat         ##/#         #6/3 KENTUCKY *         CBS           Mar. 2         Wed         ##14/15         RV/- LSU *         ESPN2	<u>W 75 73</u> W 77 76	NOTE: The final AP poll is conducted prior to the NCAA Tournament and Arkansas	
Mar. 5 Sat   #14/15   #13/13 at Tennessee * ESPN	<u>L 74 78</u>	was ranked 17th in 2021-22 final poll.	• The field for the 39th annual Maui Jim
Mar. 11 Fri   #15/16   vs (#5 seed) LSU (Quarter) ^ ESPN	W 79 67	Arkansas defeated #1 twice; Makes History • Arkansas made NCAA history with its two wins over the AP #1 teams.	Maui Invitational includes ARKANSAS,
Mar. 12 Sat  #15/16  vs (#8 seed) Texas A&M (Semi) ^ ESPN	L 64 82	- Defeated AP #1 Auburn 76-73 (ot) on Feb. 8 before a record crowd	Arizona, Cincinnati, Creighton, Louisville, Ohio State, San Diego State and Texas
	<u>W 75 71</u>	(and TV audience) in Bud Walton Arena	Tech. • The event is Nov. 21-23, 2022, and returns
Mar. 19 Sat   #17/18   vs (#12 seed) New Mexico State ! TNT	W 53 48	<ul> <li>Defeated AP #1 and NCAA tournament overall #1 seed Gonzaga in the Sweet 16</li> </ul>	to the historic Lahaina Civic Center on
Mar. 24-26   #17/18   vs #1/1 (#11 seed) Gonzaga ~ CBS	W 74 68	^ Arkansas became the first team to ever beat an AP #1 team in the regular	the island of Maui. • This will be Arkansas' fourth appearance
Mar. 26 Sat   #17/18   vs #9/10 (#2 seed) Duke ~ TBS	L 69 78	season (Auburn) and defeat the AP #1 in the NCAA Tournament (Gonzaga). ^ Also, no men's college basketball team had beaten two different No. 1	in at the Maui Invitational.
<ul> <li>SEC game    + Hall of Fame Classic (Kansas City, Mo T-Mobile Center)    @ - Tulsa, 0.</li> <li>A - North Little Rock (Simmons Bank Arena)    % = SEC-Big 12 Challenge</li> <li>- SEC Tournament (Tampa, Fla Amalie Arena)    1. NCAA Ist &amp; 2nd Rds (Buffalo, NX NCAA West Regional Can Transco, Calit Chase Center)</li> </ul>	la. (BOK Center)	teams from the AP poll in the same season since 1992-93 when Georgia Tech beat Duke and North Carolina in the same season. (Both regular-season games.)	• ALL-AMERICAN • 7 Honors including 3rd the by AP • Sporting Hews & Field of 68
Won the Hall of Fame Classic defeating (77-	West Virginia 68) in the 12 Challenge	<ul> <li>Arkansas became the 16th #4 seed to defeat a #1 seed in the Sweet 16 and the first since Michigan State beat Virginia in 2014 (NCAA)</li> <li>The two wins vs #1 this season gives Arkansas a 3-11 record all-time when playing the top-ranked team in the nation</li> <li>Arkansas claimed its first win ever versus a #1 seed in the NCAA Tourney.</li> </ul>	USBWA DISTRICT POY     USBWA DISTRICT     USBWA DISTRICT
		At the NCAA Tournament	- Seth Davis/The Athletic - Def. All-American

## At the NCAA Tournament

Reached the Elite 8 for the second

straight year. Joined Houston as the

only teams to play in both the 2021 and

2022 Elite 8.

/////4

- Arkansas earned its 35th NCAA bid and 2nd straight.
  Arkansas made its 11th NCAA Elite appearance and second straight.
- A IKANSAS INGUE ILS INTERVALA LITE Appearance and second straight.
   It was the first time Arkansas has made consecutive Elite 8 berths since winning the national title in 1994 and finishing runner-up in 1995.



 1994 NCAA CHAMPION
 3 NAISMITH HALL OF FAMERS
 6 FINAL 6 FOURS
 11 ELITE EIGHTS
 13 SWEET SIXTEENS
 33 ALL AMERICANS
 35 BERTHS
 40 DRAFT PICKS
 1995 NCAA RUNNER-UP

# THE DATADDACKC

No.NamePos.Yr.Ht.OStanley UmudeUh-Moo-dayGGr.Sr.6-6	5 210	Hometown San Antonio, Texas	High School / Previous School Warren HS / South Dakota	Span		Vertical	Vertical
		San Antonio, Texas	Warron HS / South Dakota	<1 10II			
	100		Wallell IIS / Soulli Dakola	6' 10"	8' 6''	35"	42"
1 JD Notae No-Tay G 🏶 Sr. 6-2	190	Covington, Ga.	Newton HS / Jacksonville	6' 6.5"	8' 0''	33"	42"
2 Khalen "KK" Robinson Kay-lin G 🏶 So. 6-0	) 180	Little Rock, Ark.	Oak Hill (Va.) Academy	6' 7"	8' 0"	31"	37"
3 Trey Wade F Gr.Sr. 6-6	5 225	Marietta, Ga.	South Cobb HS / Wichita State	6' 11"	8' 7"	31.5"	38"
4 Davonte "Devo" Davis 🛛 🛛 🕏 So. 6-4	4 185	Jacksonville, Ark.	Jacksonville HS	6' 7"	8' 3"	30	35"
5 Au'Diese Toney Awe-Deece G * Sr. 6-6	5 205	Huntsville, Ala.	Trinity Christian (N.C.) Academy / Pittsburgh	6' 8"	8' 5"	34.5"	40.5"
10 Jaylin Williams 🛛 🛛 🕈 🕏 So. 6-10	0 240	Fort Smith, Ark.	Fort Smith Northside HS	7' 1.5"	9' 0"	26"	35"
11 Chris Lykes "Likes" G Gr.Sr. 5-7	7 160	Mitchellville, Md.	Gonzaga College (D.C.) HS / Miami	5' 11''	7' 1"	34"	45"
13 Chance Moore G Fr. 6-5	5 190	Brookhaven, Ga.	McEachern HS	6' 9"	8' 8.5"	29"	37"
14 Jaxson Robinson G 🏾 🕏 So. 6-6	5 190	Ada, Okla.	Ada HS / Texas A&M	<b>7' 0''</b>	8' 7"	30"	33.5"
20 Kamani Johnson Kuh-ma-Nee F R-Jr. 6-7	7 230	Brooklyn, N.Y.	Holy Spirit (Ga.) Prep School / Little Rock	6' 10"	8' 9"	29"	35"
21 Cade Arbogast Are-Bo-gast G So. 6-3	3 170	Concord, Calif.	De La Salle HS / Lane (Ore.) CC	6' 3"	8' 0"	26"	31"
23 Connor Vanover F 🔹 Jr. 7-3	3 225	Little Rock, Ark.	Findlay (Nev.) Prep / California	7' 5.5"	9' 10"	21"	24.5"
45 Lawson Blake F Fr. 6-10	0 225	Fayetteville, Ark.	Fayetteville HS / Link Year Prep (Mo.)	6' 6"	8' 7"	31.5"	38"

#### \* - WILL BE GRANTED AN EXTRA YEAR OF ELIGIBILITY BY THE NCAA DUE TO COVID in 2020-21

Head Coach: Eric Musselman (San Diego, 1987)

Assistant Coach: Clay Moser (Wisconsin-La Crosse, 1987) Assistant Coach: Gus Argenal (UC Davis, 2004) • pronounced Are-GIN-nall Assistant Coach: Keith Smart (Indiana, 1995)

Director of Operations: Anthony Ruta (Arizona State, 2012) • pronounced ROO-tah Director of Recruiting/Asst. Dir. of Operations: Michael Musselman (San Diego, 2018) Head Athletic Trainer: Matt Townsend (Idaho, 2017)

Sam Little (Texas, 2020) • Ty McHone (Charlotte, 2019) • Trey Smith (Findlay, 2020) • Camden Taylor (North Carolina A&T, 2019)

0 • Stanley UMUDE

South Dakota '21 • General Studies



**1 • JD NOTAE Recreation and Sport Management** 



**Recreation and Sport Management** 



Graduate Assistants: Caleb Cline (South Dakota, 2020) • Raheem Martin (Greensboro College, 2016) • Jake Alburtus (Western Michigan, 2020 • Markus Black (Florida A&M, 2010)

3 • Trey WADE Wichita State '21 • General Studies Master's in Adult & Lifelong Learning



Director of Scouting and Analytics: Hays Myers (LSU, 2016)

Director of Internal Operations: Riley Hall (Arkansas, 2016)

Recruiting Coordinator: Ronnie Brewer Jr. (Arkansas, 2015) Asst. Director for Basketball Operations: Jon Blake (Arkansas, 2015)

Head Strength Coach: Dave Richardson (Louisiana-Monroe, 1989)

Director of Player Development: Mike Ekanem (Texas Lutheran, 2005) • pronounced EE-con-EM

4 • Davonte "Devo" DAVIS **Recreation and Sport Management** 



Communications

Communications

10 • Jaylin WILLIAMS **Recreation and Sport Management** 



11 • Chris LYKES Miami '21 • Sport Admin/Marketing 2nd Undergrad: Arts & Sciences



**Recreation and Sport Management** 



14 • Jaxson ROBINSON Arts and Sciences



20 • Kamani JOHNSON Communications



Communications





45 • Lawson BLAKE **Exercise Science** 

l	ABOUT ARKANSAS
	LocationFayetteville, Ark.
	Enrollment
	Founded
l	Colors Cardinal (PMS 201) and White
	NicknameRazorbacks
	ConferenceSoutheastern (SEC)
1	System PresidentDr. Donald R. Bobbitt (Arkansas, 1980)
	Interim Chancellor Dr. Charles F. Robinson (Houston, 1987)
	Vice Chancellor / ADHunter Yurachek (Guilford, 1990)
	Faculty Representative Gerald Jordan (Arkansas, 1970)
	Deputy AD/MBB Admin Clayton Hamilton (Arkansas, 1994)
	Arena (Capacity)Bud Walton Arena (19,200)
I	

#### HISTORY ...1923-24 First Year of Basketball. Seasons .. .99th Head Coaches.... .....13 Overall Conference Championships . ...24 (2 SEC, 22 SWC) NCAA Tournament Record / App. ..... NIT Record / App... 6-5/4 SEC Tournament Record ... .... 29-28





**Eric MUSSELMAN** Head Coach



**Clay MOSER** 

Assistant Coach

Hays MYERS Michael MUSSELMAN Director of Scouting & Analytics Dir. of Recruiting/Asst. Dir. Ops





**Riley HALL Director of Internal Operations** 



**MIke EKANEM** Dir. of Player Development



**Ronnie BREWER Jr. Recruiting Coordinator** 



**Anthony RUTA** 







- ^ LAST YEAR: Arkansas advanced to the NCAA Elite 8 before falling to eventual national champion Baylor.
- The Razorbacks own a 48-33 all-time record in NCAA action.
- This was the sixth time in program history Arkansas has earned a No. 4 seed and the 13th time to be among the top-4 seeds since the NCAA began its current seeding process for the 1979 championship.
- ^ The previous #4 seeds came in 1999, 1993, 1990, 1983 and 1982.
- Arkansas is 18-8 in 1st Rd games, 11-10 in the 2nd Rd, 8-5 in Sweet 16 games and 6-5 in 8 games.

#### Most Wins Among SEC Since Muss Arrival

· Since Eric Musselman's arrival, Arkansas leads the SEC in overall wins (72) and overall home wins (47) while ranking second in SEC home wins (21) and third in SEC regular-season only wins (33). Totals are thru 2021-22 season.

OVERALL	WINS	SEC ONLY	WINS	OVERALL	HOME WINS	SEC HOM	E WINS
ARK	73	UK	37	ARK	47	LSU	22
AUB	66	AUB	34	LSU	41	ARK	21
LSU	62	ARK	33	AUB	40	UK	21
TENN	62	BAMA	33	TENN	40	AUB	21
BAMA	61	TENN	33	UK	39	BAMA	20
UK	60	LSU	32	MS ST	37	TENN	20
MS ST	56	FLA	29	BAMA	35	MS ST	18
FLA	54	MS ST	27	TX A&M	33	FLA	17

## Hogs vs Auburn & Kentucky, 2 Most Watched MBB Games; Lots of Eyes in NCAA

- A Bud Walton Arena record crowd of 20,327 was on hand to witness the Razorbacks defeat #1 Auburn. Three weeks later, a capacity crowd of 19,200 saw the Hogs take down #6 Kentucky.
- According to ESPN, the Arkansas-Auburn contest was the most-viewed, regular-season men's college basketball game on ESPN2 since December 2018. The audience peaked at 1.96 million during overtime.
- · According to ShowBuzzDaily.com, the Arkansas-Kentucky game on CBS was the fourth-most viewed sporting event on Saturday (Feb. 26) - tops in college hoops - with 2.4 million viewers.

#### •IN THE NCAA TOURNAMENT:

^ The Duke-Arkansas pulled a 5.2 and 10.34 million on TBS

- ^ It ranks as the third-most watched Elite Eight game ever on cable
- Overall, the Hogs played in 2 of the 6 most-viewed primetime programs during the second weekend of the Tournament (Nielsen) 10.34 million 2. Arkansas-Duke TBS
- 6. Arkansas-Gonzaga CBS

#### Hogs Led NCAA in Attendance for 2nd Straight Year

361.412

19,022

8.16 million

 Thanks to a record crowd of 20,327 for Arkansas' upset over #1 Auburn, the Razorbacks led the NCAA in attendance for the second straight year.

**#1 NCAA-Best Total** #3 in NCAA for avg./game

19 total game, including 14,685 at North Little Rock's Simmons Bank Arena Arkansas' 18-game average at Bud Walton Arena alone was 19,263 In a COVID restricted year last season, Arkansas led the NCAA in both total home attendance (72,822) and home average (4,284).

#### Arkansas vs Top 25; QUAD1

• Arkansas was 5-2 versus top 25 teams with six of those games coming over the last 14 games. AP top 25 wins included:

- road win at #12 LSU
- home win over #1 Auburn
- home win over #16 Tennessee
- home win over #6 Kentucky
- NCAA Sweet 17 win over #1 Gonzaga
- ^ Losses were at #11 Tennessee and vs #9 Duke in the Elite 8.
- · Including the NCAA Tournament, Arkansas was 8-7 versus NCAA QUAD1 opponents, including an 8-4 mark in its final 12 QUAD1 games. • For the season, Arkansas was: 8-7 vs QUAD1 • 8-1 vs QUAD2 • 5-1 vs QUAD3 • 7-0 vs QUAD4
- Despite its late-season success AND reaching the NCAA Elite 8, Arkansas feel fro 20th to 21st in the final NCAA NET.

#### **Tough Final Stretch**

 The Razorbacks played arguably the toughest schedule in the country to close the season (in fact, it was THE TOUGHEST RATED for the final five regular-season games according to ESPN BPI).

- Through the SEC Tournament, nine of Arkansas' final 10 opponents ended the year as NCAA QUAD 1 opponents. ^ The Hogs posted a 6-3 record vs those QUAD 1 opponents including wins:
  - vs then AP #1/final NCAA NET #13 Auburn
  - vs final NCAA NET #7 Tennessee
  - vs final NCAA NET #9 Kentucky
  - two wins over final NCAA NET #20 LSU (one at home and one in the SEC Tournament guarterfinal).
  - road win at final NCAA NET #61 Florida

#### **^ IN THE NCAA TOURNAMENT**

- Arkansas defeated Vermont, who had won eight straight and 22 of 23 with its lone loss coming in overtime (75-74) - Arkansas defeated New Mexico State, the WAC Regular Season and Tournament champions
- Arkansas defeated the #1 overall seed Gonzaga

#### Ranked vs Ranked

- OVERALL, a ranked Arkansas team has played a ranked opponent 95 times
- ^ Arkansas is 45-49 all-time when ranked and playing a ranked opponent.
- ^ Arkansas is 16-5 when ranked and hosting a ranked team.
- ^ Arkansas is 4-16 when ranked and playing on a ranked team's home floor
- ^ Arkansas is 25-29 when ranked and playing a ranked team on a neutral court
- THIS YEAR, a ranked Arkansas team played a ranked opponent five times and the Hogs were 3-2.
- #23 Arkansas vs #16 Tennessee ARK W, 58-48 ^ Feb. 19, 2022
- ^ Feb. 26, 2022 #18 Arkansas vs #6 Kentucky ARK W, 75-73 #14 Arkansas at #13 Tennessee ARK L, 74-78 ^ Mar. 5, 2022 ^ Mar. 24, 2022 #17 Arkansas vs #1 Gonzaga ARK W, 74-68
- #17 Arkansas vs #9 Duke ^ Mar. 26, 2022 ARK, L, 69-78

## **ARKANSAS SPURTABILITY**

Mercer: Went on an 18-3 over an eight-minute span to claim a 74-61 victory.

Gardner-Webb: Went on a 14-0 run and ultimately outscored GWU 29-5 to put the Hogs up 18 (44-26).

Northern Iowa: Went on a 21-5 run over the final 4:10 to give Arkansas the 13-point win. Specifically, Arkansas was down one (79-78 with 3:13 left) before going on a 13-0 run for a 90-78 cushion with 50 seconds left.

Kansas State: Arkansas did not have a double-digit run, but had an 8-0 run and a 7-0 run as part of an overall 26-9 run over 10:29.

Penn: Went on a 22-6 run over 7:14, spanning 3:04 in the first half to 15:50 of the second.

UCA: Had an 11-0 run in the first half and started the second half with another 11-0 run. Then, midway through the second half, had a 20-2 run (including runs of 8-0 and 12-0) to put the game out of reach.

Charlotte: In the first half and the game tied 14-14, went on a 17-4 run (including a 9-0 spurt). In the second half, outscored Charlotte 13-2 (including a 10-0 run) to close the game.

Elon: Down five, Arkansas closed the first half with 17-0 run to lead 38-26. In the second half, went on a 16-2 run (to lead by 30) and had a 13-2 run.

Mizzou: Arkansas opened the game with a 26-3 run (with a 19-0 run) and closed the first half on a 19-6 run.

at LSU: The Tigers took its largest lead (56-48 with 9:01 left), before Arkansas closed the game with a 17-2 run. First, the Hogs had a 10-0 run to lead by two. LSU tied the game (58-58) with a dunk at 2:17. Arkansas then scored the final seven points of the game for the win.

S Car: Down 7 at halftime, Arkansas opened the second half with an 18-1 run (13-0 run on the back-end).

TX A&M: Opened the game with a 20-4 run including a 10-0 run to cap the spurt.

at Ole Miss: Up three with 11:51 left, Arkansas went on a 15-2 run (including a 13-0 spurt) to lead by 16 with 4:26 left West Va: Started the game with a 16-5 run. Used 14-4 run early in the second half to take largest lead of 19. Its

best run of 8-0 came after WVU turned the 19-pt deficit to 5. at Georgia: Arkansas' best scoring run was just 8-0. However, down 4 (43-39), Arkansas closed the first half

with a 14-4 run to lead 53-47 at the break. The Hogs opened the second half with a 12-2 run. Spanning 13:41 (end of 1st and start of 2nd), Arkansas out-scored the Bulldogs 41-14 to lead by 23.

Auburn: Down 4 (11-7), Arkansas went on a 20-4 run to lead by 12. From 2:28 in the 2nd through OT, Arkansas outscored Auburn 21-12.

at Alabama: Arkansas was down 10 in the 1st and used a 9-0 run, holding Alabama scoreless for 5:01. Down 13, Arkansas went on a 13-1 run (10 pts by Jaylin Williams) to trail 61-60 with 4 minutes to play.

at Mizzou: Jumped out to a 19-4 lead (including a 15-0 run). After Mizzou cut a 20-pt deficit to 11 with 6:40 to play, the Hogs put the game away with a 17-7 run to lead by 21 with 47 ticks left.

Tennessee: In a back-and-forth game, there was no doubledouble run by either team. However, down one with 8:19 left the best run of the game was Arkansas' 7-0 run as part of an 11-1 spurt and the Hogs never looked back.

Kentucky: UK scored the game's first points before Arkansas reeled off 15 straight to lead 15-2.

at Tennessee: Down 23 (18:33 left), went on a 14-2 run to get to within 11. Down 19 (8:44 left), went on a 24-7 run, ending on an 12-1 spurt) to get to with 2 with 16 ticks left

vs LSU (SEC): Down 3 with 22 second left in the first half Chris Lykes made four straight free throws, got a steal and hit a jumper at the buzzer for 6-straight. The Hogs opened the second half with a 13-0 run. Overall, the Hogs has a 19-0 run to lead 42-26 and never looked back.

vs Vermont (NCAA): Arkansas had two 9-0 runs but, down 1 with 9:47 left, the Hogs used an 8-2 run to take a lead it would not relinquish.

vs NM State (NCAA): Down 2 at 9:21 in the 1st half, went on a 19-4 run (including a 10-0 spurt). Down 1 with 8:06 left, Used a 12-3 run (including a 9-0 spurt to start) to lead by 8 with 5:24 left

vs Gonzaga (NCAA): Down 8 (its largest deficit), Arkansas closed the first half on a 13-2 run (including a 9-0 run to start) to lead by three at the break.

#### 2021-22 MISCELLANEOUS STATS

2021-22 M			02.211			
DOUBLE-FIC Player	17-18	18-19	19-20	ES 20-21	21-22	Career
Davis Johnson	N A N A	N A 5	N A 15	14 RS	14 1	28 21
Lykes	16	27	21	2*	12	78
Moore Notae	NA 23	NA 24	NA RS	N A 21	- 35	- 103
J. Robinson	NA	NA	NA	0	1	1
K. Robinson	N A N A	N A 9	N A 14	1 12	- 18	1 53
Toney Umude	N A O	9 19	28	24	20	53 91
Vanover	NA	9	RS	7	2	18
Wade Williams	9 NA	JC NA	9 NA	3 1	4 22	25 23
20+ POINT	SCORI	NG GAI	MES	-		
Player Davis	<u>17-18</u> NA	<u>18-19</u> NA	<u>19-20</u> NA	<u>20-21</u>	<u>21-22</u> 1	Career 2
Johnson	NA	0	3	RS	-	3
Lykes Notae	0 7	10 8	6 RS	1* 5	2 12	19 32
Toney	NA	1	2	3	2	8
Umude	0	8	9	14	6	37
Vanover Wade	N A 1	1 JC	RS 1	1	-	2
Williams	NA	NA	NA	0	1	1
<b>30+/40+ P(</b> Player	DINT S 17-18	CORINO 18-19	GAME 19-20	20-21	21-22	Career
Johnson	NA	0/0	2/0	RS	0/0	2/0
Notae Umude	1/0 0/0	1/1 1/0	RS 0/0	0/0 5/1	3/0 1/0	5/1 7/1
3+ THREE-F					1/0	171
<u>Player</u>	<u>17-18</u> NA	<u>18-19</u> NA	<u>19-20</u> NA	<u>20-21</u>	21-22	Career 2
Davis Lykes	5	10	6	1*	1 3	25
Notae	7	11	RS	7	10	35
J. Robinson K. Robinson	N A N A	N A N A	N A N A	0	2	2
Toney	NA	0	1	1	-	2
Umude Vanover	0 NA	1	2 RS	5 1	9	17 2
Wade	1	JC	2	1	1	5
<b>DOUBLE FIG</b> Player	<b>JURE R</b> 17-18	EBOUN 18-19	IDING ( 19-20	20-21	21-22	Career
Johnson	NA	1	6	RS	-	7
Notae Toney	2 N A	3 1	RS 1	0 2	1	6 8
Umude	0	4	5	5	-	14
Vanover Wade	NA 1	0 0	RS 3	2	-	2
Williams	NA	NA	NA	4	20	24
<b>DOUBLE FIG</b> Player	SURE A 17-18	SSISTS 18-19	5 GAME 19-20	20-21	21-22	Career
Notae	0	1	RS	0	-	1
<b>DOUBLE-DO</b> Player	UBLES 17-18	18-19	19-20	20-21	21-22	Career
Johnson	NA	0	4	RS	-	4
Notae Toney	2 NA	3 0	RS 1	0 2	1	6 6
Umude	0	3	5	5	-	13
Wade	1 NA	JC NA	2 N A	0	1 16	4 16
Williams <b>TRIPLE-DO</b>		NA	NA	0	10	10
Player	17-18	18-19	19-20	20-21	21-22	Career
Notae <b>5+ ASSIST</b> (	0 Games	1	RS	0	-	1
Player	17-18	18-19	19-20	20-21	21-22	Career
Davis Johnson	N A N A	N A 0	N A 3	2 RS	6	8
Lykes	6	6	3	2*	2	19
Notae Toney	2 NA	9 0	RS 0	3 2	12	26 2
Umude	0	1	3	7	-	11
Wade Williams	0 NA	JC NA	0 NA	2 0	- 5	2 5
3+ STEALS			IIA	0	5	5
Player Davis	17-18	18-19	19-20	<u>20-21</u> 2	21-22	Career
Davis Johnson	N A N A	N A 1	N A O	RS	3	5 1
Lykes	1	4	2	1*	4	12
Notae Toney	11 NA	8 1	RS 4	6 1	13 1	38 7
Umude	0	2	1	2	3	8
Vanover Wade	NA 1	0 JC	RS 1	1	-	1
wade Williams	NA	NA	NA	0	3	4
3+ BLOCKS	IN A G	AME				
Player Johnson	<u>17-18</u> NA	<u>18-19</u> 0	<u>19-20</u> 0	<u>20-21</u> RS	<u>21-22</u> 1	Career 1
Notae	1	2	RS	1	2	6
Umude Vanover	0 NA	5 5	6 RS	1	1	13 14
Wade	2	JC	1	0	1	4
Williams	NA	NA	NA	1	5	6

#### <u>18 Wins Over the Final 22 Games</u>

- Arkansas lost 5-of-6 at one point, including an 0-3 start to SEC play.
- Starting Jan. 12 vs Mizzou in Bud Walton Arena, the Razorbacks reeled off a nine-game win streak -including a victory over #1 Auburn - which was snapped with a one-point loss at Alabama (Feb. 12).
  - However, the Hogs won their next five after Alabama with home wins over ranked Tennessee and Kentucky squads before falling (by four points) in the regular-season finale at Tennessee. Arkansas also lost to Texas A&M in the SEC semis and Duke in the Elite 8.
  - Over the 22-games...
  - ^ Arkansas held 14 of the 22 opponents to below 40% FG shooting
  - ^ Arkansas held 16 of 22 opponents to below 31% 3PT shooting
  - ^ Arkansas out-rebounded 13 of 22 opponents, including +18 vs West Virginia.

#### Climbing the NET, 93rd to 20th ... Before Finishing 21st

 Arkansas fell to a season-low 93rd in the NCAA NET after losing at Texas A&M on Jan. 8 as the Razorbacks had dropped 5-of-6 games.

- After beating Missouri at home (and starting its streak of winning 15 of its last 18), Arkansas jumped 14 spots to 84th.
   The Hogs followed that with a win at LSU (Feb. 15) and shot up 30 spots to 54th.
- Arkansas steadily climbed the NET to a season-best 20th after the SEC Tournament.
- BY COMPARISON, the next best improvement by a current NET top 25 is St. Mary's who went from 43rd on Jan. 8 to 19th. Also, of the teams in the NCAA NET 90-100 on Jan.8, the best improvement other than Arkansas is Oregon going from 91st to 76th.
- Despite reaching the NCAA Elite 8, Arkansas fell from 20th after the SEC Tourney to 21st in the final NCAA NET.

#### Speaking of Rising from the Ashes

- After an 0-3 start to SEC play, Arkansas won eight straight league games (and added a ninth to the total with a win over West Virginia in the SEC-Big 12 Challenge) prior to falling at Alabama.
- (Per ESPN): Arkansas is FIRST major conference team to win eight consecutive conference games immediately following an 0-3 (or worse) start to league play since UCLA accomplished the feat in 1981-82.

#### Freebies; A Musselman Trademark • 1st NCAA in FT / 1st in SEC in FT%

Arkansas led the NCAA by making 633 free throws and attempting 833

<ul> <li>Arkansas led the N</li> </ul>	CAA by mak	ing 633 tre	e throws and	l attemptin	ig 833			
• Arkansas made at I	east 20 fre	e throws in	a game 12 ti	mes this se	eason – inclu	iding 4 of t	he last 7.	
^ vs Kansas State: 27-	·34 ^ v	s Cincinnati:	24-32	^ Elon; 2	9-35	^ at 1	TX A&M: 21-29	
^ South Carolina: 27-3	3 ^ T.	( A&M: 21-25		^ West V	irginia: 28-34	^ Aut	ourn: 26-32	
^ LSU: 24-28	^ V:	s Vermont: 2	0-25	^ New M	exico State: 2	2-25		
• When getting to the	line, Arkan	sas was pro	ductive as it	LED THE S	EC (32nd in	the NCAA)	in free throw p	ercentage
at 76.0%.								
^ Arkansas shot ove	er 80% at f	the line 15 t	imes, includi	ng 8 of the	e last 9			
^ Oklahoma: 94.4% (	17-18) ^ v	s Hofstra: 84	.6% (11-13)	^ Elon: 8	4.6% (29-35)	^ Sol	th Carolina: 81.8	% (27-33)
^ TX A&M: 84.0% (21-2	25) ^W	est Virginia:	82.4% (28-34)	^ Auburr	n: 81.3% (26-3	2) ^ at F	Florida: 85.0% (1	7-20)
^ Kentucky: 82.4% (14	l-17) ^ LS	SU: 85.7% (24	1-28)	^ vs LSU	80.6% (25-31	) ^ vs <sup>-</sup>	FX A&M: 83.3% (1	.5-18)
^ vs Vermont: 80.0%	(20-25) ^ N	ew Mexico St	: 80.0% (22-25	5) <b>^ vs Duk</b>	e: 100% (11-1	1)		
• In general, Eric Muss	elman's colle	egiate teams	; do a great jo	ob getting t	o the free thi	row line. In f	act, his teams h	lave either
ranked 1st or 2nd in t	heir respecti	ve leagues a	nd among the	NCAA top 2	5 in each of h	is first sever	i years.	
Below are Musselman	i's teams' rar	iking in the <b>I</b>	NCAA (first) a	nd in their	respective I	eagues (sec	ond) in the cate	gories:
MUSS TEAMS	2015-16	2016-17	2017-18	2018-19	2019-20	2020-21	2021-22	
FT Att (NCAA/Conf)	2/1	13 / 1	16 / 2	16 / 1	8/2	4/1	1/1	

·	FT Made (NCAA/Conf)	1/1	24 / 2	9/1	17 / 1	3/1	2/1	1/1

#### INDIVIDUALLY

- 2016-17 Jordan Caroline: 10th in NCAA in FT Att (251) Marcus Marshall 33rd in FT made (164)
- 2017-18 Jordan Caroline: 8th in NCAA in FT Att (251) and 26th in FT made (178)
- 2019-20 Mason Jones led the NCAA in free throws made (233) and attempted (282)
- · 2020-21 Moses Moody ranked 2nd in the NCAA in free throws made (151) and attempted (186)
- 2021-22 Four Razorbacks ranked among the SEC top 15 in free throws made.

Four Razorbacks rank among the SEC top 20 in free throw pct, including Chris Lykes at 2nd at 87.5%.

#### Streaking at the Stripe

Over the last 10 games, Arkansas shot an impressive 81% (175-216) from the line - including a perfect 11-of-11 vs Duke in the Elite 8.

• Five Razorbacks shot over 80% over the span including:

^ Chris Lykes	92.6% (25-27)	^ Stanley Umude	88.0% (22-25)
^ JD Notae	81.8% (45-55)	^ Au'Diese Toney	80.6% (29-36)
^ Jaylin Williams	80.6% (29-36)		

#### One of the Best FT Shooting Teams in School History

- Not only did Arkansas lead the NCAA in free throws and lead the SEC in free throw percentage....
- ^ 76.0 FT% this season ranks 3rd in school history
- ^ 633 free throws made ranks **3rd** in school history
- ^ Arkansas shot 75.1% at the line in SEC games, the second-best percentage in school history.
- ^ 301 free throws made in SEC games ranks **4th** in school history

#### One of the Best Rebounding Teams in School History

• Arkansas out-rebounded its opponents 22 times.

- ^ Arkansas was 19-3 when out-rebounding opponents this year and is 29-6 in such games in the Musselman era.
- ^ Arkansas grabbed 1,399 rebounds this season 4th most in school history
- Arkansas grabbed 682 rebounds in SEC games to set the school record and the team's rebound average in SEC games of 37.9 ranks second.

#### Arkansas ranked 2nd in the SEC in defensive rebounding pct, getting 74.8% of the available off opponent mises.

^ Arkansas has held opponents to single-digit offensive rebounds 25 times, six or fewer offensive rebounds 14 times.

^ Arkansas has held opponents to single-digit, second chance points 22 times.

	ishes in Razorback History	2021-22 MISCELLAN	EOUS STATS	
<ul> <li>Points Scored</li> </ul>	All Games: 2,810 (9th)	RECORD BREAKDOWN		
<ul> <li>Field Goals Made</li> </ul>	All Games: 972 (9th)	At Bud Walton Arena	2021-22: 17-1	Muss Era
llana Cama Al	the in Fahrmann and March	On The Road	2021-22: 4-4	Muss Era
	ve in February and March	Neutral Site	2021-22: 6-4	Muss Era
	ter the calendar flipped to February in 2022	White "Razorback" Uni	2021-22: 4-0	Muss Era
^ Two losses were Ql	AD 1 games (at final NCAA NET #32 Alabama and at final NCAA NET #7 Tennessee) by a total of five points.	White '94 "Razorback" Uni	2021-22: 6-2	Muss Era
^ The third loss was	a QUAD 1 game vs Texas A&M in the SEC semifinal.	White "Hog" Uni	2021-22: 4-1	Muss Era
^ The fourth loss wa	s a QUAD 1 game vs Duke in the NCAA Elite 8.	White "Arkansas" Uni	2021-22: 6-0	Muss Era
<ul> <li>The Razorbacks wer</li> </ul>	e 7-1 in February, including a 3-0 record versus top 25 teams and <b>4-1 record vs QUAD 1 games</b>	Cardinal "Arkansas" Uni	2021-22: 1-2	Muss Era
^ The Razorbacks we	re 5-3 in March	Cardinal "Razorback" Uni	<b>2021-22:</b> 1-3	Muss Era
LAST YEAR:		Cardinal Camo "Arkansas" Uni		Muss Era Muss Era
^ Arkansas was 6-0	n the month of February and the Razorbacks tallied <b>five Quad 1</b> wins in the month.	Cardinal "Hog" Uni Anthracite Uni	<b>2021-22:</b> 3-1 * <b>2021-22:</b> 1-0	Muss Era
^ Arkansas was 6-2 i	n the month of March, with its losses coming in the SEC Tournament semis and in the NCAA Elite 8.	Antillacite oni	* - wore at home in 20	
		GENERAL		
Long Rest; Qu	ck Turnaround	When ARK controls tip	2021-22: 20-7	Muss Era
	ys between its NCAA second round win over New Mexico State and its Sweet 16 meeting with #1 Gonzaga.	When OPP controls tip	2021-22: 8-2	Muss Era
^ Coach Musselma	ı is 50-10 as a collegiate head coach — 21-3 at Arkansas — when having 4+ days of rest between	When ARK scores first	2021-22: 18-3	Muss Era
games.		When OPP scores first	2021-22: 10-6	Muss Era
After winning its Swe	et 16 game, the Razorbacks only had one day to prepare for its Elite 8 game versus Duke.	LEADS AND DEFICITS		
	s fell to 12-3 in games this year when having two days or fewer days rest between games.	Leading at the half	2021-22: 22-1	Muss Era
	ame at Tennessee in the regular-season finale (two days) and versus Texas A&M in the SEC semifinals		home: 13-1   road	
	fter beating LSU in the guarters).	Trailing at the half	2021-22: 4-8	Muss Era
	urnament title this season as the Razorbacks won the Hall of Fame Classic on back-to-back		2: home: 2-0   road	l: 1-3   neut
	court in Kansas City.	Tied at the half	2021-22: 2-0	Muss Era
		2021-22:	home: 2-0   road:	0-0   neut
The Avengers			ading: 25-0   Trail	
		e Muce Era	ding: 65-2   Traili	5a: 6-24   Ti

• Coach Eric Musselman is 16-5 when trying to avenge a loss as a collegiate head coach.

- ^ Nevada was 8-4 when trying to average a loss and is 8-1 at Arkansas when trying to average a loss • In Year One at Arkansas, Muss was 3-1
- ^ LSU, Missouri and Tennessee: all three games, lost on the road first and then won the return game at home
- ^ Miss State (0-1): lost at MSU then lost on a tip-in basket at the buzzer at home in the 2nd meeting
- In Year Two at Arkansas, Muss was 3-0
- ^ Missouri: lost at home and later won at Mizzou
- ^ LSU: lost on the road first and then won the return game at home
- ^ Alabama: lost on the road first and then won the return game at home
- In Year Three at Arkansas, Muss was 2-0
- ^ Miss State: lost on the road first and then won the return game at home
- ^ Texas A&M: lost on the road first and then won the return game at home

#### **RAZORBACK FIRSTS IN NCAA TOURNEY GAMES**

#### VERMONT

- Stanley Umude played 40 minutes in both NCAA Tourney games. In the Vermont win, he became the first Razorback to play 40 minutes in an NCAA game and have zero turnovers. (NOTE: Au'Diese Toney played 39:53 versus Vermont and did not commit a turnover.
- Arkansas only committed five turnovers vs Vermont, the fewest by a Razorback squad in an NCAA Tourney game. NEW MEXICO STATE
- Despite giving up a 4-point play with 1 second left before halftime, Arkansas held New Mexico State to 17 first-half
- points, the fewest by an Arkansas opponent in an NCAA Tourney game. The previous mark was 18 by Wyoming in 1941. JD Notae had eight steals to tie a school record for thefts in an NCAA Tourney game (tying for 2nd-most in any
- Razorback game). • Jaylin Williams had 15 rebounds to set the school record for rebounds in an NCAA Tourney game.

#### GONZAGA

• Arkansas became the first team to defeat AP #1 in the regular season (Auburn) and AP #1 in the NCAA Tournament (Gonzaga) Claimed its first ever win over an NCAA #1 seed

#### Valuing the Ball in the NCAA

Arkansas only committed five turnovers versus Vermont.

- ^ Tied a season low (also had just five in game 3 versus Northern lowa) and was the seventh single-digit effort this season Arkansas had 12 turnovers and 12 steals versus New Mexico State.
- ^ Of the 12 turnovers, five were charges called on the Razorbacks (four by JD Notae)
- ^ The 12 steals were the most by the Hogs since getting 11 in a loss at Alabama and eighth double digit effort of the season. Arkansas only committed eight turnovers versus Gonzaga while forcing 15
- ^ It was the 8th time to have single-digit turnovers this year.
- Arkansas committed 11 turnovers versus Duke but forced 15.

#### Defensive Improvement Once SEC Play Began

•	SCORING DEFENSE:	PRE-SEC: 69.8 (212th NCAA/12th SEC)	FINAL: 68.3 (145th NCAA/8th SEC)	SEC ONLY: 67.11 (2nd SEC)
	FG% DEFENSE:	PRE-SEC: .429 (214th NCAA/10th SEC)	FINAL: .412 (58th NCAA/4th SEC)	SEC ONLY: .397 (2nd SEC)
	3PT% DEFENSE:	PRE-SEC: .364 (303rd NCAA/13th SEC)	FINAL: .325 (125h NCAA/11th SEC)	SEC ONLY: .301 (4th SEC)
	Opp 3's Made/GM:	PRE-SEC: 9.3	FINAL: 7.3	SEC ONLY: 6.3 (2nd SEC)

# **DEFENSE OVER THE LAST 22 vs PREVIOUS 15** As a reminder over the last 20, arkansas played 5 sec teams a total of 9x that made the ncaa field:

3 wins over LSU • win over Auburn • win over UT • win over UK • losses by combined 5 pts at Bama and at UT

LAST 22 (18-4)	504-1281 FG (.393)	134-460 3PT (.291)	forced 15.0 TO/gm	allowed 65.8 ppg
Prev. 15 (10-5)	376-854 FG (.440)	135-369 3PT (.366)	forced 14.7 TO/gm	allowed 71.9 ppg

RECORD BREA						
At Bud Walton /	Arena		21-22:			r <b>a:</b> 47-6
On The Road			21-22:			r <b>a:</b> 13-16
Neutral Site			21-22:		Muss Ei	
White "Razorba			21-22:		Muss Ei	
White '94 "Razo			21-22:			r <b>a:</b> 20-6
White "Hog" Ur			21-22:		Muss Ei	
White "Arkansa			21-22:		Muss Ei	
Cardinal "Arkar			21-22:			r <b>a:</b> 10-14
Cardinal "Razo			21-22:		Muss Ei	
Cardinal Camo "/			21-22:		Muss Ei	
Cardinal "Hog"	Uni		21-22:		Muss Ei	
Anthracite Uni			21-22:		Muss Ei	
		*.	wore at n	iome in 202.	2 vs UT in "R	'ed-Out"
GENERAL						
When ARK cont		20	21-22:	20-7	Muss Ei	r <b>a:</b> 48-14
When OPP cont	rols tip	20	21-22:	8-2	Muss Ei	r <b>a:</b> 25-14
When ARK scor	es first	20	21-22:	18-3	Muss Ei	r <b>a:</b> 43-11
When OPP scor	es first	20	21-22:	10-6	Muss Ei	r <b>a:</b> 30-17
LEADS AND DE	FICITS					
Leading at the		20	21-22:	22-1	Muss Fr	ra: 55-3
Leading at the					4-0   neu	
Trailing at the				4-8		ra: 15-25
ing at tile					1-3   neu	
Tied at the ha			21-22:		Muss El	
. Tou at the Hu					)-0   neu	
With 5:00 left					ng: 2-9   1	
• Muss Era					g: 6-24   '	
With 2:00 left					y. 6-24   1g: 4-8   1	
Muss Era					g: 6-21	
			y. 0J°0	Tuann	9.021	6-4
Games decided						6-4 9-2
Games decided		points	5			
Overtime game	:>					2-0
<u>OFFENSE</u>						
Scoring less th			21-22:		Muss Ei	
Scoring 70-79 p			21-22:			r <b>a:</b> 27-14
Scoring 80-89			21-22:		Muss Ei	
Scoring 90-99			21-22:		Muss Ei	
Scoring 100+ p	oints	20	21-22:	0-0	Muss Ei	r <b>a:</b> 3-0
1-2 Hogs in Dou	ble Figures	s <b>20</b>	21-22:	2-2	Muss Ei	ra: 4-7
3 Hogs in Doub	le Figures		21-22:			r <b>a:</b> 27-16
4 Hogs in Doub	le Figures	20	21-22:	12-1	Muss Ei	r <b>a:</b> 29-3
5-7 Hogs in Dou	uble Figure	s <b>20</b>	21-22:	4-0	Muss Ei	r <b>a:</b> 21-2
8+ Hogs in Dou	ble Figures	5 <b>20</b>	21-22:	0-0	Muss Ei	r <b>a:</b> 1-0
At least 1 Hog S	cores 20+	20	21-22:	15-7	Muss Ei	ra: 34-13
a a ´.	20+	20	21-22:	1-1	Muss Ei	r <b>a:</b> 15-7
2+ Hogs Score						
2+ Hogs Score 3 FG% (Muss Era)		(17-1)		: 14-6 <b>(44-</b>	18) <40%:	7-3 (11-9)
FG% (Muss Era)	50%+: 7-0		9.9-40%		<b>18)</b>   <40%:   <30% <sup>-</sup> 18-	
FG% (Muss Era) 3FG% (Muss Era)	50%+: 7-0 40%+: 5-0 <b>(</b> 1	<b>6-3)</b> 39	9.9-40%			
FG% (Muss Era) 3FG% (Muss Era) <b>REBOUNDING</b>	50%+: 7-0 40%+: 5-0 <b>(1</b> <b>TURNOVE</b>	1 <mark>6-3)</mark>  39 RS	19.9-40% 9.9-30%:	5-4 <b>(24-11</b> )	<30%: 18·	5 (33-14)
FG% (Muss Era) 3FG% (Muss Era) <b>REBOUNDING/</b> Out-rebounding	50%+: 7-0 40%+: 5-0 (1 <b>TURNOVE</b> g opponent	16-3)   39 <b>RS</b> t 20	19.9-40% 9.9-30%: <b>21-22:</b>	5-4 <b>(24-11</b> ) 19-3	Muss Ei	5 (33-14) ra: 40-6
FG% (Muss Era) 3FG% (Muss Era) REBOUNDING/ Out-rebounding Out-rebounded	50%+: 7-0 40%+: 5-0 (1 <b>TURNOVE</b> g opponent by opp.	<b>6-3)</b> 39 <b>RS</b> t 20 20	19.9-40% 9.9-30%: <b>21-22:</b> <b>21-22:</b>	5-4 <b>(24-11)</b> 19-3 7-6	Muss Ei Muss Ei	5 (33-14) ra: 40-6 ra: 28-22
FG% (Muss Era) 3FG% (Muss Era) REBOUNDING/ Out-rebounding Out-rebounded Rebounds are e	50%+: 7-0 40%+: 5-0 (1 TURNOVE g opponent by opp. even	6-3)   39 RS t 20 20 20	9.9-40% 9.9-30%: 21-22: 21-22: 21-22:	5-4 <b>(24-11)</b> 19-3 7-6 2-0	Muss Ei Muss Ei Muss Ei Muss Ei	5 (33-14) ra: 40-6 ra: 28-22 ra: 4-1
FG% (Muss Era) 3FG% (Muss Era) REBOUNDING/ Out-rebounding Out-rebounded Rebounds are e Grabbing 10+ or	50%+: 7-0 40%+: 5-0 (1 TURNOVE g opponent by opp. even ff reb	6-3) 39 RS 20 20 20 20	9.9-40% 9.9-30%: 21-22: 21-22: 21-22: 21-22:	5-4 ( <b>24-11</b> ) 19-3 7-6 2-0 20-4	Muss Ei Muss Ei Muss Ei Muss Ei Muss Ei	<b>5 (33-14)</b> <b>ra:</b> 40-6 <b>ra:</b> 28-22 <b>ra:</b> 4-1 <b>ra:</b> 40-14
FG% (Muss Era) 3FG% (Muss Era) REBOUNDING/ Out-rebounding Out-rebounded Rebounds are e Grabbing 10+ oi Forcing 15+ turi	50%+: 7-0 40%+: 5-0 (1 TURNOVE g opponent by opp. even ff reb novers	(6-3) 85 1 20 20 20 20 20 20	9.9-40% 9.9-30%: 21-22: 21-22: 21-22: 21-22: 21-22:	5-4 ( <b>24-11</b> ) 19-3 7-6 2-0 20-4 13-5	Muss Er Muss Er Muss Er Muss Er Muss Er Muss Er	<b>5 (33-14)</b> <b>ra:</b> 40-6 <b>ra:</b> 28-22 <b>ra:</b> 4-1 <b>ra:</b> 40-14 <b>ra:</b> 38-16
FG% (Muss Era) 3FG% (Muss Era) REBOUNDING/ Out-rebounding Out-rebounded Rebounds are e Grabbing 10+ o Forcing 15+ turn Committing less	50%+: 7-0 40%+: 5-0 (1 TURNOVE g opponent by opp. even ff reb novers	(6-3) 85 1 20 20 20 20 20 20	9.9-40% 9.9-30%: 21-22: 21-22: 21-22: 21-22:	5-4 ( <b>24-11</b> ) 19-3 7-6 2-0 20-4 13-5	Muss Er Muss Er Muss Er Muss Er Muss Er Muss Er	<b>5 (33-14)</b> <b>ra:</b> 40-6 <b>ra:</b> 28-22 <b>ra:</b> 4-1 <b>ra:</b> 40-14
FG% (Muss Era) 3FG% (Muss Era) <b>REBOUNDING</b> / Out-rebounding Rebounds are efforts of the second Grabbing 10+ of Forcing 15+ turn Committing les <b>BY MONTH</b>	50%+: 7-0 40%+: 5-0 (1 TURNOVE g opponent by opp. even ff reb novers	6-3) 39 <b>RS</b> 20 20 20 20 20 0 20 0 20 0 20 0 20 2	9.9-40% 9.9-30%: 21-22: 21-22: 21-22: 21-22: 21-22: 21-22: 21-22:	5-4 ( <b>24-11</b> ) 19-3 7-6 2-0 20-4 13-5 21-2	Muss Ei Muss Ei Muss Ei Muss Ei Muss Ei Muss Ei Muss Ei	5 (33-14) ra: 40-6 ra: 28-22 ra: 4-1 ra: 40-14 ra: 38-16 ra: 55-12
FG% (Muss Era) 3FG% (Muss Era) <b>REBOUNDING</b> / Out-rebounded Rebounds are e Grabbing 10+ or Forcing 15+ tur Committing les <b>BY MONTH</b> In November	50%+: 7-0 40%+: 5-0 (1 TURNOVE g opponent by opp. even ff reb novers	6-3) 39 <b>RS</b> 20 20 20 20 20 20 20 20 20 20	9.9-40% 9.9-30%: 21-22: 21-22: 21-22: 21-22: 21-22: 21-22: 21-22:	5-4 ( <b>24-11</b> ) 19-3 7-6 2-0 20-4 13-5 21-2 6-0	Muss Er Muss Er Muss Er Muss Er Muss Er Muss Er Muss Er	5 (33-14) ra: 40-6 ra: 28-22 ra: 4-1 ra: 40-14 ra: 38-16 ra: 55-12 ra: 15-0
FG% (Muss Era) 3FG% (Muss Era) <b>REBOUNDING</b> / Out-rebounding Rebounds are efforts of the second Grabbing 10+ of Forcing 15+ turn Committing les <b>BY MONTH</b>	50%+: 7-0 40%+: 5-0 (1 TURNOVE g opponent by opp. even ff reb novers	6-3) 39 <b>RS</b> t 20 20 20 20 20 20 20 20 20 20	9.9-40% 9.9-30%: 21-22: 21-22: 21-22: 21-22: 21-22: 21-22: 21-22: 21-22: 21-22:	5-4 ( <b>24-11</b> ) 19-3 7-6 2-0 20-4 13-5 21-2 6-0 4-3	Muss Ei Muss Ei Muss Ei Muss Ei Muss Ei Muss Ei Muss Ei Muss Ei	5 (33-14) ra: 40-6 ra: 28-22 ra: 4-1 ra: 40-14 ra: 38-16 ra: 55-12 ra: 15-0 ra: 15-0 ra: 15-4
FG% (Muss Era) 3FG% (Muss Era) <b>REBOUNDING</b> / Out-rebounded Rebounds are e Grabbing 10+ or Forcing 15+ tur Committing les <b>BY MONTH</b> In November	50%+: 7-0 40%+: 5-0 (1 TURNOVE g opponent by opp. even ff reb novers	6-3) 39 <b>RS</b> t 20 20 20 20 20 20 20 20 20 20	9.9-40% 9.9-30%: 21-22: 21-22: 21-22: 21-22: 21-22: 21-22: 21-22: 21-22: 21-22: 21-22:	5-4 ( <b>24-11</b> ) 19-3 7-6 2-0 20-4 13-5 21-2 6-0 4-3 6-2	Muss Er Muss Er Muss Er Muss Er Muss Er Muss Er Muss Er Muss Er Muss Er	5 (33-14) ra: 40-6 ra: 28-22 ra: 4-1 ra: 40-14 ra: 38-16 ra: 55-12 ra: 15-0 ra: 15-0 ra: 15-7 ra: 15-9
FG% (Muss Era) 3FG% (Muss Era) <b>REBOUNDING</b> / Out-rebounding Rebounds are eff Grabbing 10+ or Forcing 15+ turn Committing les <b>BY MONTH</b> In November In December In January In February	50%+: 7-0 40%+: 5-0 (1 TURNOVE g opponent by opp. even ff reb novers	6-3) 39 <b>RS</b> 1 20 20 20 20 20 20 20 20 20 20	9.9-40% 9.9-30%: 21-22: 21-22: 21-22: 21-22: 21-22: 21-22: 21-22: 21-22: 21-22: 21-22: 21-22: 21-22:	5-4 ( <b>24-11</b> ) 19-3 7-6 2-0 20-4 13-5 21-2 6-0 4-3 6-2 7-1	Muss Ei Muss Ei Muss Ei Muss Ei Muss Ei Muss Ei Muss Ei Muss Ei	5 (33-14) ra: 40-6 ra: 28-22 ra: 4-1 ra: 40-14 ra: 38-16 ra: 55-12 ra: 15-0 ra: 15-0 ra: 15-7 ra: 15-9
FG% (Muss Era) 3FG% (Muss Era) REBOUNDING/ Out-rebounding Rebounds are e Grabbing 10+ o Forcing 15+ turn Committing les BY MONTH In November In December In January	50%+: 7-0 40%+: 5-0 (1 TURNOVE g opponent by opp. even ff reb novers	6-3) 39 <b>RS</b> 1 20 20 20 20 20 20 20 20 20 20	9.9-40% 9.9-30%: 21-22: 21-22: 21-22: 21-22: 21-22: 21-22: 21-22: 21-22: 21-22: 21-22:	5-4 ( <b>24-11</b> ) 19-3 7-6 2-0 20-4 13-5 21-2 6-0 4-3 6-2 7-1	Muss Er Muss Er Muss Er Muss Er Muss Er Muss Er Muss Er Muss Er Muss Er	5 (33-14) ra: 40-6 ra: 28-22 ra: 4-1 ra: 40-14 ra: 38-16 ra: 55-12 ra: 15-0 ra: 15-0 ra: 15-9 ra: 15-9 ra: 15-9 ra: 16-7
FG% (Muss Era) 3FG% (Muss Era) <b>REBOUNDING</b> / Out-rebounding Rebounds are effective Grabbing 10+ or Forcing 15+ turn Committing les <b>BY MONTH</b> In November In December In January In February In February In March	50%+:7-0 40%+:5-0 (1 <b>TURNOVE</b> g opponent by opp. even ff reb novers s than 15 T	6-3) 39 <b>RS</b> t 20 20 20 20 20 20 20 20 20 20	21-22: 21-22: 21-22: 21-22: 21-22: 21-22: 21-22: 21-22: 21-22: 21-22: 21-22: 21-22: 21-22: 21-22: 21-22:	5-4 ( <b>24-11</b> ) 19-3 7-6 2-0 20-4 13-5 21-2 6-0 4-3 6-2 7-1 4-3	Muss Er Muss Er Muss Er Muss Er Muss Er Muss Er Muss Er Muss Er Muss Er Muss Er	5 (33-14) ra: 40-6 ra: 28-22 ra: 4-1 ra: 40-14 ra: 38-16 ra: 55-12 ra: 15-0 ra: 15-0 ra: 15-9 ra: 15-9 ra: 15-9 ra: 16-7
FG% (Muss Era) 3FG% (Muss Era) <b>REBOUNDING</b> / Out-rebounding Rebounds are eff Grabbing 10+ or Forcing 15+ turn Committing les <b>BY MONTH</b> In November In December In January In February	50%+:7-0 40%+:5-0 (1 <b>TURNOVE</b> g opponent by opp. even ff reb novers s than 15 T	6-3) 39 <b>RS</b> t 20 20 20 20 20 20 20 20 20 20	9.9-40% 29-30%: 21-22:	5-4 (24-11) 19-3 7-6 2-0 20-4 13-5 21-2 6-0 4-3 6-2 7-1 4-3 <i>CUDES 1</i> 20-21	Muss Er Muss Er	5 (33-14) ra: 40-6 ra: 28-22 ra: 4-1 ra: 40-14 ra: 38-16 ra: 55-12 ra: 15-0 ra: 15-0 ra: 15-9 ra: 15-9 ra: 15-9 ra: 16-7
FG% (Muss Era) 3FG% (Muss Era) <b>REBOUNDING</b> / Out-reboundinn Rebounds are e Grabbing 10+ oi Forcing 15+ turn Committing les <b>BY MONTH</b> In November In January In February In March <b>LED HIS TEA</b> Player Davis	50%+:7-0 40%+:5-0 (1 <b>TURNOVE</b> 9 opponent by opp. even ff reb novers s than 15 T s than 15 T <b>I</b> 17-18 1 NA	6-3) 39 <b>RS</b> t 20 20 20 20 20 20 20 20 20 20	19.9-40% 21-22:	5-4 (24-11) 19-3 7-6 2-0 20-4 13-5 21-2 6-0 4-3 6-2 7-1 4-3 LUDES 1 20-21 3	Muss Ei Muss E	5 (33-14) ra: 40-6 ra: 28-22 ra: 4-1 ra: 40-14 ra: 38-16 ra: 55-12 ra: 15-0 ra: 15-9 ra: 15-9 ra: 15-9 ra: 15-9 ra: 15-9 ra: 15-9 ra: 12-6 <u>Career</u> 4
FG% (Muss Era) 3FG% (Muss Era) <b>REBOUNDING</b> / Out-rebounding Rebounds are effective Grabbing 10+ of Forcing 15+ turn Committing les <b>BY MONTH</b> In November In December In January In February In February In February In March <b>LED HIS TEA</b> Player Davis Johnson	50%+:7-0 40%+:5-0 (1 <b>TURNOVE</b> g opponent by opp. even ff reb novers s than 15 T that is stan 15 T 17-18 1 NA NA	6-3) 39 <b>RS</b> 1 20 20 20 20 20 20 20 20 20 20	19.9-40% 19.30%: 21-22: 21-	5-4 (24-11) 19-3 7-6 2-0 20-4 13-5 21-2 6-0 4-3 6-2 7-1 4-3 6-2 7-1 4-3 <i>LUDES 1</i> 20-21 3 RS	Muss Er Muss E	5 (33-14) ra: 40-6 ra: 28-22 ra: 4-1 ra: 40-14 ra: 40-14 ra: 40-14 ra: 55-12 ra: 15-0 ra: 15-7 ra: 15-9 ra: 15-9 r
FG% (Muss Era) 3FG% (Muss Era) <b>REBOUNDING</b> / Out-rebounding Rebounds are of Grabbing 10+ of Forcing 15+ turi Committing les <b>BY MONTH</b> In November In January In February In February In February In March <b>LED HIS TEA</b> Player Davis Johnson Lykes	50%::7-0 40%::5-0 (1 <b>TURNOVE</b> g opponent by opp. even ff reb novers s than 15 T <b>LM IN SC</b> <u>17-18 1</u> NA NA 3	6-3) 35 <b>RS</b> 20 20 20 20 20 20 20 20 20 20	19.9-40% 19.9-30%: 21-22: 2	5-4 (24-11) 19-3 7-6 2-0 20-4 13-5 21-2 6-0 4-3 6-2 7-1 4-3 LUDES 7 20-21 3 RS 1	Muss Er Muss Er Z Z Z Z Z Z Z Z Z Z Z	5 (33-14) ra: 40-6 ra: 28-22 ra: 4-1 ra: 40-14 ra: 38-16 ra: 38-16 ra: 55-12 ra: 15-0 ra: 15-4 ra: 15-7 ra: 15-7 ra: 16-7 ra: 12-6 <u>Career</u> 4 5 30
FG% (Muss Era) 3FG% (Muss Era) <b>REBOUNDING</b> / Out-rebounding Out-rebounded Rebounds are of Grabbing 10+ of Forcing 15+ tur Committing les <b>BY MONTH</b> In November In December In January In February In February In February In March <b>LED HIS TEA</b> Player Davis Johnson Lykes Notae	50%+:7-0 40%+:5-0 (1 <b>TURNOVE</b> 9 opponeni by opp. even ff reb novers s than 15 T 17-18 <u>1</u> NA 3 15	6-3) 35 <b>RS</b> 20 20 20 20 20 20 20 20 20 20	19.9-40% 19.9-30%: 21-22: 2	5-4 (24-11) 19-3 7-6 2-0 20-4 13-5 21-2 6-0 4-3 6-2 21-2 6-0 4-3 6-2 7-1 4-3 LUDES 1 20-21 3 RS 1 7	Muss Er Muss E	5 (33-14) ra: 40-6 ra: 28-22 ra: 4-1 ra: 40-14 ra: 38-16 ra: 15-0 ra: 15-9 ra:
FG% (Muss Era) 3FG% (Muss Era) <b>REBOUNDING</b> / Out-reboundinn Rebounds are ef Grabbing 10+ of Forcing 15+ turn Committing les <b>BY MONTH</b> In November In January In February In March <b>LED HIS TEA</b> Player Davis Johnson Lykes Notae J. Robinson	50%+:7-0 40%+:5-0 (1 <b>TURNOVE</b> g opponent by opp. even ff reb novers s than 15 T 17-18 1 NA NA 3 15 NA	6-3) 35 <b>RS</b> t 20 20 20 20 20 20 20 20 20 20	19.9-40% 19.9-30%: 21-22: 2	5-4 (24-11) 19-3 7-6 2-0 20-4 13-5 21-2 6-0 4-3 6-2 7-1 4-3 LUDES 1 20-21 3 RS 1 7 0	Muss Ei Muss E	5 (33-14) ra: 40-6 ra: 28-22 ra: 4-1 ra: 40-14 ra: 38-16 ra: 15-0 ra: 15-0 ra: 15-9 ra: 15-9 ra: 16-7 ra: 15-9 ra: 16-7 ra: 12-6 <u>Career</u> 4 5 30 55 0
FG% (Muss Era) 3FG% (Muss Era) <b>REBOUNDING</b> / Out-rebounding Rebounds are effective Grabbing 10+ of Forcing 15+ turi Committing les <b>BY MONTH</b> In November In January In February In February In February In March <b>LED HIS TEA</b> Player Davis Johnson Lykes Notae J. Robinson Toney	50%+:7-0 40%+:5-0 (1 <b>TURNOVE</b> g opponent by opp. even ff reb novers s than 15 T 17-18 1 NA NA NA NA NA NA NA	6-3) 38 <b>RS</b> t 200 20 20 20 20 20 20 20 20 20	19.9-40% 19.9-30%: 21-22: 21-23: 2	5-4 (24-11) 19-3 7-6 2-0 20-4 13-5 21-2 6-0 4-3 6-2 7-1 4-3 LUDES 7 20-21 3 RS 1 7 0 1	Muss Ei Muss Ei A Muss Ei A Muss Ei A A A A A A A A A A A A A A A A A A A	5 (33-14) ra: 40-6 ra: 28-22 ra: 4-1 ra: 40-14 ra: 38-16 ra: 55-12 ra: 15-9 ra: 15-9 ra
FG% (Muss Era) 3FG% (Muss Era) <b>REBOUNDING</b> / Out-rebounding Rebounds are effective Grabbing 10+ of Forcing 15+ turi Committing les <b>BY MONTH</b> In November In January In February In February In February In February In March <b>LED HIS TEA</b> Player Davis Johnson Lykes Notae J. Robinson Toney Umude	50%+:7-0 40%+:5-0 (1 <b>TURNOVE</b> g opponent by opp. even ff reb novers s than 15 T <b>IM IN SC</b> 17-18 1 NA NA 3 15 NA NA 0	6-3) 35 <b>RS</b> t 20 20 20 20 20 20 20 20 20 20	19.9-40% 19.9-30%: 21-22: 2	5-4 (24-11) 19-3 7-6 2-0 20-4 13-5 21-2 6-0 4-3 6-2 7-1 4-3 <i>LUDES 1</i> 20-21 3 RS 1 7 0 1 14	Muss Er Muss Er A Muss Er A R H H H H H H H H H H H H H H H H H H	5 (33-14) ra: 40-6 ra: 28-22 ra: 4-1 ra: 40-14 ra: 38-16 ra: 38-16 ra: 55-12 ra: 15-0 ra: 15-4 ra: 15-7 ra: 15-7 ra: 15-7 ra: 16-7 ra: 12-6 <u>Career</u> 4 5 30 55 0 8 48
FG% (Muss Era) 3FG% (Muss Era) <b>REBOUNDING</b> / Out-reboundind Rebounds are e Grabbing 10+ oi Forcing 15+ turn Committing les <b>BY MONTH</b> In November In January In February In Sotae J. Robinson Toney Umude Vanover	50%+:7-0 40%+:5-0 (1 <b>TURNOVE</b> g opponent by opp. even ff reb novers s than 15 T NA NA S NA NA NA NA NA	6-3)         35           RS         20           20         20      20         20 </td <td>19.9-40% 21-22: 21-2</td> <td>5-4 (24-11) 19-3 7-6 2-0 20-4 13-5 21-2 6-0 4-3 6-2 7-1 4-3 LUDES 7 2U-21 3 RS 1 7 7 0 1 4 2 0 2 1 2 0 2 1 2 0 2 0 2 1 2 0 2 0 2 1 2 1 2 1 2 1 2 1 2 1 2 1 2 1 2 1 2 2 1 2 2 1 2 2 2 1 2 2 2 2 2 2 2 2 2 1 3 RS 1 2 2 2 2 2 2 2 2 2 2 2 2 2</td> <td>Muss Ei Muss Ei A Muss Ei A Muss Ei A A A A A A A A A A A A A A A A A A A</td> <td>5 (33-14) ra: 40-6 ra: 28-22 ra: 4-1 ra: 40-14 ra: 38-16 ra: 15-0 ra: 15-4 ra: 15-9 ra: 15-9 ra:</td>	19.9-40% 21-22: 21-2	5-4 (24-11) 19-3 7-6 2-0 20-4 13-5 21-2 6-0 4-3 6-2 7-1 4-3 LUDES 7 2U-21 3 RS 1 7 7 0 1 4 2 0 2 1 2 0 2 1 2 0 2 0 2 1 2 0 2 0 2 1 2 1 2 1 2 1 2 1 2 1 2 1 2 1 2 1 2 2 1 2 2 1 2 2 2 1 2 2 2 2 2 2 2 2 2 1 3 RS 1 2 2 2 2 2 2 2 2 2 2 2 2 2	Muss Ei Muss Ei A Muss Ei A Muss Ei A A A A A A A A A A A A A A A A A A A	5 (33-14) ra: 40-6 ra: 28-22 ra: 4-1 ra: 40-14 ra: 38-16 ra: 15-0 ra: 15-4 ra: 15-9 ra:
FG% (Muss Era) 3FG% (Muss Era) <b>REBOUNDING</b> / Out-reboundinn Rebounds are effective Grabbing 10+ of Forcing 15+ turn Committing less <b>BY MONTH</b> In November In January In February In February In February In February In March <b>LED HIS TEA</b> Player Davis Johnson Lykes Notae J. Robinson Toney Umude Vanover Wade	50%+:7-0 40%+:5-0 (1 <b>TURNOVE</b> J opponent by opp. even ff reb novers s than 15 T 17-18 1 NA NA 3 15 NA NA S	6-3) 35 RS t 200 200 200 200 200 200 200 200	19.9-40% 21-22: 21-23: 21-2	5-4 (24-11) 19-3 7-6 2-0 20-4 13-5 21-2 6-0 4-3 6-2 7-1 4-3 LUDES 1 2-21 3 RS 1 7 0 1 14 2 1 14 2 1	Muss Ei Muss Ei C Z 2 - 22 Z 4 A 8 Z 2	5 (33-14) ra: 40-6 ra: 28-22 ra: 41 ra: 28-22 ra: 40-14 ra: 38-16 ra: 55-12 ra: 15-0 ra: 15-9 ra: 16-7 ra: 15-9 ra: 16-7 ra: 16-7 ra: 16-7 ra: 16-7 ra: 16-7 ra: 16-7 ra: 16-7 ra: 16-7 ra: 16-8 ra: 16-8 ra
FG% (Muss Era) 3FG% (Muss Era) <b>REBOUNDING</b> / Out-reboundinn Rebounds are effective Grabbing 10+ of Forcing 15+ turn Committing less <b>BY MONTH</b> In November In December In January In February In February In February In February In March <b>LED HIS TEA</b> Player Davis Johnson Lykes Notae J. Robinson Toney Umude Vanover Wade Williams	50%+:7-0 40%+:5-0 (1 <b>TURNOVE</b> J opponent by opp. even ff reb novers s than 15 T 17-18 1 NA NA 3 15 NA NA S NA NA	6-3) 35 RS 20 20 20 20 20 20 20 20 20 20	99-40% 9-30%: 21-22: 21	5-4 (24-11) 19-3 7-6 2-0 20-4 13-5 21-2 6-0 4-3 6-2 7-1 4-3 LUDES 1 2-21 3 RS 1 7 0 1 14 2 1 0	Muss Ei Muss E	5 (33-14) ra: 40-6 ra: 28-22 ra: 4-1 ra: 40-14 ra: 38-16 ra: 55-12 ra: 15-0 ra: 15-0 ra: 15-9 ra: 15-9 ra
FG% (Muss Era) 3FG% (Muss Era) 3FG% (Muss Era) <b>REBOUNDING</b> / Out-rebounding Rebounds are effective forcing 15+ turi Committing les <b>BY MONTH</b> In November In January In February In February In February In February In March <b>LED HIS TEA</b> Player Davis Johnson Lykes Notae J. Robinson Toney Umude Vanover Wade Williams <b>LED HIS TEA</b>	50%+:7-0 40%+:5-0 (1 <b>TURNOVE</b> Jopponent by opp. even ff reb novers s than 15 T 17-18 1 NA NA NA NA S NA NA NA NA NA NA NA NA NA NA NA NA	6-3) 35 RS 20 20 20 20 20 20 20 20 20 20	99-40% 9-30%: 21-22: 21	5-4 (24-11) 19-3 7-6 2-0 20-4 13-5 21-2 6-0 4-3 6-2 7-1 4-3 LUDES 1 20-21 3 RS 1 7 0 1 14 2 1 0 6 (INCLU	Muss Ei Muss Ei D Ei Ei Ei Ei Ei Ei Ei Ei Ei Ei Ei Ei Ei	5 (33-14) ra: 40-6 ra: 28-22 ra: 4-1 ra: 40-14 ra: 38-16 ra: 55-12 ra: 15-9 ra: 15-9 ra
FG% (Muss Era) 3FG% (Muss Era) <b>REBOUNDING</b> / Out-rebounding Rebounds are effective Grabbing 10+ of Forcing 15+ turi Committing les <b>BY MONTH</b> In November In January In February In February In March <b>LED HIS TEA</b> Player Davis Johnson Lykes Notae J. Robinson Toney Umude Vanover Wade Williams <b>LED HIS TEA</b> Player	50%+:7-0 40%+:5-0 (1 <b>TURNOVE</b> J opponent by opp. even ff reb novers s than 15 T <b>IM IN SC</b> 17-18 1 NA 3 15 NA NA 0 NA 5 NA IM IN <b>RE</b> 17-18 1	6-3) 35 RS t 200 200 200 200 200 200 200 200	(9.9-40%) (9.9-30%): 21-22:	5-4 (24-11) 19-3 7-6 2-0 20-4 13-5 21-2 6-0 4-3 6-2 7-1 4-3 <i>CUDES 1</i> 20-21 3 RS 1 7 0 1 14 2 1 0 <i>(INCLU</i> 20-21	Muss Ei Muss Ei D Ei Ei Ei Ei Ei Ei Ei Ei Ei Ei Ei Ei Ei	5 (33-14) ra: 40-6 ra: 28-22 ra: 4-1 ra: 40-14 ra: 38-16 ra: 15-0 ra: 15-4 ra: 15-4 ra: 15-7 ra: 15-7 ra: 15-7 ra: 15-7 ra: 16-7 ra: 16-7 ra: 16-7 ra: 12-6 Career 4 5 0 8 48 5 9 9 3 3 ) Career
FG% (Muss Era) 3FG% (Muss Era) 3FG% (Muss Era) REBOUNDING/ Out-reboundind Rebounds are e Grabbing 10+ oi Forcing 15+ turn Committing les BY MONTH In November In January In February In March LED HIS TEA Player Davis Johnson Lykes Notae J. Robinson Toney Umude Vanover Wade Williams LED HIS TEA Player Davis	50%+:7-0 40%+:5-0 (1 <b>TURNOVE</b> J opponent by opp. even ff reb novers s than 15 T 17-18 1 NA NA 3 15 NA NA 5 NA NA 5 NA NA 5 NA NA 17-18 1 NA NA 17-18 1 NA	6-3) 33 RS 20 20 20 20 20 20 20 20 20 20	(9.9-40%) (9.9-30%) (21-22: 21-22:	5-4 (24-11) 19-3 7-6 2-0 20-4 13-5 21-2 6-0 4-3 6-2 7-1 4-3 LUDES 1 21-2 7-1 4-3 LUDES 1 20-21 3 RS 1 1 7 0 1 1 1 0 (INCLU 20-21 2	Muss Ei Muss Ei DE B ZI-22	5 (33-14) ra: 40-6 ra: 28-22 ra: 4-1 ra: 40-14 ra: 38-16 ra: 55-12 ra: 15-9 ra: 15-9 ra: 15-9 ra: 15-9 ra: 15-9 ra: 15-9 ra: 16-7 ra: 15-9 ra: 15-9 ra: 16-7 ra: 15-9 ra: 15-9 ra
FG% (Muss Era) 3FG% (Muss Era) 3FG% (Muss Era) REBOUNDING/ Out-reboundind Rebounds are e Grabbing 10+ or Forcing 15+ turi Committing les BY MONTH In November In January In February In February In February In February In February In March LED HIS TEA Player Davis Johnson Lykes Notae J. Robinson Toney Umude Vanover Wade Williams LED HIS TEA Player Davis Johnson	50%+:7-0 40%+:5-0 (1 <b>TURNOVE</b> J opponent by opp. even ff reb novers s than 15 T 17-18 1 NA NA NA NA S NA NA NA NA NA NA NA NA NA NA NA	6-3) 35 RS 20 20 20 20 20 20 20 20 20 20	99-40% 9-30%: 21-22: 21	5-4 (24-11) 19-3 7-6 2-0 20-4 13-5 21-2 6-0 4-3 6-2 7-1 4-3 LUDES 1 20-21 3 RS 1 1 7 0 1 14 2 1 0 (INCLU 2 2 RS	Muss Ei Muss Ei D Ei Ei Ei Ei Ei Ei Ei Ei Ei Ei Ei Ei Ei	5 (33-14) ra: 40-6 ra: 28-22 ra: 4-1 ra: 40-14 ra: 38-16 ra: 55-12 ra: 15-0 ra: 15-9 ra: 15-9 ra
FG% (Muss Era) 3FG% (Muss Era) 3FG% (Muss Era) REBOUNDING/ Out-rebounding Rebounds are effective Grabbing 10+ of Forcing 15+ turi Committing les BY MONTH In November In January In February In February In February In March LED HIS TEA Player Davis Johnson Lykes Williams LED HIS TEA Player Davis Johnson Lykes (assists	50%+:7-0 40%+:5-0 (1 <b>TURNOVE</b> J opponent by opp. even ff reb novers s than 15 T 17-18 1 NA NA NA NA S NA NA NA NA NA NA NA NA NA NA NA	6-3) 33 RS 20 20 20 20 20 20 20 20 20 20	99-40% 9-30%: 21-22: 21	5-4 (24-11) 19-3 7-6 2-0 20-4 13-5 21-2 6-0 4-3 6-2 7-1 4-3 LUDES 1 21-2 7-1 4-3 LUDES 1 20-21 3 RS 1 1 7 0 1 1 1 0 (INCLU 20-21 2	Muss Ei Muss Ei DE B ZI-22	5 (33-14) ra: 40-6 ra: 28-22 ra: 4-1 ra: 40-14 ra: 38-16 ra: 55-12 ra: 15-9 ra: 15-9 ra: 15-4 ra: 15-5 0 0 8 48 5 9 3 0 Career 2 12 28
FG% (Muss Era) 3FG% (Muss Era) 3FG% (Muss Era) REBOUNDING/ Out-reboundind Rebounds are e Grabbing 10+ or Forcing 15+ turi Committing les BY MONTH In November In January In February In February In February In February In February In March LED HIS TEA Player Davis Johnson Lykes Notae J. Robinson Toney Umude Vanover Wade Williams LED HIS TEA Player Davis Johnson	50%+:7-0 40%+:5-0 (1 <b>TURNOVE</b> 9 opponent by opp. even ff reb novers s than 15 T NA NA S NA NA NA S NA NA NA S NA NA S NA NA S NA NA S NA NA S NA NA S NA S NA S NA S NA S NA S NA S NA S NA S NA S S NA S NA S S NA S S NA S S S S	6-3) 35 RS 20 20 20 20 20 20 20 20 20 20	99-40% 9-30%: 21-22: 21	5-4 (24-11) 19-3 7-6 2-0 20-4 13-5 21-2 6-0 4-3 6-2 7-1 4-3 <i>LUDES T</i> 20-21 3 RS 1 7 0 0 1 14 2 1 0 <i>G</i> <i>G</i> <i>G</i> <i>G</i> <i>G</i> <i>G</i> <i>G</i> <i>G</i>	Muss Er Muss Er DES Z1-22 1 - 2 - 2 - 2 - 2 - 2 - 2 - 2 - 2 -	5 (33-14) ra: 40-6 ra: 28-22 ra: 4-1 ra: 40-14 ra: 38-16 ra: 55-12 ra: 15-0 ra: 15-9 ra: 15-9 ra
FG% (Muss Era) 3FG% (Muss Era) 3FG% (Muss Era) REBOUNDING/ Out-reboundind Rebounds are e Grabbing 10+ oi Forcing 15+ turn Committing les BY MONTH In November In January In February In November In January In February In February In February In February In February In February In February In Arch LED HIS TEA Player Davis Johnson Lykes Wade Williams LED HIS TEA Player Davis Johnson Lykes (assists Notae	50%+:7-0 40%+:5-0 (1 <b>TURNOVE</b> 9 opponent by opp. even ff reb novers s than 15 T NA NA S NA NA NA S NA NA NA S NA NA S NA NA S NA NA S NA NA S NA NA S NA S NA S NA S NA S NA S NA S NA S NA S NA S S NA S NA S S NA S S NA S S S S	6-3) 35 RS t 200 200 200 200 200 200 200 200	99-40% 9-30%: 21-22: 21	5-4 (24-11) 19-3 7-6 2-0 20-4 13-5 21-2 6-0 4-3 6-2 7-1 4-3 6-2 7-1 4-3 <i>LUDES 1</i> 20-21 3 RS 1 1 0 <i>(INCLU</i> 20-21 2 RS 1 0	Muss Er Muss Er Z-22 1 - 2 2 - 2 - 2 - 2 - 2 - 2 - 2 - 2	5 (33-14) ra: 40-6 ra: 28-22 ra: 4-1 ra: 40-14 ra: 38-16 ra: 55-12 ra: 15-0 ra: 15-4 ra: 15-7 ra: 12-6 ra: 15-7 ra: 12-7 ra: 12-7 ra
FG% (Muss Era) 3FG% (Muss Era) 3FG% (Muss Era) REBOUNDING/ Out-reboundind Rebounds are e Grabbing 10+ or Forcing 15+ turn Committing les BY MONTH In November In January In February In March LED HIS TEA Player Davis Johnson Lykes Notae J. Robinson Toney Umude Vanover Wade Williams LED HIS TEA Player Davis Johnson Lykes (assists Notae Johnson Lykes (assists Notae J. Robinson	50%+:7-0 40%+:5-0 (1 <b>TURNOVE</b> J opponent by opp. even ff reb novers s than 15 T 17-18 1 NA NA 3 15 NA NA 5 NA NA 5 NA NA 5 NA NA 5 NA NA 13 NA 15 NA NA 5 NA NA NA 15 NA NA 15 NA NA 15 NA NA 15 NA NA 15 NA NA 13 NA NA	6-3) 3 RS 200 200 200 200 200 200 200 20	(9.9-40%) (9.9-30%) (21-22: 21-22:	5-4 (24-11) 19-3 7-6 2-0 20-4 13-5 21-2 6-0 4-3 6-2 7-1 4-3 LUDES 1 2-21 3 RS 1 7 0 1 1 14 2 0 6 (INCLU 2 0 0 0 0 0 0 0 0 0 0 0 0 0	Muss Ei Muss Ei DE S TIES 21-22 - 2 - 2 - 4 1	5 (33-14) ra: 40-6 ra: 28-22 ra: 4-1 ra: 40-14 ra: 38-16 ra: 15-0 ra: 15-0 ra: 15-9 ra: 15-9 ra: 15-9 ra: 15-9 ra: 16-7 ra: 15-9 ra: 15-9 ra: 16-7 ra: 15-9 ra: 16-7 ra: 15-9 ra: 16-7 ra: 15-9 ra: 15-9 ra: 16-7 ra: 15-9 ra: 16-7 ra: 15-9 ra: 16-7 ra: 15-9 ra: 16-7 ra: 15-9 ra: 16-7 ra: 15-9 ra: 16-7 ra: 15-9 ra: 12-8 ra: 15-9 ra: 12-8 ra:

JC

Wade Williams 18

ARKANSAS IN 2021-22	RANKINGS	NCAA	
---------------------	----------	------	--

FINAL			
TEAM IN THE NCAA/SEC	NCAA	SEC	NO.
3-pt Field Goal Attempts (350 ranked)	105	7	767
Assist Turnover Ratio (350 ranked)	110	4	1.13
Assists Per Game (350 ranked)	116	7	13.8
Blocked Shots Per Game (350 ranked)	71	8	4.1
Defensive Rebounds per Game (350 ranked)	52	3	27
Fewest Fouls (350 ranked)	323	10	624
Fewest Turnovers (350 ranked)	291	7	453
Field-Goal Percentage (350 ranked)	218	10	43.4
Field-Goal Percentage Defense (350 ranked)	58	4	41.2
Free Throw Attempts (350 ranked)	1	1	833
Free Throws Made (350 ranked)	1	1	633
Free-Throw Percentage (350 ranked)	32	1	76
Offensive Rebounds Per Game (350 ranked)	107	11	10.81
Personal Fouls Per Game (350 ranked)	189	6	16.9
Rebound Margin (350 ranked)	89	6	2.9
Scoring Defense (350 ranked)	145	9	68.3
Scoring Margin (350 ranked)	53	5	7.6
Scoring Offense (350 ranked)	50	4	75.9
Steals Per Game (350 ranked)	72	8	7.6
Three Pt FG Defense (350 ranked)	125	11	32.5
Three-Point Field Goals Per Game (350 ranked)	279	11	6.3
Three-Point Field-Goal Percentage (350 ranked)	320	11	30.4
Total 3-point FGM (350 ranked)	182	7	233
Total Assists (350 ranked)	40	4	512
Total Blocks (350 ranked)	37	5	153
Total Rebounds (350 ranked)	8	2	1,399
Total Rebounds Per Game (350 ranked)	50	5	37.81
Total Steals (350 ranked)	25	6	281
Turnover Margin (347 ranked)	40	4	2.6
Turnovers Forced (350 ranked)	42	5	14.84
Turnovers Per Game (350 ranked)	133	4	12.2
Won-Lost Percentage (350 ranked)	36	4	75.7

RAZORBACKS IN THE NCAA/SEC_	PLAYER	NCAA	SEC	NO.
3-pt Field Goal Attempts (347 ranked)	JD Notae	29	3	249
Assist Turnover Ratio (350 ranked)	JD Notae	312	13	1.28
Assists Per Game (348 ranked)	JD Notae	175	10	3.7
Blocked Shots Per Game (349 ranked)	Jaylin Williams	157	8	1.11
	, Stanley Umude	319	17	0.81
Defensive Rebounds per Game (350 ranked)	Jaylin Williams	6	2	8.32
Double Doubles (296 ranked)	Jaylin Williams	15	2	16
	Au'Diese Toney	296	13	3
Field-Goal Percentage (319 ranked)	JD Notae	304	11	39.6
Free Throw Attempts (345 ranked)	JD Notae	97	8	155
	Au'Diese Toney	112	11	151
	Jaylin Williams	150	13	140
	Chris Lykes	221	14	128
Free Throws Made (339 ranked)	JD Notae	95	6	120
	Au'Diese Toney	101	7	118
	Chris Lykes	129	9	112
	Jaylin Williams	176	15	102
Free-Throw Percentage (350 ranked)	Chris Lykes	34	2	87.5
	Au'Diese Toney	208 224	13 15	78.1 77.4
	JD Notae	224 307	15	77.4
Minutes Per Game (350 ranked)	Jaylin Williams JD Notae	237	4	33:08
winutes Per Game (350 ranked)	Au'Diese Toney	327	<b>4</b> 6	32:23
Offensive Rebounds Per Game (350 ranked)	Au'Diese Toney	171	8	2.28
Points Per Game (350 ranked)	JD Notae	61	2	18.3
Rebounds Per Game (350 ranked)	Jaylin Williams	19	2	9.8
Steals Per Game (350 ranked)	JD Notae	14	1	2.25
	Jaylin Williams	326	23	1.3
Three-Point Field Goals Per Game (349 ranked)	JD Notae	242	7	2.06
Three-Point Field-Goal Percentage (97 ranked)				
Total 3-point FGM (339 ranked)	JD Notae	123	6	74
Total Assists (347 ranked)	JD Notae	97	8	134
	Davonte Davis	266	14	102
	Jaylin Williams	322	16	95
Total Blocks (347 ranked)	Jaylin Williams	110	7	41
	Stanley Umude	208	15	30
	JD Notae	311	20	25
Total Field Goal Attempts (345 ranked)	JD Notae	2	1	589
	Stanley Umude	322	15	352
Total Field Goals Made (343 ranked)	JD Notae	26	2	233
	Stanley Umude	282	16	162
Total Minutes (350 ranked)	JD Notae	49	3	1192:47
	Jaylin Williams	61	4	1170:38
	Au'Diese Toney	64 216	5 15	1165:50
	Stanley Umude Davonte Davis	316 328	15 17	1028:38 1025:13
Total Points (349 ranked)	JD Notae	328 22	2	1025:13 660
iotai Follits (345 lalikeu)	Stanley Umude	327	16	440
Total Rebounds (344 ranked)	Jaylin Williams	527	2	440 364
	Au'Diese Toney	334	17	188
Total Steals (322 ranked)	JD Notae	3	1	81
	Jaylin Williams	157	19	48
		207		

#### Some Defensive Domination During Streak

#### • Mizzou (Jan 12): Arkansas won 87-43

^ Held the Tigers to 15 first-half points (T-11th for the fewest points by a Razorback opponent on record since '69-70 season).

^ The 43 total points ties for the fewest by an opponent in the Muss era and is the 4th-lowest by an SEC opponent in school history.

^ Arkansas held Missouri to 29.2% shooting overall - the fourth lowest by an opponent in the Muss era at Arkansas - and 12.5% from 3-point range - the fifth-lowest in the Muss era.

^ Arkansas won by 44 points. It was the second-largest margin of victory in an SEC game.

#### • at LSU (Jan. 15): Arkansas won 65-58

^ The Hogs held LSU to 58 points – the third-lowest point total by LSU in the Will Wade era.
^ LSU was up eight (56-48 with 9:01 to play, Arkansas ended the game on a 17-2 run, allowing one field goal with 2:16 left.

• South Carolina (Jan. 18): Arkansas won 75-59

 $^{\rm A}$  Arkansas allowed 40 first-half points but only allowed 19 in the second half and held South Carolina to 59 points overall.

#### ^ Arkansas opened the second half on an 18-1 run.

#### • at Alabama (Feb. 12): Arkansas lost 68-67,

^ Alabama shot 37.5% 3PT (6-of-16) 1st half .... Just 7.7% (1-of-13) 2nd half. Alabama was just 24.1% from deep for the game (its 5th-worst percentage of the season).

^ Arkansas forced 24 turnovers, including six by JD Davison and five each from Jaden Shackelford and Jahvon Quinerly.

#### • at Missouri (Feb. 15): Arkansas won 76-57,

^ Arkansas used a 15-0 run and started the game with a 19-4 lead.

^ Arkansas held the Tigers to 57 points, 36.8% FG and 29.4% 3PT.

^ The 19-point lead by Arkansas was its largest ever halftime lead in an SEC road game. It was the largest halftime lead in any conference road game since being up 21 (51-30) at Texas A&M on 2/23/1991

#### • Tennessee (Feb. 19): Arkansas won 68-58,

^ 1st half, Arkansas held Tennessee to 26.9% FG and 27.3% 3PT ... 2nd half, Arkansas held Tennessee to 30% FG and 7.1% 3PT

^ Arkansas held Tennessee to 58 points, the Vols' second-lowest of the season

- ^ Overall, held the Vols to 27.1% FG its worst in an SEC game and second-worst of the season.
  ^ Arkansas only allowed three made field goals in the final 13:47 of the game.
- A Held Tennessee to multiple field-goal droughts of more than four minutes in each half.

#### • Kentucky (Feb. 26): Arkansas won 75-73,

^ Kentucky entered as the SEC leader in 3-point shooting at 35.8% but was held to 26.7% (4-of-15) – 0-of-8 int he 1st half.

- Kellen Grady was 1st in the SEC (8th NCAA) in 3PT% ... was held to 1-of-3 (all 3's) with his lone make coming with 2:21 left

#### • LSU (Mar. 2): Arkansas won 77-76,

^ LSU was just 6-of-28 from 3-point range (3-of-14 in both halves) to shoot 21.4% from deep. - Xavier Pinson (0-7) and Brandon Murray (0-5) were a combined 0-of-12 from 3PT range.

#### • LSU (Mar. 11): Arkansas won 79-67,

Arkansas held LSU to 35.3% shooting from the field and 21.1% from 3-point range.
 The 35.3% shooting is the 6th-lowest by a Razorback opponent at the SEC Tourney and the lowest since 2017.

#### • New Mexico State (Mar. 19): Arkansas won 53-48,

- ^ Held the Aggies to 17 first-half points, the fewest by a Hog opponent in an NCAA game
- ^ Forced 19 turnovers on 12 steals
- ^ Held hot-shooting Aggies to 6-of-26 shooting (23.1%) from 3-pint range
- Gonzaga (Mar. 24): Arkansas won 74-68,
- A Held the Zags to 37.5% from the field the 2nd-lowest by the Bulldogs in 2021-22 A Held the Zags to 2 assists – the 2nd-lowest by the Bulldogs in 2021-22
- ^ Held the Zags to 9 assists the 3rd-lowest by the Bulldogs in 2021-22
   ^ Held the Zags to 68 points the 3rd-lowest by the Bulldogs in 2021-22
  - \* Held the Zags to 23.8% from the 3PT the 5th-lowest by the Bulldogs in 2021-22

#### **Defensive Firsts During 9-Game Win Streak**

 Arkansas held its opponents below 40% shooting from the field each of the first six games of the nine-game win streak, including 29.2% vs Mizzou.

^ The last time Arkansas held six-straight opponents to less than 40% shooting was games 7-12 of the 2013-14 season.

^ Arkansas is the only school to hold 6-straight, major-conference opponents under 40% shooting this season.  $({\rm Hog}{\rm Stats})$ 

 For the first time in program history versus SEC competition, Arkansas held its opponents below 40% shooing in five straight games.

Arkansas is the only SEC school in the last 15 years to hold five-straight league opponents shooting under 35% (34.8%) <u>AND</u> force at least 90 turnovers in a fivegame span. (Jared Burson, ESPN researcher)

^ It is also the first time any Musselman-coached college team has held opponents to shooting below 40% in five straight.

 For the first time since Arkansas joined the SEC, the Razorbacks held league opponents below 60 points in back-to-back road games: LSU only scored 58 (Jan. 15) and Ole Miss was held to 55 Wednesday.

^ The last time Arkansas held conference opponents below 60 in back-to-back road games was TCU (L, 51-45) and Baylor (W, 88-59) in 1989 while members of the Southwest Conference.

#### 3-Ball Streak Ends After 33 Years

• Arkansas had made a 3-pointer in 1,092 games prior to going 0-of-11 from deep in the 16-point win over South Carolina on Jan 18. The last game Arkansas did not make a 3-pointer was when the Razorbacks went O-for-2 at Texas on Jan. 07. 1989.

^ It was the third-longest active streak in the NCAA at he time behind UNLV (1,144 games) and Duke (1,130 games).

^ IRONICALLY, Miss State went 0-of-14 from 3-point range vs South Carolina in 2022.

^ IRONICALLY, Arkansas made its 1,000th straight triple (by Mason Jones) versus South Carolina in Columbia in 2019

^ IRONICALLY, Vanderbilt had its 3-point streak end at of 1,080 games nearly two years ago to the date, going 0-of-25 in a home loss to Tennessee on Jan. 15, 2020. Kentucky is the only other SEC school to have a streak of 3-poniters made go over 1,000 games. The Wildcats drained a triple in 1.047 game before going 0-of-6 in an NCAA first round win over Davidson in 2018.

^ UNLV and Princeton are the only two teams to make a 3-pointer in every game they have played since the 3-point line was adopted for the 1986-87 season.

^ According to @sports\_ref database, Arkansas's 16-ponit win was the largest margin of victory in a game which the winning team did not make a 3-pointer. IRONICALLY, the previous record was 10 points by Alabama in a win over South Carolina on Jan. 12, 2011.

• Arkansas only made one 3-pointer 22 times during the 1,092-game streak. ^ The last time Arkansas made just one (1-of-9) was in the Hog's 2021 Sweet 16 win over Oral

Roberts (by Jalen Tate).

^ Five of the 22 times, Lee Mayberry saved the streak by making Arkansas' only 3-pointer,

^ Arkansas is 7-0 in games it did not make a 3-pointer since 1986-87. (HogStats.com)

#### New 3-Point Streak Starts

- After South Carolina, Arkansas started a new streak by making 7 3-pointers vs Texas A&M.
- Then at Ole Miss), Arkansas made 44.4% (8-of-18) of its triples.
- At Georgia, Arkansas made a season-best 15 3-pointers and made a season-best 56.3% from deep (15-of-28).
- Arkansas made an impressive 52.4% of its triples at Missouri (11-of-21)

#### Razorbacks/SEC Win 2022 SEC-Big 12 Challenge

- The ninth annual SEC-Big 12 Challenge took place Jan. 29, 2022, and the Razorbacks defeated West Virginia, 77-68.
- · Overall, the SEC won this year's Challenge, 6-4 thanks to wins by Arkansas, Auburn, Florida, Alabama, Kentucky and Ole Miss. The SEC has won back-to-back Challenges but the Big 12 leads 48-41 in the games overall.
- Arkansas played in its eighth consecutive Challenge and is 4-4 in such games 4-0 at home and 0-4 on the road.

- 12/04/14	at	#20 Iowa State		L	77	95
- 01/30/16		Texas Tech	(	ot) W	75	68
- 01/28/17	at	Oklahoma State		L	71	99
- 01/27/18		Oklahoma State		W	66	65
- 01/26/19	at	#13 Texas Tech		L	64	67
- 01/25/20		TCU		W	78	67
- 01/30/21	at	Oklahoma State		L	77	81
- 01/29/22		West Virginia		W	77	86

#### Win at Florida Snapped Losing Streak in Gainesville

 Arkansas claimed an 82-74 come-from-behind win over Florida (Feb. 22) on the road. The win snapped a 14-game losing streak to the Gators in Gainesville dating back to Feb. 28, 1995.

#### Alabama Was The Rarest of Losses

- The recent starting lineup of JD Notae, Au'Diese Toney, Staley Umude, Trey Wade and Jaylin Williams lost for the first time. Also, the Razorbacks lost despite reaching several metrics that have traditionally added up to a win.
- Perhaps the biggest "upset" among the numbers is Arkansas (and Coach Musselman) lost despite holding an opponent to fewer than 70 points. IT WAS THE FIRST LOSS FOR ARKANSAS UNDER MUSS IN SUCH GAMES.
- After that Alabama loss, Coach Muss fell to 42-1 at Arkansas when holding opponents under 70 points (24-1 when holding opponent between 60-69 points) and dropped to 106-8 overall as a collegiate coach (68-7 when holding opponent between 60-69 points).

#### Tennessee (on the road) Was Another Rare Loss

- After losing at Tennessee in the regular-season finale, head coach Eric Musselman said: "If coming into the game ad someone said 'You are going to have 16 offensive rebonds, you are going to out-rebound Tennessee, you are going to have less turnovers than Tennessee, you are going to have more steals than Tennessee - a high, high steals team,' I would have thought, alright, we are going to win the game."
- Arkansas played its worst half since SEC play began, allowing Tennessee to make 9-of-12 3-pointers and the Vols scored 50 first-half points ... the most since Tennessee scored 50 versus Razorbacks in Knoxville two years ago.
- However, down 23 (18:33 left), Arkansas went on a 14-2 run to get to within 11. Later, down 19 (8:44 left), went on a 24-7 run, ending on an 12-1 spurt) to get to with 2 with 16 ticks left. Arkansas came up empty on its final two possessions and Tennessee went 2-of-4 at the line to provide the four-point margin of victory.

#### IN SEC GAMES ONLY, Hogs Had the Best Defense

Arkansas allowed less than 60 points in 7 times in SEC action, including two times holding an opponent below 50 points (Mizzou had 43 and Tennessee had 48) and the Razorbacks RANKED SECOND in scoring defense in SEC games at 67.11 ppg. (Tennessee took overall as the leader over the last two games and had an SEC season average of 66.44)

Arkansas showed dramatic improvement defending the 3-point shot. The Hogs ranked 10th in the SEC in 3PT FG% defense for the season (32.7%). In 18 league games, Arkansas RANKED FOURTH in defending the 3-ball at 301%.

Arkansas held 11 SEC opponents to less than 40% shooting from the field and RANKED SECOND in the conference in field goal percentage defense for league games at 39.7%. (Auburn leads at 38.0%).

#### That's a Plus

- JD Notae lead the Razorbacks with a +328 ... +10.95 per 40 min ... +9.11 per game.
- Jaylin Williams was second on the team at +302 ... +10.32 per 40 min ... +8.16 per game
- ^ No other Razorback was over +200 with Au'Diese Toney (+184) being the closest.
- SOME IMPRESSIVE PLUS-MINUSES THIS YEAR INCLUDE:
  - Toney (+11) and Chris Lykes (+10) in a 1-point loss to Vanderbilt. Notae being +14 in the 3-point, OT win over Texas A&M

  - Williams being +18 in a 9-point win over West Virginia
  - Davis being +15 in the 4-point, OT win over #1 Auburn
  - Wade being +27 in the 19-point win at Missouri. (Wade was the only Hog over +20.) - Davis being a team-best +14 in just 18:29 played in the 10-point win over #13 Tennessee
  - Williams (+15) and Davis (+11) as neither committed a turnover in the 8-pt win at Florida
  - Lykes was +10 in a 4-pt loss at UT ... including +18 in the 2nd half, Hogs outscored UT 45-28
  - Notae, who scored all 18 of his pts in the 2nd half vs Vermont, was +11 in the 4-pt win
- Davis was the only Hog in double figure vs Gonzaga at +10
  - Williams was the only Hog in the positive (+2 in 33:36 minutes) in the 9-pt loss to Duke

#### Notae & Williams Make NCAA West Regional All-Tourney

• JD Notae and Jaylin Williams were voted to the NCAA West Regional All-Tournament team.

- ^ Notae averaged 17.5 points, 5.3 rebounds 4.3 assists and 3.0 steals.
  - Had 17 and 18 points in the first two rounds and 21 in the win over Gonzaga
- Had 8 steals in the NM State game (tying a school record for most in an NCAA game)
- ^ Williams averaged a double-double (14.3 pts and 11.8 rebs).
  - Had a double-double in all four NCAA games and added 10 assists

## - His 15 boards vs NM State is a school record for most in an NCAA ga,e

#### Notae Tabbed All-American; Selected USBWA District POY

JD Notae was the National and SEC Sixth Man of the Year last season. However, he was not on any preseason national teams or watch lists. The postseason was a different story as Notae earned seven All-American honors.

- AP / Sporting News / USBWA / NCAA.com / Field of 68 / Dick Vitale / College Hoops Today
- ^ He is the 33rd All-American in Razorback basketball history and the fourth in as many years. Notae was also voted USBWA District VII (TX, ARK, LA) Player of the Year.
- ^ Bobby Portis in 2015 is the only other Hog to be District Player of the Year

#### Williams Gets National Honors

Jaylin Williams was 1 of 6 players named to the All-Glue team by The Athletic (Seth Davis). ^ It is the second straight year a Razorback has been honored by the Athletic as Justin Smith was selected to All-Glue Team last season.

Williams, who was voted to the SEC All-Defensive Team, was named to the CollegeInsider. com Lefty Driesell Defensive All-America Team.

#### Notae and Williams Named All-SEC: All-District

- JD Notae and Jaylin Williams are the first pair of Razorbacks to be selected for the Coaches All-SEC first team since Scotty Thurman and Corliss Williamson accomplished the feat in the 1994 and 1995 seasons.
- ^ Note: Todd Day and Lee Mayberry were named first team All-SEC by the AP in 1992 and both were named the coaches All-SEC team - one team, 11 members.
- Williams added SEC All-Defensive team honors to join Daniel Gafford (2019) and Lee Mayberry (1992) are the only Razorbacks to be named first team All-SEC and selected to the SEC All-Defensive team.
- With Notae earning 1st team honors and Williams being 2nd team by the media, it marked the first time since 2018 two Razorbacks were honored by both the coaches and media.
- Notae and Williams were additionally selected for the USBWA 10-person All-District VII team and the NABC All-District 20 second team.

#### Notae Scores 1,000th Point ... Again • Record Book Finish

- JD Notae scored his 1,000th point in a Razorback uniform versus Texas A&M in the SEC semis. He finished his two-year Razorback career with 1,070 points.
- ^ He only scored five points in that A&M game, but the 3rd, 4th and 5th points were an oldfashion 3-point play early in the second half to give him exactly 1,000 at Arkansas. ^ Scored 410 points last season and scored 660 this season.
- ^ Became the 45th player to score 1,000 points in a Razorback uniform. He tied Daryl Macon for 36th on the school's all-time list.
- ^ The 6th Razorback to accomplish the feat in two seasons joining Mason Jones (1,146), Jaylen Barford (1,087), Macon (1,070), Bobby Portis (1,047) and Dusty Hannahs (1.047).
- Notae scored 929 points in two seasons at Jacksonville and scored his 1,000th career point six games into last season – at the 5:09 mark of 2nd half versus Central Arkansas. ^ Notae had 1,99 career points in his four seasons.

#### **TAKING CHARGE**

<ul> <li>According</li> </ul>	g to records	available (back to 2016-17), the following is a breakdown of the
Razorbac	ks taking cha	arges.
Year	Team Tot	Player Leaders
2016-17:	24	5 by Dustin Thomas and Anton Beard
2017-18:	47	8 by 3 players
2018-19:	71	27 by Isaiah Joe
		24 by Gabe Osabuohien
2019-20:	43	18 by Isaiah Joe (missed 5 games to injury)
2020-21:	60	16 by Jaylin Williams
2021-22:	81	54 BY JAYLIN WILLIAMS (NCAA 2021-22 LEADER)

15 by Chris Lykes

**RECORD BOOK UPDATES** ^ His 660 points scored this season is 8th-tied on the Razorback top 10. ^ His 589 field goal attempts is a Razorback single-season record ^ His 249 3-point attempts for the season ranks 3rd ^ His 81 steals led the SEC but was 1 shy of the Razorback top 10 \* His 287 field goal attempts in SEC games (despite missing one game) is an Arkansas record. The previous mark was 270 field goal attempts in SEC games by Mason Jones. \* His 19.71 scoring average in SEC games ranks 5th in school history for single-season. ^ His 335 points scored in SEC games ties Bobby Portis for 4th. (Notae played 17 games compare to Portis' 18). ^ His 115 field goals made in SEC games ranks 8th on the school's single-season list. ^ His 116 3-point attempts in SEC games ranks 10th. ^ His 32 steals in SEC games ties for 9th. Williams Sets Season Rebound Marks • With 10 boards vs Duke in the Elite 8, Williams finished with 364 rebounds for the season to set the school record. ^ 349 by Derek Hood in 1999 was the record. 9.84 season rebound average ranks 5th HAD 183 REBOUNDS IN SEC GAMES TO BECOME THE PROGRAM'S LEADER Bobby Portis previously held the mark with 168 rebounds in SEC games in 2015. ALSO SET THE SCHOOL RECORD FOR REBOUND AVG IN SEC GAMES AT 10.17. - The previous record was 9.50 by Derek Hood (1999) JD Degree JD Notae closed the regular-season with a scoring flurry. However, he could not catch Scotty Pippen Jr., for the overall and SEC only scoring titles ^ OVERALL: Notae was 2nd in the SEC at 18.33 ppg - Pippen led at 20.44. \* SEC ONLY: Notae was 2nd at 19.71 ppg – Pippen led at 22.17. Notae LEAD in the SEC (14th in the NCAA) in steals at 2.25 while his 81 total steals ranked 3rd-best in the NCAA. \* He has a steal in 30 of 36 games. ^ Notae has at least two steals 24 times, including six times with four or more. • AT GEORGIA: Notae had 23 points and added nine rebounds (all defensive), six assists and three steals.

<sup>^</sup> Became the first Hog to get 23+ points, 9+ rebounds and 6+ assists <u>IN AN SEC GAME</u> since Courtney Fortson in an OT win versus Auburn on 2/6/2010 (24-10-7) (HogStats).

- VS AUBURN: Scored a game-high 28 points, making a career-high 11-of-14 at the line, with a career-high four blocked shots, five rebounds, a team-best three assists and three steals.
   \* Had a Musselman-era, single-game record 17 DEFENSIVE BALL TOUCHES (deflections, steals, blocked shots).
- VS KENTUCKY: Scored a game-high 30 points and dished out an SEC career-best eight assists.

^ Became the first Razorback to have at least 30 and 8 <u>IN ANY GAME</u> since the Hogs joined the SEC (1991-92).

^ Additionally became the first SEC player to have at least 30 and 8 versus an AP top 10 team in the last 25 years,

- VS NEW MEXICO STATE: Led the team with 18 points and eight steals.
- ^ The eight steals tied for the most by a Razorback in an NCAA game and tied for second-most by a Razorback in any game.
- VS GONZAGA: Led the team in points (21), assists (6), steals (3) and blocked shots (2) while adding six rebounds.

^ The first Hog in at least 25 years to get at least 21 points, 6 rebounds, 6 assists, 3 steals and 2 blocks in a game.

• Overall, Notae is getting it done on both ends of the floor

•	In 36 gms for	r 2021-22 season,	Notae:	led	the	team	in	assists

led the team in steals	20x	1st on the team
led the team in scoring	18x	1st on the team
led the team in blocked shots	11 x	2nd on the team
led the team in rebounds	4х	2nd on the team

21x 1st on the team

#### Notae Notables

 JD Notae led the SEC in steals, ranked 2nd in scoring, was 10th in assists and was 15th in defensive rebounding.

# ^ He is the ONLY PLAYER to rank among the SEC top 15 in those four categories. BIG GAMES

• Scored 30 in the season opener versus Mercer. Added a then career-high seven steals.

• Times a Raze			all 20 minutes (	of a half – a	II second half unless	(noted).
JD Notae Jaylin Wil Chris Lyke	lliams		Stanley Umu Trey Wade		Au'Diese Toney Davonte Davis	13x 2x
Mercer J UNI J vs Cincy J Vs Penn J LR A vs Okla J at Miss St J Vandy J Mizzou J at LSU J USC J TX A&M J at Ole Miss J WVU J at UGA S Auburn J at Bama J Tennessee A at FLA J Kentucky J LSU S at Tenn J vs LSU J vs TX A&M A vs Vermont S	JD Notae, JD Notae, JD Notae, Au'Diese JD Notae, Au'Diese JD Notae, JJD Notae, JJD Notae, JD Notae, JD Notae, JD Notae, JD Notae, Au'Diese JD Notae, Au'Diese JD Notae, Au'Diese Stanley U Jaylin Wil JD Notae, Stanley U Stanley U Stanley U Stanley U	Davonte Toney Au'Diese liams Stanley L (1st) liams, Au' liams, Sta Au'Dlese Mude (1st (45 in OT Jaylin Wi Toney (1st Stanley L Stanley L	Toney, Chris Lyl Davis Toney, Davonte Imude Diese Toney nley Umude (+! Toney, Trey Wac Toney, Trey Wac Coney, Trey Wac Coney, Jaylin Willian Iliams Diage Toney Iliams, Trey Wac	e se		ed all 40 wice this A State 41): Toney 2:23) nd Toney

^ He was the sixth Razorback to score at least 30 in a season opener.

- ^ It marked the 134th time in Arkansas history a player has scored at least 30 points and Notae was the 50th Razorback to accomplish the feat.
- · Scored a game-high 28 in the win over Penn. Added nine rebounds and five assists.
- ^ Was 13-of-24 from the field
- ^ When Penn got to within 10 with 4:11 left, Notae went on a personal 8-0 run to put Arkansas up 18 with 27 seconds left.
- Versus Northern Iowa, JD Notae just missed his second career triple-double with 17 points, 9 assists and 8 rebounds. Oh, by the way, he only committed one turnover in 38:52 minutes played.
- ^ Notae is the first Razorback to get at least 17 points, 8 rebounds and 9 assists in a game since Courtney Fortson's triple-double (20-10-11) against North Carolina Central on 12/10/2008. (HogStats)
- Versus Charlotte, recorded his sixth career double-double with 23 points and 10 rebounds. He added four steals as well.
- At Texas A&M, scored 31. It was his best effort as a Razorback.
- ^ Scored 12 points to start game as Arkansas raced out to a 20-9 lead.
- ^ Scored seven in a 13-3 run to cut Arkansas deficit from 11 to 1 with 1:08 to play.
- Versus South Carolina, had 17 points, 7 rebounds, 5 assists and tied his then career-high with three blocked shots.
- Versus Auburn, scored 28 points thanks to career-high 11-of-14 free throws and a career-high four blocked shots.
- NATIONAL AND SEC POW: Scored a game-high 22 at Florida, including 5 straight points late to seal the win ... Scored a game-high 30 with an SEC career-best 8 assists vs Kentucky adding a blocked shot with 8 seconds left.
- Versus New Mexico State, had a career-high eight steals tying the most by a Hog in an NCAA game and for 2nd-most for any game.
- Versus Gonzaga, Led the team in points (21), assists (6), steals (3) and blocked shots (2) while adding six rebounds. He was the first Hog in at least 25 years to reach each of those numbers in the same game.

#### Notae Earns National and SEC Weekly Honors

- JD Notae averaged 26.0 points, 5.5 assists and 3.5 rebounds in wins at Florida and against #6/3 Kentucky. For his efforts, Notae was named both the National Player of the Week by both ESPN and Andy Katz/NCAA March Madness as well as being tabbed the SEC Player of the Week.
- At Florida, Notae had a team-high 22 points while adding six rebounds, three assists and two blocked shots in helping Arkansas snap a 14-game losing streak to the Gators in Gainesville. Notae scored five key points late in the game to secure the win. First, with Arkansas up one with 1:06 left, he drained a 3-pointer to put Arkansas up four. Then, after a defensive stop, Notae sank two free throws with 40 ticks left for a six-point cushion.
- Versus Kentucky, Notae had 30 points and eight assists as the Razorbacks defeated the Wildcats. He became the first Razorback to have at least 30 and 8 in any game since

#### the Hogs joined the SEC (1991-92). He additionally became the first SEC player to have at least 30 and 8 versus an AP top 10 team in the last 25 years. It was the third time Notae has scored at least 30 points this season and his eight assists both tied a season-high and were a career-high in an SEC game. Notae led Arkansas to a 15-2 run to start the game versus Kentucky with eight points and two assists. (Notae accounted for 12 of the first 15 points.) While he only scored once inside the final 11:07, four of his eight assists came during the span, including assists on two of Jaylin Williams's three field goals when Williams scored 10 straight for the Hogs (3 FG and 4 FT) inside the final 4:38. His eighth assist of the game came with 1:22 left (to Williams) that put Arkansas up one (71-70), a lead the Hogs would not relinquish. Finally, up four with nine seconds left, Notae blocked a Ty Ty Washington shot to help seal the win. If There is a J-Will; There is a Way • Jaylin Williams played phenomenal basketball since SEC play began. • Over the last the last 23 games, he collected his 1st (at Texas A&M), 2nd (vs Missouri), 3rd (at LSU), 4th (vs Texas A&M), 5th (vs West Virginia), 6th (Auburn), 7th (at Alabama), 8th (at Missouri), 9th (vs Tennessee), 10th (at Florida), 11th (vs Kentucky), 12th (vs LSU), 13th (vs Vermont), 14th (vs NM State), 15th (vs Gonzaga) and 16th (vs Duke) double-doubles. • TWICE, WAS TABBED SEC CO-PLAYER OF THE WEEK JAN. 24 AND FEB. 21. • DURING THE LAST 22 GAMES, ARKANSAS WAS 18-4 AND WILLIAMS: ^ Recorded a double-double 15x. ^ Scored in double figures 19x - including a career-high 22 at Bama, 19 vs Duke; 19 vs USC, 19 vs LSU ^ Grabbed double-digit rebounds 16x - including a career-high 16 vs Tennessee, 15 vs NM State (the most by a Hog in an NCAA game) and 15 versus West Virginia (who only had 26 as a team). ^ Made 14 of his 17 3-pointers on the season. • SINCE SEC PLAY BEGAN:

- ^ In the SEC opener at Mississippi State, he had six assists and three blocked shots
- ^ He tied a then career high with 13 rebounds at LSU.
- ^ Followed that with a then career-high 19 points versus South Carolina.
- ^ Had a career-high six steals versus with a double-double in the Texas A&M win
- ^ Just missed his career-high with 18 points at Ole Miss, making 2-of-3 from 3-point range.
- ^ Had a then career-high 15 rebounds versus West Virginia.
- ^ Score a career-high 22 points at Alabama.
- ^ Grabbed a career-high 16 rebounds versus Tennessee.

^ Had double-doubles in all four NCAA games, including 15 boards vs New Mexico St - the most by a Hog in an NCAA game

#### Why Williams Made The Athletic's All-Glue Team

#### PASSING

· Javlin Williams was among the SEC leaders in assists for the first two-thirds of the season. In fact, he was one of 4 players 6-10 or taller to average at least 3.0 assists over the span. However, when his scoring went on the rise, his assists went down.

#### ^ However, had three assists in each of his last three games (NW State, Gonzaga and Duke)

#### But for the season:

- ^ Led the team in assists 7x
- ^ Posted a then career-highs of 5 assists in each of the first 2 games (Mercer and Garner-Webb)
- ^ Then, had a career-high seven assists (in game 3) versus Northern Iowa.
- ^ He also led the team with:

- four assists versus Cincy • six assists vs Penn - six assists at Miss State • four assists at Missouri • three assists vs Vermont **DEFENSIVE DISRUPTION** 

• Drew an NCAA-best 54 charges with 48 steals and 41 blocked shots for a total of 143 big defensive plays.

• Led the team by taking 16 charges last season and led the NCAA by taking 54 charges this season.

^ Took multiple charges in a game 18x this season.

#### ^ Took four charges three times:

- Vs Cincinnati, including one with nine seconds left to help seal the win.
- At LSU, including one with 59 seconds left that helped secure the win.
- Vs Tennessee, three over the final 2:09 in the first half.
- ^ Took three charges 5x: G-Webb. at TX A&M (1/8), at UGA, at FLA, LSU (3/2).
- ^ Took two charges 9x: UCA, TX A&M, Ole Miss. WVU, Miss State, AUB, Bama, Zags, Duke
- Was 2nd on the team and 23rd in the SEC in steals with 1.30 avg (48 total).
- ^ Led the team in steals 7x times.
- ^ Had a career-high six steals at home vs Texas A&M.
- ^ Had a then career-high three steals vs Charlotte and at LSU.



# 2021-22 SEC POSTSEASON HONORS

#### **FIRST TEAM ALL-SEC - COACHES JD NOTAE, ARKANSAS JAYLIN WILLIAMS, ARKANSAS**

Walker Kessler, Auburn Jabari Smith, Auburn Oscar Tshiebwe, Kentucky Tari Eason, LSU Iverson Molinar, Mississippi State Santiago Vescovi, Tennessee Scotty Pippen Jr., Vanderbilt

#### **SECOND TEAM ALL-SEC - COACHES**

Jaden Shackelford Alabama Colin Castleton, Florida TyTy Washington Jr., Kentucky Sahvir Wheeler, Kentucky Darius Days, LSU Kobe Brown, Missouri Kennedy Chandler, Tennessee Quenton Jackson, Texas A&M

#### **SEC ALL-FRESHMAN - COACHES**

Charles Bediako, Alabama JD Davison, Alabama Jabari Smith, Auburn TyTy Washington Jr., Kentucky Brandon Murray, LSU Devin Carter, South Carolina Kennedy Chandler, Tennessee Zakai Zeigler, Tennessee

#### **SEC ALL-DEFENSIVE - COACHES** Keon Ellis, Alabama JAYLIN WILLIAMS, ARKANSAS

Walker Kessler, Auburn

Oscar Tshiebwe, Kentucky Zakai Zeigler, Tennessee

#### **"OF THE YEAR" HONORS - COACHES**

Coach of the Year: Bruce Pearl, Auburn Player of the Year: Oscar Tshiebwe, Kentucky Scholar-Athlete of the Year: Jordan Wright, Vanderbilt Freshman of the Year: Jabari Smith, Auburn Sixth-Man of the Year: Tari Eason, LSU Defensive Player of the Year: Walker Kessler, Auburn

#### SEC COMMUNITY SERVICE TEAM

#### Keon Ellis, Alabama JD NOTAE, ARKANSAS

Dylan Cardwell, Auburn Anthony Duruji, Florida Jabri Abdur-Rahim, Georgia Lance Ware, Kentucky Efton Reid, LSU Jarkel Joiner, Ole Miss Isaac Stansbury, Mississippi State Javon Pickett, Missouri Jacobi Wright, South Carolina John Fulkerson, Tennessee Everett Vaughn, Texas A&M Trey Thomas, Vanderbilt

#### FIRST TEAM ALL-SEC - AP

u-Scotty Pippen Jr., Vanderbilt u-JD NOTAE, ARKANSAS u- Oscar Tshiebwe, Kentucky Walker Kessler, Auburn

Jabari Smith. Auburn

#### SECOND TEAM ALL-SEC - AP

Kennedy Chandler, Tennessee Iverson Molinar, Mississippi State Colin Castleton, Florida Tari Eason, LSU **JAYLIN WILLIAMS, ARKANSAS** 

## "OF THE YEAR" HONORS - AP

SEC Player of the Year: (u) Oscar Tshiebwe Kentucky SEC Coach of the Year: Bruce Pearl, Auburn SEC Newcomer of the Year: Jabari Smith, Auburn

u-Unanimous selection

# 2021-22 SEASON AWARDS

#### **JD Notae**

- ALL-AMERICAN (3rd team)
- ALL-AMERICAN (3rd team)
- ALL-AMERICAN (3rd team) • ALL-AMERICAN (3rd team)
- ALL-AMERICAN (HM)
- ALL-AMERICAN (HM)
- ALL-AMERICAN (5th team)
- NCAA West Regional All-Tournament Team • District VII Player of the Year (USBWA)
- All-District VII (USBWA)
- 2nd team All-District 20 (10 total players honored) by NABC
- 1st Team All-SEC (Coaches)
- 1st Team All-SEC (Associated Press 1 of 3 unanimous picks)
- 1st Team All-SEC (USA TODAY Network 1 of 2 unanimous picks)
- SEC Community Service Team
- National Player of the Week (Feb. 28) ESPN / NCAA.com (Andy Katz)

**Associated Press** 

**USBWA** 

NCAA.com (Andy Katz)

CollegeHoopsToday,com

The Field of 68 (Rob Dauster)

All-Rolls Royce (Dick Vitale)

- SEC Player of the Week (Feb. 28)
- Portsmouth Invitational Tournament

#### Ranked 8th in the SEC in blocked shots (1.11)

\* Tied a career record with four blocked shots in the SEC guarterfinal vs LSU ^ Had three blocked shots three times and two rejections eight times

#### REBOUNDING

- · Jaylin Williams pulled down double-digit rebounds 20 times.
- ^ Double-digit rebounds in 18 of the last 24
- \* Had double-doubles in 16 of the last 23
- ^ Ranked 2nd in the SEC (6th NCAA) in defensive rebounds (8.32)
- ^ Ranked 2nd in the SEC (19th NCAA) in overall rebounds (9.84)
- ^ Ranked 2nd in the SEC (15th NCAA) in double-doubles (16)
- ^ Had a career-high 16 rebounds including 15 defensive vs Tennessee
- ^ Had 15 boards vs NM State, the most by a Hog in an NCAA Tournament game
- ^ Pulled down a then career-high 15 rebounds vs West Virginia
- ^ Pulled down a then career-high 13 rebounds twice this season - 1st had 13 vs UCA, including 9 defensive (8 defensive in the first half alone) - 2nd had 13 at LSU, including 12 defensive
- ^ Other double-digit rebound games:
  - 11 vs Cincy 11 vs Mizzou 11 vs Texas A&M 10 vs Vandy 10 at LSU 11 vs Auburn
  - 10 at Alabama 11 at Mizzou 10 at Florida 12 vs Kentucky 10 vs LSU 11 vs LSU (SEC) • 10 vs Vermont • 12 vs Gonzaga • 10 vs Duke

#### Williams Named SEC co-Player of the Week Part 1

- · Jaylin Williams averaged 16.5 points and 10.0 rebounds to be named SEC co-Player of the Week (Jan. 24). He shared the honor with Auburn's Walker Kessler.
- Overall versus Texas A&M, Williams became the first major conference Division I player to have at least 14 points, 11 rebounds, six steals, three blocked shots and three assists since November 2010, according to Sports Reference.
- vs. South Carolina, only played 26 minutes due to foul trouble but still scored a career-high 19 - hitting a career-high 9-of-10 free throws.
- vs. Texas A&M, record his fifth double-double of the season with 14 points and 11 rebounds ... Added a career-high six steals with three assists and three blocked shots.

#### Williams Named SEC co-Player of the Week Part 2

- Jaylin Williams averaged 13.0 points and 13.5 rebounds to be named SEC co-Player of the Week (Feb. 21). He shared the honor with Vanderbilt's Scotty Pippen Jr.
- At Missouri, Williams had 13 points and 11 rebounds while leading the team in assists (4) and blocked shots (2). He did most of his damage in leading Arkansas to a 46-27 halftime lead with seven points, seven rebounds and four assists.
- In the Tennessee win, Williams posted a career-high 16 rebounds (15 defensive), including 10 first-half boards. He tied for the game-high honors with 13 points. In the second half, Arkansas out-scored the Volunteers by nine as Williams led all players with nine points and six rebounds in the period. Williams additional drew four charges, tying his career high for a third time this season, and moving his school-record total to 41 on the season.

#### Umude Gets NABC All-Star Nod

- Stanley Umude helped Arkansas to an NCAA Elite 8 finished and was rewarded by going to New Orleans during the Final Four weekend to play in the National Association of Basketball Coaches/Reese's College All-Star Game.
- · Umude was the 10th Razorback to play in the NABC All-Star Game and first since 2017 (Moses Kingsley). Others to play in the game include Sidney Moncrief (1979). Scott Hastings (1982). Darrell Walker (1983), Alvin Robertson (1984), Andrew Lang (1988), Ron Huery (1991) and Lee Mayberry (1992) and Darrell Hawkins (1993).

#### Zero for 6

- Twice this season at Georgia and at Missouri –Stanley Umude made 6 treys in a game.
- Led the Hogs to the win at Georgia with a season-high 31 points, a season-high four assists and MAKING A CAREER-HIGH SIX 3-POINTERS.

^ Up 4 (32-28) with 4 minutes left in the 1st half. Umude scored 23 points as part of a 41-14 run that - including back-to-back 3's to end the run in the second half for a 23-point lead. VIDEO: **MUSS ON THE 3's** 

- Jaylin Williams ALL-GLUE TEAM (1 of 6) by The Athletic (Seth Davis) Lefty Driesell Defensive All-America Team (1 of 31) by CollegeInsider.com The Sporting News (Mike DeCourcy)
  - NCAA West Regional All-Tournament Team
  - All-District VII (one 10-person team) by USBWA
     2nd team All-District 20 (10 total players honored) by NABC
  - SEC All-Defensive Team (Coaches)
  - 1st Team All-SEC (Coaches)
  - 2nd Team All-SEC (Associated Press)
  - SEC co-Player of the Week (Jan. 24)
  - SEC co-Player of the Week (Feb. 21)
  - SEC Winter Academic Honor Roll

#### **Stanley Umude**

- NABC Reese's All-Star Game
- Portsmouth Invitational Tournament

#### **Davonte Davis**

- SEC Winter Academic Honor Roll
- ^ Was the only Hog in the last 25 years to get 31+ pts, 4+ rebounds, 4+ assists, 2+ steals and 2+ blocks in a game. (HogStats)
- At Missouri, he also MADE SIX 3-POINTERS and scored a game-high 23 points.
- Umude was additionally 6-of-6 at the free throw line versus Vermont both season highs.

#### Umude Found Groove Once SEC Play Began; Getting Better

 Stanley Umude has found his grove once SEC play began, leading the team in scoring five times, and has continued his strong play since postseason began (SEC and NCAA)

BIG SEC GAMES								
at Miss State	7-12 FG	2-4 3PT	3-4 FT	3 reb	2 st	19 pts		
vs Vandy	11-20 FG	3-7 3PT	3-4 FT	3 reb	3 stl	28 pts		
at Georgia	12-20 FG	6-8 3PT	1-2 FT	4 reb	4 ast	31 pts		
at Alabama	7-11 FG	3-7 3PT	2-2 FT	9 reb	2 ast	19 pts		
at Mizzou	8-13 FG	6-9 3PT	1-4 FT	5 reb	2 blk	23 pts		
LSU	8-16 FG	3-8 3PT	4-4 FT	5 reb	1 ast	23 pts		
at Tennessee	5-13 FG	3-9 3PT	2-2 FT	3 reb	0 ast	19 pts		
		• BI	G POSTSI	EASON G	AMES •			
vs TX A&M	7-13 FG	3-5 3PT	3-2 FT	3 reb		20 pts		
vs Vermont	6-11 FG	3-4 3PT	6-6 FT	9 reb		21 pts		
vs Duke	4-8 FG	2-6 3PT	4-4 FT	1 reb		14 pts		
• UMUDE IN NON-SEC GAMES / SEC GAMES / POSTSEASON •								
NON-SEC	14 gms	.450 FG	.240 3PT	.667 FT	4.5 rpg	8.6 ppg (5th on the team)		
SEC	18 gms	.460 FG	.396 3PT	.673 FT	4.7 rpg	13.9 ppg (2nd on the team)		
Postseason	6 gms	.481 FG	.407 3PT	1.000 FT	4.7 rpg	12.8 ppg (2nd on the team)		

#### Au'Some In KC

- Au'Diese Toney was named Hall of Fame Classic MVP as he led the team in both scoring (16.0 avg) and rebounding (9.0 avg)
- ^ Scored 13 vs K-State and 19 vs Cincinnati while grabbing nine rebounds in each game.
- ^ Was a combined 12-of-15 at the free throw line in Kansas City.
- ^ Held Cincy's top offensive player, Jeremiah Davenport, to zero points on 0-of-4 shooting.

#### Toney at the Line

• Au'Diese Toney ranked 7th in the SEC in free throws made (118) and 13th in FT% (.781).

• Toney made 23 straight FT in the latter part of the season and made 37 of his 39, including four games going 6-of-6 at the line and once going 8-of-10.

However, he was just 3-of-8 at the line in the NCAA Tournament.

#### Toney, Toney, Toney

- Au'Diese Toney was arguably Arkansas' best defender while being a key scorer and the team's second-best rebounder over the last 22 games.
- ^ Locked down the team's "LOCK DOWN DEFENDER" award numerous times.
- ^ Averaged 10.0 points and while shooting 80.2% from the FT line. ^ Averaged 5.0 rebounds including three double-doubles
- led the team with 2.14 offensive boards per game, including 8 games with at least 3

• Versus Vandy, Au'Diese Toney had his first 20-point game as a Razorback, scoring 16 of his

20 in the 2nd half (5-of-5 FG)

- ^ Tied a season-high with three assists.
- ^ Was 6-of-7 from the field including 5-of-5 in the 2nd half
- ^ Was 7-of-9 at the free throw line.
- at LSU, Toney played a season 38:40 (including the whole second half). ^ Had 12 points (4-of-8 FG • 4-of-6 FT) with four rebounds.
- Versus South Carolina, Toney pumped in 13 points with eight rebounds (5 offensive) and a season-high three steals.
- Versus West Virginia, Toney turned in his best offensive and defensive game since the Hall of Fame Classic. First, he scored a team-best 19 points (6-of-8 FG and 7-of-8 FT) with seven rebounds and a season-high three assists. On defense, he held WVU's leading scorer Taz Sherman to 4-of-11 shooting and seven of Sherman's 15 points came in the final 2 minutes.
- Versus Auburn, turned in his second double-double as a Razorback with 14 points and 10 rebounds (5 offensive boards).

- Versus Tennessee, was just 1-of-6 from the field, but was 6-of-6 at the line. However, he grabbed 10 rebounds (four offensive) and held UT's leading scorer to 7 points (2-of-13 overall and 1-of-9 from 3-point range).
- Versus LSU, was as efficient as he has been in SEC games, coring 18 points on 6-of-9 shooting and making 6-of-6 at the line. He was once again a standout on defense, helping hold Xavier Pinson to 5-of-21 shooting (0-of-7 3PT).
- Vs LSU (SEC), turned in his third double-double as a Razorback with a season-high 22 points (6-11 FG, 8-10 FT) and 10 rebounds (season-high 7 defensive boards).
- Versus Gonzaga, grabbed seven rebounds (four offensive) with nine points and two blocks.

#### Lykes Likes Line (Clutch Inside 3 Minutes)

- Chris Lykes had two impressive streaks at the free throw line, including 21 straight at the line spanning 5 games earlier in the year and a streak of 19 straight. He was a perfect 13-of-13 at the line in the NCAA
- IN 2021-22 .... INSIDE THE FINAL 3 MINUTES OF GAME (AND OT), LYKES MADE 46-0F-49 (93.8%) AT THE FREE THROW LINE.

#### **BIG GAMES FOR LYKES**

- He led the team in scoring in back-to-back games with 26 points versus Northern Iowa and 14 versus Kansas State.
- ^ The 26-point performance versus UNI was two points off his career high and his 17th career 20-point game. It was just the 11th time since Arkansas joined the SEC (1991-92) that a Razorback scored 26+ points off the bench. (HogStats)
- ^ Versus K-State, scored a game-high 14 pts (tied) and was 10-of-10 from the free throw line inside the final 1:46 to seal the win.
- ^ Versus Cincinnati, Lykes was 8-of-10 from the free throw line, including 4-of-4 inside the final 21 seconds to seal the win.
- · He only scored nine points versus UCA but had a season-high five assists.
- Versus Hofstra, Lykes made four 3's to tie a season high and had a season-high three steals.
   A Lykes was 4-of-9 vs Hofstra and he was 4-of-7 versus UNI
- ^ Between those games (7 game span) he was just 4-of-22 from deep.
- Lykes led Arkansas versus Elon, scoring 21 points on just eight field goal attempts. He was
   12-of-12 at the line.
- **At Georgia**, Lykes only scored nine points but he had season-highs in assists (7) and steals (4). Three of the steaks came on UGA inbounds passes after a Razorback score.
- Versus Miss State: Continued his strong play with 10 points, two rebounds, two assists and two steals ... Also, on the defensive end, the players he guards did not score in his nearly 20 minutes of action. Sealed the win with a 3-pointer with 25 seconds left.
- At Tennessee: Coach Musselman said it was Lykes best game since SEC play began ... Scored 15 points (making 4-of-7 FG and 3-of-5 3 PT) while going 4-of-4 at the line ... Added three assists and three steals ... Was a team-best +10 for the game and +18 in the second half.
- vs LSU (SEC): Pumped in 18 points (including 6 straight to give Arkansas a lead its would not relinguish as the first half ended) ... Was 7-of-8 at the line and added three steals.
- vs NM State (NCAA): Was a perfect 7-of-7 at the line, all inside the final 5:24... Was 4-of-4 inside the final 10 seconds to give Arkansas a 4-point lead both times.

#### **Devo "Saved Us"**

- Davonte Davis "saved us" with his play in the first half versus Vermont, said head coach Eric Musselman.
- ^ Had 10 of his 14 points in the period making 4-of-5 from the field (1-1 3PT) with all three of his assists ... Was +12 in the first half to be the only Hog in double figures in Plus-Minus
- \* His play should not come as a surprise. Davis burst onto the national scene in last year's NCAA Tournament, helping the Razorbacks reach the NCAA Elite 8.
- Davis reached double figures in 5-of-8 of his NCAA Tournament games
- ^ In eight career NCAA games, averages 11.0 ppg  $\cdot\,$  4.75 rpg  $\cdot\,$  Shooting  $\,$  46.3% FG and 90% FT

#### Davis Had Career Game vs Oklahoma

- · Davonte Davis was the lone bright spot in the loss to Oklahoma.
- Scored a career-high 26 points his 2nd career 20-point game previous career-high was 20 vs Georgia (1/9/21)
- Made and took a career-high 9-of-21 FG
- Made and took a career-high 4-of-8 3PT entered the game with just 6 career 3's made in 39 games

#### Davis Comes Up Big in Big Wins

- Auburn, Davis had a career-high five steals. He was +15 (the only Hog in double digits for Plus-Minus) in the six-point win.
- Tennessee, drained 2-of-3 from 3-point range with four rebounds (three offensive)
- At Florida, was 7-of-10 from the field (2-of-3 3PT) and led the team with four assists while adding six rebounds with ZERO TURNOVERS.
- **Kentucky**: Led the team with a +4, playing 31:23 off the bench ... Was 5-of-7 at the line (3of-3 in one trip to put the Hogs up two with 5:22 left – and made two FT inside the final 13 seconds to keep it a 2-possession game ... Made a key defensive rebound with five seconds left, saving the ball from going out of bounds after an Au'Diese Toney blocked shot.
- LSU: Yet again led the team in Plus-Minus (+5) in a one-point game in 30:46 played ... Had four assists ... Scored his lone basket with Arkansas down 7 with 6:13 left as he grabbed his own miss and flipped the ball backwards over his head.•
- In the Auburn, at Mizzou, Tennessee and at Florida games, Davis was 2-of-3 from 3-point range in each game. It marked the only times Davis made multiple 3's in SEC games for his career.

<b>RAZO</b>	RBA	CKS	N TH	E NCAA

DAVONTE D	AVIS							
vs Colgate	12 pts	6 reb	6-11 FG	0-0 3PT	0-0 FT	3 AST	2 BLK	2 STL
vs TX Tech	15 pts	6 reb	7-15 FG	0-1 3PT	1-2 FT	1 AST	0 BLK	0 STL
vs ORU	16 pts	8 reb	7-13 FG	0-0 3PT 0-2 3PT	2-2 FT 2-2 FT	2 AST	O BLK O BLK	0 STL
vs Baylor vs Vermont	14 pts 14 pts	6 reb 3 reb	6-13 FG 6-10 FG	1-2 3PT	1-1 FT	2 AST 3 AST	0 BLK	1 STL 2 STL
vs NM State	2 pts	3 reb	0-6 FG	0-1 3PT	1-1 FT	1 AST	0 BLK	1 STL
vs Gonzaga	6 pts	3 reb	2-7 FG	0-2 3PT	2-2 FT	2 AST	0 BLK	1 STL
vs Duke	9 pts	3 reb	4-7 FG	1-2 3PT	0-0 FT	1 AST	0 BLK	0 STL
TOTALS	88 pts	38 reb	38-82 FG	2-10 3PT	9-10 FT	13 AST	2 BLK	7 STL
AVERAGES	11.0	4.75	.463	.200	.900	1.63	0.25	0.88
<b>CHRIS LYKE</b>	S (at Mia	imi)						
vs Loyola-CHI	10 pts	6 reb	3-11 FG	1-2 3PT	3-4 FT	2 AST	0 BLK	2 STL
vs Vermont	2 pts	0 reb	0-3 FG	0-2 3PT	2-2 FT	0 AST	0 BLK	0 STL
vs NM State	7 pts	0 reb	0-1 FG	0-0 3PT	7-7 FT	0 AST	0 BLK	0 STL
vs Gonzaga	2 pts	0 reb	0-0 FG	0-0 3PT	2-2 FT	0 AST	0 BLK	0 STL
vs Duke	2 pts	1 reb	0-2 FG	0-1 3PT	2-2 FT	1 AST	0 BLK	0 STL
TOTALS AVERAGES	23 pts 4.6	7 reb 1.4	3-17 FG .176	1-5 3PT .200	16-17 FT .941	3 AST 0.6	0 BLK	2 STL 0.4
	4.0	1.7	.110	.200	.241	0.0		V. <del>4</del>
JD NOTAE vs Colgate	14 pts	5 reb	4-12 FG	3-8 3PT	0-0 FT	3 AST	2 BLK	3 STL
vs Colgate vs TX Tech	7 pts	3 reb	2-11 FG	2-7 3PT	1-2 FT	0 AST	2 BLK 0 BLK	0 STL
vs ORU	4 pts	3 reb	1-6 FG	0-2 3PT	2-2 FT	0 AST	0 BLK	2 STL
vs Bavlor	14 pts	0 reb	5-6 FG	2-2 3PT	0-0 FT	1 AST	1 BLK	0 STL
vs Vermont	17 pts	7 reb	5-16 FG	1-7 3PT	6-8 FT	4 AST	0 BLK	0 STL
vs NM State	18 pts	4 reb	5-18 FG	1-3 3PT	7-8 FT	3 AST	0 BLK	8 STL
vs Gonzaga	21 pts	6 reb	9-29 FG	2-12 3PT	1-2 FT	6 AST	2 BLK	3 STL
VS DUKE	14 pts	<u>4 reb</u>	5-14 FG	2-5 3PT	2-2 FT	4 AST	2 BLK	1 STL
TOTALS	109 pts	32 reb	36-112 FG .321	13-46 3PT	19-24 FT	21 AST 2.63	7 BLK	17 STL
AVERAGES	13.6	4.0	.321	.283	.792	2.63	0.88	2.13
AU'DIESE TO		<b>F</b> 6	2 4 50	44.007	4.0.57	A 107	4 51 1/	0.071
vs Vermont vs NM State	6 pts	5 reb 2 reb	2-4 FG 3-5 FG	1-1 3PT 0-2 3PT	1-2 FT 1-3 FT	0 AST 0 AST	1 BLK 1 BLK	0 STL 0 STL
vs NM State	7 pts 9 pts	7 reb	4-8 FG	0-2 3PT 0-1 3PT	1-3 FT	0 AST 0 AST	2 BLK	1 STL
vs Duke	4 pts	3 reb	2-7 FG	0-1 3PT	0-0 FT	1 AST	1 BLK	1 STL
TOTALS	26 pts	17 reb	11-24 FG	1-5 3 PT	3-8 FT	1 AST	5 BLK	2 STL
AVERAGES	6.5	4.25	.458	.200	.375	0.25	1.25	0.4
STANLEY UN	NUDE							
vs Vermont	21 pts	9 reb	6-11 FG	3-4 3PT	6-6 FT	3 AST	2 BLK	0 STL
vs NM State	9 pts	8 reb	3-10 FG	2-8 3PT	1-1 FT	3 AST	0 BLK	1 STL
vs Gonzaga	6 pts	2 reb	3-5 FG	0-1 3 PT	0-0 FT	1 AST	0 BLK	0 STL
vs Duke	<u>14 pts</u>	<u>1 reb</u>	<u>4-8 FG</u>	2-6 3PT	<u>4-4 FT</u>	2 AST	2 BLK	1 STL
TOTALS	50 pts	20 reb	16-34 FG	7-19 3PT	11-11 FT	9 AST	4 BLK	2 STL
AVERAGES	12.5	5.0	.471	.368	1.000	2.25	1.0	0.5
TREY WADE								
vs Drake	5 pts	7 reb	2-4 FG	1-1 3PT	0-0 FT	1 AST	2 BLK	1 STL
vs Vermont	2 pts	1 reb	1-2 FG	0-1 3PT	0-0 FT	1 AST	0 BLK	0 STL
vs NM State	0 pts 15 pts	1 reb 7 reb	0-1 FG 6-10 FG	0-1 3PT 3-4 3PT	0-0 FT 0-0 FT	0 AST 1 AST	0 BLK 1 BLK	1 STL 1 STL
vs Gonzaga vs Duke	7 pts	7 reb 3 reb	3-7 FG	1-3 3PT	0-0 FT	0 AST	0 BLK	1 STL
TOTALS	29 pts	19 reb	12-24 FG	5-10 3PT	0-0 FT	3 AST	3 BLK	4 STL
AVERAGES	5.8	3.8	.500	.500		0.6	0.6	0.8
<b>JAYLIN WIL</b>								
vs Colgate	0 pts	3 reb	0-1 FG	0-0 3PT	0-0 FT	0 AST	O BLK	0 STL
vs TX Tech	1 pts	10 reb	0-4 FG	0-1 3PT	1-2 FT	4 AST	0 BLK	0 STL
vs ORU	2 pts	3 reb	1-3 FG	0-0 3PT	0-0 FT	0 AST	0 BLK	0 STL
vs Baylor	8 pts	4 reb	4-5 FG	0-0 3PT	0-0 FT	0 AST	1 BLK	0 STL
vs Vermont	13 pts	10 reb	4-10 FG	1-4 3PT	4-6 FT	1 AST	0 BLK	0 STL
vs NM State	10 pts	15 reb	3-10 FG	0-1 3PT	4-4 FT	3 AST	0 BLK	1 STL
vs Gonzaga	15 pts	12 reb	5-12 FG	2-5 3 PT	3-5 FT	3 AST	1 BLK	0 STL
<u>vs Duke</u> TOTALS	<u>19 pts</u> 68 pts	<u>10 reb</u>	8-17 FG 25-62 FG	<u>0-2 3PT</u> 2-13 3PT	<u>3-3 FT</u> 15-20 FT	3 AST	<u>0 BLK</u> 2 BLK	<u>2 STL</u> 3 STL
AVERAGES	8.5 ppg	67 reb 8.38 rpg	.403	.154	.750	14 AST 1.75	2 BLK 0.25	0.38
IN ERROLD	- or a hhd	-0.50 i py					0.23	0.50

#### Très Magnifique

 Trey Wade was a late arrival to summer workouts as they waited for paperwork to clear. Then, he injured his knee and missed another month in the preseason.

However, Wade was one of six Razorbacks to play in all 37 games. Although his production
was inconsistent, the Razorbacks' season turned around with him in the starting lineup.

- Versus Missouri (Jan 12), had a breakout game with a season-high 17 points (7-10 FG) with five rebounds, three steals, three assists and two steals.
- Four games later, he spurred a win at Ole Miss with 12 pts (5-5 FG), five rebs and five assists.
- At Missouri, Wade recorded **his first double-double as a Razorback** (4th for his career) with 12 points and 11 rebounds.
- Played a key role in the Sweet 16 win over #1 Gonzaga ... The Zags were content with Wade shooting and he responded with 15 points (6-1 FG; 3-4 3PT) and seven rebounds while holding Chet Holmgren to just 11 points (5-9 FG).

**BIG GAMES** GM16 vs MIZ 31:55 min 7-10 FG 1-1 3PT 2-3 FT 5 rebs 2 BLK 3 STL 3 AST 17 pts 5-5 FG GM20 at OM 39:40 min 2-2 3PT 0-1 FT 5 rebs 4 AST O BLK O STL 12 pts GM25 at MIZ 35:36 min 5-7 FG 0-1 3PT 2-2 FT 11 rebs 1 AST OBLK 1STL 12 pts 0-0 FT GM36 vs ZAGA 33:51 min 6-10 FG 3-4 3PT 7 rebs 1 AST 1 BLK 1 STL 15 pts

# **SIGNING CLASS OF 2022**

• HIGHEST RATED RE-CRUITING CLASS IN SCHOOL HISTORY (CON-SENSUS #2 NATION AND CONSENSUS #1 SEC)

• Only school with <u>SIX</u> on the Sports Illustrated All-American SI99. All six were also McDonald's All-American nominees.

• First time to sign two – **much less three** – 5-stars (Nick Smith Jr., Jordan Walsh and Anthony Black) in the same class

 In fact, Arkansas now has only signed seven, 5-stars since 2004. Smith, Walsh and Black are the only Razorback signees to rank among the ESPN top 15 (dating back to 2007).

• Nick Smith Jr., Jordan Walsh and Anthony Black were McDonald's All-Americans ... SMITH and WALSH were selected for the Jordan Brand Game and BLACK was picked for the Iverson Classic.

• Arkansas had never had a class with at least four players among the ESPN top 100 until Eric Musselman's arrival and his staff has now done so twice (class of 2020 and class of 2022).

• Since 2004, only four Arkansas recruiting classes have ranked among the top 10 and Musselman's staff owns two of those - class of 2020 was #5 ESPN / #9 247Sports and class of 2022 ranks #2 in ESPN, 247Sports and Rivals.

• Signed three MaxPreps state Players of the Year (Dunning, Smith and Walsh).



Anthony Black 6-7, 185, G Duncanville, Texas Duncanville HS

- Member of USA Basketball's 2022 USA Nike Hoop Summit Team.
- McDONALD'S ALL-AMERICAN
   SELECTED FOR THE IVERSON CLAS-
- SIC
   MaxPreps All-American (HM)
- Jersey Mike's Naismith High School Player of the Year Watch List

<ul> <li>#8 on the SI99 All-American list</li> </ul>							
<ul> <li>247Sports</li> </ul>		<b>#14 nation</b>	#1 PG				
• ESPN	*****	<b>#15 nation</b>	#8 SF				
<ul> <li>247Composite</li> </ul>	****	<b>#17 nation</b>	#2 PG				
Rivals	****	<b>#19 nation</b>	#5 SG				

- #5 on the 2023 NBA Mock Draft (#3 college player) by NBADraftRoom.com and #8 by NBADraft.net
- Rated #3 player from the state of Texas by ESPN and 247Sports (behind fellow signee Jordan Walsh)
- Earned TABC All-State honors in 2022
- Led Duncanville to the 2022 Texas 6A state championship ... Named Texas 6A State Tournament MVP thanks to scoring 17 points in the 69-49 title game win over McKinney
- 2022 District 11-6A Offensive Player of Year
   Played just 15 regular-season games as a senior due to transfer regulations, but averaged 13.5 points, 5.8 rebounds, 4.0 assists and 2.2 steals
- Duncanville was 35-1 ... In the final national polls, ranked No. 1 by MaxPreps, No. 2 in both the SB Live/Sports Illustrated Power 25 and ESPN national rankings and No. No. 3 in USA TODAY Sports Super 25
- Began high school career at Coppell HS where he was a second-team all-area selection as a junior ... Averaged 16.3 points, 6.8 rebounds, 3.5 assists and 2 steals per game Was also a 3-Star recruit as a wide receiver
- getting offers from Arkansas, Baylor and Texas among others

His father, Terry Black, is in the Baylor Sports Hall of Fame (2015) as a standout for the Bear's basketball program ... His mother, Jennifer, played soccer at Texas and Baylor



Barry Dunning Jr. 6-6, 210, G Mobile, Ala. McGill-Toolen Catholic HS

#### McDonald's All-American Nominee

- Two-time Gatorade Alabama Player of the Year (2021 & '22)
- 2022 MaxPreps Alabama Player of the Year

.....

•	#73 on	the	SI99	All	American list	

• ESPN	****	#/4 nation	#21 SF
<ul> <li>247Composite</li> </ul>	****	<b>#91 nation</b>	#22 SF
• 247Sports	***	#126 nation	#28 SF
<ul> <li>Rivals</li> </ul>	***	#134 nation	#36 SF

• Rated #1 player in the state of Alabama by ESPN, 247Composite, 247Sports

- 2022 Alabama Mr. Basketball and 1st team All-State by the Alabama Sports Writers Association
- 2022 AL.com Coastal Alabama Player of the Year

#### Three-time 6A first-team All-State selection by ASWA

- Twice (2021 and 2022) voted to the ASWA Super All-State Team (1 of 5 statewide players across all divisions)
- Led McGill-Toolen to the 2022 6A semifinals, posting 25 points, 18 rebounds and 3 steals in the loss
- As a senior, averaged 25.3 points and 12.9 rebounds while averaging 3.3 steals, 2.6 assists and 1.7 blocks
- Named the Alabama MVP in the 2022 Alabama-Mississippi All-Star Classic ... Finished with 22 points, 12 rebounds and 7 assists in Alabama's 96-89 victory
- Averaged 21.5 points and 11.3 rebounds per game as a junior for the Yellow Jackets ... Also recorded 3.1 assists, 2.1 steals and 1.8 blocks per game
- Has launched a non-profit that focuses on the mental health of athletes



Derrian Ford 6-4, 210, G Magnolia, Ark. Magnolia HS

- McDonald's All-American Nominee
- Two-time Gatorade Arkansas Player of the Year (2021 & '22)
- #66 on the SI99 All-American list

• 247Composite * * * *	#68 nation	#12 CG
• 247Sports	#69 nation	#11 CG
• ESPN ****	<b>#71 nation</b>	#12 SF
• Rivals ****	<b>#78</b> nation	#16 SG

- Rated #3 player in the state of Arkansas by ESPN and 247Sports
- Two-time (2021 and 2022) Class 4A Player of the Year by the Arkansas Basketball Coaches Association
- Two-time (2021 and 2022) Arkansas Democrat-Gazette first team All-Arkansas Preps (all divisions)
- Led Magnolia to three 4A state titles in four years and 102 wins over his carer ... Earned 4A State Tournament MVP three times
- Was 2022 4A State Tournament MVP, scoring 29 in the title game ... Magnolia posted a perfect 30-0 record in 2022
- Played for Arkansas vs Tennessee in the ninth annual Mike Conley Challenge
- Averaged 23.1 points, 6.3 rebounds and 3.0 assists as a senior
- Led the Panthers to a 23-1 record and the Class 4A semifinals in 2021
- Averaged 23.2 points, 7.1 rebounds and 3.0 assists as a junior
- Class 4A State Tournament MVP as a freshman and sophomore, leading his team to back-to-back championships (2019 and 2020) ... Had 54-game win streak snapped in the 2021 4A state semifinals, falling to Morrilton
- As a sophomore, tabbed first team Arkansas All-State team by MaxPreps
- Has a 4.0 GPA


# GNING CLASS OF 2022



**Joseph Pinion** 6-6, 185, F Morrilton, Ark. **Morrilton HS** 

#### McDonald's All-American Nominee

- #95 on the SI99 All-American list
- 247Composite \* \* \* \* #94 nation #23 SF
- ESPN \*\*\*\* **#89** nation #17 SG
- Rivals \*\*\*\* #131 nation #33 SF
- 247Sports \*\*\* #142 nation #32 SF
- Two-time (2021 and 2022) Arkansas Democrat-Gazette first team All-Arkansas Preps (all divisions)
- 2022 runner-up for Class 4A Player of the Year by the Arkansas Basketball Coaches Association
- Two-time first team 4A All-State selection (2021 and 2022)
- · As a senior, averaged 24.3 points, 9.0 rebounds, 2.7 steals and 2.1 blocked shots while shooting 88% from the free throw line.
- · Played for Arkansas vs Tennessee in the ninth annual Mike Conley Challenge
- Led Morrilton to the 2021 Class 4A title game as a iunior
- · Averaged 17.2 points, 6.4 rebounds, 3 assists, 2 steals and 1 block per game as a junior ... Shot 58% from two-point range, 40 percent from three and 74 percent at the free throw line
- · As a sophomore, averaged 18 points, 7.9 rebounds, 1.3 assists, 1.6 steals and 1.4 steals ... As a freshman, averaged 12.3 points, 4.4 rebounds, 2 assists, 1 steal and 1 block



Nick Smith Jr. 6-5, 185, G North Little Rock, Ark. North Little Rock HS

- Member of USA Basketball's 2022 USA Nike Hoop Summit Team
- 1 of 5 FINALIST FOR THE JERSEY'S **MIKE'S NAISMITH HS BOYS PLAYER OF** THE YEAR
- McDONALD'S ALL-AMERICAN
- SELECTED FOR THE JORDAN BRAND **CLASSIC** and was named co-MVP as he scored 27 points (5-of-7 3PT)with four assists and three rebounds.
- CONSENSUS 1ST TEAM ALL-AMERICAN: - Jersey Mike's Naismith
- MaxPreps - Sports Illustrated
- Two-time (2021 and 2022) MaxPreps Ar-
- kansas High School Basketball Player of the Year
- #2 on the SI99 All-American list

• 247Sports	*****	<b>#1</b> nation	#1 CG
Rivals	*****	<b>#2</b> nation	#1 PG
• ESPN	*****	<b>#3</b> nation	#1 SG
<ul> <li>247Comnosit</li> </ul>	e * * * * *	#3 nation	#2 CG

- 1 of the top 3-highest rated players to ever sign with Arkansas trailing Corliss Williamson (ranked #1 or #2 by all the recruiting services) and AI Jefferson (ranked #3 by 247Sports and #4 by Rivals in 2004).
- #3 in the 2023 NBA Mock Draft (#1 college player) by both ESPN and NBADraftRoom. com
- Consensus #1 player from Arkansas by the recruiting websites
- Two-time Arkansas Democrat-Gazette All-Arkansas Preps (all divisions) Player of the Year (2021 and 2022)
- As a senior, averaged 26.5 points, 8.0 rebounds and 7.3 assists
- Named 6A championship MVP as he led North Little Rock (27-3) to the state title ... Scored 25 points with six rebounds and five assists in the 65-47 win over Bentonville in the final ... Added 24 points and eight assists in the 58-40 semifinals vs LR Central
- In the summer of 2021, led Brad Beal Elite AAU team to a 6-2 record and the finals of Peach Jam while averaging 18.6 points, 3 rebounds and 3 assists per game ... Scored 31 points (10-of-18 shooting) in the championship game and became the first player since NBA star Michael Porter Jr. to score more than 30 in the finals
- As a junior, averaged 25 points, 5 rebounds and 4 assists
- 2020 Arkansas Democrat-Gazette All-Arkansas Preps Underclassman of the Year ... Averaged 21.3 points, 3 rebounds and 3 steals
- Played at Sylvan Hills as a junior and sophomore



Jordan Walsh 6-7. 200. F Desoto, Texas Link Year (Mo.) Academy

#### • McDONALD'S ALL-AMERICAN

- SELECTED FOR THE JORDAN BRAND CLASSIC
- All-American:
- MaxPreps (3rd team)
- Sports Illustrated (3rd team) - Jersey Mike's Naismith (HM)
- 2022 MaxPreps Missouri High School Basketball Player of the Year

#### • #25 on the SI99 All-American list

• ESPN	*****	#11 nation	#4 SF
• 247Composite	*****	<b>#18</b> nation	#7 SF
• 247Sports	*****	<b>#19 nation</b>	#7 SF
• Rivals	*****	<b>#24 nation</b>	#7 SF

#### • Rated #1 player from Texas by ESPN and #2 in the state by 247Sports #11 on the 2023 NBA Mock Draft (#9 college

player) by NBADraftRoom.com

As a senior, averaged 15.3 points, 7.2 rebounds and 3.1 assists

Link Academy was runner-up in the GEICO Nationals ... Beat Oak Hill (81-67) and Prolific Prep (60-53) to reach the finals ... Lost to Montverde Academy (60-49) in the championship ... Versus Oak Hill, was 9-of-10 FG and scored 23 points with eight rebounds and seven assists ... In the semis, had 17 points (5-8 FG, 6-6 FT) with seven rebonds and three steals

2021 4A All-State as named by the Texas Association of Basketball Coaches

In the summer of 2021, played for Drive Nation program on the Nike EYBL circuit and averaged 12.3 points, 7.4 points and 3.3 assists while shooting better than 50% inside the arc ... Tallied three double-doubles, including a 17-point, 10-rebound, 4-assist effort

As a junior at Oak Cliff's Faith and Family Academy, averaged 18 points, 11 rebounds, five assists, 2.4 steals and 2.3 blocks per game for a squad that finished 25-6 and advanced to the Class 4A state semifinals Also led the Eagles to the state semifinals as a sophomore before the remainder of the state tournament was canceled due to COVID-19

As a freshman, led Faith and Family to a 36-6 record and its first Class 4A state title ... In fact, his dunk just before the final buzzer provided the 53-51 victory against Liberty Hill

## ARKANSAS' HIGHEST RANKED RECRUITING CLASSES

ESPN	National / SEC
2022	2 / 1
2020	5/3
2011	9 / 2
2008	11 / 2
2013	18 / 4
2009	25 / 4
	_
247	National / SEC
2022	2 / 1
<b>2022</b> 2004	<b>2 / 1</b> 4 / 2
2004	4 / 2
2004 2011	4 / 2 8 / 2
2004 2011 <b>2020</b>	4 / 2 8 / 2 9 / 4

## **ARKANSAS' HIGHEST RANKED**

RECRUITS

(from available records)

**NOTE: CORLISS WILLIAMSON** - the 1992 Gatorade National Player of the Year - was ranked either 1 or 2 in all the recruiting services.

Complete ranking information is only available startuig in 2005 for 247Sports and 2007 by ESPN

ESPN	Year	Rank	Stars
Nick Smith Jr.	2022	3	****
Jordan Walsh	2022	11	*****
Anthony Black	2022	15	*****
Bobby Portis	2013	16	*****
B.J. Young	2011	16	*****
Rashad Madden	2011	36	****
Moses Kingsley	2013	43	****
Moses Moody	2020	45	****
Daniel Gafford	2017	47	****
247 COMPOSITE	Year	Rank	Stars
Nick Smith Jr.	2022	3	****
		3 *	*****
Al Jefferson	2004		
Al Jefferson Bobby Portis		17	****
	2004	17 17	
Bobby Portis	2004 2013		*****
Bobby Portis Anthony Black	2004 2013 <b>2022</b>	17	***** *****
Bobby Portis Anthony Black Jordan Walsh	2004 2013 <b>2022</b> 2022	17 18	**** ***** ****
Bobby Portis Anthony Black Jordan Walsh Olu Famutimi	2004 2013 <b>2022</b> <b>2022</b> 2003	<b>17</b> <b>18</b> 19	**** **** ****
Bobby Portis Anthony Black Jordan Walsh Olu Famutimi B.J. Young	2004 2013 <b>2022</b> <b>2022</b> 2003 2011	<b>17</b> <b>18</b> 19 21	**** **** **** ****

2004 Moses Moody 2020 46 \*\*\*\* \*\*\*\* Moses Kingsley 2013 49

2011

43

44

\*\*\*\*

\* - signed but opted for NBA draft out of HS

#### FINAL HIGH SCHOOL NATIONAL POLLS

#### MAXPREPS

Rashad Madden

Charles Thomas

Duncanville (Anthony Black) 5 North Little Rock (Nick Smith Jr.)

#### **USA TODAY**

- Duncanville (Anthony Black) 2.
- Link Academy (Jordan Walsh) 3
- North Little Rock (Nick Smith Jr.) 10

#### **ESPN**

- Link Academy (Jordan Walsh) 3
- Duncanville (Anthony Black) North Little Rock (Nick Smith Jr.) 13

#### SBLive/Sports Illustrated Duncanville (Anthony Black)

- Link Academy (Jordan Walsh) 5.
- 12. North Little Rock (Nick Smith Jr.)

#### 2021-22 SEC STANDINGS FINAL



<b>U</b>													
	SEC	PCT.	HOME	AWAY	OVERALL	PCT.	HOME	ROAD	NEUTRAL	STRK			
1. Auburn	15-3	.833	9-0	6-3	28-6	.824	16-0	8-3	4-3	L1			
2. Tennessee	14-4	.778	9-0	5-4	27-8	.771	16-0	6-5	5-3	L1			
Kentucky	14-4	.778	9-0	5-4	26-8	.765	18-0	6-5	2-3	L2			
4. Arkansas	13-5	.722	8-1	5-4	28-9	.757	17-1	5-4	6-4	-11			
5. LSU	9-9	.500	7-2	2-7	22-12	.647	15-2	2-8	5-2	L2			
Alabama	9-9	.500	6-3	3-6	19-14	.576	13-3	3-7	3-4	L4			
South Carolina	9-9	.500	5-4	4-5	18-13	.851	12-4	4-7	2-2	L2			
Texas A&M	9-9	.500	5-4	4-5	27-13	.675	16-4	5-5	6-4	L1			
Florida	9-9	.500	5-4	4-5	20-14	.588	13-5	4-7	3-2	L1			
10. Mississippi State	8-10	.444	7-2	1-8	18-16	.529	14-3	1-10	3-3	L2			
11. Vanderbilt	7-11	.389	4-5	3-6	19-17	.528	11-8	5-8	3-1	L1			
12. Missouri	5-13	.278	3-6	2-7	12-21	.364	8-8	2-10	2-3	L1			
13. Ole Miss	4-14	.222	2-7	2-7	13-19	.406	10-8	2-7	1-4	L5			
14. Georgia	1-17	.056	1-8	0-9	6-26	.188	6-13	0-10	0-3	L12			
				_									
AP (FINA)	- M	ar 1	4		AP (FINAL - Mar. 14) COACHES (FINAL - Apr. 5)								

	AP (FINAL -	Mar. 14	)	CUACHES (FINAL - APT 5)				
1	GONZAGA (54)	26-3	1,518	1 Kansas (32)	34-6	800		
2	Arizona (7)	31-3	1,470	2 North Carolina	29-10	741		
3	Kansas	28-6	1,388	3 Duke	32-7	706		
4	Baylor	26-6	1,286	4 Villanova	30-8	705		
5	TENNESSEE	26-7	1,235	5 Gonzaga	28-4	644		
6	Villanova	26-7	1,211	6 Arizona	33-4	619		
7	KENTUCKY	26-7	1,178	7 Houston	32-6	540		
8	AUBURN	27-5	1,144	8 ARKANSAS	<b>28-9</b>	518		
9	Duke	28-6	986	9 Baylor	27-7	499		
10	Purdue	27-7	958	10 Purdue	29-8	463		
11	UCLA	25-7	823	11 UCLA	27-8	453		
12	Texas Tech	25-9	819	12 Texas Tech	27-10	440		
13	Providence	25-5	723	13 Providence	27-6	400		
14	Wisconsin	24-7	685	14 AUBURN	28-6	386		
15	Houston	29-5	665	15 TENNESSEE	27-8	379		
16	lowa	26-9	661	T16 KENTUCKY	26-8	264		
17	ARKANSAS	25-8	<b>578</b>	T16 Miami (Fla.)	26-11	264		
18	Saint Mary's	25-7	508	18 Wisconsin	25-8	228		
19	Illinois	22-9	457	19 Illinois	23-10	223		
20	Murray State	30-2	425	20 Saint Mary's	26-8	149		
21	UConn	23-9	353	21 Iowa	26-10	133		
22	Southern Cal	26-7	170	22 Murray State	31-3	115		
23	Boise State	27-7	165	23 Iowa State	22-13	112		
24	Colorado State	25-5	82	24 Saint Peter's	22-12	111		
25	Texas	21-11	72	25 Michigan	19-15	108		

RECEIVING VOTES: Virginia Tech 63, South Dakota State 33, San Diego State 33, LSU 25, Loyola Chicago 18, Memphis 18, North Carolina 16, Michigan State 14, TEXAS A&M 13, ALABAMA 9, Ohio State 7, Creighton 4, VERMONT 3, Indiana 2, San Francisco 2, Davidson 2, Yale 1, Longwood 1, Seton Hall 1.

#### SEC IN THE POSTSEASON

JEV IN THE I VOI JEAJVN	
NCAA FIRST ROUND	W
West: #4 Arkansas (75) vs #13 Vermont (71)	_
South: #3 Tennessee (88) vs #14 Longwood (56)	P
South: #11 Notre Dame (78) vs #6 Alabama 64	Ν
East: #15 Saint Peter's (85) vs #2 Kentucky (79)	N
Midwest: <b>#2 Auburn (80)</b> vs <b>#</b> 15 Jacksonville State (61) Midwest: <b>#</b> 11 Iowa State (59) vs <b>#6 LSU (54)</b>	
NCAA SECOND ROUND	Ν
West: #4 Arkansas (53) vs #12 New Mexico State (48)	D
South: #11 Michigan (76) vs #3 Tennessee (68)	D
Midwest: #10 Miami, Fla (79) vs <b>#2 Auburn (61)</b>	
NCAA SWEET 16	D
West: #4 Arkansas (74) vs #1 Gonzaga (68)	D
NCAA ELITE 8	J
West: #2 Duke (78) #4 Arkansas (69)	
NIT FIRST ROUND	J
# 4 Vanderbilt (82) vs #5 Belmont (71) @ Vandy	J
#1 Texas A&M (74) vs #8 Alcorn State (62) @ A&M	J
#6 Florida (79) vs #6 Iona (74) @ Fla	
Virginia (60) vs #3 Mississippi State (57) @ UVa	J
NIT FIRST ROUND	Fe
#1 Texas A&M (75) vs Oregon (60) @ A&M	Fe
#2 Xavier (72) vs #3 Florida (56) @ Xavier	
#4 Vanderbilt (70) at #1 Dayton (68) ot @ UD	Fe
NIT QUARTERFINAL #2 Xavier (75) vs #4 Vanderbilt (73) @ Xavier	Fe
#1 Texas A&M (67) vs #2 Wake Forest (52) @ A&M	М
NIT SEMIS & FINALS (Madison Square Garden • New York City)	
SEMI: <b>#1 Texas A&amp;M (72)</b> vs #4 Washington State (56)	М
FINAL: #2 Xavier (73) vs #1 Texas A&M (72)	A

#### 108 RECEIVING VOTES: Texas 104; UConn 59; Southern Cal 45; Michigan State 35; Virginia Tech 24; Ohio State 23; Creighton 22; Notre Dame 20; TCU 19; Memphis 15; Xavier 9; Boise State 9; San Francisco 4; Colorado State 4; Seton Hall 3; Rutgers 2; LSU 2; TEXAS A&M 1.

Vs #18 5-7

TOT.

1-2 2-3 2-2

#### HOGS RANKING BY WEEK

WEEK	AP	COACH	NET
Preseason	16	15	No Poll
Nov. 15	16	No Poll	No Poll
Nov. 22	12	12	No Poll
Nov. 29	10	9	No Poll
Dec. 6	12	10	44
Dec. 13	24	19	67
Dec. 20	(31) RV-9	(26) RV-36	91
Dec. 27		(26) RV-36	90
Jan. 3		(30) RV-15	90
Jan. 10			92
Jan. 17			56
Jan. 24			55
Jan. 31	(33) RV-7	(T39) RV-3	46
Feb. 7	(27) RV-74	(30) RV-27	37
Feb. 14	23	24	33
Feb. 14	18	18	23
Feb. 28	14	15	23
Mar 7	15	16	20
Mar 14	17	18	20
Apr. 5	No Poll	8	21

<b>ARKANSAS IN THE POLLS</b> Ranking in AP Poll unless " * " indicating <u>only ranked</u> in the Coaches Poll						
As	Overall	1 н	А	g in AP F N	Join unless ***** indicating <u>only ranked</u> in Last Meeting	Last Win
As #1	16-4	8-0	6-2	2-2	W, 97-79 vs #14 Georgetown @MEM (11/27/94)	
As #2	38-4	17-1	7-0	14-3	W, 76-72 vs #2 Duke @NCAA (4/4/94)	Same
As #3	29-5	13-0	10-5	6-0	W, 97-79 vs Tennessee (1/7/95)	Same
As #4	13-2	8-0	3-2	2-0	W, 94-71 at Missouri (12/3/94)	Same
As #5	13-8	1-1	2-4	10-3	L (OT), 93-95 vs #3 Kentucky @SEC (3/12/95)	
As #6	18-3	6-0	5-0	7-3	L, 78-89 vs #1 UCLA @NCAA (4/3/95)	75-68 vs #4 N. Carolina @NCAA (4/1/95
As #7	18-1	4-0	7-0	7-1	W, 68-66 vs Auburn (3/4/95)	Same
As #8	9-10	6-1	1-5	2-4	L, 71-78 vs LSU @SEC (3/13/21)	70-64 vs Missouri @SEC (3/12/21)
As #9	22-5	5-1	6-1	11-3	W, 94-92 vs #5 Kentucky (1/29/95)	Same
	17-4	8-1	2-1	6-2	W, 93-78 vs Little Rock (12/4/21)	Same
	20-6	10-2	6-4	4-0	W, 89-73 vs South Carolina (2/15/92)	Same
As #12		11-0	8-5	2-4	L, 88-66 vs Oklahoma (12/11/21)	86-66 vs Charlotte (12/8/21)
	17-5	11-1	3-4	3-0	W, 76-60 vs Penn (11/28/21)	Same
As #14	29-5	13-0	8-2	8-3	L, 78-74 at #13 Tennessee (3/5/22)	77-73 vs LSU (3/2/22)
	16-4	4-1	9-1	3-2	L, 64-82 vs Texas A&M (03/12/22)	90-68 vs Tennessee State (11/17/00)
As #16	17-6	12-1	3-4	2-1	W, 93-80 vs UNI (11/17/21)	Same
As #17	18-9	5-0	5-2	****8-7	W, 69-78 vs #9 Duke @NCAA (3/26/22)	74-68 vs #1 Gonzaga @NCAA (3/24/22)
As #18	20-9	*10-4	8-4	2-1	W, 75-73 vs #6 Kentucky (2/26/22)	Same
As #19	16-7	8-2	3-3	5-2	L, 82-96 vs Ole Miss (1/17/15)	67-45 vs Wofford (11/9/07)
As #20	24-4	**11-0	1-0*	****12-4	W, 83-75 vs LSU (2/27/21)	Same
As #21	6-4	3-0	0-1	3-3	L, 78-87 vs #15 N. Carolina @NCAA (3/21/15)	56-53 vs Wofford @NCAA (3/19/15)
As #22	8-5	4-1	2-3	2-1	L, 77-78 at Auburn (1/6/18)	84-79 (OT) vs Miss State @SEC (3/6/99)
As #23	7-1	5-0	2-1	0-0	W, 58-48 vs #16 Tennessee (2/19/22)	Same
As #24	7-1	4-0	3-0	0-1	L, 89-81 vs Hofstra @ NLR (12/18/21)	Same
As #25		5-0	0-1		W, 94-77 vs Iona (11/30/14	Same
TOT.	421-125	192-17	110-57	119-51	L, 69-78 vs Duke @NCAA (3/26/22)	74-68 vs #1 Gonzaga @NCAA (3/24/22)
					ANSAS <b>VERSUS</b> THE P	
	• "				Poll unless * indicating <u>only ranked</u> in the	
	Overall	H	<u>A</u>	<u>N</u>	Last Meeting	Last Win
Vs #1	3-11	1-2	0-2		W, 74-68 vs Gonzaga @NCAA (03/24/22)	Same
Vs #2	6-8 0.1E	5-2	0-5	1-1	W, 80-69 vs Florida (2/5/13)	Same
Vs #3	0-15	0-1	0-3	0-11	L, 72-81 vs Baylor @ NCAA (3/29/21)	
Vs #4	5-12	2-2	1-7	2-3	L, 66-70 at Kentucky (2/26/19)	96-88 vs Oklahoma (12/30/08)
Vs #5	4-4 7-11	4-1 4-3	0-1 0-5	0-2	W, 74-71 vs Texas A&M (1/27/16)	Same
Vs #6 Vs #7	7-11 1-5	4-5 1-0	0-5	3-3 0-4	W, 75-73 vs Kentucky (2/26/22)	Same
					W, 67-64 vs Texas (1/6/09)	Same
Vs #8 Vs #9	3-4 2-6	2-0 0-0	1-3 1-4	0-1 1-2	L, 65-82 vs Kentucky @SEC (3/12/17)	88-61 vs Alabama (1/6/07)
vs #9 Vs #10	2-0 5-4	2-2	2-1	1-1	L, 69-78 vs Duke @NCAA (3/26/22)	91-82 vs Arizona @NCAA (4/2/94) Same
VS #10 Vs #11	5-4 5-8	2-2	1-4	2-2	W (OT, 86-81 at Missouri (2/13/21 L (OT), 76-79 vs Auburn (2/4/20)	
VS #11 Vs #12	5-0 7-9	2-2	2-4	*3-3	W, 65-58 at LSU <b>(1/15/22)</b>	104-93 vs Missouri (12/5/95) Same
VS #12 Vs #13	6-4	3-0	0-2	3-3	L, 74-78 at Tennessee <b>(3/5/22)</b>	87-85 vs Kentucky (1/14/14)
VS #15 Vs #14	0-4 5-7	3-0	0-2	2-2	L, 64-67 at Texas Tech (1/26/19	91-82 vs Auburn (2/27/18)
VS #14 Vs #15	3-5	3-2	0-3	0-3	L, 78-887 vs N. Carolina @NCAA (3/21/15)	
VS #15 VS #16	3 J 4-7	2-2	0-4	2-1	W, 58-48 vs Tennessee (2/19/22)	Same
VS #10 VS #17	3-3	1-2	1-0	1-1	W (OT), 71-67 at Kentucky (2/27/14)	Same
VS #11	J-J F 7	172	1-0	1-1	W (UI), 11-01 dl Reillucky (2/21/14)	Sdille 90.72 at Ole Miss (1.21.10)

#### Vs #19 W, 90-89 at LSU (2/2/19) Same 8-3 3-1 3-1 2-1 Vs #20 L, 69-92 at Texas A&M (1/2/16) 10-5 4-2 1-2 5-1 66-64 vs Michigan (1/21/12) Vs #20 Vs #21 Vs #22 Vs #23 Vs #24 5-3 4-2 W, 68-66 vs TX Tech @NCAA (3/21/21) 2-2 2-1 1-0 Same W (0T), 77-76 vs Kentucky (2/23/11) W, 80-72 vs Florida @SEC (3/9/18) \*L, 59-90 at Alabama (1/16/21) 4-1 0-1 0-0 Same 3-7 2-4 1-2 1-2 0-3 2-2 \*1-1 Same \*86-72 vs Indiana @NCAA (3/21/08) \*0-1 L, 72-81 vs Florida (12/29/16) L, 69-78 vs #9 Duke @NCAA (3/26/22) 82-74 vs Vanderbilt (1/31/16) 74-68 vs #1 Gonzaga @NCAA (3/24/22) Vs <u>#25</u> 0-0 4-4 \*3-2 56-36 1-2 16-62 38-60 110-158

L, 67-84 at Ole Miss (1/19/19)

80-73 at Ole Miss (1-31-10)

#### RANKED ARKANSAS VERSUS RANKED OPPONENT

 
 Overall
 H
 A
 N

 46-49
 17-5
 4-15
 25-29
 LAST TIME: #17 ARK v #9 DUKE @NCAA - L 69-78(3/26/22) LAST W: #17 ARK v #1 ZAGS @ NCAAA - W, 74-68 (3/24/22) LAST W at Home: #18 ARK v #6 KY - W, 75-73 (2/26/22) LAST W on Road: #10 ARK at #18 BANA - W, 86-80 (2/15/95) LAST W vs Neutral: #17 ARK vs #1 ZAGS - W, 74-68 (3/24/22)

		AST TI	ME H(	DGS W	ON /	S TOP	25	Π	AST T	IME H	ÓGS W	ON 🚺	<b>is</b> top	25
		• HOM	E•	• R0/		• NEUTR				ME •	• R0/		• NEUTR	
	#1:	Miss State	3/5/94	LSU	3/2/94			#1:	Auburn	2/9/22			Gonzaga	3/124/22
	#2:	NW (La) St	12/4/93	Baylor	1/26/91	Duke	4/4/94	#2:	Florida	2/5/13		(0-5)	UCLA	3/16/78
1	#3:	Tennessee	1/7/95	Ole Miss	1/4/95	lowa	12/30/94	#3:		(0-1)		(0-3)		(0-11)
1	#4:	Jackson St.	11/30/94	Missouri	12/03/94	SMU	3/2/78	#4:	Oklahoma		Kentucky	2/9/94	Tennessee	3/15/08
1	#5:	Miss State	1/11/95	Tennessee	1/29/94	Alabama	3/11/95	#5:	Texas A&M	1/27/16	-	(0-1)		(0-2)
1	#6:	Montevallo	2/5/94	UAB		N. Carolina		#6:	Kentucky	2/26/22		(0-5)	Duke	4/4/94
<u>-</u>	#7:	Auburn	3/4/95	Florida	2/28/95	Texas	3/24/90	#7:	Texas	1/6/09		(0-1)		(0-4)
-	#8	Montevallo	2/25/95	LSU	2/22/95	Missouri	3/12/21	#8	Alabama	1/6/07	Kentucky	1/25/92		(0-1)
-	<b>#9</b> :	Kentucky		S. Carolina		LaMonroe	12/30/92	#9:			Arizona		Arizona	4/2/94
-	#10:	Little Rock	12/4/21	Alabama	2/15/95	<b>Oral Robert</b>	s 3/27/21	#10:	Florida	2/18/06	Missouri	2/13/21		3/11/00
	#11:	S. Carolina		S. Alabama	11/29/89	Alabama St.	. 12/2/91		Missouri	12/5/95	Texas	2/1/79	Missouri	11/28/80
		Charlotte		S. Carolina		St. Louis	12/26/97		Texas	2/6/82	LSU	(2-4)	Fresno St.	11/29/97
		Penn		S. Carolina		San Diego S			Kentucky	1/14/14	-		Virginia	3/26/95
	#14:	LSU	3/2/22			St. John's			Auburn	2/27/18			Georgetown	11/27/94
-	#15:	Tenn State		Miss State	1/31/98	LSU	03/11/22	#15:	Miss State			(0-2)		(0-3)
	#16:	UNI	11/17/21	S. Alabama		Tennessee	3/6/98	#16:	Tennessee				Florida	3/10/06
	#17:	SE Mo. State	11/27/82	Florida	2/6/93	Gonzaga	3/24/22	#17:	Ole Miss	2/5/10	Kentucky	2/27/14		(0-1)
		Kentucky	2/26/22		2/22/22		11/18/07	#18:	Vanderbilt		Ole Miss		Vanderbilt	3/14/08
		Wofford	11/9/07			N. Mexico St			Auburn	3/5/00	LSU		Alabama	3/21/91
	#20:		2/27/21	LSU	1/2/99	Texas *	3/12/89		Michigan	1/21/12	Alabama		Marquette	3/16/96
		North Texas			(0-1)	Wofford	3/19/15		Texas A&M		S. Carolina		Texas Tech	3/21/21
		Providence	1/23/99	Memphis	1/10/98	Miss State	3/6/99		Kentucky	2/23/11		(0-1)		
-		Tennessee	2/19/22	Missouri	2/15/22		(0-1)	#23:		3/3/92	Texas		Florida	3/9/18
-		Florida	2/16/21	Ole Miss	2/14/15	-		#24:		1/2/00			Indiana *	3/21/08
	#25:	lona	11/30/14	•	(0-1)	-	(0-1)	#25:	Vanderbilt	1/31/12		(0-0)	Syracuse	3/19/95

# **VERSUS 2021-22 OPPONENTS**

#### NON-CONFERENCE

School	Gms	Series Record	H	Α	N	Last Meeting
Central Arkansas	7	Arkansas Leads, 7-0	4-0	3-0	0-0	H - W, 100-75 (12/12/20)
Charlotte	2	Arkansas Leads, 2-0	2-0	0-0	0-0	H - W, 86-66 (12/07/21)
Cincinnati	5	Arkansas Trails, 2-3	0-1	0-1	2-1	N - W, 73-67 (11/23/21)
Duke	4	Series Tied, 2-2	0-0	0-0	2-2	N, L, 78-69 @NCAA (03/26/22)
Elon	2	Arkansas Leads, 2-0	2-0	0-0	0-0	W - H, 81-55 (12/21/21)
Gardner-Webb	2	Arkansas Leads, 2-0	2-0	0-0	0-0	H - W, 86-69 (11/13/21)
Gonzaga	2	Series Tied, 1-1	0-0	0-0	1-1	N, W, 74-68 @ NCAA (03/24/22)
Hofstra	3	Arkansas Leads, 2-1	1-0	0-0	1-1	N - 89-81 @ NLR (12/18/21)
Kansas State	12	Arkansas Trails, 4-8	2-1	1-2	1-5	N - W, 72-64 (11/22/21)
Little Rock	1	Arkansas Leads, 1-0	1-0	0-0	0-0	H - W, 93-78 (12/04/21)
Mercer	6	Arkansas Leads, 5-1	2-0	0-0	3-1	H - W, 74-61 (11/09/21)
New Mexico State	3	Arkansas Leads, 3-0	1-0	0-0	2-0	N - W, 53-48 @ NCAA (03/19/22)
Northern Iowa	1	Arkansas Leads, 1-0	1-0	0-0	0-0	H - W, 93-80 (11/17/21)
Oklahoma	29	Arkansas Leads, 16-13	8-5	3-7	5-1	N - L, 88-66 (12/11/21)
Penn	1	Arkansas Leads, 1-0	1-0	0-0	0-0	H - W, 76-60 (1/28/21)
Vermont	1	Arkansas Leads, 1-0	0-0	0-0	1-0	N, W, 75-71 @ NCAA (03/18/22)
West Virginia	2	Arkansas Leads, 2-0	1-0	0-0	1-0	H - W, 77-68 (01/29/22)

#### SOUTHEASTERN CONFERENCE

School	Gms	Series Record	н	A	Ν	Last Meeting
Alabama	66	Arkansas Leads, 36-30	20-6	8-22	8-2	A - L, 68-67 (02/12/22)
SEC Only	56	Arkansas Leads, 29-27	20-6	8-20	1-1	
Auburn	57	Arkansas Leads, 37-20	23-5	13-14	1-1	H - W, 80-76 OT (02/08/22)
SEC Only	56	Arkansas Leads, 37-19	23-5	13-14	1-0	
Florida	40	Arkansas Trails, 14-26	9-7	3-14	2-5	A - W, 82-74 (02/22/22)
SEC Only	SAME					
Georgia	41	Arkansas Leads, 25-16	12-3	6-10	6-3	A - W, 99-73 (02/02/22)
SEC Only	SAME					
Kentucky	46	Arkansas Trails, 13-33	8-8	4-15	1-10	H - W, 75-73 (02/26/22)
• SEC Only	41	Arkansas Trails, 13-28	8-8	4-13	1-8	
LSU	75	Arkansas Leads, 41-34	22-8	13-19	6-7	N - W, 79-67 (03/11/22)
<ul> <li>SEC Only</li> </ul>	66	Arkansas Leads, 37-29	22-8	12-18	3-3	
Ole Miss	84	Arkansas Leads, 51-33	17-11	10-20		A - W, 64-55 (01/26/22)
<ul> <li>SEC Only</li> </ul>	55	Arkansas Leads. 29-27	17-10	10-18	1-0	
Mississippi State	67	Arkansas Leads, 35-32	23-8	7-23	5-1	H - W, 63-55 (02/05/22)
• SEC Only	58	Arkansas Leads, 30-28	22-7	6-21	2-0	
Missouri	58	Arkansas Leads, 32-26	18-10	12-16	2-0	A - W, 76-57 (02/15/22)
SEC Only	21	Arkansas Leads. 13-8	8-2	4-6	1-0	
South Carolina	37	Arkansas Leads, 22-15	12-5	7-8	3-2	H - W, 75-59 (01/18/22)
<ul> <li>SEC Only</li> </ul>	SAME					
Tennessee	46	Arkansas Trails, 22-24	12-4	4-15		A - L, 78-74 (03/05/22)
• SEC Only	42	Arkansas Trails, 19-23	12-4	4-15	3-4	
Texas A&M	164	Arkansas Leads, 105-59	60-15	38-39	7-5	N - L, 82-64 (03/12/22)
SEC Only	18	Arkansas Leads 10-8	8-1	2-6	0-1	
Vanderbilt	42	Arkansas Leads, 29-13	16-4	8-8	5-1	H - L, 75-74 (01/04/21)
<ul> <li>SEC Only</li> </ul>	40	Arkansas Leads 28-12	15-4	8-7	5-1	

#### AT THE SEC TOURNEY

Overall:			. 29-29
1st Rd:			4-10
2nd Rd:			1-2
Quarterfi	nal:		16-2
Semifina	ŀ		
Final:			1-6
RECORD	BY	OPPO	NENT
Opponent	Record	Last Meeti	ing
Alabama			

Alabama	1-1	1995, W, 69-58 (Semis)
Auburn	1-0	2000, W, 75-67 (Final)
Florida	2-5	2019, L, 66-50 (2nd)
Georgia	6-3	2015, W, 60-49 (Semis)
Kentucky	1-9	2017, L, 82-65 (Final)
LSU	3-3	2022, W, 79-67 (Quart)
Ole Miss	1-0	2017, W, 73-72 (Quart)
Mississippi State	2-0	2007, W, 81-72 (Semis)
Missouri	1-0	2021, W, 70-64 (Quart)
South Carolina	3-2	2018, W, 69-64 (2nd)
Tennessee	3-4	2018, L, 84-66 (Semis)
Texas A&M	0-1	2022, L, 82-64 (Semis)
Vanderbilt	5-1	2020, W, 86-73 (1st)

<u>Opponent</u> Alabama

Arizona Arizona State Baylor

Bucknell Butler Cal St-Fullerton

Cincinnati Colgate Dayton Duke

Georgetown Georgia State Gonzaga Holy Cross Indiana Indiana State

lowa Kansas

1SII Louisville

Michigan Murray State

Kansas State Kentucky

Louisville 2-2 Loyola-Marymount 1-0 Marquette 1-0 UMass 0-1 Memphis 1-1 Mercer 1-0 Miami (Fla.) 0-1 Michinan 1-0

Record La 1-0 1-0 1-0 0-1

0-1 0-1 1-0

0-1

1-0 1-2 1-1 1-0 1-0 1-0 1-0 0-1

1-1 0-1 0-2 0-1 0-1

2-2

1-0 1-0



AT	THE	NCAA	TOUR	RNEY
Ave wells				

Overall:	48-34
1st Rd:	
2nd Rd:	11-10
Sweet 16:	8-5
Elite 8:	6-5
Final Four:	2-4
Championship:	1-1
Regional/Final Consolations:	2-1

#### RECORD BY OPPONENT

	RECORD BY	OPPONE	11		
d	Last Meeting	Opponent R	ecord	Last Meeting	
	1991, W, 93-70 (Sweet 16)	Nebraska	1-0	1998. W, 74-65 (1st)	
	1994, W, 91-82 (Final 4)	New Mexico State	1-0	2022, W, 53-48 (2nd)	
	1991, W, 97-90 (2nd)	Notre Dame	1-0	1979, W, 71-69 (Final 4)	
	2021, L, 81-72 (Elite 8)	North Carolina	2-4	2017, L, 72-65 (2nd)	
	2006, L, 59-55 (1st)	N.C. A&T	1-0	1994, W, 94-79 (1st)	
	2018, L, 79-62 (1st)	Oklahoma State	0-2	1958. L, 65-4 (Sweet 16)	
	1979, W, 61-58 (Elite 8)	Oral Roberts	1-0	2021, W, 72-70 (Sweet 16)	
	1958, L, 97-62 (Final 4 con)	Oregon	1-0	1945, W, 79-76 (Elite 8)	
	2021, W, 85-68 (1st)	Oregon State	0-1	1949, L, 56-38 (Elite 8)	
	1990, W, 86-84 (2nd)	Penn State	1-0	1996, W, 86-80 (1st)	
	2022, L, 78-69 (Elite 8)	Princeton	1-0	1990, W, 68-64 (1st)	
	2001, L, 63-61 (1st)	Purdue	1-0	1983, W, 78-68 (2nd)	
	1991, W, 117-76 (1st)	St. John's	1-1	1993, W, 80-74 (2nd)	
	2022, W, 74-68 (Sweet 16)	Seton Hall	1-0	2017, W, 77-71 (1st)	
	1993, W, 94-64 (1st)	Siena	1-0	1999, W, 94-80 (1st)	
	2008, W, 86-72 (1st)	Southern Cal	0-1	2007, L, 77-60 (1st)	
	1979, L, 73-71 (Elite 8)	Syracuse	1-0	1995, W, 96-94 OT (2nd)	
	1999, L, 82-72 (2nd)	Texas	1-0	1990, W, 88-85 (Elite 8)	
	1991, L, 93-71 (Elite 8)	Texas Southern	1-0	1995, W, 79-78 (1st)	
	1982, L, 65-64 (2nd)	Texas Tech	1-0	2021, W, 68-66 (2nd)	
	1979, L, 64-59 (Final 4)	Tulsa	1-0	1994, W, 103-84 (Sweet 16)	
	1981, L, 75-56 (Sweet 16)	UCLA	1-1	1995, L, 89-78 (Final)	
	1989, L, 93-74 (2nd)	Utah	0-1	1998, L, 69-65 (2nd)	
	1989, W, 120-101 (1st)	Vermont	1-0	2022, W, 75-71 (1st)	
	1996, W, 65-56 (2nd)	Villanova	0-1	1988, L, 82-74 (1st)	
	1996, L, 79-63 (Sweet 16)	Virginia	1-1	1995, W, 68-61 (Elite 8)	
	1995, W, 96-91 OT (Sweet 16)	Wake Forest	0-1	1977, L, 86-80 (1st)	
	1981, W, 73-67 (1st)	Washington State	0-1	1941. L, 64-53 (Final 4)	
	2000, L, 75-71 (1st)	Weber State	2-0	1980, W, 74-63 (2nd)	
	1994, W, 76-68 (Elite 8)	Wofford	1-0	2015, W, 56-53 (2nd*)	
	1992, W, 80-60 (1st)	Wyoming	2-0	1949, W, 61-48 (Reg con)	

Jimmy Whitt Jr.



Jaylen Barford	Lokomotiv (Russia)	T
Coty Clarke	Nagoya DD (Japan)	10
Jeantal Cylla	Union SF (Argentina)	
Jabril Durham	Fortitudo (Italy)	Cart and a second second
Courtney Fortson	Bney Herzliya (Israel)	There is a
Sergerio Gipson	Triplets (USA BIG3)	
Dusty Hannahs	Adelaide 36ers (Australia)	1000
Delvon Johnson	Usti n/Labem (Czech Republic)	11 × 1
Moses Kingsley	lonikos (Greece)	1 to X
Daryl Macon	Panathinaikos (Greece)	When I's
Rashad Madden	Brno (Czech Republic)	
Jannero Pargo	Triplets (USA BIG3)	ALL R
Michael Qualls	Craiova (Romania)	
Justin Smith	Raptors 905 (NBA G League)	
Jalen Tate	Guaymas (Mexico)	
Charles Thomas	Nantes (France)	19 10 10
Dustin Thomas	Ironi Nahariya (Israel)	10
Sony Weems	Guangdong Southern Tigers (China)	

Canton Charge (NBA G League)

piens



#### ERIC MUSSELMAN ARKANSAS HEAD COACH San Diego, 1987

73-28 • 2rd year as Arkansas head coach 183-62 • 7th year as collegiate head coach 503-291 • 14 seasons as professional head coach

- 1996 USBL Coach of the Year
- 2003 NBA Coach of the Year Runner-Up
- 2012 NBA D-League Coach of the Year
- 2016 Bleacher Report's Mountain West Coach of the Year
- 2017 USBWA District VIII Coach of the Year
- 2018 USBWA District VIII Coach of the Year
- 2018 NABC District 17 Coach of the Year
- 2018 Mountain West Coach of the Year
- 2021 Jim Phelan Coach of the Year Finalist
- 2021 Werner Ladder Naismith Coach of the Year Semifinalist
- 2021 Basketball Times Midlands District Coach of the Year

## **COLLEGIATE HEAD COACHING RECORD**

Year	Overall	Conf	Finish	Conf Tourn	NCAA/CBI Postseason					
2015-16	24-14	10-8	MW (T4th)	1-1	5-1 • CBI Champion					
2016-17	28-7	14-4	MW (1st)	3-0 *	0-1 • #12 seed NCAA 1st Rd					
2017-18	29-8	15-3	MW (1st)	1-1	2-1 • #7 seed NCAA Sweet 16					
2018-19	29-5	15-3	MW (1st)	1-1	0-1 • #7 seed NCAA 1st Rd					
2019-20	20-12	7-11	SEC (T10th)	1-0 +	Canceled					
2020-21	25-7	13-4	SEC (2nd)	1-1	3-1 • #3 seed Elite 8					
2021-22	28-9	13-5	SEC (4th)	1-1	3-1 • #4 seed Elite 8					
Totals	183-62	87-38		9-5	13-6 (8-5 NCAA / 5-1 CBI)					
* - Tournam	* - Tournament champion / + - SEC Tourney canceled after Rd 1 due to COVID									

# **MUSSELMAN'S CAREER AS HEAD COACH**

NOTE: Professional basketball DOES NOT count postseason toward season W-L record nor to head coach W-L record

					Reg. Season	
Year	Team	League	Record	Note for the Season	Div,/Conf. Finish	Postseason
1989-90	Rapid City	CBA	42-14	MOST WINS IN CBA	<b>1st</b> National Conf.	Finals (8-8) *
1991-92	Rapid City	CBA	37-19	2nd-most wins in CBA	<b>1st</b> National Conf.	Finals (9-7) *
1992-93	Rapid City	CBA	44-12	MOST WINS IN CBA	<b>1st</b> National Conf.	Conf. Finals (5-3) *
1993-94	Rapid City	CBA	37-19	MOST WINS IN CBA	<b>1st</b> National Conf.	Conf. Finals (5-5) *
1994-95	Rapid City	CBA	31-25	6th-most wins in CBA	5th National Conf.	Conf. 1st Rd (0-2) *
1995-96	Florida	CBA	41-15	MOST WINS IN CBA	1st National Conf.	Conf. Finals (5-3) *
1996-97	Florida	CBA	38-18	2nd-most wins in CBA	<b>1st</b> American Conf.	Finals (7-6) *
1995	Florida	USBL	25-2	MOST WINS IN USBL	1st Overall	Champion (1-0) *
1996	Florida	USBL	28-1	MOST WINS IN USBL	<b>1st</b> Southern Div.	Champion (3-0) *
2002-03	Golden State	NBA	38-44	6th Pacific Division	11th Western Conf.	-
2003-04	Golden State	NBA	37-45	T4th Pacific Division	11th Western Conf.	
2006-07	Sacramento	NBA	33-49	5th Pacific Division	11th Western Conf.	
2010-11	Reno	D-League	34-16	2nd-most wins in NBADL	1st Western Conf.	Semifinals (2-3) *
2011-12	Los Angeles	D-League	38-12	MOST WINS IN NBADL	<b>1st</b> Western Conf.	Finals (5-2) *
2015-16	Nevada	NCAA	24-14	Led NCAA in FT Made	T4th Mountain West	CBI Champion (5-1)
2016-17	Nevada	NCAA	28-7	T16th for Most wins NCAA	<b>1st</b> Mountain West	#12 seed - NCAA 1st Rd (0-1)
2017-18	Nevada	NCAA	29-8	2nd in NCAA in A-TO ratio	<b>1st</b> Mountain West	#7 seed - NCAA Sweet 16 (2-1)
2018-19	Nevada	NCAA	29-5	7th in NCAA in W-L%	<b>1st</b> Mountain West	#7 seed - NCAA 1st Rd (0-1)
2019-20	Arkansas	NCAA	20-12	Led NCAA in 3Pt% Def	T10th SEC	Canceled
2020-21	Arkansas	NCAA	25-7	NCAA: 2nd FT/11th Scoring	2nd SEC	#3 seed - NCAA Elite 8 (3-1)
2021-22	Arkansas	NCAA	28-9	Led NCAA in FTM/FTA	4th SEC	#4 seed - NCAA Elite 8 (3-1)
2010	Dominican Te	am	5-1	Silver Medal Centrobasket Ch	ampionship	
2011	Venezuelan T	eam	12-9	<b>5th FIBA Americas Champions</b>	hip	
2012	Venezuelan T	eam	7-4	Silver Medal FIBA South Amer	ican Championship	

MUSSEI	MAN	COMPO	<b>OSITE</b>	COA	CHING RE	CORD
		Overall	Conf	Conf To	urn NCAA/CBI	<b>ALL POST</b>
COLLEGIATE	7th Yr	183-62	87-38	9-5	8-5 / 5-1	22-11
Nevada	4 yrs	110-34	54-18	6-3	2-3 / 5-1	13-7
Arkansas	3rd yr	73-28	33-20	3-2	6-2 /	9-4
PROFESSION	IAL 14	Season	s 503	8-291	(50-39 Posts	eason *)
CBA		7 years	27	D-122	(39-34 Posts	eason*)
Rapid	City	5 years	19	1-89	(27-25 Postse	ason *)
Florida	l İ	2 years	ears 79-33		(12-9 Postseason *)	
USBL		2 years	5	3-3	(4-0 Postseason *)	
Florida		2 years	rs 53-3		(4-0 Postseason *)	
NBA		3 years	10	8-138		
Golder	State	2 years	7	5-89		
Sacran	nento	1 year	3	3-49		
D-Lea	gue	2 years	7	2-28	(7-5 Postsea	son *)
Reno	-	1 year	3	4-16	(2-3 Postseas	on *)
Los An	geles	1 year	2	8-12	(5-2 Postseason *)	
INTERNATIO	NAL 3	Years	24	-14		
Domin	ican	1 years		5-1		
Venezu	ıelan	2 years	1	9-13		
* - Note, profess	sional bas	ketball does	not inclu	de playo	ff results in W-L r	ecord

^ - Musselman's pro record including playoffs is 553-330

#### **MUSSELMAN STOPS BY YEAR**

MU	JƏƏELMI	<u>in givrg di i</u>	L'AN
1989-90	Head Coach	Rapid City Thrillers	CBA
1990-91	Asst. Coach	Minnesota Timberwolves	NBA
1991-92	Head Coach	Rapid City Thrillers	CBA
1992-93	Head Coach	Rapid City Thrillers	CBA
1993-94	Head Coach	Rapid City Thrillers	CBA
1994-95	Head Coach	Rapid City Thrillers	CBA
Spring '95	Head Coach	Florida Sharks	USBL
1995-96	Head Coach	Florida Beachdogs	CBA
Spring '96	Head Coach	Florida Sharks	USBL
1996-97	Head Coach	Florida Beachdogs	CBA
1998-99	Asst. Coach	Orlando Magic	NBA
1999-00	Asst. Coach	Orlando Magic	NBA
2000-01	Asst. Coach	Atlanta Hawks	NBA
2001-02	Asst. Coach	Atlanta Hawks	NBA
2002-03	Head Coach	Golden State Warriors	NBA
2003-04	Head Coach	Golden State Warriors	NBA
2004-05	Asst. Coach	Memphis Grizzlies	NBA
2005-06	Asst. Coach	Memphis Grizzlies	NBA
2006-07	Head Coach	Sacramento Kings	NBA
2007-10	• DID N	OT COACH FOR 3 SEASONS •	
2010-11	Head Coach	Reno Bighorns	NBADL
2011-12	Head Coach	Los Angeles Defenders	NBADL
2012-13	Asst. Coach	Arizona State Sun Devils	NCAA
2013-14	Assoc. HC	Arizona State Sun Devils	NCAA
2014-15	Assoc. HC	LSU Tigers	NCAA
2015-16	Head Coach	Nevada Wolf Pack	NCAA
2016-17	Head Coach	Nevada Wolf Pack	NCAA
2017-18	Head Coach	Nevada Wolf Pack	NCAA
2018-19	Head Coach	Nevada Wolf Pack	NCAA
2019-20	Head Coach	Arkansas Razorbacks	NCAA
2020-21	Head Coach	Arkansas Razorbacks	NCAA
2021-22	Head Coach	Arkansas Razorbacks	NCAA



#### MUSSELMAN AT A GLANCE

Eric Musselman was named Arkansas' 13th head men's basketball coach on April 7, 2019. He has over 30 years of coaching experience, including his seven as a collegiate head coach and 14 as a professional head coach.

In his first seven years as a collegiate head coach, Musselman has won at least 20 games each season (24, 28, 29, 29, 20, 25 and 28), advanced to all six postseasons played (including five straight NCAA tournaments) and reached three NCAA Sweet 16's, including an Elite 8 appearances with the Hogs in 2021 and '22.

Prior to entering the collegiate head coaching ranks, Musselman was a head coach for seven professional teams, including two seasons with the Golden State Warriors (2002-04) and one with the Sacramento Kings (2006-07). He won over 550 games as a professional head coach with a combined winning percentage of .626 (553-330).

Musselman played collegiately at the University of San Diego and helped the Toreros to NCAA Tournament berths in 1984 and 1987. He was recipient of the program's Bugelli Leadership Award as a senior.

Musselman is married to Danyelle Sargent Musselman, who has worked at ESPN, Fox Sports and the NFL Network as a broadcaster. Musselman has two sons, Michael and Matthew, and the couple has a daughter, Mariah.

Musselman's father Bill was also an NBA head coach and they were the first father-son combination to become head coaches in the NBA.

#### MUSSELMAN DID YOU KNOWS

• Named General Manager of CBA's Rapid City Thrillers at age of 22. The next year, became head coach of the Thrillers at he age of 23, the youngest coach in CBA history.

• From 1990-1997, had 26 players called up to the NBA, the highest number in the league during that span.

• Is the only person in CBA history to coach in five league All-Star Games (1990, 1992, 1993, 1994, 1997)

• The first coach in professional basketball history to win 100 games by the age of 28.

• At the age of 37, named head coach of the Golden State Warriors and was the youngest head coach ever hired by an NBA team at the time.

• He and his father, Bill, were first father-son combination to both become head coaches in NBA history.

• In 2003, was runner-up to Gregg Popovich for NBA Coach of the Year Award voting (231 points, including 26 first-place votes).

 Is the CBA's third all-time winningest coach (270-122 in seven seasons) and the most successful coach (54-3 in two seasons) in the history of the United States Basketball League.

• Led CBA in scoring (116.7 ppg) in 192-93 and was 2nd in NBA in scoring (102.4 ppg) in 2002-03.

• Only needed 130 games to win his 100th game as a collegiate head coach. He was the 27th-fastest coach in NCAA history to reach 100 wins but was the ninth-fastest since 1970.

 In his first season at Arkansas, the Razorbacks led the NCAA in 3-point field goal percentage defense while Arkansas led the NCAA in both free throws made and attempted in 2022.

MUSSELMAI	VS.			TS
Opponent	Overall	at Nevada	at Arkansas	Last Meeting
Abilene Christian	1-0	0-0	1-0	12/20/20
Air Force	7-0	7-0	0-0	03/05/19
Akron	1-0	1-0	0-0	12/22/18
Alabama	2-2	0-0	2-2	02/12/22
Arizona State	1-0	1-0	0-0	12/07/18
Arkansas-Little Rock	1-0	1-0	0-0	11/16/18
Auburn	<b>3-1</b>	<b>0-0</b>	<b>3-1</b>	02/08/22
Austin Peay Baylor	1-0 0-1	0-0	1-0 0-1	11/12/19 03/29/21
Boise State	7-2	7-2	0-0	02/02/19
Bradley	1-0	1-0	0-0	12/03/16
Buffalo	1-0	1-0	0-0	11/25/16
BYU	1-0	1-0	0-0	11/06/18
Cal State Fullerton	0-1	0-1	0-0	11/28/15
California Baptist	1-0	1-0	0-0	11/19/18
Central Arkansas	2-0	0-0	2-0	12/01/21
Charlotte	1-0	0-0	1-0	12/11/21
Cincinnati	2-0	1-0	1-0	11/23/21
Coastal Carolina	1-0	1-0	0-0	11/13/15
Colgate	1-0	0-0	1-0	03/19/21
Colorado State	7-1	7-1	0-0	02/02/19
Davidson	1-0	1-0	0-0	11/21/17
Drake	1-0	1-0	0-0	12/12/15
Duke	0-1	0-0	0-1	03/26/22
Eastern Washington	1-0	1-0	0-0	03/21/16
Elon Florida	1-0 2-2	0-0 0-1	1-0 2-1	12/21/21 02/22/22
Fresno Pacific	1-0	1-0	0-0	12/09/15
Fresno State	6-3	6-3	0-0	02/23/19
Gardner-Webb	1-0	0-0	1-0	11/13/21
Georgia	2-1	0-0	2-1	02/02/22
Georgia Tech	1-0	0-0	1-0	11/25/19
Grand Canyon	1-0	1-0	0-0	12/09/18
Gonzaga	1-0	0-0	1-0	03/24/22
Hawai'i	1-1	1-1	0-0	11/24/17
Hofstra	0-1	0-0	0-1	12/18/21
Holy Names	1-0	1-0	0-0	11/30/15
Idaho	1-0	1-0	0-0	11/10/17
Illinois State	1-0	1-0	0-0	11/29/17
Indiana	1-0	0-0	1-0	12/29/19
lona	1-1	1-1	0-0	11/26/16
Iowa State	0-1	0-1	0-0	03/16/17
Kansas State Kentucky	1-0 2-1	0-0	1-0 2-1	11/2/21 02/26/22
Little Rock	1-0	0-0	1-0	12/04/21
Lipscomb	1-0	0-0	1-0	12/05/20
LSU	5-3	0-0	5-3	03/11/22
Loyola-Chicago	1-1	1-1	0-0	11/28/18
Loyola Marymount	1-0	1-0	0-0	11/14/16
Ole Miss	2-0	0-0	2-0	01/27/21
Massachusetts	1-0	1-0	0-0	11/23/18
Mercer	1-0	0-0	2-0	11/09/21
Mississippi State	2-3	0-0	2-3	02/05/22
Mississippi Valley	1-0	0-0	1-0	11/25/20
Missouri	5-2	0-0	5-2	02/15/22
Montana	2-0	1-0	1-0	11/16/19
Montana State	1-0	1-0	0-0	11/15/15
Morehead State	2-1	2-1	0-0	04/01/16
New Mexico	5-3	5-3	0-0	02/09/19
New Mexico State	1-0	0-0	1-0	03/19/22
North Texas	2-0	0-0	2-0	11/29/20
Northern Iowa	1-0	0-0	1-0	11/17/21

MUSSELM	AN VS. A	LL OPF	PONEN	TS
Opponent	Overall	at	at Arkansas	Last
Northern Kentucky	1-0	0-0	1-0	11/30/19
Oakland	1-0	1-0	0-0	11/23/16
Ole Miss	0-3	0-0	3-0	01/27/22
Oklahoma	0-1	0-0	0-1	12/11/21
Oklahoma State	0-1	0-0	0-1	01/30/21
Oral Roberts	2-0	0-0	2-0	03/27/21
Oregon State	1-1	1-1	0-0	11/18/16
Pacific	4-0	4-0	0-0	11/09/18
Penn	1-0	0-0	1-0	11/28/21
Portland State	1-0	1-0	0-0	11/25/15
Radford	1-0	1-0	0-0	12/17/17
Rhode Island	1-0	1-0	0-0	11/13/17
Rice	1-0	0-0	1-0	11/05/19
Saint Mary's	0-1	0-1	0-0	11/11/16
San Diego State	3-7	3-7	0-0	03/0/19
San Francisco	0-1	0-1	0-0	12/23/17
San Jose State	6-0	6-0	0-0	01/09/19
Santa Clara	2-0	2-0	0-0	11/15/17
South Carolina	2-1	0-0	2-1	01/18/22
South Dakota	1-0	0-0	1-0	11/22/19
South Dakota State	1-0	1-0	0-0	12/15/18
Southern	1-0	0-0	1-0	1209/20
Southern Cal	1-0	1-0	0-0	12/01/18
Southern Illinois	1-0	1-0	0-0	12/22/17
Tennessee	2-3	0-0		03/05/22
Texas	1-0	1-0	0-0	03/16/18
Texas A&M	3-3	0-0	3-3	03/12/22
Texas Tech	1-0	0-0	1-0	03/21/21
TCU	1-1	0-1	1-0	01/25/20
Texas Southern	1-0	0-0	1-0	11/19/19
Texas Tech	0-1	0-1	0-0	12/05/17
Towson	1-0	1-0	0-0	12/21/16
Tulsa	2-0	1-0	1-0	12/14/19
UC Davis	1-0	1-0	0-0	12/19/17
UC Irvine	2-0	2-0	0-0	12/02/17
UC Santa Barbara	1-0	1-0	0-0	12/22/16
UNLV	7-2	7-2	0-0	02/27/19
UT Arlington	1-0	0-0	1-0	12/02/20
Utah	1-0	1-0	0-0	12/29/18
Utah State	7-2	7-2	0-0	03/02/19
Valparaiso	1-0	0-0	1-0	12/21/19
Vanderbilt	3-1	0-0	3-1	01/04/22
Vermont	2-0	1-0	1-0	03/17/16
Washington	1-0	1-0	0-0	12/11/16
West Virginia	1-0	0-0	1-0	01/29/22
Western Kentucky	0-1	0-0	0-1	12/07/19
Wichita State	0-1	0-1	0-0	12/22/15
Wyoming	5-1	5-1	0-0	02/16/19
Totals	183-62	110-34	73-28	,,

MUSSELMA	N V	S. CONFERE	NCES	5	
American Athletic	4-0	CAA	2-1	Ohio Valley	3-1
American East	2-0	C-USA	4-1	Pac-12	5-1
ACC	2-0	Horizon League	2-0	Patriot League	1-0
Atlantic Sun	2-0	Ind./Non D-1	2-0	SEC	35-23
Atlantic 10	3-0	lvy League	1-0	SoCon	1-0
Big East	0-0	MAAC	1-1	Southland	2-0
Big Sky	6-0	Mid-American	1-0	SWAC	3-0
Big South	3-0	MEAC	0-0	Summit League	4-0
Big Ten	1-0	Missouri Valley	7-2	Sun Belt	4-0
Big 12	5-6	Mountain West	60-21	WCC	9-2
Big West	5-2	Northeast	0-0	WAC	3-0

MUSSELMAN RECORD	BREAKDUWN 183-62
OVERALL: - AT ARKANSAS	103-02 
	14-16 at Arkansas
Neutral:	12-6 at Arkansas
CONFERENCE GAMES:	87-38 33-20
Home:	
Away: 34-27	11-14 at Arkansas
VS RANKED TEAMS:10-11	AS RANKED TEAM: 65-19
- AT AKKANSAS	- AT ARKANSAS
Away:2-4 / 2-3 at Ark	AS RANKED TEAM: 65-19 - AT ARKANSAS
Neutral:4-3 / 2-1 at Ark	Neutral:18-10 / 10-5 at Ark
RECORD	BY MONTH:
	15-0 at Arkansas 15-4 at Arkansas
February:	15-7 at Arkansas
March:	
WHEN LEADING AT HA	0-0 at Arkansas LFTIME: 140-7
at Arkansas	
WHEN TRAILING AT HA	LFTIME: 40-54 
at Arkansas	
at Arkansas	ME: 4-1 
OUT-REBOUNDING OPP	): 110-16
at Arkansas	
BEING OUT-REBOUNDE	D: 62-43
<b>REBOUNDS ARE EVEN:</b>	11-2
at Arkansas	
WHEN SCORING FIRST:	<b>109-27</b>
WHEN OPPONENT SCO	RES FIRST: 74-35
at Arkansas	
<b>ONE-POSSESSION GAM</b>	
	ES: 23-14 
OVERTIME GAMES:	ES: 23-14 8-6 10-6
OVERTIME GAMES: at Arkansas	ES: 23-14 8-6 10-6 4-3 5 PTS: 39-25
OVERTIME GAMES: at Arkansas	ES: 23-14 .8-6 10-6 .4-3 5 PTS: 39-25 .15-11
OVERTIME GAMES: at Arkansas GAMES DECIDED BY 1-1 at Arkansas GAMES DECIDED BY 6-	ES: 23-14 8-6 10-6 4-3 5 PTS: 39-25 15-11 10 PTS: 33-17
OVERTIME GAMES: at Arkansas GAMES DECIDED BY 1- at Arkansas GAMES DECIDED BY 6- at Arkansas	ES: 23-14 .8-6 10-6 .4-3 5 PTS: 39-25 .15-11 10 PTS: 33-17 .18-9
OVERTIME GAMES: at Arkansas GAMES DECIDED BY 1- at Arkansas GAMES DECIDED BY 6- at Arkansas GAMES DECIDED BY 11- at Arkansas	ES: 23-14 8-6 10-6 4-3 5 PTS: 39-25 15-11 10 PTS: 33-17 18-9 -19 PTS: 56-13 23-5
OVERTIME GAMES: at Arkansas GAMES DECIDED BY 1- at Arkansas GAMES DECIDED BY 6- at Arkansas GAMES DECIDED BY 11- at Arkansas GAMES DECIDED BY 20	ES: 23-14 8-6 10-6 4-3 5 PTS: 39-25 15-11 10 PTS: 33-17 18-9 -19 PTS: 56-13 23-5 D-PLUS PTS: 45-7
OVERTIME GAMES: at Arkansas GAMES DECIDED BY 1- at Arkansas GAMES DECIDED BY 6- at Arkansas GAMES DECIDED BY 11- at Arkansas GAMES DECIDED BY 20 at Arkansas	ES: 23-14 8-6 10-6 4-3 5 PTS: 39-25 .15-11 10 PTS: 33-17 .18-9 .19 PTS: 56-13 .23-5 D-PLUS PTS: 45-7 .17-3
OVERTIME GAMES: at Arkansas GAMES DECIDED BY 1- at Arkansas GAMES DECIDED BY 6- at Arkansas GAMES DECIDED BY 11- at Arkansas GAMES DECIDED BY 20 at Arkansas SHOOTING 50 PERCEN at Arkansas	ES: 23-14 8-6 10-6 4-3 5 PTS: 39-25 15-11 10 PTS: 33-17 18-9 19 PTS: 56-13 23-5 D-PLUS PTS: 45-7 17-3 T OR BETTER: 56-2 18-1
OVERTIME GAMES: at Arkansas GAMES DECIDED BY 1- at Arkansas GAMES DECIDED BY 6- at Arkansas GAMES DECIDED BY 11- at Arkansas GAMES DECIDED BY 20 at Arkansas SHOOTING 50 PERCEN at Arkansas SHOOTING PCT. BETTE	ES: 23-14 8-6 10-6 4-3 5 PTS: 39-25 15-11 10 PTS: 33-17 18-9 19 PTS: 56-13 23-5 D-PLUS PTS: 45-7 17-3 T OR BETTER: 56-2 18-1 R THAN OPP: 151-11
OVERTIME GAMES: at Arkansas GAMES DECIDED BY 1- at Arkansas GAMES DECIDED BY 6- at Arkansas GAMES DECIDED BY 11 at Arkansas GAMES DECIDED BY 20 at Arkansas SHOOTING 50 PERCEN at Arkansas SHOOTING PCT. BETTE at Arkansas	ES: 23-14 8-6 10-6 4-3 5 PTS: 39-25 15-11 10 PTS: 33-17 18-9 -19 PTS: 56-13 23-5 0-PLUS PTS: 45-7 17-3 T OR BETTER: 56-2 18-1 R THAN OPP: 151-11 62-6
OVERTIME GAMES: at Arkansas GAMES DECIDED BY 1- at Arkansas GAMES DECIDED BY 6- at Arkansas GAMES DECIDED BY 11 at Arkansas GAMES DECIDED BY 20 at Arkansas SHOOTING 50 PERCEN at Arkansas SHOOTING PCT. BETTE at Arkansas SHOOTING PCT. WORSI	ES: 23-14 8-6 10-6 4-3 5 PTS: 39-25 15-11 10 PTS: 33-17 18-9 19 PTS: 56-13 23-5 D-PLUS PTS: 45-7 17-3 T OR BETTER: 56-2 18-1 R THAN OPP: 151-11 62-6 E THAN OPP: 31-50
OVERTIME GAMES: at Arkansas GAMES DECIDED BY 1- at Arkansas GAMES DECIDED BY 6- at Arkansas GAMES DECIDED BY 11- at Arkansas GAMES DECIDED BY 20 at Arkansas SHOOTING 50 PERCEN at Arkansas SHOOTING PCT. BETTE at Arkansas SHOOTING PCT. WORSI at Arkansas SHOOTING PCT. WORSI	ES: 23-14 8-6 10-6 4-3 5 PTS: 39-25 15-11 10 PTS: 33-17 18-9 -19 PTS: 56-13 23-5 D-PLUS PTS: 45-7 17-3 T OR BETTER: 56-2 18-1 R THAN OPP: 151-11 62-6 E THAN OPP: 31-50 11-22 AS OPP: 1-1
OVERTIME GAMES: at Arkansas GAMES DECIDED BY 1- at Arkansas GAMES DECIDED BY 6- at Arkansas GAMES DECIDED BY 20 at Arkansas GAMES DECIDED BY 20 at Arkansas SHOOTING 50 PERCEN at Arkansas SHOOTING PCT. BETTE at Arkansas SHOOTING PCT. WORSI at Arkansas SHOOTING PCT. SAME at Arkansas	ES: 23-14 8-6 10-6 4-3 5 PTS: 39-25 15-11 10 PTS: 33-17 10 PTS: 56-13 23-5 D-PLUS PTS: 45-7 17-3 T OR BETTER: 56-2 18-1 R THAN OPP: 151-11 62-6 E THAN OPP: 31-50 11-22 AS OPP: 1-1 0-0
OVERTIME GAMES: at Arkansas GAMES DECIDED BY 1- at Arkansas GAMES DECIDED BY 6- at Arkansas GAMES DECIDED BY 11- at Arkansas GAMES DECIDED BY 20 at Arkansas SHOOTING 50 PERCEN at Arkansas SHOOTING 9CT. BETTE at Arkansas SHOOTING PCT. WORSI at Arkansas SHOOTING PCT. SAME at Arkansas OUT-SCORING OPP BEN	ES: 23-14 8-6 10-6 4-3 5 PTS: 39-25 15-11 10 PTS: 33-17 18-9 19 PTS: 56-13 23-5 D-PLUS PTS: 45-7 17-3 T OR BETTER: 56-2 18-1 R THAN OPP: 151-11 62-6 E THAN OPP: 31-50 11-22 AS OPP: 1-1 0-0 VCH: 88-9
OVERTIME GAMES: at Arkansas GAMES DECIDED BY 1- at Arkansas GAMES DECIDED BY 6- at Arkansas GAMES DECIDED BY 11- at Arkansas GAMES DECIDED BY 20 at Arkansas SHOOTING 50 PERCEN at Arkansas SHOOTING PCT. BETTE at Arkansas SHOOTING PCT. WORSI at Arkansas SHOOTING PCT. SAME at Arkansas SHOOTING OPP BEP at Arkansas OUT-SCORING OPP BEP	ES: 23-14 8-6 10-6 4-3 5 PTS: 39-25 15-11 10 PTS: 33-17 10 PTS: 56-13 23-5 -PLUS PTS: 45-7 17-3 T OR BETTER: 56-2 18-1 R THAN OPP: 151-11 62-6 E THAN OPP: 31-50 11-22 AS OPP: 1-1 0-0 NCH: 88-9 35-8 EENCH: 88-43
OVERTIME GAMES: at Arkansas GAMES DECIDED BY 1- at Arkansas GAMES DECIDED BY 6- at Arkansas GAMES DECIDED BY 11- at Arkansas GAMES DECIDED BY 20 at Arkansas SHOOTING 50 PERCEN at Arkansas SHOOTING PCT. BETTE at Arkansas SHOOTING PCT. WORSI at Arkansas SHOOTING PCT. SAME at Arkansas SHOOTING OPP BED at Arkansas OUT-SCORING OPP BED at Arkansas	ES: 23-14 8-6 10-6 4-3 5 PTS: 39-25 15-11 10 PTS: 33-17 18-9 19 PTS: 56-13 23-5 D-PLUS PTS: 45-7 17-3 T OR BETTER: 56-2 18-9 19 PTS: 56-13 23-5 D-PLUS PTS: 45-7 17-3 T OR BETTER: 56-2 18-9 19 PTS: 56-13 23-5 19 PTS: 45-7 17-3 T OR BETTER: 56-2 18-9 19 PTS: 10-1 62-6 E THAN OPP: 31-50 11-22 AS OPP: 1-1 0-0 NCH: 88-9 35-8 BENCH: 88-43 35-19
OVERTIME GAMES: at Arkansas GAMES DECIDED BY 1- at Arkansas GAMES DECIDED BY 6- at Arkansas GAMES DECIDED BY 11- at Arkansas GAMES DECIDED BY 20 at Arkansas SHOOTING 50 PERCEN at Arkansas SHOOTING PCT. BETTE at Arkansas SHOOTING PCT. WORSI at Arkansas SHOOTING PCT. SAME at Arkansas SHOOTING OPP BEI at Arkansas OUT-SCORING OPP BEI at Arkansas DUT-SCORED BY OPP E at Arkansas BENCH SCORING EVEN at Arkansas	ES: 23-14 8-6 10-6 4-3 5 PTS: 39-25 15-11 10 PTS: 33-17 18-9 19 PTS: 56-13 23-5 D-PLUS PTS: 45-7 17-3 T OR BETTER: 56-2 18-9 19 PTS: 56-13 23-5 D-PLUS PTS: 45-7 17-3 T OR BETTER: 56-2 18-9 10-12 8-9 11-22 AS OPP: 1-1 0-0 NCH: 88-9 35-18 BENCH: 88-43 35-19 : 7-1 3-1
OVERTIME GAMES: at Arkansas GAMES DECIDED BY 1- at Arkansas GAMES DECIDED BY 6- at Arkansas GAMES DECIDED BY 11- at Arkansas GAMES DECIDED BY 20 at Arkansas SHOOTING 50 PERCEN at Arkansas SHOOTING PCT. BETTE at Arkansas SHOOTING PCT. WORSI at Arkansas SHOOTING PCT. SAME at Arkansas SHOOTING OPP BEI at Arkansas OUT-SCORING OPP BEI at Arkansas BENCH SCORING EVEN at Arkansas	ES: 23-14 8-6 10-6 4-3 5 PTS: 39-25 15-11 10 PTS: 33-17 18-9 19 PTS: 56-13 23-5 D-PLUS PTS: 45-7 17-3 T OR BETTER: 56-2 18-1 R THAN OPP: 151-11 62-6 E THAN OPP: 31-50 11-22 AS OPP: 1-1 0-0 NCH: 88-9 35-19 BENCH: 88-43 35-19 : 7-1 3-1 A MUSSELMAN TEAM
OVERTIME GAMES: at Arkansas GAMES DECIDED BY 1- at Arkansas GAMES DECIDED BY 6- at Arkansas GAMES DECIDED BY 11- at Arkansas GAMES DECIDED BY 11- at Arkansas GAMES DECIDED BY 20 at Arkansas SHOOTING 50 PERCEN at Arkansas SHOOTING PCT. BETTE at Arkansas SHOOTING PCT. WORSI at Arkansas SHOOTING PCT. SAME at Arkansas OUT-SCORING OPP BEN at Arkansas OUT-SCORING OPP BEN at Arkansas OUT-SCORING OPP BEN at Arkansas BENCH SCORING EVEN at Arkansas	ES: 23-14 8-6 10-6 4-3 5 PTS: 39-25 15-11 10 PTS: 33-17 18-9 19 PTS: 56-13 23-5 0-PLUS PTS: 45-7 17-3 T OR BETTER: 56-2 18-1 R THAN OPP: 31-50 11-22 AS OPP: 1-1 62-6 E THAN OPP: 31-50 11-22 AS OPP: 1-1 0-0 NCH: 88-9 35-8 BENCH: 88-43 35-19 : 7-1 3-1 A MUSSELMAN TEAM MAPD CITY (CEA) AND FLORIDA (USBL)
OVERTIME GAMES: at Arkansas GAMES DECIDED BY 1- at Arkansas GAMES DECIDED BY 6- at Arkansas GAMES DECIDED BY 11- at Arkansas GAMES DECIDED BY 11- at Arkansas GAMES DECIDED BY 20 at Arkansas SHOOTING 50 PERCEN at Arkansas SHOOTING 9CT. BETTE at Arkansas SHOOTING PCT. WORSI at Arkansas SHOOTING PCT. SAME at Arkansas OUT-SCORING OPP BEP at Arkansas OUT-SCORING OPP BEP at Arkansas BENCH SCORING EVEN at Arkansas BENCH SCORING EVEN at Arkansas	ES: 23-14 8-6 10-6 4-3 5 PTS: 39-25 15-11 10 PTS: 33-17 18-9 19 PTS: 56-13 23-5 D-PLUS PTS: 45-7 17-3 T OR BETTER: 56-2 18-1 R THAN OPP: 151-11 62-6 E THAN OPP: 31-50 11-22 AS OPP: 1-1 0-0 NCH: 88-9 35-8 BENCH: 88-43 35-19 : 7-1 3-1 A MUSSELMAN TEAM RAPID CITY (CBA) AND FLORIDA (USBL) allow (Laka) AND FLORIDA (USBL) allow (Laka) AND FLORIDA (USBL) 11/252
OVERTIME GAMES: at Arkansas GAMES DECIDED BY 1- at Arkansas GAMES DECIDED BY 6- at Arkansas GAMES DECIDED BY 11- at Arkansas GAMES DECIDED BY 11- at Arkansas GAMES DECIDED BY 20 at Arkansas SHOOTING 50 PERCEN at Arkansas SHOOTING 9CT. BETTE at Arkansas SHOOTING PCT. WORSI at Arkansas SHOOTING PCT. SAME at Arkansas OUT-SCORING OPP BEP at Arkansas OUT-SCORING OPP BEP at Arkansas BENCH SCORING EVEN at Arkansas BENCH SCORING EVEN at Arkansas	ES: 23-14 8-6 10-6 4-3 5 PTS: 39-25 15-11 10 PTS: 33-17 18-9 19 PTS: 56-13 23-5 D-PLUS PTS: 45-7 17-3 T OR BETTER: 56-2 18-1 R THAN OPP: 151-11 62-6 E THAN OPP: 31-50 11-22 AS OPP: 1-1 0-0 NCH: 88-9 35-8 BENCH: 88-43 35-19 : 7-1 3-1 A MUSSELMAN TEAM RAPID CITY (CBA) AND FLORIDA (USBL) allow (Laka) AND FLORIDA (USBL) allow (Laka) AND FLORIDA (USBL) 11/252
OVERTIME GAMES: at Arkansas GAMES DECIDED BY 1- at Arkansas GAMES DECIDED BY 6- at Arkansas GAMES DECIDED BY 11- at Arkansas GAMES DECIDED BY 20 at Arkansas SHOOTING 50 PERCEN at Arkansas SHOOTING PCT. BETTE at Arkansas SHOOTING PCT. BETTE at Arkansas SHOOTING PCT. SAME at Arkansas OUT-SCORING OPP BEI at Arkansas OUT-SCORING OPP BEI at Arkansas BENCH SCORING EVEN at Arkansas BENCH SCORING EVEN at Arkansas MOST POINTS BY NOTE: MISSING RESULTS FROM 142 Arkansas Mississippi V 138 LA D-Fenders Erie BayHaw 135 LA D-Fenders Stockton Kin 135 Sacramento Charlotte Bol	ES: 23-14 8-6 10-6 4-3 5 PTS: 39-25 15-11 10 PTS: 33-17 10 PTS: 56-13 23-5 D-PLUS PTS: 45-7 17-3 T OR BETTER: 56-2 18-1 R THAN OPP: 151-11 62-6 E THAN OPP: 151-11 62-6 E THAN OPP: 31-50 11-22 AS OPP: 1-1 0-0 NCH: 88-9 35-8 BENCH: 88-43 35-19 : 7-1 3-1 A MUSSELMAN TEAM RAPID CITY (CBA) AND FLORIDA (USBL) alley State 11/25/20 W, 138-107 05 11/28/17 W, 135-103 Deats 02/28/07 W, 135-103 Deats 02/28/07 W, 135-103 Deats 02/28/07 W, 135-103
OVERTIME GAMES: at Arkansas GAMES DECIDED BY 1- at Arkansas GAMES DECIDED BY 6- at Arkansas GAMES DECIDED BY 11- at Arkansas GAMES DECIDED BY 11- at Arkansas GAMES DECIDED BY 20 at Arkansas SHOOTING 50 PERCEN at Arkansas SHOOTING PCT. BETTE at Arkansas SHOOTING PCT. WORSI at Arkansas SHOOTING PCT. SAME at Arkansas OUT-SCORED BY OPP BEN at Arkansas OUT-SCORED BY OPP BEN at Arkansas BENCH SCORING EVEN at Arkansas BENCH SCORING EVEN at Arkansas MOST POINTS BY NOTE MISSING RESULTS FROM 123 LA D-Fenders Erie BayHaw 135 LA D-Fenders Stockton Kin 135 Sacramento Charlotte Bo	ES: 23-14 8-6 10-6 4-3 5 PTS: 39-25 15-11 10 PTS: 33-17 18-9 19 PTS: 56-13 23-5 D-PLUS PTS: 45-7 17-3 T OR BETTER: 56-2 18-1 R THAN OPP: 31-50 11-22 AS OPP: 1-1 62-6 E THAN OPP: 31-50 11-22 AS OPP: 1-1 0-0 NCH: 88-9 8ENCH: 88-43 35-19 : 7-1 3-1 A MUSSELMAN TEAM RAPID CITY (CBA) AND FLORIDA (USBL) alley State 11/25/20 W, 142-62 vs 02/06/12 W, 138-103 bcats 02/28/07 W, 135-103 bcats 02/28/07 W, 135-120 c 11/16/02 W, 135-120 c 11/16/02 W, 135-120
OVERTIME GAMES: at Arkansas GAMES DECIDED BY 1- at Arkansas GAMES DECIDED BY 1- at Arkansas GAMES DECIDED BY 6- at Arkansas GAMES DECIDED BY 11- at Arkansas GAMES DECIDED BY 20 at Arkansas SHOOTING 50 PERCEN at Arkansas SHOOTING PCT. BETTE at Arkansas SHOOTING PCT. BETTE at Arkansas SHOOTING PCT. SAME at Arkansas OUT-SCORING OPP BEI at Arkansas OUT-SCORING OPP BEI at Arkansas BENCH SCORING EVEN at Arkansas BENCH SCORING EVEN at Arkansas MOST POINTS BY NOTE: MISSING RESULTS FROM NOTE: MISSING RESULTS FROM NOTE: MISSING RESULTS FROM 135 IA D-Fenders Erie BayHawl 135 Golden State Orlando Magi 133 Golden State Orlando Magi 133 LA D-fenders At Creade V	ES: 23-14 8-6 10-6 4-3 5 PTS: 39-25 15-11 10 PTS: 33-17 10 PTS: 56-13 23-5 D-PLUS PTS: 45-7 17-3 T OR BETTER: 56-2 18-1 R THAN OPP: 151-11 62-6 E THAN OPP: 151-11 62-6 E THAN OPP: 31-50 11-22 AS OPP: 1-1 0-0 NCH: 88-9 35-8 BENCH: 88-43 35-19 : 7-1 3-1 A MUSSELMAN TEAM APUD CITY (CBA) AND FLORIDA (USBL) alley State 11/25/20 W, 135-103 bcats 02/28/07 W, 135-103 bcats
OVERTIME GAMES: at Arkansas GAMES DECIDED BY 1- at Arkansas GAMES DECIDED BY 6- at Arkansas GAMES DECIDED BY 11- at Arkansas GAMES DECIDED BY 11- at Arkansas GAMES DECIDED BY 20 at Arkansas SHOOTING 50 PERCEN at Arkansas SHOOTING PCT. BETTE at Arkansas SHOOTING PCT. WORSI at Arkansas SHOOTING PCT. SAME at Arkansas SHOOTING PCT. SAME at Arkansas OUT-SCORING OPP BEP at Arkansas OUT-SCORING OPP BEP at Arkansas BENCH SCORING EVEN at Arkansas BENCH SCORING EVEN at Arkansas BENCH SCORING EVEN at Arkansas BENCH SCORING FOM NOTE: MISSING RESULTS FROM NOTE: MISSIN	ES: 23-14 8-6 10-6 4-3 5 PTS: 39-25 15-11 10 PTS: 33-17 18-9 -19 PTS: 56-13 23-5 D-PLUS PTS: 45-7 17-3 T OR BETTER: 56-2 18-1 R THAN OPP: 151-11 62-6 E THAN OPP: 31-50 11-22 AS OPP: 1-1 0-0 VCH: 88-9 35-8 BENCH: 88-43 35-19 : 7-1 3-1 A MUSSELMAN TEAM RAPID CITY (CBA) AND FLORIDA (USBL) alley State 11/25/20 w, 142-62 (s 02/06/12 w, 135-103 bcats 02/28/07 w, 135-103 bcats 02/28/07 w, 135-103 bcats 02/28/07 w, 135-120 c 11/16/02 w, 135-92 Bucks 03/08/03 L, 133-138 (0T) alley Vigers 12/29/06 L, 128-132 (0T)
OVERTIME GAMES: at Arkansas GAMES DECIDED BY 1- at Arkansas GAMES DECIDED BY 6- at Arkansas GAMES DECIDED BY 20 at Arkansas GAMES DECIDED BY 20 at Arkansas SHOOTING 50 PERCEN at Arkansas SHOOTING PCT. BETTE at Arkansas SHOOTING PCT. BETTE at Arkansas SHOOTING PCT. SAME at Arkansas BENCH SCORING OPP BEI at Arkansas BENCH SCORING EVEN at Arkansas	ES: 23-14 8-6 10-6 4-3 5 PTS: 39-25 15-11 10 PTS: 39-25 15-11 10 PTS: 33-17 18-9 19 PTS: 56-13 23-5 D-PLUS PTS: 45-7 17-3 T OR BETTER: 56-2 18-1 17-3 T OR BETTER: 56-2 18-1 1-1 62-6 E THAN OPP: 151-11 62-6 E THAN OPP: 31-50 11-22 AS OPP: 1-1 0-0 NCH: 88-9 35-8 BENCH: 88-43 35-19 : 7-1 3-1 <b>A MUS SEL MAN TEAM</b> RAPID CITY (CBA) AND FLORIDA (USBL) alley State 11/25/20 W, 142-62 (USBL) AND FLORIDA (USBL) alley State 11/25/20 W, 142-62 (USBL) 11/28/11 W, 135-103 0cats 02/28/07 W, 135-120 12/29/06 L, 128-132 (0T) 04/08/03 W, 128-102 0/30/12 W, 127-87
OVERTIME GAMES: at Arkansas GAMES DECIDED BY 1- at Arkansas GAMES DECIDED BY 6- at Arkansas GAMES DECIDED BY 20 at Arkansas GAMES DECIDED BY 20 at Arkansas SHOOTING 50 PERCEN at Arkansas SHOOTING PCT. BETTE at Arkansas SHOOTING PCT. BETTE at Arkansas SHOOTING PCT. SAME at Arkansas BENCH SCORING OPP BEI at Arkansas BENCH SCORING EVEN at Arkansas	ES: 23-14 8-6 10-6 4-3 5 PTS: 39-25 15-11 10 PTS: 33-17 18-9 19 PTS: 56-13 23-5 D-PLUS PTS: 45-7 17-3 T OR BETTER: 56-2 18-1 R THAN OPP: 151-11 62-6 E THAN OPP: 31-50 11-22 AS OPP: 1-11 0-0 NCH: 88-9 35-8 BENCH: 88-43 35-19 E T-1 3-1 A MUSSELMAN TEAM RAPID CITY (CBA) AND FLORIDA (USBL) alley State 11/25/20 W, 135-103 bcats 02/28/07 W, 135-103 bcats 02/28/07 W, 135-120 c 11/16/22 W, 135-120 c 11/16/02 W, 132-126 12/29/06 L, 128-132 (01) 04/08/03 W, 128-102

#### PLAYER GAME HIGHS: MOST POINTS: Jordan Caroline at New Mexico 01/07/17 at Nevada 45 40 Jordan Caroline at Colorado St 02/06/19 37 D.J. Fenner vs UNLV 02/08/17 Marqueze Coleman at Hawai'i 11/16/15 34 33 Caleb Martin at Utah 12/29/18 Marcus Marshall at Wyoming 01/14/17 32 32 Marcus Marshall at Washington 12/11/16 32 Tyron Criswell vs Eeastern Washington 03/21/16 30 Δy at Arkansas 41 Mason Jones vs Tulsa 12/14/19 40 Mason Jones vs Auburn 02/04/20 Mason Jones vs Miss State 02/15/20 38 Mason Jones vs Tennessee 02/26/20 Mason Jones vs LSU 03/04/20 37 36 Mason Jones vs South Carolina 01/29/20 Isaiah Joe at Ole Miss 01/11/20 34 34 33 Isaiah Joe vs Texas Southern 11/19/19 Mason Jones vs Rice 11/05/19 Stanley Umude at Georgia 02/02/22 JD Notae at Texas A&M 01/08/22 31 31 30 5x - Last; JD Notae vs Kentucky 02/26/22 Season Opener: 32 Mason Jones vs Rice 11/05/19 SEC Opener 17 Isaiah Joe & Mason Jones vs TX A&M 01/04/20 SEC Game: 40 Mason Jones vs Auburn 02/04/20 SEC Tourney: 28 Moses Moody vs LSU 03/13/20 NCAA Tourney: 27, Justin Smith vs Colgate 03/19/21 Bud Walton: 41 Mason Jones vs Tulsa 12/14/19 Road Game: 34 Isaiah Joe at Ole Miss 01/11/20 Neutral Site: 28 Moses Moody vs LSU 03/13/20 Ranked Opp: 40 Mason Jones vs Auburn 02/04/20 Frosh: 28 (4x) Moses Moody (Bama, USC, TX A&M, LSU) Soph: 34 Isaiah Joe at Ole Miss 01/11/20 Junior: 41 Mason Jones vs Tulsa 12/14//19 Senior+: **31 (2x) Notae at TX A&M and Umude at Georgia MOST FIELD GOALS MADE:** at Nevada: Jordan Caroline at New Mexico 01/07/17 13 Cody Martin vs Utah State 02/17/18 12 Jordan Caroline at UNLV 02/25/17 Cameron Oliver vs Eastern Washington 03/21/16 12 D.J. Fenner v UNLV 02/08/17 12 at Arkansas 14 Jimmy Whitt Jr. vs Vanderbill Stanley Umude at Georgia 02/02/22 12 Mason Jones vs Auburn 02/04/20 Mason Jones vs Tulsa 12/14/19 12 12 12 Mason Jones vs Rice 11/05/19 **MOST 3-POINTERS MADE:** at Nevada: Marcus Marshall at UNLV 02/25/17 6x Mason Jones at Texas A&M 03/07/20 Isaiah Joe at Ole Miss 01/11/20 at Arkansas: 8 Stanley Umude at Missouri 02/15/22 6 Stanley Umude at Georgia 02/02/22 Isaiah Joe at Texas A&M 03/07/20 6 6 Isaiah Joe at Indiana 12/29/19 Isaiah Joe vs Texas Southern 11/19/19 6 **MOST FREE THROWS MADE:** at Nevada Marcus Marshall vs Boise State 02/22/17 15 15 Margueze Coleman vs UNLV 01/23/16 15 Marqueze Coleman at Hawai'i 11/16/15 14 Jordan Caroline vs Rhode Island 11/13/17 Marcus Marshall at Wyoming 01/14/17 14 at Arkansas: Mason Jones vs Miss State 02/15/20 18 Moses Moody vs Alabama 02/24/21 Mason Jones vs South Carolina 01/29/20 16 13 JD Notae vs Kentucky 02/26/22 4x - Last Chris Lykes vs Elon 12/21/21 12 **MOST REBOUNDS:** at Nevada: Cameron Oliver vs Fresno State 02/1/16 24 21 Cameron Oliver at UNLV 02/20/16 17 Cameron Oliver vs Colorado State 03/04/17 16 6х Justin Smith vs Oral Roberts 12/20/20 Jaylin Williams vs Tennessee 02/19/22 at Arkansas 17 16 Connor Vanover vs North Texas 11/28/20 16 Jaylin Williams vs New Mexico St 03/19/22 Jaylin Williams vs West Virginia 01/29/22 15 15 Jimmy Whitt Jr. vs LSU 03/04/20 15 Justin Smith vs Oral Roberts 03/27/21 2x - Jaylin Williams at LSU and vs UCA 14 13 ason Opener: 11 Au'Diese Toney vs Mercer 11/09/21 SEC Opener 6 Mason Jones vs Texas A&M 01/04/20 SEC Game: 16 Jaylin Williams vs Tennessee 02/19/22 SEC Tourney: **11 Jaylin Williams vs LSU 03/11/22** SEC Tourney: **15 Jaylin Williams vs LSU 03/11/22** NCAA Tourney: **15 Jaylin Williams vs New Mexico St 03/19/22** Bud Walton: 17 Justin Smith vs Oral Roberts 12/20/20 Road Game: 13 Jaylin Williams at LSU 01/15/22 Neutral Site: 15 Jaylin Williams vs New Mexico St 03/19/22 Ranked Opp: 16 Jaylin Williams vs #16 Tennessee 02/19/22 Frosh: 10 (5x) last by Jaylin Williams vs Texas Tech 03/21/21 Soph: 16 (2x) last Jaylin Williams vs Tennessee 02/19/22 Mason Jones vs South Carolina 01/29/20 Junior: 12 enior+: 17 Justin Smith vs Oral Roberts 12/20/20

		<b>T OFFENSIVE REBOUNDS:</b>
at Nevada:	11 8	AJ West at Pacific 11/21/15 Cameron Oliver vs Fresno State 02/1/16
at Arkansas:	11 10	Justin Smith vs Oral Roberts 03/27/21 Justin Smith vs Oral Roberts 12/12/20
	6	Au'Diese Toney vs Cincinnati 11/23/21
	6 6	Justin Smith vs UT Arlington 12/02/20 Reggie Chaney at Missouri 02/08/20
	5	9x - Last: Au'Diese Toney vs AUB 02/08/22
		<b>T DEFENSIVE REBOUNDS:</b>
at Nevada:	16 14	Cameron Oliver vs Fresno State 02/1/16 Cameron Oliver vs Colorado State 03/04/17
	14 13	Cameron Oliver at Wyoming 0/14/17 Cameron Oliver vs Colorado State 03/11/17
	13	Cameron Oliver at Air Force 02/15/17
at Arkansas:	15 15	Jaylin Williams vs Tennessee 02/19/22 Jaylin Williams vs West Virginia 01/29/22
	14	Connor Vanover vs North Texas 11/28/20
	14 13	Jimmy Whitt Jr. vs LSU 03/04/20 Jaylin Williams vs New Mexico St 03/19/2
	13 11	Jaylin Williams at LSU 01/15/22 Jaylin Williams vs Gonzaga 03/24/22
	11	Jaylin Williams vs Auburn 02/08/22
	11	Jaylin Williams vs UCA 12/01/21 Mason Jones vs South Carolina 01/29/20
		MOST ASSISTS:
at Nevada:	11 11	Cody Martin vs BYU 11/06/18 Cody Martin vs Colorado State 02/25/18
	11	Marqueze Coleman vs Holy Names 11/30/15
	10 10	Cody Martin vs Little Rock 11/16/18 Cody Martin vs Pacific 11/09/18
	10	Marcus Marshall vs Colorado State 03/04/17
at Arkansas:	11 10	Jalen Tate vs UCA 12/12/12 Jalen Tate vs Georgia 01/09/21
	9 8	Mason Jones at Ole Miss 01/11/20 JD Notae vs Kentucky 02/26/22
	8	Davonte Davis vs Charlotte 12/07/21
	8 8	Jalen Tate at Vanderbilt 01/23/21 Mason Jones vs Vanderbilt 01/15/20
		iah Joe vs Rice 11/05/19 Iarris vs Texas A&M 01/04/20
SEC Game: 10 J	alen T	ate vs Georgia 01/09/21
		n Jones vs Vanderbilt 03/11/20
	2 (2x	) last JD Notae VS Gonzada U <i>3/124/22</i>
Bud Walton: 11	Jalen 1	() last JD Notae vs Gonzaga 03//24/22 Tate vs Central Arkansas 12/12/12 Longe at Ole Miss 01/11/20
Bud Walton: 11 Road Game: 91 Neutral Site: 6	Jalen 1 Mason Jalen	Fate vs Central Arkansas 12/12/12 Jones at Ole Miss 01/11/20 Tate vs Oral Roberts 03/27/21
Bud Walton: 11 Road Game: 91 Neutral Site: 6 Ranked Opp: 6 Frosh: 6 Davon	Jalen 1 Mason Jalen <b>(2x) I</b> te Dav	Tate vs Central Arkansas 12/12/12 Jones at Ole Miss 01/11/20 Tate vs Oral Roberts 03/27/21 ast JD Notae vs Gonzaga 03//24/22 is (2x) vs Georgia and vs LSU
Bud Walton: 11, Road Game: 9 I Neutral Site: 6 Ranked Opp: 6 Frosh: 6 Davon Soph: <b>8 Davor</b>	Jalen 1 Mason Jalen (2x) I te Dav Ite Dav	Tate vs Central Arkansas 12/12/12 Jones at Ole Miss 01/11/20 Tate vs Oral Roberts 03/27/21 ast JD Notae vs Gonzaga 03//24/22 is (2x) vs Georgia and vs LSU vis vs Charlotte 12/07/21
Bud Walton: 11, Road Game: 91 Neutral Site: 6 Ranked Opp: 6 Frosh: 6 Davon Soph: <b>8 Davor</b> Junior: 9 Maso	Jalen 1 Mason Jalen (2x) I te Dav Ite Da n Jone	Tate vs Central Arkansas 12/12/12 Jones at Ole Miss 01/11/20 Tate vs Oral Roberts 03/27/21 ast JD Notae vs Gonzaga 03//24/22 is (2x) vs Georgia and vs LSU
Bud Walton: 11 . Road Game: 9 I Neutral Site: 6 Ranked Opp: 6 Frosh: 6 Davon Soph: <b>8 Davor</b> Junior: 9 Maso Senior+: 11 Jale	Jalen 1 Mason Jalen <b>(2x) I</b> te Dav <b>ite Da</b> n Jone n Tate	Tate vs Central Arkansas 12/12/12 Jones at Ole Miss 01/11/20 Tate vs Oral Roberts 03/27/21 Tate vs Conta Roberts 03/27/21 Stat JD Notae vs Gonzaga 03//24/22 Stat JD Notae vs Gonzaga 03//24/22 Stat JD Notae vs Gonzaga 03//24/22 Stat Ole Miss 01/11/20 vs Central Arkansas 12/12/12 MOST STEALS:
Bud Walton: 11, Road Game: 91 Neutral Site: 6 Ranked Opp: 6 Frosh: 6 Davon Soph: <b>8 Davor</b> Junior: 9 Maso	Jalen 1 Mason Jalen (2x) I te Dav Ite Dav Ite Dav Ite Dav Ite Dav Ite Dav Ite Dav	Tate vs Central Arkansas 12/12/12 Jones at Ole Miss 01/11/20 Tate vs Oral Roberts 03/27/21 ast JD Notae vs Gonzaga 03//24/22 is (2x) vs Georgia and vs LSU vis vs Charlotte 12/07/21 ss at Ole Miss 01/11/20 vs Central Arkansas 12/12/12 MOST STEALS: Caleb Martin vs California Baptist 11/19/18 Jordan Caroline at San Diego St 02/12/17
Bud Walton: 11 . Road Game: 9 I Neutral Site: 6 Ranked Opp: 6 Frosh: 6 Davon Soph: <b>8 Davor</b> Junior: 9 Maso Senior+: 11 Jale	Jalen 1 Mason Jalen (2x) I te Dav Ite Dav	Tate vs Central Arkansas 12/12/12 Jones at Ole Miss 01/11/20 Tate vs Oral Roberts 03/27/21 Tate vs Oral Roberts 03/27/21 Solution 20/27/21 Solution 20/27/21 Solution 20/27/21 Solution 20/27/21 Solution 20/27/21 Solution 20/27/21 Caleb Martin vs California Baptist 11/19/18 Jordan Caroline at San Diego St 02/12/17 Marqueze Coleman at New Mexico 12/30/15
Bud Walton: 11 . Road Game: 9 I Neutral Site: 6 Ranked Opp: 6 Frosh: 6 Davon Soph: <b>8 Davor</b> Junior: 9 Maso Senior+: 11 Jale	Jalen 1 Mason Jalen ( <b>2x) I</b> te Dav <b>ite Da</b> n Jone in Tate 5 5 5 4 <b>8</b>	fate vs Central Arkansas 12/12/12 Jones at Ole Miss 01/11/20 Tate vs Oral Roberts 03/27/21 ast JD Notae vs Gonzaga 03//24/22 is (2x) vs Georgia and vs LSU vis vs Charlotte 12/07/21 se at Ole Miss 01/11/20 vs Central Arkansas 12/12/12 MOST STEALS: Caleb Martin vs California Baptist 11/19/18 Jordan Caroline at San Diego St 02/12/17 Marqueze Coleman at New Mexico 12/30/15 17x JD Notae vs New Mexico St 03/19/22
Bud Walton: 11 . Road Game: 9 1 Neutral Site: 6 Frosh: 6 Davon Soph: <b>8 Davon</b> Junior: 9 Maso Senior+: 11 Jale at Nevada:	Jalen 1 Mason Jalen (2x) I te Dav Ite Dav	Tate vs Central Arkansas 12/12/12 Jones at Ole Misso 01/11/20 Tate vs Oral Roberts 03/27/21 Tate vs Oral Roberts 03/27/21 Tate vs Oral and vs LSU Vis vs Charlotte 12/07/21 es at Ole Miss 01/11/20 vs Central Arkansas 12/12/12 MOST STEALS: Caleb Martin vs California Baptist 11/19/18 Jordan Caroline at San Diego St 02/12/17 Marqueze Coleman at New Mexico 12/30/15 17x
Bud Walton: 11 . Road Game: 9 1 Neutral Site: 6 Frosh: 6 Davon Soph: <b>8 Davon</b> Junior: 9 Maso Senior+: 11 Jale at Nevada:	Jalen 1 Mason Jalen (2x) I te Dav te	Tate vs Central Arkansas 12/12/12         Jones at Ole Miss 01/11/20         Tate vs Oral Roberts 03/27/21         Tate vs Oral Roberts 03/27/21         sat JD Notae vs Gonzaga 03//24/22         is (2x) vs Georgia and vs LSU         vis vs Charlotte 12/07/21         se at Ole Miss 01/11/20         vs Central Arkansas 12/12/12         MOST STEALS:         Caleb Martin vs California Baptist 11/19/18         Jordan Caroline at San Diego St 02/12/17         Marqueze Coleman at New Mexico 12/30/15         T/x         JD Notae vs New Mexico St 03/19/22         JD Notae vs Vanderbilt 01/04/22         Jaylin Williams vs Texas A&M 01/22/22
Bud Walton: İİ Road Game; 9 J Neutral Site: 6 Ranked Opp: 6 Frosh: 6 Davon Junior: 9 Maso Senior+: 11 Jale at Nevada: at Arkansas: Season Openei	Jalen 1 Mason Jalen (2x) 1 te Dav te Dav te Dav te Dav te S 5 5 5 4 8 7 7 6 5 7 7 6 5 7 7 6 5 7 7 6	Tate vs Central Arkansas 12/12/12         Jones at Ole Miss 01/11/20         Tate vs Oral Roberts 03/27/21         State vs Control tate 12/07/21         Es at Ole Miss 01/11/20         vs Central Arkansas 12/12/12         MOST STEALS:         Caleb Martin vs California Baptist 11/19/18         Jordan Caroline at San Diego St 02/12/17         Marqueze Coleman at New Mexico 12/30/15         17x         JD Notae vs New Mexico St 03/19/22         JD Notae vs New Mexico St 03/19/22         JD Notae vs New Mexico St 03/19/22         JD Notae vs Vanderbilt 01/04/22         Jaylin Williams vs Texas A&M 01/22/22         Tx: Last Davonte Davis vs AUB 02/08/22         Notae vs Mercer 11/09/21
Bud Walton: İİ Road Game: 91 Neutral Site: 6 Ranked Opp: 6 Frosh: 6 Davon Junior: 9 Maso Senior+: 11 Jale at Nevada: at Arkansas: Season Openei SEC Openei 3 h	Jalen 1 Mason Jalen (2x) I te Dav n tet <b>Da</b> n Jone n Tate 5 5 5 4 <b>8</b> 7 7 6 5 5 7 7 JE Ason	Iate vs Central Arkansas 12/12/12 Jones at Ole Miss 01/11/20 Tate vs Oral Roberts 03/27/21 Tate vs Oral Roberts 03/27/21 Solution 20/27/21 Solution 20/27/21 Solution 20/27/21 Solution 20/27/21 MOST STEALS: Caleb Martin vs California Baptist 11/19/18 Jordan Caroline at San Diego St 02/12/17 Marqueze Coleman at New Mexico 12/30/15 17x JD Notae vs New Mexico St 03/19/22 JD Notae vs Mercer 11/09/21 JD Notae vs Mercer 11/09/21 JD Notae vs Vanderbilt 01/04/22 Jaylin Williams vs Texas A&M 01/22/22 7x: last Davonte Davis vs AUB 02/08/22
Bud Walton: İİ Road Game; 9 J Neutral Site: 6 Ranked Opp: 6 Frosh: 6 Davon Junior: 9 Maso Senior+: 11 Jale at Nevada: at Arkansas: Season Opener SEC Opener 3 J SEC Game; 7 J SEC Tourney: 4	Jalen 1 Mason (2x) 1 te Dav tfe Da tfe	Tate vs Central Arkansas 12/12/12 Jones at Ole Miss 01/11/20 Tate vs Oral Roberts 03/27/21 Tate vs Oral Roberts 03/27/21 Tate vs Oral Roberts 03/27/21 Tate vs Oral Roberts 03/27/21 Tate vs Oral Control ta 12/07/21 Tate vs Oral Arkansas 12/12/12 MOST STEALS: Caleb Martin vs California Baptist 11/19/18 Jordan Caroline at San Diego St 02/12/17 Marqueze Coleman at New Mexico 12/30/15 17x JD Notae vs New Mexico St 03/19/22 JD Notae vs Mercer 11/09/21 JD Notae vs Vanderbilt 01/04/22 Jaylin Williams vs Texas A&M 01/22/22 7x: Tast Davonte Davis vs AUB 02/08/22 D Notae vs Wercer 11/09/21 Jones vs Texas A&M 01/04/20 Tate vs Vanderbilt 01/04/20 Tate vs Coleman at New School (12/10/13/20)
Bud Walton: 11 Road Game: 91 Neutral Site: 6 Ranked Opp: 6 Frosh: 6 Davon Junior: 9 Maso Senior+: 11 Jale at Nevada: at Arkansas: Season Opener SEC Opener 3 N SEC Game: 7 J SEC Tourney: 4 NCAA Tourney: 4 Bud Walton: 7	Jalen 1 Mason Jalen (2x) 1 te Dava te Dav te Dav te Dav ste Da	Iate vs Central Arkansas 12/12/12 Jones at Ole Miss 01/11/20 Iate vs Oral Roberts 03/27/21 Iast JD Notae vs Gonzaga 03//24/22 is (2x) vs Georgia and vs LSU vis vs Charlotte 12/07/21 es at Ole Miss 01/11/20 vs Central Arkansas 12/12/12 MOST STEALS: Caleb Martin vs California Baptist 11/19/18 Jordan Caroline at San Diego St 02/12/17 Marqueze Coleman at New Mexico 12/30/15 17x JD Notae vs New Mexico St 03/19/22 JD Notae vs New Mexico St 03/19/22 JD Notae vs Mercer 11/09/21 JD Notae vs Vanderbilt 01/04/22 Jaylin Williams vs Texas A&M 01/22/22 7x: last Davonte Davis vs AUB 02/08/22 D Notae vs Mercer 11/09/21 Jones vs Texas A&M 01/04/20 ae vs Vanderbilt 01/04/21 e vs LSU 03/11/22 & Davis vs LSU 03/13/20 Notae vs Mercer 11/09/21
Bud Walton: İİ Road Game; 9 J Neutral Site: 6 Ranked Opp: 6 Frosh: 6 Davon Junior: 9 Maso Senior+: 11 Jale at Nevada: at Arkansas: at Arkansas: Season Opener SEC Opener 3 J SEC Game: <b>7</b> J NCAA Tourrey: Bud Walton: <b>7</b> Road Game: <b>5</b> te	Jalen 1 Mason Jalen (2x) I te Dav te Dav te Dav te Dav te Dav te Dav 5 5 5 5 4 8 7 7 6 5 7 7 4 8 7 7 6 5 7 7 4 8 7 7 7 6 5 7 7 4 8 7 7 8 8 JD Nota 8 8 JD Not 2 20 1 1 9 7 9 7 9 7 9 7 9 7 9 7 9 7 9 7 9 7	Tate vs Central Arkansas 12/12/12 Jones at Ole Miso Stop 21/21 Tate vs Oral Roberts 03/27/21 Tate vs Oral Roberts 03/27/21 Tate vs Oral Roberts 03/27/21 Tate vs Oral Roberts 03/27/21 Tate vs Oral Control tate 12/07/21 Tate vs Central Arkansas 12/12/12 MOST STEALS: Caleb Martin vs California Baptist 11/19/18 Jordan Caroline at San Diego St 02/12/17 Marqueze Coleman at New Mexico 12/30/15 T7x JD Notae vs New Mexico St 03/19/22 JD Notae vs New Mexico St 03/19/22 JD Notae vs Vanderbilt 01/04/22 Jaylin Williams vs Texas A&M 01/22/22 Tx: Last Davonte Davis vs AUB 02/08/22 Jones vs Texas A&M 01/04/20 ae vs SLW 03/11/22 & Davis vs ISU 03/13/20 Notae vs New Mexico St 03/019/22 tate vs Mercer 11/09/21 st JD Notae at South Carolina otae vs New Mexico St 03/019/22
Bud Walton: İİ Road Game: 91 Neutral Site: 6 Ranked Opp: 6 Frosh: 6 Davon Junior: 9 Maso Senior+: 11 Jale at Nevada: at Nevada: at Arkansas: Seco Opene: 3 SEC Game: 7 SEC Game: 7 SEC Game: 5 Neutral Site: 8 Ranked Opp: 4	Jalen 1 Mason Jalen Jalen (2x) I te Dav te Dav te Dav n Jone n Tate 5 5 5 4 8 7 7 6 5 5 4 8 7 7 6 5 5 4 8 7 7 6 5 5 1 8 7 7 6 5 5 5 4 8 7 7 7 1 L Mason 1 0 1 0 1 1 1 1 1 1 1 1 1 1 1 1 1 1 1	Iate vs Central Arkansas 12/12/12 Jones at Ole Miss 01/11/20 Iate vs Oral Roberts 03/27/21 Iast JD Notae vs Gonzaga 03//24/22 is (2x) vs Georgia and vs LSU vis vs Charlotte 12/07/21 es at Ole Miss 01/11/20 vs Central Arkansas 12/12/12 MOST STEALS: Caleb Martin vs California Baptist 11/19/18 Jordan Caroline at San Diego St 02/12/17 Marqueze Coleman at New Mexico 12/30/15 17x JD Notae vs New Mexico St 03/19/22 JD Notae vs New Mexico St 03/19/22 JD Notae vs Mercer 11/09/21 JD Notae vs Vanderbilt 01/04/22 Jaylin Williams vs Texas A&M 01/22/22 7x: last Davonte Davis vs AUB 02/08/22 D Notae vs Mercer 11/09/21 Jones vs Texas A&M 01/04/21 e vs LSU 03/11/22 & Davis vs LSU 03/13/20 Notae vs Mercer 11/09/21 st JD Notae at South Carolina otae vs New Mexico St 03/019/22 its vs Auburn 02/04/20
Bud Walton: İİ Road Game; 9 J Neutral Site: 6 Ranked Opp: 6 Frosh: 6 Davon Junior: 9 Maso Senior+: 11 Jale at Nevada: at Arkansas: Season Opener SEC Opener 3 N SEC Game: <b>7</b> J SEC Game: <b>7</b> J SEC Gornery: <b>4</b> NCAA Tourney: Bud Walton: <b>7</b> Road Game: <b>5</b> Neutral Site: <b>8</b> Ranked Opp: <b>4</b> Jarosh: <b>4</b> Davon Soph: <b>6 Jayli</b>	Jalen 1 Mason Jalen Jalen (22) I te Dav te Dav te Dav te Dav te Dav 5 5 5 4 8 7 7 6 5 5 4 8 7 7 7 4 8 7 7 7 5 5 5 4 8 7 7 7 5 7 7 8 7 7 8 1 0 Note 1 8 1 0 Note 1 9 7 7 8 1 0 Note 1 9 7 7 9 1 9 8 1 9 1 9 9 1 9 1 9 1 9 1 9 1 9 1	Tate vs Central Arkansas 12/12/12         Jones at Ole Miss 01/11/20         Tate vs Oral Roberts 03/27/21         Tate vs Oral Roberts 03/27/21         Tate vs Oral Roberts 03/27/21         Tate vs Oral Roberts 03/27/21         Stat JD Notae vs Gonzaga 03//24/22         is (2x) vs Georgia and vs LSU         vis vs Charlotte 12/07/21         es at Ole Miss 01/11/20         vs Central Arkansas 12/12/12         MOST STEALS:         Caleb Martin vs California Baptist 11/19/18         Jordan Caroline at San Diego St 02/12/17         Marqueze Coleman at New Mexico St 03/19/22         JD Notae vs New Mexico St 03/19/22         JD Notae vs Vanderbilt 01/04/22         Jaylin Williams vs Texas A&M 01/22/22         7x: last Davonte Davis vs AUB 02/08/22         Notae vs Mercer 11/09/21         Jones vs Texas A&M 01/04/20         ae vs New Mexico St 03/019/22         tab Oxtae ds Outh Carolina         otae vs New Mexico St 03/019/22         tab Oxtae ds Outh Carolina         otae vs New Mexico St 03/019/22         tab Vs Auburn 02/04/20         as ts U0 03/13/20         motae st Sutt 03/13/20         mark vs LSU 03/13/20
Bud Walton: 11 Road Game: 91 Neutral Site: 6 Ranked Opp: 6 Frosh: 6 Davon Junior: 9 Maso Senior+: 11 Jale at Nevada: at Nevada: at Arkansas: Season Opener 3 h SEC Game: 7 J SEC Game: 7 NCAA Tourney: MCAA Tourney: A Ranked Opp: 4 Frosh: 4 Davon Junior: 5 (4x) 1	Jalen 1 Mason Jalen (2x) I te Dava te Dav te Dav n Jonen Tate 5 5 5 4 8 7 7 6 5 7 7 6 5 7 7 8 3 7 7 6 5 7 7 8 3 7 7 6 5 7 7 8 7 7 8 3 7 7 8 3 7 7 8 3 7 7 8 5 5 5 5 5 5 5 5 5 5 5 5 5 5 5 5 5	Iate vs Central Arkansas 12/12/12 Jones at Ole Miss 01/11/20 Tate vs Oral Roberts 03/27/21 ast JD Notae vs Gonzaga 03//24/22 is (2x) vs Georgia and vs LSU vis vs Charlotte 12/07/21 es at Ole Miss 01/11/20 vs Central Arkansas 12/12/12 MOST STEALS: Caleb Martin vs California Baptist 11/19/18 Jordan Caroline at San Diego St 02/12/17 Marqueze Coleman at New Mexico 12/30/15 17x JD Notae vs New Mexico St 03/19/22 JD Notae vs Mercer 11/09/21 JD Notae vs Vanderbilt 01/04/22 Jaylin Williams vs Texas A&M 01/22/22 7x: last Davonte Davis vs AUB 02/08/22 Notae vs Mercer 11/09/21 Jones vs Texas A&M 01/04/20 ae vs Vanderbilt 01/04/21 e vs LSU 03/11/22 & Davis vs LSU 03/13/20 Notae vs New Mexico St 03/019/22 tate vs Mercer 11/09/21 JD Notae at South Carolina otae vs New Mexico St 03/019/22 ills vs Auburn 02/04/20 is vs LSU 03/13/20
Bud Walton: 11 Road Game: 91 Neutral Site: 6 Ranked Opp: 6 Frosh: 6 Davon Junior: 9 Maso Senior+: 11 Jale at Nevada: at Nevada: at Arkansas: Season Opener 3 h SEC Game: 7 J SEC Game: 7 NCAA Tourney: MCAA Tourney: A Ranked Opp: 4 Frosh: 4 Davon Junior: 5 (4x) 1	Jalen 1 Mason Jalen (2x) I te Dava te Dav te Dava n Tate 5 5 5 4 8 7 7 7 4 8 8 7 7 7 5 5 5 5 5 5 5 5 5 5 5 5 5 5 5	Iate vs Central Arkansas 12/12/12 Jones at Ole Miss 01/11/20 Iate vs Oral Roberts 03/27/21 Iast JD Notae vs Gonzaga 03//24/22 is (2x) vs Georgia and vs LSU vis vs Charlotte 12/07/21 es at Ole Miss 01/11/20 vs Central Arkansas 12/12/12 MOST STEALS: Caleb Martin vs California Baptist 11/19/18 Jordan Caroline at San Diego St 02/12/17 Margueze Coleman at New Mexico 12/30/15 17x JD Notae vs New Mexico St 03/19/22 JD Notae vs Mercer 11/09/21 JD Notae vs Mercer 11/09/21 JD Notae vs Vanderbilt 01/04/22 Jaylin Williams vs Texas A&M 01/22/22 7x: Iast Davonte Davis vs AUB 02/08/22 D Notae vs Mercer 11/09/21 Jones vs Texas A&M 01/04/20 ae vs Vanderbilt 01/04/21 e vs LSU 03/11/22 & Davis vs LSU 03/13/20 Notae vs New Mexico St 03/019/22 Its vs Auburn 02/04/20 is vs LSU 03/13/20 ams vs Texas A&M 01/22/22 Notae vs Mercer 11/09/21 Notae vs New Mexico St 03/019/22 Its vs Auburn 02/04/20 is vs LSU 03/13/20 ams vs Texas A&M 01/22/22 Notae vs Mercer 11/09/21 Notae vs Mexico St 03/019/22 Notae vs New Mexico St 03/019/22 Notae vs New Mexico St 03/019/22 Notae vs New Mexico St 03/019/22 Notae vs New Mexico St 03/019/22 Notae vs New Mexico St 03/019/22 Notae vs New Mexico St 03/019/22 Notae vs New Mexico St 03/019/22 Notae vs New Mexico St 03/019/22 Notae vs New Mexico St 03/019/22
Bud Walton: 11 Road Game: 91 Neutral Site: 6 Ranked Opp: 6 Frosh: 6 Davon Junior: 9 Maso Senior+: 11 Jale at Nevada: at Nevada: at Arkansas: Season Opener 3 h SEC Game: 7 J SEC Game: 7 NCAA Tourney: MCAA Tourney: A Ranked Opp: 4 Frosh: 4 Davon Junior: 5 (4x) 1	Jalen 1 Mason (2x) 1 Jalen (2x) 1 te Dav te Dav te Dav n Jone n Tate 5 5 5 4 8 7 7 7 6 5 5 4 8 7 7 7 6 5 5 5 4 8 7 7 7 8 7 7 7 8 7 7 7 8 7 7 7 8 7 7 7 8 7 7 8 7 7 8 7 7 8 7 7 8 1 8 9 0 0 0 0 0 0 0 0 0 0 0 0 0 0 0 0 0 0	Iate vs Central Arkansas 12/12/12 Jones at Ole Miss 01/11/20 Tate vs Oral Roberts 03/27/21 ast JD Notae vs Gonzaga 03//24/22 is (2x) vs Georgia and vs LSU vis vs Charlotte 12/07/21 es at Ole Miss 01/11/20 vs Central Arkansas 12/12/12 MOST STEALS: Caleb Martin vs California Baptist 11/19/18 Jordan Caroline at San Diego St 02/12/17 Marqueze Coleman at New Mexico 12/30/15 17x JD Notae vs New Mexico St 03/19/22 JD Notae vs Mercer 11/09/21 JD Notae vs Mercer 11/09/21 JD Notae vs Mercer 11/09/21 JD Notae vs Mercer 11/09/21 Jones vs Texas A&M 01/02/22 P Notae vs Mercer 11/09/21 Jones vs Texas A&M 01/04/21 e vs LSU 03/11/22 & Davis vs LSU 03/13/20 Notae vs New Mexico St 03/019/22 tate vs Mercer 11/09/21 st JD Notae at South Carolina otae vs New Mexico St 03/019/22 tils vs Auburn 02/04/20 is vs LSU 03/13/20 ams vs Texas A&M 01/22/22 Notae vs Mexico St 03/019/22 tils vs Auburn 02/04/20 is vs LSU 03/13/20 ams vs Texas A&M 01/22/22 Notae vs Colgate 03/19/21 e: vs New Mexico St 03/019/22 OST BLOCKED SHOTS: Cameron Oliver vs Morehead State 04/01/16
Bud Walton: 1 Road Game: 91 Neutral Site: 6 Ranked Opp: 6 Frosh: 6 Davon Junior: 9 Maso Senior+: 11 Jale at Nevada: at Nevada: at Arkansas: Secopene: 3 SEC Game: 7 SEC Game: 7 SEC Game: 5 Neutral Site: 8 Neutral Site: 4 Ranked Opp: 4 Frosh: 4 Davon Soph: 6 Jaylir Junior: 5 (4x) 1 Senior+: 8 JD	Jalen 1 Mason (2x) I te Dav the Dav the Dav the Dav the Dav the Dav te Dav Ste Dav Notae M 6 5 5 5 5 4 8 7 7 7 7 8 3 7 7 7 8 3 7 7 7 8 3 7 7 8 3 7 7 8 3 7 7 8 3 7 7 8 3 7 7 8 3 7 7 8 3 7 7 8 3 7 7 8 3 7 8 7 7 8 7 7 8 7 7 8 7 7 8 7 7 8 7 7 8 7 7 8 7 7 8 7 7 8 7 7 8 7 7 8 8 7 7 8 7 7 8 8 7 7 8 8 7 7 8 8 7 7 8 8 7 7 8 8 7 7 8 8 8 7 7 8 8 8 7 7 8 8 8 7 7 8 8 8 7 7 8 8 8 7 7 8 8 8 7 7 8 8 8 8 7 7 8 8 8 8 7 7 8 8 8 7 7 8 8 8 7 7 8 8 8 7 7 8 8 8 7 7 8 8 8 7 7 8 8 8 7 7 8 8 8 7 7 8 8 8 7 7 8 8 8 7 7 8 8 8 7 7 8 8 8 8 7 7 8 8 8 7 7 8 8 8 7 7 8 8 8 7 7 8 8 8 7 7 8 8 8 8 8 8 7 7 8	Tate vs Central Arkansas 12/12/12 Jones at Ole Miss 01/11/20 Tate vs Oral Roberts 03/27/21 Tate vs Oral Roberts 03/27/21 Tate vs Oral Roberts 03/27/21 Tate vs Oral Roberts 03/27/21 Tate vs Oral Roberts 03/27/21 Tate vs Central Arkansas 12/12/12 MOST STEALS: Caleb Martin vs California Baptist 11/19/18 Jordan Caroline at San Diego St 02/12/17 Marqueze Coleman at New Mexico 12/30/15 17x JD Notae vs New Mexico St 03/19/22 JD Notae vs New Mexico St 03/19/22 JD Notae vs New Mexico St 03/19/22 JD Notae vs Vanderbilt 01/04/22 Jaylin Williams vs Texas A&M 01/22/22 7x: Last Davonte Davis vs AUB 02/08/22 Notae vs Mercer 11/09/21 Jones vs Texas A&M 01/04/20 ae vs SLV 03/11/22 & Davis vs LSU 03/13/20 Notae vs New Mexico St 03/019/22 tate vs Mercer 11/09/21 ts JD Notae at South Carolina otae vs New Mexico St 03/019/22 Notae vs Colgate 03/19/21 ts vs LSU 03/13/20 ams vs Texas A&M 01/22/22 Notae vs Colgate 03/19/21 ts vs LSU 03/13/20 OST BLOCKED SHOTS: Cameron Oliver vs North Texas 11/28/20
Bud Walton: İİ Road Game; 9 J Neutral Site: 6 Ranked Opp: 6 Frosh: 6 Davon Junior: 9 Maso Senior+: 11 Jale at Nevada: at Arkansas: at Arkansas: Season Opene; 1 SEC Opene; 3 SEC Game; 7 J SEC Tourney: Bud Walton; 7 Neutral Site: 8 Ranked Opp: 4 Daylin: 8 J Sense; 6 (4) J Junior: 5 (4x) J Senior+: 8 JD	Jalen 1 Mason (2x) 1 Jalen (2x) 1 te Dav tre Da n Jone n Tate 5 5 5 4 8 7 7 6 5 5 4 8 8 7 7 7 6 5 5 4 8 8 9 D Not 4 8 9 D Notae 8 9 D Notae 8 9 D Notae 8 9 D Notae 8 9 D Notae 8 9 D Notae 8 9 D Notae 8 9 0 Notae 8 9 D Notae 8 9 0 10 10 10 10 10 10 10 10 10 10 10 10 1	Iate vs Central Arkansas 12/12/12 Jones at Ole Miss 01/11/20 Tate vs Oral Roberts 03/27/21 ast JD Notae vs Gonzaga 03//24/22 is (2x) vs Georgia and vs LSU vis vs Charlotte 12/07/21 es at Ole Miss 01/11/20 vs Central Arkansas 12/12/12 MOST STEALS: Caleb Martin vs California Baptist 11/19/18 Jordan Caroline at San Diego St 02/12/17 Marqueze Coleman at New Mexico 12/30/15 17x JD Notae vs New Mexico St 03/19/22 JD Notae vs Mercer 11/09/21 JD Notae vs Wercer 11/09/21 JD Notae vs Vanderbilt 01/04/22 Jaylin Williams vs Texas A&M 01/22/22 7x: last Davonte Davis vs AUB 02/08/22 D Notae vs Mercer 11/09/21 Jones vs Texas A&M 01/04/21 e vs LSU 03/11/22 & Davis vs LSU 03/13/20 Notae vs New Mexico St 03/019/22 tate vs Mercer 11/09/21 st JD Notae at South Carolina ofae vs New Mexico St 03/019/22 lis vs Aubur 02/04/20 is vs LSU 03/13/20 ams vs Texas A&M 01/22/22 Notae vs Mercer 11/09/21 e vs New Mexico St 03/019/22 tills vs Aubur 02/04/20 is vs LSU 03/13/20 ams vs Texas A&M 01/22/22 Notae vs Mexico St 03/019/22 OST BLOCKED SHOTS: Cameron Oliver vs Morth Texas 11/28/20 Connor Vanover at Oklahoma St. 01/30/21
Bud Walton: İİ Road Game; 9 J Neutral Site: 6 Ranked Opp: 6 Frosh: 6 Davon Junior: 9 Maso Senior+: 11 Jale at Nevada: at Arkansas: at Arkansas: Season Opene; 1 SEC Opene; 3 SEC Game; 7 J SEC Tourney: Bud Walton; 7 Neutral Site: 8 Ranked Opp: 4 Daylin: 8 J Sense; 6 (4) J Junior: 5 (4x) J Senior+: 8 JD	Jalen 1 Mason (2x) jalen (2x) j te Dav tre Da tre Dav tre Da tre Dav tre Dav tre Dav tre Dav tre Dav tre Dav 5 5 5 5 4 8 7 7 6 5 5 5 4 8 7 7 7 6 5 5 5 4 8 10 Note 8 10 Note 8 10 Note 8 10 Note 8 10 Note 8 10 Note 8 10 Note 8 10 Note 8 10 Note 8 10 Note 8 10 Note	Tate vs Central Arkansas 12/12/12 Jones at Ole Miss 01/11/20 Tate vs Oral Roberts 03/27/21 Tate vs Oral Roberts 03/27/21 Tate vs Oral Roberts 03/27/21 Tate vs Oral Roberts 03/27/21 Tate vs Oral Roberts 03/27/21 Source Contral Arkansas 12/12/12 MOST STEALS: Caleb Martin vs California Baptist 11/19/18 Jordan Caroline at San Diego St 02/12/17 Marqueze Coleman at New Mexico 12/30/15 17x JD Notae vs New Mexico St 03/19/22 JD Notae vs New Mexico St 03/19/22 JD Notae vs New Mexico St 03/19/22 JD Notae vs New Mexico St 03/19/22 JD Notae vs Vanderbilt 01/04/22 Jaylin Williams vs Texas A&M 01/22/22 7x: Last Davonte Davis vs AUB 02/08/22 Notae vs Mercer 11/09/21 Jones vs Texas A&M 01/04/20 ae vs SLU 03/11/22 & Davis vs LSU 03/13/20 Notae vs New Mexico St 03/019/22 Atae vs Mexerce 11/09/21 LI US Auburn 02/04/20 is vs LSU 03/13/20 ams vs Texas A&M 01/22/22 Notae vs Colgate 03/19/21 Evs New Mexico St 03/019/22 Notae vs Colgate 03/19/21 Comnor Vanover at 04/ahoma St. 01/30/21 Connor Vanover us Orth Texas 11/28/20 Connor Vanover vs North Texas 11/28/20
Bud Walton: İİ Road Game; 9 İ Neutral Site: 6 Ranked Opp: 6 Frosh: 6 Davon Junior: 9 Maso Senior+: 11 Jale at Nevada: at Arkansas: Season Opene: 1 SEC Opene: 3 İ SEC Game; 7 J SEC Tourney: 4 NCAA Tourney: Bud Walton: 7 Road Game; 5 i Neutral Site: 8 Ranked Opp: 4 Davon Soph: 6 Jaylir Junior: 5 (4x) J Senior+: 8 JD at Nevada: at Arkansas:	Jalen 1 Mason (2x) I Jalen (2x) I te Dav the Da n Jone 5 5 5 4 8 8 7 7 6 5 5 4 8 8 7 7 6 5 5 5 4 8 8 7 7 6 5 5 7 7 8 8 JD Not 8 3 JD Notas 8 3 JD Notas 8 3 JD Notas 6 5 5 5 5 4 8 8 3 JD Notas 6 5 5 5 4 8 8 3 1 8 9 8 9 8 9 8 9 8 9 8 9 8 9 8 9 8 9 8	Tate vs Central Arkansas 12/12/12         Jones at Ole Miss 01/11/20         Tate vs Oral Roberts 03/27/21         Tate vs Oral Roberts 03/27/21         Tate vs Oral Roberts 03/27/21         Tate vs Oral Roberts 03/27/21         Tate vs Oral Roberts 03/27/21         Tate vs Oral Roberts 03/27/21         Tate vs Oral Roberts 03/27/21         State vs Oral Roberts 03/27/21         State Vs Central Arkansas 12/12/12         MOST STEALS:         Caleb Martin vs California Baptist 11/19/18         Jordan Caroline at San Diego St 02/12/17         Marqueze Coleman at New Mexico 12/30/15         Tx         JD Notae vs New Mexico St 03/19/22         JD Notae vs New Mexico St 03/19/22         JD Notae vs New Mexico St 03/019/22         JD Notae vs New Cer 11/09/21         Jones vs Stexas A&M 01/04/20         ae vs Vanderbilt 01/04/21         ae vs Vanderbilt 01/04/21         ae vs New Mexico St 03/019/22         Notae vs New Mexico St 03/019/22         Vatae vs New Mexico St 03/019/22         Vatae vs New Mexico St 03/019/22         Notae vs New Mexico St 03/019/22         Notae vs Colgate 03/19/21         vs New Mexico St 03/019/22         Notae vs Colgate 03/19/21         vs New Mexico St 03/019/22
Bud Walton: İİ Road Game; 9 J Neutral Site: 6 Ranked Opp: 6 Frosh: 6 Davon Junior: 9 Maso Senior+: 11 Jale at Nevada: at Arkansas: Season Opener SEC Opener 3 J SEC Game: <b>7</b> J SEC Game: <b>7</b> J SEC Game: <b>7</b> J SEC Game: <b>7</b> J SEC Game: <b>7</b> J NCAA Tourney: Bud Walton: <b>7</b> Road Game: <b>5</b> (Ay) I Senior+: <b>8</b> JD at Nevada: at Nevada: at Arkansas: Season Opener	Jalen 1 Mason (2x) I Jalen (2x) I te Dav Ite Dav Ite Dav S 5 5 5 4 8 8 7 7 6 5 5 5 4 8 8 7 7 6 5 5 5 4 8 8 7 7 6 5 5 5 4 8 8 7 7 6 5 5 5 4 8 8 JD Not 8 9 Notae 8 9 Notae 8 9 Notae 8 9 Notae 1 Notae Notae	Tate vs Central Arkansas 12/12/12 Jones at Ole Miss 01/11/20 Tate vs Oral Roberts 03/27/21 Tate vs Oral Roberts 03/27/21 Tate vs Oral Roberts 03/27/21 Tate vs Oral Roberts 03/27/21 Tate vs Central Arkansas 12/12/12 MOST STEALS: Caleb Martin vs California Baptist 11/19/18 Jordan Caroline at San Diego St 02/12/17 Marqueze Coleman at New Mexico 12/30/15 17x JD Notae vs New Mexico St 03/19/22 JD Notae vs New Mexico St 03/19/22 JD Notae vs New Mexico St 03/19/22 JD Notae vs New Mexico St 03/19/22 JD Notae vs New Mexico St 03/19/22 JD Notae vs New Mexico St 03/19/22 JD Notae vs New Mexico St 03/19/22 JD Notae vs New Mexico St 03/19/22 JD Notae vs New Mexico St 03/13/20 Notae vs New Mexico St 03/019/22 Notae vs New Mexico St 03/019/22 Notae vs New Mexico St 03/019/22 Notae vs New Mexico St 03/019/22 Notae vs New Mexico St 03/019/22 Notae vs Colgate 03/19/21 Evs New Mexico St 03/019/22 Notae vs Colgate 03/19/21 Evs New Mexico St 03/019/22 Notae vs Colgate 03/19/21 Connor Vanover vs North Texas 11/28/20 Conn
Bud Walton: İİ Road Game; 91 Neutral Site: 6 Ranked Opp: 6 Frosh: 6 Davon Junior: 9 Maso Senior+: 11 Jale at Nevada: at Arkansas: Season Opener SEC Opener 31 SEC Tourney: 4 NCAA Tourney: Bud Walton: 7 Road Game; 5 1 Neutral Site: 8 Ranked Opp: 4 Junior: 5 (4x) 1 Senior+: 8 JD at Nevada: at Nevada: at Arkansas: Season Opener: 3 SEC Game; 5 CC	Jalen 1 Mason (2x) I Jalen (2x) I te Dav the Da n Jonen n Tate 5 5 5 4 8 8 7 7 6 5 5 4 8 8 7 7 6 5 5 5 4 8 8 JD Not 8 3 JD No 6 5 5 5 4 8 8 JD Notas 8 3 JD Notas 6 5 5 5 5 4 8 8 3 D Notas 6 5 5 5 5 4 8 8 3 D Notas 6 5 5 5 5 4 8 8 3 D Notas 6 5 5 5 5 4 8 8 3 D Notas 6 5 5 5 5 4 8 8 3 D Notas 8 3 5 5 5 5 5 5 7 8 7 8 7 8 8 3 0 8 9 8 9 8 8 3 8 9 8 9 8 9 8 9 8 9 8 9 8	Tate vs Central Arkansas 12/12/12 Jones at Ole Miss 01/11/20 Tate vs Oral Roberts 03/27/21 Tate vs Oral Roberts 03/27/21 Tate vs Oral Roberts 03/27/21 Tate vs Oral Roberts 03/27/21 Tate vs Oral Roberts 03/27/21 Tate vs Oral Arkansas 12/12/12 MOST STEALS: Caleb Martin vs California Baptist 11/19/18 Jordan Caroline at San Diego St 02/12/17 Marqueze Coleman at New Mexico 12/30/15 17x JD Notae vs New Mexico St 03/19/22 JD Notae vs New Mexico 12/30/15 17x JD Notae vs New Mexico St 03/19/22 JD Notae vs Mercer 11/09/21 JD Notae vs Mercer 11/09/21 Jones vs Texas A&M 01/22/22 P Notae vs Mercer 11/09/21 Jones vs Texas A&M 01/04/20 ae vs Vanderbilt 01/04/21 e vs LSU 03/11/22 & Davis vs LSU 03/13/20 Notae vs New Mexico St 03/019/22 tate vs Mercer 11/09/21 to JD Notae at South Carolina otae vs New Mexico St 03/019/22 Notae vs Colgate 03/19/21 vs New Mexico St 03/019/22 Notae vs Colgate 03/19/21 vs New Mexico St 03/019/22 OST BLOCKED SHOTS: Cameron Oliver vs North Texas 11/28/20 Connor Vanover vs North Texas 11/28/20 Connor Vanover vs North Texas 11/28/20 Connor Vanover vs North Texas 11/28/20 Connor Vanover vs North Texas 11/28/20 Connor Vanover vs North Texas 11/28/20 Connor Vanover vs North Texas 11/28/20 Connor Vanover vs North Texas 11/28/20 Connor Vanover vs North Texas 11/28/20 Connor Vanover vs North Texas 11/28/20 Connor Vanover vs North Texas 11/28/20 Connor Vanover vs North Texas 11/28/20 Connor Vanover vs North Texas 11/28/20 Connor Vanover vs North Texas 11/28/20 Connor Vanover vs North Texas 11/28/20 Connor Vanover vs North Texas 11/28/20 Connor Vanover vs North Texas 11/28/20 Connor Vanover vs North Texas 11/28/20 Connor Vanover vs North Texas 11/28/20 Milliams at Mississippi State 12/29/21 Vanover vs Ole Miss O1/27/21 Adrio Bailey vs Ole Miss O1/27/21 Milliams at Mississippi State 12/29/21 Vanover vs Ole Miss O1/27/21 Mora vs Ole Miss O1/27/21 Mora Vs De Miss O1/27/21 Mora Vs De Miss O1/27/21 Mora Vs De Misc O1/27/21 Mora Vs De Miss O1/27/21 Mora V
Bud Walton: İİ Road Game; 91 Neutral Site: 6 Ranked Opp: 6 Frosh: 6 Davon Junior; 9 Maso Senior+: 11 Jale at Nevada: at Arkansas: Season Opener SEC Opener 3 I SEC Game: 7 J SEC Tourney: 4 NCAA Tourney: Bud Walton: 7 Road Game: 5 (A) Senior+: 8 JD at Nevada: at Arkansas: Season Opener 3 SEC Game: 5 (A) Senior+: 8 JD at Nevada: at Arkansas:	Jalen 1 Mason (2x) 1 Je Dav Ite Jayli It	Iate vs Central Arkansas 12/12/12 Jones at Ole Miss 01/11/20 Tate vs Oral Roberts 03/27/21 ast JD Notae vs Gonzaga 03//24/22 is (2x) vs Georgia and vs LSU vis vs Charlotte 12/07/21 es at Ole Miss 01/11/20 vs Central Arkansas 12/12/12 MOST STEALS: Caleb Martin vs California Baptist 11/19/18 Jordan Caroline at San Diego St 02/12/17 Marqueze Coleman at New Mexico 12/30/15 17x JD Notae vs New Mexico St 03/19/22 JD Notae vs Mercer 11/09/21 JD Notae vs Wanderbilt 01/04/22 Jaylin Williams vs Texas A&M 01/22/22 7X: last Davonte Davis vs AUB 02/08/22 D Notae vs Mercer 11/09/21 Jones vs Texas A&M 01/04/21 e vs LSU 03/11/22 & Davis vs LSU 03/13/20 Notae vs New Mexico St 03/019/22 tate vs Mercer 11/09/21 JD Notae ts St 03/019/22 tate vs Mercer 11/09/21 st JD Notae at South Carolina ofae vs New Mexico St 03/019/22 Hills vs Auburn 02/04/20 is vs LSU 03/13/20 ams vs Texas A&M 01/22/22 Notae vs Mercer 11/09/21 e vs LSU 03/13/20 Connor Vanover vs North Texas 11/28/20 Connor Vanover vs North Texas 11/28/20 Connor Vanover vs Ole Miss 01/27/21 Adrio Bailey vs Texas Southern 11/9/19 7x - Last Jaylin Williams vs LSU 03/11/22 Notae vs Colgate 03/19/21 Vanover vs Ole Miss 01/27/21 Milliams at Mississippi State 12/29/21 Vanover vs Ole Miss 01/27/21 m Williams vs Tennessee 02/19/22
Bud Walton: İİ Road Game; 91 Neutral Site: 6 Ranked Opp: 6 Frosh: 6 Davon Junior: 9 Maso Senior+: 11 Jale at Nevada: at Arkansas: Season Opener SEC Opener 31 SEC Tourney: 4 NCAA Tourney: Bud Walton: 7 Road Game; 5 L Neutral Site: 8 Ranked Opp: 4 Junior: 5 (4x) J Senior+: 8 JD at Nevada: at Arkansas: Season Opener SEC Game; 5 C SEC SEC SEC SEC SEC SEC SEC SEC SEC SEC	Jalen 1 Mason (2x) I Jalen (2x) I te Dav Ite D	Tate vs Central Arkansas 12/12/12         Jones at Ole Miss 01/11/20         Tate vs Oral Roberts 03/27/21         Tate vs Oral Roberts 03/27/21         Tate vs Oral Roberts 03/27/21         Tate vs Oral Roberts 03/27/21         Tate vs Oral Roberts 03/27/21         Tate vs Oral Roberts 03/27/21         Tate vs Oral Roberts 03/27/21         State Vs Georgia and vs LSU         vis vs Charlotte 12/07/21         State Vs Central Arkansas 12/12/12         MOST STEALS:         Caleb Martin vs California Baptist 11/19/18         Jordan Caroline at San Diego St 02/12/17         Marqueze Coleman at New Mexico 12/30/15         Tx         JD Notae vs New Mexico St 03/19/22         JD Notae vs New Mexico St 03/19/22         JD Notae vs New Mexico St 03/019/22         Jones vs Stexas A&M 01/04/20         ae vs Vanderbilt 01/04/21         ae vs Suddrebilt 01/04/21         ae vs Suddrebilt 01/04/21         ae vs Suddrebilt 01/04/21         evs Sudverbilt 01/04/21         evs Sudverbilt 01/04/21         evs Sudverbilt 01/04/21         evs Sudverbilt 01/04/21         evs Sudverbilt 01/04/21         evs Sudverbilt 01/04/21         evs New Mexico St 03/019/22         tae vs New Mexi
Bud Walton: İİ Road Game; 9 I Neutral Site: 6 Ranked Opp: 6 Frosh: 6 Davor Junior; 9 Maso Senior+: 11 Jale at Nevada: at Arkansas: Season Opener 3 I SEC Game; 7 J SEC Game; 7 J SEC Game; 5 C Neutral Site: 8 JD at Nevada: at Arkansas: Season Opener Soph: 6 Jaylin Senior+: 8 JD at Nevada: at Arkansas: SEC Opener; 3 SEC Copener; 3 SEC Game; 5 C Neutral Site: 5 SEC Opener; 3 SEC Game; 5 C SEC Opener; 3 SEC Game; 5 C SEC Opener; 3 SEC Game; 5 C SEC Opener; 3 SEC Game; 5 C SEC Opener; 3 SEC Game; 5 C SEC Opener; 3 SEC Game; 5 C SEC Opener; 3 SEC Game; 5 C SEC Opener; 4 NCAN Tourney; Bud Walton; 6 Road Game; 5 I Neutral Site; 5	Jalen 1 Mason (2x) 1 Jalen (2x) 1 te Dav n Jonen 1 te Dav n Jonen 1 5 5 5 5 4 8 7 7 6 5 5 4 8 7 7 6 5 5 4 8 7 7 6 5 5 5 4 8 9 D Not 8 9 D Notae 1 0 Notae 1 0 Dist S	Iate vs Central Arkansas 12/12/12 Jones at Ole Miss 01/11/20 Tate vs Oral Roberts 03/27/21 ast JD Notae vs Gonzago 03//24/22 is (2x) vs Georgia and vs LSU vis vs Charlotte 12/07/21 ast at Ole Miss 01/11/20 vs Central Arkansas 12/12/12 MOST STEALS: Caleb Martin vs California Baptist 11/19/18 Jordan Caroline at San Diego St 02/12/17 Margueze Coleman at New Mexico 12/30/15 17x JD Notae vs New Mexico St 03/19/22 JD Notae vs Mercer 11/09/21 JD Notae vs Vanderbilt 01/04/22 Jaylin Williams vs Texas A&M 01/22/22 7X: last Davonte Davis vs AUB 02/08/22 D Notae vs Mercer 11/09/21 Jones vs Texas A&M 01/04/20 ae vs Vanderbilt 01/04/21 e vs LSU 03/11/22 & Davis vs LSU 03/13/20 Notae vs Mercer 11/09/21 3t JD Notae ts Outh Carolina otae vs New Mexico St 03/019/22 Hits vs Auburn 02/04/20 is vs LSU 03/13/20 ams vs Texas A&M 01/22/22 Notae vs Mercer 11/09/21 e vs New Mexico St 03/019/22 Hits vs Auburn 02/04/20 is vs LSU 03/13/20 Connor Vanover vs North Texas 11/28/20 Connor Vanover vs North Texas 11/28/20 Connor Vanover vs North Texas 11/28/20 Connor Vanover vs North Texas 11/28/20 Connor Vanover vs North Texas 11/28/20 to Billiams at Mississippi State 12/29/21 Vanover vs Ole Miss 01/27/21 in Williams vs Tennesee 02/19/22 e Mody vs Oral Roberts 03/21/21 in Williams vs Tennesee 02/19/22 Vanover vs North Texas 11/28/20 vanover vs North Texas
Bud Walton: İİ Road Game: 91 Neutral Site: 6 Ranked Opp: 6 Frosh: 6 Davon Junior: 9 Maso Senior+: 11 Jale at Nevada: at Arkansas: Season Opene: 1 SEC Opene: 3 SEC Game: 7 J SEC Tourney: 4 NCAA Tourney: Bud Walton: 7 Road Game: 5 (Asy) Junior: 5 (4x) J Senior+: 8 JD at Nevada: at Arkansas: Season Opene: 3 SEC Game: 5 C SEC Opene: 3 SEC Game: 5 C SEC Opene: 3 SEC Game: 5 C SEC Game: 5 C SEC Game: 5 C SEC Game: 5 C SEC Game: 5 C SEC Game: 5 C SEC Game: 5 C SEC Game: 5 C SEC Game: 5 C SEC Game: 5 C SEC Game: 5 C SEC Tourney: 4 NCAA Tourney: Bud Walton: 6 Road Game: 5 C Neutral Site: 5 Neutral Site: 5 Neutral Site: 5	Jalen 1 Mason (2x) I Jalen (2x) I te Dav the Da n Jonen 1 Tate 5 5 5 4 8 8 7 7 6 5 5 4 8 8 7 7 7 6 5 5 4 8 8 9 D Note 8 9 0 8 9 9 8 9 0 8 9 9 9 8 9 9 8 9 9 8 9 9 8 9 9 8 9 9 9 8 9 9 9 9 9 8 9	Tate vs Central Arkansas 12/12/12 Jones at Ole Miss 01/11/20 Tate vs Oral Roberts 03/27/21 Tate vs Oral Roberts 03/27/21 Tate vs Oral Roberts 03/27/21 Tate vs Oral Roberts 03/27/21 Tate vs Oral Roberts 03/27/21 Seat Ole Miss 01/11/20 vs Central Arkansas 12/12/12 MOST STEALS: Caleb Martin vs California Baptist 11/19/18 Jordan Caroline at San Diego St 02/12/17 Marqueze Coleman at New Mexico 12/30/15 17x JD Notae vs New Mexico St 03/19/22 JD Notae vs Mercer 11/09/21 JD Notae vs Mercer 11/09/21 JD Notae vs Mercer 11/09/21 Jones vs Texas A&M 01/04/20 ae vs Vanderbilt 01/04/21 e vs LSU 03/11/22 & Davis vs LSU 03/13/20 Notae vs New Mexico St 03/019/22 tate vs Mercer 11/09/21 St DN tate at South Carolina otae vs New Mexico St 03/019/22 Notae vs New Mexico St 03/019/22 Notae vs New Mexico St 03/019/22 Notae vs Colgate 03/19/21 sv SLSU 03/13/20 ams vs Texas A&M 01/22/22 Notae vs Colgate 03/19/21 vs LSU 03/13/20 Connor Vanover vs North Texas 11/28/20 Connor Vanover vs North Texas 11/28/20 Connor Vanover vs North Texas 11/28/20 Connor Vanover vs North Texas 11/28/20 Connor Vanover vs North Texas 11/28/20 Connor Vanover vs North Texas 11/28/20 Tonor Vanover vs North Texas 11/28/20 Tonor Vanover vs North Texas 11/28/20 Tonor Vanover vs North Texas 11/28/20 Connor Vanover vs North Texas 11/28/20 Tonor Vanover vs North Texas 11/28/20 Tonor Vanover vs North Texas 11/28/20 Tonor Vanover vs North Texas 11/28/20 Tonor Vanover vs North Texas 11/28/20 Tonover vs North Texas 11/28/20 Vanover vs North Texas 11/28/20 r Vanover vs North Texas 11/28/20 r Vanover vs North Texas 11/28/20 r Vanover vs North Texas 11/28/20 r Vanover vs North Texas 11/28/20 r Vanover vs North Texas 11/28/20 r Vanover vs North Texas 11/28/20 r Vanover vs North Texas 11/28/20 r Vanover vs North Texas 11/28/20 r Vanover vs North Texas 11/28/20 r Vanover vs North Texas 11/28/20 r Vanover vs North Texas 11/28/20 r Vanover vs North Texas 11/28/20 r Vanover vs North Texas 11/28/20 r Vanover vs North Texas
Bud Walton: İİ Road Game; 91 Neutral Site: 6 Ranked Opp: 6 Frosh: 6 Davon Junior; 9 Maso Senior+: 11 Jale at Nevada: at Arkansas: Season Opener SEC Opener 3 N SEC Game; 7 J SEC Game; 7 J SEC Game; 7 J SEC Game; 5 C Neutral Site: 8 JD at Nevada: at Arkansas: Season Opener Soph: 6 Jaylin Senior+: 8 JD at Nevada: at Arkansas: SEC Opener: 3 SEC Opener; 3 SEC Corney; 4 Arvosh (1) Senior+: 8 JD at Nevada: at Arkansas: Season Opener SEC Opener; 3 SEC Game; 5 C SEC Tourney; 4 NCAA Tourney; Bud Walton; 6 Road Game; 5 f Roaked Opp: 4 Frosh: 4 Jaylin Senior 4 Jaylin Soph: 6 Connoi	Jalen 1 Mason (2x) 1 Jalen (2x) 1 te Dav tre Da n Jone 7 5 5 5 4 8 7 7 6 5 5 4 8 7 7 7 6 5 5 4 8 7 7 7 6 5 5 4 8 7 7 7 7 8 9 0 Notae 8 9 D Notae 8 9 0 D Notae 8 9 0 D Notae 8 9 0 0 1 3 0 1 1 1 1 1 1 1 1 1 1 1 1 1 1 1	Iate vs Central Arkansas 12/12/12 Jones at Ole Miss 01/11/20 Tate vs Oral Roberts 03/27/21 ast JD Notae vs Gonzago 03//24/22 is (2x) vs Georgia and vs LSU vis vs Charlotte 12/07/21 ast at Ole Miss 01/11/20 vs Central Arkansas 12/12/12 MOST STEALS: Caleb Martin vs California Baptist 11/19/18 Jordan Caroline at San Diego St 02/12/17 Margueze Coleman at New Mexico 12/30/15 17x JD Notae vs New Mexico St 03/19/22 JD Notae vs Mercer 11/09/21 JD Notae vs Vanderbilt 01/04/22 Jaylin Williams vs Texas A&M 01/22/22 7X: last Davonte Davis vs AUB 02/08/22 D Notae vs Mercer 11/09/21 Jones vs Texas A&M 01/04/21 e vs LSU 03/11/22 & Davis us LSU 03/13/20 Notae vs Mercer 11/09/21 tits vs Auburn 02/04/20 ae vs Vanderbilt 01/04/21 e vs LSU 03/13/20 Notae vs New Mexico St 03/019/22 Itils vs Auburn 02/04/20 is vs LSU 03/13/20 ams vs Texas A&M 01/22/22 Notae vs Mercer 11/09/21 e vs New Mexico St 03/019/22 Itils vs Auburn 02/04/20 comor Vanover vs North Texas 11/28/20 Connor Vanover vs North Texas 11/28/20 Connor Vanover vs North Texas 11/28/20 Connor Vanover vs Ole Miss 01/27/11 Adrio Bailey vs Texas Southern 11/19/19 7x - Last Jaylin Williams vs LSU 03/11/22 mor Vanover vs Merces 02/19/22 Williams at Mississippi State 12/29/21 Vanover vs North Texas 11/28/20 t Williams at Mississippi State 12/29/21 Vanover vs North Texas 11/28/20 t Williams vs Tennessee 02/19/22 e Mody vs Oral Roberts 03/27/21 Vanover vs North Texas 11/28/20 r Vanover at Oklahoma State 01/30/21 E vs New Mexico St 03/01/27 Vanover vs North Texas 11/28/20 t Williams vs Tennessee 02/19/22 e Mody vs Oral Roberts 03/27/21 Vanover vs North Texas 11/28/20 r Vanover vs North Texas 11/28/20 r Vanover at Oklahoma State 01/30/21 Bailey vs Valpo 12/21/19 Milliams to Tennessee 02/19/22 Connor Vanover at Oklahoma State 01/30/21 Canore Xalopic Texas 11/28/20 r Vanover vs North Texas 11/28/20 r Vanover vs North Texas 11/28/20 r Vanover vs North Texas 11/28/20 r Vanover vs North Texas 11/28/20 r Vanover at Oklahoma State

	GAME	E HIGHS:	
	MO	ST POINTS:	
at Nevada:		no State 12/09/15 ss 11/23/18	W, 119-70 W, 110-87
		Names 11/30/15	W, 110-87 W, 108-57
		Mexico 01/07/17	W, 105-104 (OT)
		/ 02/08/17 ming 01/24/18	W, 104-77 L, 103-104 (20T)
	102 vs Fres	no State 01/31/18	W, 102-92
		/ 02/28/18 rado State 01/23/19	W, 101-75 W, 100-60
at Arkansas:	142 vs Miss	sissippi Valley 11/25/20	W, 142-62
		th Carolina 03/02/21 tral Arkansas 12/12/12	W, 101-73 W, 100-75
	99 at Geo	orgia 02/02/22	W, 99-73
		rgia 01/09/21 03/04/20	W, 99-69 W, 99-90
		a 12/14/19 1 <b>tral Arkansas 12/01/2</b>	W, 98-79
		urn 12/30/20	W, 97-89
		ELD GOALS MADE	:
at Nevada:		ss 11/23/18 no State 12/09/15	
	40 vs Holy	Names 11/30/15	
		Jose State 0/09/19 / 02/08/17	
at Arkansas	48 vs Miss	sissippi Valley 11/25/20	
		orgia 02/02/22 ntral Arkansas 12/01/2	21
	40 vs Cen	tral Arkansas 12/12/20	
		th Carolina 03/02/21 • 11/05/19	
М		<b>GOALS ATTEMP</b>	TED:
at Nevada:		/ 02/20/16	
		rado State 02/25/18 Mexico 01/07/17	
		vs Wyoming 01/03/18	
at Arkansas		sissippi Valley 11/25/20 Roberts 12/20/20	
	76 at LSU	01/13/21 tral Arkansas 12/12/20	
	73 vs Cer	ntral Arkansas 12/01/2	21
		1zaga 03/24/22 orgia 02/02/22	
BE	EST FIELD	<b>GOAL PERCENT</b>	AGE:
at Nevada:	.615 (40-65)	vs UMass 11/23/18	hc
	.597 (40-67) .597 (40-67)	vs Fresno State 12/09/ vs Holy Names 11/30/1	
	.593 (32-54)	at Utah State 02/17/18	10
at Arkansas:	.589 (33-56) .571 (36-63)	vs Fresno State 01/31/ at Vanderbilt 01/23/21	10
	.567 (34-60 .567 (34-60)		4/21
	.563 (40-71)	at Georgia 02/02/2	
	.558 (48-86) .552 (37-67)	vs Mississippi Valley 1 at South Carolina 03/	
	.552 (37-67)	vs Rice 11/05/19	
		T FIELD GOALS N	ADE:
at Nevada:		fic 11/18/17 fic 11/09/18	
		orce 01/06/18	
		a Clara 11/15/17 Mexico 01/07/17	
	15 at New		
at Arkansas	20 vs Miss	sissippi Valley 11/25/20	
at Arkansas	20 vs Miss 15 at Geo		
at Arkansas	20 vs Miss <b>15 at Geo</b> 15 at Sour 14 at Texa	sissippi Valley 11/25/20 orgia 02/02/22 th Carolina 03/02/21 Is A&M 03/07/20	
	20         vs Miss           15         at Gec           15         at South           14         at Texa           13         vs Gar	sissippi Valley 11/25/20 <b>orgia 02/02/22</b> th Carolina 03/02/21 Is A&M 03/07/20 <b>rdner-Webb 11/13/21</b>	FMPTFN
	20 vs Miss 15 at Geo 15 at Soul 14 at Texa 13 vs Gan 3-POINT F 39 vs Soul	sissippi Valley 11/25/20 orgia 02/02/22 th Carolina 03/02/21 Is A&M 03/07/20 ordner-Webb 11/13/21 IELD GOALS ATT th Dakota State 12/15/18	EMPTED:
MOST	20 vs Miss 15 at Geo 15 at Soul 14 at Texa 13 vs Gau 3-POINT F 39 vs Soul 37 at Fesn	sissippi Valley 11/25/20 rgia 02/02/22 th Carolina 03/02/21 is A&M 03/07/20 rdner-Webb 11/13/21 IELD GOALS ATT In Dakota State 12/15/18 o State 01/12/19	EMPTED:
MOST	20 vs Miss 15 at Gec 15 at Sout 14 at Texe 13 vs Gau 3-POINT F 39 vs Sout 37 at Fesn 37 vs San	sissippi Valley 11/25/20 orgia 02/02/22 th Carolina 03/02/21 Is A&M 03/07/20 ordner-Webb 11/13/21 IELD GOALS ATT th Dakota State 12/15/18	EMPTED:
<b>MOST 3</b> at Nevada:	20vs Miss15at Gec15at Soui14at Texa13vs Gai3-POINT F39vs Soui37vs Soui37vs San34vs San34at Pacil	sissippi Valley 11/25/20 rgia 02/02/22 th Carolina 03/02/21 is A&M 03/07/20 rdner-Webb 11/13/21 IELD GOALS ATT th Dakota State 12/15/18 o State 01/12/19 Jose State 01/09/19 fic 11/18/17	EMPTED:
MOST	20         vs Miss           15         at Geo           15         at Soul           14         at Texa           13         vs Gan           39         vs Soul           37         at Fesn           37         vs San           34         at Pacini           40         vs Miss           34         vs Lips	issippi Valley 11/25/20 rgia 02/02/22 th Carolina 03/02/21 is A&M 03/07/20 rdner-Webb 11/13/21 IELD GOALS ATT IELD GOALS ATT IELD GOALS ATT Jose State 01/12/19 Jose State 02/21/18 Jose State 02/21/18 Jose State 01/09/19 fic: 11/18/17 sissippi Valley 11/25/20 comb 12/05/20	EMPTED:
MOST 3 at Nevada:	20 vs Miss 15 at Geu 15 at Sou 14 at Texe 13 vs Gan 3-POINT F 39 vs Soul 37 at Fesn 37 vs San 34 vs San 34 at Pacit 40 vs Miss 33 at Sout	issippi Valley 11/25/20 rgia 02/02/22 th Carolina 03/02/21 is A&M 03/07/20 rdner-Webb 11/13/21 IELD GOALS ATT th Dakota State 12/15/18 o State 01/12/19 Jose State 01/12/19 Jose State 01/09/19 fic 11/18/17 issippi Valley 11/25/20 comb 12/05/20 th Carolina 03/02/21	EMPTED:
MOST 3 at Nevada:	20         vs Miss           15         at Geu           15         at Sou           14         at Texe           33         vs Gai           37         vs Sout           37         vs Sout           34         at Paci           40         vs Miss           34         vs San           33         at Sout           33         at Sout           33         vs Sout	issippi Valley 11/25/20 rgia 02/02/22 th Carolina 03/02/21 is A&M 03/07/20 rdner-Webb 11/13/21 IELD GOALS ATT IELD GOALS ATT IELD GOALS ATT Jose State 01/12/19 Jose State 02/21/18 Jose State 02/21/18 Jose State 01/09/19 fic: 11/18/17 sissippi Valley 11/25/20 comb 12/05/20	EMPTED:
MOST 3 at Nevada: at Arkansas BEST 3	20 vs Miss 15 at Geu 15 at Sou 14 at Texa 13 vs Gau 3-POINT F 39 vs Souf 37 vs San 34 vs San 34 at Paci 40 vs Miss 34 vs Lips 33 at Sou 33 at Sou 32 at Texa 3-POINT F	issippi Valley 11/25/20 rgia 02/02/22 th Carolina 03/02/21 is A&M 03/07/20 rdner-Webb 11/13/21 IELD GOALS ATT th Dakota State 12/15/18 o State 01/12/19 Jose State 01/21/19 Jose State 02/21/18 Jose State 01/09/19 fic 11/18/17 Sissippi Valley 11/25/20 comb 12/05/20 th Carolina 03/02/21 thern 12/09/20 IS A&M 03/07/20 IELD GOAL PERC	ENTAGE:
MOST 3 at Nevada: at Arkansas	20 vs Miss 15 at Geu 15 at Sou 14 at Texa 13 vs Gau 3-POINT F 39 vs Soul 37 at Fesn 37 vs San 34 vs San 34 vs Lips 33 at Soul 33 vs Soul 33 vs Soul 33 vs Soul 34 vs Lips 33 at Soul 35 vs Soul 36 vs Soul 37 vs San 37 vs San 38 at Pacin 39 vs Soul 30 vs Soul 30 vs Soul 30 vs Soul 31 vs Soul 32 at Texa 33 vs Soul 33 vs Soul 33 vs Soul 34 vs Soul 35 vs Soul 36 vs Soul 37 vs Soul 38 vs Soul 39 vs Soul 30 vs Soul 30 vs Soul 30 vs Soul 31 vs Soul 32 at Texa 38 vs Soul 39 vs Soul 30 vs Soul 30 vs Soul 30 vs Soul 31 vs Soul 32 vs Soul 33 vs Soul 33 vs Soul 34 vs Soul 35 vs Soul 37 vs Soul 38 vs Soul 38 vs Soul 39 vs Soul 30 vs Soul 30 vs Soul 30 vs Soul 30 vs Soul 30 vs Soul 30 vs Soul 30 vs Soul 30 vs Soul 31 vs Soul 32 vs Soul 32 vs Soul 33 vs Soul 32 vs Soul 33 vs Soul 34 vs Soul 35 vs Soul 37 vs Soul 38 vs Soul 39 vs Soul 39 vs Soul 30 vs Soul 30 vs Soul 30 vs Soul 30 vs Soul 30 vs Soul 30 vs Soul 31 vs Soul 32 vs Soul 33 vs Soul 34 vs Soul 35 vs Soul 37 vs Soul 37 vs Soul 38 vs Soul 38 vs Soul 39 vs Soul 30 vs Soul 3	issippi Valley 11/25/20 rgia 02/02/22 th Carolina 03/02/21 is A&M 03/07/20 rdner-Webb 11/13/21 IELD GOALS ATT Jose State 12/15/18 Jose State 01/12/19 Jose State 02/21/18 Jose State 01/09/19 fici 11/18/17 sissippi Valley 11/25/20 comb 12/05/20 th Carolina 03/02/21 thern 12/09/20 IELD GOAL PERC vs Morehead State 03	ENTAGE: /30/16
MOST 3 at Nevada: at Arkansas BEST 3	20 vs Miss 15 at Geo 15 at Sou 14 at Texe 13 vs Gan 3-POINT F 39 vs Soul 37 vs San 34 vs San 34 vs San 34 at Pacit 40 vs Miss 33 at Soul 33 vs Sou 32 at Texe 3-POINT F .600 (6-10) .588 (10-17) .579 (11-19)	issippi Valley 11/25/20 rgia 02/02/22 th Carolina 03/02/21 Is A&M 03/07/20 rdner-Webb 11/13/21 IELD GOALS ATT th Dakota State 12/15/18 o State 01/21/19 Jose State 01/21/19 Jose State 02/21/18 Jose State 02/21/18 Jose State 01/09/19 tic 11/18/17 Sissippi Valley 11/25/20 comb 12/05/20 th Carolina 03/02/21 thern 12/09/20 Is A&M 03/07/20 IELD GOAL PERC vs Morehead State 03 at Fresno State 12/21/7 vs Southern Ilinois State 12/21/7	<b>ENTAGE:</b> /30/16 17
MOST : at Nevada: at Arkansas BEST : at Nevada:	20 vs Miss 15 at Geu 15 at Sou 14 at Texa 13 vs Gau 37 vs Sou 37 vs San 34 vs San 34 vs San 34 vs San 34 vs Su 33 at Sou 32 at Texa 3-POINT F 600 (6-10) 579 (11-19) 579 (11-19)	issippi Valley 11/25/20 rgia 02/02/22 th Carolina 03/02/21 is A&M 03/07/20 rdner-Webb 11/13/21 IELD GOALS ATT th Dakota State 12/15/18 o State 01/2/19 Jose State 01/2/19 Jose State 02/21/18 Jose State 02/21/18 Jose State 02/21/18 Jose State 02/21/18 Jose State 02/21/18 Jose State 02/21/18 Ly Soluter 11/25/20 comb 12/05/20 IELD GOAL PERCC vs Morehead State 03 at Fresno State 12/27/ vs Southern Ilinois 12/ vs Southern Ilinois 12/	<b>ENTAGE:</b> /30/16 17
MOST 3 at Nevada: at Arkansas BEST 3	20 vs Miss 15 at Geu 15 at Sou 14 at Texe 13 vs Gau 3-POINT F 39 vs Soul 37 vs San 34 vs San 34 vs San 34 vs Lips 33 at Sou 33 vs Sou 32 at Texe 3-POINT F 6-00 (6-10) .588 (10-17) .579 (11-19) .550 (11/20)	issippi Valley 11/25/20 rgia 02/02/22 th Carolina 03/02/21 is A&M 03/07/20 rdner-Webb 11/13/21 IELD GOALS ATT th Dakota State 12/15/18 o State 01/12/19 Jose State 02/21/18 Jose State 02/21/18 Jose State 02/21/18 Jose State 02/21/18 Jose State 02/21/18 Jose State 02/21/18 Jose State 02/21/18 Jose State 02/21/18 Jose State 02/21/18 Jose State 02/21/18 Jose State 03/07/20 IELD GOAL PERC vs Morehead State 03 at Fresno State 12/27/ vs Southern Ilinois 12, vs Oakland 11/23/16 vs TCU 01/25/20 vs Georgia 01/09/21	<b>ENTAGE:</b> /30/16 <sup>17</sup> /22/17
MOST : at Nevada: at Arkansas BEST : at Nevada:	20 vs Miss 15 at Gec 15 at Sou 14 at Texc 13 vs Gan 3-POINT F 39 vs Soul 37 at Fesn 37 vs San 34 vs San 34 vs Lips 33 at Soul 33 vs Soul 32 at Texc 3-POINT F .600 (6-10) .588 (10-17) .579 (11-19) .550 (1/20) .667 (6-9)	issippi Valley 11/25/20 rgia 02/02/22 th Carolina 03/02/21 is A&M 03/07/20 rdner-Webb 11/13/21 IELD GOALS ATT th Dakota State 12/15/18 o State 01/12/19 Jose State 02/21/18 Jose State 02/21/18 Jose State 02/21/18 Jose State 02/21/18 Jose State 02/21/18 Jose State 02/21/18 Jose State 02/21/18 Jose State 02/21/18 Jose State 02/21/18 Jose State 02/21/18 Jose State 03/07/20 IELD GOAL PERC vs Morehead State 03 at Fresno State 12/27/ vs Southern Ilinois 12, vs Oakland 11/23/16 vs TCU 01/25/20 vs Georgia 01/09/21	ENTAGE: /30/16 17 /22/17
MOST : at Nevada: at Arkansas BEST : at Nevada:	20 vs Miss 15 at Geu 15 at Sou 14 at Texa 13 vs Gau 37 vs Sou 37 vs Sou 34 vs Sou 34 vs Sou 32 at Texa 35-POINT F 600 (6-10) 578 (10-19) 550 (11/20) .579 (11-19) .550 (11/20)	issippi Valley 11/25/20 rgia 02/02/22 th Carolina 03/02/21 is A&M 03/07/20 rdner-Webb 11/13/21 IELD GOALS ATT Abakota State 12/15/18 o State 01/12/19 Jose State 02/21/18 Jose State 02/21/18 Jose State 02/21/18 Jose State 02/21/18 Jose State 02/21/18 Jose State 02/21/18 Jose State 02/21/18 Jose State 03/02/20 thern 12/09/20 is A&M 03/07/20 IELD GOAL PERC vs Morehead State 03 at Fresno State 12/27/ vs Southern Ilinois 12, vs Oakland 11/23/16 vs TCU 01/25/20 vs Georgia 02/02/21 at Georgia 02/02/21 at Missouri 02/15/27 at Missouri 02/15/27	ENTAGE: /30/16 17 /22/17 22 22 1/25/20

at Nevada:	MOST FREE THROWS MADE: 39 vs Morehead State 04/01/16
	36 vs Rhode Island 11/13/17
	35 vs Tulsa 11/22/18 31 at Wyoming 01/14/17
at Arkansas	36 vs LSU 03/04/20
	29 vs Elon 12/21/21 28 vs West Virginia 01/20/22
	<b>28 vs West Virginia 01/29/22</b> 28 at Missouri 02/08/20
	27 vs South Carolina 01/18/22
	<b>27 vs Kansas State 11/22/21</b> 27 vs Alabama 02/24/21
	27 vs Tennessee 02/26/20
MC at Nevada:	A5 vs Morehead State 04/01/16
di Nevdud.	43 vs Rhode Island 11/13/17
	43 at Pacific 11/21/15
at Arkansas	42 vs Tulsa 11/22/18 54 vs LSU 03/04/20
acrimanous	43 vs Alabama 02/24/21
	40 vs South Carolina 01/29/20 39 at Missouri 02/08/20
	36 at Tennessee 02/11/20
	EST FREE THROW PERCENTAGE:
at Nevada:	.929 (13-14) vs Loyola-Chicago 03/22/18 .929 (13-14) at Cal State Fulerton 11/28/15
	.900 (18-20) at Pacific 11/18/17
at Arkansas	.889 (16-18) at Fresno State 12/27/17 <b>1.000</b> (11-11) <b>vs Duke 03/26/22</b>
at minansus	.944 (17-18) vs Oklahoma 12/11/21
	.944 (17-18) at LSU 01/08/20 .929 (13-14) vs Mississippi State 02/02/21
	.923 (12-13) at South Carolina 03/02/21
	.917 (11-12) vs South Dakota 11/22/19
at Nevada:	MOST REBOUNDS: 61 at Pacific 11/21/15
	60 vs Fresno Pacific 12/09/15
	57 vs Fresno State 02/13/16 53 at UNLV 02/20/16
	50 vs San Jose State 12/28/16
at Arkansas	58 Oral Roberts 12/20/20 58 vs Mississippi Valley 11/25/20
	54 vs Lipscomb 12/05/20
	47 vs Central Arkansas 12/01/21 46 at Alabama 02/12/22
	46 at Texas A&M 01/08/22
	46 vs Southern 12/09/20
at Nevada:	25 at Pacific 11/21/15
	19 vs Fresno Pacific 12/09/15
	19 vs Fresno State 02/13/16 19 vs Florida 03/21/19
at Arkansas	24 vs Oral Roberts 12/20/20
	21 at Alabama 02/12/22 20 at Texas A&M 01/08/22
	20 vs Mississippi Valley 11/25/20
	<ul> <li>18 vs Cincinnati 11/23/21</li> <li>18 vs Oral Roberts 03/27/21</li> </ul>
	MOST DEFENSIVE REBOUNDS:
at Nevada:	43 vs Fresno State 02/13/16
	42 vs San Jose State 12/28/16 41 vs Fresno Pacific 12/09/15
	40 vs Little Rock 11/16/18
at Arkansas	44 vs Lipscomb 12/05/20 38 vs Mississippi Valley 11/25/20
	36 vs LSU 02/27/21
	36 vs Valparaiso 12/21/19 35 vs Rice 11/05/19
	MOST ASSISTS:
at Nevada:	29 vs Holy Names 11/30/15
	27 at Santa Clara 11/15/17 25 vs Illinois State 11/29/17
	25 at New Mexico 01/07/17
at Arkansas	24 vs UC Davis 12/19/17 26 vs Central Arkansas 12/12/20
at Arkansas	26 vs Mississippi Valley 11/25/20
	23 at Georgia 02/02/22 23 vs Gardner-Webb 11/13/21
	22 vs Central Arkansas 12/01/21
	22 at Vanderbilt 01/23/21
at Nevada:	MOST STEALS: 15 vs San Jose State 01/09/19
at nevoud.	15 vs Utah State 01/02/19
	12 vs New Mexico 01/28/17
	13 at New Mexico 12/30/15 11 4x
at Arkansas	16 vs Central Arkansas 12/01/21
	15 at Georgia Tech 11/25/19
	14 vs Texas A&M 01/22/22
	14 vs Auburn 02/04/20

MUS	S TEAMS IN THE NCAA/CONFERENCE STATS
3-pt FG Att	<b>2015-16 2016-17 2017-18 2018-19 2019-20 2020-21 2021-</b> 176 / 8 <b>37 / 2 29 / 2 51 / 2</b> 115 / 5 26 / 3 105 /
A-Turnover Ratio	232/9 13/1 2/1 15/1 140/4 103/2 110/
Assists/Gm	220/9 32/1 27/2 75/3 226/10 80/4 116/
Blocks/Gm Def Reb/Gm	<b>7/1</b> 64/3 74/2 100/2 84/9 17/4 71/8 19/1 31/2 92/6 31/2 287/12 33/2 52/3
Fewest Fouls	342 / 11 105 / 3 253 / 9 184 / 6 322 / 12 329 / 13 323 /
Fewest TO	335/11 59/1 24/1 21/1 59/1 320/10 291/
FG Pct	251/9 146/5 60/3 68/4 147/6 100/4 218/
FG Pct Defense	<b>28 2</b> 120 / 7 140 / 4 42 / 3 169 / 12 70 / 5 58 /
FT Attempts FT Made	<u>2/1 13/1 16/2 16/1 8/2 5/1 1/1</u> 1/1 24/2 9/2 17/1 3/1 2/1 1/1
FT Pct	43/2 159/6 66/2 167/6 102/6 68/4 32/
Off Reb/Gm	76 / 2 132 / 3 255 / 7 205 / 6 325 / 14 44 / 8 107 /
Fouls/Gm	275 / 8 35 / 1 95 / 1 126 / 3 311 / 11 131 / 3 189 /
Reb Margin	<b>4/2 72/1</b> 232/81 97/3 342/14 56/3 89/
Scoring Defense	<u>177 / 5 151 / 6 191 / 6 <b>55 / 1</b> 185 / 9 189 / 8 145 / 117 / 5 <b>39 / 1 27 / 1 9 / 1</b> 70 / 4 <b>24 / 1</b> 53 /</u>
Scoring Margin Scoring Offense	117/5 39/1 27/1 9/1 70/4 24/1 53/1 113/5 37/1 18/2 28/1 56/5 11/2 50/
Steals/Gm	98/3 262/8 174/6 172/4 41/1 48/4 72/3
3 Pt FG Defense	59/2 18/2 20/1 113/3 1/1 174/9 125/
<u>3 PT FG/Game</u>	<u>323 / 11</u> <b>33 / 2</b> 31 / 3 74 / 3 143 / 4 169 / 5 279 /
3 PT FG Pct	314/11 <b>42/1 26/2</b> 155/6 175/5 198/7 320/
3 PT FGM Total Assists	251/9 22/2 15/2 59/2 129/4 39/4 182/ 112/2 30/2 10/1 69/2 251/10 12/1 40/-
Total Blocks	<b>3/1</b> 50/3 <b>44/1</b> 88/2 81/7 <b>3/2</b> 37/2
Total Rebounds	2/1 25/3 44/2 63/2 306/14 4/3 8/2
Total Rebs/Gm	<b>18/1 41/1</b> 171/6 72/4 322/14 <b>18/2</b> 50/
Total Steals	40/3 208/9 85/2 157/4 34/1 5/2 25/
Turnover Margin Turnovers Forced	<u>184/5</u> 169/7 <b>22/2 22/1 9/1 58/2</b> 40/ 154/5 306/10 191/6 127/3 <b>29/1</b> 52/7 42/
Fewest TO/Gm	208 / 7 <b>26 / 2 4 / 1 13 / 1 47 / 1</b> 52 / 7 42 / 3
W-L Pct	93/3 17/1 17/1 7/1 89/5 17/2 36/
	MOST BLOCKED SHOTS:
at Nevada:	11 at Oregon State 12/05/15
	10 at Wyoming 01/20/16
	10 vs Holy Names 11/30/15
	9 vs UNLV 03/08/18 9 at New Mexico 01/07/17
at Arkansas	11 vs Alabama 02/24/21
	10 vs Elon 12/21/21
	10 vs Texas Southern 11/19/19 8 vs Central Arkansas 12/12/20
	8 vs Southern 12/09/20
	8 vs North Texas 11/28/20
	8 at Texas A&M 03/07/20 8 vs Valparaiso 12/21/19
	MOST TURNOVERS:
at Nevada:	21 at Texas Tech 12/05/17
	21 vs Morehead State 03/30/16
	20 vs Fresno Pacific 12/09/15
at Arkansas	20 at San Diego State 03/11/16 21 vs Rice 11/05/19
at minuliada	20 vs Missouri 03/12/21
	20 at Tennessee 01/06/21
	20 vs Austin Peay 12/03/19 19 at LSU 01/15/22
	19 vs Valparaiso 12/21/19
	MOST FOULS:
at Nevada:	38 at Wichita State 12/22/15
	30 at New Mexico 01/07/17
	30 at New Mexico 12/30/15 28 at Utah State 03/02/19
at Arkansas	32 at Missouri 02/08/20
	28 Missouri 01/02/21
	<ul> <li>28 at Texas A&amp;M 03/07/20</li> <li>26 2x last at Tennessee 03/05/22 &amp; 02/11/20</li> </ul>
OPPON	IENT GAME HIGHS (at Ark)
POINTS	99 at Georgia 02/29/20
	92 at LSU 01/13/21
	90 at Alabama 01/16/21
FG MADE	90 vs LSU 03/04/20 38 at Georgia 02/29/20
I O MADE	38 at Georgia 02/29/20 34 at LSU 01/13/21
	31 vs Texas A&M 02/12/22
	31 at Texas A&M 01/08/22
	31 vs Hofstra 12/18/21 31 5 other times
FG ATTEMPTS	31 5 other times 80 vs Auburn 02/08/22
. J M ILMI IJ	76 vs LSU 02/21/27
	72 vs LSU 03/02/22
	72 at South Carolina 02/03/21
	72 vs Mississippi Valley 11/25/20 72 vs Valparaiso 12/21/19
FG PCT	.588 (30-51) vs Mississippi State 02/15/20
	.567 (38-67) at Georgia 02/29/20
	.564 (31-55) at Texas A&M 01/09/22 .549 (28-51) vs Oklahoma 12/11/21

3 PT MADE	17 vs Northern Iowa 11/17/21
	15 at Alabama 01/16/21 15 at Auburn 12/30/20
	14 at Kentucky 02/09/21
	13 vs Oklahoma 12/11/21
	13 vs Gardner-Webb 11/13/21
	13 vs Mercer 11/09/21
	13 at Missouri 02/13/21 13 vs Mississippi Valley 11/25/20
3 PT ATT	39 vs Mississippi Valley 11/25/20
JITAN	37 vs Northern Iowa 11/17/21
	33 vs Alabama 02/24/21
	32 vs Auburn 02/08/22
3 PT PCT	32 at Missouri 02/13/21 .667 (12-18) at Tennessee 03/05/22
JFIFCI	.591 (13-22) vs Oklahoma 12/11/21
	.538 (14-26) at Kentucky 02/09/21
	.533 (8-15) vs Texas A&M 03/12/22
	.533 (8-15) vs Baylor 03/29/21
FT MADE	34 at Missouri 02/08/20 28 vs Missouri 01/02/21
	27 vs LSU 03/11/22
	27 at Mississippi State 01/22/20
	25 at Ole Miss 01/11/20
FT ATTEMPTS	44 at Missouri 02/08/20
	<ul> <li>39 vs Missouri 01/02/21</li> <li>33 vs South Carolina 01/29/20</li> </ul>
	31 vs LSU 03/11/22
	31 at Texas A&M 03/07/20
	31 at Mississippi State 01/22/20
FT PCT	1.000 (13-13 at Ole Miss 01/26/22
	1.000 (14-14) vs Florida 02/16/21 .962 (25-26) at Ole Miss 01/11/20
	.950 (19-20) vs Texas A&M 101/22/22
	.947 (18-19) vs LSU 03/02/22
REBOUNDS	60 vs Auburn 02/08/22
	53 at LSU 01/08/20
	52 at Missouri 02/08/20 51 vs Missouri 01/02/21
OFF REB	24 vs Auburn 02/08/22
	23 at LSU 01/08/20
	22 vs LSU 03/02/22
	16 vs Kentucky 02/26/22
DEF REB	41 vs Missouri 01/02/21 37 at Georgia Tech 11/25/19
	36 vs Auburn 02/08/22
	35 vs Kentucky 01/18/20
ASSISTS	18 vs Texas A&M 03/12/22
	18 vs Oklahoma 12/11/21 18 at Kentucky 02/09/21
	18 at Kentucky 02/09/21 18 at Alabama 01/16/21
	17 8x (5 this year) last at Tennessee 03/05/22
STEALS	12 at Mississippi State 12/29/21
	12 at Alabama 01/16/21
	11 vs Texas A&M 01/22/22 10 at Texas A&M 01/08/22
	10 vs LSU 03/13/21
	10 at Oklahoma State 01/30/21
	10 at Tennessee 01/06/21
DI GOI/C	10 vs Northern Kentucky 11/30/19
BLOCKS	9 at Texas A&M 01/08/22 9 vs Auburn 01/20/21
	9 at Tennessee 01/06/21
	7 at Oklahoma State 01/30/21
	7 vs Oral Roberts 12/20/20
TURNOVERS	27 vs Rice 11/05/19 26 vs Mississippi State 02/02/21
	26 vs Mississippi State 02/02/21 25 vs Central Arkansas 12/01/21
	24 at Georgia Tech 11/25/19
	24 vs Texas Southern 11/19/19
FOULS	35 vs LSU 03/04/20
	33 vs South Carolina 01/29/20
	32 vs Alabama 02/24/21 29 vs West Virginia 01/29/22
	29 vs Missouri 01/02/21

## ARKANSAS TEAM GAME LOWS:

FEWEST PTS	<b>53</b> <b>58</b> 59 59 61 61	vs New Mexico State 03/19/22 vs Tennessee 02/19/22 at Alabama 01/16/21 at Florida 02/18/20 vs Mississippi State 02/02/21 at Tennessee 02/11/20
FEWEST FG	14 15	vs New Mexico State 03/19/22 at Tennessee 02/11/20
	<b>18</b> 19 19	vs Tennessee 02/19/22 vs Missouri 01/02/21 vs Kentucky 01/18/20
FEWEST FGA	45 46 49	vs North Texas 11/12/19 vs Austin Peay 12/03/19 at Tennessee 02/11/20

	.275	
	.268 (1	9-71) vs Missouri 01/02/21 (18-59) <b>vs Tennessee 02/19/22</b>
	.306 (1	
		22-70) at Alabama 02/12/22
FEWEST 3PT FG		vs South Carolina 01/18/22 vs Oral Roberts 03/27/21
	2 ۱	/s Mississippi State 02/02/21
		vs New Mexico State 03/19/22 vs Texas A&M 03/12/22
		vs West Virginia 01/29/22
		vs Charlotte 12/07/21
		vs Penn 11/28/21 vs Cincinnati 11/23/21
	3 I	vs Kansas State 11/22/21
		3 other times /s Oral Roberts 03/27/21
EWEST 3 FGA		vs TCU 01/25/20
	11 1	vs South Carolina 01/18/22
		vs Baylor 03/29/21 vs Charlotte 12/07/21
OWEST 3 PT%	.000	
	.111 (1-9	9) vs Oral Roberts 03/27/21
	.118 (2· .136 (	
	.167 (	
	.167 (4	
EWEST FT	.167 (3	-18) vs Northern Kentucky 11/30/19 at Georgia 02/02/22
ENESTIT		at Oklahoma State 01/30/21
		at Mississippi State 01/22/20
EWEST FTA		vs Rice 11/05/19 at Georgia 02/02/22
ENESTIIA	7 a	at Oklahoma State 01/30/21
		at Ole Miss 01/26/22
OWEST FT%	8 \ .471 (8	vs Central Arkansas 12/12/20 I-17) vs Southern 12/09/20
oncolli70	.500	(13-26) vs Central Arkansas 12/01/21
	.533 (8	
	.545 (6 .563	
EWEST REBS		/s Missouri 02/22/20
		vs North Texas 11/12/19
		at LSU 01/08/20 <b>vs Duke 03/26/22</b>
	25 a	at Texas A&M 03/07/20
EWEST OFF REB		vs Missouri 02/22/20
		vs New Mexico State 03/19/22 at LSU 01/08/20
	3 á	at Georgia Tech 11/25/19
		<b>at Ole Miss 01/26/22</b> vs North Texas 11/12/19
EWEST DEF REB		at Florida 02/18/20
		vs Duke 03/26/22
		at Tennessee 02/11/20 vs TCU 01/25/20
		vs Mississippi State 02/15/20
EWEST ASSISTS		at Tennessee 02/11/20
		<b>vs Kansas State 11/22/21</b> vs Missouri 01/02/21
	7 a	at Alabama 02/01/20
		8x - last vs South Carolina 01/18/22
EWEST STEALS		vs Texas Tech 03/21/21 vs New Mexico State 03/19/22
	2 á	at Tennessee 01/06/21
	<b>4 v</b>	vs West Virginia 01/29/22 at Western Kentucky 12/07/19
		vs Mississippi State 02/15/20
	4 ۱	vs LSU 03/04/20
EWEST BLOCKS		at Alabama 02/12/22 vs New Mexico State 03/19/22
		vs Texas Tech 03/21/21
	1 v	vs Georgia 01/09/21
	1 \ 1 \	vs Northern Kentucky 11/30/19 vs South Carolina 01/29/20
	1 v	vs Mississippi State 02/15/20
EWECT TO		at Florida 02/18/20
EWEST TO		vs New Mexico State 03/19/22 vs Northern Iowa 11/17/21
	5 ۱	vs LSU 03/04/20
		at Florida 02/22/22 Visciesiani State 02/05/22
		<b>vs Mississippi State 02/05/22</b> at Kentucky 02/09/21
	6 â	at Georgia 02/29/20
		vs Mercer 11/09/21
OULS		- Couth and 12/00 00
FOULS	10 \	vs Southern 12/09.20 vs Mississippi Valley 11/25/20

	EN	
		T GAME LOWS (at Ark):
FEWEST PTS	<b>43</b>	vs Missouri 01/12/22 vs Rice 11/05/19
	43 43	vs North Texas 11/12/19
	44	vs Southern 12/09/20
	45	vs Mississippi State 02/02/21
FEWEST FG	<b>14</b> 15	vs Missouri 01/12/22
	15 15	vs Mississippi State 02/02/21 vs Lipscomb 12/05/20
	16	vs Tennessee 02/19/22
	16	vs Rice 11/05/19
FEWEST FGA	45	vs Texas A&M 01/04/20
	46 48	at Florida 02/18/20 vs Vanderbilt 01/15/20
		vs Missouri 01/12/22
LOWEST FG%	.254	(15-59) vs Lipscomb 12/05/20
		(16-59) vs Tennessee 02/19/22
		(18-63) vs Southern 12/09/20 (16-56) vs Rice 11/05/19
		2 (14-48) vs Missouri 01/12/22
FEWEST 3PT FG	1	vs Ole Miss 01/27/21
	1	vs Southern 12/09/20
	<b>2</b> 2	vs Missouri 01/12/22
	2	vs North Texas 11/28/20 vs Rice 11/05/19
		vs North Texas 11/12/19
	2	vs Montana 11/16/19
	2	vs Texas Southern 11/19/19
FEWEST 3 EGA	2	at Georgia Tech 11/25/19 vs Mississippi State 02/15/20
LITEST STUA	10	vs Duke 03/26/22
	11	vs Texas Southern 11/19/19
	12 12	vs Mississippi State 02/05/22
	12 12	vs South Dakota 11/22/19 at Georgia Tech 11/25/19
LOWEST 3 PT%		(1-116) vs Ole Miss 01/27/21
		(1-13) vs Southern 12/09/20
		(2-25) vs Rice 11/05/19
		(2-17) vs North Texas 11/12/19 (2-16) vs Missouri 01/12/22
		(2-16) vs Montana 11/16/19
FEWEST FT	3	vs Alabama 02/24/21
	3	vs Mississippi Valley 11/25/20
	5 6	vs Elon 12/21/21 vs Now Movice State 02/10/22
	-	vs New Mexico State 03/19/22 vs LSU 02/27/21
FEWEST FTA	3	vs Alabama 02/24/21
	6	vs Mississippi Valley 11/25/20
	9	vs Elon 12/21/21
	<b>10</b> 10	vs New Mexico State 03/19/22 vs Texas A&M 03/06/21
		vs Southern 12/09/20
LOWEST FT%	.375	(3-8) vs Alabama 02/24/21
		7 (7-15) vs Central Arkansas 12/01/21
		1 (8-17) vs Auburn 02/08/22 0 (12-24) vs South Carolina 01/18/22
	<b>F00</b>	0 (6-12) vs LSU 02/27/21
		(9-18) at Indiana 12/29/19
FEWEST REBS	21	vs Charlotte 12/01/21
		vs Mercer 11/09/21
	26 27	vs West Virginia 01/29/22 vs Elon 12/21/21
	27	vs Rice 11/05/19
		4x - last vs Penn 11/28/21
FEWEST OFF REBS	4	vs Charlotte 12/01/21
	<b>4</b> 4	vs Mercer 11/09/21 vs Mississippi State 02/15/20
	4	vs Vanderbilt 01/15/20
	5	vs New Mexico State 03/19/22
	5	vs Oklahoma 12/11/21
	5 5	vs Central Arkansas 12/01/21 vs Gardner-Webb 11/13/21
	5	vs Missouri 03/12/21
	5	vs South Carolina 01/29/20
	5	vs Northern Kentucky 11/30/19
FEWEST DEF REBS		vs Charlotte 12/01/21
	<b>18</b> 18	vs Mercer 11/09/21 vs Baylor 03/29/21
	19	vs West Virginia 01/29/22
	19	vs Elon 12/21/21
FEWEST ASSISTS		vs Southern 12/09/20
	6 6	vs Florida 02/16/21 at Ole Miss 01/11/20
	6 6	at Missouri 02/08/20
	7	4x - Last vs Kansas State 11/22/21
FEWEST STEALS	0	vs Vanderbilt 01/15/20
	1	vs Vermont 03/19/22
	<b>1</b>	vs Cincinnati 11/23/21 at Kentucky 02/09/21
	1	at LSU 01/08/20
	2	vs Mississippi State 02/05/22
	2	vs LSU 02/27/21
	2	at Georgia 02/29/20

## IN HIS FIRST SEVEN YEARS AS A COLLEGIATE HEAD COACH

- » Twice led the NCAA in Free Throws Made (2016 and 2022).
- » Led the NCAA in Free Throw Attempts (2022) Led the NCAA in 3-pt FG Pct Defense (2020) »
- » Ranked 1st (4x) or 2nd (3x) seven times in
- the league in FT Made
- » Ranked 1st (5x) or 2nd (2x) seven times in the league in FT Attempts
- 7x Ranked among NCAA top 25 in FT Made » AND FT Attempts
- » 4x Led the league in Scoring Margin (2017, '18, '19, '21)
- » 4x - Led the league in Fewest Turnovers (2017, '18, '19, '20)
- » 3x Led the league in Overall W-L Percentage (2017, '18, '19)
- » 3x Led the league in Assist-To-TO Ratio (2017, '18, '19)
- » 3x In NCAA top 20 in 3PTFG% Defense (2017, '18, '20)

#### **OTHER TEAM HIGHLIGHTS**

- » 2nd in the NCAA in Assist-To-TO Ratio (2018)
- » 2nd in the NCAA in Total Rebounds (2016)
- » 2nd in the NCAA in Free Throws Made (2021)
- » 3rd in the NCAA in Total Blocked Shots (2016)
- » 4th in the NCAA in Rebound Margin (2016)
- 4th in the NCAA in Fewest TO Per Gm (2018) »
- » 7th in the NCAA in Blocks Per Game (2016)
- 8th in the NCAA in Total Rebounds (2022) » » 9th in the NCAA in Scoring Margin (2019)
- » 9th in the NCAA in Turnover Margin (2020)
- » 10th in the NCAA in Total Assists (2018)

#### PLAYER HIGHLIGHTS

- » 6 Players in the NBA over past three years » 4x - Players led his league in 3-PT FG Made
- AND 3-PT FG Attempts 3x - Player led his league in points scored » » 4 All-Americans
- (Caleb Martin 2x, Mason Jones. Moses Moody, JD Notae)
- » 19 All-Conference Honors
- » 6 All-Defensive Team Honors
- **3** Conference Newcomers of the Year »
- 3 Conference 6th Man Award »
- » 2 Conference Players of the Year
- 2 Conference Freshman of the Year »
- 1 Conference Defensive Player of the Year »

#### FEWEST BLOCKS **0** vs Hofstra 12/18/21

	0	vs Georgia 01/09/21
	0	Southern 12/09/20
	0	vs North Texas 11/12/19
	0	vs Austin Peay 12/03/19
	1	13x - Last: vs Vanderbilt 01/04/21
FEWEST TO	5	at Tennessee 01/06/21
	6	vs Vermont 03/19/22
	7	vs Lipscomb 12/05/20
	8	vs LSU 02/27/21
FEWEST FOULS	12	at Tennessee 01/06/21
	12	vs Central Arkansas 12/12/20
	14	at Georgia 02/02/22
	14	vs Penn 11/28/21
	14	vs Northern Iowa 11/17/21
	14	vs LSU 03/13/21
	14	at South Carolina 03/02/21
	14	at Oklahoma State 01/30/21

#### **MUSSELMAN MILESTONE WINS**

1 11/13/15 vs Coastal Carolina (Honolulu, Hawaii)

73-56

100-60

#### OVERALL

100 01/24/19 Colorado State (Reno, Nev.) 150 03/02/21 at South Carolina (Columbia, S.C.) 101-73 AT ARKANSAS 1 11/05/19 Rice (Fayetteville, Ark.) 91-43 50 11/23/21 vs Cincinnati (Kansas City, Mo.) 73-67 **MUSSELMAN PLAYERS OF NOTE NEVADA** CODY MARTIN Charlotte Hornets (Free Agent) • 2019-pres. • 2x All-Mountain West (2018 and 2019) · 2018 Mountain West Defensive Player of the Year **CALEB MARTIN NEVADA**  Hornets (2019 2nd Rd / 36th pick)
 Heat 2021-pres. • 2x First Team All-America (2018 and 2019) · 2018 Mountain West Player & Newcomer of the Year JORDAN CAROLINE **NEVADA**  3x First Team All-Mountain West (2018 and 2019) CAM OLIVER **NEVADA**  Rockets (2021 Free Agent) • South Bay Lakers 2021-pres. Led Australian NBL in rebounding in 2020; named All-NBA JALEN HARRIS **NEVADA**  Toronto Raptors (2nd Rd / 59th pick) • 2020 ISAIAH JOE ARKANSAS Philadelphia 76ers (2nd Rd • 49th pick) • 2020-pres MASON JONES ARKANSAS Rockets & 76ers (2021 Free Agent) 
 South Bay Lakers 2022 2020 All-American 2020 SEC Player of the Year MOSES MOODY ARKANSAS Golden State Warriors (1st Rd •14th pick) • 2021 1st "one-and-done" in Arkansas history 2021 All-American 2021 SEC Freshman & Newcomer of the Year JD NOTAF **ARKANSAS** · 2021 Bleacher Report's National & SEC 6th Man of the Year 2022 All-American and consensus 1st team All-SEC MUSSELMAN RECORD • POINTS SCORED Scoring Below 50 Points: 0-0 - At Arkansas ...... .0-0 0-0 0-0 at Arkansas Home:... .0-0. 0-0 at Arkansas Awav: 0-0 at Arkansas Neutral: .0-0. Scoring 50-59 Points: 2-9 - At Arkansas: ...... .. 2-1 0-0 at Arkansas Home:. 0-1 Awav 0-6 .0-1 at Arkansas Neutral: ..1-2. .1-0 at Arkansas Scorina 60-69 Points: 20-20 - At Arkansas ...... ..12-9 Home:... 11-4 .8-2 at Arkansas Awav .5-10 3-4 at Arkansas .1-3 at Arkansas Neutral: 4-6. 64-23 Scoring 70-79 Points: • At Arkansas ..... .26-12 17-3 at Arkansas Home:.. 36-5 .15-13. 3-7 at Arkansas Away: .13-5. 9-2 at Arkansas Neutral: Scoring 80-89 Points: 61-5 - At Arkansas ..... .19-3 36-0 13-0 at Arkansas Home. 4-2 at Arkansas Awav. 16-3 9-2 .2-1 at Arkansas Neutral: Scoring 90-99 Points: 25-1 - At Arkansas ... .10-0 Home: 15-0 .7-0 at Arkansas 9-1 .3-0 at Arkansas Away: Neutral: .1-0. 0-0 at Arkansas Scoring 100 or More Points: 11-1 - At Arkansas ..... .3-0 2-0 at Arkansas Home: 7-0 Away:. . 3-1. .1-0 at Arkansas .1-0. 0-0 at Arkansas Neutral:

## **BEST WINNING PERCENTAGE** among active NCAA Division I head coaches

(min 5 yrs • Division I wins)

(https://stats.NCAA.org/head coaches • Thru 2021-22 Season)

1	Mark Few, Gonzaga	.837	658-128	23rd yr
2	Bill Self, Kansas	.769	763-229	29th yr
3	Mike Krzyzewski, Duke	.766	1202-368	47th yr
3	Chris Jans, New Mexico State	.765	143-44	6th yr
5	John Calipari, Kentucky	.763	768-239	30th yr
6	Brian Dutcher, San Diego St.	.748	119-40	5th yr
7	ERIC MUSSELMAN, ARKANSAS	.747	183-62	7th yr
8	Bruce Pearl, Auburn	.720	626-243	26th yr
9	Tony Bennett, Virginia	.720	385-150	15th yr
10	Tom Izzo, Michigan State	.714	666-267	27th yr



MUSSELMAN RECORD • POINTS A	LLOWED
Opponent Scores Below 50 Points:	10-0

	ores Below 50 Points:	10-0
- At Arkansas.		8-0
Home:		7-0 at Arkansas
Away:	1-0	0-0 at Arkansas
Neutral:	1-0	1-0 at Arkansas
Opponent Sco	ores 50-59 Points:	31-1
- At Arkansas.		13-0
Home:		10-0 at Arkansas
Away:	9-0	3-0 at Arkansas
Neutral:	1-0	0-0 at Arkansas
Opponent Sco	ores 60-69 Points:	70-7
- At Arkansas.		
Home:		
Awav <sup>.</sup>	12-3	1-1 at Arkansas
Neutral:	16-4	8-0 at Arkansas
Opponent Sco		52-22
- At Arkansas .		20-12
Home:		11-5 at Arkansas
Away:		6-5 at Arkansas
Neutral:	8-4	
Opponent Sco	ores 80-89 Points:	18-21
- At Arkansas .	ores 80-89 Points:	5-11
Home.	7-3	2-1 at Arkansas
Away:		3-6 at Arkansas
Noutral	2 5	0 1 at Arkanaaa
Opponent Sco	ores 90-99 Points:	2-6
- At Arkansas		1-3
Home.		1-0 at Arkansas
Away:	0-3	0-3 at Arkansas
	0-1	
Onnonent Sco	ores 100 or More Point	s: 1-2
- At Arkansas	ores 100 or More Point	0-0
Home.	0-0	0-0 at Arkansas
Away:		0-0 at Arkansas
Neutral <sup>.</sup>	0-0	0-0 at Arkansas

JD NOTAE	Pronounced: No-Tay		🈏 @jdnotae
	vington, Ga.   Newton HS   Jacl	ksonville Univ.	🜀 @dimebagnotae
ALL-AMERICAN (3rd)	ALL-AMERICAN (HM)	<b>USBWA DISTRICT PLAYER OF THE YEAR</b>	* - Will be granted an extra year of eligibility due to COVID-19 in 2020-21
The Coentine Norma		USBWA ALL-DISTRICT VII	and the second sec
AP	COLLEGE HOSPS TODAY	NABC ALL-DISTRICT 20 (2nd)	10000
GENERAL	WITH JON ROTHSTEIN	CHARGE NCAA WEST RECIONAL	
<ul> <li>2nd team All-ASUN in 2019 and ASUN Freshman of the NATIONAL SIXTH MAN OF THE YEAR and the 2021 S</li> </ul>		MADNESS ALL-TOURNAMENT	
2021-22 ALL-AMERICAN     2021-22 Consensus 1st team All-SEC (unanimous medi		PORTSMOUTH INVITATIONAL TOURNAMENT	A A
on the media preseason team		- Level	
<ul> <li>2021-22 SEC Community Service Team Volunteered families living in need Also volunteered at the Potter' RazorCall with Sequoyah Elementary in (Russellville)</li> <li>2022 NCAA West Regional All-Tournament Team</li> </ul>	's House Community Engagement Event, has written "G	rkansas nonprofit providing food and other resources to Grateful Razorbacks" letters to donors and participated in	RAZORBACKS
	m He is the sixth Razorback to accomplish the feat in Dusty Hannahs (1.047).	rsus Texas A&M in the SEC semifinal He became the two seasons joining Mason Jones (1,146), Jaylen Barford	
2021-22 HIGHLIGHTS:			
<ul> <li>Mercer: Scored a game-high 30 while tying a then caree 8th on the school's single-game list Just the 6th Razo</li> </ul>		pur the come-from-behind win His seven steals ties for	
		$\operatorname{e}$ turnover Led the team in assists, was second on the	<u> </u>
• HOF Classic: Struggled shooting, but still scored double		nd three steals vs K-State and added two steals vs Cincy,	
0		nd half) Scored 14 of Arkansas' final 18 points, including	
10 straight for the Hogs from 5:28 to 27 seconds left. • LR: Tied for team lead in points with 18 Scored 16 of	those in the second half Leading by 9 with seven m	inutes to play, scored nine straight for the Hogs to secure	
the win, with two steals. • Hofstra: Came off the bench for the first time in 2021-2	22 and scored a team-best 20 points, making 4-of-9 3-	pointers Added six rebounds.	
<ul> <li>Vandy: Scored 16 points and led the team, while tyin steals, 1 blocked shot)</li> </ul>			
• @ A&M: Led the team and had an SEC career-best with		start game as Arkansas raced out to a 20-9 lead Scored in the second half with two of his three assists and both	PERSONAL BESTS
<ul> <li>steals.</li> <li>Mizzou: Scored 9 of Arkansas' first 18 points as the Hop</li> </ul>	gs led 18-3 early Finished with a game-high 19 point	S.	POINTS Season: 31 at Texas A&M (01/08/22)
<ul> <li>@ LSU: Had a game-high 19 points, including a 3-point played —the only Hog in double-digits for Plus-Minus.</li> </ul>			Career: 40 vs Florida Memorial (11/21/18) SEC: 31 at Texas A&M (01/08/22)
• South Carolina: Led the team in assists (5) and tied the		naking 7-of-8 FT) and an <b>SEC career-best seven rebounds</b> ayed all 20 minutes of the 2nd half with 14 pts, 5 rebs, 4	FG         MADE           Season:         13 (2x)         last vs Kentucky (02/26/22)           Career:         16         vs Florida Memorial (11/21/18)
• Texas A&M: Led the team in both points (17) and assist			SEC: 13 vs Kentucky (02/26/22)
<ul> <li>@ Ole Miss: For the third straight game, led the team i</li> <li>West Virginia: Only played the first 3:26 of the first had</li> </ul>	If before picking up two fouls and sitting the rest of th	e half However, scored five points (a 3-pointer to start	Season: 29 vs Gonzaga (03/24/22) Career: 29 vs Gonzaga (03/24/22)
the game and a layup) with an assist Finished with 15 • @ Georgia: Scored 23 points and posted SEC career-b		rkansas out-score UGA 46-26 in the second half with 11	SEC: 23 (2x) last at Ole Miss (01/26/22)
points, five rebounds and four assists. • Auburn: Led Arkansas to just the program's 2nd win over	er AP #1 team with a game-high 28 points Had c <b>are</b>	er highs in ET made (11). ET attempts (14), blocked shots	<b>3-POINT FG MADE</b> Season: 5 (2x) last at Texas A&M (01/08/22)
(4) and minutes played (41:24) Had 9 early points as	Arkansas jumped out to a 27-15 lead Made back-to-l	back defensive stops, blocking a shot and getting a steal ded a career-high 17 defensive ball touches (deflections,	Career: 5 (7x) last vs Mercer (11/09/21) SEC: 5 (4x) last at Texas A&M (01/08/22)
blocked shots, steals).		<b>°</b>	<b>3-PT FG ATTEMPTS</b> Season: 14 vs Mercer (11/09/21)
<ul> <li>@ Alabama: Only played 3:44 in the first half due to for a 3-pointer with 2:36 to play to give Arkansas a 65-64 ke</li> </ul>		. Finished with 12 points (all in the second half) including game) and finished with 11 defensive ball touches.	Career: 14 (2x) last vs Mercer (11/09/21) SEC: 10 (2x) last at Ole Miss (01/26/22)
<ul> <li>Tennessee: Tied for the team lead with 13 points (3-of-</li> <li>NATIONAL &amp; SEC PLAYER OF THE WEEK (2/28): A</li> </ul>		vins at Florida and against #6/3 Kentucky. For his efforts,	<b>FT MADE</b> Season: 11 vs Auburn (02/08/22)
named both the National Player of the Week by ESPN.c	om and Andy Katz/NCAA March Madness as well as be	ing tabbed the SEC Player of the Week @ Florida: Had ap a 14-game losing streak to the Gators in Gainesville	Career: 11 vs Auburn (02/08/22) SEC: 11 vs Auburn (02/08/22)
Notae scored five key points late in the game to secure	e the win First, with Arkansas up one with 1:06 left,	he drained a "dagger" 3-pointer to put Arkansas up four	FT ATTEMPTED Season: 14 vs Auburn (02/08/22)
		Icky: Had 30 points and eight assists to become the first came the first SEC player to have at least 30 and 8 versus	Career: 14 vs Auburn (02/08/22) SEC: 14 vs Auburn (02/08/22)
· · · ·		EC game Led Arkansas to a 15-2 run to start the game flin Williams) that put Arkansas up one (71-70), a lead the	REBOUNDS
Hogs would not relinquish Up four with nine seconds	s left, Notae blocked a Ty Ty Washington shot to help s		Season:         10         vs Charlotte (12/07/21)           Career:         14         vs Stetson (01/30/19)           SEC:         9         at Georgia (02/02/22)
(3-of-12 FG; 2-6 3PT) However, grabbed seven rebou • @ Tennessee: Led the Hogs with 20 points, adding a t			ASSISTS
assists and two steals) came in the second half as Arkan	sas turned a 21-point halftime deficit to two inside the	final minute Was +17 in the second half Scored nine	Season: 8 (2x) last vs Kentucky (02/26/22) Career: 10 at Kennesaw State (01/09/19)
<ul> <li>points in a 14-3 run from 4:23 to 16 seconds to turn an</li> <li>vs LSU (SEC): Scored 19 points with four steals, six rebo</li> </ul>	ounds and three assists Made 10-of-13 at the line.		SEC: 8 vs Kentucky (02/26/22) STEALS
<ul> <li>vs Texas A&amp;M (SEC): Only scored five points, but that 5</li> <li>vs Vermont (NCAA): Had 17 points (all in the second</li> </ul>			Season: 8 vs New Mexico State (03/19/22) Career: 8 vs New Mexico State (03/19/22)
rebounds and a team-best four assists Led the team	-		SEC: 5 (2x) last vs Vanderbilt (01/04/22)

**BLOCKED SHOTS** 

Season: 4 Career: 4 SEC: 4

MINUTES

Season: 41:24 Career: 46 SEC: 41:24 vs Auburn (02/08/22) vs Auburn (02/08/22) vs Auburn (02/08/22)

vs Auburn (02/08/22) vs Gardner-Webb (11/26/17) vs Auburn (02/08/22)

- vs New Mexico State (NCAA): Led the team with a +11 (the only Hog in double figures).
  vs New Mexico State (NCAA): Led the team with a +11 (the only Hog in double figures).
  vs New Mexico State (NCAA): Led the team with a +11 (the only Hog in double figures).
  vs New Mexico State (NCAA): Led the team with a +11 (the only Hog in double figures).
  vs New Mexico State (NCAA): Led the team with a +11 (the only Hog in double figures).
  vs New Mexico State (NCAA): Led the team with a +11 (the only Hog in double figures).
  vs New Mexico State (NCAA): Led the team with a +11 (the only Hog in double figures).
- NCAA West Regional All-Tournament Team: Averaged a team-best 17.5 points in the Regional rounds, including 21 pts vs Gonzaga and 14 vs Duke ... vs Gonzaga (NCAA): Led the Hogs with 21 points (attempting a career-high 29 shots), six assists and three steals ... The first Hog in at least 25 years to get at least 21 points, 6 rebounds, 6 assists, 3 steals and 2 blocks in a game ... Scored four points inside the final 1:25 of the first half to cap a 13-2 run —including a layup at the buzzer — for a 3-point halftime lead ... vs Duke (NCAA): Scored 14 points with a team-best four assists and two blocked shots while adding four rebounds and a steal.



#### ADVANCAC DOINTS COODED

		S POINTS SCO	RED			S SCORING AV	<b>ERAGE</b>
<u>SEAS</u> <u>1.</u> 7. <b>8.</b> 10.	786 683 660 660 647	Todd Day Mason Jones JD NOTAE Sidney Moncrief Ron Brewer	1991 2020 2022 1979 1978	1. 2. 3. 4. 5.	23.55 23.00 21.75 20.81 19.71	Mason Jones Todd Day Corliss Williamson Corliss Williamson JD NOTAE	2020 1992 1995 1994 2022
SEC : 1. 2. 3. 4.	SEASO 424 368 348 335	N Mason Jones Todd Day Corliss Williamson JD NOTAE	2020 1992 1995 2022		ANSA SEASO 136 117	S FIELD GOAL N Bobby Portis Jaylin Barford	S MADE 2015 2018
CARE 1.	2,395	Bobby Portis Todd Day	2015 1989-92	8.	115	JD NOTAE	2022
35. <mark>36.</mark>	1,087 <mark>1,070</mark> 1,070	Jalen Barford JD NOTAE Daryl Macon	2017-18 2021-22 2017-18	<u>SEAS</u> 1. 2.	589 586	JD NOTAE Todd Day	<mark>2022</mark> 1991
				SEC 1. 2.	SEASO 287 240	<mark>N</mark> JD NOTAE Mason Jones	<mark>2022</mark> 2020

Jeff Borzello, ESPN.com on JD Notae after being named National Player of the Week

finished with 30 points and eight assists in another huge win for Arkansas."

#### **1st TEAM ALL-SEC** (Coaches) 1st TEAM ALL-SEC (AP - 1 of 3 unanimous) 1st TEAM ALL-SEC (USA TODAY - 1 of 2 unanimous) **SEC COMMUNITY SERVICE TEAM**

#### **ARKANSAS 3PT FG ATTEMPTS** CEACON

JEA:	nuc			
1.	275	Isaiah Joe	2020	
2.	273	Isaiah Joe	2019	
3.	249	JD NOTAE	2022	
SEC	SEAS	ON		
1.	141	Isaiah Joe	2019	
9.	117	Pat Bradley	1997	
10.	116	JD NOTAE	2022	

ARKANSAS STEALS				
SEC	SEAS	ON		
1.	45	Robert Shepherd	1993	
8.	33	Kareem Reid	1997	
9.	32	JD NOTAE	2022	

Total FG Att	589	1st SEC	2nd NCAA
Steals/Gm	2.25	1st SEC	14th NCAA
Total Steals	81	1st SEC	3rd NCAA
Points/Gm	18.3	2nd SEC	61st NCAA
Total FG Made	233	2nd SEC	26th NCAA
3PT FG ATT	249	3rd SEC	29th NCAA
Minutes/Gm	33:08	4th SEC	237th NCAA
3PT FG/Gm	2.06	7th SEC	242nd NCAA
FG%	.396	11th SEC	304th NCAA
Assists/Gm	3.7	10th SEC	175th NCAA
Assist-TO Ratio	1.28	13th SEC	312th NCAA
FT ATT	155	8th SEC	97th NCAA
FT Made	120	6th SEC	95th NCAA
FT%	.774	15th SEC	224th NCAA

SOPH @ JacksonvillePts-Reb-Ass01/09/19 • at Kennesaw State15-10-10				
DOUBLE-DOUBL FROSH @ Jacksonville	ES (	( <b>6</b> ) (2)		
11/26/17 • Gardner-Webb 12/09/17 • Florida National	17 pts 14 pts	10 reb 10 reb		
SOPH @ Jacksonville		(3)		
01/05/19 • Lipscomb ^	12 pts	13 reb		
01/09/19 • at Kennesaw State * ^	15 pts	10 reb		
01/30/19 • Stetson	16 pts	14 reb		
SENIOR @ ARKANSAS		(1)		
12/11/21 • Charlotte	23 pts	10 reb		
^ - back-to-back games * - part	of a trip	le double		

Led his team/ARK in Pts:56 / 25	
Led his team/ARK in Rebs: 21 / 4	
Led his team/ARK in Assists:42 / 2	
CAREER: Double-figure Pts: 103 / 5	
20-pt gms:	
30-pt gms - 40-pt gms:5 - Gms with a 3PT FG: 103 / 5	
Gms with 3+ 3PT FG: 103 / 5 Gms with 3+ 3PT FG: 36 / 1	
Gms with 3+ Steals: 39 / 1	
Gms with 3+ Assists:62 / 3	
Gms with 5+ Rebs:	





						NOT	11.17	200	1011	20.0											
											AME	~~~									
Opponent	Date	GS	Min	FG	FGA	Pct	3FG	3A	Pct	FT		Pct	0		Tot Avg	PF FO		O Blk		Pts	Avg
	11/09/21	*	39	11	26	.423	5	14	.357	3		750	0	2	2 2.0	10	2	20		30	30.0
	11/13/21	*	26	7	13	.538	4	7	.571	0		000	0	1	1 1.5	10	0	0 0		18	24.0
	11/17/21	*	39	7	14	.500	1	7	.143	2		000	1	7	8 3.7	10	9	1 0		17	21.7
	11/22/21	*	38	4	17	.235	2	10	.200	1		500	0	4	4 3.8	40	5	5 0		11	19.0
	11/23/21	*	39	4	17	.235	2	7	.286	3		750	1	3	4 3.8	20	1	2 1	2	13	17.8
	11/28/21	*	36	13	24	.542	0	6	.000	2		500	0	9	9 4.7	30	5	3 1	-	28	19.5
	12/01/21	*	26	4	10	.400	1	4	.250	1		500	0	4	4 4.6	20	6	<u>3 0</u>	-	10	18.1
	12/04/21	*	29	7	13	.538	2	6	.333	2		000	1	0	1 4.1	0 0	2	3 0	2	18	18.1
	12/07/21	*	37	9	18	.500	1	6	.167	4		300	0	10	10 4.8	10	1	20		23	18.7
	12/11/21	*	39	3	14	.214	2	7	.286	5		000	0	3	3 4.6	40	3	1 1	2	13	18.1
	12/18/21		33	8	16	.500	4	9	.444	0		000	0	6	6 4.7	5 1	2	6 0	2	20	18.3
	12/21/21	*	32	5	13	.385	3	9	.333	2	2 1.0	000	2	5	7 4.9	40	2	1 1	1	15	18.0
at Mississippi State	12/29/21	DNP-	Illness																		
VANDERBILT	01/04/22	*	37	6	17	.353	1	7	.143	3	6.5	500	0	2	2 4.7	30	5	2 1	5	16	17.8
at Texas A&M	01/08/22	*	38	11	23	.478	5	8	.625	4	7.	571	2	3	5 4.7	20	3	5 0	2	31	18.8
MISSOURI	01/12/22	*	27	6	14	.429	2	7	.286	5	6.8	B33	1	1	2 4.5	20	2	0 0	1	19	18.8
at LSU	01/15/22	*	27	7	13	.538	2	6	.333	3	4.7	750	1	2	3 4.4	40	4	3 0	1	19	18.8
SOUTH CAROLINA	01/18/22	*	30	5	12	.417	0	3	.000	7	8.8	875	1	6	7 4.6	40	5	4 3	1	17	18.7
TEXAS A&M	01/22/22	*	31	6	21	.286	2	10	.200	3	3 1.0	000	1	5	6 4.7	51	4	5 1	3	17	18.6
at Ole Miss	01/26/22	*	37	10	23	.435	4	10	.400	1	2.5	500	0	3	3 4.6	20	5	5 0	1	25	18.9
WEST VIRGINIA	01/29/22	*	23	6	8	.750	1	2	.500	2	2 1.0	000	0	0	0 4.4	30	2	0 0	1	15	18.8
at Georgia	02/02/22	*	32	9	14	.643	4	7	.571	1	2.5	500	0	9	9 4.6	30	6	5 1	3	23	19.0
MISSISSIPPI STATE	02/05/22	*	38	4	16	.250	0	6	.000	6	9.6	667	0	6	6 4.6	10	4	1 1	2	14	18.7
AUBURN	02/08/22	*	41	7	20	.350	3	9	.333	11	14 .7	786	2	3	5 4.7	20	3	1 4	3	28	19.1
at Alabama	02/12/22	*	24	4	11	.364	2	5	.400	2	3.6	667	0	1	1 4.5	30	3	3 0	4	12	18.8
at Missouri	02/15/22	*	35	6	16	.375	3	5	.600	2	2 1.0	000	0	5	5 4.5	20	4	5 0	2	17	18.8
TENNESSEE	02/19/22	*	24	5	11	.455	3	6	.500	0	0.0	000	0	1	1 4.4	51	1	2 0	0	13	18.5
at Florida	02/22/22	*	39	7	18	.389	2	5	.400	6	7.8	857	1	5	6 4.4	0 0	3	1 2	0	22	18.7
KENTUCKY	02/26/22	*	37	13	26	.500	2	8	.250	2	2 1.	000	0	1	1 4.3	20	8	5 1	1	30	19.1
LSU	03/02/22	*	39	3	12	.250	2	6	.333	4	4 1.0	000	0	7	7 4.4	20	5	4 1	0	12	18.8
	03/05/22	*	34	6	20	.300	2	8	.250	6		750	1	4	5 4.4	0 0	4	2 1	3	20	18.9
	03/11/22	*	32	4	14	.286	1	7	.143	10		769	2	4	6 4.5	20	3	4 0	4	19	18.9
	03/12/22	*	27	2	8	.250	Ö	5	.000	1		000	Ō	4	4 4.5	3 0	5	3 1	Ö	5	18.4
	03/17/22	*	27	5	16	.313	1	7	.143	6		750	Ō	7	7 4.5	4 0	4	2 0	Û	17	18.4
	03/19/22	*	31	5	18	.278	1	3	.333	7		875	Ō	4	4 4.5	51	3	6 0		18	18.4
	03/24/22	*	38	9	29	.310	2	12	.167	1		500	2	4	6 4.6	20	6	5 2		21	18.5
	03/26/22	*	34	5	14	.357	2	5	.400	2	2 1.0		1	3	4 4.6	5 1	4	2 2		14	18.3
Totals		35		233	589	.396		249	.297	120		774	20 1	144 1	164 4.6	94 5	134 10			660	18.3

									JD N	OTAE (	CARE	ER ST	AT ST	CS											
Year	GP	GS	Min	Avg	FG	FGA	Pct	3FG	3FGA	Pct	FT	FTA	Pct	Off	Def	Tot	Avg	PF	F0	Ast	T0	Blk	Stl	Pts	Avg
2017-18 (JAX)	28	28	879	31.4	159	388	.410	49	121	.405	65	93	.699	28	103	131	4.7	60	2	54	72	14	49	432	15.4
2018-19 (JAX)	32	23	932	29.1	177	415	.427	62	194	.320	81	111	.730	29	168	197	6.2	76	4	109	106	14	52	497	15.5
2020-21 (ARK)	32	1	719	22.5	131	343	.382	56	167	.335	92	121	.760	16	84	100	3.1	47	2	61	66	11	46	410	12.8
2021-22 (ARK)	36	35	1195	33.2	233	589	.396	74	249	.297	120	155	.774	20	144	164	4.6	94	5	134	104	25	81	660	18.3
TOTAL	128	87	3725	29.1	700	1735	.403	241	731	.330	358	480	.746	93	499	592	4.6	277	13	358	348	64	228	1999	15.6

## TOOK AN NCAA-BEST 54 CHARGES IN 2021-22

JAYLIN WILLIAMS \*So. | F | 6-10 | 240 | Fort Smith, Ark. | Fort Smith Northside HS

The Athletic ALL-Glue Team (3rd)

Consister All-America Team



ALL-TOURNAMENT

MARCH \_\_\_\_\_ MADNESS

#### GENERAL Named the SEC First-Year Academic Honor Roll (2020-21) and the 2021-22 SEC Winter Academic Honor Roll ... Made the Department's Honor Roll (3.0-3.49 GPA) for Fall 2020, Spring 2021 and Fall of 2021.

- 2021-22 ALL-GLUE TEAM AND DEFENSIVE ALL-AMERICAN
- 2021-22 1st team All-SEC (coaches) ... 2nd team All-SEC (media)
- 2021-22 SEC ALL-DEFENSIVE Team
- 2022 NCAA West Regional All-Tournament Team 2021-22 SEC Winter Academic Honor Roll

#### 2021-22 HIGHLIGHTS:

- Mercer: Led the team with five assists ... His overall play led Arkansas to an 18-3 run in the second half.
- GWU: Dished out 5 assists for the second straight game ... Led the team with eight rebounds and drew three charges.
- UNI: Only played 23:49 as he battled an ankle injury ... Finished with 11 points, a career-high 7 assists, 6 rebounds, 3 blocked shots and a steal ... Is the only Razorback on record (going back 25 years) to get 11+ points, 6+ rebounds, 7+ assists, 3+ blocks and no turnovers in a game (HogStats) ... WINNING PLAYS DOWN THE STRETCH: 3:52 left & Gm tied 75-75; Blocked Shot • 3:43 left & Gm tied 75-75; Blocked Shot • 2:42 left & Down 78-77; Off Reb & put-back for a 79-78 lead • 1:27 left & Up 82-78: Layup to go up 6 • 1:17 left & Up 84-78: Steal
- HOF Classic: Had eight rebounds and sank a key 3-pointer versus K-State ... Versus Cincy, had a then career-high 11 rebounds while drawing a career-high four charges ... WINNING PLAYS DOWN THE STRETCH VS CINCY: 1:10 left & Up 68-67: Def Reb • 0:47 left & Up 68-67: Off Reb • 0:09 left & Up 70-67: Drew 4th charge of the game 0:01 left & Up 72-67; Def Reb
   0:01 left & Up 72-67; Made 1-of-2 free throws for the 73-67 final
- Penn: Led the team in both rebounds (9) and assists (6)
- UCA: Had nine first-half rebounds (8 defensive) ... Finished with a then career-high 13 boards (11 defensive) ... added two assists, two steals and two blocked shots, while taking the team's only charge of the game.
- Charlotte: Scored a then career-high 15 points (7-of-9 FG) with a then career-high three steals.
- @ Miss State: Led the team in rebounds (7), assists (6) and blocked shots (3).
- @ A&M: Recorded his first career double-double with 10 points and 11 rebounds and the 11 boards were a then SEC career high Had 10 defensive rebounds Took three charges.
- Mizzou: Posted second-straight double-double with 13 points and 10 rebounds (nine defensive) ... Had then career high in free throws made (7) and attempts (8) ... Dished out three assists and added two steals.
- @ LSU: Tied then career highs with 13 rebounds and drawing four charges while tying season-high with 3 steals... Had his third straight double-double (11 pts / 13 rebs) and fourth-straight double-digit rebound game ... Career-high 12 defensive boards ... Even though Arkansas had a season-high 19 turnovers, Williams had zero ... Down 8 with 9:01 left, Williams helped Arkansas finish the game on a 17-2 with two steals, two charges taken, a 3-pointer and five rebounds ... BIG PLAYS DOWN THE STRETCH: 1:25 left & Tied 58-58: Def Reb (and falling down, threw ball off LSU player to keep possession) • 1:10 left & Tied 58-58: Made 3-pointer • 0:59 left & Up 61-58: Drew his 4th charge of the game
- SEC PLAYER OF THE WEEK (1/24): Averaged 16.5 points and 10.0 rebounds ... South Carolina: For the first time in his career, led the Razorbacks in scoring with a then career-high 19 as he was a career-best 9-of-10 at the line ... Also led the team in rebounds (9) ... Only played 7:22 in the first half due to foul trouble ... Was +24 in the second half as he scored 10 pts with 8 rebs and 2 assists ... Texas A&M: Had a career-high six steals ... Became the first major conference Division I player to have at least 14 points. 11 rebounds. six steals, three blocked shots and three assists since November 2010 (Sports Reference) ... Scored 4 of the Hog's 10 OT points. including a jumper with 13 seconds left (2 seconds on shot clock) for a 3-point lead.
- @ Ole Miss: Continued strong play with 18 points ... Scored seven straight points (lavup, 3-pointer, lavup) during the decisive 13-0 run ... Added three assists, two steals and tied his season-high with three blocked shots.
- West Virginia: Tallied his fifth double-double thanks to a then career-high 15 rebounds (14 defensive) and 12 points ... Only player with Plus-Minus in double-digits (+16)
- @ Georgia: Only played 19:26 due to foul trouble but finished with 14 points, eight rebounds and two blocked shots
- Miss State: Led the Hogs with +12 thanks to 10 points. 9 rebounds, two blocked shots, one steal and two charges taken ... Set-up Arkansas' 10-3 run to end the game ... Up one with 2:00 to play, Williams sank a 3-pointer ... With the game tied at 42-42, scored five points in an 11-2 run for a lead the Hogs would not relinquish.
- Auburn: Tallied his sixth double-double (13 pts & 11 rebs) ... Didn't get credit for an offensive rebound in OT, but created a jump ball to keep possession off a Razorback FT miss with 16 seconds left that led to a Notae FT and 4-point lead with 12 ticks left ... Had a dunk and a 4-point play to spur a 20-4 run and a 27-15 lead ... Scored a layup with 23 seconds left to tie the game and force overtime ... Was 5-of-6 at the line in OT, including two to give Arkansas a lead it would not relinquish and three to put the Hogs up six with 37 ticks left.
- @ Alabama: Posted his second double-double of the week and seventh of the season ... Scored a career-high 22 points with 10 rebounds ... Scored the Hogs' first 5 points for a 5-0 lead ... Down 13 (57-44), Williams scored 10 points in a 13-4 run.
- SEC PLAYER OF THE WEEK (2/21): Averaged 13.0 points, 13.5 rebounds and 3.0 assists ... @ Mizzou: Recorded his third-straight double-double with 13 points and 11 rebounds ... Led the team in assists (4) and blocked shots (2) .. Tennessee: Ran his double-double streak to four thanks to 13 points and a career-high 16 rebounds (15 defensive)... Had 10 boards at halftime ... Drew four charges, including three inside the final 2:09 of the first half.
- @ Florida: Had his fifth-straight double-double (and 10th in 14 games) with 15 points and 10 rebounds ... Drew three charges and had a game-clinching steal with 23 seconds left .. Is the only Hog over the last 25 years to have at least 15 pts, 10 rebs and 3 assists and zero turnovers.
- Kentucky: Recorded his sixth-straight double-double with 16 points and 12 rebounds, adding two assists, two steals and a blocked shot ... Had nine of his 12 rebounds in the first half and 12 of his 16 points in the second ... Specifically, scored 10 straight for the Hogs in crunch time (4:38 mark to 36 seconds) ... Down one, hit a jumper on the block with 1:22 left to give Arkansas a lead it would not relinquish ... Added two free throws for 3-point lead with 36 ticks left.
- LSU: Made it seven straight double-doubles with 19 points and 10 rebounds before fouling out with 4:27 to play ... Drew three charges and had two steals • @ Tennessee: Only played 9:33 in the first half due to foul trouble and was -16 (0-1 FG. 1 reb) ... Second half, was +17 with 9 points and 5 rebounds while playing all 20 minutes ... Started a 14-2 run with the Hogs down 23, with a 3-pointer and capped the run with two free throws.
- vs LSU (SEC): Had a season high (and tied a career-high) with four blocked shots ... Added a team-high 11 rebounds.
- vs Vermont (NCAA): Tallied his 13th double-double with 13 points and 10 rebounds. Seven of those boards came in the second half
- vs New Mexico State (NCAA): Recorded double-double #14 with 10 points and 15 rebounds ... The 15 boards were the most by a Razorback in an NCAA Tournament game ... Was 4-of-4 at the line, including two with 7:55 left to give the Hogs a lead its would not relinguish ... Added three assists and a steal
- NCAA West Regional All-Tournament Team: Averaged a double-double (17.0 ppg and 11.0 rpg) in Regional rounds ... Also averaged 3.0 assists and took four charges (two each game) with two steals and a blocked shot ... • vs Gonzaga (NCAA): Had his third-straight double-double in the tourney and 15th of the season with 15 points and 12 rebounds ... Added three assists and took two charges ... Down 8. started and capped a 9-0 run with a 3-pointer and a dunk to help the Hogs lead at the break ... • vs Duke (NCAA): Led the team with 19 points, 10 rebounds and two steals while adding three assist and took two charges ... Down 12 with 15:06 to play, Williams scored five points (including an old-fashion 3-point play) to get the Hogs to with five (53-48) with 13:19 left ... In fact, was 3-of-3 at the line — all to convert old-fashion 3-point plays ... Played 33:45 (including all 20 minutes of the second half) and had a team-best +3 in the nine-point loss.



STEALS

BLOCKED SHOTS

Season: 6 Career: 6

Season Career: 4 (2x)

MINUTES

Season: 42:23 Career: 42:23

42:23

Career:

SEC

SEC

vs Texas A&M (01/22/2

vs Texas A&M (01/22/22) vs Texas A&M (01/22/22)

vs LSU (03/11/22) last vs LSU (03/11/22) vs LSU (02/27/21)

vs Texas A&M (01/22/22)

vs Texas A&M (01/22/22)

vs Texas A&M (01/22/22)

**@Jay MWilliams** 

## JAYLIN WILLIAMS N PLAYER OF THE WEEK (1/24) PLAYER OF THE WEEK (2/21)

-Eng	ON			MOST REB	OUNDS BY A SOPHOMO
1.	364 349	JAYLIN WILLIAMS	2022 1999	364	JAYLIN WILLIAMS
2.	349	Derek Hood	1999	321	Bobby Portis
SEC S	SEASO	N			
1.	183	JAYLIN WILLIAMS	2022		
2.	168	Bobby Portis	2015		

1.	13.24	Dean Tolson	1974
2.	12.40	Dean Tolson	1973
3.	10.26	Derek Hood	1999
4.	9.88	Dean Tolson	1972
5.	9.84	JAYLIN WILLIAMS	202

#### SEC SEASON

JAYLIN WILLIAMS 2022 1999 2 9.50 Derek Hood

#### Jon Rothstein, CollegeHoopsToday

"Players at ALL levels should watch extensive tape on Jaylin Williams: Makes as many non-scoring big plays as anyone in college basketball."

#### Aaron Torres, Fox Sports Radio

"There is no player in college basketball, who brings more energy to his team, on both ends of the court, than Jaylin Williams does for Arkansas."

#### **Associated Press**

"There's no other big man in the Southeastern Conference like Jaylin Williams. The 6-foot-10 Arkansas forward scores, rebounds, passes and makes 3-pointers. He is also one of the best post defenders in the league."

			_	JA	YLI	N WI	LLIA	M'	5 <u>20</u>	21- <u>2</u>	2 GAME	STAT	5	_		_		_		_	
Opponent	Dateth	GS	Min	FG	FGA	Pct	3FG	3A	Pct	I FT	FTA Pct	O D	Tot /	Avg	PF FO	A	TO	Blk	Stl	Pts	Avg
MERCER	11/09/21		30	1	4	.250	0	2	.000	2	4 .500	3 5	8	8.Ó	20	5	4	2	1	4	4.0
GARDNER-WEBB	11/13/21	*	24	1	2	.500	0	1	.000	1	2 .500	0 8	8	8.0	10	5	1	0	1	3	3.5
NORTHERN IOWA	11/17/21	*	23	5	8	.625	1	1	1.000	0	2 .000	3 3	6	7.3	20	7	0	3	1	11	6.0
vs Kansas State	11/22/21	*	32	1	3	.333	1	1	1.000	3	4 .750	1 7	8	7.5	30	1	1	1	0	6	6.0
vs Cincinnati	11/23/21	*	35	1	3	.333	0	2	.000	3	6 .500	38	11	8.2	30	4	3	0	2	5	5.8
PENN	11/28/21	*	29	1	2	.500	0	0	.000	1	2 .500	1 8	9	8.3	20	6	4	0	1	3	5.3
CENTRAL ARKANSAS	12/01/21	*	28	4	6	.667	0	1	.000	0	0 .000	2 11	13	9.0	30	2	1	2	2	8	5.7
LITTLE ROCK	12/04/21	*	29	4	5	.800	0	0	.000	1	2 .500	1 6	7	8.8	30	4	0	1	1	9	6.1
CHARLOTTE	12/07/21	*	32	7	9	.778	0	1	.000	1	1 1.000	26	8	8.7	30	2	2	0	3	15	7.1
vs Oklahoma	12/11/21	*	27	2	6	.333	1	2	.500	2	3.667	3 4	7	8.5	30	1	4	1	0	7	7.1
vs Hofstra	12/18/21	*	26	3	5	.600	0	0	.000	0	1 .000	1 7	8	8.5	10	3	2	2	0	6	7.0
ELON	12/21/21		19	1	3	.333	0	0	.000	1	1 1.000	1 5		8.3	20	1	1	0	1	3	6.7
at Mississippi State	12/29/21	*	36	4	10	.400	0	3	.000	1	2 .500	2 5	7	8.2	20	6	2	3	0	9	6.8
VANDERBILT	01/04/22	*	31	1	2	.500	0	0	.000	4	7 .571	28	10	8.3	30	2	2	1	2	6	6.8
at Texas A&M	01/08/22	*	30	5	8	.625	0	1	.000	0	0 .000	1 10	11	8.5	20	2	4	2	1	10	7.0
MISSOURI	01/12/22	*	24	3	7	.429	0	1	.000	7	8.875	1 9	10	8.6	10	3	1	0	2	13	7.4
at LSU	01/15/22	*	34	4	7	.571	1	2	.500	2	2 1.000	1 12	13	8.8	30	1	0	1	3	11	7.6
SOUTH CAROLINA	01/18/22	*	26	5	11	.455	0	1	.000	9	10 .900	3 6	9	8.8	40	2	0	0	1	19	8.2
TEXAS A&M	01/22/22	*	43	5	10	.500	1	2	.500	3	3 1.000	1 10	11	8.9	20	3	3	3	6	14	8.5
at Ole Miss	01/26/22	*	36	6	10	.600	2	3	.667	4	5 .800	1 7	8	8.9	10	3	4	3	2	18	9.0
WEST VIRGINIA	01/29/22	*	36	3	13	.231	1	4	.250	5	7 .714	1 14	15	9.2	40	1	4	2	2	12	9.1
at Georgia	02/02/22	*	20	6	9	.667	1	2	.500	1	2 .500	0 8	8	9.1	20	1	0	2	1	14	9.4
MISSISSIPPI STATE	02/05/22	*	33	4	9	.444	1	2	.500	1	1 1.000	0 9	9	9.1	51	0	1	2	1	10	9.4
AUBURN	02/08/22	*	37	3	9	.333	1	3	.333	6	7.857	1 10	11	9.2	40	2	2	0	2	13	9.5
at Alabama	02/12/22	*	39	6	15	.400	1	5	.200	9	13 .692	28	10	9.2	10	1	1	0	0	22	10.0
at Missouri	02/15/22	*	37	4	10	.400	0	3	.000	5	6.833	3 8	11	9.3	30	4	2	2	1	13	10.2
TENNESSEE	02/19/22	*	40	6	13	.462	0	2	.000	1	3.333	1 15	16	9.6	30	2	1	1	1	13	10.3
at Florida	02/22/22	*	33	7	13	.538	1	3	.333	0	0 .000	3 7	10	9.6	4 0	3	0	0	1	15	10.4
KENTUCKY	02/26/22	*	32	5	13	.385	0	4	.000	6	7.857	2 10	12	9.7	30	2	2	1	2	16	10.6
LSU	03/02/22	*	35	6	11	.545	0	2	.000	7	8.875	0 10		9.7	51	1	3	1	2	19	10.9
at Tennessee	03/05/22	*	30	3	8	.375	1	3	.333	2	2 1.000	1 6	7	9.6	40	1	1	0	0	9	10.8
vs LSU (SEC)	03/11/22	*	37	3	10	.300	0	1	.000	0	0 .000	2 9	11	9.6	20	2	1	4	1	6	10.7
vs Texas A&M (SEC)	03/12/22	*	25	2	5	.400	0	1	.000	0	1 .000	1 8		9.6	30	2	5	0	1		10.5
vs Vermont (NCAA)	03/17/22	*	33	4	10	.400	1	4	.250	4	6.667	28	10	9.6	20	1	2	0	0	13	10.6
vs New Mexico St. (NCAA)	03/19/22	*	40	3	10	.300	0	1	.000	4	4 1.000	2 13	15	9.8	10	3	0	0	1	10	10.5
vs Gonzaga (NCAA)	03/24/22	*	37	5	12	.417	2	5	.400	3	5 .600	1 11	12	9.8	40	3	0	1	0	15	10.7
vs Duke	03/26/22	*	34	8	17	.471	0	2	.000	3	3 1.000	1 9		9.8	20	3	3	0	2		10.9
Totals		35	1172	142	308	.461	17	71	.239	102	140 .729	56 308	364	9.8	98 2	95	67	41	48	403	10.9

	Tot. Rebounds	364		5th NCAA
	Def Reb/Gm	8.32	2nd SEC	6th NCAA
	Reb/Gm	9.84	2nd SEC	19th NCAA
	Double-Doubles	16	2nd SEC	15th NCAA
	Blocks/Gm	1.11	8th SEC	157th NCAA
	FT Att.	140	13th SEC	150th NCAA
	FT Made	102		176th NCAA
	FT %	.729	18th SEC	307th NCAA
-DC	Steals/Gm	1.30	23rd SEC	326th NCAA

## **DOUBLE-DOUBLES (16)**

			-
2021-22 (SOPH)			(16)
01/08/22 • at Texas A&M	۸	10 pts	11 rebs
01/12/22 • MISSOURI	۸	13 pts	10 rebs
01/15/22 • at LSU	۸	11 pts	12 rebs
01/22/22 • TEXAS A&M		14 pts	11 rebs
01/29/22 • WEST VIRGINIA		12 pts	15 rebs
02/08/22 • AUBURN	۸	13 pts	11 rebs
02/12/22 • at Alabama	۸	22 pts	10 rebs
02/15/22 • at Missouri	۸	13 pts	11 rebs
02/19/22 • TENNESSEE	۸	13 pts	16 rebs
02/22/22 • at Florida	۸	15 pts	10 rebs
02/26/22 • KENTUCKY	۸	16 pts	12 rebs
03/02/22 • LSU	۸	19 pts	10 rebs
03/17/22 • vs Vermont (NCAA)	۸	13 pts	10 rebs
03/19/22 • vs NM State (NCAA)	۸	10 pts	15 rebs
03/24/22 • vs Gonzaga (NCAA)	۸	15 pts	12 rebs
03/26/22 • vs Duke (NCAA)	۸	19 pts	10 rebs

۸.	Consecutive	aames

•
• Led Razorbacks in Pts:4
<ul> <li>Led Razorbacks in Rebs:31</li> </ul>
<ul> <li>Led Razorbacks in Blk Shots:21</li> </ul>
<ul> <li>Led Razorbacks in Assists:8</li> </ul>
<ul> <li>CAREER: Double-figure Pts:21</li> </ul>
Double-figure Rebs: 22
20-pt gms:1
Gms with a 3PT Made:17
Gms with 3+ Assists:15
Gms with 5+ Rebs:42
Charges Taken 2020-21team-best 16
Charges Taken 2021-22team-best 54



											,									1		S			
								JAY	'LIN V	VILLIA	MS C/	REE	R STAT	ISTIC	S										
Year	GP	GS	Min	Avg	FG	FGA	Pct	3FG	3FGA	Pct	FT FT	FTA	Pct	Off	Def	Tot	Avg	PF	F0	Ast	T0	Blk	Stl	Pts	Avg
2020-21	26	5	400	15.4	33	69	.478	7	23	.304	23	31	.742	29	92	121	4.7	50	1	21	24	18	12	96	3.7
2021-22	37	35	1172	31.7	142	308	.461	17	71	.239	102	140	.729	56	308	364	9.8	98	2	95	67	41	48	403	10.9
TOTAL	63	40	1572	25.0	175	377	.464	24	94	.255	125	171	.731	85	400	485	7.7	148	3	116	91	59	60	499	7.9



<mark>2022</mark> 2015

## CLASS

RE

ARK/	ANSAS DOUBLE-DOUBL	E LEADERS
MOST	CONSECUTIVE DOUBLE-DOUBL	ES (On Record)
9	Dean Tolson (Feb. 2 - Mar	. 2, 1974)
7	JAYLIN WILLIAMS (Feb. 8	8 - Mar. 2, 2022)
MOST	DOUBLE-DOUBLES IN A SEASO	N (On Record)
18	Derk Hood	1998-99
16	JAYLIN WILLIAMS	2021-22
16	Moses Kingsley	2015-16

Dean Tolson

1973-74

1st TEAM ALL-SEC (Coaches)

2nd TEAM ALL-SEC (AP)

16

**SEC All-Defensive Team** 

Gr.Sr. | G | 6-6 | 210 | San Antonio, Texas | Warren HS | Univ. of South Dakota

@StanleyUmude\_

@stanleyumude 0

		•	10	•			Univ. of South		CRADUATE	<b>S</b>
NABC	REESE'S CO All-Star G		f	<b>D</b> PORT	SMOUTH INVITATIO	NAL TOURNAMENT	DOUBLE-	DOUBLES	(13)	
Made the Departm							SOPHOMORE @ Sout		(3)	
Member of the South Played four seasons a						icil. Id team all-league once	12/29/18 • at North Da 02/07/19 • 0MAHA		7 pts 11 reb 4 pts 10 reb	
	VCAA in scoring	g (21.6) in 20	20-21	Graduated fro	m South Dakota in th	e spring of 2021 with a	02/20/19 • DENVER		8 pts 10 reb	N SI
Selected to play in th							JUNIOR @ South Dal	ota	(5)	
GOT BETTER AS THE SE							11/30/19 • at Northern		8 pts 14 reb	
SEC ONLY 91	5-100 FG (.450) L-198 FG (.460)	36-91 3PT (.	396) 3	6-24 FT (.667) 3-49 FT (.673)		8 bpg 0.7 spg 8.6 ppg 8 bpg 1.4 spg 13.9 ppg	12/02/19 • at Washingt 12/06/19 • MOUNT MAI		7 pts 13 reb	
SEC-NCAA Tourney 2		11-27 3PT (.	407) 14	I-14 FT (1.000)		0 bpg 0.5 spg 12.8 ppg	01/19/20 • at South Da		9 pts 14 reb 1 pts 10 reb	
Scored 1,960 career	r points						01/30/20 • at Denver		3 pts 13 reb	
021-22 HIGHLIGHTS: Penn: Had 19 points a	and seven rebo	unds in the w	vin Ma	ade 7-of-10 FG	/ 2-of-3 3PT.		SENIOR @ South Dak		(5)	RAZORBACKS
UCA: Game-high 19 p	points and adde	ed eight rebou	unds, tw	o steals and tv	o blocked shots W	as a bright spot with 14	12/01/20 • at Nebrask		5 pts 12 reb	
first-half points, inclu @ Miss State: Had a 1	ding nine over team-best 19 p	the final 8 mi ioints (7-of-12	nutes (A 2 FG and	rkansas was di 2-of-4 3PT).	own 2 then led by six	at the half).	12/12/20 • vs South Da 01/03/21 • DENVER		11 pts 11 reb 7 pts 11 reb	
Vandy: Pumped in 28	B points Score	ed 18 first-hal	lf points	including 16 o	f the team's first 21 p	oints. with 22 seconds (it was	01/23/21 • at Western		4 pts 11 reb	
his lone offensive boa	ard, getting Au'	Diese Toney's	tip off a	missed JD No	tae free throw).		02/13/21 • at North Da		6 pts 13 reb	
Texas A&M: Had 15 p a career-high 43:41						s Did so while playing e (76-73)	^ - Cor	secutive games		<ul> <li>Led his team/ARK in Pts:</li></ul>
West Virginia: With JI	D Notae battlin	g foul trouble	, Umude	carried the of	fense in the first half	with nine points and five r	ebounds (two offensive)			Led his team/ARK in Reb:
gnaw on me that he							s said, "I thought Stan wa	s awesome. Quit	e frankly, it will	<ul> <li>Led his team/ARK Assists:</li></ul>
							h six 3-pointers made A relinquish Also, up 4 (32-			A CADEED, Double-figure Dies 00 /
half, Umude <b>scored 2</b>	23 points — inc	luding back-to					that went to the 10-minue			
hear Muss talk about @ Alabama: Had 19 p			e fouling	t out with 3:33	to play.					20-pt gms:
@ Missouri: Led the	team with 23 p	oints <b>Tied</b>	his care	er-high with s	ix 3-pointers made a		igh nine triples Made 3	triples during an	18-5 run to put	30-pt gms – 40-pt gms:6 - Gms with a 3PT FG:
Tennessee: For the se	econd time this	season and s	seventh t	time in his care	eer, tied a career hig	n with three steals	put the game out of reach.			Gms with 3+ PT FG 16 /
	in tied his care	er-high with t					11 points Down one, hit	a 3-pointer with	4:46 left to give	Gms with 3+ Assists:35
Kentucky: Scored 13	points thanks t	o making 3-o					down one inside the fina			Gms with 5+ Rebs:
LSU: Led the team wit to two with 4:03 left						ot Made two 3-pointer	s late in the second half, o	ne two cut the R	azorback deficit	PERSONAL BESTS
@ Tennessee: Lone a						a triple as part of a 14-2	to start 2nd half and made	another in a 12-	1 run inside the	
final five minutes. vs Texas A&M (SEC):	Led the team v	with 20 points	s (7-of-13	3 FG, 3-5 3PT,	3-3 FT) Hit back-to-	back 3's to get Arkansas	o within three (47-44) the	n hit three free th	nrows to make it	Season:         31         at Georgia (02/02/22)           Career:         41         vs South Dakota State (12/12/20)
a five-point game (52		• • T-			hts h	- 	1		Tind bin one	SEC: 31 at Georgia (02/02/22)
							1 points, making 3-of-4 fro ave zero turnovers Was 6			
							vould not relinquish Add	ed two blocked s	hots	Season:         12         at Georgia (02/02/22)           Career:         17         vs South Dakota State (12/12/20)
						nds Made two of the te ocked shots and a steal.	am's three triples.			SEC: 12 at Georgia (02/02/22)
			ST/	ANI EV II	MIIDE'S 202	1-22 GAME STA	TS			FG ATTEMPTED Season: 20 (2x) last at Georgia (02/02/22)
ponent	Date		n <sub> </sub> FG	FGA Pct	3FG 3A Pct	FT FTA Pct   O	D Tot Avg   PF FO	A TO BIK S		Career: 26 vs South Dakota State (12/12/20
RCER RDNER-WEBB	11/09/21 11/13/21	* 1		7 .429 7 .571	0 1 .000	0 0.000 1	2 3 3.0 0 0 3 4 3.5 2 0		0 6 6.0 0 9 7.5	SEC: 20 (2x) last at Georgia (02/02/22) 3-PT FG MADE
ORTHERN IOWA	11/17/21	2		10 .400	1 2 .500	1 2 .500 1	8 9 5.3 2 0	1 1 1	1 10 8.3	Season: 6 (2x) last at Missouri (02/15/22)
Kansas State	11/22/21	2		9.556	0 2 .000	0 0 .000 1	3 4 5.0 3 0		2 10 8.8	Career:         6 (2x)         last at Missouri (02/15/22)           SEC:         6 (2x)         last at Missouri (02/15/22)
<u>Cincinnati</u> NN	<u>11/23/21</u> 11/28/21	34	8 <u>2</u> 47	5 .400 10 .700	0 1 .000 2 3 .667	0 0 .000 0 3 5 .600 0	1 1 4.2 0 0 7 7 4.7 2 0	0 1 0	1 <u>4</u> 7.8 1 19 9.7	3-PT FG ATT
NTRAL ARKANSAS	12/01/21	24	47	15 .467	1 3 .333	2 6 .333 5	3 8 5.1 2 0	1 3 2	2 17 10.7	Season: 9 (2x) Last at Tennessee (03/05/22)
ITLE ROCK Arlotte	12/04/21 12/07/21	<u> </u>		5.400 6.000	0 1.000	<u>5 6.833 2</u> 0 0.000 2	1 3 4.9 2 0 1 3 4.7 2 0		1 9 10.5 0 0 9.3	Career:         9 (2x)         last at Tennessee (03/05/22)           SEC:         9 (2x)         Last at Tennessee (03/05/22)
Oklahoma	12/11/21	20		7 .429	0 3 .000	2 2 1.000 3	1 4 4.6 4 0	0 3 0	1 8 9.2	
Hofstra	12/18/21	* 29		9.333	0 4 .000	0 000.00	5 5 4.6 0 0		0 6 8.9	Season: 6 vs Vermont (03/17/22)
ON Mississippi State	12/21/21 12/29/21	20	5 <u>1</u> 67	1 1.000 12 .583	0 0 .000 2 4 .500	0 0 .000 0 3 4 .750 1	0 0 4.3 2 0 2 3 4.2 3 0		0 <u>2 8.3</u> 2 19 9.2	Career:         14         at Oral Roberts (02/15/20)           SEC:         4 (3x)         last vs LSU (03/02/22)
NDERBILT	01/04/22	* 34	4 11	20 .550	3 7 .429	3 4 .750 2	1 3 4.1 4 0	0 4 0	2 28 10.5	
Texas A&M SSOURI	01/08/22 01/12/22	* 23		8 .500 6 .333	1 3 .333 1 3 .333	1 2 .500 1 0 0 .000 1	2 3 4.0 5 1 4 5 4.1 3 0		0 10 10.5 1 5 10.1	Season: 6 (3x) last vs Vermont (03/17/22)
LSU	01/15/22	* 24		4 .500	1 2 .500	3 4 .750 1	5 6 4.2 2 0	0 3 0	0 8 10.0	Career:         20         at Oral Roberts (02/15/20)           SEC:         6         vs South Carolina (01/18/22)
JTH CAROLINA	01/18/22	* 30		8 .500	0 2 .000	4 6 .667 1	5 6 4.3 3 0		2 12 10.1	REBOUNDS
(AS A&M Die Miss	01/22/22 01/26/22	* 44		14 .357 4 .000	1 <u>5</u> .200 0 1.000	<u>4 4 1.000 1</u> 0 0 .000 0	6 7 4.4 2 0 2 2 4.3 2 0		3 15 10.4 2 0 9.9	Season: 9 (3x) last vs Vermont (03/17/22)
ST VIRGINIA	01/29/22	* 24	4 4	9.444	1 3 .333	3 3 1.000 4	4 8 4.5 2 0	1 3 2	0 12 10.0	Career: 14 (2x) last vs Mt. Morty (12/06/19) SEC: 9 vs Auburn (02/08/22)
Georgia SSISSIPPI STATE	02/02/22 02/05/22	* 37		20 .600 8 .250	6 8 .750 0 2 .000	<u>1 2 .500 0</u> 1 1 1.000 1	4         4         4.5         1         0           2         3         4.4         1         0		2 <u>31 10.9</u> 0 5 10.7	ASSISTS
BURN	02/08/22	* 39		9.333	2 7 .286	1 2 .500 1	<u>2 3 4.4 1 0</u> <u>3 4 4.4 2 0</u>		1 9 10.6	Season: 4 at Georgia (02/02/22)
Alabama	02/12/22	* 25	57	11 .636	3 7 .429	2 2 1.000 3	6 9 4.6 5 1		1 19 10.9	Career: 7 North Dakota State (02/19/20) SEC: 4 at Georgia (02/02/22)
Missouri NNESSEE	02/15/22 02/19/22	* 37		13 .615 12 .167	<u>6 9 .667</u> 0 6 .000	<u>1 4 .250 0</u> 1 3 .333 1	5 5 4.6 2 0 3 4 4.6 1 0		0 <u>23 11.4</u> 3 5 11.1	
Florida	02/22/22	* 38	3 4	10 .400	1 3 .333	2 3 .667 3	3 6 4.6 4 0	1 1 0	3 11 11.1	Season: 3 (3x) last at Florida (02/22/22)
NTUCKY J	02/26/22	* 35		10 .500 16 .500	3 5 .600 3 8 .375	0 0 .000 1 4 4 1.000 1	5 6 4.7 0 0 4 5 4.7 1 0		1 13 11.2 1 23 11.6	Career:         3 (8x)         last at Florida (02/22/22)           SEC:         3 (3x)         last at Florida (02/22/22)
J Tennessee	03/02/22 03/05/22	* 39		16 .500 13 .385	<u>3</u> 8 .375 3 9 .333	<u>4 4 1.000 1</u> 2 4 .500 0	<u>4 5 4.7 1 0</u> 3 3 4.6 3 0	0 2 0	1 <u>23</u> 11.6 1 15 11.7	
LSU (SEC)	03/11/22	* 20	) 3	7.429	1 3 .333	0 0 .000 2	3 5 4.6 4 0	220	0 7 11.6	Season: 3 vs Missouri (01/12/22)
Texas A&M (SEC) Vermont (NCAA)	03/12/22 03/17/22	* 35		13 .538 11 .545	3 5 .600 3 4 .750	3 3 1.000 0 6 6 1.000 0	3 3 4.6 0 0 9 9 4.7 4 0	<u> </u>	1 20 11.8 0 21 12.1	Career: 4 (2x) last vs Denver (02/20/19)
New Mexico St. (NCA		* 40		10.300	2 8 .250	1 1 1.000 0	<u>9 9 4.7 4 0</u> 8 8 4.8 4 0		1 9 12.0	SEC: 3 vs Missouri (01/12/22) MINUTES
Gonzaga (NCAA)	03/24/22	* 20	) 3	5 .600	0 1 .000	0 0.000 0	2 2 4.7 4 0	1 2 0	0 6 11.8	Season: 43:41 vs Texas A&M (01/22/22)
Duke tals	03/26/22	* 35		8 .500 352 .460	2 6 .333 53 143 .371	4 4 1.000 0 63 87 .724 41 1	1 1 4.6 1 0 30 171 4.6 84 2	2 2 2 41 58 30 3	1 14 11.9 7 440 11.9	Career: 43:41 vs Texas A&M (01/22/22) SEC: 43:41 vs Texas A&M (01/22/22)
						· · · ·	AREER STATIST			JLU. 4J.41 VS IEXAS AAM (UI/22/22)
ear GF	P GS	Min A	vg	FG FGA		3FGA Pct F1			ot Avg	PF FO Ast TO Blk Stl Pts A
u Ur	03		wy	TO TUA		JION ILL II		n Dei I	<del>AVY</del>	TI TO ASI TO DIA SUL FIS A

VS GONZAGA (NGAA	)	03/24/		20	3 3	.600	U I	.000	U	0 .000	0 2	. 24	. 4	0 1	2 (	) 0	6 II.	. <b>δ</b> ς	eason:	43:41	vs T	ργας Δδ	M (01/22	2/221	
vs Duke		03/26/	22 *	35	4 8	.500	26	.333	4	4 1.000	0 1	14	.6 1 (	0 2	2 2	2 1	14 11	.9 r	areer:		vs 1	evas A	&M (01/	22/221	
Totals			25	<b>1029</b> 1	62 352	.460	53 143	.371	63	87 .724	41 130	) 171 4	.6 84	2 41	58 30	0 37	440 11	.9 Š	EC:	43:41			M (01/22		_
												DEED	<b>REAL</b>		•							ende ne	(01/22	-//	
								21		Y UMU	DE GA	KEEK	SIAL	5116	•										
Year	GP	GS	Min	Avg	FG	FGA	Pct	3FG	3FGA	Pct	FT	FTA	Pct	Off	Def	Tot	Avg	PF	F0	Ast	T0	Blk	Stl	Pts	Avg
2017-18 (USD)	14	0	47	3.4	4	14	.286	0	3	.000	7	10	.700	0	7	7	0.5	3	0	2	6	2	1	15	1.1
2018-19 (USD)	30	18	797	28.6	156	318	.491	26	74	.351	94	134	.701	32	133	165	5.5	89	2	41	51	37	22	432	14.4
2019-20 (USD)	32	32	977	30.5	190	414	.459	36	108	.333	117	157	.745	22	179	201	6.3	76	1	66	64	43	21	533	16.7
2020-21 (USD)	25	25	807	32.3	193	410	.471	39	110	.355	115	144	.797	14	162	176	7.0	53	0	74	63	9	11	540	21.6
2021-22 (ARK)	37	25	1029	27.8	162	352	.460	53	143	.371	63	87	.724	41	130	171	4.6	84	2	41	58	30	37	440	11.9
TOTAL	138	100	3657	26.5	705	1508	.468	154	438	.352	396	532	.744	109	611	720	5.2	305	5	224	242	121	92	1960	14.2



Pronounced: Kay-Lin



#### GENERAL:

2021-22

TOTAL

19 2

30

91

183

4.8

61

9 28

18 ΔQ .321

Or Named the SEC First-Year Academic Honor Roll ... Made the Department's Honor Roll (3.0-3.49 GPA) for Fall 2020 and Spring 2021 ... Was ranked 39th-best HS prospect by 247Sports.com after his senior season which was one spot higher than Moses Moody in the publication.

#### 2021-22 HIGHLIGHTS:

- Mercer: Started the season opener.
- GWU: Handed out a season-high three assists.
- UCA: Scored a season-high six points.
- Hofstra: Started and had four assists with zero turnovers while making a 3-pointer.
- Mizzou: Had a career-high two steals in 4:04 played
- @ Tennessee: Had two rebounds and two assists ... Only other SEC game he had two boards was last year at Tennessee, which was the last game he played that season due to a foot injury.
- vs LSU (SEC): Was a career-best 3-of-4 at the free throw line with five points and added a steal in 3:23 played.





\* - Will be granted an extra year of eligibility due to COVID-19 in 2020-21

	PE	RSONAL BESTS
POIN	TS	
Season:	6	vs Central Arkansas (12/01/21)
Career: SEC:	15	vs Miss Valley State (11/25/20)
	3	at Georgia (02/02/22)
FG M		va Cantral Arkanaga (12/01/21)
Season:	2	vs Central Arkansas (12/01/21)
Career: SEC:		vs Miss Valley State (11/25/20)
-	1 (2x)	last at Tennessee (03/05/22)
Season: Career:	6 <b>8</b>	vs Central Arkansas (12/01/21)
SEC:	3	vs Miss Valley State (11/25/20) at Mississippi State (12/29/21)
	-	
3-P0		
Season:	1(6x)	last at Georgia (02/02/22)
Career:	3	vs Miss Valléy State (11/25/20) at Georgia (02/02/22)
SEC:	1	
3-PT		TTEMPTS
Season:	3	vs Central Arkansas (12/01/21)
Career:	5	vs Miss Valley State (11/25/20)
SEC:	3	at Mississippi State (12/29/21)
FT M		
Season:	3	vs Texas A&M (03/12/22)
Career:	3	vs Texas A&M (03/12/22)
SEC:		
FT A	TTEM	IPTED
Season:	4	vs Texas A&M (03/12/22)
Career:	4	vs Texas A&M (03/12/22)
SEC:	1	vs Missouri (01/12/22)
REBO	DUND	S
Season:	2 (2x)	last vs Central Arkansas (12/01/2
Career:	3	vs Miss Valley State (11/25/20)
SEC:	2 (2x)	last at Tennessee (03/05/22)
ASSI	STS	
Season:	4	vs Hofstra (12/18/21)
Career:	4 (2x)	last vs Hofstra (12/18/21)
SEC:	2	at Tennessee (03/05/22)
STEA		
Season:	2	vs Missouri (01/12/22)
Career:	2	vs Missouri (01/12/22)
SEC:	2	vs Missouri (01/12/22)
BLOC	KED	SHOTS
Season:		
Career:	1	vs Oral Roberts (12/20/20)
SEC:		
MINU	ITES	
Season:	11:01	vs Elon (12/21/21)
Career:	20:36	vs Miss Valley State (11/25/20)
SEC:	10:51	at Mississippi State (12/29/21)
FFO	Ast	TO Blk Stl Pts /
	สรเ	TO BIK Sti Pts /

3

11 0 6

24

29 2.6

28 1.5

57

										0.94	<u>.</u>				•									Seaso	
									<b>I'S</b> 2													-		Career	
Opponent	Date	<u> GS</u> *	Min	FG		Pct	3FG	3A			FTA	Pct	0		Tot A		PF FO	A			Stl	Pts	Avg		3
MERCER	11/09/21	-	9	0	2	.000	0	2		0	0	.000	0	2		.0	10	0	0	0	0	0	0.0		OINT
GARDNER-WEBB	11/13/21		10	1	3	.333	1	2	.500	0	0	.000	0	0	01	.0	20	3	1	0	1	3	1.5	Seaso	n: 1(6x)
NORTHERN IOWA	11/17/21		DNP							-						_					-			Career	r: 3
vs Kansas State	11/22/21		2	0	0	.000	0	0	.000	0	0	.000	0	0	0 0	.7	10	0	0	0	0	0	1.0	SEC:	1
vs Cincinnati	11/23/21		DNP																					2-D	T FG
PENN	11/28/21		7	0		.000	0	0		0		.000	0	0	0 0		20	0	0	0	0	0	0.8	Saaco	
CENTRAL ARKANSAS	12/01/21		9	2	6	.333	1	3		1		.500	1	1	20		20	1	1	0	1	6	1.8	Caroo	
LITTLE ROCK	12/04/21		3	0	0	.000	0	0		0	0	.000	0	0		.7	10	0	0	0	0	0	1.5	SEC	
CHARLOTTE	12/07/21		1	1		1.000	1		1.000	0	0	.000	0	0	0 0	.6	0 0	0	0	0	0	3	1.7	_	
vs Oklahoma	12/11/21		0	0	0	.000	0	0	.000	0	0	.000	0	0	0 0		0 0	0	0	0	0	0	1.5	~ ~ ~	MADE
vs Hofstra	12/18/21	*	3	1	3	.333	1	3	.333	0	0	.000	0	0	0 0	.4	20	4	0	0	0	3	1.7	Seaso	
ELON	12/21/21		11	1	3	.333	1	2	.500	0	0	.000	0	0	0 0	.4	30	1	2	0	1	3	1.8	Caree	
at Mississippi State	12/29/21		11	0	3	.000	0	3	.000	0	0	.000	1	0	10	.5	20	1	1	0	0	0	1.6		
VANDERBILT	01/04/22		DNP																						ATTE
at Texas A&M	01/08/22		1	0	0	.000	0	0	.000	0	0	.000	0	0	0 0	.4	10	0	0	0	0	0	1.5	Seaso	n: 4
MISSOURI	01/12/22		4	0	0	.000	0	0	.000	0	1	.000	0	0	0 0	.4	1 0	1	1	0	2	0	1.4	Caree	r: 4
at LSU	01/15/22		1	0	0	.000	0	0	.000	0	0	.000	0	0	0 0	.4	0 0	0	1	0	0	0	1.3	SEC:	1
SOUTH CAROLINA	01/18/22		DNP																					DEF	BOUN
TEXAS A&M	01/22/22		DNP																						n: 2 (2x)
at Ole Miss	01/26/22		DNP																					Career	
WEST VIRGINIA	01/29/22		DNP																		_			SEC:	2 (2x)
at Georgia	02/02/22		4	1	2	.500	1	1	1.000	0	0	.000	0	1	10	4	0 0	0	1	0	0	3	1.4		SISTS
MISSISSIPPI STATE	02/05/22		DNP	-	_		· ·			-			- T								-	•		Seaso	
AUBURN	02/08/22		DNP																					Careel	
at Alabama	02/12/22		DNP																					SEC:	2
at Missouri	02/15/22		DNP																						
TENNESSEE	02/19/22		3	0	1	.000	0	0	.000	0	0	.000	0	0	0 0	1	0 0	0	0	0	0	0	1.3		EALS
at Florida	02/22/22		DNP	v		.000			.000			.000			00								1.5	26920	
KENTUCKY	02/26/22		DNP																					- Careel	
LSU	03/02/22		DNP																		_			SEC:	2
at Tennessee	03/05/22		9	1	2	.500	0	0	.000	0	0	.000	0	2	20	5	4 0	2	3	0	0	2	1.4	BLC	OCKE
vs LSU (SEC)	03/11/22		DNP	- 1		.300	U	U	.000		U	.000	U	-	20		4 0		3	U			1.4	Seaso	n:
vs Texas A&M (SEC)	03/12/22		3	1	1	1.000	0	0	.000	3	4	.750	0	0	0 0	4	0 0	0	0	0	1	5	1.6	Career	r: 1
vs Texas A&M (SEC)	03/12/22		0	0		.000	0	0		0		.000	0	0	0 0		0 0	0	0	0	0	0	1.0		
vs New Mexico St (NCAA)	03/19/22		DNP	U	U	.000	U	U	.000	U	U	.000	U	U	0 0	.4	0 0	U	U	U	U	U	1.0	MIN	IUTES
																_								Seaso	
vs Gonzaga (NCAA)	03/24/22		DNP													_								Career	
vs Duke (NCAA)	03/26/22	2	DNP	•	20	221		17	151	4	7	671	2	,	0 0	4	22 A	13	11	•	1	20	1.5	CEC.	10:51
Totals		2	91	9	28	.321	6	17	.353	4	1	.571	2	0	8 0	.4	22 0	13	11	0	6	28	1.5	520.	.5.01
					_		_	_	KHA	I E I	PO	RING	SON	CA	DEE	DC	TATI	STL	26	_	_	_	_		
Year GP	GS	Min	Avc		FG	FGA	P	ct	3FG	3FG		Pct	FT		FTA		ct	Off	De	f	Tot	Av	a 1	PF FO	I Act
						_	_	_								_				_					Ast
2020-21 11	0	92	8.4	+	9	21	.42	.9	5	12	.4	417	6	)	8	.75	0	0	1(	J	10	0.	7	16 1	11

17

29

6

353

379

Δ

10

15

571

8 0.4

06

22 0 13

38

# TREY WADE Gr.Sr. | G | 6-6 | 220 | Marietta, Ga. | South Cobb HS | Wichita State Univ.

TREY WADE'S 2021-22 GAME STATS Pct .000 .500

.000

.000

.000

.000

.000

.000

.000

0 .000 1 1.000

0 .000

1 1.000

2 1.000

2 1.000

.000

.000

.250

.000

.000

.000

.000

.000

.333

.000

.000

.000

.750

33 .394

0 .000

.000

Λ

Λ .000

0 .000

0 .000

0

0

0 .000

3A 0

FTA O Pct .000

.000

.000

.000 .500

.000

.000

.000

.000 .000

.000

.500 .000

.000 .000 .667

.000

1.000

.000 1.000

.000

.000

.000 .000

2 1.000

1 1.000

.000

.000

.000 .000

.000

.000

.000

1.000

0

0 .000

0

0

0

0 .000

20 .800

0

0

#### GENERAL:

• Was a two-year starter at Wichita State ... Played his freshman season-each at UTEP and his sophomore year South Plains (Texas) Junior College ... Appeared in 52 games with 47 starts in two seasons for the Shockers and helped team to 2021 NCAA Tournament berth ... Graduated from Wichita State in the spring of 2021 with a degree in general studies (sociology) ... He is pursuing his Master's in adult and lifelong learning at Arkansas.

#### BIG GAMES: Game 16 (vs Mizzou): 17 points Game 20 (at Ole Miss): 12 points Game 26 (at Mizzou): 12 with 11 rebounds for his 1st double-double and a Razorback Game 36 (vs Gonzaga): 15 points (3-4 3PT) with seven rebounds

• IN 18 SEC GAMES: 7-of-16 (43.8%) from 3-PT

#### 2021-22 HIGHLIGHTS:

• GWU: Had a season-highs with three assists and five points.

Date 11/09/21 11/13/21

11/17/2

11/22/21

11/28/21

12/01/21 12/04/21

12/07/21 12/11/21

12/18/21

12/21/21 12/29/21

01/04/22

01/08/22 01/12/22

01/15/22 01/18/22

01/22/2

01/26/22 01/29/22 02/02/22

02/05/22

02/08/22 02/12/22

02/15/22

02/19/22

02/22/22

02/26/22

03/02/22

03/05/22

03/11/22 03/12/22

03/17/22

03/19/22

03/24/2

03/26/22

Opponent MERCER

GARDNER-WEBB

NORTHERN IOWA

vs Kansas State

CENTRAL ARKANSAS

at Mississippi State VANDERBILT

vs Cincinnati

LITTLE ROCK

vs Oklahoma

CHARLOTTE

vs Hofstra

at Texas A&M MISSOURI

TEXAS A&M

at Georgia

AUBURN

at Alabama

at Missouri

TENNESSEE

at Florida

KENTUCKY

at Tennessee

vs LSU (SEC)

vs Texas A&M (SEC) vs Vermont (NCAA)

vs Gonzaga (NCAA) vs Duke

vs New Mexico St. (NCAA)

LSU

Totals

at Ole Miss WEST VIRGINIA

MISSISSIPPI STATE

at LSU South Carolina

ELON

PENN

- UCA: In just 8 minutes, scored four points and grabbed four rebounds with a steal. Elon: Earned his first start as a Razorback ... Produced season-high in blocked shots (3) and rebounds (5).
- Mizzou: Had his best game as a Razorback ... Scored a season-high 17 points (7-10 FG; 1-1 3PT) and tied a ca-
- reer-high with three steals ... Also tied season-highs in assists (3) and steals (3) while tying his season highs in re-bounds (5) and added two blocked shots ... Had a 12 defensive ball touches with seven deflections, three blocked shots and two steals — the second-best, single-game total by a Razorback this season.
- Texas A&M: Drained both 3-pointers he attempted ... Even though his overall stat line was not great, Coach Musselman praised him postgame for his outstanding defense both individually and for the team. @ Ole Miss: Played a career-high 39:40 and did not commit a turnover ... Was 5-of-5 from the field (2-of-2 FG) while
- tying season highs with five rebounds and four assists.
- West Virginia: Teamed with Stanley Umude to hold sharp-shooting Sean McNeil to just 3-of-11 shooting (1-of-6 from 3-point)
- @ Mizzou: Recorded his first double-double as a Razorback with 12 points (5-of-7 FG) and 11 rebounds (four offensive) ... Was a team-best +27 ( only Hog over 20 in the 19-point win).
- Kentucky: Helped Arkansas race out to a 15-2 start with two baskets both dunks and a free throw to complete an old-fashion 3-point play.
- vs LSU (SEC): Had seven points and seven rebounds with an assist and a blocked shot.

Min

16

12

6

4

5

8

6

3

ŏ

10

22 22

5

32

20

31

40

38 21

19

6 12

36

16

14

9

19

37

18

33

29

633 53

24

0

0

 vs Gonzaga (SEC): Arguably the MVP of the Gonzaga game ... Scored 15 points (6-10 FG and 3-4 3PT) with seven rebounds ... Also played stellar defense on Chet Holmgren ... With 16:35 left and the game tied, drained a 3-pointer to give the Hogs a lead they would not relinquish the rest of the game ... Hit a jumper with 7:18 left ti cap a 7-2 run to give the Hogs an eight-posit lead.

> Pct .000 3FG O

.500

.667 .000 .000

.000

.667

.667 .000 .000 .000

.600 .500

.000 .000 .000 .700

.500 .500

.667

1.000 .500 .000

.333

.000

.714

.200

.000

.000

.500

.500

.000

.600 .429

13

108 .491

2 1,000

0

0

0

FGA

0

<b>DOUBLE-DOUB</b>	<b>LES (4</b>	)
FRESHMAN @ UTEP		(1)
03/07/18 • vs UTSA	10 pts	10 reb
JUNIOR @ Wichita State		(2)
11/05/19 • OMAHA	19 pts	11 reb
12/14/19 • OKLAHOMA	11 pts	15 reb
GR SENIOR @ ARKANSAS		(1)
02/15/21 • at Missouri	12 pts	11 reb
<ul> <li>Led his team/ARK in Pts:</li> </ul>		
<ul> <li>Led his team/ARK in Reb:</li> </ul>		
<ul> <li>Led his team/ARK Assists:</li> </ul>		
<ul> <li>Led his team/ARK in PT•REB</li> </ul>	came um.	3/0
CARFER: Double-figure Pts		

AREER. DUUDIC IIYUIC F (3
Double-figure Rebs:
20-pt gms:3 / 0
Gms with a 3PT FG: 50 / 8
Gms with 3+ Steals:
Gms with 3+ Assists: 14 / 3
Gms with 5+ Rebs: 56 / 8

 Dwayne Wade tweeted during the Gonzaga game ...

"Watching the Arkansas vs Gonz game and seeing the number 3 with Wade name is dope!!"

> 0 0 0 0

> > 0

0 0 0

0

0

0

0

0

0

0

0

0

Ō

0

0

1 12

0

0

0

0

۵

0

0 0

0 0

۵ 0

0

0

0 0 0

0

N

0 0 1 3.0

2.0

1.7 2.0 2.3

2.0 1.8

1.6 2.1

2.0

2.8

2.8 2.9

3.2

3.6 12

3.7 3.5

3.6 3.5 3.3

3.7

3.7 3.5

3.6 3.5

3.4

3.5

3.4 3.3

3.6

PF 0

0

Ō

4 0 0

0 0

0

Ō

0

0

0

0 0

0

0

0

0

0 2

0

0 0

0

Ō 0

0

0

0

0

0

0 3 0

2

1

0 0

0 0 0

0

Avg 0.0

1.0 1

0.8

1.0 00

1.2

1.1

1.1 0

1.4

1.3

1.4

1.3

1.6 0

1.6 1

1.7

1.7

1.9 40

1.9

1.9 0 Ō

2.0

1.9 0

2.4

2.4

2.3

2.5 3 0

2.6

96 2.6 37 0 24 21 14 10 135

0

3 2.6

1 2.0

11 2.3

2

0 2

<u>0</u> 1 0.7

0

0 1.3 10

## AB POINTS Season: Career: 23 SEC: 17 FG MADE Season: Career: vs Missouri (01/12/22 vs Missouri (01/12/2 Avg 0.0 2.5

FG A	TTEM	PTED
Season:	10 (2x)	last vs Gonzaga (03/24/22)
Career:	15	at UAB (01/25/18)
SEC:	10	vs Missouri (01/12/22)
3-PT	FG M	ADE
Season:	3	vs Gonzaga (03/24/22)
Career:	4 (2x)	last at Tulane (03/03/21)
SEC:	2 (2x)	last at Ole Miss (01/26/22)
3-PT	' FG A	TT
Season:	4	vs Gonzaga (03/24/22)
Career:	8	at UAB (01/25/18)
SEC:	2 (2x)	last at Ole Miss (01/26/22)
FT M	ADE	
Season:	4	vs West Virginia (01/29/22)
Career:	4 (2x)	last at South Florida (12/22/20)
SEC:	2 (3x)	last at Missouri (02/15/22)
FT A	TTEM	PTED
Season:	4	vs West Virginia (01/29/22)
Career:	7	vs Omaha (11/05/19)
SEC:	3	vs Missouri (01/12/22)
REBO	DUND	5
Season:	11	at Missouri (02/15/22)
Career:	15	vs Oklahoma (12/14/19)
SEC:	11	at Missouri (02/15/22)
ASS	STS	
Season:	4	at Ole Miss (01/26/22)
Career:	5 (2x)	vs UCF (01/30/21)
SEC:	4	at Ole Miss (01/26/22)
STE/	LS	
Season:	3	vs Missouri (01/12/22)
Career:	3 (4x)	vs Missouri (01/12/22)
SEC:	3	vs Missouri (01/12/22)
BLO	KED	SHOTS
Season:	3	vs Elon (12/21/21)
Career:	4	vs FIU (01/13/18)
SEC:	2	vs Missouri (01/12/22)
MINL	JTES	
Season:	39:40	at Ole Miss (01/26/22)
Career:	39:40	at Ole Miss (01/26/22)
SEC:	39:40	at Ole Miss (01/26/22)

								1	REY	WADE	CARE	ER S	TATISI	ICS										
Year	GP	GS	Min	Avg	FG	FGA	Pct	3FG	3FGA	Pct	FT	FTA	Pct	Off	Def	Tot	Avg	PF F(	) Asi	t TO	Blk	Stl	Pts	Avg
2017-18 (UTEP)	25	6	444	17.8	77	160	.481	18	52	.346	8	24	.333	29	75	104	4.2	40	1 9	) 18	23	10	180	7.2
2019-20 (WSU)	31	27	730	23.5	86	200	.430	22	68	.324	35	60	.583	62	106	168	5.4	46 (	) 4	I 30	13	21	229	7.4
2020-21 (WSU)	22	21	573	26.0	56	139	.403	19	61	.311	16	29	.552	42	82	124	5.6	37 (	) 34	18	15	11	147	6.7
2021-22 (ARK)	37	24	633	17.1	53	108	.491	13	33	.394	16	20	.800	39	57	96	2.6	37 (	) 24	21	14	10	135	3.6
TOTAL	115	78	2380	20.7	272	607	.448	72	214	.336	75	133	.564	172	320	492	4.3	160	1 108	87	65	52	691	6.0

57

## @treywade35 @thetreywade5





# DAVONTE "DEVO" DAVIS \*So. | G | 6-4 | 180 | Jacksonville, Ark. | Jacksonville HS

#### GENERAL

Named the SEC First-Year Academic Honor Roll (2020-21) and the 2021-22 SEC Winter Academic Honor Roll ... Made the Department's Honor Roll (3.0-3.49 GPA) for Fall 2020, Spring 2021 and Fall of 2021 ... 2-Year Member of Arkansas' SAAC.

• PRESEASON: 2nd Tm All-SEC (Coaches and Media)

#### 2021-22 HIGHLIGHTS:

- Mercer: Did not take a shot Mercer but led the team with a +19 as he held Mercer's top scorer to just 4-of-13 FG / 0-of-6 3PT
- GWU: Tied his then career-high with 6 assists as Arkansas handed out 23 for the game ... Scored 10 points, making 2 Group: Struggled shooting, but was the only Razorback in double-digits for Plus-Minus (+10) thanks to his defensive
- effort ... Added five rebounds and three assists ... One of his boards was on the offensive end with 23 seconds left that led to two Chris Lykes free throws (21 seconds left) and a 3-point lead ... Had back-to-back assists with a defensive rebound in between as Arkansas went from down four to up one with just over 5 minutes to play. • Penn: Dished out five assists, one shy of his career high, with five rebounds and two steals.

- UCA: Played his best game in the win ... Scored 16 points (6-9 FG and 4-7 FT) with six rebounds, three assists and two steals ... Team-best +30 in 27:27 minutes played.
   UCA: Played his best game as assists (all in the first half) ... Battled foul trouble in the second half, but scored 10 of his 16 in the period.
   Charlotte: May have played his best game as a Razorback ... Scored season-high 18 points (two shy of career high) with a career-high eight assists and four rebounds ... Also, held Charlotte's leading scorer (entered at 19.6 ppg) to just 10 points on 4-of-14 shooting (0-of-5 3PT)
- Okla: Scored a career-high 26 points while making a career-high four 3-pointers (entered the game with just 6 career 3's made)... Was a perfect 4-of-4 at the line while adding five rebounds and three assists.
- Elon: Did not attempt a shot but had a team-best six assists and was second on the team with six rebounds ... Per @sports ref, became the only Power 6 player since a least 2010-11
- @ Miss State: Battled foul trouble but was productive in his 26 minutes played with 15 points (7-of-12 FG), five rebounds, four assists and two steals.
- @ Miss state: Balted four if build build was productive in mis 20 minutes payed with 15 points (1-01-12 rd), me rebounds, four assists and two stears.
   @ A&M: Posted career high and seven rebounds, including four offensive boards.
   Mizzou: Was excellent off the bench, playing o with 15 points, 6 rebounds, 4 assists and 3 steals ... Capped a 26-3 start by the Hogs with a dunk.
   @ ESU: Played the final minute and second half despite losing his front tooth (face hit the floor when foulded on a breakaway dunk attempt) ... Had a season-high and tied his career

- high with eight rebounds (four offensive) ... Sank a key 3-pointer during Arkansas' 10- run late in the second half. Texas A&M: Only scored four points but all four came in overtime as well as his lone steal ... Converted an old-fashion, 3-point play with 2:31 left to give Arkansas a lead it would not relinquish.
- West Virginia: Tied for the team lead with three assists while adding six rebounds.

• Miss State: Second on the team in Plus-Minus at +11 (Jaylin Williams led at +12) ... Made a key jumper at the top of the key as the shot clock was expiring for a 4-point lead (58-54) with 1:01 left

• Auburn: Was +15 (and the only Hog in double figures) in a four-point win over #1 Auburn ... Had a career-high five steals ... Scored 10 points to snap a streak of seven games in

- Audum: was 13 gind the only hog in double lights) in a four-point win over #1 Adoutin, and a Careering investeals... Sched 10 points to shap a streak of seven gaines in single digits. Was 2-of-3 from 3-point range, marking the first time in an SEC game he made multiple triples.
   @ Mizzou: Scored 11 points (2-of-3 from 3-point range, and 3-of-3 at the line)
   Tennessee: Led the team with +14, playing 18:29 in a 10-pt win ... With the game tied, Davis spurred an 11-1 run to give the Hogs a lead its would not relinquish ... Started run with a 3-pointer ... Later, had another triple and an assist to cap the run ... Had four rebounds (three offensive including one of his lone missed 3-pointer).
- @ Florida: Pumped in 19 points (7-of-10 FG 2-of-3 3PT) with six rebounds and a team-best four assists with zero turnovers ... Scored Arkansas' final five points to seal the win, including a break-away dunk with 19 seconds left to go up seven.
- Kentucky: Led the team with a +4, playing 31:23 off the bench... Was 5-of-7 at the line (3-of-3 in one trip to put the Hogs up two with 5:22 left was 2-of-4 inside the final 13 seconds to keep it a 2-possession game ... Made a key defensive rebound with five seconds left, saving the ball from going out of bounds after an Au'Diese Toney blocked shot. Sections to keep that 2-possession game... makes a key userisive reboards with the sections in saving the ban from going but on boards and an and bless forlier brouged since. ISU: Yet again led the team in Plus-Minus (45) in a one-point game in 30:46 played ... Had four assists ... Scored his lone basket with Arkansas down 7 with 6:31 left as he grabbed his own miss and flipped the ball backward over his head. • sv Sermont (NCAA): Had 14 points on 6-610 shooting ... "He saved us in the first half," said Coach Muss with his 10 points (4-of-5 FG), three assists and two steals. • sv Sermont (NCAA): Had 14 points on 6-610 shooting ... "He saved us in the first half," said Coach Muss with his 10 points (4-of-5 FG), three assists and two steals.
- ... His two free throws came with 41 seconds left to give the Hogs a five-point lead. vs Gonzaga (NCAA): Scored six points, including two free throws with eight seconds left to secure a seven-point lead and the win ... Was the only Hog in double figures for
- Plus-Minus at +10.

				DAVO	NTE	DAV	S'	202	1-22	GAME	STAT	8						
pponent	Date	GS N	Min 1	FG FGA	Pct	J 3FG		Pct		FTA Pct		D Tot Avg	PF FO	A	TO B	lk Stl	Pts	Avg
ERCER	11/09/21	*	34	0 0	.000	0	0.	.000	0	0 .000	0	4 4 4.0	10	1	5	0 3	0	0.0
ARDNER-WEBB	11/13/21	*	29	4 10	.400	2	3	.667	0	0 .000	1	2 3 3.5	20	6	2	0 2	10	5.0
ORTHERN IOWA	11/17/21	*	23	4 8	.500	2	4.	.500	0	0 .000	1	3 4 3.7	30	1	0	0 1	10	6.7
s Kansas State	11/22/21	*	25	2 5	.400	0	2.	.000	0	2 .000	0	4 4 3.8	3 0	1	2	0 1	4	6.0
s Cincinnati	11/23/21	*	25	3 12	.250	0	2.	.000	2	2 1.000	2	3 5 4.0	30	3	3	0 0	8	6.4
PENN	11/28/21	*	36	37	.429	0	2.	.000	0	0 .000	3	2 5 4.2	1 0	5	2	0 2	6	6.3
ENTRAL ARKANSAS	12/01/21	*	26	69	.667	0	0.	.000	4	7 .571	1	5 6 4.4	30	3	2	0 2	16	7.7
ITTLE ROCK	12/04/21	*	28	8 11	.727	0	2.	.000	0	0 .000	1	3 4 4.4	4 0	7	0	0 1	16	8.8
HARLOTTE	12/07/21	*	35	7 12	.583	0	0.	.000	4	7 .571	2	2 4 4.3	4 0	8	5	0 1	18	9.8
s Oklahoma	12/11/21	*	39	9 21	.429	4	8.	.500	4	4 1.000	0	5 5 4.4	3 0	3	1	0 0	26	11.4
s Hofstra	12/18/21		30	3 11	.273	0		.000	3	3 1.000	1	3 4 4.4	5 1	4	1	01	9	11.2
LON	12/21/21		35	0 0	.000	0	0.	.000	1	2 .500	2	4 6 4.5	10	6	1	00	1	10.3
t Mississippi State	12/29/21		26	7 12	.583	1		.250	0	1 .000	0	554.5	4 0	4	2	02	15	10.7
ANDERBILT	01/04/22	*	8	0 0	.000	0		.000	0	0 .000	0	0 0 4.2	20	0	3	0 0	0	9.9
t Texas A&M	01/08/22		37	2 10	.200	0	4.	.000	9	10 .900	4	374.4	30	7	4	0 1	13	10.1
ISSOURI	01/12/22		28	59	.556	0	2.	.000	5	6 .833	2	4 6 4.5	10	4	1	0 3	15	10.4
LSU	01/15/22		33	39	.333	1	3.	.333	0	0 .000	4	4 8 4.7	30	3	5	0 1	7	10.2
DUTH CAROLINA	01/18/22		32	38	.375	0	2.	.000	1	2 .500	1	4 5 4.7	4 0	0	1	0 0	7	10.1
EXAS A&M	01/22/22		19	15	.200	0	0.	.000	2	3.667	3	2 5 4.7	4 0	2	2	0 1	4	9.7
t Ole Miss	01/26/22		23	0 2	.000	0	1.	.000	0	0 .000	0	1 1 4.6	3 0	3	2	0 0	0	9.3
EST VIRGINIA	01/29/22		28	29	.222	0	2.	.000	3	6 .500	2	4 6 4.6	10	3	2	01	7	9.1
t Georgia	02/02/22		17	1 3	.333	0	1.	.000	0	0 .000	0	1 1 4.5	3 0	1	0	0 0	2	8.8
ISSISSIPPI STATE	02/05/22		22	35	.600	0	1.	.000	0	0 .000	0	1 1 4.3	20	1	0	0 1	6	8.7
UBURN	02/08/22		32	4 8	.500	2	3.	.667	0	0 .000	1	3 4 4.3	30	0	2	05	10	8.8
Alabama	02/12/22		30	28	.250	0	3.	.000	0	0 .000	2	4 6 4.4	20	2	3	0 0	4	8.6
t Missouri	02/15/22		33	35	.600	2		.667	3	3 1.000	0	1 1 4.2	30	2	1	01	11	8.7
INNESSEE	02/19/22		18	25	.400	2	3.	.667	1	2 .500	3	1 4 4.2	20	1	1	00	7	8.6
t Florida	02/22/22		28	7 10	.700	2		.667	3	4.750		564.3	4 0	4	0	0 0	19	9.0
INTUCKY	02/26/22		31	01	.000	0	0.	.000	5	7.714	0	224.2	10	2	0	00	5	8.8
SU	03/02/22		30	1 4	.250	0	3.	.000	2	4 .500	0	1 1 4.1	3 0	4	3	00	4	8.7
Tennessee	03/05/22	*	20	25	.400	0		.000	0	1 .000	1	0 1 4.0	40	0	3	00	4	8.5
s LSU (SEC)	03/11/22		5	0 0	.000	0		.000	0	0 .000	0	0 0 3.9	1 0	0	2	0 0	0	8.3
Texas A&M (SEC)	03/12/22		32	5 12	.417	0		.000	1	1 1.000		1 2 3.8	10	4	1	01	11	8.3
Vermont (NCAA)	03/17/22		36	6 10	.600	1		500	1	1 1.000		3 3 3.8	4 0	3	1	02	14	8.5
New Mexico St. (NCAA)	03/19/22		34	06	.000	0	1.	.000	2	2 1.000	1	2 3 3.8	10	1	1	01	2	8.3
s Gonzaga (NCAA)	03/24/22		26	27	.286	0		.000	2	2 1.000		3 3 3.8	20	2	1	01	6	8.3
s Duke	03/26/22		28	47	.571	1		500	0	0 .000	4	1 3 3.7	10	1	2	00	9	8.3
otals		14 10	)21	114 266	.429	20	74.	.270	58	82 .707	42 9	6 138 3.7	95 1	102	67	0 35	306	8.3

								DA	VONT	E DAV	IS CA	REER	STATI	STICS	3										
Year	GP	GS	Min	Avg	FG	FGA	Pct	3FG	3FGA	Pct	FT FT	FTA	Pct	Off	Def	Tot	Avg	PF I	F0	Ast	T0	Blk	Stl	Pts	Avg
2020-21	30	17	716	23.9	109	229	.476	2	13	.154	34	45	.756	36	98	134	4.5	70	0	64	48	5	35	254	8.5
2021-22	37	14	1021	27.6	114	266	.429	20	74	.270	58	82	.707	42	96	138	3.7	95	1	102	67	0	35	306	8.3
TOTAL	67	31	1737	25.9	223	495	.451	22	87	.253	92	127	.724	78	194	272	4.1	165	1	166	115	5	70	560	8.4

Led the Razordacks in Pts:	4
Led the Razorbacks in Rebs:	2
Led the Razorbacks in Assists:	16
Led the Razorbacks in Steals:	13
CAREER: Double-figure Pts:	. 25
20-pt gms:	2
Gms with a 3PT FG:	12
Gms with 3+ 3PT FG:	1
Gms with 3+ Assists:	. 24
Gms with 3+ Steals:	5
Gms with 5+ Rebs:	. 27



	PE	RSONAL BESTS
POIN		
Season: Career:	26 26	vs Oklahoma (12/11/21) vs Oklahoma (12/11/21)
SEC:	20	vs Georgia (01/09/21)
	ADE	
Season:	9	vs Oklahoma (12/11/21)
Career:	9 (2x)	vs Oklahoma (12/11/21)
SEC:	9	vs Georgia (01/09/21)
FG A Season:	21 21	PTED vs Oklahoma (12/11/21)
Career:	21	vs Oklahoma (12/11/21)
SEC:	14 (2x)	last vs Florida (02/16/21)
3-P0		
Season: Career:	4	vs Oklahoma (12/11/21) vs Oklahoma (12/11/21)
SEC:	2 (4x)	last at Florida (02/22/22)
		TTEMPTS
Season:	8	vs Oklahoma (12/11/21)
Career:	8	vs Oklahoma (12/11/21)
SEC:	· · · · ·	at Mississippi State (12/29/21)
FT M Season:	9 9	at Texas A&M (01/08/21)
Career:	9	at Texas A&M (01/08/22)
SEC:	9	at Texas A&M (01/08/22)
	TTEM	
Season: Career:	10	at Texas A&M (01/08/21) at Texas A&M (01/08/22)
SEC:	10	at Texas A&M (01/08/22)
REB	OUND	
Season:	8	at LSU (01/15/22)
Career: SEC:	8 (5x)	last at LSU (01/15/22)
	8 (3x)	last at LSU (01/15/22)
ASSI Season:	8	vs Charlotte (12/07/21)
Career:	8	vs Charlotte (12/07/21)
SEC:	7	at Texas A&M (01/08/22)
STE/		A L (02/00/22)
Season: Career:	5 5	vs Auburn (02/08/22)
SEC:	5	vs Auburn (02/08/22) vs Auburn (02/08/22)
	CKED	SHOTS
Season:		
Career:	2 1(2v)	vs Colgate (03/19/21)
SEC:	1(3x)	last at Missouri (02/13/21)
MINU Season:	JTES 38:56	vs Oklahoma (12/11/21)
Career:	38:56	vs Oklahoma (12/11/21)
SEC:	38:52	vs Texas A&M (03/06/21)



#### @devofor3 0

#### Pronounced: Awe-Deece

#### @thefuturetoney

#### 0 @at.loading

- Will be granted an extra year of eligibility due to COVID-19 in 2020-21



POIN	TC	
Season:	22	vs LSU (03/11/22)
Career:	27	at Duke (01/28/20)
SEC:	20	vs Vanderbilt (01/04/22)
FG M		
Season:		last vs Central Arkansas (12/01/21)
Career:	11	at Duke (01/28/20)
SEC:	6	vs Vanderbilt (01/04/22)
	-	
Season:	<b>TTEN</b> 9 (2x)	IPTED last vs Cincinnati (11/23/21)
Career:	<sup>9</sup> (2X) 19	at Duke (01/28/20)
SEC:	12	vs South Carolina (01/18/22)
3-PT Season:		IADE last vs Vanderbilt (01/04/22)
Career:	1 (4x) 4	vs Saint Francis (PA) (11/25/20)
SEC:	1 (2x)	last vs Vanderbilt (01/04/22)
	. ,	
3-PT		TT NG Dopp (11/20/21)
Season: Career:	2	vs Penn (11/28/21)
SEC:	2	vs Saint Francis (PA) (11/25/20) vs Vanderbilt (01/04/22)
	-	
FT M		1 011 (00/11/00)
Season:	8	vs LSU (03/11/22)
Career:	13	vs Duke (01/19/21)
SEC:	1	vs Vanderbilt (01/04/22)
FT A		PTED
Season:	10	vs LSU (03/11/22)
Career:	17	vs Duke (01/19/21)
SEC:	9	vs Vanderbilt (01/04/22)
	DUND	
Season:	11	vs Mercer (11/09/21)
Career:	14	at Syracuse (01/06/21)
SEC:	10 (2x)	vs Tennessee (02/19/22)
ASS		
Season:	3 (3x)	last vs West Virginia (01/29/22)
Career:	6	vs Drexel (11/28/20)
SEC:	3	vs Vanderbilt (01/04/22)
STE/	LS	
Season:	3	vs South Carolina (01/18/22)
Career:	4 (4x)	last vs Wake Forest (03/10/20)
SEC:	3	vs South Carolina (01/18/22)
BLO	KED	SHOTS
Season:	2 (3x)	vs Texas A&M (03/13/22)
Career:	2 (4x)	vs Texas A&M (03/13/22)
SEC:	1 (2x)	last at LSU (01/15/22)
MINL	JTES	
Season:	42:40	vs Texas A&M (01/22/22)
Career:	42:40	vs Texas A&Ma (01/22/22)
SEC:	42:40	vs Texas A&M (01/22/22)

Pts

240 7.5

293 9.5

230 14.4

377 10.5

1140

102

# vs LSU (SEC): Led the Hogs with a season-high 22 points (6-of-11 FG; 8-of-10 FT) while adding his third double-double of the season with 10 rebounds (season-high 7 defensive). vs Texas A&M (SEC): Had 18 points thanks to his fourth 6-of-6 outing at the line in the last six games ... Tied a career high with two blocked shots. vs Vermont (NCAA): Was impressive in his NCAA Tournament debut ... Scored six points and had five rebounds .. Played 39:53 without a turnover.

				AU	'DIES	E	'ONI	EY'S 20	21-2	2 G	AME	ST	ATS	5						
Opponent	Date	GS	Min	FG	FGA	Pct	3FG	3A Pct	I FT	FTA	Pct	0	D	Tot Avg	PF FO	A T	) Blk	Stl	Pts	Avg
MERCER	11/09/21	*	37	7	9.	778	0	1 .000	4	6	.667	5	6	11 11.0	0 0	2	10	1	18	18.0
GARDNER-WEBB	11/13/21	*	14	1	4.	250	0	0 .000	1	2	.500	2	3	5 8.0	30	1	10	0	3	10.5
NORTHERN IOWA	11/17/21	*	38	4	6.	667	1	1 1.000	4	4	1.000	0	6	6 7.3	20	0 (	) 1	1	13	11.3
vs Kansas State	11/22/21	*	27	4	8.	500	0	0 .000	5	7	.714	6	3	9 7.8	30	0 (	) ()	1	13	11.8
vs Cincinnati	11/23/21	*	37	6	9.	667	0	0 .000	7	8	.875	6	3	9 8.0	20	1	10	1	19	13.2
PENN	11/28/21	*	19	5	7.	714	1	2 .500	1	1	1.000	2	2	4 7.3	20	0	10	1	12	13.0
CENTRAL ARKANSAS	12/01/21	*	20	7	8.	875	0	0 .000	2	3	.667	0	2	2 6.6	10	3 (	) 1	1	16	13.4
LITTLE ROCK	12/04/21	*	38	6	7.5	857	1	1 1.000	5	9	.556	2	6	8 6.8	10	2	1 1	0	18	14.0
CHARLOTTE	12/07/21	*	37	1	1 1.0	000	0	0 .000	4	4	1.000	3	4	7 6.8	10	0 :	31	0	6	13.1
vs Oklahoma	12/11/21	*	35	2	4.5	500	0	0 .000	2	2	1.000	2	3	5 6.6	10	1 1	20	2	6	12.4
vs Hofstra	12/18/21	*	37	3	6.5	500	0	1 .000	3	4	.750	3	4	7 6.6	20	0	21	1	9	12.1
ELON	12/21/21		8	0	1.0	000	0	0 .000	0	0	.000	0	1	1 6.2	0 0	0 (	) 1	0	0	11.1
at Mississippi State	12/29/21		18	1	3.	333	1	1 1.000	3	4	.750	1	0	1 5.8	20	0	20	0	6	10.7
VANDERBILT	01/04/22		36	6	7.5	857	1	2 .500	7	9	.778	1	2	3 5.6	20	3	1 1	1	20	11.4
at Texas A&M	01/08/22	*	29	4	11 .:	364	0	0 .000	1	2	.500	4	2	6 5.6	4 0	0	10	0	9	11.2
MISSOURI	01/12/22	*	20	1	3.3	333	0	0 .000	0	0	.000	1	1	2 5.4	20	0 (	) ()	0	2	10.6
at LSU	01/15/22	*	39	4	8.5	500	0	1 .000	4	6	.667	2	2	4 5.3	10	0 4	1 1	1	12	10.7
SOUTH CAROLINA	01/18/22	*	33	5	12.	417	0	1 .000	3	4	.750	5	3	8 5.4	20	1	10	3	13	10.8
TEXAS A&M	01/22/22	*	42	4	8.5	500	0	0 .000	4	4	1.000	3	3	6 5.5	0 0	1	10	1	12	10.9
at Ole Miss	01/26/22	*	37	2	5.4	400	0	1 .000	3	4	.750	0	5	5 5.5	0 0	1	20	1	7	10.7
WEST VIRGINIA	01/29/22	*	39	6	8.	750	0	2 .000	7	8	.875	2	5	7 5.5	30	3	20	0	19	11.1
at Georgia	02/02/22	*	34	4	6.	667	1	1 1.000	1	1	1.000	1	0	1 5.3	30	1	20	1	10	11.0
MISSISSIPPI STATE	02/05/22	*	36	1	4.	250	0	1 .000	4	6	.667	2	2	4 5.3	20	2	) ()	2	6	10.8
AUBURN	02/08/22	*	41	5	11 .4	455	0	2 .000	4	5	.800	5	5	10 5.5	30	0 3	30	0	14	11.0
at Alabama	02/12/22	*	39	1	11.	091	0	0 .000	4	6	.667	3	4	7 5.5	30	0	20	0	6	10.8
at Missouri	02/15/22	*	6	0	0.0	000	0	0 .000	0	0	.000	0	0	0 5.3	4 0	0	10	0	0	10.3
TENNESSEE	02/19/22	*	37	1	6.	.167	0	0 .000	6	6	1.000	4	6	10 5.5	0 0	0	12	0	8	10.3
at Florida	02/22/22	*	34	3	9.	333	0	2 .000	6	6	1.000	2	2	4 5.4	10	1	20	0	12	10.3
KENTUCKY	02/26/22	*	37	2	5.4	400	0	1 .000	0	0	.000	0	2	2 5.3	20	0	12	0	4	10.1
LSU	03/02/22	*	39	6	9.	667	0	1 .000	6	6	1.000	4	0	4 5.3	20	1	10	0	18	10.4
at Tennessee	03/05/22	D	NP-Inj																	
vs LSU (SEC)	03/11/22	*	37	6	11 .	545	2	3.667	8	10	.800	3	7	10 5.4	4 0	2	10	0	22	10.7
vs Texas A&M (SEC)	03/12/22	*	39	6	9.	667	0	1 .000	6	6	1.000	1	2	3 5.3	4 0	1	22	1	18	11.0
vs Vermont (NCAA)	03/17/22	*	40	2	4.	500	1	1 1.000	1	2	.500	2	3	5 5.3	4 0	0	) 1	0	6	10.8
vs New Mexico St. (NCAA)	03/19/22	*	40	3	5.0	600	0	2 .000	1	3	.333	0	2	2 5.2	30	0	21	0	7	10.7
vs Gonzaga (NCAA)	03/24/22	*	39	4	8.5	500	0	1 .000	1	3	.333	4	3	7 5.3	20	0 (	) 2	1	9	10.7
vs Duke	03/26/22	*	31	2	7.	286	0	1 .000	0	0	.000	1	2	3 5.2	4 0	1	1 1	1	4	10.5
Totals		33	1169	125	240 .	521	9	31 .290	118	151	.781	82	106	188 5.2	75 0	28 4	5 19	22	377	10.5

*Sr.   G   6-6   205   Huntsville, Ala.   Trinity Christian (N.C.) Acad.	Univ. of Pittsburg

#### GENERAL:

TOTA

115

 Played three seasons with the Pitt Panthers ... Scored 763 points (9.78 avg.) in his three years at Pitt and averaged 5.42 rebounds (423 total) ... Had three career double-doubles

· Made 23-straight at the charity stripe during the season (snapped vs LSU in SEC quarterfinal)

AU'DIESE **Toney** 

#### 2021-22 HIGHLIGHTS:

• Mercer: Registered a double-double in the season opener with 18 pts and 11 rebs ... Made 7-of-9 shots ... Added two assists ... Had five offensive boards ... Coach Muss "he really saved us with his unselfish play"

- UNI: Scored eight of his 13 points during a 5:44 stretch in the second half.
   HOF Classic: Named Tournament MVP ... Scored 13 vs K-State and a game-high 19 vs Cincy ... Had nine rebounds in both games, including six offensive in both contests ... His final offensive board came with Arkansas clinging to a 1-point lead with 43 seconds left ... Also held Cincy's top scorer to zero points (0-of-4 shooting) ... Was 12-of-15 at the FT line (7-of-8 vs Cincy).
- UCA: Led Arkansas' second-half explosion, going 6-of-6 FG and scoring a game-best 14 (of his 16 points) in the period. • LR: Led Arkansas in both points (tied with 18) and rebounds (8) ... Was 6-of-7 from the field ... Scored 16 of his 18 in the first half.
- Vandy: Scored 20 points, his first 20-point game as a Razorback ... Drained 7-of-9 at the free throw line and had three assists, all season highs ... Scored 16 of his 20 in the second half (5-of-5 FG)... Tied for the team lead with a Plus-Minus of +10 ... Tallied 500th career rebound and 100th career assist.
- @ LSU: Had 12 points in a season-high 38:40 played ... Didn't get credit for a rebound, but his effort kept the ball
  alive on a missed JD Notae free throw that led to a Stanley Umude layup and five-point lead with 22 seconds left. • South Carolina: Scored 13 points with an SEC-best eight rebounds (five on the offensive end) ... Added a season-best
- three steals.
- @ Ole Miss: Offensive numbers were OK (7 pts, 5 rebs), but led the team with +12 (only player in double digits) as he
  was singled out for his excellent defense of Matthew Murrell.
- West Virginia: Led the team with 19 points (6-of-8 FG and 7-of-8 FT) and tied for the team lead with three assists
   ... Added seven rebounds ... Had his second-straight strong defensive performance, holding Taz Sherman to 4-of-11
   shooting ... After WVU cut a 19-point lead to five, Toney had a a 5-0 run of his own as part of an 8-0 run.
- @ Georgia: Scored 10 points, all in the first half, including his 1,000th career point at the 8:32 mark in the first half with a fast-break lavup.
- @ Miss State: Named the team's Defensive Player of the Game and was singled out by MSU head coach Ben Howland for Toney's defense on Iverson Molinar.
- Auburn: Recorded his second double-double with 14 points and 10 rebounds ... Had five offensive boards (all in the second half).
- Tennessee: Was just 1-of-6 shooting from the field, but was 6-of-6 at the line ... Added 10 rebounds (four offensive) and was +11 ... Held UT's leading scorer Santiago Vescovi to 2-of-13 FG, 1-of-9 3PT.
- @ Florida: Scored 12 points on the strength on making 6-of-6 at the line .. Up 2 with 3:18 left, cut to the basket for a layup to put the Hogs up four.

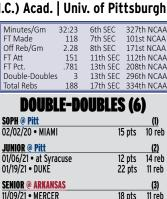
with the lone FG (a 3-pointer) coming with 2:21 left in the game ... Blocked a Grady 3-pointer with five seconds left to seal the win.

• LSU: Had his second game game vs SEC opposition with 18 points (6-of-9 FG) thanks to going 6-of-6 at the line ... Added four rebounds ... Scored four straight points late -2 FT at 1:35 and a layup at 1:13 to tie the game at 74.

 vs New Mexico State (NCAA): Coach Muss said Tonney's individual defensive effort on Aggie leading scorer Teddy Allen was as good as he has seen ... Held Allen to 12 points (scored five inside the last minute including a dunk with nine seconds left) on 5-of-16 shooting ... Capped a 9-0 run with 6:06 left on a highlight-reel dunk.
 vs Gonzaga (NCAA): Locked down Zags' point guard Andrew Nembhard (2-of-11 shooting with five turnovers) ... Sealed the win with the defensive play of the game ... Up five with 15 seconds left. Toney blocked a Nembhard layup and grabbed the rebound ... Had nine points and seven rebounds (four offensive) ... Had a dunk as time expired.

KENTUCKY		02/26/22	2 *	37	2	5	.400	0	1	.000	0	. (	J .000	0	2	25	.3	20	0		2	0	4	10.1		Ldieei.	4 (4x)		VS WdM	
LSU		03/02/22	2 *	39	6	9	.667	0	1	.000	6	6	5 1.000	4	0	4 5	.3	20	1	1	0	0	18	10.4		SEC:	3	VS S	South Ca	arolina
at Tennessee		03/05/2		NP-Inj																						BLO	CKED	SH	OTS	
vs LSU (SEC)		03/11/22		37	6	11	.545	2	3	.667	8	10	008. (	3	7	10 5	.4	40	2	1	0	0	22	10.7	1	Season:			exas A8	
vs Texas A&M (SEC)	)	03/12/22		39	6	9	.667	0	1	.000	6	6		1	2	35	.3	40	1	2	2	1	18	11.0		Career:			Texas A	
vs Vermont (NCAA)	)	03/17/22		40	2	4	.500	1	1	1.000	1	2	2 .500	2	3	55		40		0	1	0	6	10.8	1	SEC:	1 (2x)	lasi	at LSU	(01/15/
vs New Mexico St.	(NCAA)	03/19/22		40	3	5	.600	0	2	.000	1	3	3 .333	0	2		.2	30	0	2	1	0	7	10.7	<u>'</u> i	MIN	UTES			
vs Gonzaga (NCAA)	)	03/24/22		39	4	8	.500	0	1	.000	1	3	3 .333	4	3	75		20	0	0	2	1	9	10.7		Season:		VS T	Texas A&	SM (01/2
vs Duke		03/26/22		31	2	7	.286	0	1	.000	0	(		1	2		.2	4 0		1	1	1	4	10.5		Career:			Texas A8	
Totals			33	1169	125	240	.521	9	31	.290	118	15	1.781	82	106	188 5	.2	<u>75 0</u>	28	45	19	22	377	10.5		SEC:	42:40	VS	Texas A8	GM (01/2
										AU	DIE	SE	TON	EY (		REER	ST		5116	S										
Year	GP	GS	Min	Avc		FG	FGA	Pc	t i	3FG	3FG	A	Pct	F	T	FTA	P	Pct	0ff	De	ef	Tot	Av	q	PF	F0	Ast	T0	Blk	Stl
2018-19 (PITT)	32	28	809	25.3	3	80	222	.36	0	17	69		.246	6	3	95	.6	63	62	11	7	179	5.	6	62	1	15	34	4	22
2019-20 (PITT)	31	25	934	30.		107	232	.46	51	22	67		.328	5	7	87	.6!	55	63	8	6	149	4.	8	60	2	36	35	3	38
2020-21 (PITT)	16	16	559	34.9		77	166	.46	4	18	53		.340	5	B	87	.6	67	37	5	8	95	5.	9	33	0	37	38	2	20
2021-22 (ARK)	36	33	1169	32.5	5	125	240	.52	21	9	31		.290	11	B	151	.7	781	82	10	6	188	5.	2	75	0	28	45	19	22

102 3471 30.2 389 860 452 66 220 300 296 420 705 244 367 611 5.3 230 3 116 152 28



18 pts

11 reh

02/08/22 • AUBURN 03/11/22 • vs LSU (SEC)	14 pts 22 pts	10 reb
<ul> <li>Led his team/ARK in Pts:</li> <li>Led his team/ARK in Reb:</li> <li>Led his team/ARK Assists</li> <li>CAREER: Double-figure Rd 20-pt gms: Gms with a 3PT Gms with a 3PT Gms with 3 + Ass Gms with 5+ Rel</li> </ul>	: ts: ebs: FG:4 eals: sists:	.24 / 3 4 / 1 51 / 16 8 / 4 8 / 2 8 / 2 8 / 2 8 / 3 

# CHRIS LYKES Gr.Sr. | G | 5-7 | 160 | Mitchellville, Md. | Gonzaga College (D.C.) HS | Univ. of Miami



## @IAm\_Lykesdat @IAm\_lykesdat

#### GENERAL

#### Made the Department's Honor Roll (3.0-3.49 GPA) for Fall 2021

- Spent four seasons with the Miami Hurricanes but only played two games his senior year (2020-21) after injuring his ankle on Dec. 4 ... Graduated from Miami (Spring, '21 sport administration/marketing) ... Pursuing a second undergraduate degree at Arkansas in arts and sciences... Preseason 1st team All-ACC prior to 2020-21 season ... 2020 All-ACC HM ... 2019 and 2018 ACC All-Academic Team ... Led the team – and ranked among the ACC top 10 – in scoring in both 2019-20 and 2018-19.
- INSIDE THE FINAL 3 MINUTES (AND OT), WAS 46-OF-49 (93.8%) AT THE FREE THROW LINE ... Was the first Razorback since Joe Kleine in 1983-84 to have multiple games in a season shooting 10-10 or better at the free throw line (12-12 vs Elon and 10-10 vs. Kansas State).
- Made 21 Straight at the line spanning five games (Hofstra-Vandy) before missing his final attempt vs Vandy. Made 19 straight (made his last FT vs A&M; 4-4 vs WVU; 4-4 vs AUB, 6-6 vs UT; 4-4 at UT) Was 13-of-13 at the line in the NCAA Tournament ... CLOSED THE SEASON MAKING 39 OF HIS FINAL 41 FT

#### 2021-22 HIGHLIGHTS:

- Mercer: Scored 16 off the bench thanks to making 7-of-8 FT ... 10 of his points came during Arkansas' decisive 18-3 un to turn a 54-53 deficit into a 71-57 lead.
- UNI: Led the team with 26 points ... CLICK TO WATCH: his acrobatic layup that was the top play on ESPN's
- SportsCenter ... Scored 12 straight points on his own, including a 7-0 Razorback run, in the first half ... Arkansas was down 3 (75-72 with 4:25 left) before Lykes ignited a 21-5 run with nine points including 6-of-6 FT —over the final
- 4:10 to secure the win.
   4:10 to secure the win.
   4:10 to secure the win.
   4:10 to secure the win.
   4:10 to secure the win. K-State and 4-of-4 inside the final 21 seconds vs Cincinnati ... Scored 14 vs KSU and 15 vs Cincy ... Only made one 3-pointer, but it came with Arkansas down 4 with 5:49 to play. UCA: Posted season-highs with five assists and two steals.

- Uk: Tied season-high with two steals... Was 6-of-7 at the line, including 4-of-4 inside the final 2:33 to seal the win.
  Charlotte: Played his best defensive game according to Coach Muss ... Added 13 points and three assists.
  Hofstra: Scored 19, making a season-high 4-of-9 3-pointers, and was 5-of-5 at the line ... Added a season-high three steals
  Elon: In his first start of the season ... Led the team with 21 points on 4-of-8 FG (1-4 3PT) ... Was 12-of-12 at the free throw line.
  Vandy: Only had 1 point, 1 steal and 3 rebounds in 10:27 played ... However, the point, steal and two boards came inside the final 20 seconds to give Arkansas a chance to tie/win Also, in 10:27 minutes played, tied for the team lead in Plus-Minus at +10.
- Missouri: Recorded his 11th career blocked shot and first as a Razorback, which made SEC Now's Patric (Young's) Poster segment • Texas A&M: Only had two assists, but both came in overtime and both baskets put the Hogs up three ... Also drew a charge and snapped am 0-for-9 dry spell from 3-point range
- (5-game stretch).
- @ Georgia: Was praised by Coach Musselman for his preparation and responded accordingly ... Only had nine assists and one steal in the first eight SEC games then, in game nine, dished out season-highs of seven assists and had four steals • Miss State: Followed that with another outstanding performance at both ends ... Had 10 points and did not get score on the defensive end ... Drained two 3-pointers, including one with 25 seconds left to give Arkansas a 7-point lead and secure the win.
- Auburn: Was 4-of-4 at the free throw line and scored six points ... Sank two FT with 27 seconds left to put the Hogs up five Tennessee: Was 6-of-6 at the line and tied for the team lead with two assists ... Was 4-of-4 at the line inside the final 58 seconds
- @ Tennessee: Led the Hogs at +10 in a four-point loss, including +18 in the second half ... Scored 15 points -10 in the second half (3-5 G; 2-3 3PT) ... Dow 19, scored 8 in a 12-4 run, including back-to-back 3-pointers to make it an 11-point game with 5:09 left.
- vs LSU (SEC): had 18 points off the bench, making 5-of-9 from the field and 7-of-8 at the line ... Added three steals ... Scored 6 straight to end the first half (4 free throws and a
- jumper at the buzzer after a steal). vs New Mexico State (NCAA): Scored seven points — all at the free throw line and all inside the final 5:30 — on 7-of-7 shooting ... Was fouled shooting a 3 and made all 3 FT to put the Hogs up eight ... Made a pair at the line with 10 seconds left for a 4-point lead ... Sealed the win with two free throws with two seconds left • vs Gonzaga(NCAA): Only scored two points — 2 free throws with 15 seconds left to put the Hogs up five.

					CHR		VKE	ST :	2021	-22 6	AME S		6							
Opponent	Date	GS	Min	FG		Pct	⊤ 3FG	3A	Pct		FTA Pct	ı 0		Tot Avg	PF FO		TO B	k Stl	1 Pts	Avq
MERCER	11/09/21		26	4	7	.571	1		1.000	7	8 .875	Ŏ	2	2 2.0	1 0	1		0 0	16	16.0
GARDNER-WEBB	11/13/21		16	2	5	.400	1	2	.500	Ó	2 .000	Ō	Ō	0 1.0	10	0		0 0	5	10.5
ORTHERN IOWA	11/17/21		31	8	16	.500	4	7	.571	6	7 .857	0	1	1 1.0	0 0	2		0 1	26	15.7
rs Kansas State	11/22/21		28	2	7	.286	Ö	3		10	10 1.000	Ō	3	3 1.5	2 0	2		0 0	14	15.3
rs Cincinnati	11/23/21		31	3	12	.250	1	4	.250	8	10 .800	1	Ő	1 1.4	3 0	3		0 0	15	15.2
ENN	11/28/21		17	Ő	7	.000	Ö	2	.000	Ő	0 .000	1	Ő	1 1.3	1 0	1		0 1	0	12.7
ENTRAL ARKANSAS	12/01/21		21	3	7	.429	Ŏ	4	.000	3	4 .750	i o	ŏ	0 1.1	10	5		0 2	9	12.1
ITTLE ROCK	12/04/21		27	3	8		2	4	.500	6	7 .857	1	2	3 1.4	3 0	1	-	0 2	14	12.4
HARLOTTE	12/07/21		29	5	8	.625	1	2	.500	2	3 .667	0	2	2 1.4	0 0	3		0 1	13	12.4
s Oklahoma	12/11/21		30	2	8	.250	Ö	3	.000	2	2 1.000	Ö	1	1 1.4	3 0	2	•	0 1	6	11.8
s Hofstra	12/18/21		25	5	11	.455	4	9	.444	5	5 1.000	Ö	0	0 1.3	51	0		0 3	19	12.5
LON	12/21/21	*	26	4	8	.500	1	4	.250	12	12 1.000	Ö	2	2 1.3	0 0	1		0 1	21	13.2
t Mississippi State	12/29/21	*	24	3	9	.333	1	4	.250	3	3 1.000	ŏ	0	0 1.2	20	2		0 1	10	12.9
ANDERBILT	01/04/22		11	0	3		0	1	.000	1	2 .500	2	1	3 1.4	2 0	1		0 1	10	12.1
t Texas A&M	01/04/22		10	0	3	.000	0	2	.000	1	2 .500	0	0	0 1.3	20	2		0 0	1	11.3
ISSOURI	01/12/22		21	4	7	.000	0	2		0	0.000	0	0	0 1.3	3 0	2	1	1 0	8	11.1
t LSU	01/12/22			-	11	.182	-		.000	-		-	1	1 1.2					-	
DUTH CAROLINA			21	2	2	.000	0	3		2	2 1.000	0	-	1 1.2	40	0		<u>00</u>	6	10.8
EXAS A&M	01/18/22 01/22/22		12	1	3		0		.000 1.000	3	<u>2 1.000</u> 6 .500	0	-	1 1.2		2			2	10.3 10.1
			11	•	-		1			-		-			10		-		-	
t Ole Miss	01/26/22			0	0	.000	0	0	.000	0	0 .000	0	0	0 1.1	0 0	0		00	0	9.6
EST VIRGINIA	01/29/22		8	1	2	.500	0	0	.000	4	4 1.000	0	2	2 1.1	20	0		00	6	9.4
t Georgia	02/02/22		18	4	8	.500	1	4	.250	0	0 .000	1	0	1 1.1	0 0	7		0 4	9	9.4
ISSISSIPPI STATE	02/05/22		20	4	8	.500	2	3	.667	0	0 .000	0	2	2 1.2	20	2		0 2	10	9.4
UBURN	02/08/22		17	1	7	.143	0	3	.000	4	4 1.000	0	4	4 1.3	10	2		00	6	9.3
t Alabama	02/12/22		18	1	8	.125	0	1	.000	0	0 .000	1	0	1 1.3	20	3	<u> </u>	02	2	9.0
t Missouri	02/15/22		9	0	2	.000	0	0	.000	0	0 .000	0	1	1 1.3	10	1		0 1	0	8.7
ENNESSEE	02/19/22		18	1	6	.167	0	3	.000	6	6 1.000	0	1	1 1.3	30	2		02	8	8.6
t Florida	02/22/22		9	1	2	.500	1		1.000	0	0 .000	0	0	0 1.2	30	1	•	0 1	3	8.4
ENTUCKY	02/26/22		6	0	0	.000	0	0	.000	0	0 .000	0	0	0 1.2	20	1		00	0	8.1
SU	03/02/22		3	0	1	.000	0	1	.000	0	0 .000	0		1 1.2	00	0		00	0	7.9
t Tennessee	03/05/22		25	4	7	.571	3	5	.600	4	4 1.000	0	0	0 1.1	51	3		03	15	8.1
s LSU (SEC)	03/11/22		29	5	9	.556	1	4	.250	7	8.875	0	1	1 1.1	40	2		03	18	8.4
s Texas A&M (SEC)	03/12/22		18	0	4	.000	0	2	.000	1	2 .500	0	0	0 1.1	20	1	-	0 1	1	8.2
s Vermont (NCAA)	03/17/22		6	0	3	.000	0	2	.000	2	2 1.000	0	0	0 1.1	10	0	-	00	2	8.0
<u>s New Mexico St. (NCAA)</u>			9	0	1	.000	0	0	.000	7	7 1.000	0	0	0 1.0	00	0	1	<u>0 0</u>	7	8.0
s Gonzaga (NCAA)	03/24/22		4	0	0	.000	0	0	.000	2	2 1.000	0	0	0 1.0	10	0		00	2	7.8
s Duke	03/26/22		8	0	2	.000	0	1	.000	2	2 1.000	0	1	1 1.0	10	1		00	2	7.6
iotals 🛛		2	643	73	212	.344	25	89	.281	112	128 .875	7	30	37 1.0	65 2	56	38	1 33	283	7.6
										HRIS				ER STA		106				
	00				50	504		1												
Year GP	GS	Min	Ava		FG	FGA	Pr	ei di la	3FG	3FG/	A Pct		T	FTA	Pct	Off	Def	Tot	Av	

2017-18 (MIA)       32       10       690       21.6       100       249       .402       48       139       .345       59       82       .720       3       36       39       1.2       70       0       75       58       1       25       3         2018-19 (MIA)       32       32       1082       33.8       171       421       .406       61       192       .318       114       146       .781       14       72       86       2.7       72       0       103       93       1       43       9         2019-20 (MIA)       26       24       780       30.0       140       324       .432       51       134       .381       70       86       .814       10       45       55       2.1       68       1       62       54       7       28       42         2020-21 (MIA)*       2       2       57       28.5       8       22       .364       5       11       .455       10       11       .909       0       8       8       4.0       4       111       3       1       4																									
Year	GP	GS	Min	Avg	FG	FGA	Pct	3FG	3FGA	Pct	FT	FTA	Pct	Off	Def	Tot	Avg	PF	F0	Ast	T0	Blk	Stl	Pts	Avg
2017-18 (MIA)	32	10	690	21.6	100	249	.402	48	139	.345	59	82	.720	3	36	39	1.2	70	0	75	58	1	25	307	9.6
2018-19 (MIA)	32	32	1082	33.8	171	421	.406	61	192	.318	114	146	.781	14	72	86	2.7	72	0	103	93	1	43	517	16.2
2019-20 (MIA)	26	24	780	30.0	140	324	.432	51	134	.381	70	86	.814	10	45	55		68	1	62	54	7	28	401	15.4
2020-21 (MIA)*	2	2	57	28.5	8	22	.364	5	11	.455	10	11	.909	0	8	8	4.0	4	0	11	3	1	4	31	15.5
2021-22 (ARK)	37	2	643	17.4	73	212	.344	25	89	.281	112	128	.875	7	30	37	1.0	65	2	56	38	1	33	283	7.6
ΤΟΤΔΙ	129	70	3252	25.2	492	1228	401	190	565	336	365	453	806	34	191	225	17	279	3	307	246	11	133	1539	11 9

FT Pct. .875 2nd SEC 34th NCAA FT Made 9th SEC 129th NCAA 112 FT Att 14th SEC 221st NCAA 128 • Led his tm/ARK in Pts:..... Led his tm/ARK in Assists:...... • Led his tm/ARK Pts•Asts Same Gm: 31 30 / 3 . 11 / 0 • CAREER: Double-figure Pts: ...... Double-figure Assists: . 78/ 12 .0/0 20-pt gms:. 18 / 2 Gms with a 3PT FG:... Gms with 3+ 3PT FG: 89 15 24 Gms with 3+ Steals: . 10 / 2 Gms with 3+ Assists. 45 / 4 Gms with 5+ Assists:... . 19 / 2

6		
No.	-	-
6	1	
1	×./	12/
	PER	SONAL BESTS
POIN Season: Career: SEC:	26 28 (2x) 10	vs UNI (11/17/21) <b>last at Illinois (12/02/19)</b> at Mississippi State (12/29/21)
FG M		
eason: Career: SEC:	8 11 3	vs UNI (11/17/21) <b>at Illinois (12/02/19)</b> at Mississippi State (12/29/21)
	TTEM	
eason: Career: SEC:	16 23	vs UNI (11/17/21) at North Carolina (02/09/19)
	9	at Mississippi State (12/29/21)
<b>3-PT</b> Season: <b>Career:</b>	<b>FG M</b> 4 (2x) 6 (2x)	ADE last vs Hofstra (12/18/21) vs Florida State (01/18/20)
Career: SEC:	1 (3x)	last at Georgia (02/02/22)
<b>B-PT</b> Season:	<b>FG A</b>	vs Hofstra (12/18/21)
areer:	<b>11 (2x)</b> 4	vs Clemson (03/11/20) at Mississippi State (12/29/21)
FT M	ADE	
Geason: Career: GEC:	12 14 4	vs Elon (12/21/21) vs Wake Forest (01/12/19) vs Auburn (02/08/22)
FT A		PTED
Geason: Career: SEC:	12 14 6	vs Elon (12/21/21) vs Wake Forest (01/12/19) vs Texas A&M (01/22/22))
	UNDS	<b>i</b>
Season: Career: SEC:	3 (4x) 6 3	last vs Vanderbilt (01/04/22) vs Loyola-Chicago (03/15/18) vs Vanderbilt (01/04/22)
ASSI	-	
Geason: Career: SEC:	7 9 7	at Georgia (02/02/22) at Virginia Tech (03/08/19) at Georgia (02/02/22)
STEA	LS	
eason:	4	at Georgia (02/02/22)
Career: SEC:	5 4	vs Temple (12/17/19) at Georgia (02/02/22)
	·	SHOTS
Season:	1	vs Missouri (01/12/22) vs Florida State (01/18/20)
Career: SEC:	<b>2</b>	vs Missouri (01/12/22)
MINU		
Geason: Career: SEC:	31:13 40:55 23:56	vs Cincinnati (11/23/21) vs Florida State (01/18/20) at Mississippi State (12/29/21)
	20.00	

# CHANCE MOORE Fr. | G | 6-5 | 195 | Brookhaven, Ga. | McEachern HS

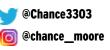
#### GENERAL: • Made the Department's Honor Roll (3.0-3.49 GPA) for Fall 2021

A four-star recruit ... Rated 84th nationally by ESPN and 93rd by 247Sports Composite ... Averaged 19 pts and 9 rebounds his senior season

#### 2021-22 HIGHLIGHTS:

• Mizzou: Scored his first career points and added two rebounds.

• @ Georgia: Made his first career 3-pointer and added a rebound in 1:26 action.





										1-22															RSONAL BESTS
MERCER 11/09/21 DNP Seaso Gardner-Webb 11/13/21 2 0 0 .000 0 0 .000 0 0 0 0 0 0 0 0 0 0															POI										
																							Season		at Georgia (02/02/22)
				0	0	.000	0	0.	.000	0	0	.000	0	0	0 0.0	20	0	0	0	0	0	0.0	SEC:	3	at Georgia (02/02/22)
NORTHERN IOWA	11/17/21		DNP																				FG I	MADE	
vs Kansas State	11/22/21		DNP																				Season		last at Georgia (02/02/22)
vs Cincinnati	11/23/21		DNP																				SEC:	1 (2x)	last at Georgia (02/02/22)
vs Penn	11/28/21		DNP																				EG /		IPTED
CENTRAL ARKANSAS	12/01/21		2	0	1	.000	0	0.	.000	0	0	.000	0	0	0 0.0	0 0	0	0	0	0	0	0.0	Season		at Georgia (02/02/22)
LITTLE ROCK	12/04/21		DNP																				SEC:	2	at Georgia (02/02/22)
CHARLOTTE	12/07/21		DNP																						
vs Oklahoma	12/11/21		DNP																						FG MADE
vs Hofstra	12/18/21		DNP																				Season SEC:		at Georgia (02/02/22)
ELON	12/21/21		DNP																						at Georgia (02/02/22)
at Mississippi State	12/29/21	DNP-II																							TTEMPTS
VANDERBILT	01/04/22		DNP																				Season	: 2	at Georgia (02/02/22)
at Texas A&M	01/08/22		DNP																				SEC:	2	at Georgia (02/02/22)
MISSOURI	01/12/22		3	1	11	.000	0	0.	.000	0	0	.000	0	2	2 0.7	0 0	0	0	0	0	2	0.7	FT P	ADE	
at LSU	01/15/22		DNP																				Season		
SOUTH CAROLINA	01/18/22	DNP-III																					SEC:		
TEXAS A&M	01/22/22		DNP																				ET /	TTEN	IPTED
WEST VIRGINIA	01/29/22		DNP																				Season		IFIED
at Georgia	02/02/22		1	1	2	.500	1	2.	.500	0	0	.000	1	0	1 0.8	0 0	0	0	0	0	3	1.3	SEC:		
MISSISSIPPI STATE	02/05/22		DNP																						-
AUBURN	02/08/22		DNP																					OUND	
at Alabama	02/12/22		DNP																				Season		vs Missouri (01/12/22)
at Missouri	02/15/22		DNP																				SEC:	2	Missouri (01/12/22)
TENNESSEE	02/19/22		DNP																				ASS	ISTS	
at Florida	02/22/22		DNP																				Season		
KENTUCKY	02/26/22		DNP																				SEC:		
LSU	03/02/22		DNP																				STE	ALS	
at Tennessee	03/05/22		DNP																				Season		
vs LSU (SEC)	03/11/22		DNP																				SEC:		
vs Texas A&M (SEC)	03/12/22		DNP																					CKED	SHOTS
vs Vermont (NCAA)	03/17/22		DNP																				Season		38413
vs New Mexico St. (NCAA			0	0	0	.000	0	0.	.000	0	0	.000	0	0	0 0.6	0 0	0	0	0	0	0	1.0	Career:		
vs Gonzaga (NCAA)	03/24/22		DNP																						
vs Duke (NCAA)	03/26/22		DNP																					UTES	N: : (01/10/00)
Totals		0	8	2	4.	.500	1	2.	500	0	0	.000	1	2	3 0.6	20	0	0	0	0	5	1.0	Season		vs Missouri (01/12/22)
																							SEC:	2:35	vs Missouri (01/12/22)

 CHANCE MOORE CAREER STATISTICS

 Year
 GP
 GS
 Min
 Avg
 FG
 FGA
 Pct
 3FG
 3FGA
 Pct
 FT
 FTA
 Pct
 Off
 Def
 Tot
 Avg
 PF
 FO
 Ast
 TO
 Blk
 Stl
 Pts
 Avg

 2021-22
 5
 0
 8
 1.6
 2
 4
 .500
 1
 2
 .000
 1
 2
 3
 0.6
 2
 0
 0
 0
 5
 1.0

# 4

# JAXSON **ROBINSON** \*So. | G | 6-6 | 185 | Ada, Okla. | Ada HS | Texas A&M

#### GENERAL:

#### • Made the Department's Honor Roll (3.0-3.49 GPA) for Fall 2021

 Played one season (2020-21) at Texas A&M ... Was a four-star prospect by 247Sports, ESPN and Rivals ... Ranked 62nd
nationally and 16th at his position by 247Sports ... Previously was a top 50 recruit of 2021 class but reclassified to the 2020 signing class.

#### 2021-22 HIGHLIGHTS:

- GWU: Tied career highs with six points and making two 3-pointers .. Recorded his second career blocked shot.
- UCA: Played a then season-high15:15 and scored a career-high seven points (3-6 FG / 1-3 3PT).
   LR: Played a season-high15:27 ... Scored 5 points and added a career-high two assists while recording his fourth , career steal.
- Hofstra: Pumped in a then career-high nine points all inside the final 1:02 on making a then career-high 3-of-4 shooting from 3-point range.
- Elon: Earned his first start as a Razorback and responded by scoring a career-high 14 points ... Made his first three
- 3's to tie a career high- and was a career-best 3-of-3 at the free throw line. @ Miss State: Tied his career-high with seven rebounds, tying for the team lead and played a career-high 31:42.
- Vandy: Dished out a career-high three assists.

GP GS

16

30

4

4

8

Year

TOTAL

2020-21 (ТХАМ) 14

2021-22 (ARK)

Min

137

163

300

Avg

9.7

10.2

10.0

FG FGA

11 31

19

30 81 .370

50 .380

Pct

.355

3FG

8 28 .268

14

22

3FGA

43

71

Pct

.326

310

FT FTA

0

3

3

1

3

4

.750

9 26 35 1.2

• Led his team/ARK in Pts:	
• Led his team/ARK in Rebs:	
CAREER: Double-figure Pts:	
20-pt gms:	
Gms with a 3PT FG:	
Gms with 3+ 3PT FG:	.2 / 2
Gms with 3+ Steals:	0/0
Gms with 3+ Assists	1/1
Gms with 3+ Rebs	.3 / 2



#### 0 @j4sonn

Will be granted an extra year of eligibility due to COVID-19 in 2020-21



												PER	S	NAL	. BES	rs	
										POIN		5					
										eason:				lon (12)			
										areer: EC:	14 6 (4	1x)			2/21/21) ss State	(12/29/2	1)
									-	G N		· ·	103	at Mi	JJ JLUIC	(16) 6 / 6	
										eason:		JE	ve	lon (12	/21/21)		
										areer:					2/21/21)		
										EC:	2 (5	5x)				(12/29/2	1)
										G A	TT	FM					
										eason:					n (12/21/2	1)	
									C	areer:			last	vs Elo	n (12/21		
vg	PF	FO	A	10	Blk	Stl	Pts	Avg	. <u>S</u>	EC:	6		at L	SU (12/	29/20)		
1.0	1	0	0	0	1	0	6	6.0	3	3-P1	r FC	GΜ	AD	)E			
1.0		U	U	U		U	0	0.0	- 2	eason:				lon (12			
										areer:					2/21/21)	40 100 10	
										EC:	2 (4	<u> </u>		t at Mi	ss State	(12/29/2	(1)
).5	0	0	0	0	0	0	0	3.0		3-P1							0.000
D.7	1	0	0	0	0	0	7	4.3	S	eason:			last	at Mis	sissippi S	tate (12/2	9/21)
1.3	1	0	2	0	0	1	5	4.5		areer: EC:	7 (2 7 (2					(12/29/2 (12/29/2	
1.0	0	0	0	0	0	0	2	4.0	-			- · · ·	103	aumi	ss state	(12/2)/2	.1/
10	•	•	1	•	0		9	4.0		eason:			ve I	lon (12	/21/21)		
).8 1.1	0	0	1	0	0	0		4.8		areer:					2/21/21)		
1.1 1.9	3	0	1	2	0	0	14 6	<u>6.1</u> 6.1		EC:	-		131				
2.0	3	0	3	1	1	0	3	5.8	. –	T A		EM	DT	FD			
1.9	0	0	Ő	1	1	ŏ	Ő	5.2		eason:				lon (12	/21/21)		
1.7	Ŏ	Õ	Ő	Ö	0	Ŏ	Ŏ	4.7		areer:			VS	Elon (1)	2/21/21)		
										EC:	1		VS	enness	ee (01/09	9/21)	
									F	REB	oui	ND	5				
1.7	0	0	0	0	0	0	0	4.3	S	eason:	7		at N			(12/29/21)	
										areer:						(12/29/2	
1 6	1	0	0	0	0	0	0	4.0		EC:	7 (2	2X)	las	t at Mi	ss State	(12/29/2	:1)
1.5		U	U	U	U	U	U	4.0		<b>\SS</b>		S					
										eason:			VS	anderb	oilt (01/04	(22)	
										areer: EC:	3				b <b>ilt (01/0</b> bilt (01/		
1.4	0	0	0	0	0	0	0	3.7	-		<u> </u>		42	ranuel		∪+ <i> </i> <u>L</u> L)	
										STE/ eason:			ve l	ittle De	ock (12/04	1/21)	
										areer:		<b>x</b> )				(12/04/2	1)
		_								EC:	1 (2)				Miss (01/		"
1.2	•	•		0	0		2	27	-					OTS		.,=.,	
1.3	0	0	0	0	0	0	3	3.7		eason:					, bilt (01/04	1/22)	
1.3	0	0	0	0	0	0	0	3.4	C	areer:			VS	/anderl	bilt (01/0	4/22)	
i.J	U U	U	U	U	U	U	U	J.4		EC:	3				bilt (01/		
									N	AIN	UTE	S					
										eason:	31:4	2				(12/29/21)	
										areer:			at I	Aississ	ippi Stat	te (12/29	/21)
1.3	11	0	7	6	4	1	55	3.4	S	EC:	31:4	42	at I	lississ	ippi Sta	te (12/29	/21)
												_					
11	_	Ш	STI	-													
	Pct		0ff	De	ef	Tot	Av	g	PF	F0	As	t	T0	Blk	Stl	Pts	Avç
	000		4		11	15	1.	.1	10	0	4	4	5	1	3	30	2.
1.0	000		5	1	5	20	1.	3	11	0	7	7	6	4	1	55	3.4
	750		0		6	25	1		21	0	1		11	5		05	2.0

11 11 5

4

0

21

85

2.8

Opponent	Date	GS	Min	FG	FGA	Pct	3FG	3A	Pct	FT	FTA	Pct	0	D	Tot	Avg	PF	F0	A	TO	Blk	Stl	Pts	Avg	SEC:
MERCER	11/09/21		DNP																						
GARDNER-WEBB	11/13/21		11	2	7	.286	2	7	.286	0	0.	.000	1	0	1	1.0	1	0	0	0	1	0	6	6.0	3-PT
NORTHERN IOWA	11/17/21		DNP																						Season: Career:
vs Kansas State	11/22/21		DNP																						SEC:
vs Cincinnati	11/23/21		DNP																						
PENN	11/28/21		0+	0	0	.000	0	0	.000	0	0.	.000	0	0	0	0.5	0	0	0	0	0	0	0	3.0	_3-PT
CENTRAL ARKANSAS	12/01/21		16	3	6	.500	1	3	.333	0	0.	.000	1	0	1	0.7	1	0	0	0	0	0	7	4.3	Season:
LITTLE ROCK	12/04/21		15	2	6	.333	1	5	.200	0	0.	.000	0	3	3	1.3	1	0	2	0	0	1	5	4.5	Career:
CHARLOTTE	12/07/21		5	1	2	.500	0	1	.000	0	0.	.000	0	0	0	1.0	0	0	0	0	0	0	2	4.0	SEC:
vs Oklahoma	12/11/21		DNP																						FT M
vs Hofstra	12/18/21		7	3	4	.750	3	4	.750	0	0.	.000	0	0	0	0.8	0	0	1	0	0	0	9	4.8	Season:
ELON	12/21/21	*	20	4	7	.571	3	6	.500	3	3 1	1.000	1	2	3	1.1	1	0	0	2	1	0	14	6.1	Career:
at Mississippi State	12/29/21	*	31	2	7	.286	2	7	.286	0	0.	.000	1	6	7	1.9	3	0	1	2	0	0	6	6.1	SEC:
VANDERBILT	01/04/22	*	31	1	5	.200	1	5	.200	0	0.	.000	0	3	3	2.0	3	0	3	1	1	0	3	5.8	FT A
at Texas A&M	01/08/22	*	9	0	2	.000	0	1	.000	0	0.	.000	1	0	1	1.9	0	0	0	1	1	0	0	5.2	Season:
MISSOURI	01/12/22		5	0	1	.000	0	1	.000	0	0.	.000	0	0	0	1.7	0	0	0	0	0	0	0	4.7	Career:
at LSU	01/15/22		DNP											-		-					-				SEC:
TEXAS A&M	01/22/22		DNP																						REBO
SOUTH CAROLINA	01/18/22		4	0	0	.000	0	0	.000	0	0.	.000	0	1	1	1.7	0	0	0	0	0	0	0	4.3	Season:
at Ole Miss	01/26/22		DNP																						Career:
WEST VIRGINIA	01/29/22		DNP																						SEC:
at Georgia	02/02/22		3	0	1	.000	0	1	.000	0	0.	.000	0	0	0	1.5	1	0	0	0	0	0	0	4.0	ASS
MISSISSIPPI STATE	02/05/22		DNP											-				-			-	-			Season:
AUBURN	02/08/22		DNP																						Career:
at Alabama	02/12/22		DNP																						SEC:
at Missouri	02/15/22		1	0	0	.000	0	0	.000	0	0.	.000	0	0	0	1.4	0	0	0	0	0	0	0	3.7	
TENNESSEE	02/19/22		DNP		-			-						-				-		-	-	-	-		STE/
at Florida	02/22/22		DNP																						Season:
KENTUCKY	02/26/22		DNP																						Career: SEC:
LSU	03/02/22		DNP																						
at Tennessee	03/05/22		3	1	2	.500	1	2	.500	0	0.	.000	0	0	0	1.3	0	0	0	0	0	0	3	3.7	BLOC
vs LSU (SEC)	03/11/22		DNP																			-			Season:
vs Texas A&M (SE)	03/12/22		2	0	0	.000	0	0	.000	0	0.	.000	0	0	0	1.3	0	0	0	0	0	0	0	3.4	Career:
vs Vermont (NCAA)	03/17/22		DNP												-										SEC:
vs New Mexico St. (NCAA)	03/19/22		DNP																						MINU
vs Gonzaga (NCAA)	03/24/22		DNP																						Season:
vs Duke (NCAA)	03/26/22		DNP																	-	-				Career:
Totals		4	163	19	50	.380	14	43	.326	3	31	.000	5	15	20	1.3	11	0	7	6	4	1	55	3.4	SEC:
									JAX	SON	ROE	BINS	<b>JON</b>	CA	RE	ER.	STA	ΠĒ		S					

**JAXSON ROBINSON'S 2021-22 GAME STATS** 

# KAMANI **JOHNSON** R-Jr. | F | 6-7 | 235 | Brooklyn, N.Y. | Holy Spirit (Ga.) Prep School | Little Rock

#### GENERAL:

• Played two seasons at Little Rock ... Sat out 2020-21 att Arkansas per NCAA transfer rules ... Signed with Arkansas on Oct. 26, 2020, and joined the team on Dec. 19, 2020 ... Third team All-Sun Belt selection at Little Rock ... His 144 free throws made in 2019-20 ranked sixth in UALR history for a single season ... In the NCAA, ranked 26th in free throw attempts with a Sun Belt-best 198 and ranked 49th nationally in free throws made (144).

#### 2021-22 HIGHLIGHTS

- GWU: Had six rebounds in eight minutes.
- Cincy: Turned in four solid minutes in the first half with two rebounds and a blocked shot.
- Elon: Led the team with a season-high seven rebounds ... Blocked a career-high three shots ... Attempted 13 free throws in just 16:32 minutes played ... Scored a season-high 15 points, his best as a Razorback ... Became the fourth Razorback player since 1996-97 to get 15+ points, 7+ rebounds and 3+ blocks off the bench, along with Connor Va-nover, Daniel Gafford (2x) and Darian Townes (2x) (HogStats).
- @ A&M: Had his best overall game as a Razorback and provided a spark as the Hogs trimmed a 17-point deficit to a minute to play ... Led the team with a Plus-Minus of 7 in 18:30 played ... Grabbed eight rebounds - four offensive and four defensive — and made 5-of-6 at the line ... Added an assist, steal and blocked shot while taking his first charge of the season.
- Mizzou: Earned his first start as a Razorback and played well in his 8:45 before leaving the game with an ankle injury
  ... In his short time, was 2-of-3 from the field with four rebounds and carried a +18.
- @ Ole Miss: Was productive in his seven minutes with three rebounds, including an offensive tip-in, and a blocked shot.
- @ Georgia: Helped Arkansas take control of the game with Jaylin Williams out with foul trouble in the first half ... Was 2-of-2 from the field with four rebounds, an assist and drew a charge as Arkansas went from down one (36-35) to up five.
- Miss State: Once again, played valuable minutes when Jaylin Williams was battling foul trouble ... Had seven points with six rebounds (four offensive) and two assists.
- @ Alabama: Grabbed four rebounds (all offensive)
- Kertucky: Only played 7:51, but had some big plays in his short time ... First, down one with 8:24 left, Kentucky got a rebound but Johnson stole the ball and found Stanley Umude for a 3-pointer ... Later, down one again with 7:14 left, Johnson got an offensive rebound that led to another Umude triple
- LSU: Only had one rebound but it was one of the biggest plays of the game ... Grabbed an offensive board with 46 seconds left and was fouled ... Made 1-of-2 free throws to get the Hogs to within one (76-75).
- @ Tennessee: Led the team and tied his season and SEC highs with eight rebounds, including five offensive ... Also drew eight fouls (in 24:25 played) and was 4-of-8 at the free throw line ... Added two steals ... Overall, had a season-high eight defensive ball touches.

		_										_		_										MPTED
								<b>'S 2</b> (														Season:		vs Mississippi State (02/05/
Opponent	Date	GS Min	FG			3FG	3A			FTA	Pct	0	D	Tot Ave			A 1	TO BI		Pts	Avg	Career:	13	at Memphis (11/20/19)
MERCER	11/09/21	1	0		.000	0	0	.000	0	0	.000	1	0	1 1.0			1	1	<u>0 0</u>	0	0.0	SEC:	5	vs Mississippi State (02/05/
GARDNER-WEBB	11/13/21	8	1	11	.000	0	0	.000	3	5	.600	2	4	6 3.5	0	0	0	2	0 0	5	2.5	3-P1	r FG	MADE
NORTHERN IOWA	11/17/21	DNP																				Season:		
vs Kansas State	11/22/21	DNP																				Career:		
vs Cincinnati	11/23/21	4	0		.000	0	0		0	0		2	0	2 3.0		D	0	1	10	0	1.7	SEC:		
PENN	11/28/21	5	1		.000	0	0	.000	0	2	.000	2	1	3 3.0			0	2	10	2	1.8	3-P1	r Fg	ATT
CENTRAL ARKANSAS	12/01/21	9	1	11	.000	0	0	.000	0	0	.000	0	2	2 2.8	2	0	0	0	0 1	2	1.8	Season:		
LITTLE ROCK	12/04/21	DNP																				Career:		last at Memphis (11/20/19)
CHARLOTTE	12/07/21	3	0	0	.000	0	0	.000	0	0	.000	0	0	0 2.3	0	D	0	0	D 0	0	1.5	SEC:		·····
vs Oklahoma	12/11/21	DNP																				FT N		-
vs Hofstra	12/18/21	DNP																				Season:		vs Elon (12/21/21)
ELON	12/21/21	16	3	4	.750	0	0	.000	9	13	.692	1	6	7 3.0	2	0	0	2	30	15	3.4	Career:		at Arkansas State (02/22/
at Mississippi State	12/29/21	DNP																				SEC:	5	at Texas A&M (01/08/22)
VANDERBILT	01/04/22	7	0	0	.000	0	0	.000	0	0	.000	0	1	1 2.8	1	0	0	0	0 0	0	3.0		5	
at Texas A&M	01/08/22	19	1	11	.000	0	0	.000	5	6	.833	4	4	8 3.3	4	D	1	0	1 1	7	3.4			
MISSOURI	01/12/22	* 9	2	3	.667	0	0	.000	0	2	.000	1	3	4 3.4	2	D	0	1	D 0	4	3.5	Season:		vs Elon (12/21/21)
at LSU	01/15/22	DNP-Inj																				Career: SEC:	8	at Arkansas State (02/22/
SOUTH CAROLINA	01/18/22	DNP-Inj																					•	at Tennessee (03/05/22)
TEXAS A&M	01/22/22	1	0	0	.000	0	0	.000	0	0	.000	0	0	0 3.	0	D	0	0	0 0	0	3.2	REB		
at Ole Miss	01/26/22	7	1	11	.000	0	0	.000	0	0	.000	1	2	3 3.	2	D	0	0	1 0	2	3.1	Season:		
WEST VIRGINIA	01/29/22	4	0	0	.000	0	0	.000	0	0	.000	0	1	1 2.9	2	D	0	1	0 0	0	2.8	Career:		at Arkansas State (02/22/
at Georgia	02/02/22	11	2	2 1	.000	0	0	.000	0	0	.000	2	2	4 3.0	4	D	1	1	D 0	4	2.9	SEC:	8 (2x)	last at Tennessee (03/05/22
MISSISSIPPI STATE	02/05/22	13	3	5	.600	0	0	.000	1	5	.200	4	2	6 3.2	2	D	2	1	0 0	7	3.2	ASS	ISTS	
AUBURN	02/08/22	12	0	1	.000	0	0	.000	0	0	.000	0	2	2 3.	1	)	1	1	1 0	0	3.0	Season:	2	vs Mississippi State (02/05/
at Missouri	02/15/22	6	0	0	.000	0	0		0	0	.000	0	1	1 3.	0	D	0	0	) ()	0	2.8	Career:	6	vs Appalachian State (02/0
TENNESSEE	02/19/22	DNP																				SEC:	2	vs Mississippi State (02/05/
at Florida	02/22/22	DNP																				STE/	ALS	
KENTUCKY	02/26/22	8	1	11	.000	0	0	.000	0	0	.000	2	1	3 2.9	2	)	1	1	) 1	2	2.6	Season:		last vs Kentcuky (02/26/22)
LSU	03/02/22	6	0	0	.000	0	0	.000	1	2	.500	1	0	1 2.8	2	)	0	0	1 0	1	2.5	Career:		vs Arkansas State (02/02/
at Tennessee	03/05/22	24	1		.333	Ŏ	Ŏ	.000	4	8	.500	5	3	8 3.0			Õ	Ŏ	1 2	6	2.7	SEC:	1(2x)	last vs Kentcuky (02/26/22)
vs LSU (SEC)	03/11/22	3	0		.000	Ō	Ō	.000	0	Ō	.000	2	Ō	2 3.0		)	Ō	0	) 1	Ō	2.6	BLO		1
vs Texas A&M (SEC)	03/12/22	7	Ō		.000	Ō	Ō	.000	0	Ō	.000	0	Ō	0 2.9			Ō	0	0 0	0	2.5	Season:		vs Elon (12/21/21)
s Vermont (NCAA)	03/17/22	DNP		•			5			,			-				5					Career:		vs Elon (12/21/21)
vs New Mexico St. (NCA/		DNP																				SEC:	1	at Texas A&M (01/08/22)
vs Gonzaga (NCAA)	03/24/22	3	0	1	.000	0	0	.000	0	0	.000	0	0	0 2.8	2	)	0	0	0 0	0	2.4		1	
vs Duke	03/26/22	1	Ö		.000	Ö	ŏ	.000	Ŏ	ŏ	.000	Ö	ŏ	0 2.7				0	0 0	Ŏ	2.3	MIN		
Totals	00, 10, EE	1 203	18	29	.621	Ŏ		.000	23	43	.535	34	35	69 2.7		Ď		16 1		59	2.3	Season:		at Texas A&M (01/08/22)
										10												Career:	38:42 18:30	2 vs UT Arlington (01/04/20) at Texas A&M (01/08/22)

	KAMANI JOHNSON CAREER STATISTICS																								
Year	GP	GS	Min	Avg	FG	FGA	Pct	3FG	3FGA	Pct	FT	FTA	Pct	Off	Def	Tot	Avg	PF	F0	Ast	T0	Blk	Stl	Pts	Avg
2018-19 (UALR)	27	15	519	19.2	53	96	.552	0	1	.000	33	65	.508	51	79	130	4.8	85	5	37	41	13	14	139	5.1
2019-20 (UALR)	31	28	860	27.7	98	191	.513	0	1	.000	144	198	.727	94	113	207	6.7	99	5	68	67	15	23	340	11.0
2021-22 (ARK)	26	1	203	7.8	18	29	.621	0	0	.000	23	43	.535	34	35	69	2.7	37	0	7	16	10	6	59	2.3
TOTAL	84	44	1582	18.8	169	316	.535	0	2	.000	200	306	.654	179	227	406	4.8	221	10	112	124	38	43	538	6.4

		-	-					
SOPH (4) @ LITTLE ROCK								
11/27/19 • ALCORN STATE		17 pts	12 reb					
01/02/20 • TEXAS STATE	۸	15 pts	10 reb					
01/04/20 • UT ARLINGTON	۸	30 pts	13 reb					
02/22/20 • at Arkansas St.		32 pts	16 reb					
^ - Back-to-Back games								
• Led his team/ARK in Pts:								
e Lad his team/ADK in Da	he		12/2					

**DOUBLE-DOUBLES (4)** 

' Leu IIIS lealii/ARR III Revs IZ j	14
Led his team/ARK in Assists:7	/ 0
Led his tm/ARK in PTS•REB Same Gm:3	/ 0
Led his tm/ARK in P•R•A Same Gm:2	/ 0
CAREER: Double-figure Pts:	/ 0
Double-figure Rebs:7	/ 0
20-pt gms - 30-pt gms: 3 -	- 2
Gms with a 3PT Made:0	/ 0
Gms with 3+ Assists: 17	0
Gms with 5+ Rebs: 41	4

@KamaniJohnson20

@Kamani\_Johnson ര

416

-

-	L
POINTS	RSONAL BESTS
Season: 15 <b>Career: 32</b> SEC: 7 (2x)	vs Elon (12/21/21) at Arkansas State (02/22/20) last vs Mississippi State (02/05/22)
FG MADE	
Season: 3 (2x) Career: 9 SEC: 3	last vs Mississippi State (02/05/22) at Arkansas State (02/22/20) vs Mississippi State (02/05/22)
FG ATTEN Season: 5	IPTED vs Mississippi State (02/05/22)
Career: 13 SEC: 5	at Memphis (11/20/19) vs Mississippi State (02/05/22))
<b>3-PT FG P</b> Season:	MADE
Career: SEC:	
3-PT FG A Season:	ATT
Career: 1 (2x) SEC:	last at Memphis (11/20/19)
FT MADE Season: 9	vs Elon (12/21/21)
Career: 14 SEC: 5	at Arkansas State (02/22/20) at Texas A&M (01/08/22)
FT ATTEM Season: 13	IPTED vs Elon (12/21/21)
Career: 16 SEC: 8	at Arkansas State (02/22/20) at Tennessee (03/05/22)
REBOUND Season: 8 (2x)	
Career: 20 SEC: 8 (2x)	at Arkansas State (02/22/20) last at Tennessee (03/05/22)
ASSISTS Season: 2	
Career: 6 SEC: 2	vs Mississippi State (02/05/22) vs Appalachian State (02/01/20) vs Mississippi State (02/05/22)
STEALS	
Season: 1 (3x) Career: 3 SEC: 1 (2x)	last vs Kentcuky (02/26/22) vs Arkansas State (02/02/19) last vs Kentcuky (02/26/22)
BLOCKED	SHOTS
Season: 3 Career: 3 SEC: 1	vs Elon (12/21/21) vs Elon (12/21/21) at Texas A&M (01/08/22)
MINUTES	
Season: 18:30 Career: 38:42 SEC: 18:30	at Texas A&M (01/08/22) vs UT Arlington (01/04/20) at Texas A&M (01/08/22)
PF FO Ast	TO Blk Stl Pts Avg

CONNOR VANOVER \*Jr. | F | 7-3 | 215 | Little Rock, Ark. | Findlay Prep (Nev.) | Univ. of California

#### GENERAL

Opponent

GARDNER-WEBB

NORTHERN IOWA

vs Kansas State

CENTRAL ARKANSAS

at Mississippi State VANDERBILT

vs Cincinnati

LITTLE ROCK

CHARLOTTE

vs Oklahoma

at Texas A&M

MISSOURI

at Ole Miss

at Alabama at Missouri

TENNESSEE

at Florida KENTUCKY

at Tennessee vs LSU (SEC)

vs Texas A&M (SEC)

vs Gonzaga (NCAA)

vs Duke (NCAA)

2018-19 (CAL)

2020-21 (ARK)

2021-22 (ARK)

Totals

Year

TOTAL

s Vermont (NCAA) 03/17/22 vs New Mexico St. (NCAA) 03/19/22

GP GS

28 15

29 27

15 10

72 52

LSU

WEST VIRGINIA

at Georgia MISSISSIPPI STATE AUBURN

at LSU SOUTH CAROLINA TEXAS A&M

vs Hofstra

ELON

PENN

MERCER

Date

11/09/21 11/13/21 11/17/21

11/22/21

11/23/2

11/28/21

12/01/21 12/04/21 12/07/21

12/11/21 12/18/21

12/21/21

12/29/21 01/04/22 01/08/22

01/12/22 01/15/22

01/18/22

01/22/2

01/26/22

01/29/22

02/02/22 02/05/22 02/08/22

02/12/22 02/15/22

02/19/22 02/22/22

02/26/22

03/02/22 03/05/22 03/11/22

38/12/22

03/24/22

03/26/22

GS

DNP

17

5

21

17

12

9

6

4

4

**0**+

0

DNP

DNP

DNP

DNP

DNP DNP

DNP

DNP

DNP

DNP

DNP DNP

DNP

DNP DNP

DNP

DNP 115

Avg

17.5

16.7

7.7

151

Min

491

483

115

1089

51 .431

FG

83 177

70 155 .452

22 51 .431

175 383

DNP-Illness

DNP-Illness DNP

DNP

• Named the SEC Winter Academic Honor Roll ... Played his freshman season at Cal, Sat out 2019-20 season at Arkansas ... In 2020-19, was 1 of 3 players in the NCAA to have at least 50 blocked shots and 20 3-pointers made ... In fact, Vanover is the first Arkansas player with 50+ blocks and 20+ 3's made in a season and only nine other Hogs have reached those levels in an entire career (HogStats.com).

#### 2021-22 HIGHLIGHTS:

- GWU: Set the tone early and produced one of his best overall games with a team-best 19 points, seven rebounds, three blocked shots and two assists in just 17 minutes ... Down six with 6:30 left in the first half, keyed a 29-5 run to put the Hogs up 18 with eight points, three rebounds and two blocked shots during the run.
- HOF Classic: Helped Arkansas to an 18-point halftime lead vs K-State by scoring 10 of his 14 points in the period . Sank a career-high 9-of-9 from the free throw line, including 8-of-8 in the first half ... Was productive in his 17 minutes vs Cincy with 8 points, 6 rebounds and a blocked shot.
- Penn: Only scored six points, but it was the first six points of the second half to push the 11-point halftime lead to 17.

CONNOR VANOVE

.429 .500 .667

1 1.000 2 .000 5 .600

.000

.000

.000

.500 .000

.000

4 .250 Λ

Pct | 3FG 3A

0

Λ

0

13

FGA Pct

.469

457

Min | FG FGA





@Vanover\_Connor

\* - Will be granted an extra year of eligibility

@cv\_23

0

A Pct 2 .500 2 .000 3 .000	FT 4 0 8	22 GAM FTA Pct 4 1.000 0 .000 9 .889	0 3 0 3	D Tot Avg 4 7 7.0 1 1 4.0 2 5 4.3	1 0 0 0 1 0	A 2 0 0	0	3 0 1 0 1 0	Pts 19 2 14	Avg 19.0 10.5 11.7	Season: Career:	11 (3x) DINT I 1 5	vs Gardner-Webb (11/13/21) vs Washington (02/28/19) last vs Mississippi State (02/02/21) FG MADE vs Gardner-Webb (11/13/21) at Stanford (03/07/19)
1 .000 1 .000 0 .000 1 .000 1 .000 1 .000	2 0 0	0 .000 2 1.000 2 .000 0 .000 0 .000 0 .000	1 1 0 1 0	5       6       4.8         3       4       4.6         2       3       4.3         0       0       3.7         0       1       3.4         1       1       3.1	1 0 0 0 0 0 1 0 0 0	0 0 1 0 0 0	0 1 0	1     0       0     0       0     1       0     0       2     0       1     0	8 6 2 0 6 0	10.8 9.8 8.5 7.3 7.1 6.3	Season: Career: SEC: FT M	3 8 6 IADE	last at Missouri (02/13/21) <b>ATTEMPTS</b> vs Kansas State (11/22/21) vs Lipscomb (12/05/20) at Auburn (12/30/20)
000. 0 000. 0 000. 0 000. 0 000. 0	0	000. 0 0.000 0.000 0.000 	0 1 0 1 1 0	1 1 2.9 0 1 2.7 0 0 2.5 0 1 2.4 0 0 2.2		0 0 0 1	1 0	0 0 0 0 0 0 0 1 0 0	0 0 0 2 0	5.7 5.2 4.8 4.5 4.2	Season: Career:	6 TTEN	vs Kansas State (11/22/21) vs Kansas State (11/22/21) at Auburn (12/30/20) IPTED vs Kansas State (11/22/21) vs Kansas State (11/22/21)
000.		0.000	0	0 0 2.1		0			0	3.9	Season: Career: SEC:	<b>16</b> 8	at Auburn (12/30/20) S vs Gardner-Webb (11/13/21) vs North Texas (11/28/20) vs Mississippi State (02/02/21)
											ASSI Season: Career: SEC: STE/	2 2 (7x) 2 (2x) ALS	vs Gardner-Webb (11/13/21) last at Missouri (02/13/21) last at Missouri (02/13/21)
											Season: Career:	3 2 (2x) CKED 3 6 (2x)	last vs Missouri (01/12/22) vs Southern (12/19/20) last vs Mississippi State (02/02/21) SHOTS vs Gardner-Webb (11/13/21) last vs North Texas (11/28/20)
3 .077	14	17 .824	12	19 31 2.1	4 0	4	3	92	59	3.9	SEC: MINU Season: Career: SEC:		vs Ole Miss (01/27/21) vs Kansas State (11/22/21) vs North Texas (11/28/20) at Auburn (12/30/20)

52 163 .319 50 62 .806 60 185 245 3.4 79 2 23 42 95 22 452 6.3

# **ARKANSAS RAZORBACKS** 2021-22 SEASON RESULTS & LEADERS

<u>RECORD:</u> All game Confere Non-Con	NCE		0VER 28 13 15	-9 17-1 -5 8-1	AWAY 5-4 5-4 0-0	<u>NEUTRAL</u> 6-4 0-0 6-4							
DATE	TIME (CT)	RAI		OPPONENT		TV		RESULT	ATTEND	RECORD	(SEC)	HIGH POINTS	HIGH REBOUNDS
11/19/21	7:00 pm	16/15	-	MERCER		SEC Network Plus	w	74-61	19200	1-0	(320)	(30) JD Notae	(11) Au'Diese Toney
11/13/21	2:00 pm	16/15	-	GARDNER-WEBI	3	SEC Network Plus		86-69	19200	2-0		(19) Connor Vanover	(8) Jaylin Williams
11/17/21	7:00 pm	16/15		NORTHERN IOW		SEC Network Plus		93-80	19200	3-0		(26) Chris Lykes	(9) Stanley Umude
11/22/21				vs Kansas State		ESPNews		72-64	9409	4-0		(14) Chris Lykes (14) Connor Vanover	(9) Au'Diese Toney
11/23/21	8:30 pm +	13/12		vs Cincinnati		ESPN2	W	73-67	7255	5-0		(19)Au'Diese Toney	(11) Jaylin Williams
11/28/21	3:00 pm	13/12		PENN		SEC Network		76-60	19200	6-0		(28)JD Notae	(9)JD Notae (9)Jaylin Williams
12/01/21	7:00 pm	10/9		CENTRAL ARKA	NSAS	SEC Network Plus	W N	97-60	19200	7-0		(17)Stanley Umude	(13) Jaylin Williams
12/04/21	3:00 pm	10/9		LITTLE ROCK		SEC Network	W	93-78	19200	8-0		(18)Au'Diese Toney (18)JD Notae	(8)Au'Diese Toney
12/07/21	8:00 pm	12/10		CHARLOTTE		SEC Network	W	86-66	19200	9-0		(23)JD Notae	(10)JD Notae
12/11/21			RV/RV	vs Oklahoma		ESPN2		66-88	L 12746	9-1		(26)Davonte Davis	(7)Jaylin Williams
12/18/21	7:00 pm &			vs Hofstra		-		81-89	L 14685	9-2		(20)JD Notae	(8)Jaylin Williams
12/21/21	6:00 pm	RV/RV		ELON		SEC Network	W	81-55	19200	10-2		(21)Chris Lykes	(7)Kamani Johnson (7)JD Notae
12/29/21	4:00 pm *	/RV		at Mississippi S	tate	SEC Network		68-81	L 6629	10-3	0-1	(19)Stanley Umude	(7)Jaxson Robinson (7)Jaylin Williams
01/04/22	7:30 pm 🛛 *	/RV		VANDERBILT		SEC Network		74-75	L 19200	10-4	0-2	(28)Stanley Umude	(10)Jaylin Williams
	12:00 pm *	/RV		at Texas A&M		SEC Network		81-86	L 7967	10-5	0-3	(31)JD Notae	(11)Jaylin Williams
	8:00 pm *			MISSOURI		SEC Network	W	87-43	19200	11-5	1-3	(19)JD Notae	(10)Jaylin Williams
	1:00 pm *		12/12	at LSU		ESPN2	W	65-58	12734	12-5	2-3	(19)JD Notae	(13)Jaylin Williams
	6:00 pm *			SOUTH CAROLI	A	SEC Network	W	75-59	19200	13-5	3-3	(19)Jaylin Williams	(9)Jaylin Williams
	7:30 pm 🛛 *		RV/RV	TEXAS A&M			(OT) W	76-73	19200	14-5	4-3	(17)JD Notae	(11)Jaylin Williams
	6:00 pm *			at Ole Miss		SEC Network		64-55	6642	15-5	5-3	(25)JD Notae	(8)Jaylin Williams
	1:00 pm %			WEST VIRGINIA		ESP2	W	77-68	19200	16-5		(19)Au'Diese Toney	(15)Jaylin Williams
	?:00 pm *			at Georgia		ESPNU	W		6448	17-5	6-3	(31)Stanley Umude	(9)JD Notae
	?:30 pm *	RV/RV		MISSISSIPPI ST	ATE	SEC Network		63-55	19200	18-5	7-3	(14)JD Notae	(9)Jaylin Williams
	: 6:00 pm *	RV/RV	1/2	AUBURN			(OT) W		20327 BUD WALTON RECO		8-3	(28)JD Notae	(11) Jaylin Williams
	11:00 am *		-	at Alabama		SEC Network		67-68		19-6	8-4	(22)Jaylin Williams	(10)Jaylin Williams
	8:00 pm *			at Missouri		SEC Network		76-57	7448	20-6	9-4	(23)Stanley Umude	(11)Trey Wade
	3:00 pm *			TENNESSEE		ESPN	W		19200	21-6	10-4	(13)Jaylin Williams (13)JD Notae	(16)Jaylin Williams
	7:00 pm *			at Florida		ESPN2	W	82-74	9023	22-6	11-4	(22)JD Notae	(10)Jaylin Williams
	1:00 pm *			KENTUCKY		CBS	W	75-73	19200	23-6	12-4	(30)JD Notae	(12)Jaylin Williams
	8:00 pm *					ESPN2	W		19200	24-6	13-4	(23)Stanley Umude	(10)Jaylin Williams
			13/13	at Tennessee		ESPN		74-78		24-7	13-5	(20)JD Notae	(8)Kamani Johnson
	2:40 pm ^			VS (5 seed) LSU		ESPN	W	79-67	16094	25-7		(22)Au'Diese Toney	(11)Jaylin Williams
	1:00 pm \land			vs (8 seed) Texas		ESPN		64-82		25-8		(20)Stanley Umude	(9)Jaylin Williams
	9:20 pm !		RV/RV	vs (12 seed) Verm		TNT		75-71	16194	26-8		(21)Stanley Umude	(10)Jaylin Williams
	8:40 pm !	17/18		vs (13 seed) New M				53-48	18299	27-8		(18)JD Notae	(15)Jaylin Williams
	4:09 pm ~				zaga	CBS	W	74-68	17514	28-8		(21)JD Notae	(12)Jaylin Williams
03/26/22	5:49 pm ~	17/18	9-10	vs Duke		TBS		69-78	L 17739	28-9		(19)Jaylin Williams	(10)Jaylin Williams

Home Games in CAPS | \* - Southeastern Conference game | + Hall of Fame Classic (Kansas City, Mo. - T-Mobile Center) | % - Big 12/SEC Challenge @ - played in Tulsa, Okla. (BOK Center) | & - played in North Little Rock (Simmons Bank Arena) | ^ - SEC Tournament (Tampa, Fla. - Amalie Arena) ! - NCAA 1st & 2nd Rds (Buffalo, N.Y. - KeyBank Center) || ~ - NCAA West Regional (San Francisco, Calif. - Chase Center)

ATTENDANCE SUMMARY	GAMES	TOTALS	AVG/GAME
HOME	18	346727	19263
AWAY	9	88922	9880
NEUTRAL	10	150605	15060
TOTAL	37	586254	15845

# THE GRADES ARE IN

- Arkansas basketball fared well in the classroom in the fall of 2021.
   AD's Honor Roll (3.50-3.99)
- Lawson Blake
- Department Honor Roll (3.00-3.49) Cade Arbogast Davonte Davis Chris Lykes Chance Moore Jaxson Robinson Stanley Umude

# ARKANSAS RAZORBACKS 2021-22 COMBINED REPORT

	RECORD: OVERALL HOME AWAY NEUTRAL																									
			OVE	RALL			НОМ	E		AWA	(	NE	UTRA	L												
		AL	LG	AMES					2	8-9			17-1			5-4			6-4							
		CO	NF	EREN	CE				13	3-5			8-1			5-4			0-0							
		NC	)N-(	CONFE	ERENC	Έ			15	5-4			9-0			0-0			6-4							
						• T	OTA			3-P <sup>-</sup>	rc .				• •		UND									
##	Dlavor	CD	60	Min	٨٠٠٩							ст	стл	Dat					DE		٨	т∩	DIL	C+I	Dto	٨٠٠
	Player	GP			Avg	FG		Pct	3FG		Pct		FTA	Pct	Off		Tot		PF				Blk	<u>Stl</u>		Avg
1	JD Notae		35			233	589	.396	74		.297	120		.774		144	164	4.6	94		134		25	81	660	
	Stanley Umude			1029		162	352	.460	53	143	.371	63	-	.724	41	130	171	4.6	84	2	41	58	30	37	440	
10	Jaylin Williams	37	35	1172	31.7	142	308	.461	17	71	.239	102	140	.729	56	308	364	9.8	98	2	95	67	41	48	403	10.9
5	Au'Diese Toney	36	33	1169	32.5	125	240	.521	9	31	.290	118	151	.781	82	106	188	5.2	75	0	28	45	19	22	377	10.5
4	Davonte Davis	37	14	1021	27.6	114	266	.429	20	74	.270	58	82	.707	42	96	138	3.7	95	1	102	67	0	35	306	8.3
11	Chris Lykes	37	2	643	17.4	73	212	.344	25	89	.281	112	128	.875	7	30	37	1.0	65	2	56	38	1	33	283	7.6
23	Connor Vanover	15	10	115	7.7	22	51	.431	1	13	.077	14	17	.824	12	19	31	2.1	4	0	4	3	9	2	59	3.9
3	Trey Wade	37	24	633	17.1	53	108	.491	13	33	.394	16	20	.800	39	57	96	2.6	37	0	24	21	14	10	135	3.6
14	Jaxson Robinson	16	4	163	10.2	19	50	.380	14	43	.326	3	3	1.000	5	15	20	1.3	11	0	7	6	4	1	55	3.4
20	Kamani Johnson	26	1	203	7.8	18	29	.621	0	0	.000	23	43	.535	34	35	69	2.7	37	0	7	16	10	6	59	2.3
2	Khalen Robinson	19	2	91	4.8	9	28	.321	6	17	.353	4	7	.571	2	6	8	0.4	22	0	13	11	0	6	28	1.5
13	Chance Moore	5	0	8	1.6	2	4	.500	1	2	.500	0	0	.000	1	2	3	0.6	2	0	0	0	0	0	5	1.0
45	Lawson Blake	5	0	5	1.0	0	0	.000	0	0	.000	0	0	.000	0	0	0	0.0	0	0	0	0	0	0	0	0.0
21	Cade Arbogast	4	0	3	0.8	0	4	.000	0	2	.000	0	0	.000	2	1	3	0.8	0	0	1	0	0	0	0	0.0
	TEAM														57	50	107	2.9	0			16			0	
	Razorbacks	37				972	2241	.434	233	767	.304	633	833	.760	400	999	1399	37.8	624	12	512	452	153	281	2810	75.9
	Opponents	37				880	2135	.412	269	829	.324	498	681	.731	338	953	1291	34.9	721	19	464	549	128	244	2527	68.3

Team Statistics		ARK	0	PP		_
SCORING		2810	25	527		<u>[</u>
Points per game		75.9	68	3.3		1
Scoring margin		+7.6		-		1
FIELD GOALS-ATT		972-2241	880-	2135		1
Field goal pct		.434		12	+	1
3 POINT FG-ATT		233-767		-829		1
3-point FG pct		.304		24		1
3-pt FG made per game		6.3		.3	0	1
FREE THROWS-ATT		<b>633-833</b>		.5 -681		1
		.760		31		1
Free throw pct				-	*	1
F-Throws made per game		17.1		3.5		0
REBOUNDS		1399		291		0
Rebounds per game		37.8	34	4.9	*	0
Rebounding margin		+2.9		-		0
ASSISTS		512		64		0
Assists per game		13.8	12	2.5		ŏ
TURNOVERS		452	5	49	*	0
Turnovers per game		12.2	14	4.8		0
Turnover margin		+2.6		-		0
Assist/turnover ratio		1.1	0	.8		0
STEALS		281	2	44	*	0
Steals per game		7.6		.6		0
BLOCKS		153		28		0
Blocks per game		4.1		.5	*	0
ATTENDANCE		346727		<b>527</b>	۸	0
Home games-Avg/Game		18-19263		880		0
		10-19203				0
Neutral site-Avg/Game		-	10-1	5060		0
SCORE BY PERIODS:	1st	2nd	ОТ	Total	~	0
Arkansas	1290	1494	26	2810		*
Opponents	1290	1338	19	2527	& - N ! = N	ori
opponents	11/0	1550	13	LJLI	:-N	u۴

		Ark.					
	Date	Rank	Opponent		Result	Score	Attend
	11/09/21	16/15	MERCER		W	74-61	19200
	11/13/21	16/15	GARDNER-WEBB		W	86-69	19200
	11/17/21	16/15	NORTHERN IOWA		W	93-80	19200
+	11/22/21	13/12	vs Kansas State		W	72-64	9409
+	11/23/21	13/12	vs Cincinnati		W	73-67	7255
	11/28/21	13/12	PENN		W	76-60	19200
	12/01/21	10/9	CENTRAL ARKANSAS		W	97-60	19200
	12/04/21	10/9	LITTLE ROCK		W	93-78	19200
	12/07/21	12/10	CHARLOTTE		W	86-66	19200
Q	12/11/21	12/10	vs RV/RV Oklahoma		L	66-88	12746
&	12/18/21	24/19	vs Hofstra		L	81-89	14685
	12/21/21	RV/RV	ELON		W	81-55	19200
*	12/29/21	/RV	at Mississippi State		L	68-81	6629
*	01/04/22	/RV	VANDERBILT		L	74-75	19200
*	01/08/22	/RV	at Texas A&M		L	81-86	7967
*	01/12/22		MISSOURI		W	87-43	19200
*	01/15/22		at #12/12 LSU		W	65-58	12734
*	01/18/22		SOUTH CAROLINA		W	75-59	19200
*	01/22/22		RV/RV TEXAS A&M	(OT)	W	76-73	19200
*	01/26/22		at Ole Miss		W	64-55	6642
%	01/29/22		WEST VIRGINIA		W	77-68	19200
*	02/02/22	RV/RV	at Georgia		W	99-73	6448
*	02/05/22	RV/RV	MISSISSIPPI STATE		W	63-55	19200
*	02/08/22	RV/RV	#1/2 AUBURN	(OT)	W	80-76	>20327
*	02/12/22	RV/RV	at RV/RV Alabama		L	67-68	10353
*	02/15/22	23/24	at Missouri		W	76-57	7448
*	02/19/22	23/24	#16/13 TENNESSEE		W	58-48	19200
*	02/22/22	18/18	at Florida		W	82-74	9023
*	02/26/22	18/18	#6/3 KENTUCKY		W	75-73	19200
*	03/02/22	14/15	RV/ LSU		W.	77-76	19200
*	03/05/22	14/15	#13/13 at Tennessee		L	74-78	21678
^	03/11/22	15/16	vs LSU		W.	79-67	16094
•	03/12/22	15/16	vs Texas A&M		L	64-82	20670
!	03/17/22	17/18	RV/RV vs Vermont		W	75-71	16194
!	03/19/22	17/18	vs New Mexico State		W	53-48	18299
~	03/24/22	17/18	#1/1 vs Gonzaga		W	74-68	17514
~	03/26/22	17/18	#9/10 vs Duke		L 69-78	17739	

\* = SEC game || + Hall of Fame Classic (Kansas City, Mo. - T-Mobile Center) || @ - Tulsa, Okla. (BOK Center) & - North Little Rock (Simmons Bank Arena) || % = SEC-Big 12 Challenge || ^ - SEC Tourney (Tampa, Fla. - Amalie Arena) ! = NCAA 1st/2nd Rds (Buffalo, N.Y. - KeyBank Center) || ~ = NCAA West Regional (San Francisco, Calif. - Chase Center) > BUD WALTON ARENA RECORD

# **ARKANSAS RAZORBACKS** 2021-22 SEASON STATISTICS • ALL GAMES



				-0-																(	06		ø	
RECORD: ALL GAMES CONFERENCE NON-CONFERENCE	OVERALL 28-9 13-5 15-4	HOME 17-1 8-1 9-0	AWAY 5-4 5-4 0-0	e	1TRAL 5-4 )-0 5-4																-			
				• T	OTAI	•	• 3	3 - P T	S •				• R	EBO	UND	S •								
## Player	GP GS	Min	Avg	FG	FGA	Pct	3FG	FGA	Pct	FT	FTA	Pct	Off	Def	Tot	Avg	PF	F0	Α	T0	Blk	St	Pts	Avg
1 JD Notae	36 35	1195	33.2	233	589	.396	74	249	.297	120	155	.774	20	144	164	4.6	94	5	134	104	25	81	660	18.3
0 Stanley Umude	37 25	1029	27.8	162	352	.460	53	143	.371	63	87	.724	41	130	171	4.6	84	2	41	58	30	37	440	11.9
10 Jaylin Williams	37 35	1172	31.7	142	308	.461	17	71	.239	102	140	.729	56	308	364	9.8	98	2	95	67	41	48	403	10.9
5 Au'Diese Toney	36 33	1169	32.5	125	240	.521	9	31	.290	118	151	.781	82	106	188	5.2	75	0	28	45	19	22	377	10.5
4 Davonte Davis	37 14	1021	27.6	114	266	.429	20	74	.270	58	82	.707	42	96	138	3.7	95	1	102	67	0	35	306	8.3
11 Chris Lykes	37 2		17.4	73	212	.344	25	89	.281	112	128	.875	7	30	37	1.0	65	2	56	38	1	33	283	7.6
23 Connor Vanover				22	51	.431	1	13	.077	14	17	.824	12	19	31	2.1	4	0	4	3	9	2	59	3.9
3 Trey Wade	37 24	633		53	108	.491	13	33	.394	16	20	.800	39	57	96	2.6	37	0	24	21	14	10	135	
14 Jaxson Robinso		163	-	19	50	.380	14	43	.326	3		1.000	5	15	20	1.3	11	0	7	6	4	1	55	3.4
20 Kamani Johnsor		203		18	29	.621	0	0	.000	23	43	.535	34	35	69	2.7	37	0	7	16	10	6	59	
2 Khalen Robinso		91		9	28	.321	6	17	.353	4	7	.571	2	6	8	0.4	22	0	13	11	0	6	28	
13 Chance Moore	50	8		2	4	.500	1	2	.500	0	0	.000	1	2	3	0.6	2	0	0	0	0	0	5	
45 Lawson Blake	5 0	5		0	0	.000	0	0	.000	0	0	.000	0	0	0	0.0	0	0	0	0	0	0	0	
21 Cade Arbogast	40	3	0.8	0	4	.000	0	2	.000	0	0	.000	2	1	3	0.8	0	0	1	0	0	0	0	0.0
TEAM													57	50	107	2.9	0			16			0	
Arkansas	37				2241	.434	233	767	.304	633	833	.760	400	999	1399	37.8				452		281	2810	75.9
Opponents	37			880	2135	.412	269	829	.324	498	681	.731	338	953	1291	34.9	721	19	464	549	128	244	2527	68.3
SCORE BY PERIODS: Arkansas Opponents	1st 1290 1170	2nd 1494 1338	OT 26 19	2	otal 810 527																			
DEADBALL REBOUNDS Arkansas Opponents	5: OFF 102 83	DEF 18 14	TOTAL 120 97	-																				

# **ARKANSAS RAZORBACKS** 2021-22 STATISTICS • SEC GAMES ONLY

RECORD: SEC ONLY	OVERALL 1 13-5	HOME 8-1	AWAY 5-4	,																				
			• •	• T	ΟΤΑΙ	•	• 3	3 - P T	S •				• R	EBO	UND	S •							_	
## Player	GP GS	Min	Avg	FG	FGA	-			Pct	FT	FTA	Pct	Off	Def		Avg	PFF	F0	Α	TO	Blk	St	Pts	Avg
1 JD Notae	17 17		33.5	115	287	.401	39	116	.336	66	87	.759	10	64	74	4.4	42	2	69	53	16	32	335	
0 Stanley Umude	18 16	566	31.4	91	198	.460	36	91	.396	33	49	.673	19	65	84	4.7	44	2	18	25	14	25	251	13.9
10 Jaylin Williams	18 18	596	33.1	83	175	.474	10	42	.238	68	86	.791	25	158	183	10.2	52	2	39	29	22	28	244	13.6
5 Au'Diese Toney	17 15	557	32.8	50	118	.424	3	14	.214	56	69	.812	38	39	77	4.5	33	0	11	25	6	10	159	9.4
4 Davonte Davis	18 3	467	25.9	46	109	.422	10	37	.270	31	43	.721	22	42	64	3.6	51	0	40	33	0	15	133	7.4
11 Chris Lykes	18 1	254	14.1	26	87	.299	9	35	.257	26	31	.839	4	13	17	0.9	34	1	31	21	1	17	87	4.8
3 Trey Wade	18 16	361	20.1	28	56	.500	7	16	.438	10	12	.833	24	31	55	3.1	21	0	13	13	7	5	73	4.1
13 Chance Moore	20	4	2.0	2	3	.667	1	2	.500	0	0	.000	1	2	3	1.5	0	0	0	0	0	0	5	2.5
20 Kamani Johnson		139		12	21	.571	0	0	.000	11	23	.478	24	21	45	3.2	25	0	6	7	5	4	35	
14 Jaxson Robinsor		87	10.9	4	18	.222	4	17	.235	0	0	.000	2	10	12	1.5	7	0	4	4	2	0	12	1.5
2 Khalen Robinson	<u>170</u>	33		2	8	.250	1	4	.250	0	1	.000	1	3	4	0.6	8	0	4	7	0	2	5	0.7
23 Connor Vanover	50	12		1	6	.167	0	1	.000	0	0	.000	2	0	2	0.4	0	0	1	2	0	1	2	
21 Cade Arbogast	20	2	1.0	0	3	.000	0	1	.000	0	0	.000	2	1	3	1.5	0	0	1	0	0	0	0	
45 Lawson Blake	20	2	1.0	0	0	.000	0	0	.000	0	0	.000	0	0	0	0.0	0	0	0	0	0	0	0	0.0
TEAM													35	24	59	3.3	0			10			0	
The Hogs	18				1089	.422	120		.319	301	401	.751	209	473	682	37.9	317			229		139	1341	74.5
Opponents	18			416	1047	.397	114	380	.300	262	364	.720	207	464	671	37.3	367	12	219	282	78	132	1208	67.1
SCORE BY PERIODS:	1st	2nd	от	Тс	otal																			
Arkansas	625	690	26	13	341																			
Opponents	576	613	19	12	208																			
DEADBALL REBOUNDS		DEF	TOTAL	_																				
Arkansas	49 43	10	59 50																					
Opponents	43	1	50																					

# **ARKANSAS RAZORBACKS**

**2022 SEC TOURNAMENT ONLY** 



RECORD: SEC TOURNAMENT ONLY		VERAL 1-1	L																			-	¥	1
				• T	OTAL	•	• 3	- P T	S •				• R	EBO	UND	S •								
## Player	GP GS	Min	Avg	FG	FGA	Pct	3FG I	FGA	Pct	FT	FTA	Pct	Off	Def	Tot	Avg	PFF	-0	Α	T0	Blk	St	Pts	Avg
5 Au'Diese Toney	22	76	38.0	12	20	.600	2	4	.500	14	16	.875	4	9	13	6.5	8	0	3	3	2	1	40	20.0
0 Stanley Umude	22	55	27.5	10	20	.500	4	8	.500	3	3 ′	1.000	2	6	8	4.0	4	0	2	4	2	1	27	13.5
1 JD Notae	22	59	29.5	6	22	.273	1	12	.083	11	14	.786	2	8	10	5.0	5	0	8	7	1	4	24	12.0
11 Chris Lykes	20	47	23.5	5	13	.385	1	6	.167	8	10	.800	0	1	1	0.5	6	0	3	3	0	4	19	9.5
4 Davonte Davis	20	37	18.5	5	12	.417	0	4	.000	1	1 '	1.000	1	1	2	1.0	2	0	4	3	0	1	11	5.5
10 Jaylin Williams	22	62	31.0	5	15	.333	0	2	.000	0	1	.000	3	17	20	10.0	5	0	4	6	4	2	10	5.0
3 Trey Wade	22	49	24.5	3	7	.429	1	3	.333	0	0	.000	4	6	10	5.0	4	0	1	2	1	0	7	3.5
20 Kamani Johnson	20	10	5.0	0	0	.000	0	0	.000	0	0	.000	2	0	2	1.0	1	0	0	0	0	1	0	0.0
2 Khalen Robinson	1 0	3	3.0	1	1	1.000	0	0	.000	3	4	.750	0	0	0	0.0	0	0	0	0	0	1	5	5.0
14 Jaxson Robinson	1 0	2	2.0	0	0	.000	0	0	.000	0	0	.000	0	0	0	0.0	0	0	0	0	0	0	0	
TEAM													0	1	1	0.5	0			2			0	
Arkansas	2			47	110	.427	9	39	.231	40	49	.816	18	49	67	33.5	35	0	25	30	10	15	143	71.5
Opponents	2			49	112	.438	12	34	.353	39	46	.848	15	51	66	33.0	36	0	30	25	6	20	149	74.5
SCORE BY PERIODS: Arkansas Opponents DEADBALL REBOUNDS:	1st 53 62 OFF	2nd 90 87 DEF	OT 143 149 TOTAL	Тс	otal																			
Arkansas Opponents	3 6	0 0	3 6																					

# ARKANSAS RAZORBACKS 2022 NCAA TOURNAMENT ONLY



RECORD: NCAA TOURNAMENT ONLY	OVERALL 3-1	

						-		-				_			-								
			• 1	OTA	•	• 3	3 - P T	S •				• R	EBO	UND	S•								
## Player	GP GS	Min Avg	FG	FGA	Pct	3FG	FGA	Pct	FT	FTA	Pct	Off	Def	Tot	Avg	PFI	F0	Α	T0	Blk	St	Pts	Av
1 JD Notae	44	130 32.5	24	77	.312	6	27	.222	16	20	.800	3	18	21	5.3	16	2	17	15	4	12	70	17.
10 Jaylin Williams	44	144 36.0	20	49	.408	3	12	.250	14	18	.778	6	41	47	11.8	9	0	10	5	1	3	57	14.
00 Stanley Umude	44	135 33.8	16	34	.471	7	19	.368	11	11	1.000	0	20	20	5.0	13	0	9	5	4	2	50	12.
04 Davonte Davis	40	124 31.0	12	30	.400	2	7	.286	5	5	1.000	3	9	12	3.0	8	0	7	5	0	4	31	7.
05 Au'Diese Toney	44	150 37.5	11	24	.458	1	5	.200	3	8	.375	7	10	17	4.3	13	0	1	3	5	2	26	6.
03 Trey Wade	44	86 21.5	10	20	.500	4	9	.444	0	0	.000	4	8	12	3.0	3	0	2	1	1	3	24	6.
11 Chris Lykes	40	27 6.8	0	6	.000	0	3	.000	13	13	1.000	0	1	1	0.3	3	0	1	1	0	0	13	3.
20 Kamani Johnson	20	4 2.0	0	1	.000	0	0	.000	0	0	.000	0	0	0	0.0	3	0	0	0	0	0	0	0.
45 Lawson Blake	1 0	0 0.0	0	0	.000	0	0	.000	0	0	.000	0	0	0	0.0	0	0	0	0	0	0	0	0.
21 Cade Arbogast	10	0 0.0	0	0	.000	0	0	.000	0	0	.000	0	0	0	0.0	0	0	0	0	0	0	0	0.
13 Chance Moore	1 0	0 0.0	0	0	.000	0	0	.000	0	0	.000	0	0	0	0.0	0	0	0	0	0	0	0	0.
02 Khalen Robinson	1 0	0 0.0	0	0	.000	0	0	.000	0	0	.000	0	0	0	0.0	0	0	0	0	0	0	0	0.
TEAM												6	4	10	2.5	0			1			0	
Razorbacks	4		93	241	.386	23	82	.280	62	75	.827	29	111	140	35.0	68	2	47	36	15	26	271	67.
Opponents	4		97	228	.425	24	81	.296	47	65	.723	29	123	152	38.0	68	1	38	55	13	17	265	66.

SCORE BY PERIODS:	1st	2nd	Total
Arkansas	125	146	271
Opponents	118	147	265
DEADBALL REBOUNDS:	OFF	DEF	TOTAL
Arkansas	7	1	8
Opponents	8	2	10

# **2021-22 ARKANSAS RAZORBACKS GAME HIGHS**

Opponent	DATE		RESULT	POINTS	REBOUNDS	ASSISTS	STEALS	BLOCKED SHOTS
MERCER	11/09/21	74-61	W	30-JD Notae	11-Au'Diese Toney	5-Jaylin Williams	7-JD Notae	2-Jaylin Williams
GARDNER-WEBB	11/13/21	86-69	w	19-Connor Vanover	8-Jaylin Williams	6-Davonte Davis	2-JD Notae Davonte Davis	3-Connor Vanover
IORTHERN IOWA	11/17/21	93-80	W	26-Chris Lykes	9-Stanley Umude	9-JD Notae	2-JD Notae	3-Jaylin Williams
vs Kansas State	11/22/21	72-64	w	14-Connor Vanover Chris Lykes	9-Au'Diese Toney	5-JD Notae	3-JD Notae	1-Jaylin Williams Stanley Umude Connor Vanover
vs Cincinnati	11/23/21	73-67	W	19-Au'Diese Toney	11-Jaylin Williams	4-Jaylin Williams	2-JD Notae Jaylin Williams	1-Connor Vanover JD Notae Kamani Johnson
PENN	11/28/21	76-60	W	28-JD Notae	9-Jaylin Williams JD Notae	6-Jaylin Williams	2-JD Notae Davonte Davis	1-JD Notae Stanley Umude Kamani Johnson
CENTRAL ARKANSAS	12/01/21	97-60	W	17-Stanley Umude	13-Jaylin Williams	6-JD Notae	3-JD Notae	2-Stanley Umude Jaylin Williams
LITTLE ROCK	12/04/21	93-78	W	18-JD Notae Au'Diese Toney	8-Au'Diese Toney	7-Davonte Davis	2-JD Notae Chris Lykes	1-Au'Diese Toney Jaylin Williams
CHARLOTTE	12/07/21	86-66	W	23-JD Notae	10-JD Notae	8-Davonte Davis	4-JD Notae	2-Connor Vanover
vs Oklahoma	12/11/21	66-88	L	26-Davonte Davis	7-Jaylin Williams	3-Davonte Davis JD Notae	2-JD Notae Au'Diese Toney	1-Jaylin Williams Connor Vanover JD Notae
vs Hofstra	12/18/21	81-89	L	20-JD Notae	8-Jaylin Williams	4-Davonte Davis Khalen Robinson	3-Chris Lykes	2-Jaylin Williams Stanley Umude
ELON	12/21/21	81-55	W	21-Chris Lykes	7-JD Notae Kamani Johnson	6-Davonte Davis	1-Khalen Robinson Jaylin Williams JD Notae Chris Lykes Trey Wade	3-Trey Wade Kamani Johnson
at Mississippi State	12/29/21	68-81	L	19-Stanley Umude	7-Jaylin Williams Jaxson Robinson	6-Jaylin Williams	2-Davonte Davis Stanley Umude	3-Jaylin Williams
VANDERBILT	01/04/22	74-75	L	28-Stanley Umude	10-Jaylin Williams	5-JD Notae	5-JD Notae	1-Jaylin Williams JD Notae Jaxson Robinsor Au'Diese Toney
at Texas A&M	01/08/22	81-86	L	31-JD Notae	11-Jaylin Williams	7-Davonte Davis	2-JD Notae	2-Jaylin Williams
MISSOURI	01/12/22	87-43	W	19-JD Notae	10-Jaylin Williams	4-Davonte Davis	3-Trey Wade Davonte Davis	3-Stanley Umude
at LSU	01/15/22		W	19-JD Notae	13-Jaylin Williams	4-JD Notae	3-Jaylin Williams	1-Au'Diese Toney Jaylin Williams
SOUTH CAROLINA	01/18/22		W	19-Jaylin Williams	9-Jaylin Williams	5-JD Notae	3-Au'Diese Toney	3-JD Notae
TEXAS A&M at Ole Miss	01/22/22 01/26/22		WOT W	17-JD Notae 25-JD Notae	11-Jaylin Williams 8-Jaylin Williams	4-JD Notae 5-JD Notae	6-Jaylin Williams 2-Stanley Umude	3-Jaylin Williams 3-Jaylin Williams
WEST VIRGINIA	01/29/22	77-68	W	19-Au'Diese Toney	, 15-Jaylin Williams	3-Davonte Davis	Jaylin Ŵilliams 2-Jaylin Williams	, 2-Jaylin Williams
at Georgia	02/02/22	2 99-73	w	31-Stanley Umude	9-JD Notae	Au'Diese Toney 7-Chris Lykes	4-Chris Lykes	Stanley Umude 2-Stanley Umude
MISSISSIPPI STATE	02/05/22	2 63-55	W	14-JD Notae	9-Jaylin Williams	4-JD Notae	2-Chris Lykes	Jaylin Williams 2-Jaylin Williams
							Au'Diese Toney JD Notae	
AUBURN	02/08/22	2 80-76	WOT	28-JD Notae	11-Jaylin Williams	3-JD Notae	5-Davonte Davis	4-JD Notae
at Alabama	02/12/22	67-68	L	22-Jaylin Williams	10-Jaylin Williams	3-Chris Lykes JD Notae	4-JD Notae	
at Missouri	02/15/22	76-57	W	23-Stanley Umude	11-Jaylin Williams Trey Wade	4-Jaylin Williams JD Notae	2-JD Notae	2-Stanley Umude Jaylin Williams
TENNESSEE	02/19/22	58-48	W	13-JD Notae Jaylin Williams	16-Jaylin Williams	2-Chris Lykes Jaylin Williams	3-Stanley Umude	2-Au'Diese Toney
at Florida	02/22/22		W	22-JD Notae	10-Jaylin Williams	4-Davonte Davis	3-Stanley Umude	2-JD Notae
KENTUCKY	02/26/22	2 75-73	W	30-JD Notae	12-Jaylin Williams	8-JD Notae	2-Jaylin Williams	2-Au'Diese Toney
LSU	03/02/22	2 77-76	W	23-Stanley Umude	10-Jaylin Williams	5-JD Notae	2-Jaylin Williams	1-JD Notae Kamani Johnson Stanley Umude Jaylin Williams
at Tennessee	03/05/22	2 74-78	L	20-JD Notae	8-Kamani Johnson	4-JD Notae	3-Chris Lykes JD Notae	1-Kamani Johnson JD Notae
vs LSU	03/11/22	79-67	W	22-Au'Diese Toney	11-Jaylin Williams	3-JD Notae	4-JD Notae	4-Jaylin Williams
vs Texas A&M	03/12/22	64-82	L	20-Stanley Umude	9-Jaylin Williams	5-JD Notae	1-Toney, Lykes, Davis Williams, Umude K. Robinson	2-Stanley Umude Au'Diese Toney
<u>vs Vermont</u> vs New Mexico St.	03/17/22 03/19/22		W W	21-Stanley Umude 18-JD Notae	10-Jaylin Williams 15-Jaylin Williams	4-JD Notae 3-Jaylin Williams JD Notae Stanley Umude	2-Davonte Davis 8-JD Notae	2-Stanley Umude 1-Au'Diese Toney
vs Gonzaga	03/24/22	2 74-68	W	21-JD Notae	12-Jaylin Williams	6-JD Notae	3-JD Notae	2-JD Notae Au'Diese Toney
vs Duke	03/26/22	2 69-78	L	19-Jaylin Williams	10-Jaylin Williams	4-JD Notae	2-Jaylin Williams	2-Stanley Umude JD Notae

LED TEAM IN		LED TEAM IN		LED TEAM IN A		LED TEAM IN		LED TEAM IN	
(includin	g ties)	(including	ties)	(including	ties)	(including	ties)	(including	ties)
Notae	18	Williams	28	Notae	21	Notae	20	Williams	17
Umude	8	Notae	4	Davis	10	Williams	9	Notae	11
Toney	4	Toney	3	Williams	7	Lykes	7	Umude	9
Williams	4	Johnson	2	Lykes	3	Davis	6	Toney	7
Lykes	3	Umude	1	Úmude	1	Umude	5	Vanover	5
Vanover	2	Wade	1	K. Robinson	1	Toney	4	Johnson	5
Davis	1	J. Robinson	1	Toney	1	Wade	2	Wade	1
						K. Robinson	2	J. Robinson	1

# **2021-22 RAZORBACK GAME-BY-GAME STATISTICS**

				• T(	) TAL •		• 3-P	TRS	•				•	REBC	OUNDS	•	I					I	
Opponent	Date	Score	W/L	FG	FGA	Pct	3FG	FGA	Pct	FT	FTA	Pct	Off	Def	Tot	Avg	PF	Α	TO	Blk	Stl	Pts	Avg
MERCER	11/09/21	74-61	W	26	55	.473	6	21	.286	16	22	.727	11	24	35	35.0	6	13	15	2	12	74	74.0
GARDNER-WEBB	11/13/21	86-69	W	32	68	.471	13	27	.481	9	15	.600	12	27	39	37.0	17	23	9	5	6	86	80.0
NORTHERN IOWA	11/17/21	93-80	W	35	69	.507	10	24	.417	13	17	.765	7	32	39	37.7	14	21	5	6	7	93	84.3
vs Kansas State	11/22/21	72-64	W	21	58	.362	3	22	.136	27	34	.794	13	28	41	38.5	20	9	12	3	7	72	81.2
vs Cincinnati	11/23/21	73-67	W	23	66	.348	3	17	.176	24	32	.750	18	28	46	40.0	15	12	11	3	6	73	79.6
PENN	11/28/21	76-60	W	32	63	.508	3	17	.176	9	16	.563	11	33	44	40.7	14	17	15	3	8	76	79.0
CENTRAL ARKANSAS	12/01/21	97-60	W	40	73	.548	4	18	.222	13	26	.500	13	34	47	41.6	17	22	12	5	16	97	81.6
LITTLE ROCK	12/04/21	93-78	W	34	60	.567	6	20	.300	19	26	.731	8	23	31	40.2	16	20	8	2	8	93	83.0
CHARLOTTE	12/07/21	86-66	W	34	64	.531	3	13	.231	15	20	.750	15	26	41	40.3	13	14	13	3	9	86	83.3
vs Oklahoma	12/11/21	66-88	L	21	61	.344	7	24	.292	17	18	.944	9	20	29	39.2	18	10	14	3	6	66	81.6
vs Hofstra	12/18/21	81-89	L	29	65	.446	12	31	.387	11	13	.846	6	27	33	38.6	20	17	15	5	7	81	81.5
ELON	12/21/21	81-55	W	22	48	.458	8	22	.364	29	35	.829	10	31	41	38.8	16	14	13	10	5	81	81.5
at Mississippi State	12/29/21	68-81	L	25	59	.424	8	27	.296	10	14	.714	11	20	31	38.2	20	15	17	4	5	68	80.5
VANDERBILT	01/04/22	74-75	L	25	54	.463	6	22	.273	18	28	.643	8	20	28	37.5	20	14	14	4	11	74	80.0
at Texas A&M	01/08/22	81-86	L	27	66	.409	6	19	.316	21	29	.724	20	26	46	38.1	23	16	18	5	5	81	80.1
MISSOURI	01/12/22	87-43	W	32	64	.500	4	19	.211	19	26	.731	11	28	39	38.1	15	18	8	6	13	87	80.5
at LSU	01/15/22	65-58	W	23	55	.418	5	17	.294	14	18	.778	13	28	41	38.3	18	8	19	2	7	65	79.6
SOUTH CAROLINA	01/18/22	75-59	W	24	59	.407	0	11	.000	27	33	.818	14	29	43	38.6	19	8	11	5	7	75	79.3
TEXAS A&M	01/22/22	76-73	Wot	24	64	.375	7	20	.350	21	25	.840	13	28	41	38.7	17	16	16	6	14	76	79.2
at Ole Miss	01/26/22	64-55	W	24	50	.480	8	18	.444	8	12	.667	4	27	31	38.3	14	16	14	5	6	64	78.4
WEST VIRGINIA	01/29/22	77-68	W	23	51	.451	3	14	.214	28	34	.824	11	33	44	38.6	18	11	15	5	4	77	78.3
at Georgia	02/02/22	99-73	W	40	71	.563	15	28	.536	4	7	.571	7	28	35	38.4	17	23	13	5	11	99	79.3
MISSISŠIPPI STATE	02/05/22	63-55	W	23	61	.377	4	19	.211	13	22	.591	11	28	39	38.4	17	12	6	4	8	63	78.6
AUBURN	02/08/22	80-76	Wot	23	67	.343	8	27	.296	26	32	.813	11	31	42	38.6	17	10	11	5	11	80	78.6
at Alabama	02/12/22	67-68	L	22	70	.314	6	21	.286	17	24	.708	21	25	46	38.9	17	11	16	0	7	67	78.2
at Missouri	02/15/22	76-57	W	26	53	.491	11	21	.524	13	17	.765	7	28	35	38.7	16	13	11	4	6	76	78.1
TENNESSEE	02/19/22	58-48	W	18	59	.305	5	22	.227	17	22	.773	12	31	43	38.9	16	7	10	5	6	58	77.3
at Florida	02/22/22	82-74	W	29	63	.460	7	18	.389	17	20	.850	12	27	39	38.9	18	13	6	2	5	82	77.5
KENTUCKY	02/26/22	75-73	W	28	58	.483	5	18	.278	14	17	.824	8	24	32	38.7	13	14	12	5	5	75	77.4
LSU	03/02/22	77-76	W	24	54	.444	5	21	.238	24	28	.857	10	24	34	38.5	15	12	12	4	3	77	77.4
at Tennessee	03/05/22	74-78	L	23	62	.371	10	28	.357	18	27	.667	16	21	37	38.5	25	11	15	2	9	74	77.3
vs LSU	03/11/22	79-67	W	24	57	.421	6	21	.286	25	31	.806	14	28	42	38.6	21	12	15	5	9	79	77.3
vs Texas A&M	03/12/22	64-82	L	23	53	.434	3	18	.167	15	18	.833	4	21	25	38.2	14	13	15	5	6	64	76.9
vs Vermont	03/17/22	75-71	W	24	56	.429	7	21	.333	20	25	.800	8	31	39	38.2	19	12	5	3	2	75	76.9
vs New Mexico St.	03/19/22	53-48	W	14	51	.275	3	16	.188	22	25	.880	3	31	34	38.1	14	10	12	1	12	53	76.2
vs Gonzaga	03/24/22	74-68	W	29	72	.403	7	25	.280	9	14	.643	10	32	42	38.2	20	13	8	6	6	74	76.1
vs Duke	03/26/22	69-78	L	26	62	.419	6	20	.300	11	11	1.000	8	17	25	37.8	15	12	11	5	6	69	75.9
Arkansas		2810		972	2241	.434	233	767	.304	633	833	.760	400	999	1399	37.8	624	512	452	153	281	2810	75.9
Opponents		2527		880	2135	.412	269	829	.324	498	681	.731	338	953	1291	34.9	721	464	549	128	244	2527	68.3

Games played: 37 Points/game: 75.9 FG Pct: 43.4 3FG Pct: 30.4 FT Pct: 76.0

Rebounds/game: 37.8 Assists/game: 13.8 Turnovers/game: 12.2 Assist/turnover ratio: 1.1 Steals/game: 7.6 Blocks/game: 4.1

# **2021-22 OPPONENT GAME-BY-GAME STATISTICS**

				• T(	)TAL •		• 3-P	TRS •	,				•	REBC	OUNDS	•							
Opponent	Date	Score	W/L	FG	FGA	Pct	3FG	FGA	Pct	FT	FTA	Pct	Off	Def	Tot	Avg	PF	Α	T0	Blk	Stl	Pts	Avg
MERCER	11/09/21	74-61	W	23	51	.451	13	31	.419	2	6	.333	4	18	22	22.Ŏ	16	17	18	2	7	61	61.Õ
GARDNER-WEBB	11/13/21	86-69	W	24	53	.453	13	31	.419	8	11	.727	5	24	29	25.5	18	17	15	2	4	69	65.0
NORTHERN IOWA	11/17/21	93-80	W	27	67	.403	17	37	.459	9	13	.692	9	29	38	29.7	14	17	12	2	3	80	70.0
vs Kansas State	11/22/21	72-64	W	22	59	.373	3	22	.136	17	23	.739	12	29	41	32.5	25	7	15	3	7	64	68.5
vs Cincinnati	11/23/21	73-67	W	24	59	.407	8	24	.333	11	13	.846	6	26	32	32.4	28	8	14	5	1	67	68.2
PENN	11/28/21	76-60	W	21	57	.368	7	27	.259	11	16	.688	6	22	28	31.7	14	11	15	1	9	60	66.8
<b>CENTRAL ARKANSAS</b>	12/01/21	97-60	W	22	55	.400	9	21	.429	7	15	.467	5	26	31	31.6	19	13	25	1	6	60	65.9
LITTLE ROCK	12/04/21	93-78	W	27	56	.482	8	21	.381	16	23	.696	8	23	31	31.5	19	16	14	3	3	78	67.4
CHARLOTTE	12/07/21	86-66	W	25	56	.446	6	24	.250	10	11	.909	4	17	21	30.3	17	15	12	3	5	66	67.2
vs Oklahoma	12/11/21	66-88	L	28	51	.549	13	22	.591	19	22	.864	5	31	36	30.9	19	18	16	1	7	88	69.3
vs Hofstra	12/18/21	81-89	L	31	65	.477	7	22	.318	20	23	.870	8	32	40	31.7	9	17	11	0	9	89	71.1
ELON	12/21/21	81-55	W	21	59	.356	8	26	.308	5	9	.556	8	19	27	31.3	23	12	11	4	6	55	69.8
at Mississippi State	12/29/21	68-81	L	27	59	.458	5	17	.294	22	28	.786	15	24	39	31.9	12	15	12	3	12	81	70.6
VANDERBILT	01/04/22	74-75	L	23	52	.442	10	25	.400	19	26	.731	8	27	35	32.1	26	13	17	1	7	75	70.9
at Texas A&M	01/08/22	81-86	L	31	55	.564	8	19	.421	16	30	.533	6	26	32	32.1	28	16	13	9	10	86	71.9
MISSOURI	01/12/22	87-43	W	14	48	.292	2	16	.125	13	14	.929	6	25	31	32.1	19	8	23	3	5	43	70.1
at LSU	01/15/22	65-58	W	21	55	.382	5	19	.263	11	17	.647	11	20	31	32.0	21	11	16	4	14	58	69.4
SOUTH CAROLINA	01/18/22	75-59	W	20	59	.339	7	23	.304	12	24	.500	15	21	36	32.2	22	11	18	3	7	59	68.8
TEXAS A&M	01/22/22	76-73	Wot	23	62	.371	8	26	.308	19	20	.950	12	28	40	32.6	23	10	19	9	11	73	69.1
at Ole Miss	01/26/22	64-55	W	19	55	.345	4	18	.222	13	13 1	1.000	9	24	33	32.7	15	9	14	1	8	55	68.3
WEST VIRGINIA	01/29/22	77-68	W	23	60	.383	7	26	.269	15	21	.714	7	19	26	32.3	29	9	9	4	8	68	68.3
at Georgia	02/02/22	99-73	W	24	53	.453	8	17	.471	17	26	.654	6	26	32	32.3	14	16	19	3	8	73	68.5
MISSISŠIPPI STATE	02/05/22	63-55	W	18	51	.353	3	12	.250	16	22	.727	8	30	38	32.6	17	11	12	3	2	55	68.0
AUBURN	02/08/22	80-76	Wot	30	80	.375	8	32	.250	8	17	.471	24	36	60	33.7	28	8	19	9	5	76	68.3
at Alabama	02/12/22	67-68	L	24	56	.429	7	29	.241	13	17	.765	11	29	40	34.0	22	13	24	7	4	68	68.3
at Missouri	02/15/22	76-57	W	21	57	.368	5	17	.294	10	12	.833	10	22	32	33.9	15	12	13	3	7	57	67.8
TENNESSEE	02/19/22	58-48	W	16	59	.271	4	24	.167	12	18	.667	14	32	46	34.3	24	5	15	4	6	48	67.1
at Florida	02/22/22	82-74	W	26	58	.448	8	25	.320	14	18	.778	8	23	31	34.2	14	15	9	5	3	74	67.4
KENTUCKY	02/26/22	75-73	W	30	66	.455	4	15	.267	9	13	.692	16	23	39	34.4	17	16	12	3	7	73	67.6
LSU	03/02/22	77-76	W	26	72	.361	6	28	.214	18	19	.947	22	21	43	34.7	25	13	10	3	9	76	67.8
at Tennessee	03/05/22	74-78	L	23	50	.460	12	18	.667	20	30	.667	6	27	33	34.6	25	17	17	5	7	78	68.2
vs LSU	03/11/22	79-67	W	18	51	.353	4	19	.211	27	31	.871	6	22	28	34.4	20	12	12	5	11	67	68.1
vs Texas A&M	03/12/22	64-82	L	31	61	.508	8	15	.533	12	15	.800	9	29	38	34.5	16	18	13	1	9	82	68.5
vs Vermont	03/17/22	75-71	W	26	58	.448	9	24	.375	10	17	.588	6	26	32	34.4	21	13	6	1	1	71	68.6
vs New Mexico St.	03/19/22	53-48	W	18	53	.340	6	26	.231	6	10	.600	5	36	41	34.6	15	8	19	4	4	48	68.0
vs Gonzaga	03/24/22	74-68	W	24	64	.375	5	21	.238	15	20	.750	11	34	45	34.9	17	9	15	3	5	68	68.0
vs Duke	03/26/22	69-78	L	29	53	.547	4	10	.400	16	18	.889	7	27	34	34.9	15	8	15	5	7	78	68.3
Opponents		2527		880	2135	.412	269	829	.324	498	681	.731	338	953	1291	34.9	721	464	549	128	244	2527	68.3
Arkansas		2810		972	2241	.434	233	767	.304	633	833	.760	400	999	1399	37.8	624	512	452	153	281	2810	75.9

Games played: 37 Points/game: 68.3 FG Pct: 41.2 3FG Pct: 32.4 FT Pct: 73.1

Rebounds/game: 34.9 Assists/game: 12.5 Turnovers/game: 14.8 Assist/turnover ratio: 0.8 Steals/game: 6.6 Blocks/game: 3.5

# **ARKANSAS RAZORBACKS** 2021-22 GAME-BY-GAME POINTS-ASSISTS-REBOUNDS

MÉRCET       110921       7.461       W       63.3       30.22       0.2-0       0.40       0.41       18-11       2       48-5       15-10       DNP       0.1-1       DNP       DNP       0.1-1       DNP       DNP         GWU       111321       86.69       W       10.9-1       17-8.9       DNP       40.41       10.4-1       13.40       64.1       13.42       DNP       DNP       DNP       -       21-0       DNP       W       Visiting					0	1	2	3	4	5	10	11	13	14	20	21	23	45
GWU         111321         68-69         W         94-3         18-10         30-3         52-3         10-36         35-1         38-5         52-00         0-0-0         61-0         56-0         -         19-72         DNP           VINI         111721         158-00         VI-40         174-50         DNP         DNP         DNP         DNP         DNP         -         24-0         DNP           VISIATE         112221         72-64         W         104-0         174-5         0-0-0         6-61         14-32         DNP         DNP         -         24-0         DNP           VISIATE         112221         72-64         W         104-0         14-1         13-40         15-14         15-13         DNP         DNP         0-20         -         6-40         DNP           UCA         120121         97-60         W         17-61         0-40         6-53         16-52         12-43         8-132         9-04         D-040         -         6-64         DNP         -         0-00         DNP           VID         121821         81-88         L         6-53         26-22         3-64         6-10         3-64         12-10	Opponent	Date	Score	WL	Umude	Notae	K. Robinson	Wade	Davis	Toney	Williams	Lykes	Moore	J. Robinson	Johnson	Arbogast		
UNI 11/1721 93-0 W 10-41 17-89 DNP 40-1 10-41 13-60 11-67 26-12 DNP DNP DNP - 21-10 DNP vs KSTATE 11/2221 72-64 W 10-40 11-45 0.0-0 0-1-0 4.4-1 13-90 6-8-1 14-52 DNP DNP DNP 0-20 - 6-6-0 DNP vs KSTATE 11/2217 73-67 W 4-1-0 13-4-1 DNP 13-0 8-53 19-4-1 51-14 15-1-3 DNP 0-0-0 2-3-0 - 6-4-0 DNP DLA 12/02/12 97-6 W 17-51 02-9-5 0-0-0 0-0-0 6-55 12-4-0 3-9-6 0-1-1 DNP 0-0-0 2-3-0 - 6-4-0 DNP CLA 12/02/12 97-6 W 17-51 02-8-5 0-0-0 0-0-0 6-55 12-4-0 3-9-6 0-1-1 DNP 0-0-0 2-3-0 - 6-4-0 DNP CLT 12/02/12 97-6 W 9-3-1 18-1-2 0-0-0 4-0-1 16-47 18-52 9-7-4 11-3-1 DNP 5-52 DNP - 0-0-0 DNP - 0-0-0 DNP Vs DU 12/11/21 66-88 L 8-4-0 13-3 0-0-0 0-1-0 15-52 15-52 13-23 DNP 2-0-0 0-0-0 - 6-1-0 DNP vs DU 12/11/21 66-88 L 8-4-0 13-3 0-0-0 0-0-0 15-52 15-52 13-23 DNP 2-0-0 0-0-0 - 6-1-0 DNP vs DU 12/11/21 66-88 L 8-4-0 13-3 0-0-0 0-0-0 1-55-2 16-55 DNP - 0-10 DNP - 0-10 DNP vs DU 12/11/21 66-88 L 8-4-0 15-2 3-0-4 0-1-0 9-4-4 9-7-0 6-8-3 19-0-0 DNP DNP DNP - 0-1-0 DNP DNP - 0-1-0 DNP Vs DU 12/11/21 66-88 L 8-4-0 15-3 20-6-2 3-0-4 0-1-0 9-4-4 9-7-0 6-8-3 19-0-0 DNP 5-1-1 DNP - DNP DNP DNP 0-1-0 DNP Vs DU 12/11/21 81-55 W 8-0-1 7-52 16-6 1-10 3-6-1 21-21 DNP 14-3 15-7 0-0-0 0-1-0 0-1-0 0-0-0 14 MSU 12/22/17 81-55 W 2-0-1 15-72 3-0-1 7-52 15-6 0-1-0 3-6-1 21-21 DNP 14-3 15-7 0-0-0 0-1-0 0-1-0 0-0-0 14 MSU 12/22/81 68 L 19-3-0 DNP 0-1-1 3-0-1 5-24 6-1-0 3-7-6 13-6-1 21-21 DNP 6-7-1 DNP DNP 0-1-0 DNP 0-1-0 DNP 0-20 0 DNP 2-20 0-0-0 2-2-0 7-8-3 12-4-0 11-13- 6-1-0 DNP 0-0-0 0-1-0 0-0-0 DNP 13-14 M 01/022 76-73 W 3-6-0 17-7-5 13-6-4 0-7-5 13-6-4 0-0-0 DNP 0-1-0 DNP DNP 0-0-0 0 DNP DNP 0-0-0 0 DNP 12/21 76-8 W 5-5-0 DNP 5-4-0 7-5-0 13-8-1 19-5-2 1-0 DNP 0-1-0 7-8-1 DNP DNP 0-0-0 DNP DNP	MERCER			W		30-2-2	0-2-0	0-0-0				16-2-1	DNP			-		
vs K5TATE         112221         72.44         W         10.40         11.45         0.40         64.41         13.43         0.NP         DNP         DNP         DNP         -         14.50         DNP           vs CINCY         11/23/21         76.67         W         41.40         13.41         DNP         13.40         85.3         19.41         51.13         DNP         DNP         0.20         -         86.40         DNP           UCA         120/121         97.60         W         17.41         10.46         6.21         4.40         166.53         162.43         87.52         DNP         -         2.31         0.40           UCA         120/121         86.66         W         9.30         13.12         0.40         14.47         18.82         13.23         DNP         2.40         0.40         -         6.40         DNP           VI U         12/1121         66.84         1.43         6.51         7.71         6.12         DNP         DNP         -         0.40         DNP         0.41         DNP         0.41         DNP         0.41         DNP         0.41         DNP         0.41         DNP         0.41         DNP         0.41	GWU	11/13/21	86-69	W	9-4-3	18-1-0	3-0-3	5-2-3	10-3-6	3-5-1	3-8-5	5-0-0	0-0-0		5-6-0	-	19-7-2	
vs CINCY         11/23/21 73-67         W         4-1-0         13-4.1         DNP         15-1.3         DNP         DNP         0-2-0          8-6-0         DNP           PENN         11/28/21 78-60         W         19-7.0         28-95         0-0-0         6-55         12-40         3-9-6         0-1-1         DNP         0-0-0         2-20          23-1         0-0-0           LCA         12/01/21         97-60         W         17-8-1         10-4-0         0-0-0         4-0-1         166-31         62-23         2-0-0         0-0-0          64-10         0-0-0           LT         12/01/21         86-58         U         0-0-0         0-0-0         158-2         13-23         DNP         D-0-0          64-0         DNP           vs HOF         12/11/21         66-88         L         84-0         13-33         0-0-0         0-0-0         28-33         10-0-0         DNP         D-NP         DNP          0-1-0         DNP           vs HOF         12/121         18-55         W         2-0-1         15-57         2-0         0-0         2-30         6-10         2-2-1         DNP         D-10	UNI	11/17/21	93-80	W	10-9-1	17-8-9	DNP	4-0-1	10-4-1	13-6-0	11-6-7		DNP	DNP	DNP	-	2-1-0	
PENN         11/28/21         78-60         W         17-70         28-95         0-0-0         6-55         12-40         3-96         0-0-0         7-10         22-0          6-4-0         DNP           UCA         12/01/21         97-60         W         17-81         10-46         6-21         4-4-0         166-3         16-23         8-13-2         0-0-0         7-14         12-31         DNP          0-0-0         DNP           CLT         12/01/21         86-68         W         9-3-0         23-10-1         3-0-0         0-1-0         18-44         67-0         15-82         DNP         2-0-0         0-0-0         -         61-10         DNP           vs OU         12/17/121         65-88         1-5-3         6-7-1         7-71         6-1-2         DNP         DNP         -         0-0-0         0-0-0         12-21         DNP         DNP         0-1-0         0-1-0         3-61         0-0-0         DNP         0-1-0         0-1-0         3-61         0-0-0         DNP         0-1-0         12-21         DNP         DNP         0-1-0         DNP         0-1-0         DNP         0-1-0         DNP         0-1-0         DNP         D	vs KSTATE	11/22/21	72-64	W	10-4-0	11-4-5	0-0-0	0-1-0	4-4-1	13-9-0	6-8-1	14-3-2	DNP			-		
UCA         1201/121 97-60         W         17.8-1         104-6         62.1         44-0         166-3         16.23         8-13.2         9-0-5         0-0-0         7-10         2.2-0         -         2.3-1         0-0-0         DNP           LR         12/04/21 93-78         W         9-3-1         18-1-2         0-0-0         16-4-7         18-52         9-7-4         14-3-1         DNP          0-0-0         DNP           VS         U1         12/11/21 66-88         L         8-4-0         13-33         0-0-0         0-0-0         28-57         6-5-1         7-7.1         6-1-2         DNP         DNP          0-10         DNP           VBOF         12/11/21 68-58         L         15-7         3-0-4         7-52         1-4-6         0-1-0         3-6-1         12-21         DNP         DNP        0         0-0         0-1-0 <td>vs CINCY</td> <td>11/23/21</td> <td>73-67</td> <td>W</td> <td></td> <td>13-4-1</td> <td>DNP</td> <td>1-3-0</td> <td>8-5-3</td> <td></td> <td></td> <td>15-1-3</td> <td></td> <td>DNP</td> <td></td> <td>-</td> <td></td> <td></td>	vs CINCY	11/23/21	73-67	W		13-4-1	DNP	1-3-0	8-5-3			15-1-3		DNP		-		
LR       12/04/21 93-78       W       93-1       18-12       0-0-0       4-0-1       164-7       18-82       97-4       14-3.1       DNP       5-3.2       DNP        0-0-0       DNP         CLT       12/07/21 86-66       W       0-3.0       23-10-1       3-0.0       0-10       18-84       6-7.0       15-82       13-2.3       DNP       2-0.0       0-0.0        6-1.0       DNP         vs UU       12/18/21       81-53       20-62       3-0.4       0-1.0       9-4.4       9-7.0       68-3       19-0.0       DNP        DNP        DNP        DNP        DNP        DNP        DNP        DNP        DNP        DNP        DNP        DNP        DNP        DNP       D-1-0       DNP       DNP       D-1.0       DNP       DNP       D-1.0       DNP       DNP       D-1.0       DNP       DNP       DNP       DNP       DNP       D-1.0       DNP       DNP       DNP       DNP       DNP       DNP       DNP       DNP       DNP       DNP       DNP       DNP       DNP <td< td=""><td>PENN</td><td>11/28/21</td><td>76-60</td><td>W</td><td>19-7-0</td><td>28-9-5</td><td>0-0-0</td><td>0-0-0</td><td>6-5-5</td><td>12-4-0</td><td>3-9-6</td><td>0-1-1</td><td>DNP</td><td>0-0-0</td><td>2-3-0</td><td></td><td>6-4-0</td><td>DNP</td></td<>	PENN	11/28/21	76-60	W	19-7-0	28-9-5	0-0-0	0-0-0	6-5-5	12-4-0	3-9-6	0-1-1	DNP	0-0-0	2-3-0		6-4-0	DNP
CLT         1207/21         88-66         W         0-3-0         23-01         3-0-0         0-10         18-8-2         13-23         DNP         2-0-0         0-0-0         -         6-1-0         DNP           vs OU         12/11/21         66-88         L         8-40         13-33         0-0-0         0-0-0         26-53         6-51         7.7-1         6-1-2         DNP         DNP         DNP         -         0-1-0         DNP           Vs HOF         12/18/21         81-58         W         2-0-1         15-72         3-0-1         7-52         15-66         0-1-0         3-61         21-2-1         DNP         0-1-0         DNP         0-1-0         0-0-0         0-1-0         0-0-0         21-3         0-10         DNP         6-7.1         DNP         0-0         0-1-0         DNP         0-1-0         DNP         0-1-0         DNP         0-1-0         DNP         0-1-0         DNP         0-1-0         DNP         0-1-0         DNP         0-1-0         DNP         0-1-0         DNP         0-1-0         DNP         DNP         0-1-0         DNP         DNP         0-0-0         0-1-1         DNP         0-10         DN1/27/28         8/43         0-0-	UCA	12/01/21	97-60	W	17-8-1	10-4-6	6-2-1	4-4-0	16-6-3	16-2-3	8-13-2	9-0-5	0-0-0	7-1-0	2-2-0		2-3-1	0-0-0
vs OU         12/11/21 66-88         L         8.4-0         13-3-3         0-0-0         26-5-3         6-5-1         7.7-1         6-1-2         DNP         DNP         -         0.1-0         DNP           vs HOF         12/18/21         81-55         W         20-6         3-0-4         0-1-0         9-4-4         97-0         0-0         DNP         9-0-1         DNP         -         DNP         DNP         -         DNP         DNP         -         DNP         DNP         DNP         0-1-0         0-0-0         0-10         3-61         15-52         6-60         1-0         3-61         12-21         DNP         6-7-1         DNP         DNP         0-1-0         DNP         0-1-0         DNP         0-1-0         DNP         0-1-0         DNP         DNP         0-1-0         DNP	LR	12/04/21	93-78	W	9-3-1	18-1-2	0-0-0	4-0-1	16-4-7	18-8-2	9-7-4	14-3-1	DNP	5-3-2	DNP		0-0-0	DNP
vs HOF         12/18/21         81-89         L         6-5-3         20-6-2         3-0-4         0-1-0         9-4-4         9-7-0         6-6-3         19-0-0         DNP         9-0-1         DNP          DNP         DNP           ELON         12/21/21         81-55         W         2-0-1         15-72         3-0-1         7-52         1-6-6         0-1-0         3-6-1         15-70         0-0-0         0-1-0         0-0-0           VANDY         01/04/22         74-75         L         28-30         16-2-5         DNP         0-1-0         1-5-7         9-6-0         10-112         1-0-2         DNP         0-1-0         7-8-1         DNP         0-1-0         7-8-1         DNP         0-1-0         7-8-1         DNP <td>CLT</td> <td>12/07/21</td> <td>86-66</td> <td>W</td> <td>0-3-0</td> <td>23-10-1</td> <td>3-0-0</td> <td>0-1-0</td> <td>18-4-8</td> <td>6-7-0</td> <td>15-8-2</td> <td>13-2-3</td> <td>DNP</td> <td>2-0-0</td> <td>0-0-0</td> <td></td> <td>6-1-0</td> <td>DNP</td>	CLT	12/07/21	86-66	W	0-3-0	23-10-1	3-0-0	0-1-0	18-4-8	6-7-0	15-8-2	13-2-3	DNP	2-0-0	0-0-0		6-1-0	DNP
ELON         12/21/21         81-55         W         2-0-1         15-7-2         3-0-1         7-5-2         1-6-6         0-1-0         3-6-1         21-2-1         DNP         14-3-0         15-7-0         0-0-0         0-1-0         DNP           at MSU         12/29/21         68-81         L         19-3-0         DNP         0-1-1         3-0-1         15-54         6-1-0         9-7-6         10-0-2         DNP         6-7-1         DNP         DNP         0-1-0         DNP         0-0-0         DNP         0-0-0         DNP         0-0-0         DNP         0-0-0         DNP         0-1-0         7-8-1         DNP <t< td=""><td>vs OU</td><td>12/11/21</td><td>66-88</td><td>L</td><td>8-4-0</td><td>13-3-3</td><td>0-0-0</td><td>0-0-0</td><td>26-5-3</td><td>6-5-1</td><td>7-7-1</td><td>6-1-2</td><td>DNP</td><td>DNP</td><td>DNP</td><td></td><td>0-1-0</td><td>DNP</td></t<>	vs OU	12/11/21	66-88	L	8-4-0	13-3-3	0-0-0	0-0-0	26-5-3	6-5-1	7-7-1	6-1-2	DNP	DNP	DNP		0-1-0	DNP
at MSU       12/29/21       68-81       L       19-3-0       DNP       0.1-1       3-0-1       15-5-4       61-0       9-7-6       10-0-2       DNP       6-7-1       DNP       DNP       0.1-0       DNP         vANDY       01/04/22       74-75       L       28-30       16-2-5       DNP       0-2-0       0-0-0       20-33       6-10-2       1-3-1       DNP       3-3-3       0-1-0       DNP       0-0-0       DNP         at TA&M       01/08/22       81-66       1       0-5-1       17-5-3       15-64       2-2-0       1-0-1       7-8-1       DNP <t< td=""><td>vs HOF</td><td>12/18/21</td><td>81-89</td><td>L</td><td>6-5-3</td><td>20-6-2</td><td>3-0-4</td><td>0-1-0</td><td>9-4-4</td><td>9-7-0</td><td>6-8-3</td><td>19-0-0</td><td>DNP</td><td>9-0-1</td><td>DNP</td><td></td><td>DNP</td><td>DNP</td></t<>	vs HOF	12/18/21	81-89	L	6-5-3	20-6-2	3-0-4	0-1-0	9-4-4	9-7-0	6-8-3	19-0-0	DNP	9-0-1	DNP		DNP	DNP
VANDY         01/04/22         74.75         L         28-30         16-2:5         DNP         0-2:0         0-0:0         20-3:3         6-10:2         1-3:1         DNP         3-3:3         0-1:0         DNP         0-0:0         DNP           at TA&M         01/08/22         87-66         L         10-3:1         31-5:3         0-0:0         0-1:0         13-77         9-6:0         10-1:2         10-2:0         DNP         0-1:0         7-8:1         DNP         DNP         DNP         DNP         DNP         DNP         DNP         0-0:0         2-1:1         0-0:0         2-1:1         0-0:0         2-1:1         0-0:0         2-1:1         0-0:0         2-1:1         0-0:0         DNP         DNP         DNP         DNP         DNP         0-0:0         2-1:1         0-0:0         DNP         DNP         DNP         0-0:0         DNP         DNP         0-0:0         DNP         DNP         0-0:0         DNP         DNP         0-0:0         DNP         DNP         0-0:0         DNP         DNP         DNP         DNP         DNP         DNP         DNP         DNP         DNP         DNP         DNP         DNP         DNP         DNP         DNP         DNP	ELON	12/21/21	81-55	W	2-0-1	15-7-2	3-0-1	7-5-2	1-6-6	0-1-0	3-6-1	21-2-1	DNP	14-3-0	15-7-0	0-0-0	0-1-0	0-0-0
at TA&M       01/08/22       81-86       L       10-3-1       31-5-3       0-0-0       0-1-0       13-7.7       9-6-0       10-11-2       1-0-2       DNP       0-1-0       7-8-1       DNP       DNP       DNP         MIZZOU       01/1/222       87-43       W       5-52       19-22       0-0-1       17-5-3       15-64       2-2-0       13-10-3       8-0-2       2-2-0       0-0-0       4-4-0       0-0-0       2-1-1       0-0-0         at LSU       01/15/22       65-58       W       8-6-0       19-3-4       0-0-0       2-2-0       7-8-3       12-4-0       11-13-1       6-1-0       DNP       DNP       DNP       0-0-0       DNP         USC       01/18/22       75-73       WOT       15-73       17-64       DNP       8-1-1       4-52       12-6-1       14-11-3       6-1-0       DNP       DNP       0-0-0       DNP <td>at MSU</td> <td>12/29/21</td> <td>68-81</td> <td>L</td> <td>19-3-0</td> <td>DNP</td> <td>0-1-1</td> <td>3-0-1</td> <td>15-5-4</td> <td>6-1-0</td> <td>9-7-6</td> <td>10-0-2</td> <td>DNP</td> <td>6-7-1</td> <td>DNP</td> <td>DNP</td> <td>0-1-0</td> <td>DNP</td>	at MSU	12/29/21	68-81	L	19-3-0	DNP	0-1-1	3-0-1	15-5-4	6-1-0	9-7-6	10-0-2	DNP	6-7-1	DNP	DNP	0-1-0	DNP
MIZZOU       01/12/22       87-43       W       5-52       19-22       0-0-1       17-5-3       15-64       2-2-0       13-10-3       8-0-2       2-2-0       0-0-0       4-4-0       0-0-0       2-1-1       0-0-0         at LSU       01/15/22       65-58       W       8-6-0       19-34       0-0-0       2-2-0       7-8-3       12-4-0       11-13-1       6-1-0       DNP       DNP       DNP       DNP       0-0-0       DNP         USC       01/18/22       75-59       W       12-6-0       17-7.5       DNP       54-0       7-5-1       13-6-1       44-13       6-1-0       DNP	VANDY	01/04/22	74-75	L	28-3-0	16-2-5	DNP	0-2-0	0-0-0	20-3-3	6-10-2	1-3-1	DNP	3-3-3	0-1-0	DNP	0-0-0	DNP
at LSU       01/15/22       65-58       W       8-6-0       19-3-4       0-0-0       2-2-0       7-8-3       12-4-0       11-13-1       6-1-0       DNP       DNP       DNP       DNP       0-0-0       DNP         USC       01/18/22       75-59       W       12-6-0       17-7-5       DNP       5-4-0       7-5-0       13-8-1       19-9-2       2-1-0       DNP       0-0-0       DNP       DNP       DNP       0-0-0       DNP       DNP       DNP       0-0-0       DNP <td< td=""><td>at TA&amp;M</td><td>01/08/22</td><td>81-86</td><td>L</td><td>10-3-1</td><td>31-5-3</td><td>0-0-0</td><td>0-1-0</td><td>13-7-7</td><td>9-6-0</td><td>10-11-2</td><td>1-0-2</td><td>DNP</td><td>0-1-0</td><td>7-8-1</td><td>DNP</td><td>DNP</td><td>DNP</td></td<>	at TA&M	01/08/22	81-86	L	10-3-1	31-5-3	0-0-0	0-1-0	13-7-7	9-6-0	10-11-2	1-0-2	DNP	0-1-0	7-8-1	DNP	DNP	DNP
USC         01/18/22         75-59         W         12-6-0         17-7-5         DNP         5-4-0         7-5-0         13-8-1         19-9-2         2-1-0         DNP         0-1-0         DNP         DNP         0-0-0         DNP         D	MIZZOU	01/12/22	87-43	W	5-5-2	19-2-2	0-0-1	17-5-3	15-6-4	2-2-0	13-10-3	8-0-2	2-2-0	0-0-0	4-4-0	0-0-0	2-1-1	0-0-0
TA&M         01/22/22         76-73         WOT         15-7-3         17-64         DNP         8-1-1         4-5-2         12-6-1         14-11-3         6-1-2         DNP         DNP         0-0-0         DNP <thd< td=""><td>at LSU</td><td>01/15/22</td><td>65-58</td><td>W</td><td>8-6-0</td><td>19-3-4</td><td>0-0-0</td><td>2-2-0</td><td>7-8-3</td><td>12-4-0</td><td>11-13-1</td><td>6-1-0</td><td>DNP</td><td>DNP</td><td>DNP</td><td>DNP</td><td>0-0-0</td><td>DNP</td></thd<>	at LSU	01/15/22	65-58	W	8-6-0	19-3-4	0-0-0	2-2-0	7-8-3	12-4-0	11-13-1	6-1-0	DNP	DNP	DNP	DNP	0-0-0	DNP
at OM       01/26/22       64-55       W       0-2-0       25-3-5       DNP       12-5-4       0-1-3       7-5-1       18-8-3       0-0-0       DNP       DNP       2-3-0       DNP       DNP       DNP         WVU       01/29/22       77-68       W       12-8-1       15-0-2       DNP       6-2-1       7-6-3       19-7-3       12-15-1       6-2-0       DNP       DNP       0-1-0       DNP <td>USC</td> <td>01/18/22</td> <td>75-59</td> <td>W</td> <td>12-6-0</td> <td>17-7-5</td> <td>DNP</td> <td>5-4-0</td> <td>7-5-0</td> <td>13-8-1</td> <td>19-9-2</td> <td>2-1-0</td> <td>DNP</td> <td>0-1-0</td> <td>DNP</td> <td>DNP</td> <td>0-0-0</td> <td>DNP</td>	USC	01/18/22	75-59	W	12-6-0	17-7-5	DNP	5-4-0	7-5-0	13-8-1	19-9-2	2-1-0	DNP	0-1-0	DNP	DNP	0-0-0	DNP
WVU         01/29/22         77-68         W         12-8-1         15-0-2         DNP         6-2-1         7-6-3         19-7-3         12-15-1         6-2-0         DNP         DO-0-0         44-1         0-3-1         DNP         O-0-0           MSU         02/05/22         63-55         W         5-3.0         14-64         DNP         5-5.1         6-1-1         6-4-2         10-9.0         10-2-2         DNP         DNP         0-2-1         DNP         DNP         DNP         DNP         DNP         0-1.0         14-10-0         13-11-2         6-4-2         DNP </td <td>TA&amp;M</td> <td>01/22/22</td> <td>76-73</td> <td>WOT</td> <td>15-7-3</td> <td>17-6-4</td> <td>DNP</td> <td>8-1-1</td> <td>4-5-2</td> <td>12-6-1</td> <td>14-11-3</td> <td>6-1-2</td> <td>DNP</td> <td>DNP</td> <td>0-0-0</td> <td>DNP</td> <td>DNP</td> <td>DNP</td>	TA&M	01/22/22	76-73	WOT	15-7-3	17-6-4	DNP	8-1-1	4-5-2	12-6-1	14-11-3	6-1-2	DNP	DNP	0-0-0	DNP	DNP	DNP
at UGA       02/02/22       99-73       W       31-44       23-9-6       3-1-0       0-2-1       2-1-1       10-1-1       14-8-1       9-1-7       3-1-0       0-0-0       4-4-1       0-3-1       DNP       0-0-0         MSU       02/05/22       63-55       W       5-3-0       14-6-4       DNP       5-5-1       6-1-1       6-4-2       10-9-0       10-2-2       DNP       DNP       7-6-2       DNP       DNP       DNP         AUB       02/08/22       80-76       WOT       9-4-2       28-5-3       DNP       0-1-0       10-4-0       14-10-0       13-11-2       6-4-2       DNP       DNP       0-2-1       DNP       DNP       DNP         at BAMA       02/12/22       67-68       L       19-9-2       12-1-3       DNP       0-1-0       4-6-2       6-7-0       22-10-1       21-3       DNP       DNP       DNP       DNP       DNP       DNP       DNP       DNP       DNP       0-1-0       14-6-0       7-4-1       8-10       13-14-0       0-1-1       DNP       DNP       DNP       DNP       DNP       DNP       DNP       DNP       DNP       DNP       DNP       DNP       DNP       DNP       DNP       DNP<	at OM	01/26/22	64-55	W	0-2-0	25-3-5	DNP	12-5-4	0-1-3	7-5-1	18-8-3	0-0-0	DNP	DNP	2-3-0	DNP	DNP	DNP
MSU         02/05/22         63-55         W         5-3-0         14-6-4         DNP         5-5-1         6-1-1         6-4-2         10-9-0         10-2-2         DNP         DNP         7-6-2         DNP         DNP         DNP           AUB         02/08/22         80-76         WOT         9-4-2         28-5-3         DNP         0-1-0         10-4-0         14-10-0         13-11-2         6-4-2         DNP         DNP         0-2-1         DNP <t< td=""><td>WVU</td><td>01/29/22</td><td>77-68</td><td>W</td><td>12-8-1</td><td>15-0-2</td><td>DNP</td><td>6-2-1</td><td>7-6-3</td><td>19-7-3</td><td>12-15-1</td><td>6-2-0</td><td>DNP</td><td>DNP</td><td>0-1-0</td><td>DNP</td><td>DNP</td><td>DNP</td></t<>	WVU	01/29/22	77-68	W	12-8-1	15-0-2	DNP	6-2-1	7-6-3	19-7-3	12-15-1	6-2-0	DNP	DNP	0-1-0	DNP	DNP	DNP
AUB         02/08/22         80-76         WOT         9-4-2         28-5-3         DNP         0-1-0         10-4-0         14-10-0         13-11-2         6-4-2         DNP         DNP         0-2-1         DNP         DNP         DNP           at BAMA         02/12/22         67-68         L         19-9-2         12-1-3         DNP         0-1-0         4-6-2         6-7-0         22-10-1         2-1-3         DNP	at UGA	02/02/22	99-73	W	31-4-4	23-9-6	3-1-0	0-2-1	2-1-1	10-1-1	14-8-1	9-1-7	3-1-0	0-0-0	4-4-1	0-3-1	DNP	0-0-0
at BAMA       02/12/22       67-68       L       19-9-2       12-1-3       DNP       0-1-0       4-6-2       6-7-0       22-10-1       2-1-3       DNP       DNP       2-4-0       DNP       DNP       DNP         at MIZZOU       02/15/22       76-57       W       23-5-1       17-5-4       DNP       12-11-1       11-1-2       0-0-0       13-11-4       0-1-1       DNP       0-0-0       0-1-0       DNP	MSU	02/05/22	63-55	W	5-3-0	14-6-4	DNP	5-5-1	6-1-1	6-4-2	10-9-0	10-2-2	DNP	DNP	7-6-2	DNP	DNP	DNP
at MIZZOU       02/15/22       76-57       W       23-5-1       17-5-4       DNP       12-11-1       11-1-2       0-0-0       13-11-4       0-1-1       DNP <td>AUB</td> <td>02/08/22</td> <td>80-76</td> <td>WOT</td> <td>9-4-2</td> <td>28-5-3</td> <td>DNP</td> <td>0-1-0</td> <td>10-4-0</td> <td>14-10-0</td> <td>13-11-2</td> <td>6-4-2</td> <td>DNP</td> <td>DNP</td> <td>0-2-1</td> <td>DNP</td> <td>DNP</td> <td>DNP</td>	AUB	02/08/22	80-76	WOT	9-4-2	28-5-3	DNP	0-1-0	10-4-0	14-10-0	13-11-2	6-4-2	DNP	DNP	0-2-1	DNP	DNP	DNP
UT         02/19/22         58-48         W         5-4-1         13-1-1         0-0-0         4-6-0         7-4-1         8-10-0         13-16-2         8-1-2         DNP<	at BAMA	02/12/22	67-68	L	19-9-2	12-1-3	DNP	0-1-0	4-6-2	6-7-0	22-10-1	2-1-3	DNP	DNP	2-4-0	DNP	DNP	DNP
at UF       02/22/22       82-74       W       11-6-1       22-6-3       DNP       0-1-0       19-6-4       12-4-1       15-10-3       3-0-1       DNP       DNP       0-0-0       DNP	at MIZZOU	02/15/22	76-57	W	23-5-1	17-5-4	DNP	12-11-1	11-1-2	0-0-0	13-11-4	0-1-1	DNP	0-0-0	0-1-0	DNP	DNP	DNP
UK         02/26/22         75-73         W         13-6-0         30-1-8         DNP         5-3-0         5-2-2         4-2-0         16-12-2         0-0-1         DNP         DNP         2-3-1         DNP         DNP         DNP           LSU         03/02/22         77-76         W         23-51         12-7-5         DNP         0-0-0         4-1-4         18-4-1         19-10-1         0-1-0         DNP         DNP         1-1-0         DNP         DN	UT	02/19/22	58-48	W	5-4-1	13-1-1	0-0-0	4-6-0	7-4-1	8-10-0	13-16-2	8-1-2	DNP	DNP	DNP	DNP	DNP	DNP
LSU         03/02/22         77-76         W         23-5-1         12-7-5         DNP         0-0-0         4-1-4         18-4-1         19-10-1         0-1-0         DNP         DNP         1-1-0         DNP         DNP         DNP           at UT         03/05/22         74-78         L         15-30         20-5-4         2-2-2         0-5-1         4-1-0         DNP         9-7-1         15-0-3         DNP         3-0-0         6-8-0         DNP <t< td=""><td>at UF</td><td>02/22/22</td><td>82-74</td><td>W</td><td>11-6-1</td><td>22-6-3</td><td>DNP</td><td>0-1-0</td><td>19-6-4</td><td>12-4-1</td><td>15-10-3</td><td>3-0-1</td><td>DNP</td><td>DNP</td><td>0-0-0</td><td>DNP</td><td>DNP</td><td>DNP</td></t<>	at UF	02/22/22	82-74	W	11-6-1	22-6-3	DNP	0-1-0	19-6-4	12-4-1	15-10-3	3-0-1	DNP	DNP	0-0-0	DNP	DNP	DNP
at UT       03/05/22       74-78       L       15-30       20-5-4       2-2-2       0-5-1       4-1-0       DNP       9-7-1       15-0-3       DNP       3-0-0       6-8-0       DNP       DNP       DNP         vs LSU       03/11/22       79-67       W       7-5-2       19-6-3       DNP       7-7-1       0-0-0       22-10-2       6-11-2       18-1-2       DNP       DNP       0-2-0       DNP       DNP       DNP       DNP         vs TA&M       03/12/22       64-82       L       20-3-0       5-4-5       5-0-0       0-3-0       11-2-4       18-3-1       4-9-2       1-0-1       DNP       0-0-0       DNP	UK	02/26/22	75-73	W	13-6-0	30-1-8	DNP	5-3-0	5-2-2	4-2-0	16-12-2	0-0-1	DNP	DNP	2-3-1	DNP	DNP	DNP
vs LSU         03/11/22         79-67         W         7-5-2         19-6-3         DNP         7-7-1         0-0-0         22-10-2         6-11-2         18-1-2         DNP         D.P         0-2-0         DNP         DNP         DNP           vs TA&M         03/12/22         64-82         L         20-30         5-4-5         5-0-0         0-3-0         11-2-4         18-3-1         4-9-2         1-0-1         DNP         0-0-0         DNP	LSU	03/02/22	77-76	W	23-5-1	12-7-5	DNP	0-0-0	4-1-4	18-4-1	19-10-1	0-1-0	DNP	DNP	1-1-0	DNP	DNP	DNP
vs TA&M 03/12/22 64-82 L 20-3-0 5-4-5 5-0-0 0-3-0 11-2-4 18-3-1 4-9-2 1-0-1 DNP 0-0-0 0-0-0 DNP DNP DNP vs UVM 03/17/22 75-71 W 21-9-3 17-7-4 0-0-0 2-1-1 14-3-3 6-5-0 13-10-1 2-0-0 DNP DNP DNP DNP DNP DNP DNP DNP vs NMSU 03/19/22 53-48 W 9-8-3 18-4-3 DNP 0-1-0 2-3-1 7-2-0 10-15-3 7-0-0 0-0-0 DNP DNP 0-0-0 DNP 0-0-0 DNP 0-0-0 vs GONZ 03/24/22 74-68 W 6-2-1 21-6-6 DNP 15-7-1 6-3-2 9-7-0 15-12-3 2-0-0 DNP DNP 0-0-0 DNP 0-0-0 DNP DNP DNP DNP	at UT	03/05/22	74-78	L	15-3-0	20-5-4	2-2-2	0-5-1	4-1-0	DNP	9-7-1	15-0-3	DNP	3-0-0	6-8-0	DNP	DNP	DNP
vs UVM 03/17/22 75-71 W 21-9-3 17-7-4 0-0-0 2-1-1 14-3-3 6-5-0 13-10-1 2-0-0 DNP DNP DNP DNP DNP DNP DNP DNP vs NMSU 03/19/22 53-48 W 9-8-3 18-4-3 DNP 0-1-0 2-3-1 7-2-0 10-15-3 7-0-0 0-0-0 DNP DNP 0-0-0 DNP 0-0-0 DNP 0-0-0 vs GONZ 03/24/22 74-68 W 6-2-1 21-6-6 DNP 15-7-1 6-3-2 9-7-0 15-12-3 2-0-0 DNP DNP 0-0-0 DNP 0-0-0 DNP DNP DNP DNP	vs LSU	03/11/22	79-67	W	7-5-2	19-6-3	DNP	7-7-1	0-0-0	22-10-2	6-11-2	18-1-2	DNP	DNP	0-2-0	DNP	DNP	DNP
vs NMSU 03/19/22 53-48 W 9-8-3 18-4-3 DNP 0-1-0 2-3-1 7-2-0 10-15-3 7-0-0 0-0-0 DNP DNP 0-0-0 DNP 0-0-0 vs GONZ 03/24/22 74-68 W 6-2-1 21-6-6 DNP 15-7-1 6-3-2 9-7-0 15-12-3 2-0-0 DNP DNP 0-0-0 DNP DNP DNP DNP DNP	vs TA&M	03/12/22	64-82	L	20-3-0	5-4-5	5-0-0	0-3-0	11-2-4	18-3-1	4-9-2	1-0-1	DNP	0-0-0	0-0-0	DNP	DNP	DNP
vs GONZ 03/24/22 74-68 W 6-2-1 21-6-6 DNP 15-7-1 6-3-2 9-7-0 15-12-3 2-0-0 DNP DNP 0-0-0 DNP DNP DNP	vs UVM	03/17/22	75-71	W	21-9-3	17-7-4	0-0-0	2-1-1	14-3-3	6-5-0	13-10-1	2-0-0	DNP	DNP	DNP	DNP	DNP	DNP
	vs NMSU	03/19/22	53-48	W	9-8-3	18-4-3	DNP	0-1-0	2-3-1	7-2-0	10-15-3	7-0-0	0-0-0	DNP	DNP	0-0-0	DNP	0-0-0
vs DUKE 03/26/22 69-78 L 14-1-2 14-44 DNP 7-3-0 9-3-1 4-3-1 19-10-3 2-1-1 DNP DNP 0-0-0 DNP DNP DNP	vs GONZ	03/24/22	74-68	W	6-2-1	21-6-6	DNP	15-7-1	6-3-2	9-7-0	15-12-3	2-0-0	DNP	DNP	0-0-0	DNP	DNP	DNP
	vs DUKE	03/26/22	69-78	L	14-1-2	14-4-4	DNP	7-3-0	9-3-1	4-3-1	19-10-3	2-1-1	DNP	DNP	0-0-0	DNP	DNP	DNP

# ARKANSAS RAZORBACKS 2021-22 STARTING LINEUPS

ate	Opponent						1st SUB(S)	<u>Outcome</u>	RECORD BY	LINEUP:					RECORD BY	STAR	TER
ov. 9			Notae	Toney	K. Robinson	Umude	Williams	W, 74-61	K. Robinson	Notae	Davis	Toney	Umude	1-0	Notae	35	28-
ov. 13		Davis	Notae	Toney	Williams	Vanover	Lykes	W, 86-69	Davis	Notae	Toney	Williams	Vanover	8-1	Williams	35	26-
ov. 17		Davis	Notae	Toney	Williams	Vanover	Umude	W, 93-80	K. Robinson	Davis	Toney	Umude	Williams	0-1	Toney	33	27-
	vs K-State	Davis	Notae	Toney	Williams	Vanover	Umude	W, 72-64	Lykes	Notae	J. Robinson	Wade	Vanover	1-0	Umude	25	18-
	vs Cincy	Davis	Notae	Toney	Williams	Vanover	Lykes/Umude	W, 73-67	Lykes	Davis	J. Robinson	Wade	Williams	0-1	Wade	24	19-
	PENN	Davis	Notae	Toney	Williams	Vanover	Umude	W, 76-60	Notae	Davis	J. Robinson	Umude	Williams	0-1	Davis	14	9-
ec. 1		Davis	Notae	Toney	Williams	Vanover	Lykes	W, 97-60	Notae	J. Robinson	Toney	Umude	Williams	0-1	Vanover	10	9.
ec. 4		Davis	Notae	Toney	Williams	Vanover	Umude	W, 93-78	Notae	Toney	Wade	Johnson	Williams	1-0	J. Robinson	4	- 15
ec. 7		Davis	Notae	Toney	Williams	Vanover	Lykes	W, 86-66	Notae	Toney	Umude	Wade	Williams	17-3	Lykes	2	1-
	vs OU	Davis	Notae	Toney	Williams	Vanover	Lykes	L, 66-88	Notae	Davis	Umude	Wade	Williams	0-1	K. Robinson	2	1-
	vs HOF	Davis	K. Robinson		Williams	Umude	Notae	L, 81-89							Johnson	1	1-(
	ELON	Lykes	Notae	Wade		Vanover	JWill/Toney/Davis										
	at MSU		Lykes	Wade	Williams	J. Robinson		L, 68-81							RECORD BY	1ST S	UB
	VANDY	Davis	Notae	Umude		J. Robinson	Toney	L, 74-75							(includi	ng ties	<u>s)</u>
		J. Robinson	Notae	Toney	Williams	Umude	Davis	L, 81-86							Davis	17	14-
	MIZZOU	Wade	Notae	Toney	Williams	Johnson	Umude/Lykes	W, 87-43							Lykes	9	6-
	at LSU	Wade	Notae	Toney	Williams	Umude	Davis	W, 65-58							Úmude	6	6-
	S CAR	Wade	Notae	Toney	Williams	Umude	Davis	W, 75-59							Johnson	3	2-
	TX A&M	Wade	Notae	Toney	Williams	Umude	Davis (of	:) W, 76-73							Toney	2	0-7
	at OM	Wade	Notae	Toney	Williams	Umude	Davis	W, 64-55							Williams	1	1-(
an. 29		Wade	Notae	Toney	Williams	Umude	Davis	W, 77-68							Notae	1	0-
	at UGA	Wade	Notae	Toney	Williams	Umude	Davis	W, 99-73									
eb. 5		Wade	Notae	Toney	Williams	Umude	Davis	W, 63-55									
eb. 8		Wade	Notae	Toney	Williams	Umude	Johnson/Lykes (ot										
	at Bama	Wade	Notae	Toney	Williams	Umude	Davis	L, 67-68									
	at Mizzou	Wade	Notae	Toney	Williams	Umude	Davis	W, 76-57									
	TENN	Wade	Notae	Toney	Williams	Umude	Davis	W, 58-48									
	at FLA	Wade	Notae	Toney	Williams	Umude	Davis	W, 82-74									
eb. 26		Wade	Notae	Toney	Williams	Umude	Davis	W, 75-73									
ar. 2		Wade	Notae	Toney	Williams	Umude	Davis	W, 77-76									
	at TENN	Davis	Notae	Wade	Williams	Umude	Lykes	L, 7478									
	vs LSU	Wade	Notae	Toney	Williams	Umude	Davis	W, 79-67									
	vs TX A&M	Wade	Notae	Toney	Williams	Umude	Lykes	L, 64-82									
lar. 17	vs UVM	Wade	Notae	Toney	Williams	Umude	Davis	W, 75-71									
ar. 19	vs NM ST	Wade	Notae	Toney	Williams	Umude	Davis	W, 53-48									
ar. 24	vs ZAG	Wade	Notae	Toney	Williams	Umude	Johnson	W, 74-68									
ar 26	vs Duke	Wade	Notae	Toney	Williams	Umude	Davis/Johnson	L, 69-78									

# **ARKANSAS RAZORBACKS** 2020-21 SPECIALTY STATS (ARKANSAS/OPPONENT)

	Pts Off	Pts in	2nd	Fast			Lead				Best Ark				Best Opp	Ark	Орр	
Opponent	TO	Paint	Chance	Break	Bench	Ties	Chng	Ark L	argest Lea	d	Run	Орр	Largest Le	ad	Run	Led	Led	<b>Gm Tied</b>
MERCER	21 / 10	36 / 8	15/3	14/0	20 / 12	4	10	15	0:19	2nd	11-0	10	2:57	1st	7-0	24:21	13:26	2:13
GARDNER-WEBB	15/8	34 / 20	15/3	12/3	33 / 25	2	2	31	7:42	2nd	14-0	6	6:46	1st	8-0	31:08	5:15	3:37
NORTHERN IOWA	20/8	42 / 16	11 / 16	20 / 12	40 / 20	10	18	13	0:18	2nd	13-0	6	5:49	1st	9-0	23:52	10:38	5:43
vs Kansas State	13/17	30 / 34	16/8	9/8	24 / 28	1	0	18	HALFT	IME	8-0				7-0	39:18		0:42
vs Cincinnati	14/13	28 / 28	14 / 4	8/6	20 / 27	11	14	6	0:01	2nd	8-0	4	5:57	2nd	6-0	18:18	16:51	4:51
PENN	16/14	48 / 22	16/7	13/4	21/22	2	2	22	15:50	2nd	9-0	3	18:49	1st	9-0	36:25	2:12	1:23
CENTRAL ARK	29/13	60 / 16	9/2	32 / 22	45 / 17	3	4	37	0:49	2nd	12-0	2	8:19	1st	5-0	37:27	0:42	1:51
LITTLE ROCK	23/12	48 / 16	9/6	21/5	32 / 35	0	2	17	17:32	2nd	7-0	1	19:27	1st	8-0	38:43	1:00	0:17
CHARLOTTE	14 / 10	50 / 38	18/6	17/9	18 / 22	2	5	20	0:36	2nd	10-0	3	18:49	1st	6-0	34:24	3:53	1:43
vs Oklahoma	24 / 17	22 / 24	2/6	6/12	14 / 14	0	0				9-0	26	1:09	2nd	17-0		39:16	0:44
vs Hofstra	10/22	26 / 44	6/8	27 / 11	48/9	4	4	3	13:42	1st	11-0	14	8:26	2nd	10-0	0:43	35:46	3:31
ELON	19/12	26 / 22	15/8	19/1	24 / 18	5	6	30	7:08	2nd	17-0	5	6:11	1st	13-0	32:07	4:08	3:53
at Miss State	12/25	28 / 32	6/14	9/13	25 / 20	7	6	5	12:12	1st	5-0	16	4:57	2nd	7-0	27:59	6:09	5:53
VANDERBILT	23 / 20	30 / 24	5/9	14 / 13	21/22	8	16	9	0:56	1st	7-0	6	1:50	2nd	10-0	19:04	17:05	3:52
at Texas A&M	16/28	32 / 34	20/9	5/15	21/34	3	3	11	13:33	1st	10-0	17	11:01	2nd	160	13:23	25:35	1:02
MISSOURI	26/4	44 / 22	20/6	17/8	32 / 2	0	0	44	2:00	2nd	19-0	-			4-0	39:43		0:17
at LSU	20/13	30 / 28	13/10	10/5	13 / 30	9	7	7	0:11	2nd	10-0	8	9:01	2nd	7-0	28:32	6:48	4:40
SOUTH CAROLINA	19/10	42 / 22	18 / 12	10/7	9 / 20	6	10	17	1:42	2nd	13-0	7	0:03	1st	7-0	27:24	10:41	1:55
TEXAS A&M	17 / 21	26 / 24	19/9	3/16	10 / 47	4	2	16	11:32	1st	10-0	2	4:16	OT	9-0	41:28	1:24	2:08
at Ole Miss	12/12	20 / 28	5/9	5/6	2/12	2	2	16	4:26	2nd	13-0	1	7:14	1st	6-0	38:03	1:12	0:45
WEST VIRGINIA	36 / 14	36 / 26	18/13	23 / 15	13 / 22	0	0	19	16:08	2nd	8-0	-			12-0	39:48		0:12
at Georgia	26 / 20	48 / 30	11/6	18 / 19	21 / 26	3	7	28	1:51	2nd	9-0	8	12:15	1st	10-0	24:50	12:33	2:37
MISS STATE	8/7	32 / 24	15/10	18/8	23/6	9	1	9	6:03	2nd	8-0	2	19:44	1st	8-0	29:18	2:13	9:05
AUBURN	24 / 10	28 / 34	12 / 22	16/2	16 / 13	15	17	12	4:13	1st	9-0	5	2:40	2nd	7-0	24:09	13:30	7:21
at Alabama	22/28	20 / 30	10/8	6/14	8 / 29	2	5	5	19:36	1st	11-0	13	9:01	2nd	8-0	4:49	34:11	1:00
at Missouri	17/8	20 / 32	12/9	7/7	11 / 15	2	0	21	19:44	2nd	15-0				9-0	38:08		1:52
TENNESSEE	13/2	18 / 14	8/12	9/7	15/19	3	12	10	0:06	2nd	7-0	3	15:22	1st	6-0	36:45	9:14	4:01
at Florida	8/9	38 / 32	16/8	7/7	22/9	8	7	8	0:07	2nd	8-0	8	16:19	1st	6-0	19:11	18:18	3:06
KENTUCKY	20/15	36 / 42	7/13	9/16	7 / 24	5	17	13	13:10	1st	15-0	4	9:35	2nd	9-0	29:56	7:20	2:44
LSU	16/13	32 / 28	11 / 21	11 / 7	5/34	6	8	5	19:10	1st	6-0	7	6:31	2nd	7-0	20:09	17:59	2:09
at Tennessee	19/15	18 / 14	14 / 10	16/8	26 / 23	0	0				10-0	24	4:18	1st	10-0		39:48	0:12
vs LSU (SEC)	6/16	28 / 24	7/9	14 / 10	18 / 24	2	2	17	14:23	2nd	19-0	4	4:04	1st	7-0	31:14	6:25	2:21
vs Texas A&M (SEC)	12/18	30 / 36	4/13	10 / 13	17 / 29	0	0				8-0	23	1:21	2nd	10-0		37:34	2:26
vs Vermont (NCAA)	9/1	28 / 30	12/10	4/4	16/10	9	9	9	19:29	2nd	9-0	5	18:01	1st	12-0	25:57	9:55	4:08
vs NM State (NCAA)	15/11	22/16	4/5	15/0	9/3	5	5	13	1:53	1st	10-0	2	19:25	1st	8-0	31:32	3:08	5:20
vs Gonzaga (NCAA)	10/8	36 / 34	9/7	14 / 17	8/5	1	9	9	6:38	2nd	9-0	8	6:52	1st	9-0	21:46	17:35	0:39
vs Duke (NCAA)	21/12	34 / 46	8/10	3/6	11/9	3	1	3	16:40	1st	6-0	18	6:31	2nd	10-0	3:51	33:33	2:36

## **DEFENSIVE TOUCHES**

(Deflections • Blocks • Steals - ARK career Only unless noted\*)

Player	17-18	18-19	19-20	20-21	21-22	Career
Davis	-	-	-	160	139	299
Johnson	-	NA	NA	RS	37	37
Lykes	NA	NA	NA	NA	118	118
Moore	-	-	-	-	0	0
Notae	NA	NA	RS	133	238	371
J. Robinson	-	-	-	NA	16	16
K. Robinson	-	-	-	4	20	24
Toney	-	NA	NA	NA	126	126
Umude	NA	NA	NA	NA	149	149
Vanover	-	NA	RS	104	21	125
Wade	NA	JC	NA	NA	95	95
Williams	-	-	-	81	215	296

#### MOST IN A GAME 2021-22:

- 17 Notae (AUB)
- 15 Williams (A&M) Notae (vs NM St)
- 13 Notae (Vandy) Williams (OM) 12 Wade (MIZ) • Williams (UK)
- 11 Notae (K-ST) Notae (@Bama)
- 10 Notae (CLT) Williams (CLT) Williams (@MSU) Umude (USC) • Toney (A&M) • Williams (vs LSU)

**BLACK** INDICATES LARGEST UA LEAD IN A LOSS

## **CHARGES DRAWN**

(ARK career Only unless noted\*)

Player	17-18	18-19	19-20	20-21	21-22	Career
Davis	-	-	-	2	0	2
Johnson	-	NA	NA	RS	4	4
Lykes	NA	NA	NA	NA	16	16
Moore	-	-	-	-	0	0
Notae	NA	NA	RS	6	3	9
J. Robinson	-	-	-	0	0	0
K. Robinson	-	-	-	2	1	3
Toney	-	3*	4*	4*	1	12*
Umude	NA	NA	NA	NA	3	3
Vanover	-	NA	RS	0	0	0
Wade	NA	JC	NA	NA	0	0
Williams	-	-	-	16 #	54%	70

### MOST IN A GAME 2021-22:

- 4 Williams (Cincy) Williams (@LSU) Williams (TEN)
- 3 Williams (GWU) Lykes (OU) Williams (@A&M)
- Williams (@UGA) Williams (MS ST) Williams (AUB)
- Williams (@FLA) Williams (LSU)
- # team leader
- % NCAA leader

## REDINDICATES UA LARGEST DEFICITS/ COMEBACKS IN A WIN

#### DUNKS

(ARK career Only unless noted\*)

Player	17-18	18-19	19-20	20-21	21-22	Career
Davis	-	-	-	5	6	11
Johnson	-	NA	NA	RS	2	2
Lykes	NA	NA	NA	NA	0	0
Moore	-	-	-	-	0	0
Notae	NA	1*	RS	3	3	7
J. Robinson	-	-	-	0	1	1
K. Robinson	-	-	-	0	0	0
Toney	NA	7*	9*	6*	25	47*
Umude	NA	NA	NA	NA	27	27
Vanover	-	NA	RS	20	5	25
Wade	NA	JC	23*	12*	19	53*
Williams	-	-	-	3	15	18

MOST IN A GAME 2021-22:

3 Umude (K-State)

# AST TIME AN ARKANSAS PLAYER...

## • SCORING •

Scored 30 Points: 31 Stanley Umude at Georgia (02/02/22) Scored 40 Points: 40 Mason Jones vs Auburn (02/04/20) Scored 50 Points: 51 Rotnei Clarke vs. Alcorn State (11/13/09) RECORD: 51 Rotnei Clarke vs. Alcorn State (11/13/09)

#### • FIELD GOALS MADE •

Made 15 Field Goals: 15 (15-21) Rotnei Clarke vs. Alcorn State (11/13/09) Made 20 Field Goals: 20 (2-30) Dean Tolson vs. Texas A&M (03/02/74) RECORD: 20 (20-30) Dean Tolson vs. Texas A&M (03/02/74)

### • FIELD GOALS ATTEMPTED •

Attempted 20 Field Goals: 20 (7-20) JD Notae Auburn (02/08/22) Attempted 25 Field Goals: 26 (11-26) JD Notae vs Mercer (11/09/21) RECORD: 30 (20-30) Dean Tolson vs. Texas A&M (03/02/74)

### • FIELD GOAL PERCENTAGE •

Shot 100% FG (Min. 7 att): Daniel Gafford (7-7) at Texas Tech (01/26/19) RECORD (min 8 att): 100% 8x - Best: Daryll Saulsberry (10-10) 1975

### • 3-POINTERS MADE •

Made 7 3-pointers: 8 (8-11) Mason JOnes at Texas A&M (03/07/20) Made 10 3-pointers: 10 (10-13) by Isaiah Joe vs. FIU (12/01/18) Made 11-Plus 3-pointers: 13 (13-17) by Rotnei Clarke vs. Alcorn State (11/13/09) RECORD: 13 (13-17) by Rotnei Clarke vs. Alcorn State (11/13/09) (SEC record)

#### 3-POINTERS ATTEMPTED •

Attempted 15 3-Pointers: 15 (6-15) Isaiah Joe at Texas A&M (03/07/20) Attempted 20 3-Pointers: 24 (10-24) Pat Bradley vs. North Texas (12/30/98) RECORD: 24 (10-24) Pat Bradley vs. North Texas (12/30/98) (SEC record)

## • FREE THROWS MADE •

Made 10 Free Throws: 10 JD Notae (10-13) vs LSU (03/11/22) Made 15 Free Throws: 16 (16-19) Moses Moody vs Alabama (02/24/21) Made 20 Plus Free Throws: 22 (22-24) Martin Terry vs. Texas A&M (01/22/72) RECORD: 22 (22-24) by Martin Terry vs. Texas A&M (01/22/72)

## • FREE THROWS ATTEMPTED •

Attempted 15 Free Throws: 19 (16-19) Mason Jones vs Tennessee (02/26/20) Attempted 20 Free Throws: 21 (18-21) Moses Moody vs Alabama (02/24/21) Attempted 24 Plus Free Throws: 24 (22-24) Martin Terry vs. Texas A&M (01/22/72) RECORD: 24 (22-24) Martin Terry vs. Texas A&M (01/22/72)

### • FREE THROW PERCENTAGE •

Shot 100% FT (min 10 att): Chris Lykes (12-12) vs Elon (12/21/21) RECORD (min. 11 att): 9x - Best: Tommy Boyer (18-18) in 1963

#### • REBOUNDS •

Grabbed 15-19 Rebounds: 15 Jaylin Williams vs New Mexico State (03/19/22) Grabbed 20-Plus Rebounds: 23 Nick Davis vs. Jackson State (11/21/97) RECORD: 23 by Nick Davis vs. Jackson State (11/21/97) • Grabbed 10 Offensive Rebounds: 111 Justin Smith vs Oral Roberts (03/27/21) Grabbed 10 Defensive Rebounds: 12 Jaylin Williams vs Kentucky (02/26/22)

### • ASSISTS •

Had 10 Assists: 10 by Jalen Tate vs Georgia (01/09/21) Had 15 Assists: 15 by Dontell Jefferson vs. Portland State (11/18/05) RECORD: 15 by Dontell Jefferson vs. Portland State (11/18/05)

#### • STEALS •

Had 5 Steals: 5 Davonte Davis vs Auburn (02/08/22) Had 6-7 Steals: 6 Jaylin Williams vs Texas A&M (01/22/22) Had 8-9 Steals: 8 JD Notae vs New Mexico State (03/19/22) RECORD: 9 by Robert Shepard at Arizona (12/06/92)

## • BLOCKED SHOTS •

Had 5 Blocks: 5 Connor Vanover at Oklahoma State (01/30/21) Had 6-9 Blocks: 6 Connor Vanover vs North Texas (11/28/20) Had 10 Blocks: 10 Steven Hill vs. Texas State (12/06/05) RECORD: 10 Steven Hill vs. Texas St. (12/06/05) & Oliver Miller vs. Texas (02/04/90)

#### • TURNOVERS •

Committed 5-9 Turnovers: 6 JD Notae vs New Mexico State (03/19/22) Committed 10 Plus Turnovers: 10 Courtney Fortson at South Carolina (02/21/09)

### MINUTES PLAYED •

39 Minutes (Regulation): 39:40 Trey Wade at Ole Miss (01/26/22) 40 Minutes (Regulation): 40:00 2x Stanley Umude vs Vermont & NM State (03/17&19/22) 40 Minutes (OT): 3 vs Auburn (02/08/22)

JD Notae (41:24) - Au'Diese Toney (40:38)

45 Plus Minutes: 47 by BJ Young vs. Auburn (01/16/13)

## • MISCELLANEOUS •

2 Players Scored 20+ Pts In Same Game: Stanley Umude (31) & JD Notae (23) at Georgia (02/02/22) 3 Players Scored 20+ Pts in Same Game: at South Carolina (03/02/20) Moses Moody (28), Justin Smith (22) and JD Notae (21) 2 Players Scored 20+ Pts In Back-To-Back Gms: Mason Jones (37/26) & Isaiah Joe (22/26) vs Tennessee (02/26/20) and at Georgia (02/29/20) 2 Players Scored 20+ Pts In 3 Straight: Mason Jones (41/20/21) & Isaiah Joe (20/21/24) vs Tulsa (12/14/19), Valpo (12/21/19) and Indiana (12/29/19) 8 Players Scored in Double Digits: Mississippi Valley State (11/25/20) Connor Vanover (25), Desi Sills (19), Moses Moody (16), Vance Jackson (15) Khalen Robinson (15), Justin Smith (13), JD Notae (13), Jalen Tate 12) Scored 20 or More Points in Five-Plus Consecutive Games: (5) by Mason Jones 37. 26. 36. 30. 22 (02/26/20 to 03/11/20) Scored 20 or More Points in 10-Plus Consecutive Games: (11) by Todd Day Scored 20 or More Points in 10-Plus Consecutive Games: (11) by Todd Day 20, 23, 26, 26, 22, 31, 23, 21, 27, 21, 20 (12/01/90 to 01/12/91)
Scored 30 or More Points in 3 Straight Games: Mason Jones (only Razorback) 34 vs. S. Carolina (01/29/20), 30 at Alabama (02/01/20), 40 vs Auburn (02/04/20)
Most Points in Back-To-Back Games: 82 by Martin Terry 35 at TCU (02/20/73) and 47 vs. SMU (02/24/73)
Consecutive Free Throws Made: 48 by Ricky Medlock (20 gms; 12/21/74 to 03/04/75)
Double-Double: Pts/Rebs: Jaylin Williams (19 pts & 10 rebs) vs Duke 03/26/22
Double-Double: Pts/Rsists: Jalen Tate (15 & 10) vs Georgia (01/09/21)
Two Players with Double-Double: In Same Game at Missouri (02/05/22) Two Players with Double-Double in Same Game: at Missouri (02/15/22) Jaylin Williams (13 pts & 11 rebs) and Trey Wade (12 pts & 11 rebs) 5 Straight Double-Doubles: (7) Jaylin Williams 13 & 11 vs AUB); 22 & 10 at BAMA; 13 & 11 at MIZ; 13 & 16 vs TENN; 15 & 10 at FLA; 16 & 12 vs UK; 19 & 10 vs LSU 3+ Straight Double-Doubles in SEC: (5) Jaylin Williams (AUB/@Bama/@MIZ/TEN/@FLA/UK/LSU) Most Consecutive Double-Doubles: 9 by Dean Tolson (1973-74) and 6 by Derek Hood (1998-99) Theor Dirace with Double Double is Gene Generum Alberne (01/(10)). Marchaum Dewall Three Players with Double-Double in Same Game: vs Alabama (01/16/10) – Marshawn Powell 18 pts, 10 rebs), Mike Washington (17 pts, 13 rebs) and Courtney Fortson (12 pts, 10 assists) Had 5-Plus Assists in 5-Plus Consecutive Games: (6) by Jalen Harris 11, 6, 10, 12, 7, 10 (11/21/81 thru 12/15/18) Had 10 or More Assists in Back-to-Back Games: Jalen Harris 10 vs. FIU (12/01/18) and 12 at Colorado State (12/05/18) Three-Plus Players with 5-Plus Assists in a Game: vs. Montana State (11/21/18) Jalen Harris (11), Isaiah Joe (5) and Desi Sills (5)

Had 5 or More Steals in Back-to-Back Games: Ronnie Brewer 5 vs. Western Illinois (01/01/06) and 5 vs. Mississippi State (01/07/06)

# LAST TIME AN OPPONENT PLAYER...

#### • SCORING •

Scored 30 Points: 31 Oscar Tshiebwe vs Kentucky (02/26/22) Scored 40 Points: 45 Jodie Meeks vs. Kentucky (02/14/09) Scored 50 Points: 56 Oscar Robertson vs. Cincinnati (03/15/58) (most on record)

#### • FIELD GOALS MADE •

Made 15 Field Goals: 17 (17-24) Jodie Meeks vs. Kentucky (02/14/09) Made 20 Field Goals: 21 Oscar Robertson vs. Cincinnati (03/15/58) (most on record)

### • FIELD GOALS ATTEMPTED •

Attempted 20 Field Goals: 21 (13-21) Oscar Tshiebwe vs Kentucky (02/26/22) Attempted 25 Field Goals: 28 (11-28) Devan Downey vs. South Carolina (02/17/10)

• FIELD GOAL PERCENTAGE •

Shot 100% FG (Min. 7 att): Adam Wing (8-8) vs. Evansville (12/08/15)

• 3-POINTERS MADE •

Made 7 3-pointers: 7 (7-15) Tyler Hall vs. Montana State (11/21/18) Made 10 3-pointers: 10 (10-19) Lance Weems at Auburn (01/06/96)

## 3-POINTERS ATTEMPTED •

Attempted 15 3-pointers: 15 (7-15) Tyler Hall vs. Montana State (11/21/18) Attempted 20 3-pointers: 22 (5-22) Jeff Fryer vs. Loyola Marymount (03/16/89)

• FREE THROWS MADE •

Made 10 Free Throws: 12 (12-15) Xavier Pinson (01/02/21) Made 15 Free Throws: 15 (15-17) Keyontae Johnson at Florida (02/18/20)

### • FREE THROWS ATTEMPTED •

Attempted 15 Free Throws: 15 (12-15) Xavier Pinson (01/02/21) Attempted 20 Free Throws: 24 (18-24) Frank Williams vs. Illinois (12/08/01)

FREE THROW PERCENTAGE •

Shot 100% FT (min 10 att): 14-14 Grant Williams at Tennessee (01/15/19)

## • REBOUNDS •

Grabbed 15-19 Rebounds: 18 Oscar Tshiebwe vs Kentucky (02/26/22) Grabbed 20 Rebounds: 20 Antonio McDyess vs. Alabama (03/11/95)

• Grabbed 10 Offensive Rebounds: 11 Tyler Davis at Texas A&M (01/30/18)

Grabbed 10 Defensive Rebounds: 10 Oscar Tshiebwe vs Kentucky (02/26/22)

ASSISTS •

Had 10 Assists: 11 Tremont Waters vs. LSU (01/12/19) Had 13 Assists: 13 Chuck Evans at Mississippi State (01/27/93) (on record)

Had 5 Steals: 6 Alpha Diallo at Providence (03/19/19) Had 8 Steals: 8 Terry Conerway vs. Texas State (12/21/02)

## • BLOCKED SHOTS •

Had 6-9 Blocks: 7 Walker Kessler vs Auburn (02/08/22) Had 10 Plus Blocks: 10 P.J. Roberson vs. Grambling State (11/26/11)

# • TURNOVERS •

Committed 7-9 Turnovers: 7 Wendell Green Jr vs Auburn (02/08/22) Committed 10 Plus Turnovers: 12 Devin Gibson vs. UTSA (12/12/07)

# LAST TIME ARKANSAS HIGHS...

• SCORING •

Scored 100-119 Points: 101 at South Carolina (103/02/21) Scored 120-Plus Points: 142 vs. Mississippi Valley State (11/25/20) Scored 50 Points in 1st Half: 53 at Georgia (02/02/22) Scored 50 Points in 2nd Half: 56 vs Central Arkansas (12/01/21) Scored 60 or More Points in a Half: 61 (1st) vs. Miss Valley State (11/25/20) Scored 70 or More Points in a Half: 71 (1st) vs. Alcorn (11/13/09) Scored 80 or More Points in a Half: 81 (2nd) vs. Miss Valley State (11/2520) Most Points in a Half: 88 (2nd) vs. U.S. International (12/09/89)

## • FIELD GOALS MADE •

Made 40 Field Goals: 40 (40-71) at Georgia (02/02/22) Made 50 Field Goals: 57 (57-99) vs. Troy (12/10/96) RECORD: 68 (68-101) vs. U.S. International (12/09/89)

## • FIELD GOALS ATTEMPTED •

Attempted 80 Field Goals: 86 (48-86) vs Miss Valley State (11/25/20) Attempted 90 Field Goals: 99 (57-99) vs. Troy (12/10/96) Attempted 100 Field Goals: 101 (68-101) vs. US International (12/09/89) **RECORD: 101 (68-101) vs. U.S. International (12/09/89)** 

## • FIELD GOAL PERCENTAGE •

Shot 60% FG: 60.9 (42-69) vs. FIU (12/01/18) Shot 70% or Better FG: 72.7 (32-44) vs. Alabama State (12/21/83) **RECORD: 79.4 (27-34) vs. Texas Tech (1979)** 

• 3-POINTERS MADE •

Made 15 3-pointers: 15 (15-28) at Georgia (02/02/22) Made 20 3-pointers: 20 (20-40) vs Miss Valley State (11/25/20) RECORD: 21 (21-37) vs. Troy (12/10/96)

## • 3-POINTERS ATTEMPTED •

Attempted 30 3-pointers: 33 (15-33) at South Carolina (02/03/21) Attempted 40 3-pointers: 40 (20-40) vs Miss Valley State (11/25/20) **RECORD: 54 (19-54) vs. North Texas (12/30/98)** 

### • 3-POINT PERCENTAGE •

Shot 50% 3PT FG (min. 15 att): 53.6 (15-28) at Georgia (02/02/22) Shot 60% or Better 3PT FG (min. 15 att): 61.1 (11-18) at Vanderbilt (03/06/19) RECORD (min. 15 att): 66.7 (16-24) vs. Mississippi State (01/09/16)

### • FREE THROWS MADE •

Made 20 Free Throws: 25 (25-31) vs LSU (03/11/22) Made 30 Free Throws: 36 (36-54) vs LSU (03/04/20) Made 40 Free Throws: 41 (41-49) at Kentucky (01/25/92) RECORD: 48 (48-53) vs. Ole Miss (01/17/04)

### • FREE THROW ATTEMPTS •

Attempted 40 Free Throws: 43 (27-43) vs Alabama (02/24/21) Attempted 50 Free Throws: 54 (36-54) vs LSU (03/04/20) Attempted 60 Free Throws: 65 vs. TCU (1955) **RECORD: 65 vs. TCU (1955)** 

## • FREE THROW PERCENTAGE •

Shot 80% FT (min. 10 att): 88.0 (22-25) vs New Mexico State (03/19/22) Shot 90% or Better FT (min. 10 att): 94.4 (17-18) vs. Oklahoma (12/11/21) RECORD (min 10 att): 100 3x - Best 16-16 at Kentucky (02/27/14)

## REBOUNDS

Grabbed 40 Rebounds: 44 vs Auburn (02/08/22) Grabbed 50 Rebounds: 54 vs Lipscomb (12/05/20) Grabbed 55-Plus Rebounds: 58 vs Oral Roberts (12/20/20) RECORD: 77 vs. Jackson State (01/22/02)

### • ASSISTS •

Had 25 Assists: 26 vs Central Arkansas (12/12/20) Had 30 Assists: 32 vs. Jackson State (11/22/96) Had 40 Assists: 40 vs. Troy (12/10/96) **RECORD: 47 vs. U.S. International (12/09/89)** 

## • STEALS •

Had 15 Steals: 16 vs Central Arkansas (12/01/21) Had 20 Steals: 24 vs. Maryland-Eastern Shore (01/02/01) Had 25 Steals: 26 vs. Louisiana-Monroe (11/25/00) RECORD: 26 vs. Louisiana-Monroe (11/25/00)

## • BLOCKED SHOTS •

Had 10 Blocks: 10 vs Elon (12/21/21) Had 13 Blocks: 14 vs. Georgia (01/29/19) Had 15 Blocks: 15 vs. South Alabama (12/30/91) RECORD: 18 vs. Missouri (12/05/95)

## • MOST TURNOVERS •

Had 25 Turnovers: 25 at South Carolina (02/21/09) Had 30 Turnovers: 32 vs. Providence (11/16/07) **RECORD: 32 vs. Providence (11/16/07)** 

#### • FOULS •

Committed 25 Fouls: 28 vs Missouri (01/02/21) Committed 30 Fouls: 32 at Missouri (02/08/20) RECORD: 38 vs. Missouri (12/04/61)

# LAST TIME ARKANSAS LOWS...

#### SCORING •

Held to 40-45 Points: 43 at Florida (01/22/11) Held to 46-49 Points: 46 at Mississippi State (02/09/16) Held to 50-55 Points: 53 vs. New Mexico State (03/19/19) Held to 56-59 Points: 58 vs Tennessee (02/19/22) Held to 19 Points or Less in a Half: 19 (1st half) at Alabama (01/16/21)

#### • FIELD GOALS •

Held to Below 20 Field Goals Made: 14 (14-51) vs New Mexico State (03/19/22)

## • FIELD GOAL PERCENTAGE •

Held to 20-29% FG: 27.5 (14-51) vs New Mexico State (03/19/22) Held to 30-35% FG: .305 (18-59) vs Tennessee (02/19/22)

#### • 3-POINTERS •

Did not Make a 3-pointer: 0 (0-1) vs South Carolina (01/18/22) Held to 1-2 3-PT FG Made: 1 (1-9) vs Oral Roberts (03/27/21) Attempted Single-Digit 3-pointers: 9 (6-9) vs TCU (01//25/20)

### • 3-POINT PERCENTAGE •

Shot 10% or Worse 3PT FG: 0.0 (0-11) vs South Carolina (01/18/22) Shot 11-19% 3PT FG: 18.8 (3-16) vs New Mexico State (3/19/22)

#### FREE THROWS •

Made Single Digit Free Throws: 4 (4-7) at Georgia (02/02/22) Attempted Single Digit Free Throws: 7 (4-7) at Georgia (02/02/22)

# • FREE THROW PERCENTAGE •

Shot 40-49% FT: 47.1 (8-17) vs Southern (12/09/20) Shot Below 40% FT: 26.7 (4-15) at Texas A&M (01/09/13)

## • REBOUNDING •

Had 19 or Fewer Rebounds: 19 at Missouri (03/05/13)

# Had 20-25 Rebounds: 25 at Texas A&M (03/07/20)

ASSISTS •

Held to 6 Assists or less: 6 at Tennessee (02/11/20)

## • STEALS •

Had 0 Steals: vs Texas Tech (03/21/21) (only time on record) Had 1 Steal: 1 vs Florida (03/09/18) Had 2-3 Steals: 2 vs New Mexico State (3/19/22)

## BLOCKED SHOTS

Had No Blocked Shots: 0 vs Missouri (1/23/19)

## • FEWEST TURNOVERS •

Had 1-4 Turnovers: 4 vs Georgia (01/29/19) Had 5-9 Turnovers: 5 vs New Mexico State (3/19/22)

#### • FOULS •

Had Single Digit Fouls: 6 vs Mercer (11/09/21)

# ARKANSAS MISCELLANEOUS...

Played in an OT game:	02/08/22 vs Auburn	W, 80-76 (OT)
Played in a 20T game:	01/23/18 at Georgia	W, 80-77 (2 OT)
Played in a 30T game:	02/09/80 vs Houston	L, 90-84 (3 OT)

# LAST TIME AN OPPONENT HIGHS ...

## • SCORING •

Scored 100 Points: 106 at Tennessee (01/15/19) Scored 110 Points: 117 at Ole Miss (12/10/73) Scored 50 Points in 1st Half: 55 at Tennessee (01/15/19) Scored 50 Points in 2nd Half: 56 vs LSU (03/04/20) Scored 60 or More Points in a Half: 60 (1st half) vs. Alabama (0228/96)

## • FIELD GOALS MADE •

Made 30 Field Goals: 31 (31-61) vs Texas A&M (03/12/22) Made 40 Field Goals: 40 (40-68) by Texas (01/05/10) Made 45 Field Goals: 45 (45-80) vs. Pittsburgh (12/29/86)

• FIELD GOALS ATTEMPTED •

Attempted 70 Field Goals: 72 (27-72) at South Carolina (03/027/20) Attempted 80 Field Goals: 80 (30-80) by Auburn (02/08/22)

## • FIELD GOAL PERCENTAGE •

Shot 60% FG: 61.1 (15-23) vs. Auburn (02/17/16) Shot 65% FG: 67.7 (4-65) vs. North Carolina (03/23/08) Shot 69% FG: 69.8 (37-53) at Auburn (01/14/95)

• 3-POINTERS MADE •

Made 15 3-pointers: 15 (15-36) at Alabama (01/16/21) Made 17 3-pointers: 17 (17-37) vs UNI (11/17/21) - TIES RECORD BY OPP (3x)

## • 3-POINTERS ATTEMPTED •

Attempted 30 3-pointers: 32 (8-32) vs Auburn (02/08/22) Attempted 35 3-pointers: 37 (17-7) vs UNI (11/17/21)

## • 3-POINT PERCENTAGE •

Shot 50% 3PT FG (min 15 att): 53.3 (8-15) vs Texas A&M (03/12/22) Shot 60% or Better 3PT FG (min 15 att): 66.7 (12-18) at Tennessee (03/05/22)

### • FREE THROWS •

Made 20 Free Throws: 20 (20-30) at Tennessee (03/05/22) Made 30 Free Throws: 34 (34-44) at Missouri (02/08/19) Made 40 Free Throws: 40 (40-50) vs. UMass (11/25/94)

## • FREE THROW ATTEMPTS •

Attempted 35 Free Throws: 39 (26-39) vs Missouri (01/02/21) Attempted 40 Free Throws: 44 (34-44) at Missouri (02/08/18) Attempted 50 Free Throws: 50 (39-50) vs. South Carolina (03/11/04)

# • FREE THROW PERCENTAGE •

Shot 80% FT (min. 10 att): .886 (19-22) vs Oklahoma (02/18/20) Shot 90% or Better FT (min. 10 att): .950 (19-20) vs Texas A&M (01/22/22) Shot 100% (min. 10 att): 1.000 (14-14) vs Florida (02/16/21)

## • REBOUNDING •

Grabbed 45 Rebounds: 48 at LSU (01/13/21) Grabbed 50 Rebounds: 51 vs Missouri (01/02/21) Grabbed 55-Plus Rebounds: 60 vs Auburn (02/08/22) • Grabbed 20 Offensive Rebounds: 24 vs Auburn (02/08/22)

### ASSISTS •

Had 25 Assists: 25 vs. Louisville (11/17/09) Had 30 Assists: 30 at UAB (01/27/90)

### • STEALS •

Had 15 Steals: 15 at LSU (02/24/10) Had 18 Steals: 18 vs. Alcorn State (12/02/95)

#### BLOCKED SHOTS •

Had 10 Blocks: 10 at Tennessee (01/22/14) Had 13 Blocks: 13 at Mississippi State (01/14/10)

### • MOST TURNOVERS •

Had 20 Turnovers: 22 vs Colgate (03/19/21) Had 25 Turnovers: 25 vs Central Arkansas (12/01/21) Had 30 Turnovers: 30 vs. Louisiana-Monroe (12/31/04)

## • FOULS •

Committed 30-plus Fouls: 32 vs Alabama (02/24/21) RECORD: 36 vs. Centenary (12/04/82)

# LAST TIME AN OPPONENT LOWS

### • SCORING •

Held to 30-39 Points: 33 vs. Vanderbilt (01/12/13) Held to 40-45 Points: 43 vs Missouri (01/12/22) Held to 46-49 Points: 48 vs New Mexico State (03/19/22) Held to 50-55 Points: 50 vs Lipscomb (12/05/20) Held to 56-59 Points: 59 vs South Carolina (01/18/22) Held to 15 Points or Less in 1st Half: 15 vs Missouri (01/12/22) Held to 18 Points or Less in 2nd Half: 18 vs Savannah State (12/12/13)

## • FIELD GOAL PERCENTAGE •

Held to 21% or Worse FG: .2097 (13-62) vs. Jackson State (11/22/02) Held to 20-29% FG: .292 (14-48) vs Missouri (01/12/22) Held to 30-35% FG: .339 (20-59) vs South Carolina (01/18/22)

#### • 3-POINTERS •

Did not Make a 3-pointer: 0 (0-10) by Mississippi State (02/07/15) Held to 1 3-PT FG Made: 1 (1-13) vs Southern (12/09/20) Held to 2-3 3-PT FG Made: 2 (2-16) vs Missouri (01/12/22)

• 3-POINT PERCENTAGE •

Shot 10% or Worse 3PT FG: 6.3 (1-16) vs Ole Miss (01/27/21) Shot 11-16% 3PT FG: 16.7 (4-24) vs Tennessee (02/19/22) Shot 17-19% 3PT FG: 19.0 (4-21) vs Florida (02/16/21)

### • FREE THROWS •

Made 1-5 Free Throws: 3 (3-8) vs Alabama (02/24/21) Made 6-9 Free Throws: 6 (6-10) vs New Mexico State (3/19/22)

## • FREE THROW ATTEMPTS •

Attempted Single Digit Free Throws: 8 (3-8) vs Alabama (02/24/21)

## • FREE THROW PERCENTAGE •

Shot Below 40% FT: 38.1 (8-21) vs. Texas State (12/22/18) Shot 40-49% FT: 47.1 (8-17) vs Auburn (02/08/22)

### REBOUNDING •

Had 19 or Fewer Rebounds: 19 vs, Missouri-Kansas City (12/02/06) Had 20-25 Rebounds: 21 vs Charlotte (12/07/21)

## • ASSISTS •

Held 5 Assists or Fewer: 5 vs Southern (12/09/20)

## • STEALS •

Had No Steals: 0 vs Vanderbilt (01/15/20) Had 1 Steal: 1 vs Cincinnati (11/23/21) Had 2-3 Steals: 2 vs Mississippi State (02/05/22)

### • BLOCKED SHOTS •

Had No Blocked Shots: 0 (3x in 2020-21) vs Lipscomb / Southern U. / Georgia

### • FEWEST TURNOVERS •

Had 0-5 Turnovers: 5 at Tennessee (01/06/21) Had 6-9 Turnovers: 6 vs New Mexico State (3/19/22)

## FOULS •

Had Single Digit Fouls: 8 at Michigan (12/08/12) Committed 10-14 Fouls: 14 vs UNI (11/17/21)



			Total	3-Ptr		Re	boun	ds							
##	Player		FG-FGA	FG-FGA	FT-FTA	Off	Def	Tot	PF	ΤР	Α	TO	Blk	Stl	Min
22	Felipe Haase		f 4-7	2-4	0-0	1	2	3	4	10	3	2	0	1	38
23	James Glisson III		f 4-5	4-5	0-0	1	3	4	1	12	2	3	2	2	31
02	Neftali Alvarez		g 4-13	0-6	0-3	0	3	3	4	8	6	3	0	1	32
20	Jalen Johnson		3-8	3-6	0-0	0	2	2	2	9	3	4	0	2	24
25	Shawn Walker Jr.		3-9	2-6	2-3	0	4	4	2	10	2	3	0	0	36
01	Kamar Robertson		5-7	2-4	0-0	0	1	1	3	12	0	1	0	0	24
03	Shannon Grant		0-1	0-0	0-0	0	0	0	0	0	0	1	0	0	3
11	Jovan Tucker		0-1	0-0	0-0	1	1	2	0	0	1	0	0	1	12
	Team					1	2	3				1			
	Totals		23-51	13-31	2-6	4	18	22	16	61	17	18	2	7	200
	FG % 1st Half: 13-27	48.1%	2nd half: 1	.0-24 41	.7% Ga	me:	23-51	4	15.1%						Deadball
	3FG % 1st Half: 8-17	47.1%					13-31		1.9%					F	Rebounds
	FT % 1st Half: 2-5	40.0%	2nd half:	0-1 0	.0% Ga	me:	2-6	3	33.3%						2,:

#### Arkansas 74 • 1-0

Are	ansas 74 • 1-0														
			Total	3-Ptr		Re	boun	ds .							
##	Player		FG-FGA	FG-FGA	FT-FTA	Off	Def	Tot	PF	ΤР	Α	то	Blk	Stl	Min
00	Stanley Umude	í	3-7	0-1	0-0	1	2	3	0	6	1	1	0	0	17
01	JD Notae	í	11-26	5-14	3-4	0	2	2	1	30	2	2	0	7	39
02	Khalen Robinson	í	0-2	0-2	0-0	0	2	2	1	0	0	0	0	0	9
04	Davonte Davis	í	0-0	0-0	0-0	0	4	4	1	0	1	5	0	3	34
05	Au'Diese Toney	í	7-9	0-1	4-6	5	6	11	0	18	2	1	0	1	37
03	Trey Wade		0-0	0-0	0-0	0	0	0	0	0	0	0	0	0	7
10	Jaylin Williams		1-4	0-2	2-4	3	5	8	2	4	5	4	2	1	30
11	Chris Lykes		4-7	1-1	7-8	0	2	2	1	16	1	1	0	0	26
20	Kamani Johnson		0-0	0-0	0-0	1	0	1	0	0	1	1	0	0	1
	Team					1	1	2							
	Totals		26-55	6-21	16-22	11	24	35	6	74	13	15	2	12	200
	FG % 1st Half: 10-26						26-55		7.3%						Deadball
	3FG % 1st Half: 3-12 FT % 1st Half: 5-9					me: me:	6-21 16-22		8.6% 2.7%						Rebounds 5,2

Officials: Michael Swoboda, Todd Austin, Mike Nance Technical fouls: Mercer-None. Arkansas-None.

Attenuance.	19200	

Score by periods	1st	2nd	Total
Mercer	36	25	61
Arkansas	28	46	74

Score tied - 4 times. Lead changed - 10 times.

Last FG - MERCER 2nd-00:11, ARK 2nd-01:43. Largest lead - MERCER by 10 1st-02:57, ARK by 15 2nd-00:19. MERCER led for 13:26. ARK led for 24:21. Game was tied for 02:13.

	GAME 3	IINI		Norther	n Iowa		- 38	} 4	12	8	80	0:			
1	AL ESTO I	200		#15/16 A	RKANSAS	5	4(	) 5	3	9	3	75		1	1
1	NEW NETWORK		Nov. 1	7, 2021	<ul> <li>Fayette</li> </ul>	eville	e, Ar	'k. •	Bud	Walt	on A	ren	a	1	1
No	rthern Iowa 80 • 1-3														
			Total	3-Ptr		Re	boun	ds							
nn	Player		FG-FGA	FG-FGA	FT-FTA	Off	Def	Tot	PF	TP	Α	то	Blk	Stl	Min
50	Austin Phyfe	f	0-3	0-1	0-0	0	3	3	0	0	2	2	1	0	18
00	Nate Heise	g	5-8	2-4	4-6	0	6	6	1	16	3	0	1	1	33
03	Tywhon Pickford	g	2-4	1-1	0-2	2	3	5	3	5	4	2	0	0	22
04	AJ Green	g	6-21	4-13	0-0	0	4	4	1	16	1	2	0	0	37
11	Trae Berhow	g	7-13	7-11	2-2	0	6	6	5	23	1	0	0	2	40
01	Cole Henry		2-4	0-0	0-0	2	3	5	0	4	4	2	0	0	12
13	Bowen Born		2-4	1-3	1-1	0	1	1	3	6	1	2	0	0	18
22	Antwan Kimmons		1-4	0-0	0-0	0	0	0	1	2	0	1	0	0	10
23	Derek Krogmann		0-0	0-0	0-0	0	0	0	0	0	0	0	0	0	0+
32	Tytan Anderson		0-0	0-0	0-0	0	0	0	0	0	0	0	0	0	0+
33	Drew Daniel		0-0	0-0	0-0	0	0	0	0	0	0	0	0	0	0+
34	James Betz		0-1	0-1	0-0	0	0	0	0	0	0	0	0	0	0+
35	Noah Carter		2-5	2-3	2-2	2	1	3	0	8	1	1	0	0	10
	Team					3	2	5							
	Totals		27-67	17-37	9-13	9	29	38	14	80	17	12	2	3	200
	FG % 1st Half: 13-32						27-67		10.3%						Deadbal
	3FG % 1st Half: 9-17 FT % 1st Half: 3-6						17-37 9-13		15.9% 59.2%					F	Rebound 2

				Total	3-Ptr		Re	boun	ds							
nn	Player			FG-FGA	FG-FGA	FT-FTA	Off	Def	Tot	PF	TP	Α	то	Blk	Stl	Min
10	Jaylin Williams		f	5-8	1-1	0-2	3	3	6	2	11	7	0	3	1	23
23	Connor Vanover		f	1-4	0-2	0-0	0	1	1	0	2	0	0	1	0	5
01	JD Notae		g	7-14	1-7	2-2	1	7	8	1	17	9	1	0	2	39
04	Davonte Davis		g	4-8	2-4	0-0	1	3	4	3	10	1	0	0	1	23
05	Au'Diese Toney		g	4-6	1-1	4-4	0	6	6	2	13	0	0	1	1	38
00	Stanley Umude			4-10	1-2	1-2	1	8	9	2	10	1	1	1	1	29
03	Trey Wade			2-3	0-0	0-0	0	0	0	4	4	1	1	0	0	12
11	Chris Lykes			8-16	4-7	6-7	0	1	1	0	26	2	2	0	1	31
	Team						1	3	4							
	Totals			35-69	10-24	13-17	7	32	39	14	93	21	5	6	7	200
	FG % 1st Half: 17-38	44.7%	2	nd half: 18	8-31 58.	1% Ga	me:	35-69	5	50.7%						Deadbal
	3FG % 1st Half: 6-16	37.5%	2	nd half: 4	1-8 50.	.0% Ga	me:	10-24	4	1.7%					F	Rebound
	FT % 1st Half: 0-3	0.0%	21	nd half: 13	3-14 92.	.9% Ga	me:	13-17	7	6.5%						2,1

Technical fouls: Northern Iowa-None. Arkansas-None.

Attend	dance	e: 1	1920	0	

core by periods	1st	2nd	Total		In	Off	2nd	Fast	
Northern Iowa	38	42	80	Points	Paint	T/O	Chance	Break	
Arkansas	40	53	93	UNI ARK	16 42	8 22	16 11	12 20	

Largest lead - UNI by 6 1st-U5:49, ARK by 13 2nd-U0:18.
UNI led for 11:06. ARK led for 23:08. Game was tied for 05:43.



Player .... 14



00	Lance Terry		g	6-11	4-9	0-0	0	1	1	2	16	2	0	0	0	27
02	Jordan Sears		g	2-7	1-6	1-2	1	4	5	4	6	3	3	0	0	32
04	D'Maurian Williams		g	2-9	2-5	0-0	0	3	3	1	6	1	5	0	0	33
15	Zion Williams		g	0-3	0-1	0-0	1	2	3	3	0	2	2	0	1	18
01	Julien Soumaoro			5-7	5-7	5-5	0	2	2	1	20	3	2	0	1	23
11	Leon Williams			0-0	0-0	0-0	0	0	0	1	0	0	0	0	0	1
13	Ademide Badmus			1-1	0-0	0-0	1	1	2	1	2	2	0	0	1	16
23	Anthony Selden			1-5	1-3	0-1	0	4	4	3	3	3	1	1	1	26
	Team						2	2	4							
	Totals			24-53	13-31	8-11	5	24	29	18	69	17	15	2	4	200
	FG % 1st Half: 10-28	35.7%		nd half: 1	4-25 56	.0% Ga	ime:	24-53		5.3%						Deadball
	3FG % 1st Half: 3-13	23.1%	2n	nd half: 1	0-18 55	.6% Ga	ime:	13-31	4	1.9%						Rebounds
	FT % 1st Half: 3-4	75.0%	2n	nd half:	5-7 71	.4% Ga	ime:	8-11	7	2.7%						0,1
Ark	ansas 86 • 2-0															
				Total	3-Ptr		Re	boun	ds.							

86

 Off
 2nd
 Fast

 T/O
 Chance
 Break

 8
 3
 3

 15
 15
 12

Score tied - 2 times. Lead changed - 2 times.

Bench 25 33

In Paint 20 34

Points GW ARK

69

86

			Total	3-Ptr		Re	boun	as							
	Player		FG-FGA	FG-FGA	FT-FTA	Off	Def	Tot	PF	TP	Α	то	Blk	Stl	Min
10	Jaylin Williams	f	1-2	0-1	1-2	0	8	8	1	3	5	1	0	1	24
23	Connor Vanover	f	7-12	1-2	4-4	3	4	7	1	19	2	0	3	0	17
01	JD Notae	g	7-13	4-7	0-0	0	1	1	1	18	0	0	0	2	26
04	Davonte Davis	g	4-10	2-3	0-0	1	2	3	2	10	6	2	0	2	29
05	Au'Diese Toney	g	1-4	0-0	1-2	2	3	5	3	3	1	1	0	0	14
00	Stanley Umude		4-7	1-1	0-0	1	3	4	2	9	3	2	0	0	27
02	Khalen Robinson		1-3	1-2	0-0	0	0	0	2	3	3	1	0	1	10
03	Trey Wade		2-4	1-2	0-0	1	1	2	1	5	3	0	1	0	16
11	Chris Lykes		2-5	1-2	0-2	0	0	0	1	5	0	0	0	0	16
13	Chance Moore		0-0	0-0	0-0	0	0	0	2	0	0	0	0	0	2
14	Jaxson Robinson		2-7	2-7	0-0	1	0	1	1	6	0	0	1	0	11
20	Kamani Johnson		1-1	0-0	3-5	2	4	6	0	5	0	2	0	0	8
	Team					1	1	2							
_	Totals		32-68	13-27	9-15	12	27	39	17	86	23	9	5	6	200
	FG % 1st Half: 17-34 3FG % 1st Half: 4-10 FT % 1st Half: 4-6	40.0% 2	nd half: 9	17 52	9% Ga		32-68 13-27 9-15	4	17.1% 18.1% 50.0%						Deadball Rebounds 5

Officials: Gerald Williams, Garrick Shannon, Pat Adams Technical fouls: Gardner-Webb-None. Arkansas-None. Attendance: 19200

Score by periods 1st 2nd Total 
 26
 43
 69

 42
 44
 86
 Gardner-Webb Arkansas

Last FG - GW 2nd-00:19, ARK 2nd-00:29. Largest lead - GW by 6 1st-06:46, ARK by 31 2nd-07:42. GW led for 05:15. ARK led for 31:08. Game was tied for 03:37.

	GAME 4		,	72	Kansas			<b>42</b> 24	4 4		6 🧬		6/	1	$\tilde{a}$	
	ansas 72 • 4-0			NOV.	22, 202 <sup>-</sup>	• Kanse	asc	τy, r	10.	• !-	MODIIE	elle	nter			
Are	ansas 72 • 4-0			Total	3-Ptr		Do	boun	de							
							- i								اس	
##	Player			FG-FGA	FG-FGA	FT-FTA	Off		Tot	PF	TP	Α	TO	Blk	Stl	Min
10	Jaylin Williams		f	1-3	1-1	3-4	1	7	8	3	6	1	1	1	0	32
23	Connor Vanover		f	3-7	0-3	8-9	3	2	5	1	14	0	0	1	0	21
01	JD Notae		g	4-17	2-10	1-2	0	4	4	4	11	5	5	0	3	38
04	Davonte Davis		g	2-5	0-2	0-2	0	4	4	3	4	1	2	0	1	25
05	Au'Diese Toney		g	4-8	0-0	5-7	6	3	9	3	13	0	0	0	1	27
00	Stanley Umude			5-9	0-2	0-0	1	3	4	3	10	0	2	1	2	21
02	Khalen Robinson			0-0	0-0	0-0	0	0	0	1	0	0	0	0	0	2
03	Trey Wade			0-2	0-1	0-0	0	1	1	0	0	0	0	0	0	6
11	Chris Lykes			2-7	0-3	10-10	0	3	3	2	14	2	2	0	0	28
	Team						2	1	3							
_	Totals			21-58	3-22	27-34	13	28	41	20	72	9	12	3	7	200
	FG % 1st Half: 12-33	36.4%	2	nd half: 9	-25 36.	0% Ga	me:	21-58	3	6.2%						Deadball
	3FG % 1st Half: 3-15	20.0%	2	nd half: (	)-7 0.	0% Ga	me:	3-22	1	3.6%					F	tebounds
	FT % 1st Half: 15-17	88.2%	2	nd half: 12	2-17 70.	6% Ga	me:	27-34	7	9.4%						2
Kar	nsas State 64 • 2-1															
				Total	3-Ptr		Re	boun	ds							
**	Player			FG-FGA	FG-FGA	FT-FTA	Off	Def	Tot	PF	ΤР	А	то	Blk	Stl	Min
03	Selton Miguel		f	5-11	0-2	4-6	3	6	9	2	14	1	0	1	1	28
20	Kaosi Ezeagu		f	2-3	0-0	0-0	3	1	4	2	4	0	0	0	0	8
25	Ismael Massoud		f	0-8	0-5	0-0	0	3	3	3	0	0	1	1	0	31
12	Mark Smith		~	2-5	0-1	0-0	2	6	8	3	4	0	2	0	2	20

13	Mark Smith	g	2-5	0-1	0-0	2	6	8	3	4	0	2	0	2	20
24	Nijel Pack	g	5-12	1-6	3-3	1	1	2	3	14	2	5	0	2	28
00	Mike McGuirl		3-8	0-3	3-4	0	3	3	4	9	4	1	0	0	31
01	Markquis Nowell		3-7	1-3	3-4	0	3	3	5	10	0	2	0	2	18
21	Davion Bradford		0-1	0-0	1-2	2	2	4	1	1	0	3	1	0	15
22	Luke Kasubke		2-4	1-2	0-0	0	1	1	1	5	0	0	0	0	16
33	Logan Landers		0-0	0-0	3-4	0	1	1	1	3	0	0	0	0	5
	Team					1	2	3				1			
	Totals		22-59	3-22	17-23	12	29	41	25	64	7	15	3	7	200
	FG % 1st Half: 7-27 3FG % 1st Half: 0-10 FT % 1st Half: 10-14	0.0% 2	nd half: 3	-32 46. -12 25. 7-9 77.	0% Ga	me:	22-59 3-22 17-23	1	7.3% .3.6% '3.9%						Deadball Rebounds 3

64

Officials: Tony Padilla,Gerry Pollard,Doug Sirmons Technical fouls: Arkansas-Au'Diese Toney. Kansas State-None. Attendance:

ince.	
	. Played at Sprint C

1st 2nd Total 42 72

Score by periods	1st	2nd
Arkansas	42	30
Kansas State	24	40

Last FG - ARK 2nd-04:08, KSTATE 2nd-00:08.
Largest lead - ARK by 18 1st-02:36, KSTATE None.
ARK led for 39:18. KSTATE led for 00:00. Game was tied for 00:42.

	In	Off	2nd	Fast	
Points	Paint	T/O	Chance	Break	Bench
ARK	30	13	14	9	24
KSTATE	34	17	6	8	28
		re tied - 1 d change	. time. d - 0 times.		



### 67 Cincinnati #12/13 ARKANSAS <sup>30</sup> <sup>37</sup> <sup>67</sup> 73 73 Nov. 23, 2021 • Kansas City, Mo. •T-Mobile Center

			Total	3-Ptr		Re	boun	ds							
nn	Player		FG-FGA	FG-FGA	FT-FTA	Off	Def	Tot	PF	TP	А	то	Blk	Stl	Min
00	Abdul Ado	f	1-3	0-0	2-2	1	3	4	2	4	0	0	2	0	13
05	David DeJulius	g	8-16	2-8	6-6	0	0	0	2	24	1	3	0	1	31
15	John Newman III	g	2-7	2-4	1-3	0	5	5	3	7	1	0	0	0	30
23	Mika Adams-Woods	g	2-8	1-4	0-0	0	3	3	3	5	1	0	0	0	17
24	Jeremiah Davenport	g	0-4	0-2	0-0	0	1	1	3	0	0	2	0	0	22
03	Mike Saunders Jr.		3-7	1-2	2-2	0	1	1	3	9	5	4	0	0	28
25	Hayden Koval		2-5	2-4	0-0	0	2	2	3	6	0	0	1	0	13
30	Viktor Lakhin		2-3	0-0	0-0	0	4	4	4	4	0	5	2	0	15
32	Jarrett Hensley		1-1	0-0	0-0	1	1	2	0	2	0	0	0	0	4
33	Ody Oguama		2-4	0-0	0-0	4	6	10	4	4	0	0	0	0	17
45	Mason Madsen		1-1	0-0	0-0	0	0	0	1	2	0	0	0	0	10
	Team					0	0	0							
	Totals		24-59	8-24	11-13	6	26	32	28	67	8	14	5	1	200
	FG % 1st Half: 11-32 34.4%						24-59		0.7%						Deadball
	3FG % 1st Half: 4-14 28.6% FT % 1st Half: 4-4 100.0%					me: me:	8-24 11-13		3.3% 4.6%					1	2,1 xebounds

#### Arkansas 73 • 5-0

			Total	3-Ptr		Re	boun	ds							
	Player		FG-FGA	FG-FGA	FT-FTA	Off	Def	Tot	PF	TP	Α	то	Blk	Stl	Min
10	Jaylin Williams	f	1-3	0-2	3-6	3	8	11	3	5	4	3	0	2	35
23	Connor Vanover	f	4-8	0-1	0-0	1	5	6	1	8	0	0	1	0	17
01	JD Notae	g	4-17	2-7	3-4	1	3	4	2	13	1	2	1	2	39
04	Davonte Davis	g	3-12	0-2	2-2	2	3	5	3	8	3	3	0	0	25
05	Au'Diese Toney	g	6-9	0-0	7-8	6	3	9	2	19	1	1	0	1	37
00	Stanley Umude		2-5	0-1	0-0	0	1	1	0	4	0	1	0	1	8
03	Trey Wade		0-0	0-0	1-2	1	2	3	0	1	0	0	0	0	4
11	Chris Lykes		3-12	1-4	8-10	1	0	1	3	15	3	0	0	0	31
20	Kamani Johnson		0-0	0-0	0-0	2	0	2	1	0	0	1	1	0	4
	Team					1	3	4							
	Totals		23-66	3-17	24-32	18	28	46	15	73	12	11	3	6	200
	FG % 1st Half: 10-34 3FG % 1st Half: 0-10 FT % 1st Half: 6-9	0.0%	nd half:	3-7 42	9% Ga	me:	23-66 3-17 24-32	1	4.8% .7.6% '5.0%						Deadball Rebounds 6,1

Officials: . Scelz, Pollard, . Sirmons Technical fouls: Cincinnati-None. Arkansas-None. Attendance: 7255

		In	In Off	In Off 2nd	In Off 2nd Fast
Po	Points				
	UC				
					ARK 28 16 14 8

Score tied - 11 times. Lead changed - 14 times.

Last FG - UC 2nd-03:08, ARK 2nd-02:51. Largest lead - UC by 4 1st-01:20, ARK by 6 1st-14:43. UC led for 16:41. ARK led for 18:28. Game was tied for 04:51.

	GAME 7		60		Arkansas <mark>RKANSAS</mark>		35 41	_	5 6	6 9	0 7	97	1		
	NEW NETWORK		Dec.	1, 2021 •	Fayette	ville	e, Ar	k. •	Bud	Walto	on A	rena		Y	1
Cei	ntral Arkansas 60 • 1	-7													
			Total	3-Ptr		Re	bound	İs							
**	Player		FG-FGA	FG-FGA	FT-FTA	Off	Def	Tot	PF	TP	А	то	Blk	Stl	Min
04	Darious Hall	f	5-9	2-2	0-1	0	3	3	1	12	3	4	0	0	28
24	Jared Chatham	f	1-2	0-0	0-0	0	4	4	3	2	2	2	0	0	20
14	Collin Cooper	g	5-9	3-5	0-0	0	3	3	5	13	2	6	0	1	25
23	Camren Hunter	g	4-12	2-4	2-5	1	4	5	2	12	2	7	0	4	29
34	Jaxson Baker	g	1-6	1-4	1-2	0	0	0	1	4	0	0	0	0	23
00	SK Shittu		1-2	0-1	0-0	0	2	2	1	2	0	0	0	1	10
01	Ibbe Klintman		1-2	0-1	2-3	0	2	2	0	4	0	2	0	0	8
11	Vincent Reeves		3-4	0-1	0-0	1	1	2	2	6	0	1	0	0	11
13	Eddy Kayouloud		1-7	1-2	1-2	0	5	5	1	4	4	2	0	0	28
20	Brendan Simmons		0-0	0-0	0-0	0	0	0	0	0	0	0	0	0	2
21	Jonas Munson		0-0	0-0	0-0	0	0	0	0	0	0	0	0	0	2
25	Elias Cato		0-2	0-1	1-2	0	1	1	3	1	0	0	1	0	14
	Team					3	1	4				1			
	Totals		22-55	9-21	7-15	5	26	31	19	60	13	25	1	6	200
	FG % 1st Half: 13-28 3FG % 1st Half: 7-10 FT % 1st Half: 2-4	70.0% 2	nd half: 2	-11 18	3% Gai 2% Gai 5% Gai	ne:	22-55 9-21 7-15	4	0.0% 2.9% 6.7%						Deadball Rebounds 2

Arkansas 97 • 7-0

					Total	:	8-Ptr		Re	boun	ds							
**	Player				FG-FGA		G-FGA	FT-FTA	Off		Tot	PF	TP	А	то	Blk	Stl	Min
10	Jaylin Williams			f	4-6	-	0-1	0-0	2	11	13	3		2	1	2	2	28
23	Connor Vanov			f	1-1		0-0	0-2	1	2	3	0	2	1	1	0	1	9
01	JD Notae			g	4-10		1-4	1-2	0	4	4	2	10	6	3	0	3	26
04	Davonte Davis			g	6-9		0-0	4-7	1	5	6	3	16	3	2	0	2	26
05	Au'Diese Tone	у		g	7-8		0-0	2-3	0	2	2	1	16	3	0	1	1	20
00	Stanley Umude	e			7-15		1-3	2-6	5	3	8	2	17	1	3	2	2	24
02	Khalen Robins	on			2-6		1-3	1-2	1	1	2	2	6	1	1	0	1	9
03	Trey Wade				2-3		0-0	0-0	1	3	4	0	4	0	1	0	1	8
11	Chris Lykes				3-7		0-4	3-4	0	0	0	1	9	5	0	0	2	21
13	Chance Moore				0-1		0-0	0-0	0	0	0	0	0	0	0	0	0	2
14	Jaxson Robins	on			3-6		1-3	0-0	1	0	1	1	7	0	0	0	0	16
20	Kamani Johnso	on			1-1		0-0	0-0	0	2	2	2	2	0	0	0	1	9
45	Lawson Blake				0-0		0-0	0-0	0	0	0	0	0	0	0	0	0	2
	Team								1	1	2							
	Totals				40-73	1	4-18	13-26	13	34	47	17	97	22	12	5	16	200
	FG % 1st Half:	15-29	51.7%	2	nd half:	25-44	56.	8% G	ame:	40-73		54.8%						Deadball
	3FG % 1st Half:	3-8	37.5%	2	nd half:	1-10	10.	0% G	ame:	4-18	2	2.2%					F	ebounds
	FT % 1st Half:	8-20	40.0%	2	nd half:	5-6	83.	3% G	ame:	13-26	5	50.0%						7

core by periods	1st	2nd	Total		In	Off	2nd	Fast	
Central Arkansas	35	25	60	Points UCA	Paint	T/O	Chance	Break	Ber
Arkansas	41	56	97	ARK	16 60	13 29	2 9	22 32	13
Last FG - UCA 2nd-00:57, ARK 2nd-00 Largest lead - UCA by 2 1st-08:19. AF		49			Sco	re tied - 3			

Last FG - UCA 2nd-00:57, ARK 2nd-00:02. Largest lead - UCA by 2 1st-08:19, ARK by 37 2nd-00:49. UCA led for 00:42. ARK led for 37:27. Game was tied for 01:51.



#### 60 Penn #12/13 ARKANSAS 26 34 37 39 Nov. 28, 2021 • Bud Walton Arena • Fayetteville, Ark.

60 16

76

Per	in 60 • 3-6													
	Player			Total FG-FGA	3-Ptr FG-FGA	FT-FTA	Rebound	s Tot PF	тр	А	то	Blk	Stl	Min
13	Nick Spinoso		f	0-0	0-0	0-0	0 0	0 0	0	1	0	0	1	3
14	Max Martz		f	2-10	0-5	0-0	1 12	13 3	4	1	1	0	0	36
00	Clark Slajchert		g	9-15	3-8	4-5	0 0	0 3	25	0	3	0	2	33
02 05	Jonah Charles Jelani Williams		g	2-9 1-5	2-7 1-2	0-0 0-1	0 0 0 3	0 2 3 1	6 3	1	3	0	1	33 17
11	Michael Moshkovitz		g	0-5	0-1	1-2	1 3	4 3	1	5	3	1	4	32
12	Gus Larson			0-0	0-0	0-0	0 0	0 0	0	0	0	0	0	0+
15	Andrew Laczkowski			1-1	0-0	0-0	0 0	0 0	2	0	0	0	0	0+
21	Bryce Washington			1-3	0-2	0-0	1 1	2 0	2	1	0	0	0	11
22	Lucas Monroe			4-6 1-3	0-0	6-8 0-0	1 3	4 2 0 0	14 3	0	2	0	1	27
40	George Smith Team			1-3	1-2	0-0	2 0	2	3	1	1	0	0	٤
_	Totals			21-57	7-27	11-16	6 22	28 14	60	11	15	1	9	200
	FG % 1st Half: 11-29	37.9%		nd half: 10	)-28 35.	7% 63	me: 21-57	36.8%						eadba
	3FG % 1st Half: 4-14	28.6%	2	nd half: 3	13 23	1% Ga	me: 7-27	25.9%						eboun
	FT % 1st Half: 0-1	0.0%	2	nd half: 11	-15 73.	.3% Ga	me: 11-16	68.8%						2,2
Ark	ansas 76 • 6-0													
				Total	3-Ptr		Rebound	1						
**	Player			FG-FGA	FG-FGA	FT-FTA		Tot PF	TP	A	TO	Blk	Stl	Mir
10 23	Jaylin Williams Connor Vanover		f	1-2 2-3	0-0 0-1	1-2 2-2	1 8 1 3	9 2 4 0	3	6 0	4	0	1	29 12
25	ID Notae		g	13-24	0-1	2-2	0 9	9 3	28	5	3	1	2	36
04	Davonte Davis		g	3-7	0-2	0-0	3 2	5 1	6	5	2	0	2	36
05	Au'Diese Toney		g	5-7	1-2	1-1	2 2	4 2	12	0	1	0	1	19
00	Stanley Umude			7-10	2-3	3-5	0 7	7 2	19	0	2	1	1	34
02	Khalen Robinson			0-1	0-0	0-0	0 0	0 2	0	0	0	0	0	- 7
03	Trey Wade			0-1	0-1	0-0	0 0	0 0	0	0	1	0	0	1-
11 14	Chris Lykes Jaxson Robinson			0-7 0-0	0-2	0-0	1 0 0	1 1 0 0	0	1	0	0	1	1
20	Kamani Johnson			1-1	0-0	0-0	2 1	3 1	2	0	2	1	0	5
	Team						1 1	2						
	Totals			32-63	3-17	9-16	11 33	44 14	76	17	15	3	8	200
	FG % 1st Half: 15-31	48.4%	2	nd half: 17	-32 53.	1% Ga	me: 32-63	50.8%					D	eadba
	3FG % 1st Half: 1-8	12.5%	2	nd half: 2	-9 22.	2% Ga	me: 3-17	17.6%					Re	eboun 3
	FT % 1st Half: 6-8	75.0%	2	nd half: 3	-8 37.	5% Ga	me: 9-16	56.3%						2
	ials: Lee Cassell,Patrick Evar nical fouls: Penn-Jonah Cha													
	nical rouis: Penn-Jonan Cha ndance: 19200	ITIES. ATK	ansas-	Au Diese Toi	iey.									
600	a hu pariada		1st	2nd T	otal			In	O		2nd	Fa		
Pen	e by periods	-	26		5 <b>0</b>		Points	Paint	Τ/	0 0	Chance	Bre	ak I	Bench
	insas		37		76		PENN ARK	22 48	14		7 16	4		22 21
Last I	G - PENN 2nd-00:05, ARK 2nd-	-00:13.						So	ore tied	1 - 2 tin	nes.			
	st lead - PENN by 3 1st-18:49, /	ARK by 22	2nd-15	:50.				Le le	ad chai	nged - 2	2 times			
Large		25 Game	was tie	d for 01:23										
Large	led for 02:12. ARK led for 36:2	25. Game	was tie	d for 01:23.	1						_	_		
Large	GAME 8	25. Game	was tie	70	Little Ro	ock	34	44	1	78	01		1	
Large		<u>R</u>	was tie			ock Rkansas	• •		1		93	8		1
Large		25. Game	was tie	<b>78</b>	#9/10 A	RKANSAS	• •	44 44	9	78 13	93	8		J
Large	GAME 8	<u>R</u>	was tie	<b>78</b>	#9/10 A	RKANSAS	49	44 44	9	78 13	93	8		J
Large		<u>R</u>	was tie	<b>78</b> Dec. 4	#9/10 AI 4, 2021 •	RKANSAS	49 Alton Aren	44 44 1a • Faye	9	78 13	93	8		J
Large PENN	CAME 8	<u>R</u>	was tie	78 Dec. 4	<b>#9/10 A</b> 4, 2021 4 3-Ptr	RKANSAS Bud Wa	Alton Aren Rebound	44 44 na • Faye	9 ettev	78 1 <mark>3</mark> 1111e,	<b>93</b> Ark	<b>}</b>	Stil	Min
Large PENN Litt	GAME 8 GE Rock 78 • 4-5 Player	<u>R</u>	was tie	78 Dec. 4 Total FG-FGA	<b>#9/10 A</b> <b>4, 2021</b> 3-Ptr FG-FGA	RKANSAS Bud Wa	Rebound: Off Def	44 44 ha • Faye s Tot PF	9 ettev TP	78  3  ille,	<b>93</b> Ark	Blk	Stl	
Large PENM Litt	GAME 8 () le Rock 78 • 4-5 Player Kevin Osawe	<u>R</u>	f	Total FG-FGA 4-10	<b>#9/10 A</b> 4, <b>2021</b> 3-Ptr FG-FGA 2-6	FT-FTA 0-0	Rebound: Off Def 3 4	44 44 ha • Faye s Tot PF 7 4	ettev TP 10	78 3 iille, A 0	93 Ark 10	Blk	0	24
Large PENN Littt ## 20 52	CAME 8 Constant of the second	<u>R</u>	f c	Total FG-FGA 4-10 3-4	<b>#9/10 Al</b> <b>3-Ptr</b> FG-FGA 2-6 0-0	KANSAS Bud Wa FT-FTA 0-0 1-2	Rebounds Off Def 3 4 1 1	44 44 s Tot PF 7 4 2 1	ettev TP 10 7	78 3 iille, A 0 1	<b>93</b> Ark	Blk 0	0 0	24 19
Large PENM Litt 20 52 03	CAME 8 Comparing the second s	<u>R</u>	f c g	Total FG-FGA 4-10 3-4 5-9	<b>**9/10 A</b> <b>3-Ptr</b> <b>FG-FGA</b> <b>2-6</b> <b>0-0</b> <b>0-1</b>	FT-FTA 0-0	Rebounds Off Def 3 4 1 1 2 8	44 44 ha ● Faye s Tot PF 7 4 2 1 10 2	сttev тр 10 7 17	78 3 iille, A 0	<b>93</b> Ark TO 1 2 4	Blk 0 0	0 0 0	24 19 34
Large PENN Litt 20 52 03 13	CAME 8 Constant of the second	<u>R</u>	f g g	Total FG-FGA 4-10 3-4	<b>#9/10 Al</b> <b>3-Ptr</b> FG-FGA 2-6 0-0	KANSAS Bud Wa FT-FTA 0-0 1-2 7-9	Rebounds Off Def 3 4 1 1	44 44 s Tot PF 7 4 2 1	ettev TP 10 7	78 3 iille, A 0 1 6	<b>93</b> Ark	Blk 0	0 0 0 2	24 19 34 25
Large PENN Litt 20 52 03 13 33	CAME 8 Comparing the Rock 78 • 4-5 Player Kevin Osawe Admir Besovic Isaiah Palermo D.J. Smith	<u>R</u>	f c g	Total FG-FGA 4-10 3-4 5-9 1-5	<b>#9/10 A</b> <b>3-Ptr</b> FG-FGA 2-6 0-0 0-1 1-1	FT-FTA 0-0 1-2 7-9 2-2	49           alton Aren           Off Def           3           1           2           8           0           1	44 44 ha ● Faye s Tot PF 7 4 2 1 10 2 1 5	2ttev TP 10 7 17 5	78 3 iille, A 0 1 6 2	<b>93</b> Ark	Blk 0 0 1 0	0 0 0	24 19 34 29 32
Large PENN ## 20 52 03 13 33 10	CANE 8 Control Contro	<u>R</u>	f g g	Total FG-FGA 4-10 3-4 5-9 1-5 2-6	<b>#9/10 A</b> <b>3-Ptr</b> FG-FGA 2-6 0-0 0-1 1-1 0-3	FT-FTA           0-0           1-2           7-9           2-2           0-1	49           alton Aren           Off Def           3           1           2           0           1           1           1           1           1           1           1           1           1           1	44 44 ta • Faye s Tot PF 7 4 2 1 10 2 1 5 2 3	се ttev тр 10 7 17 5 4	78 3 iille, 0 1 6 2 0	<b>93</b> Ark 1 2 4 3 1	Blk 0 0 1 0 1	0 0 0 2 0	24 19 34 25 32 34
Large PENN ## 20 52 03 13 33 10	CAME 8 Constant of the second	<u>R</u>	f g g	Total FG-FGA 4-10 3-4 5-9 1-5 2-6 8-16	<b>**</b> 9/10 Al 3-Ptr FG-FGA 2-6 0-0 0-1 1-1 0-3 3-7 2-3	FT-FTA           0-0           1-2           7-9           2-2           0-1           4-5           2-4	49           Iton Aren           Off Def           3 4           1 1           2 8           0 1           1 4	44 44 s Tot PF 7 4 2 1 10 2 1 5 2 3 5 0	7 9 10 7 17 5 4 23	78 3 iille, A 0 1 6 2 0 1	<b>93</b> Ark 1 2 4 3 1 1	Blk 0 1 1 1 1	0 0 2 0 1	24 19 34 25 32 34
Large PENN ## 20 52 03 13 33 10	CANE 8 CONTROL 10 Player Kevin Osawe Admir Besovic Isaiah Palermo D.J. Smith Jovan Stulic Marko Lukic Marko Andric	<u>R</u>	f g g	Total FG-FGA 4-10 3-4 5-9 1-5 2-6 8-16	<b>**</b> 9/10 Al 3-Ptr FG-FGA 2-6 0-0 0-1 1-1 0-3 3-7 2-3	FT-FTA           0-0           1-2           7-9           2-2           0-1           4-5	Rebound Off Def 3 4 1 1 2 8 0 1 1 1 1 4 0 3 0 1	44 44 s Tot PF 7 4 2 1 10 2 1 5 2 3 5 0 3 4	5 2011 2017 2017 2017 2017 2017 2017 2017	78 3 iille, A 0 1 6 2 0 1	<b>993</b> Ark	Blk 0 1 1 1 1	0 0 2 0 1	24 19 34 29 32 34 32
Large PENN ## 20 52 03 13 33 10	GANE 8 E Rock 78 • 4-5 Player Kevin Osawe Admir Besovic Isaiah Palermo D.J. Smith Jovan Stulic Marko Andric Team Totals	<u>Ş</u> ł	f f g g g	Total FG-FGA 4-10 3-4 5-9 1-5 2-6 8-16 4-6 27-56	<b>#9/10 AI</b> <b>3-Ptr</b> FG-FGA 2-6 0-0 0-1 1-1 0-3 3-7 2-3 8-21	FT-FTA           0-0           1-2           7-9           2-2           0-1           4-5           2-4           16-23	Rebound: Off Def 3 4 1 1 2 8 0 1 1 1 1 4 0 3 0 1 8 23	44 44 5 Tot PF 7 4 2 1 10 2 1 5 2 3 5 0 3 4 1 1 31 19	5 2011 2017 2017 2017 2017 2017 2017 2017	78 3 iille, 0 1 6 2 0 1 6	<b>93</b> <b>Ark</b> 1 2 4 3 1 1 1 1	Blk 0 0 1 1 0 1 1 1 0	0 0 2 0 1 0 3	24 19 34 25 32 34 32 34 32
Litt ## 20 52 03 13 33 10	CANE 8 CONTRACTOR Player Kevin Osawe Admir Besovic Issaiah Palermo D.J. Smith Jovan Stulic Marko Andric Team Totals FG % 1st Half: 13-32 SFG % 1st Half: 13-32	40.6% 9.1%	f c g g g g z 2 2 2 2 2	Total FG-FGA 4-10 3-4 5-9 1-5 2-6 8-16 4-6 27-56 nd half: 14 nd half: 17	<b>#9/10 AI</b> <b>3-Ptr</b> <b>FG-FGA</b> <b>2-6</b> <b>0-0</b> <b>0-1</b> <b>1-1</b> <b>0-3</b> <b>3-7</b> <b>2-3</b> <b>8-21</b> <b>4-24</b> <b>58</b> <b>50</b> <b>50</b> <b>50</b> <b>50</b> <b>50</b> <b>50</b> <b>50</b> <b>50</b> <b>50</b> <b>50</b> <b>50</b> <b>50</b> <b>50</b> <b>50</b> <b>50</b> <b>50</b> <b>50</b> <b>50</b> <b>50</b> <b>50</b> <b>50</b> <b>50</b> <b>50</b> <b>50</b> <b>50</b> <b>50</b> <b>50</b> <b>50</b> <b>50</b> <b>50</b> <b>50</b> <b>50</b> <b>50</b> <b>50</b> <b>50</b> <b>50</b> <b>50</b> <b>50</b> <b>50</b> <b>50</b> <b>50</b> <b>50</b> <b>50</b> <b>50</b> <b>50</b> <b>50</b> <b>50</b> <b>50</b> <b>50</b> <b>50</b> <b>50</b> <b>50</b> <b>50</b> <b>50</b> <b>50</b> <b>50</b> <b>50</b> <b>50</b> <b>50</b> <b>50</b> <b>50</b> <b>50</b> <b>50</b> <b>50</b> <b>50</b> <b>50</b> <b>50</b> <b>50</b> <b>50</b> <b>50</b> <b>50</b> <b>50</b> <b>50</b> <b>50</b> <b>50</b> <b>50</b> <b>50</b> <b>50</b> <b>50</b> <b>50</b> <b>50</b> <b>50</b> <b>50</b> <b>50</b> <b>50</b> <b>50</b> <b>50</b> <b>50</b> <b>50</b> <b>50</b> <b>50</b> <b>50</b> <b>50</b> <b>50</b> <b>50</b> <b>50</b> <b>50</b> <b>50</b> <b>50</b> <b>50</b> <b>50</b> <b>50</b> <b>50</b> <b>50</b> <b>50</b> <b>50</b> <b>50</b> <b>50</b> <b>50</b> <b>50</b> <b>50</b> <b>50</b> <b>50</b> <b>50</b> <b>50</b> <b>50</b> <b>50</b> <b>50</b> <b>50</b> <b>50</b> <b>50</b> <b>50</b> <b>50</b> <b>50</b> <b>50</b> <b>50</b> <b>50</b> <b>50</b> <b>50</b> <b>50</b> <b>50</b> <b>50</b> <b>50</b> <b>50</b> <b>50</b> <b>50</b> <b>50</b> <b>50</b> <b>50</b> <b>50</b> <b>50</b> <b>50</b> <b>50</b> <b>50</b> <b>50</b> <b>50</b> <b>50</b> <b>50</b> <b>50</b> <b>50</b> <b>50</b> <b>50</b> <b>50</b> <b>50</b> <b>50</b> <b>50</b> <b>50</b> <b>50</b> <b>50</b> <b>50</b> <b>50</b> <b>50</b> <b>50</b> <b>50</b> <b>50</b> <b>50</b> <b>50</b> <b>50</b> <b>50</b> <b>50</b> <b>50</b> <b>50</b> <b>50</b> <b>50</b> <b>50</b> <b>50</b> <b>50</b> <b>50</b> <b>50</b> <b>50</b> <b>50</b> <b>50</b> <b>50</b> <b>50</b> <b>50</b> <b>50</b> <b>50</b> <b>50</b> <b>50</b> <b>50</b> <b>50</b> <b>50</b> <b>50</b> <b>50</b> <b>50</b> <b>50</b> <b>50</b> <b>50</b> <b>50</b> <b>50</b> <b>50</b> <b>50</b> <b>50</b> <b>50</b> <b>50</b> <b>50</b> <b>50</b> <b>50</b> <b>50</b> <b>50</b> <b>50</b> <b>50</b> <b>50</b> <b>50</b> <b>50</b> <b>50</b> <b>50</b> <b>50</b> <b>50</b> <b>50</b> <b>50</b> <b>50</b> <b>50</b> <b>50</b> <b>50</b> <b>50</b> <b>50</b> <b>50</b> <b>50</b> <b>50</b> <b>50</b> <b>50</b> <b>50</b> <b>50</b> <b>50</b> <b>50</b> <b>50</b> <b>50</b> <b>50</b> <b>50</b> <b>50</b> <b>50</b> <b>50</b> <b>50</b> <b>50</b> <b>50</b> <b>50</b> <b>50</b> <b>50</b> <b>50</b> <b>50</b> <b>50</b> <b>50</b> <b>50</b> <b>50</b> <b>50</b> <b>50</b> <b>50</b> <b>50</b> <b>50</b> <b>50</b> <b>50</b> <b>50</b> <b>50</b> <b>50</b> <b>50</b> <b>50</b> <b>50</b> <b>50</b> <b>50</b> <b>50</b> <b>50</b> <b>50</b> <b>50</b> <b>50</b> <b>50</b> <b>50</b> <b>50</b> <b>50</b> <b>50</b> <b>50</b> <b>50</b> <b>50</b> <b>50</b> <b>50</b> <b>50</b> <b>50</b> <b>50</b> <b>50</b> <b>50</b> <b>50</b> <b>50</b> <b>50</b> <b>50</b> <b>50</b> <b>50</b> <b>50</b> <b>50</b> <b>50</b> <b>50</b> <b>50</b> <b>50</b> <b>50</b> <b>50</b> <b>50</b> <b>50</b> <b>50</b> <b>50</b> <b>50</b> <b>50</b> <b>50</b> <b>50</b> <b>50</b> <b>50</b> <b>50</b> <b>50</b> <b>50</b> <b>50</b> <b>50</b> <b>50</b> <b>50</b> <b>50</b> <b>50</b> <b>50</b>	FT-FTA           0-0           1-2           7-9           2-2           0-1           4-5           2-4           16-23           3%         Ga           0%         Ga	49           alton Aren           Off Def           3           4           1           2           8           0           1           1           4           0           1           1           1           8           0           1           8           23           me:           27-56	44 44 ha • Faye 5 Tot PF 7 4 2 1 10 2 1 5 2 3 5 0 3 4 1 1 31 19 48.2% 38.1%	5 2011 2017 2017 2017 2017 2017 2017 2017	78 3 iille, 0 1 6 2 0 1 6	<b>93</b> <b>Ark</b> 1 2 4 3 1 1 1 1	Blk 0 0 1 1 0 1 1 1 0	0 0 2 0 1 0 3	24 19 34 25 32 32 34 32 200 eeadba
Large PENN ## 20 52 03 13 33 10	CANE 8 Control Contro	40.6%	f c g g g g z 2 2 2 2 2	Total FG-FGA 4-10 3-4 5-9 1-5 2-6 8-16 4-6 27-56 nd half: 14 nd half: 17	<b>#9/10 AI</b> <b>3-Ptr</b> <b>FG-FGA</b> <b>2-6</b> <b>0-0</b> <b>0-1</b> <b>1-1</b> <b>0-3</b> <b>3-7</b> <b>2-3</b> <b>8-21</b> <b>4-24</b> <b>58</b> <b>50</b> <b>50</b> <b>50</b> <b>50</b> <b>50</b> <b>50</b> <b>50</b> <b>50</b> <b>50</b> <b>50</b> <b>50</b> <b>50</b> <b>50</b> <b>50</b> <b>50</b> <b>50</b> <b>50</b> <b>50</b> <b>50</b> <b>50</b> <b>50</b> <b>50</b> <b>50</b> <b>50</b> <b>50</b> <b>50</b> <b>50</b> <b>50</b> <b>50</b> <b>50</b> <b>50</b> <b>50</b> <b>50</b> <b>50</b> <b>50</b> <b>50</b> <b>50</b> <b>50</b> <b>50</b> <b>50</b> <b>50</b> <b>50</b> <b>50</b> <b>50</b> <b>50</b> <b>50</b> <b>50</b> <b>50</b> <b>50</b> <b>50</b> <b>50</b> <b>50</b> <b>50</b> <b>50</b> <b>50</b> <b>50</b> <b>50</b> <b>50</b> <b>50</b> <b>50</b> <b>50</b> <b>50</b> <b>50</b> <b>50</b> <b>50</b> <b>50</b> <b>50</b> <b>50</b> <b>50</b> <b>50</b> <b>50</b> <b>50</b> <b>50</b> <b>50</b> <b>50</b> <b>50</b> <b>50</b> <b>50</b> <b>50</b> <b>50</b> <b>50</b> <b>50</b> <b>50</b> <b>50</b> <b>50</b> <b>50</b> <b>50</b> <b>50</b> <b>50</b> <b>50</b> <b>50</b> <b>50</b> <b>50</b> <b>50</b> <b>50</b> <b>50</b> <b>50</b> <b>50</b> <b>50</b> <b>50</b> <b>50</b> <b>50</b> <b>50</b> <b>50</b> <b>50</b> <b>50</b> <b>50</b> <b>50</b> <b>50</b> <b>50</b> <b>50</b> <b>50</b> <b>50</b> <b>50</b> <b>50</b> <b>50</b> <b>50</b> <b>50</b> <b>50</b> <b>50</b> <b>50</b> <b>50</b> <b>50</b> <b>50</b> <b>50</b> <b>50</b> <b>50</b> <b>50</b> <b>50</b> <b>50</b> <b>50</b> <b>50</b> <b>50</b> <b>50</b> <b>50</b> <b>50</b> <b>50</b> <b>50</b> <b>50</b> <b>50</b> <b>50</b> <b>50</b> <b>50</b> <b>50</b> <b>50</b> <b>50</b> <b>50</b> <b>50</b> <b>50</b> <b>50</b> <b>50</b> <b>50</b> <b>50</b> <b>50</b> <b>50</b> <b>50</b> <b>50</b> <b>50</b> <b>50</b> <b>50</b> <b>50</b> <b>50</b> <b>50</b> <b>50</b> <b>50</b> <b>50</b> <b>50</b> <b>50</b> <b>50</b> <b>50</b> <b>50</b> <b>50</b> <b>50</b> <b>50</b> <b>50</b> <b>50</b> <b>50</b> <b>50</b> <b>50</b> <b>50</b> <b>50</b> <b>50</b> <b>50</b> <b>50</b> <b>50</b> <b>50</b> <b>50</b> <b>50</b> <b>50</b> <b>50</b> <b>50</b> <b>50</b> <b>50</b> <b>50</b> <b>50</b> <b>50</b> <b>50</b> <b>50</b> <b>50</b> <b>50</b> <b>50</b> <b>50</b> <b>50</b> <b>50</b> <b>50</b> <b>50</b> <b>50</b> <b>50</b> <b>50</b> <b>50</b> <b>50</b> <b>50</b> <b>50</b> <b>50</b> <b>50</b> <b>50</b> <b>50</b> <b>50</b> <b>50</b> <b>50</b> <b>50</b> <b>50</b> <b>50</b> <b>50</b> <b>50</b> <b>50</b> <b>50</b> <b>50</b> <b>50</b> <b>50</b> <b>50</b> <b>50</b> <b>50</b> <b>50</b> <b>50</b> <b>50</b> <b>50</b> <b>50</b> <b>50</b> <b>50</b> <b>50</b> <b>50</b> <b>50</b> <b>50</b> <b>50</b> <b>50</b> <b>50</b> <b>50</b> <b>50</b> <b>50</b> <b>50</b> <b>50</b> <b>50</b> <b>50</b> <b>50</b> <b>50</b> <b>50</b> <b>50</b> <b>50</b> <b>50</b> <b>50</b> <b>50</b> <b>50</b> <b>50</b> <b>50</b> <b>50</b> <b>50</b> <b>50</b> <b>50</b> <b>50</b> <b>50</b> <b>50</b> <b>50</b> <b>50</b> <b>50</b> <b>50</b> <b>50</b> <b>50</b> <b>50</b> <b>50</b> <b>50</b> <b>50</b> <b>50</b> <b>50</b> <b>50</b> <b>50</b> <b>50</b> <b>50</b> <b>50</b> <b>50</b> <b>50</b> <b>50</b> <b>50</b> <b>50</b> <b>50</b> <b>50</b> <b>50</b> <b>50</b> <b>50</b> <b>50</b> <b>50</b> <b>50</b> <b>50</b> <b>50</b> <b>50</b> <b>50</b> <b>50</b> <b>50</b> <b>50</b> <b>50</b> <b>50</b> <b>50</b> <b>50</b> <b>50</b> <b>50</b> <b>50</b> <b>50</b> <b>50</b> <b>50</b> <b>50</b> <b>50</b> <b>50</b> <b>50</b> <b>50</b>	FT-FTA           0-0           1-2           7-9           2-2           0-1           4-5           2-4           16-23           3%         Ga           0%         Ga	49           Ilton Aren           Rebound           Off Def           3           1           2           8           0           1           1           2           8           0           1           1           1           2           3           0           1           8           23           me:           27-56	44 44 a • Faye 5 Tot PF 7 4 2 1 10 2 1 5 2 3 5 0 3 4 1 31 19 48.2%	5 2011 2017 2017 2017 2017 2017 2017 2017	78 3 iille, 0 1 6 2 0 1 6	<b>93</b> <b>Ark</b> 1 2 4 3 1 1 1 1	Blk 0 0 1 1 0 1 1 1 0	0 0 2 0 1 0 3	24 19 34 25 32 34 32 200
Littl ## 20 52 03 13 33 10 11	GANE 8 EXAMPLE 8 EXAMPLE 1 Flayer Kevin Osawe Admir Besovic Isaiah Palermo D.J. Smith Jovan Stulic Marko Andric Team Totals FG % 1st Half: 13-32 3FG % 1st Half: 1-11 FT % 1st Half: 7-9	40.6% 9.1%	f c g g g g z 2 2 2 2 2	Total FG-FGA 4-10 3-4 5-9 1-5 2-6 8-16 4-6 27-56 nd half: 14 nd half: 17	<b>#9/10 AI</b> <b>3-Ptr</b> <b>FG-FGA</b> <b>2-6</b> <b>0-0</b> <b>0-1</b> <b>1-1</b> <b>0-3</b> <b>3-7</b> <b>2-3</b> <b>8-21</b> <b>4-24</b> <b>58</b> <b>50</b> <b>50</b> <b>50</b> <b>50</b> <b>50</b> <b>50</b> <b>50</b> <b>50</b> <b>50</b> <b>50</b> <b>50</b> <b>50</b> <b>50</b> <b>50</b> <b>50</b> <b>50</b> <b>50</b> <b>50</b> <b>50</b> <b>50</b> <b>50</b> <b>50</b> <b>50</b> <b>50</b> <b>50</b> <b>50</b> <b>50</b> <b>50</b> <b>50</b> <b>50</b> <b>50</b> <b>50</b> <b>50</b> <b>50</b> <b>50</b> <b>50</b> <b>50</b> <b>50</b> <b>50</b> <b>50</b> <b>50</b> <b>50</b> <b>50</b> <b>50</b> <b>50</b> <b>50</b> <b>50</b> <b>50</b> <b>50</b> <b>50</b> <b>50</b> <b>50</b> <b>50</b> <b>50</b> <b>50</b> <b>50</b> <b>50</b> <b>50</b> <b>50</b> <b>50</b> <b>50</b> <b>50</b> <b>50</b> <b>50</b> <b>50</b> <b>50</b> <b>50</b> <b>50</b> <b>50</b> <b>50</b> <b>50</b> <b>50</b> <b>50</b> <b>50</b> <b>50</b> <b>50</b> <b>50</b> <b>50</b> <b>50</b> <b>50</b> <b>50</b> <b>50</b> <b>50</b> <b>50</b> <b>50</b> <b>50</b> <b>50</b> <b>50</b> <b>50</b> <b>50</b> <b>50</b> <b>50</b> <b>50</b> <b>50</b> <b>50</b> <b>50</b> <b>50</b> <b>50</b> <b>50</b> <b>50</b> <b>50</b> <b>50</b> <b>50</b> <b>50</b> <b>50</b> <b>50</b> <b>50</b> <b>50</b> <b>50</b> <b>50</b> <b>50</b> <b>50</b> <b>50</b> <b>50</b> <b>50</b> <b>50</b> <b>50</b> <b>50</b> <b>50</b> <b>50</b> <b>50</b> <b>50</b> <b>50</b> <b>50</b> <b>50</b> <b>50</b> <b>50</b> <b>50</b> <b>50</b> <b>50</b> <b>50</b> <b>50</b> <b>50</b> <b>50</b> <b>50</b> <b>50</b> <b>50</b> <b>50</b> <b>50</b> <b>50</b> <b>50</b> <b>50</b> <b>50</b> <b>50</b> <b>50</b> <b>50</b> <b>50</b> <b>50</b> <b>50</b> <b>50</b> <b>50</b> <b>50</b> <b>50</b> <b>50</b> <b>50</b> <b>50</b> <b>50</b> <b>50</b> <b>50</b> <b>50</b> <b>50</b> <b>50</b> <b>50</b> <b>50</b> <b>50</b> <b>50</b> <b>50</b> <b>50</b> <b>50</b> <b>50</b> <b>50</b> <b>50</b> <b>50</b> <b>50</b> <b>50</b> <b>50</b> <b>50</b> <b>50</b> <b>50</b> <b>50</b> <b>50</b> <b>50</b> <b>50</b> <b>50</b> <b>50</b> <b>50</b> <b>50</b> <b>50</b> <b>50</b> <b>50</b> <b>50</b> <b>50</b> <b>50</b> <b>50</b> <b>50</b> <b>50</b> <b>50</b> <b>50</b> <b>50</b> <b>50</b> <b>50</b> <b>50</b> <b>50</b> <b>50</b> <b>50</b> <b>50</b> <b>50</b> <b>50</b> <b>50</b> <b>50</b> <b>50</b> <b>50</b> <b>50</b> <b>50</b> <b>50</b> <b>50</b> <b>50</b> <b>50</b> <b>50</b> <b>50</b> <b>50</b> <b>50</b> <b>50</b> <b>50</b> <b>50</b> <b>50</b> <b>50</b> <b>50</b> <b>50</b> <b>50</b> <b>50</b> <b>50</b> <b>50</b> <b>50</b> <b>50</b> <b>50</b> <b>50</b> <b>50</b> <b>50</b> <b>50</b> <b>50</b> <b>50</b> <b>50</b> <b>50</b> <b>50</b> <b>50</b> <b>50</b> <b>50</b> <b>50</b> <b>50</b> <b>50</b> <b>50</b> <b>50</b> <b>50</b> <b>50</b> <b>50</b> <b>50</b> <b>50</b> <b>50</b> <b>50</b> <b>50</b> <b>50</b> <b>50</b> <b>50</b> <b>50</b> <b>50</b> <b>50</b> <b>50</b> <b>50</b> <b>50</b> <b>50</b> <b>50</b> <b>50</b> <b>50</b> <b>50</b> <b>50</b> <b>50</b> <b>50</b> <b>50</b> <b>50</b> <b>50</b> <b>50</b> <b>50</b> <b>50</b> <b>50</b> <b>50</b> <b>50</b> <b>50</b> <b>50</b> <b>50</b> <b>50</b> <b>50</b> <b>50</b> <b>50</b> <b>50</b> <b>50</b> <b>50</b> <b>50</b> <b>50</b> <b>50</b> <b>50</b> <b>50</b> <b>50</b> <b>50</b> <b>50</b> <b>50</b> <b>50</b> <b>50</b> <b>50</b> <b>50</b> <b>50</b> <b>50</b> <b>50</b> <b>50</b> <b>50</b> <b>50</b> <b>50</b> <b>50</b> <b>50</b> <b>50</b> <b>50</b> <b>50</b> <b>50</b> <b>50</b>	FT-FTA           0-0           1-2           7-9           2-2           0-1           4-5           2-4           16-23           3%         Ga           0%         Ga	49           alton Aren           Off Def           3           4           1           2           8           0           1           1           4           0           1           1           1           8           0           1           8           23           me:           27-56	44 44 ha • Faye 5 Tot PF 7 4 2 1 10 2 1 5 2 3 5 0 3 4 1 1 31 19 48.2% 38.1%	5 2011 2017 2017 2017 2017 2017 2017 2017	78 3 iille, 0 1 6 2 0 1 6	<b>93</b> <b>Ark</b> 1 2 4 3 1 1 1 1	Blk 0 0 1 1 0 1 1 1 0	0 0 2 0 1 0 3	24 19 34 25 32 34 32 200
Littl ## 20 52 03 13 33 10 11	CANE 8 CONTRACTOR Player Kevin Osawe Admir Besovic Issaiah Palermo D.J. Smith Jovan Stulic Marko Andric Team Totals FG % 1st Half: 13-32 SFG % 1st Half: 13-32	40.6% 9.1%	f c g g g g z 2 2 2 2 2	Total FG-FGA 4-10 3-4 5-9 1-5 2-6 8-16 4-6 27-56 nd half: 14 nd half: 14 nd half: 9	<b>*</b> 9/10 Ai <b>3</b> -Ptr FG-FGA 2-6 0-0 0-1 1-1 0-3 3-7 2-3 8-21 -2-4 58-10 70, 14 64, 14 -24	FT-FTA           0-0           1-2           7-9           2-2           0-1           4-5           2-4           16-23           3%         Ga           0%         Ga	49           alton Aren           Off Def           3           4           1           2           8           0           1           1           4           0           1           4           0           1           4           0           1           4           0           3           0           1           4           0           3           0           1           4           0           3           4           1           1           4           0           1           8           23           me:           16-23	44 44 Tot PF 7 4 2 1 10 2 1 5 2 3 5 0 3 4 1 31 19 48.2% 38.1% 69.6%	5 2011 2017 2017 2017 2017 2017 2017 2017	78 3 iille, 0 1 6 2 0 1 6	<b>93</b> <b>Ark</b> 1 2 4 3 1 1 1 1	Blk 0 0 1 1 0 1 1 1 0	0 0 2 0 1 0 3	24 19 34 25 32 34 32 200
Litt ## 20 52 03 13 33 10 11	CANE 8 Player Kevin Osawe Admir Besovic Isaiah Palermo D.J. Smith Jovan Stulic Marko Andric Team Totals FG % 1st Half: 13-32 SFG % 1st Half: 1-11 FT % 1st Half: 7-9 ansas 93 • 8-0	40.6% 9.1%	f c g g g g z 2 2 2 2 2	Total FG-FGA 4-10 3-4 5-9 1-5 2-6 8-16 4-16 4-16 27-56 ad half: 1 ad half: 1 ad half: 9 Total	<b>#9/10 Al</b> <b>3</b> -Ptr FG-FGA 2-6 0-0 0-1 1-1 0-3 3-7 2-3 8-21 8-21 1-24 58-10 70. 14 64. 3-Ptr	FT-FTA           0-0           1-2           7-9           2-2           0-1           4-5           2-4           16-23           3%         Ga           3%         Ga	49           Ston Aren           Rebound:           Off Def           3           4           1           2           8           0           1           1           4           0           3           0           1           8           0           1           8           23           me: 27-56           8-23           me: 16-23           Rebound:	44 44 5 5 7 4 2 1 10 2 1 5 2 3 5 0 3 4 1 31 19 48.2% 38.1% 69.6%	TP 10 7 17 5 4 23 12 78	78 3 iille, 1 6 16	<b>P2</b> Ark 1 2 4 3 1 1 1 1 1 1	Blk 0 0 1 1 1 0 3	0 0 2 0 1 0 3	24 19 34 25 32 34 32 200 weadba ebounn 5
Littt ## 20 52 03 13 33 10 11 11 Ark	CANE 8 Player Kevin Osawe Admir Besovic Isaiah Palermo DJ. Smith Jovan Stulic Marko Andric Team Totals FG % 1st Half: 13-32 3FG % 1st Half: 1-11 FT % 1st Half: 7-9 ansas 93 • 8-0 Player	40.6% 9.1%	f f c g g g g g g g g g g g g g g g g g	Total FG-FGA 4-10 3-4 5-9 1-5 2-6 8-16 4-6 27-56 nd half: 14 nd half: 7 nd half: 9 Total FG-FGA	<b>#9/10 Al</b> <b>3</b> -Ptr FG-FGA 2-6 0-0 0-1 1-1 0-3 3-7 2-3 8-21 1-24 58. 10 70. 1-4 64. 3-Ptr FG-FGA	FT-FTA           0-0           1-2           7-9           2-2           0-1           4-5           2-4           16-23           3%         Ga           3%         Ga           FT-FTA	49           Alton Arer           Rebound:           Off Def           3           4           1           2           8           0           1           1           4           0           1           1           4           0           3           0           1           8           0           1           8           23           me:           27-56           me:           16-23           Rebound:           Off           Off	44 44 10 5 Tot PF 7 7 7 7 7 7 7 1 2 1 5 2 3 5 0 3 4 1 31 19 48.2% 38.1% 69.6% 5 Tot PF 7 7 7 7 7 7 7 7 7 7 7 7 7	9 24ttev 10 7 17 5 4 23 12 78	78 33 iille, A 0 1 6 2 0 1 6 16	<b>93</b> Ark 1 1 1 1 1 1 1 70	Blk 0 0 1 1 0 3 8 Blk	0 0 2 0 1 0 3 3 Sti	24 19 34 29 32 34 32 200 200 Mir
Littl ## 20 52 03 13 33 10 11 11 Ark ## 10	GANE 8 Player Kevin Osawe Admir Besovic Isaiah Palermo D.J. Smith Jovan Stulic Marko Andric Team Totals FG % 1st Half: 13-32 3FG % 1st Half: 13-32 3FG % 1st Half: 13-32 3FG % 1st Half: 13-32 Add % 15-32 Player Jaylin Williams	40.6% 9.1%	f f c g g g g g z 2 2 2 2 2 1	Total FG-FGA 4-10 3-4 5-9 1-5 2-6 8-16 4-6 27-56 nd half: 14 nd half: 7 nd half: 19 Total FG-FGA 4-5	#9/10 Ai           3-Ptr           FG-FGA           2-6           0-0           0-1           1-1           0-3           3-7           2-3           8-21           +-24           +-24           58-10           -14           64.           3-Ptr           FG-FGA           0-0	FT-FTA           0-0           1-2           7-9           2-2           0-1           4-5           2-4           16-23           3%           Ga           3%           Ga           FT-FTA           1-2	49           Ston Aren           Rebound           Off Def           3         4           1         1           2         8           0         1           1         1           2         8           0         1           4         0           3         0           1         4           0         3           0         1           8         23           me:         27-56           1         6-	44 44 5 5 5 7 4 2 3 4 1 10 2 5 0 3 4 1 10 2 3 4 1 10 2 5 0 3 4 1 10 2 5 0 3 4 1 10 5 5 0 5 5 0 5 5 0 5 5 0 5 5 5 1 5 1 1 1 1 1 1 1 1 1 1 1 1 1	TP 100 7 17 5 4 23 12 78 78	78 3 iille, A 0 1 6 2 0 1 6 16 A 4	<b>93</b> Ark 1 1 1 1 1 1 1 1 0	Blk 0 0 1 1 0 1 3 3 Blk 1	0 0 2 0 1 0 3 3 8 0 2 0 1 0 8 0 2 0 1 0 2 0 1 1 0 2 1 0 1 1 0 1 2 0 1 1 0 1 1 0 1 1 1 1	24 19 34 29 32 34 32 32 34 32 200 Meadbar 5 Mirr 200
Littl ## 20 52 03 13 33 10 11 11 Ark ## 10 23	GANE 8 Player Kevin Osawe Admir Besovic Isalah Palermo J.S.mith Jovan Stulic Marko Andric Team Totals FG % 1st Half: 13-32 3FG % 1st Half: 1-11 FT % 1st Half: 7-9 ansas 93 • 8-0 Player Jaylin Williams Connor Vanover	40.6% 9.1%	f c g g g g g g f f f	Total FG-FGA 4-10 3-4 5-9 1-5 2-6 8-16 4-6 27-56 0 dhalf: 14 nd half: 19 Total FG-FGA 4-5 9 Total FG-FGA	<b>#9/10 A</b> <b>3</b> -Ptr FG-FGA 2-6 0-0 0-1 1-1 0-3 3-7 8-21 8-21 8-21 1-24 58. 10 70. 14 64. 3-Ptr FG-FGA 0-0 0-1	FT-FTA           0-0           1-2           7-9           2-2           0-1           4-5           2-4           16-23           3%           Ga           FT-FTA           16-20           0%           Ga           FT-FTA	49           Ston Aren           Off Def           3           4           1           2           8           0           1           1           1           1           1           1           1           1           1           1           1           1           2           8           0           1           1           1           1           2           8           1           1           3           2           3           4           1           6           0           1           6           0	44         44           44         44           5         Faye           5         Tot           7         7           10         2           1         5           0         3           4         2%           33         4           1         9           48.2%         38.1%           69.6%         5           Tot         PF           7         7         3           0         0	тр 10 7 17 5 4 23 12 78 78 тр 9 0	A         O           1         6           2         0           1         6           16         16           16         4           0         0	то 1 2 4 3 1 1 1 1 1 1 1 1 1 1 0 0 0	Blk 0 0 1 1 0 1 1 0 3 3 8 Blk 1 0	0 0 2 0 1 0 3 3 2 0 1 0 8 8 8 8 8 8 8 8 8 8 8 8 8 8 8 8 8	24 19 34 29 32 34 32 32 34 32 200 weadba s min 5
Littl ## 20 52 03 13 33 10 11 11 11 11 23 01	GANE 8 Player Kevin Osawe Admir Besovic Isalah Palermo D.J. Smith Jovan Stulic Marko Andric Totals FG % 1st Half: 13-32 JFG % 1st Half: 1-111 FT % 1st Half: 1-111 FT % 1st Half: 7-9 ansas 93 • 8-0 Player Jaylin Williams Connor Vanover JD Notae	40.6% 9.1%	f f c c g g g g c c c c c c c c c c c c	Total FG-FGA 4-10 3-4 5-9 1-5 2-6 8-16 4-6 27-56 ad half: 1 and half: 2 and half: 9 Total FG-FGA 4-5 0-2 7-13	#9/10 AI         A         2021           3-Ptr         FG-FGA         2-6           0-0         0-1         1-1           0-3         3-7         2-3           8-21	FT-FTA           0-0           1-2           0-1           2-2           0-1           4-5           2-4           16-23           3%           Ga           3%           Ga           57-FTA           1-2           0-1           4-5           2-4           3%           Ga           3%           Ga           6-23           3%           6-20           2-2	49           Ston Aren           Rebound:           Off Def           3           4           1           2           8           0           1           1           1           1           1           1           1           1           2           8           0           1           8           2           8           0           1           8           2           8           2           8           0           3           0           1           6           0           1           0           1           1           1           1           1           1           1           1           1           1           1           1           1	44 44 5 5 7 7 4 2 1 5 7 4 2 3 5 4 8 2 3 4 8 2 3 4 8 2 3 4 8 2 3 4 8 2 3 4 1 1 5 4 8 4 8 4 8 4 8 4 8 4 8 4 8 4 8 4 8 4 8 4 8 4 8 4 8 4 8 4 8 4 8 8 8 8 8 8 8 8 8 8 8 8 8	TP 10 7 17 5 4 23 12 78 78	A         O           1         6           2         0           1         6           16         16           16         2           12         16           14         0           2         2	<b>TO</b> 1 2 4 3 1 1 1 1 1 1 1 1 1 1 1 1 1	Blk 0 0 1 1 0 1 1 0 3 3 Blk 1 0 0	0 0 2 0 1 0 3 3 8 7 8 7 8 7 8 7 7 7 7 7 7 7 7 7 7 7	24 19 34 25 32 34 32 200 Peeadba eboun 5 Mir 29 6 6
Large PENN Litt ## 20 52 03 13 33 10 11 11 Ark ## 10 23 01 04	GANE 8 Player Kevin Osawe Admir Besovic Isaiah Palermo D.J. Smith Jovan Stulic Marko Lukic Marko Lukic Marko Andric Team Totals FG % 1st Half: 13-32 3FG % 1st Half: 13-32	40.6% 9.1%	f f c g g g g c c c c c c c c c c c c c	Total FG-FGA 4-10 3-4 5-9 1-5 2-6 8-16 4-6 27-56 and half: 14 and half: 7 and half: 9 Total FG-FGA 4-5 0-2 7-13 8-11	#9/10         AI           3-Ptr	FT-FTA           0-0           1-2           7-9           2-2           0-1           4-5           2-4           16-23           3%           Ga           3%           Ga           7%           2-2           0-1           16-23           3%           Ga           7%           Ga           7%           Ga           7%           Ga           60           7%           60           7%           60           7%           60           7%           60           7%           60           7%           7%           7%           7%           7%           7%           7%           7%           7%           7%           7%           7%           7%           7%           7%           7% <td>49           Ston Aren           Rebound           Off Def           3         4           1           2         8           0         1           1         1           2         8           0         1           1         1           4         0           3         4           1         1           4         0           3         2           8         2           me:         27-56           me:         27-56           me:         16-23           Rebound:         Off           Off         0           1         6           0         0           1         3</td> <td>44 44 10 5 5 10 10 2 5 0 3 4 1 10 2 5 0 3 4 1 10 2 5 0 3 4 1 10 2 5 0 4 1 10 2 5 0 4 1 10 2 5 0 5 1 1 1 1 5 1 1 1 1 1 1 1 1 1 1 1 1 1</td> <td>TP 10 7 17 5 4 23 12 78 78 78</td> <td>A           0           1           6           16           16           A           0           17           16           7</td> <td><b>TO</b> 1 2 4 3 1 1 1 1 1 1 1 1 1 1 1 1 1</td> <td>Blk 0 1 1 0 1 1 0 3 3 Blk 1 0 0 0</td> <td>0 0 2 0 1 0 3 3 3 5 5 1 0 2 1</td> <td>24 19 34 25 32 34 32 200 Neadba s 200 Neadba 5 Mir 200 5</td>	49           Ston Aren           Rebound           Off Def           3         4           1           2         8           0         1           1         1           2         8           0         1           1         1           4         0           3         4           1         1           4         0           3         2           8         2           me:         27-56           me:         27-56           me:         16-23           Rebound:         Off           Off         0           1         6           0         0           1         3	44 44 10 5 5 10 10 2 5 0 3 4 1 10 2 5 0 3 4 1 10 2 5 0 3 4 1 10 2 5 0 4 1 10 2 5 0 4 1 10 2 5 0 5 1 1 1 1 5 1 1 1 1 1 1 1 1 1 1 1 1 1	TP 10 7 17 5 4 23 12 78 78 78	A           0           1           6           16           16           A           0           17           16           7	<b>TO</b> 1 2 4 3 1 1 1 1 1 1 1 1 1 1 1 1 1	Blk 0 1 1 0 1 1 0 3 3 Blk 1 0 0 0	0 0 2 0 1 0 3 3 3 5 5 1 0 2 1	24 19 34 25 32 34 32 200 Neadba s 200 Neadba 5 Mir 200 5
Litt ## 20 52 03 13 33 10 11 11 11 11 11 11 11 11 11 11 11 11	GANE 8 Player Kevin Osawe Admir Besovic Isalah Palermo D.J. Smith Jovan Stulic Marko Andric Totals FG % 1st Half: 13-32 JFG % 1st Half: 1-111 FT % 1st Half: 1-112 JFG % 1st Half: 1-111 FT % 1st Half: 7-9 ansas 93 • 8-0 Player Jaylin Williams Connor Vanover JD Notae	40.6% 9.1%	f f c c g g g g c c c c c c c c c c c c	Total FG-FGA 4-10 3-4 5-9 1-5 2-6 8-16 4-6 27-56 d half: 1 nd half: 2 nd half: 9 Total FG-FGA 4-5 0-2 7-13	#9/10 AI         A         2021           3-Ptr         FG-FGA         2-6           0-0         0-1         1-1           0-3         3-7         2-3           8-21	FT-FTA           0-0           1-2           0-1           2-2           0-1           4-5           2-4           16-23           3%           Ga           3%           Ga           57-FTA           1-2           0-1           4-5           2-4           3%           Ga           3%           Ga           6-23           3%           6-20           2-2	49           Ston Aren           Rebound:           Off Def           3           4           1           2           8           0           1           1           1           1           1           1           1           1           2           8           0           1           8           2           8           0           1           8           2           8           2           8           0           3           0           1           6           0           1           0           1           1           1           1           1           1           1           1           1           1           1           1           1	44 44 5 5 7 7 4 2 1 5 7 4 2 3 5 4 8 2 3 4 8 2 3 4 8 2 3 4 8 2 3 4 8 2 3 4 1 1 5 4 8 4 8 4 8 4 8 4 8 4 8 4 8 4 8 4 8 4 8 4 8 4 8 4 8 4 8 4 8 4 8 8 8 8 8 8 8 8 8 8 8 8 8	TP 10 7 17 5 4 23 12 78 78	A         O           1         6           2         0           1         6           16         16           16         2           12         16           14         0           2         2	<b>TO</b> 1 2 4 3 1 1 1 1 1 1 1 1 1 1 1 1 1	Blk 0 0 1 1 0 1 1 0 3 3 Blk 1 0 0	0 0 2 0 1 0 3 3 8 7 8 7 8 7 8 7 7 7 7 7 7 7 7 7 7 7	24 19 34 29 32 34 32 34 32 34 32 200 8 8 8 8 8 9 9 9 9 9 9 9 9 9 9 9 9 9 9
Littt ## 20 52 03 13 33 10 11 11 Ark ## 10	GANE 8 Player Kevin Osawe Admir Besovic Isaiah Palermo J.S mith Jovan Stulic Marko Andric Team Totals FG % 1st Half: 13-32 SFG % 1st Half: 13-32 SFG % 1st Half: 13-32 Jaylin Williams Connor Vanover JD Notae Davonte Davis Au/Diese Toney	40.6% 9.1%	f f c g g g g c c c c c c c c c c c c c	Total FG-FGA 4-10 3-4 5-9 1-5 2-6 8-16 4-6 27-56 d half: 14 nd half: 12 nd hal	#9/10 AI           3-Ptr           FG-FGA           2-6           0-0           0-1           1-1           0-3           2-3           8-21           10           10           10           10           10           14           64-GO           0-1           2-24           58.           10           10           14           64-GO           0-1           2-6           0-1           2-24           58.           0-70           14           64-0-0           0-1           2-6           0-1           2-6           0-1           2-6	FT-FTA           0-0           1-2           7-9           2-2           0-1           2-2           16-23           3%           Ga           3%           Ga           3%           Ga           3%           Ga           0-2           16-23           3%           Ga           3%           Ga           0-3%           Ga           0-0           2-2           0-0           2-3	49           Ston Aren           Rebound           Off Def           3         4           1         1           2         8           0         1           1         1           2         8           0         1           1         4           0         3           0         1           8         23           me:         16-23           Rebound         Off Def           0         0           1         6	44         44           44         44           5         5           Tot         PF           7         4           10         2           1         5           0         3           4         42.2%           38.1%         69.6%           5         7           3         4           1         7           3         4           1         9           48.2%         38.1%           69.6%         69           5         0           0         0           1         0           4         1	TP 100 7 17 5 4 23 12 78 78 78 78	A         0         16         A         0         16         A         0         17         2         7         2         7         2	то 1 2 4 3 1 1 1 1 1 1 1 1 1 1 1 1 1 1 1 1 1 1	Blk 0 1 1 0 1 1 1 0 3 3 8 Blk 1 0 0 0 1	0 0 2 0 1 0 3 3 3 5 5 1 0 2 1 0 0	24 19 34 29 32 34 32 34 32 34 32 200 Neadba s Mirr 200 5 Mirr 200 5 8 200 200 200 200 200 200 200 200 200 2
Litt ## 20 52 03 13 33 10 11 11 11 10 23 01 04 05 00 02	CANNE 8 Player Kevin Osawe Admir Besovic Isaiah Palermo DJ. Smith Jovan Stulic Marko Andric Team Totals FG% 1st Half: 13-32 FG% 1st Half: 13-32 FG% 1st Half: 1-11 FT% 1st Half: 7-9 ansas 93 • 8-0 Player Jaylin Williams Connor Vanover JD Notae Davonte Davis Au'Diese Toney Stanley Umude	40.6% 9.1%	f f c g g g g c c c c c c c c c c c c c	Total FG-FGA 4-10 3-4 5-9 1-5 2-6 8-16 4-6 27-56 md half: 1 nd half: 2 md half: 9 Total FG-FGA 4-5 9 Total FG-FGA 4-5 9 Total FG-FGA	<b>*</b> 9/10 <b>A 4</b> , 2021 <b>•</b> <b>3</b> -Ptr <b>FG-FGA</b> <b>2</b> -6 <b>0</b> -0 <b>1</b> -1 <b>1</b> -1 <b>0</b> -3 <b>3</b> -7 <b>8</b> -21 <b>•</b> <b>8</b> -21 <b>•</b> <b>1</b> -2 <b>•</b> <b>5</b> <b>8</b> -21 <b>•</b> <b>•</b> <b>1</b> -1 <b>1</b> -1 <b>0</b> -3 <b>3</b> -7 <b>1</b> -1 <b>1</b> -1 <b>1</b> -1 <b>1</b> -1 <b>1</b> -1 <b>1</b> -1 <b>1</b> -1 <b>1</b> -1 <b>1</b> -1 <b>1</b> -1 <b>1</b> -1 <b>1</b> -1 <b>1</b> -1 <b>1</b> -1 <b>1</b> -1 <b>1</b> -1 <b>1</b> -1 <b>1</b> -1 <b>1</b> -1 <b>1</b> -1 <b>1</b> -1 <b>1</b> -1 <b>1</b> -1 <b>1</b> -1 <b>1</b> -1 <b>1</b> -1 <b>1</b> -1 <b>1</b> -1 <b>1</b> -1 <b>1</b> -1 <b>1</b> -1 <b>1</b> -1 <b>1</b> -1 <b>1</b> -1 <b>1</b> -1 <b>1</b> -1 <b>1</b> -1 <b>1</b> -1 <b>1</b> -1 <b>1</b> -1 <b>1</b> -1 <b>1</b> -1 <b>1</b> -1 <b>1</b> -1 <b>1</b> -1 <b>1</b> -1 <b>1</b> -1 <b>1</b> -1 <b>1</b> -1 <b>1</b> -1 <b>1</b> -1 <b>1</b> -1 <b>1</b> -1 <b>1</b> -1 <b>1</b> -1 <b>1</b> -1 <b>1</b> -1 <b>1</b> -1 <b>1</b> -1 <b>1</b> -1 <b>1</b> -1 <b>1</b> -1 <b>1</b> -1 <b>1</b> -1 <b>1</b> -1 <b>1</b> -1 <b>1</b> -1 <b>1</b> -1 <b>1</b> -1 <b>1</b> -1 <b>1</b> -1 <b>1</b> -1 <b>1</b> -1 <b>1</b> -1 <b>1</b> -1 <b>1</b> -1 <b>1</b> -1 <b>1</b> -1 <b>1</b> -1 <b>1</b> -1 <b>1</b> -1 <b>1</b> -1 <b>1</b> -1 <b>1</b> -1 <b>1</b> -1 <b>1</b> -1 <b>1</b> -1 <b>1</b> -1 <b>1</b> -1 <b>1</b> -1 <b>1</b> -1 <b>1</b> -1 <b>1</b> -1 <b>1</b> -1 <b>1</b> -1 <b>1</b> -1 <b>1</b> -1 <b>1</b> -1 <b>1</b> -1 <b>1</b> -1 <b>1</b> -1 <b>1</b> -1 <b>1</b> -1 <b>1</b> -1 <b>1</b> -1 <b>1</b> -1 <b>1</b> -1 <b>1</b> -1 <b>1</b> -1 <b>1</b> -1 <b>1</b> -1 <b>1</b> -1 <b>1</b> -1 <b>1</b> -1 <b>1</b> -1 <b>1</b> -1 <b>1</b> -1 <b>1</b> -1 <b>1</b> -1 <b>1</b> -1 <b>1</b> -1 <b>1</b> -1 <b>1</b> -1 <b>1</b> -1 <b>1</b> -1 <b>1</b> -1 <b>1</b> -1 <b>1</b> -1 <b>1</b> -1 <b>1</b> -1 <b>1</b> -1 <b>1</b> -1 <b>1</b> -1 <b>1</b> -1 <b>1</b> -1 <b>1</b> -1 <b>1</b> -1 <b>1</b> -1 <b>1</b> -1 <b>1</b> -1 <b>1</b> -1 <b>1</b> -1 <b>1</b> -1 <b>1</b> -1 <b>1</b> -1 <b>1</b> -1 <b>1</b> -1 <b>1</b> -1 <b>1</b> -1 <b>1</b> -1 <b>1</b> -1 <b>1</b> -1 <b>1</b> -1 <b>1</b> -1 <b>1</b> -1 <b>1</b> -1 <b>1</b> -1 <b>1</b> -1 <b>1</b> -1 <b>1</b> -1 <b>1</b> -1 <b>1</b> -1 <b>1</b> -1 <b>1</b> -1 <b>1</b> -1 <b>1</b> -1 <b>1</b> -1 <b>1</b> -1 <b>1</b> -1 <b>1</b> -1 <b>1</b> -1 <b>1</b> -1 <b>1</b> -1 <b>1</b> -1 <b>1</b> -1 <b>1</b> -1 <b>1</b> -1 <b>1</b> -1 <b>1</b> -1 <b>1</b> -1 <b>1</b> -1 <b>1</b> -1 <b>1</b> -1 <b>1</b> -1 <b>1</b> -1 <b>1</b> -1 <b>1</b> -1 <b>1</b> -1 <b>1</b> -1 <b>1</b> -1 <b>1</b> -1 <b>1</b> -1 <b>1</b> -1 <b>1</b> -1 <b>1</b> -1 <b>1</b> -1 <b>1</b> -1 <b>1</b> -1 <b>1</b> -1 <b>1</b> -1 <b>1</b> -1 <b>1</b> -1 <b>1</b> -1 <b>1</b> -1 <b>1</b> -1 <b>1</b> -1 <b>1</b> -1 <b>1</b> -1 <b>1</b> -1 <b>1</b> -1 <b>1</b> -1 <b>1</b> -1 <b>1</b> -1 <b>1</b> -1 <b>1</b> -1 <b>1</b> -1 <b>1</b> -1 <b>1</b> -1 <b>1</b> -1 <b>1</b> -1 <b>1</b> -1 <b>1</b> -1 <b>1</b> -1 <b>1</b> -1 <b>1</b> -1 <b>1</b> -1 <b>1</b> -1 <b>1</b> -1 <b>1</b> -1 <b>1</b> -1 <b>1</b> -1 <b>1</b> -1 <b>1</b> -1 <b>1</b> -1 <b>1</b> -1 <b>1</b> -1 <b>1</b> -1 <b>1</b> -1 <b>1</b> -1 <b>1</b> -1 <b>1</b> -1 <b>1</b> -1 <b>1</b> -1 <b>1</b> -1 <b>1</b> -1 <b>1</b> -1 <b>1</b> -1 <b>1</b> -1 <b>1</b> -1 <b>1</b> -1 <b>1</b> -1 <b>1</b> -1 <b>1</b> -1 <b>1</b> -1 <b>1</b> -1 <b>1</b> -1 <b>1</b> -1 <b>1</b> -1 <b>1</b> -1 <b>1</b> -1 <b>1</b> -1 <b>1</b> -1 <b>1</b> -1 <b>1</b> -1 <b>1</b> -1 <b>1</b> -1 <b>1</b> -1	FT-FTA           0-0           1-2           0-1           2-2           0-1           4-5           2-4           16-23           3%           Ga           3%           Ga           FT-FTA           0-0           2-2           0-1           4-5           3%           Ga           56	49           Iton Aren           Rebound           Off Def           3           1           2           8           0           1           1           2           8           0           1           1           4           0           3           1           1           8           0           1           8           2           Rebound:           Off Def           1           6           0           1           6           0           1           1           6           0           1           1           1           1           1           1           1           1           1           1           1           1           1           2           2 </td <td>44         44           44         4           5         Fays           10         2           1         2           1         2           3         4           3         4           331         19           48.2%         38.1%           50.6%         5           5         0           5         0           1         0           4         4           3         2</td> <td>TP 100 7 17 5 4 23 12 78 78 78 78 78 78 78 78 9 9 0 18 16 18 9</td> <td>A         0         1         6         2         0         1         6         16         16         A         0         2         7         2         1          1          1    <!--</td--><td><b>93</b> Ark 1 2 4 3 1 1 1 1 1 1 1 1 1 1 1 1 1 1 1 1 1 2 0 0 3 3 0 1 2</td><td>Blk 0 1 1 1 0 1 1 1 0 3 3 8 Blk 1 0 0 0 1 1 0</td><td>0 0 2 0 1 0 3 3 8 8 8 8 8 9 9 1 0 2 1 0 1 0 1</td><td>24 19 34 29 32 34 32 34 32 200 Neadba s Neadba s Mirr 29 6 6 29 28 38 38 38 38 38 38 38 38 38 38 38 38 38</td></td>	44         44           44         4           5         Fays           10         2           1         2           1         2           3         4           3         4           331         19           48.2%         38.1%           50.6%         5           5         0           5         0           1         0           4         4           3         2	TP 100 7 17 5 4 23 12 78 78 78 78 78 78 78 78 9 9 0 18 16 18 9	A         0         1         6         2         0         1         6         16         16         A         0         2         7         2         1          1          1 </td <td><b>93</b> Ark 1 2 4 3 1 1 1 1 1 1 1 1 1 1 1 1 1 1 1 1 1 2 0 0 3 3 0 1 2</td> <td>Blk 0 1 1 1 0 1 1 1 0 3 3 8 Blk 1 0 0 0 1 1 0</td> <td>0 0 2 0 1 0 3 3 8 8 8 8 8 9 9 1 0 2 1 0 1 0 1</td> <td>24 19 34 29 32 34 32 34 32 200 Neadba s Neadba s Mirr 29 6 6 29 28 38 38 38 38 38 38 38 38 38 38 38 38 38</td>	<b>93</b> Ark 1 2 4 3 1 1 1 1 1 1 1 1 1 1 1 1 1 1 1 1 1 2 0 0 3 3 0 1 2	Blk 0 1 1 1 0 1 1 1 0 3 3 8 Blk 1 0 0 0 1 1 0	0 0 2 0 1 0 3 3 8 8 8 8 8 9 9 1 0 2 1 0 1 0 1	24 19 34 29 32 34 32 34 32 200 Neadba s Neadba s Mirr 29 6 6 29 28 38 38 38 38 38 38 38 38 38 38 38 38 38
Littl ## 20 52 03 13 33 10 11 1 4 ## 10 23 01 04 05 00 02 03	CANE 8 Control Contro	40.6% 9.1%	f f c g g g g c c c c c c c c c c c c c	Total FG-FGA 4-10 3-4 5-9 1-5 2-6 8-16 4-6 27-56 md half: 14 dn dalf: 7 nd half: 9 Total FG-FGA 4-5 0-2 7-13 8-11 6-7 2-7 0-0	#9/10         AI           3-Ptr	FT-FTA           0-0           1-2           7-9           2-2           0-1           3%           Ga           6-23           3%           Ga           74           1-2           -0-1           2-2           0-1           16-23           3%           Ga           3%           Ga           0-1           2-2           0-0           5-9           5-6           0-0	49           Rebound:           Off Def           3         4           1         1           2         8           0         1           1         1           2         8           0         1           1         4           0         3           0         1           1         4           0         3           0         1           0         2           1         6           0         0           1         3           2         6           2         1           0         0	44         44           1a         • Faye           s         •           Tot         PF           7         2           10         2           3         4           31         19           48.2%         88.1%           50.0%         96.6%           5         0           4         1           30         0           31         19	TP 100 7 177 5 4 233 122 78 78 78 78 78 0 18 16 18 16 18 9 9 0	A         0         1         6         2         0         1         6         1	<b>93</b> Ark 1 1 1 1 1 1 1 1 1 1 1 1 1 1 1 1 1 1 1	Blk 0 1 1 1 0 1 1 1 0 3 3 8 Blk 1 0 0 0 1 1 0 0 0	0 0 2 0 1 0 3 3 8 0 5 1 0 2 1 0 2 1 0 1 0 0	24 19 34 25 32 32 34 32 200 Neadba s 200 Neadba s 200 Neadba s 200 S 20 S 20 S 20 S 2 S 2
Littl ## 20 52 03 13 33 10 11 4## 10 23 01 04 05 00 02 03 11	GANE 8 Player Kevin Osawe Admir Besovic Issaih Palermo D.J. Smith Jovan Stulic Marko Andric Team Totals FG % 1st Half: 13-32 SFG % 1st Half: 13-32 FG % 1st Half: 7-9 ansas 93 • 8-0 Player Jaylin Williams Connor Vanover JD Notae Davonte Davis Au'Diese Toney Stanley Umude Khalen Robinson Trey Wade	40.6% 9.1%	f f c g g g g c c c c c c c c c c c c c	Total FG-FGA 4-10 3-4 5-9 1-5 2-6 8-16 4-6 27-56 md half: 14 dhalf: 12 dhalf: 12 dhalf: 9 Total FG-FGA 4-5 0-2 7-13 8-11 6-7 2-5 0-0 0-2-3	#9/10         AI           3-Ptr         FG-FGA           2-6         0-0           0-1         1-1           0-3         3-7           2-3         8-21           10         70           10         70           10         70           11         0-0           0-1         1-1           0-3         77           2-3         8-21           10         70           14         64           3-Ptr         FG-FGA           0-0         0-1           2-6         0-2           1-1         0-1           0-2         1-1           0-1         0-0           0-0         0-0	FT-FTA           0-0           1-2           7-9           2-2           0-1           2-2           0-1           2-2           0-3%           Ga           3%           Ga           3%           6-23           9%           6-23           9%           6-24           16-23           3%           6-3%           6-3%           6-20           0-0           2-2           0-1           16-23           3%           6-3%	49           Ston Aren           Rebound           Off Def           3           4           1           2           8           0           1           4           0           1           4           0           1           4           0           1           4           0           1           0           1           4           0           1           6           0           1           0           0           3           2           6           2           1           0           0           0           0           0           0           0	44         44           44         4           5         6           7         4           10         2           1         5           2         3           4         1           1         9.6%           5         0           1         1           1         7           3         4           1         9.6%           5         0           1         0           1         0           1         0           1         2           3         4           4         4           8         1           2         3           4         4           3         2           0         1	TP 100 7 7 4 23 12 78 78 78 78 78 0 18 16 18 9 9 0 4	A         0         1         6         2         0         16         16         A         4         0         2         10         11         12         13	<b>93</b> Ark 1 1 2 4 3 1 1 1 1 1 1 1 1 1 1 1 1 1 1 1 1 1 1	Blk 0 1 1 0 1 1 0 3 3 8 1 0 0 0 1 0 0 0 1 0 0 0	0 0 2 0 1 0 3 3 0 8 0 5 5 1 0 0 1 0 0 0 0	24 19 34 25 32 32 32 32 32 32 32 20 0 Neadba s eboun 5 200 Neadba s 200 Neadba 200 S 20 S 200 S 200 S 200 S 200 S 2 S 2
Littl ## 20 52 03 13 33 10 11 4## 10 23 01 04 05 00 02 03 11	CANNE 8 Player Kevin Osawe Admir Besovic Isaiah Palermo J. Smith Jovan Stulic Marko Andric Team Totals FG % 1st Half: 13-32 3FG % 1st Half: 1-11 FT % 1st Half: 7-9 ansas 93 • 8-0 Player Jaylin Williams Connor Vanover JD Notae Davonte Davis Au'Diese Toney Stanley Umude Khalen Robinson Trey Wade Chris Lykes	40.6% 9.1%	f f c g g g g c c c c c c c c c c c c c	Total FG-FGA 4-10 3-4 5-9 1-5 2-6 8-16 4-6 27-56 md half: 14 nd half: 19 Total FG-FGA 4-5 9 Total FG-FGA 4-5 9 Total FG-FGA 4-5 9 Total FG-FGA 4-5 9 Total FG-FGA 4-6 2-7 -7 -7 -7 -7 -7 -7 -7 -7 -7 -7 -7 -7 -	#9/10 AI         A           3-Ptr         FG-FGA           2-6         0-0           0-11         1-1           0-3         -7           2-3         8-21           8-21         10           10         70           14         64.           3-Ptr         FG-FGA           0-0         0-1           2-6         0-0           0-1         2-3           3-Ptr         FG-FGA           0-0         0-1           2-6         0-2           1-1         0-1           0-0         0-2           2-11         0-1           0-00         2-4	FT-FTA           0-0           1-2           0-1           2-2           0-1           4-5           2-4           16-23           3%           Ga           73%           Ga           3%           Ga           5-6           0-0           6-7	49           Iton Aren           Rebound           Off Def           3           4           1           2           8           0           1           1           1           1           1           1           1           1           1           1           1           1           8           23           me:           24           0           1           6           0           1           6           0           1           0           1           1           1           0           1           1           1           1           1           1           1           1           1           1           1           1           1           2      <	44         44           44         4           44         4           5         6           7         7           1         2           1         2           3         4           4         38.1%           5         0           3         1           93.31         19           442.%         56.5%           5         0           5         0           7         3           3         1           9         0           1         0           4         4           3         2           0         1           3         2           0         1           3         3	TP 100 7 17 5 4 23 12 78 78 78 78 78 78 78 78 78 0 18 16 18 9 0 18 16 18 9 0 4 14	A         O           1         6           2         0           16         16	<b>93</b> <b>Ark</b> <b>TO</b> 1 2 4 3 1 1 1 1 1 1 1 1 1 1 1 1 1	Bik 0 0 1 1 1 0 1 1 1 0 3 3 3 8 1 0 0 0 0 1 1 0 0 0 0 0 0 0 0 0	0 0 2 0 1 0 3 3 0 8 5 5 1 0 2 1 0 0 1 0 0 2 2	24 19 34 25 32 32 32 32 32 32 32 20 0 Neadba s eboun 5 200 Neadba s 200 Neadba 200 S 20 S 200 S 200 S 200 S 200 S 2 S 2
Littl ## 20 52 03 13 33 10 11 4## 10 23 01 04 05 00 02 03 11	CANNE 8 Player Kevin Osawe Admir Besovic Isalah Palermo JJ. Smith Jovan Stulic Marko Andric Totals FG % 1st Half: 13-32 JFG % 1st Half: 1-11 FG % 1st Half: 1-11 FG % 1st Half: 1-11 FG % 1st Half: 1-11 Player Jaylin Williams Connor Vanover JD Notae Player Jaylin Williams Connor Vanover JD Notae Davonte Davis Au'Diese Toney Stanley Umude Khalen Robinson Trey Wade Chris Lykes Jaxson Robinson	40.6% 9.1%	f f c g g g g c c c c c c c c c c c c c	Total FG-FGA 4-10 3-4 5-9 1-5 2-6 8-16 4-6 27-56 md half: 14 nd half: 19 Total FG-FGA 4-5 9 Total FG-FGA 4-5 9 Total FG-FGA 4-5 9 Total FG-FGA 4-5 9 Total FG-FGA 4-6 2-7 -7 -7 -7 -7 -7 -7 -7 -7 -7 -7 -7 -7 -	#9/10 AI         A           3-Ptr         FG-FGA           2-6         0-0           0-11         1-1           0-3         -7           2-3         8-21           8-21         10           10         70           14         64.           3-Ptr         FG-FGA           0-0         0-1           2-6         0-0           0-1         2-3           3-Ptr         FG-FGA           0-0         0-1           2-6         0-2           1-1         0-1           0-0         0-2           2-11         0-1           0-00         2-4	FT-FTA           0-0           1-2           0-1           2-2           0-1           4-5           2-4           16-23           3%           Ga           73%           Ga           3%           Ga           5-6           0-0           6-7	49           Rebound:           Off Def           3           4           1           2           8           0           1           4           0           1           1           4           0           1           4           0           1           4           0           1           4           0           1           4           0           3           6           0           1           6           2           1           0           1           0           1           0           1           0           1           0           0           1           0           1           0           1           0           1           1	44         44           1a         •         Fayse           5         Tot         PF           7         2         1           10         2         2           3         4         1           31         19         -           48.2%         -         -           38.1%         69.6%         -           5         Tot         PF           7         3         0         0           4         4         4         8           8         1         0         1           3         2         1         0	TP 100 7 17 5 4 23 12 78 78 78 78 78 78 78 78 78 0 18 16 18 9 0 18 16 18 9 0 4 14	A         O           1         6           2         0           16         16	<b>93</b> <b>Ark</b> <b>TO</b> 1 2 4 3 1 1 1 1 1 1 1 1 1 1 1 1 1	Bik 0 0 1 1 1 0 1 1 1 0 3 3 3 8 1 0 0 0 0 1 1 0 0 0 0 0 0 0 0 0	0 0 2 0 1 0 3 3 0 8 5 5 1 0 2 1 0 0 1 0 0 2 2	24 19 34 25 32 34 32 200 Neadba eboun 5 Mir 29 6 29 28 38 38 38 38 38 38 38 38 38 38 38 38 38
Large PPENN 11 20 52 03 13 33 10 11 11 10 23 01 04 05 00	GANE 8 Player Kevin Osawe Admir Besovic Isaiah Palermo D.J. Smith Jovan Stulic Marko Andric Team Totals FG % 1st Half: 13-32 3FG % 1st Half: 13-32 3FG % 1st Half: 13-32 3FG % 1st Half: 13-32 Jayfin Williams Connor Vanover JD Notae Davonte Davis Au'Diese Toney Stanley Umude Khalen Robinson Trey Wade Chris Lykes Jaxson Robinson Team Totals	40.6% 9.1% 77.8%	f c c g g g g g g g g g g g g g g g g g	Total FG-FGA 4-10 3-4 5-9 1-5 2-6 8-16 4-6 27-56 nd half: 14 6-7 2-7-13 FG-FGA 4-5 0-2 7-13 8-11 6-7 2-5 0-0 2-3 3-8 2-6 3-8-11 6-7 2-3 3-8 2-6 3-8-11 6-7 2-5 3-8-11 6-7 2-5 3-8-11 6-7 2-5 3-8-11 6-7 2-5 3-8-11 6-7 2-5 3-8-11 6-7 2-5 3-8-11 6-7 2-5 3-8-11 6-7 2-5 3-8-11 6-7 2-5 3-8-11 6-7 2-5 3-8-11 6-7 2-5 6 7-13 7-13 7-13 7-13 7-13 7-13 7-13 7-13	#9/10         Al           3-Ptr         FG-FGA           2-6         0-0           0-1         1-1           0-3         3-7           2-3         8-21           10         70           3-7         2-3           8-21         70           14         64           3-Ptr         FG-FGA           0-0         0-1           14         64           0-0         0-1           2-6         0-2           1-1         0-1           0-2         1-1           0-1         2-6           0-2         1-1           0-1         0-1           2-6         0-2           1-1         0-1           0-1         2-6           0-2         1-1           0-1         1-5           5-20         6-20	FT-FTA           0-0           1-2           7-9           2-2           0-1           16-23           3%           Ga           3%           Ga           0%           Ga           0%           0.1           16-23           3%           Ga           0%           Ga           0%	49           Rebound           Off Def           3         4           1         1           2         8           0         1           1         2           8         0           1         1           4         0           3         4           1         1           2         8           0         1           4         0           3         0           2         8           0         0           1         6           0         0           1         3           2         6           2         1           0         0           1         0           1         0           0         0           1         2           0         0           1         2           0         0           1         2           0         2           3         2           1         2           1	44         44           1a         • Faye           5         •           7         2           10         2           3         4           1         •           69.6%         •           5         0           48.2%         38.1%           88.1%         69.6%           5         0           48.2%         1           30         0           44         4           8         1           31         10           1         3           31         1           2         3           33         1           34         1           35         1           36         1           37         3           38         1           33         3           2         3           31         16	TP 10 7 17 5 4 23 12 78 78 78 78 78 78 78 0 18 16 18 9 0 4 4 14 5 5	A         O           1         6           2         0           1         6           2         0           1         16           16         2           10         1           2         1           0         2           1         0           1         1           0         1           1         2	<b>P3</b> <b>Ark</b> <b>TO</b> <b>1</b> <b>2</b> <b>4</b> <b>3</b> <b>1</b> <b>1</b> <b>1</b> <b>1</b> <b>1</b> <b>1</b> <b>1</b> <b>1</b>	Blk 0 1 1 1 1 0 1 1 3 3 3 3 3 0 0 0 0 0 0 0	0 0 2 0 1 0 0 3 0 0 3 0 8 0 1 0 0 1 0 0 1 0 0 2 1 0 0 2 1 1 0 0 2 1 1 8 1 1 0 1 1 0 1 1 0 1 1 0 1 1 0 1 1 0 1 1 0 1 1 1 0 1	24 19 34 25 32 32 34 32 32 32 32 32 5 5 Mir 29 28 38 38 38 38 38 38 38 38 38 38 38 38 38
Littl ## 20 52 03 13 33 10 11 4## 10 23 01 04 05 00 02 03 11	GANE 8 Player Kevin Osawe Admir Besovic Isaiah Palermo D.J. Smith Jovan Stulic Marko Audric Totals FG % 1st Half: 13-32 3FG % 1st Half: 13-32 3FG % 1st Half: 13-32 Harrow FG % 1st Half: 13-32 Jaylin Williams Connor Vanover JD Notae Davonte Davis Au'Diese Toney Stanley Umude Khalen Robinson Trey Wade Chris Lykes Jaxson Robinson Team	40.6% 9.1%	f c g g g g g g g g g g g g g g g g g g	Total FG-FGA 4-10 3-4 5-9 1-5 2-6 8-16 4-6 27-56 ad half: 14 ad half: 12 ad half: 7 7-13 8-11 6-7 2-5 0-2 7-13 8-11 6-7 2-5 0-2 3-8 2-6 8-16 4-5 9 7-13 8-11 6-7 2-5 0-2 3-8 2-6 8-16 4-5 9 7-13 8-11 6-7 2-5 0-2 3-8 8-2 6 7-13 8-11 6-7 2-5 0-2 7-13 8-8 2-6 8-7 6 9 7 7 7 8-7 8-7 8-7 8-7 8-7 8-7 8-7 8-7 8	#9/10         AI           3-Ptr         FG-FGA           2-6         0-0           0-11         1-1           0-3         3-7           2-3         8-211           10         70           14         64.           3-Ptr         FG-FGA           FG-FGA         0-0           0-1         2-6           0-2         1-1           0-1         2-6           0-2         1-1           0-1         0-0           2-4         58.           1-1         0-0           2-24         51.	FT-FTA         0-0           12         7-9         2-2           1-1         2-7-9         2-2           1-1         2-7-9         2-2           1-1         3-3         Ga           3%         Ga         Ga           3%         Ga         Ga           5-9         5-6         0-0           0-0         6-7         0-0           19-26         7%         Ga	49           Ston Aren           Off Def           3         4           1         1           2         8           0         1           1         1           2         8           0         1           4         0           3         0           1         1           4         0           0         1           8         23           me:         16-23           Rebound:         Off           Off         0           1         6           0         0           1         6           2         6           2         1           0         0           0         0           1         2           0         0           1         2           0         0           0         0           0         2           0         3           0         2	44         44           1a         • Faye           5         •           7         1           10         2           1         5           3         4           1         1           5         0           3         4           1         1           69.6%         •           5         0           1         0           1         0           1         1           3         2	TP 10 7 17 5 4 23 12 78 78 78 78 78 78 78 0 18 16 18 9 0 4 4 14 5 5	A         O           1         6           2         0           1         6           2         0           1         16           16         2           10         1           2         1           0         2           1         0           1         1           0         1           1         2	<b>P3</b> <b>Ark</b> <b>TO</b> <b>1</b> <b>2</b> <b>4</b> <b>3</b> <b>1</b> <b>1</b> <b>1</b> <b>1</b> <b>1</b> <b>1</b> <b>1</b> <b>1</b>	Blk 0 1 1 1 1 0 1 1 3 3 3 3 3 0 0 0 0 0 0 0	0 0 2 0 1 0 3 3 3 5 5 1 0 0 2 1 0 0 0 2 1 1 0 0 0 2 1 1 0 0 0 2 1 1 0 0 2 1 1 0 1 0	24 19 34 25 32 34 32 34 32 34 32 200 8 8 8 200 8 29 29 29 29 29 29 29 29 29 29 29 29 29
Littl ## 20 52 03 13 33 10 11 4## 10 23 01 04 05 00 02 03 11	CANNE 8 Player Kevin Osawe Admir Besovic Isaiah Palermo J. Smith Jovan Stulic Marko Andric Team Totals FG % 1st Half: 13-32 3FG % 1st Half: 1-31 FT % 1st Half: 7-9 ansas 93 • 8-0 Player Jaylin Williams Connor Vanover Jaylin Williams Connor Vanover Jaylin Williams Connor Vanover Jaylin Williams Connor Vanover Jaylin Robinson Trey Wade Chris Lykes Jaxson Robinson Team Totals	40.5%	f c c g g g g g g g g g g g g g g g g g	Total FG-FGA 4-10 3-4 5-9 1-5 2-6 8-16 4-6 27-56 ad half: 14 ad half: 12 ad half: 7 7-13 8-11 6-7 2-5 0-2 7-13 8-11 6-7 2-5 0-2 3-8 2-6 8-16 4-5 9 7-13 8-11 6-7 2-5 0-2 3-8 2-6 8-16 4-5 9 7-13 8-11 6-7 2-5 0-2 3-8 8-2 6 7-13 8-11 6-7 2-5 0-2 7-13 8-8 2-6 8-7 6 9 7 7 7 8-7 8-7 8-7 8-7 8-7 8-7 8-7 8-7 8	#9/10         AI           3-Ptr         FG-FGA           2-6         0-0           0-1         1-1           0-3         3-7           2-3         3-7           8-21	FT-FTA         0-0           12         7-9           2-2         0-1           4-5         2-4           16-23         3%           60         3%           79         2-2           0-1         2           16-23         3%           63         63           75         2-4           10-22         0-0           5-9         5-6           0-0         0-0           6-7         0-0           19-26         7%           6         6           6         6           7%         6           6         6	49           Ston Aren           Rebound           Off Def           3           4           1           2           8           0           1           1           2           8           0           1           1           1           1           1           1           1           1           1           1           1           1           1           1           1           1           1           1           3           0           1           1           1           1           1           1           1           1           1           1           1           1           1           1           2           1           1           2	44         44           44         4           5         6           7         7           1         2           1         2           3         1           3         1           3         1           7         3           3         1           9         69.6%           5         0           1         0           1         0           1         0           1         0           4         4           3         2           0         1           3         3           3         3           2         3           3         3           2         3           3         3           2         3           3         1           3         3           3         3           3         1           5         56.7%	TP 10 7 17 5 4 23 12 78 78 78 78 78 78 78 0 18 16 18 9 0 4 4 14 5 5	A         O           1         6           2         0           1         6           2         0           1         16           16         2           10         1           2         1           0         2           1         0           1         1           0         1           1         2	<b>P3</b> <b>Ark</b> <b>TO</b> <b>1</b> <b>2</b> <b>4</b> <b>3</b> <b>1</b> <b>1</b> <b>1</b> <b>1</b> <b>1</b> <b>1</b> <b>1</b> <b>1</b>	Blk 0 1 1 1 1 0 1 1 3 3 3 3 3 0 0 0 0 0 0 0	0 0 2 0 1 0 3 3 3 5 5 1 0 0 2 1 0 0 0 2 1 1 0 0 0 2 1 1 0 0 0 2 1 1 0 0 2 1 1 0 1 0	24 19 34 25 32 34 32 34 32 34 32 200 8 8 8 200 8 29 29 29 29 29 29 29 29 29 29 29 29 29
Larget ## 20 20 20 20 20 20 20 20 20 20	CANNE 8 Player Kevin Osawe Admir Besovic Isaiah Palermo DJ. Smith Jovan Stulic Marko Andric Team Totals FG % 1st Half: 13-32 JG % 1st Half: 13-32 JG % 1st Half: 13-32 JG % 1st Half: 1-11 FT % 1st Half: 7-9 ansas 93 • 8-0 Player Jaylin Williams Connor Vanover JD Notae Davonte Davis Au'Diese Toney Stanley Umude Khalen Robinson Trey Wade Chris Lykes Jaxson Robinson Team Totals FG % 1st Half: 13-31 JG % 1st Hal	40.6% 9.1% 77.8% 61.3% 72.7%	f f c g g g g g g g g g g g g g g g g g	Total FG-FGA 4-10 3-4 5-9 1-5 2-6 8-16 4-6 27-56 at -6 4-6 27-56 at -6 4-5 0-2 7-13 8-11 6-7 6-7 2-5 0-0 2-3 8-11 6-7 2-5 0-0 2-3 3-8 2-6 3-16 4-5 0-2 2-3 3-8 2-6 3-16 4-5 0-2 2-3 3-8 2-6 3-16 4-5 0-2 2-5 0-0 2-3 3-8 2-6 3-16 4-10 1-5 2-6 8-16 4-5 9 7 7 1-5 2-6 8-16 4-6 9 7 7 1-5 2-6 8-16 4-6 9 7 7 1-5 2-6 8-16 4-6 9 7 7 1-5 2-6 8-16 4-6 9 7 7 1-5 9 7 7 1-5 2-6 8-16 4-6 9 7 7 1-5 2-6 8-16 4-6 9 7 7 1-5 9 7 7 1-5 9 7 7 1-5 9 7 7 1-5 9 7 7 1-5 9 7 7 1-5 9 7 7 1-5 9 7 7 1-5 9 7 7 7 1-5 9 7 7 1-5 9 7 7 1-5 9 7 7 1-5 9 7 7 1-5 9 7 7 1-5 9 7 7 1-5 9 7 7 1-5 9 7 7 1-5 9 7 7 1-5 9 7 7 1-5 9 7 7 7 1-5 9 7 7 1-5 9 7 7 1-5 9 7 7 7 1-5 9 7 7 1-1 9 7 7 7 1-5 9 7 7 1-1 8-11 1-7 7 2-5 9 7 -13 8-11 1 6 7 -2 2-5 9 7 -13 8-11 1 6 7 -2 2-5 9 7 8 8 2-6 9 7 7 1-13 8 8 2-6 9 7 7 1-13 8 8 11 1 6 7 7 7 1-13 8 7 1-1 9 7 7 7 1-13 8 7 1 1 1-6 7 7 7 7 7 7 7 7 8 7 1 7 7 7 7 7 7 7 7 7	#9/10         AI           3-Ptr         FG-FGA           2-6         0-0           0-1         1-1           0-3         3-7           2-3         3-7           8-21	FT-FTA         0-0           12         7-9           2-2         0-1           4-5         2-4           16-23         3%           60         3%           79         2-2           0-1         2           16-23         3%           63         63           75         2-4           10-22         0-0           5-9         5-6           0-0         0-0           6-7         0-0           19-26         7%           6         6           6         6           7%         6           6         6	49           Rebound:           Off Def           3         4           1         1           2         8           0         1           1         1           2         8           0         1           1         4           0         3           0         1           1         4           0         3           0         1           8         2.3           me:         72.56           0         0           0         1           0         0           1         6           2         1           0         0           1         3           2         6           2         1           0         0           1         2           0         2           8         2.3           me:         54.60           me:         64.60	44         44           1a         • Fayse           5         •           7         2           10         2           1         0           3         4           48.2%         38.1%           69.6%         •           5         0           48.2%         1           33         1           9         •           69.6%         •           5         •           48.2%         1           0         0           1         0           4         4           8         1           0         1           3         3           1         0           1         1           2         1           1         1           3         3           2         1           1         1           3         1           1         1           3         1           1         1           50.7%         50.0%	TP 10 7 17 5 4 23 12 78 78 78 78 78 78 78 0 18 16 18 9 0 4 4 14 5 5	A         O           1         6           2         0           1         6           2         0           1         16           16         2           10         1           2         1           0         2           1         0           1         1           0         1           1         2	<b>P3</b> <b>Ark</b> <b>TO</b> <b>1</b> <b>2</b> <b>4</b> <b>3</b> <b>1</b> <b>1</b> <b>1</b> <b>1</b> <b>1</b> <b>1</b> <b>1</b> <b>1</b>	Blk 0 1 1 1 1 0 1 1 3 3 3 3 3 0 0 0 0 0 0 0	0 0 2 0 1 0 3 3 3 5 5 1 0 0 2 1 0 0 0 2 1 1 0 0 0 2 1 1 0 0 0 2 1 1 0 0 2 1 1 0 1 0	244 19 34 25 32 34 32 200 weadba ebourn 5 Min 5 Min 5 29 28 38 19 3 6 6 29 28 38 19 3 6 6 27 15 200 weadba ebourn 5
Littt ## 20 52 03 33 10 11 4 ## 10 23 01 04 05 00 02 03 11 14	CANNE 8 Player Kevin Osawe Admir Besovic Isalah Palermo DJ. Smith Jovan Stulic Marko Andric Team Totals FG % 1st Half: 13-32 JFG % 1st Half: 1-111 FT % 1st Half: 1-111 FT % 1st Half: 7-9 ansas 93 • 8-0 Player Jaylin Williams Connor Vanover JD Notae Davote Davis Au'Diese Toney Au'Diese Toney Au'Diese Toney Davote Davis Au'Diese Toney Chris Lykes Jaxson Robinson Teem Totals FG % 1st Half: 19-31 JarG % 1st Half: 19-31 JFG % 1st Half: 19-31 JFG % 1st Half: 19-31 JFG % 1st Half: 19-31 JFG % 1st Half: 19-31 JFG % 1st Half: 19-31 JFG % 1st Half: 19-31 JFG % 1st Half: 19-31	40.6% 9.1% 77.8%	f f c c g g g g g g g g g g g g g g g g	Total FG-FGA 4-10 3-4 5-9 1-5 2-6 8-16 4-6 27-56 0-2 7-13 8-11 6-7 2-5 0 7-13 8-11 6-7 2-5 0 7-13 8-11 6-7 2-5 0 7-13 8-11 6-7 2-5 0 7-13 8-11 6-7 2-5 0 7-13 8-11 6-7 2-5 0 7-13 8-11 6-7 2-5 0 7-13 8-11 6-7 2-5 0 7-13 8-11 6-7 2-5 0 7-13 8-11 6-7 2-5 0 7-13 8-11 7-12 7-13 8-11 7-12 7-13 8-11 7-12 7-13 8-11 7-12 7-13 8-11 8-11 8-11 7-13 8-11 7-11 7-11 7-11 7-11 7-11 7-11 7-11	#9/10         AI           3-Ptr         FG-FGA           2-6         0-0           0-1         1-1           0-3         3-7           2-3         3-7           8-21	FT-FTA         0-0           12         7-9           2-2         0-1           4-5         2-4           16-23         3%           60         3%           79         2-2           0-1         2           16-23         3%           63         63           75         2-4           10-22         0-0           5-9         5-6           0-0         0-0           6-7         0-0           19-26         7%           6         6           6         6           7%         6           6         6	49           Rebound:           Off Def           3         4           1         1           2         8           0         1           1         1           2         8           0         1           1         4           0         3           0         1           1         4           0         3           0         1           8         2.3           me:         72.56           0         0           0         1           0         0           1         6           2         1           0         0           1         3           2         6           2         1           0         0           1         2           0         2           8         2.3           me:         54.60           me:         64.60	44         44           1a         • Fayse           5         •           7         2           10         2           1         0           3         4           48.2%         38.1%           69.6%         •           5         0           48.2%         1           33         1           9         •           69.6%         •           5         •           48.2%         1           0         0           1         0           4         4           8         1           0         1           3         3           1         0           1         1           2         1           1         1           3         3           2         1           1         1           3         1           1         1           3         1           1         1           50.7%         50.0%	TP 10 7 17 5 4 23 12 78 78 78 78 78 78 78 0 18 16 18 9 0 4 4 14 5 5	A         O           1         6           2         0           1         6           2         0           1         16           16         2           10         1           2         1           0         2           1         0           1         1           0         1           1         2	<b>P3</b> <b>Ark</b> <b>TO</b> <b>1</b> <b>2</b> <b>4</b> <b>3</b> <b>1</b> <b>1</b> <b>1</b> <b>1</b> <b>1</b> <b>1</b> <b>1</b> <b>1</b>	Blk 0 1 1 1 1 0 1 1 3 3 3 3 3 0 0 0 0 0 0 0	0 0 2 0 1 0 3 3 3 5 5 1 0 0 2 1 0 0 0 2 1 1 0 0 0 2 1 1 0 0 0 2 1 1 0 0 2 1 1 0 1 0	244 19 34 25 32 34 32 200 weadba ebourn 5 Min 5 Min 5 29 28 38 19 3 6 6 29 28 38 19 3 6 6 27 15 200 weadba ebourn 5
Littl ## 20 52 03 13 33 10 11 1 4 ## 10 23 10 11 1 1 0 23 10 11 1 1 1 0 0 0 2 0 0 0 2 0 0 0 0 0 0	GANE 8 Player Kevin Osawe Admir Besovic Isaiah Palermo D.J. Smith Jovan Stulic Marko Andric Team Totals FG % 1st Half: 13-32 Saf6 % 1st Half: 1-31 FG % 1st Half: 7-9 ansas 93 • 8-0 Player Jaylin Williams Connor Vanover JD Notae Davonte Davis Au'Diese Toney Stanley Umude Khalen Robinson Trey Wade Chris Lykes Jaxson Robinson Trey Wade Chris Lykes Jaxson Robinson Trey Made Chris Lykes Jaxon Robinson Trey Made Chris Lykes Jaxon Robinson Trey Made Chris Lykes Jaxon Robinson Trey Made Chris Lykes Jaxon Robinson Trey Made Chris Lykes Jaxon Robinson Trey Made Chris Lykes Jaxon Robinson Trey Made Chris Lykes Jaxon Robinson Trey Made Chris Lykes Jaxon Robinson Trey Made Chris Lykes Jaxon Robinson Trey Made Chris Lykes Jaxon Robinson Trey Made Chris Lykes Jaxon Robinson Trey Made Chris Lykes Jaxon Robinson Trey Made Chris Lykes Jaxon Robinson Trey Made Chris Lykes Jaxo	40.6% 9.1% 77.8%	f f c c g g g g g g g g g g g g g g g g	Total FG-FGA 4-10 3-4 5-9 1-5 2-6 8-16 4-6 27-56 0-2 7-13 8-11 6-7 2-5 0 7-13 8-11 6-7 2-5 0 7-13 8-11 6-7 2-5 0 7-13 8-11 6-7 2-5 0 7-13 8-11 6-7 2-5 0 7-13 8-11 6-7 2-5 0 7-13 8-11 6-7 2-5 0 7-13 8-11 6-7 2-5 0 7-13 8-11 6-7 2-5 0 7-13 8-11 6-7 2-5 0 7-13 8-11 7-12 7-13 8-11 7-12 7-13 8-11 7-12 7-13 8-11 7-12 7-13 8-11 8-11 8-11 7-13 8-11 7-11 7-11 7-11 7-11 7-11 7-11 7-11	#9/10         AI           3-Ptr         FG-FGA           2-6         0-0           0-1         1-1           0-3         3-7           2-3         3-7           8-21	FT-FTA         0-0           12         7-9           2-2         0-1           4-5         2-4           16-23         3%           60         3%           79         2-2           0-1         2           16-23         3%           63         63           75         2-4           10-22         0-0           5-9         5-6           0-0         0-0           6-7         0-0           19-26         7%           6         6           6         6           7%         6           6         6	49           Rebound:           Off Def           3         4           1         1           2         8           0         1           1         1           2         8           0         1           1         4           0         3           0         1           1         4           0         3           0         1           8         2.3           me:         72.56           0         0           0         1           0         0           1         6           2         1           0         0           1         3           2         6           2         1           0         0           1         2           0         2           8         2.3           me:         54.60           me:         64.60	44         44           1a         • Fayse           5         •           7         2           10         2           1         0           3         4           48.2%         38.1%           69.6%         •           5         0           48.2%         1           33         1           9         •           69.6%         •           5         •           48.2%         1           0         0           1         0           4         4           8         1           0         1           3         3           1         0           1         1           2         1           1         1           3         3           2         1           1         1           3         1           1         1           3         1           1         1           50.7%         50.0%	TP 10 7 17 5 4 23 12 78 78 78 78 78 78 78 0 18 16 18 9 0 4 4 14 5 5	A         O           1         6           2         0           1         6           2         0           1         16           16         2           10         1           2         1           0         2           1         0           1         1           0         1           1         2	<b>P3</b> <b>Ark</b> <b>TO</b> <b>1</b> <b>2</b> <b>4</b> <b>3</b> <b>1</b> <b>1</b> <b>1</b> <b>1</b> <b>1</b> <b>1</b> <b>1</b> <b>1</b>	Blk 0 1 1 1 1 0 1 1 3 3 3 3 3 0 0 0 0 0 0 0	0 0 2 0 1 0 3 3 3 5 5 1 0 0 2 1 0 0 0 2 1 1 0 0 0 2 1 1 0 0 0 2 1 1 0 0 2 1 1 0 1 0	244 19 34 25 32 34 32 2000 weadba ebourn 5 Min 5 Min 5 29 28 38 19 3 6 6 29 28 38 19 3 6 6 27 15 2000 weadba 27 28 28 28 29 28 28 29 28 29 28 29 28 29 28 29 28 29 28 29 29 28 29 29 28 29 29 29 28 29 29 28 29 29 29 29 29 29 29 29 29 29 29 29 29
Litti ## 20052 333 10 11 11 10 23 001 004 002 203 11 11 10 002 001 002 003 11 11 14	CANNE 8 Player Kevin Osawe Admir Besovic Isaiah Palermo J. Smith Jovan Stulic Marko Andric Team Totals FG % 1st Half: 13-32 3FG % 1st Half: 1-11 FT % 1st Half: 7-9 ansas 93 • 8-0 Player Jaylin Williams Connor Vanover Jaylin Williams Connor Vanover Jaylin Williams Connor Vanover Jaylin Williams Connor Vanover Jaylin Williams Connor Vanover Jaylin Williams Connor Vanover Jaylin Williams Connor Vanover Jaylin Williams Connor Vanover Jaylin Williams Connor Vanover Jaylin Stathalf: 19-31 3FG % 1st Half: 3-9 FF % 1st Half: 3-9 FF % 1st Half: 3-1 Aut Lischen Hampton,Owen S Inical fouls: Little Rock-None	40.6% 9.1% 77.8%	f f c g g g g g g g g g g g g g g g g g	Total FG-FGA 4-10 3-4 5-9 1-5 2-6 8-16 4-6 27-56 ad half: 14 6-7 7-13 8-11 6-7 2-5 0-0 7-13 8-11 6-7 2-5 0-2 7-13 8-11 6-7 2-5 0-2 7-13 8-11 6-7 2-5 0-2 3-8 2-6 8-16 4-5 9 7-13 8-11 6-7 2-5 0-0 2-3 3-8 2-6 8-16 4-5 9 7-13 8-11 6-7 10 7-13 8-11 6-7 7-13 8-11 6-7 10 7-13 8-11 6-7 10 7-13 8-11 6-7 10 7-13 8-11 6-7 7-13 8-11 6-7 7-13 8-11 6-7 7-13 8-11 6-7 7-13 8-11 6-7 7-13 8-11 6-7 7-13 8-11 6-7 7-13 8-11 6-7 7-13 8-11 6-7 7-13 8-11 6-7 7-13 8-11 6-7 7-13 8-11 6-7 7-13 8-11 6-7 7-13 8-11 6-7 7-13 8-11 6-7 7-13 8-11 6-7 7-13 8-11 6-7 7 8-11 6-7 7 8-11 6-7 7 8-11 6-7 7 8-11 6-7 8-11 6-7 7 8-11 6-7 8-11 6-7 8-11 6-7 8-11 6-7 7 8-11 6-7 8-11 8-11 8-11 8-11 8-11 8-11 8-11 8-	#9/10         Al           3-Ptr         FG-FGA           2-6         0-0           0-11         1-1           0-3         7           2-3         8-21           10         70           10         70           10         70           10         70           14         64           9-Ptr         FG-FGA           0-1         0-1           0-2         1-1           0-1         0-0           0-2         1-1           0-1         0-0           2-4         58.           1-1         73           6-20         51.           11         27.           12         73.	FT-FTA         0-0           12         7-9           2-2         0-1           4-5         2-4           16-23         3%           60         3%           79         2-2           0-1         2           16-23         3%           63         63           75         2-4           10-22         0-0           5-9         5-6           0-0         0-0           6-7         0-0           19-26         7%           6         6           6         6           7%         6           6         6	49           Rebound:           Off Def           3         4           1         1           2         8           0         1           1         1           2         8           0         1           1         4           0         3           0         1           1         4           0         3           0         1           8         2.3           me:         72.56           0         0           0         1           0         0           1         6           2         1           0         0           1         3           2         6           2         1           0         0           1         2           0         2           8         2.3           me:         54.60           me:         64.60	44         44           10         2           110         2           12         3           1         1           10         2           3         1           1         1           331         19           44         42.%           38.1%         69.6%           5         0           1         0           1         0           1         0           1         0           1         0           3         1           3         1           3         2           0         1           3         3           2         3           3         1           3         3           1         3           2         3           3         1           3         3           3         1           5         56.7%           30.0%         73.1%	TP 10 7 7 17 5 4 23 12 78 78 78 78 78 9 0 0 18 8 9 0 0 18 8 9 0 0 4 14 5 93	A         0         1         6         2         0         16         16         16         17         10         11         12         20	<b>93</b> <b>Ark</b> <b>TO</b> 1 2 4 3 1 1 1 1 1 1 1 1 1 1 1 1 1	Bik 0 1 1 0 1 1 0 0 3 3 3 8 1 1 0 0 0 0 0 0 0 0 0 2	0 0 2 0 1 0 3 3 3 5 5 1 0 0 2 1 1 0 0 2 1 1 0 0 2 1 1 0 0 2 1 1 0 0 2 1 1 0 0 2 1 1 0 0 1 1 0 0 1 1 0 0 0 1 1 0 0 0 1 1 0 0 0 0 1 1 0 0 0 0 1 0 0 0 0 0 1 0 0 0 0 0 1 0	24 19 34 20 32 34 32 34 32 200 8 8 8 8 9 9 9 9 9 9 9 9 9 9 9 9 9 9 9
Largs (PEN) HILL LITT HILL HILL LITT HILL HILL LITT HILL HILL HILL HILL HILL HILL HILL HILL	CANNE 8 Player Kevin Osawe Admir Besovic Isaiah Palermo J. Smith Jovan Stulic Marko Andric Team Totals FG % 1st Haff: 13-32 JFG % 1st Haff: 13-32 JFG % 1st Haff: 1-11 FT % 1st Haff: 1-29 Jaylin Williams Connor Vanover JD Notae Davonte Davis Au'Diese Toney Stanley Umude Khalen Robinson Trey Wade Chris Lykes Jaxson Robinson Team Totals FG % 1st Haff: 19-31 JFG %	40.6% 9.1% 77.8%	f c c g g g g g g g g g g g g g g g g g	Total FG-FGA 4-10 3-4 5-9 1-5 2-6 8-16 4-6 27-56 and half: 12 6-7 27-13 8-11 6-7 2-3 8-11 6-7 2-3 8-11 6-7 2-3 8-11 6-7 2-3 8-11 6-7 2-5 9 1-5 2-6 8-16 4-6 27-13 8-11 6-7 2-3 8-11 6-7 2-3 8-11 6-7 2-3 8-11 8-11 8-11 8-11 8-11 8-11 8-11 8-	#9/10         AI           3-Ptr	FT-FTA         0-0           12         7-9           2-2         0-1           4-5         2-4           16-23         3%           60         3%           79         2-2           0-1         2           16-23         3%           63         63           75         2-4           10-22         0-0           5-9         5-6           0-0         0-0           6-7         0-0           19-26         7%           6         6           6         6           7%         6           6         6	49           Rebound:           Off Def           3         4           1         1           2         8           0         1           1         1           2         8           0         1           1         4           0         3           0         1           1         4           0         3           0         1           8         2.3           me:         72.56           0         0           0         1           0         0           1         6           2         1           0         0           1         3           2         6           2         1           0         0           1         2           0         2           8         2.3           me:         54.60           me:         64.60	44         44           1a         • Fayse           5         •           7         2           10         2           1         0           3         4           48.2%         38.1%           69.6%         •           5         0           48.2%         1           33         1           9         •           69.6%         •           5         •           48.2%         1           0         0           1         0           4         4           8         1           0         1           3         3           1         0           1         1           2         1           1         1           3         3           2         1           1         1           3         1           1         1           3         1           1         1           50.7%         50.0%	TP 10 7 17 5 4 23 12 78 78 78 78 78 78 78 0 18 16 18 9 0 4 4 14 5 5	78 A 0 1 6 2 0 1 6 16 16 16 16 2 2 0 1 6 2 2 0 1 6 2 2 0 1 6 2 2 0 1 6 2 2 0 1 6 2 2 0 1 6 2 2 1 6 2 2 1 6 1 6 2 2 1 6 1 6 1 6 1 6 1 6 1 6 1 6 1 7 2 1 7 2 1 7 2 1 7 2 1 7 2 2 1 7 2 1 7 2 1 7 2 2 1 7 2 2 1 1 1 2 2 1 1 1 1 2 2 1 1 1 1 2 2 1 1 1 1 2 2 1 1 1 1 1 2 2 1 1 1 1 1 2 2 1 1 1 1 1 2 2 2 1 1 1 1 1 1 1 1 1 1 1 1 1	<b>P3</b> <b>Ark</b> <b>TO</b> <b>1</b> <b>2</b> <b>4</b> <b>3</b> <b>1</b> <b>1</b> <b>1</b> <b>1</b> <b>1</b> <b>1</b> <b>1</b> <b>1</b>	Blk 0 1 1 1 1 0 1 1 3 3 3 3 3 0 0 0 0 0 0 0	0 0 0 2 0 1 0 1 0 2 1 0 2 1 0 2 1 0 2 1 0 2 1 0 2 1 0 2 1 0 1 0 0 0 0 0 0 0 0 0 0 0 0 0	244 19 34 25 32 34 32 200 Neadba 29 6 29 28 38 19 38 19 38 19 36 6 27 15 200 Neadba 29 28 28 28 29 28 28 29 29 28 29 29 28 29 29 29 29 20 20 20 20 20 20 20 20 20 20 20 20 20
Largs (PPEND) Littt ## 20 52 33 10 11 13 35 10 11 11 23 101 11 11 23 101 11 11 23 101 11 11 23 101 11 11 23 101 11 11 23 101 11 11 11 23 101 11 11 11 11 11 11 11 11 1	CANNE 8 Player Kevin Osawe Admir Besovic Isaiah Palermo J. Smith Jovan Stulic Marko Andric Team Totals FG % 1st Half: 13-32 3FG % 1st Half: 1-11 FT % 1st Half: 7-9 ansas 93 • 8-0 Player Jaylin Williams Connor Vanover Jaylin Williams Connor Vanover Jaylin Williams Connor Vanover Jaylin Williams Connor Vanover Jaylin Williams Connor Vanover Jaylin Williams Connor Vanover Jaylin Williams Connor Vanover Jaylin Williams Connor Vanover Jaylin Williams Connor Vanover Jaylin Stathalf: 19-31 3FG % 1st Half: 3-9 FF % 1st Half: 3-9 FF % 1st Half: 3-1 Aut Lischen Hampton,Owen S Inical fouls: Little Rock-None	40.6% 9.1% 77.8%	f f c g g g g g g g g g g g g g g g g g	Total FG-FGA 4-10 3-4 5-9 1-5 2-6 8-16 4-6 27-56 and half: 14 dhalf: 12 dhalf: 14 FG-FGA 4-5 0-2 7-13 8-11 6-7 2-5 0-2 7-13 8-11 6-7 2-5 0-2 7-13 8-11 6-7 2-5 0-2 7-13 8-11 6-7 2-5 0-2 7-13 8-11 1 1 6-7 2-5 0-2 7-13 8-11 1 1 6-7 2-5 0-2 7-13 8-11 1 1 1 1 1 1 1 1 1 1 1 1 1 1 1 1 1	#9/10         Al           3-Ptr         FG-FGA           2-6         0-0           0-11         1-1           0-3         7           2-3         8-21           10         70           10         70           10         70           10         70           14         64           9-Ptr         FG-FGA           0-1         0-1           0-2         1-1           0-1         0-0           0-2         1-1           0-1         0-0           2-4         58.           1-1         73           6-20         51.           11         27.           12         73.	FT-FTA         0-0           12         7-9           2-2         0-1           4-5         2-4           16-23         3%           60         3%           79         2-2           0-1         2           16-23         3%           63         63           75         2-4           10-22         0-0           5-9         5-6           0-0         0-0           6-7         0-0           19-26         7%           6         6           6         6           7%         6           6         6	49           Ston Aren           Off Def           3         4           1         1           2         8           0         1           1         2           8         0           1         1           4         0           3         4           1         1           2         8           0         1           4         0           3         0           2         8           0         0           1         6           0         0           1         3           2         6           2         1           0         0           1         0           1         2           0         2           8         23           me:         5-20           me:         19-26	44         44           1a         • Fays           s         •           Tot         PF           7         1           10         2           3         4           33         19           48.2%         38.1%           69.6%         0           41         13           30         0           44         1           33         1           9         0           11         3           33         1           33         1           34         1           35         1           36         1           37         1           36         1           37         1           36         1           37         1           36         1           37         1           38         1           39         1           30         1           31         1           31         1           31         1           31         1 <td>TP           100           7           17           5           4           23           12           78           78           78           16           18           9           0           4           14           5           93</td> <td>A       0       1       6       2       0       1       6       16       A       4       0       2       10       11       2       20</td> <td><b>93</b> <b>Ark</b> <b>TO</b> 1 2 4 3 1 1 1 1 1 1 1 1 1 1 1 1 1</td> <td>Bik 0 1 0 1 1 0 0 3 3 3 8 1 0 0 0 0 0 0 0 0 0 0 0 2</td> <td>0 0 2 0 1 0 3 0 1 0 0 2 1 0 2 1 0 2 1 0 2 1 0 7 8 0 8 1 0 8 1 0 8 1 0 1 0 0 1 0 0 1 0 0 1 0 0 1 0 0 1 0 0 1 0 0 1 0 0 1 0 0 1 0 0 1 0 0 1 0 0 1 0 0 1 0 0 1 0 0 1 0 0 1 0 0 1 0 0 0 1 0 0 0 0 0 1 0</td> <td>Min 29 6 29 28 38 19 3 6 27 15 200 keadba ebound 2</td>	TP           100           7           17           5           4           23           12           78           78           78           16           18           9           0           4           14           5           93	A       0       1       6       2       0       1       6       16       A       4       0       2       10       11       2       20	<b>93</b> <b>Ark</b> <b>TO</b> 1 2 4 3 1 1 1 1 1 1 1 1 1 1 1 1 1	Bik 0 1 0 1 1 0 0 3 3 3 8 1 0 0 0 0 0 0 0 0 0 0 0 2	0 0 2 0 1 0 3 0 1 0 0 2 1 0 2 1 0 2 1 0 2 1 0 7 8 0 8 1 0 8 1 0 8 1 0 1 0 0 1 0 0 1 0 0 1 0 0 1 0 0 1 0 0 1 0 0 1 0 0 1 0 0 1 0 0 1 0 0 1 0 0 1 0 0 1 0 0 1 0 0 1 0 0 1 0 0 1 0 0 0 1 0 0 0 0 0 1 0	Min 29 6 29 28 38 19 3 6 27 15 200 keadba ebound 2

 
 1st
 2nd
 Total

 34
 44
 78

 49
 44
 93
 Arkansas Last FG - LR 2nd-00:38, ARK 2nd-00:11. Largest lead - LR by 1 1st-19:27, ARK by 17 2nd-17:32. LR led for 01:00. ARK led for 38:43. Game was tied for 00:17.

Points	Paint	T/O	Chance	Break	Bench
LR	26	12	6	5	35
ARK	48	23	9	21	32
		re tied - C d change	times. d - 2 times.		



Cha	riotte 66 • 4-4														
			Total	3-Ptr		Ret	bound	İs							
**	Player		FG-FGA	FG-FGA	FT-FTA	Off	Def	Tot	PF	TP	А	то	Blk	Stl	Min
20	Robert Braswell		f 3-7	1-5	0-0	0	2	2	3	7	0	0	0	1	22
15	Aly Khalifa		3-8	1-3	2-2	1	2	3	3	9	2	1	2	0	28
00	Clyde Trapp		g 2-2	0-0	0-0	0	4	4	1	4	4	3	0	2	31
01	Jahmir Young		g 4-14	0-5	2-2	0	4	4	0	10	5	3	0	1	35
02	Austin Butler		g 5-10	2-4	2-2	2	4	6	4	14	1	3	0	1	35
05	Marvin Cannon		2-3	0-1	0-0	1	0	1	2	4	0	0	0	0	7
12	Jackson Threadgill		2-4	0-1	0-0	0	0	0	3	4	0	0	0	0	16
24	Isaiah Folkes		0-1	0-1	2-2	0	1	1	0	2	0	1	0	0	5
25	Jared Garcia		3-5	1-2	2-3	0	0	0	0	9	2	0	0	0	11
35	Luka Vasic		1-2	1-2	0-0	0	0	0	1	3	1	1	1	0	10
_	Team					0	0	0							
	Totals		25-56	6-24	10-11	4	17	21	17	66	15	12	3	5	200
	FG % 1st Half: 12-25	48.0%	2nd half: 1	3-31 41	.9% Ga	me: 2	25-56	4	4.6%						Deadball
	3FG % 1st Half: 2-10	20.0%					6-24		5.0%						Rebounds
	FT % 1st Half: 5-5	100.0%	2nd half:	5-6 83	.3% Ga	me: 1	10-11	9	0.9%						0

				Total	3-Ptr		Po	boun	de							
						1	1				1					
88	Player			FG-FGA	FG-FGA	FT-FTA	Off	Def	Tot	PF	TP	Α	TO	Blk	Stl	Min
10	Jaylin Williams		f	7-9	0-1	1-1	2	6	8	3	15	2	2	0	3	32
23	Connor Vanover		f	3-5	0-1	0-0	1	0	1	1	6	0	0	2	0	8
01	JD Notae		g	9-18	1-6	4-5	0	10	10	1	23	1	2	0	4	37
04	Davonte Davis		g	7-12	0-0	4-7	2	2	4	4	18	8	5	0	1	35
05	Au'Diese Toney		g	1-1	0-0	4-4	3	4	7	1	6	0	3	1	0	37
00	Stanley Umude			0-6	0-1	0-0	2	1	3	2	0	0	0	0	0	10
02	Khalen Robinson			1-1	1-1	0-0	0	0	0	0	3	0	0	0	0	1
03	Trey Wade			0-2	0-0	0-0	1	0	1	1	0	0	0	0	0	3
11	Chris Lykes			5-8	1-2	2-3	0	2	2	0	13	3	1	0	1	29
14	Jaxson Robinson			1-2	0-1	0-0	0	0	0	0	2	0	0	0	0	5
20	Kamani Johnson			0-0	0-0	0-0	0	0	0	0	0	0	0	0	0	3
	Team						4	1	5							
	Totals			34-64	3-13	15-20	15	26	41	13	86	14	13	3	9	200
	FG % 1st Half: 17-38	44.7%						34-64		3.1%						Deadball
	3FG % 1st Half: 2-7 FT % 1st Half: 5-8	28.6% 62.5%					ime: ime:	3-13 15-20		23.1% 75.0%					F	Rebounds 3,2

Officials: Robert Felder, Olandis Poole, Joe Lindsey Technical fouls: Charlotte-None. Arkansas-None.

Attendance: 19200

ore by periods	1st	2nd	Total
harlotte	31	35	66
	-		
Arkansas	41	45	86

Score tied - 2 times. Lead changed - 5 times.

Last FG - CLT 2nd-00:51, ARK 2nd-00:36. Largest lead - CLT by 3 1st-18:48, ARK by 20 2nd-00:36. CLT led for 04:05. ARK led for 34:12. Game was tied for 01:43.

	GAME 11 No TV	HOFSTRA	89		RKANSAS Simmons		40 32	2 4	19 19		89 81	8			3
Но	fstra 89 • 7-5		Dec. Id	5, 2021 •	Simmons	Ddli	КАГ	end	" N. L	ttie	ROCK	, AIK	•		8
			Total	3-Ptr		Re	bound	ds							
##	Player		FG-FGA	FG-FGA	FT-FTA	Off	Def	Tot	PF	ΤР	А	TO	Blk	Stl	Min
35	Abayomi Iyiola	f	7-11	0-0	4-6	4	10	14	3	18	1	2	0	1	29
00	Darlinstone Dubar	g	5-13	1-4	0-0	0	5	5	0	11	2	1	0	5	40
04	Aaron Estrada	g	7-12	0-2	8-8	3	7	10	1	22	8	2	0	0	34
15	Omar Silverio	g	2-9	1-5	2-3	0	5	5	2	7	2	1	0	1	33
20	Jalen Ray	g	7-13	4-8	4-4	0	1	1	2	22	2	1	0	1	31
01	Caleb Burgess		1-1	1-1	0-0	0	0	0	0	3	0	1	0	1	5
11	Jaquan Carlos		1-4	0-2	2-2	0	3	3	0	4	2	3	0	0	17
23	Kvonn Cramer		1-2	0-0	0-0	0	1	1	1	2	0	0	0	0	11
	Team					1	0	1							
	Totals		31-65	7-22	20-23	8	32	40	9	89	17	11	0	9	200
	FG % 1st Half: 14-33 3FG % 1st Half: 5-14 FT % 1st Half: 7-8	35.7% 2	nd half: 2	2-8 25	.0% Gai	me:	31-65 7-22 20-23	3	17.7% 1.8% 37.0%						Deadball ebounds 2

Arkansas 81 • 9-2

					Total	3-Ptr		Re	boun	ds							
##	Player				FG-FGA	FG-FGA	FT-FTA	Off	Def	Tot	PF	TP	Α	TO	Blk	Stl	Min
10	Jaylin Williams			f	3-5	0-0	0-1	1	7	8	1	6	3	2	2	0	26
00	Stanley Umude			g	3-9	0-4	0-0	0	5	5	0	6	3	2	2	0	29
02	Khalen Robinso	n		g	1-3	1-3	0-0	0	0	0	2	3	4	0	0	0	3
04	Davonte Davis			g	3-11	0-1	3-3	1	3	4	5	9	4	1	0	1	30
05	Au'Diese Toney			g	3-6	0-1	3-4	3	4	7	2	9	0	2	1	1	37
01	JD Notae				8-16	4-9	0-0	0	6	6	5	20	2	6	0	2	33
03	Trey Wade				0-0	0-0	0-0	0	1	1	0	0	0	0	0	0	10
11	Chris Lykes				5-11	4-9	5-5	0	0	0	5	19	0	2	0	3	25
14	Jaxson Robinso	n			3-4	3-4	0-0	0	0	0	0	9	1	0	0	0	7
	Team							1	1	2							
	Totals				29-65	12-31	11-13	6	27	33	20	81	17	15	5	7	200
	FG % 1st Half: 11	L-31	35.5%	2r	nd half: 18	3-34 52	.9% Ga	me:	29-65	4	4.6%						Deadball
	3FG % 1st Half: 3-	-14	21.4%	2r	nd half: 9	-17 52	.9% Ga	me:	12-31	3	8.7%					F	Rebounds
	FT % 1st Half: 7	7-9	77.8%	21	nd half: 4	1-4 100	.0% Ga	me:	11-13	8	4.6%						0

Technical fouls: Hofstra-None. Arkansas-None.

Attendance: 14685

				Fast	
Point		T/O	Chance	Break	Ber
ARK	26	10	6	27	4
	HOF	HOF 44	HOF 44 22	HOF 44 22 8	HOF 44 22 8 11

Last FG - HOF 2nd-00:32, ARK 2nd-00:08. Largest lead - HOF by 14 2nd-08:26, ARK by 3 1st-13:42. HOF led for 35:46. ARK led for 00:43. Game was tied for 03:31.







٦

	GAME 10		66	RV/RV ()		3	13 3 39 4	9	66 88	3	<u>88</u>		Qı
Arle	ansas 66 e 0 1			Dec. 11,	2021 • T	ulsa, Ol	kla. •	BOK	Cent	er			
AľK	ansas 66 • 9-1		Total	3-Ptr		Rebou	nds						
##	Player		FG-FG	1	FT-FTA	Off Det		PF	TP	Α	тов	Blk	Stl Mir
10	Jaylin Williams		f 2-6	1-2	2-3	3 4	17	3	7	1	4	1	0 27
23	Connor Vanover		f 0-1	0-1	0-0	0 1	1	0	0	0	0	1	0 4
01	JD Notae		g 3-14	2-7	5-5	0 3	3 3	4	13	3	1	1	2 39
04	Davonte Davis		g 9-21	4-8	4-4	0 5	5 5	3	26	3	1	0	0 39
05	Au'Diese Toney		g 2-4	0-0	2-2	2 3	3 5	1	6	1	2	0	2 35
00	Stanley Umude		3-7	0-3	2-2	3 1	4	4	8	0	3	0	1 26
02	Khalen Robinson		0-0	0-0	0-0	0 0	) ()	0	0	0	0	0	0 0+
03	Trey Wade		0-0	0-0	0-0	0 0	) ()	0	0	0	0	0	0 0+
11	Chris Lykes		2-8	0-3	2-2	0 1	1	3	6	2	1	0	1 30
	Team		24.64	7.24	47.40	1 2	-	40		10	2	2	6 200
	Totals           FG % 1st Half:         12-28           3FG % 1st Half:         4-11           FT % 1st Half:         5-5	42.9% 36.4% 100.0%	21-61 2nd half: 2nd half: 2nd half: 2nd half:	9-33 27 3-13 23	.1% Ga	9 20 me: 21-6 me: 7-24 me: 17-1	1 3 4 2	18 4.4% 9.2% 4.4%	66	10	14	3	6 200 Deadba Reboun
Okla	ahoma 88 • 8-2		Tatal	2.04		Dahau							
##	Player		Total FG-FG		FT-FTA	Rebou Off Det		PF	тр	A	то в	Blk	Stl Mir
01	Jalen Hill		f 4-5	1-1	2-2	1 7		2	11	1	2	0	1 35
35	Tanner Groves		f 5-8	3-5	3-4	0 3		3	16	2	0	1	0 31
00	Jordan Goldwire		g 4-7	2-2	4-4	1 1		2	14	6	3	0	3 31
00	Umoja Gibson		g 4-9	4-7	0-0	0 4		1	12	1	1	0	1 32
55	Elijah Harkless		g 6-11	2-4	7-8	1 10		3	21	4	4	0	0 27
03	Alston Mason		0-0	0-0	2-2	0 0		0	2	0	0	0	0 1
14	Bijan Cortes		0-1	0-0	0-0	0 2		0	0	2	0	0	0 12
15	Ethan Chargois		2-4	0-1	1-2	0 1		2	5	2	0	0	1 9
22	CJ Noland		1-2	1-1	0-0	0 2		2	3	0	5	0	0 14
34	Jacob Groves		2-4	0-1	0-0	2 0	) 2	4	4	0	0	0	1 8
	Team					0 1	1				1		
	Totals		28-51	13-22	19-22	5 31	36	19	88	18	16	1	7 200
Fechr	als: Owen Shortt,Darron nical fouls: Arkansas-TEA ndance: 12746				1.0% Ga								
Techi Atter Scor Arka	nical fouls: Arkansas-TEA Idance: 12746 <b>e by periods</b>			Total 66 88		Poir ARK OU		In Paint 22 24	Off T/O 24 19	Ch	2nd ance 2 4	Fas Brea 6 12	k Bench 14
Fechr Atter Scor Arka Okla .ast F	nical fouls: Arkansas-TEA Idance: 12746 <b>e by periods</b> nsas	M 2. Oklahoma 1st 33 39 01:29. 6 2nd-01:09.	-None. 2nd 33 49	66		ARK		Paint 22 24 Sco	T/O 24	Ch 0 time	ance 2 4	Brea 6	k Bench 14
Fechr Atter Scor Arka Okla .ast F	nical fouls: Arkansas-TEA Idance: 12746 e <b>by periods</b> nsas homa G - ARK 2nd-00:02, OU 2nd st lead - ARK None, OU by 2	M 2. Oklahoma 1st 33 39 01:29. 6 2nd-01:09.	-None. 2nd 33 49	66 88 Elon		ARK OU	26 2	Paint 22 24 Sco Lea	T/O 24 19 ore tied - ad chang	Ch • 0 time red - 0 t	ance 2 4	Brea 6	k Bench 14
Fechr Atter Scor Arka Okla .ast F	nical fouls: Arkansas-TEA Idance: 12746 e <b>by periods</b> nsas homa G - ARK 2nd-00:02, OU 2nd st lead - ARK None, OU by 2	M 2. Oklahoma 1st 33 39 01:29. 6 2nd-01:09.	-None.           2nd           33           49           d for 00:44.	66 88 Elon RV/RV A	RKANSAS	ARK OU	26 2 18 4	Paint 22 24 Sco Le: 9 3	T/O 24 19 ore tied - ad chang 55 81	Ch • 0 time red - 0 t	ance 2 4 es. times.	Brea 6	k Bench 14
Fechn Atten Scorn Arka Okla Okla .ast Fi .arges ARK le	nical fouls: Arkansas-TEA Idance: 12746 e <b>by periods</b> nsas homa G - ARK 2nd-00:02, OU 2nd st lead - ARK None, OU by 2	M 2. Oklahoma 1st 33 39 01:29. 6 2nd-01:09.	-None. 2nd 33 49	66 88 Elon RV/RV A		ARK OU	26 2 18 4	Paint 22 24 Sco Le: 9 3	T/O 24 19 ore tied - ad chang 55 81	Ch • 0 time red - 0 t	ance 2 4 es. times.	Brea 6	k Bench 14
Fechi Atten Arka Okla Okla ast F ARK le	nical fouls: Arkansas-TEA dvance: 12746 e by periods nsas homa G - ARK 2nd-00:02, OU 2nd- st lead - ARK None, OU by 2 GAME 12 GAME 12 (1000) 155 • 3-10	M 2. Oklahoma 1st 33 39 01:29. 6 2nd-01:09.	-None.  2nd 33 49 d for 00:44. 555 Dec. Total	66 88 Elon RV/RV A 21, 2021	RKANSAS • Bud Wa	ARK OU 3 alton Ar	26 2 38 4 rena •	Paint 22 24 Sco Le: 9 3 • Faye	T/O 24 19 ore tied - ad chang 55 81 ettevi	Ch • 0 time red - 0 t	ance 2 4 es. times.	Brea 6 12	ak Bench 14 14
Techr Atten Arka Oklal Last Fi Larges ARK le	nical fouls: Arkansas-TEA dvance: 12746 e by periods nsas homa G - ARK 2nd-00:02, OU 2nd- st lead - ARK Mone, OU by 2 df or 00:00. OU led for 39:: GAME 12 () DEF 12	M 2. Oklahoma 1st 33 39 01:29. 6 2nd 01:09. 16. Game was tie	-None.  2nd 33 49 4for 00:44.  555 55 55 55 55 55 55 55 55 55 55 55	66 88 Elon RV/RV A 21, 2021 3-Ptr A FG-FGA	RKANSAS • Bud W	ARK OU 3 alton At Rebou Off Det	26 2 18 4 rena • nds f Tot	Paint 22 24 Sco Lea 9 3 Faye PF	T/O 24 19 ore tied - ad chang 55 81 ettevi	Ch e 0 time red - 0 t ille, 1	ance 2 4 es. times. B1 Ark.	Bread 6 12 Blk	ak Bench 14 14 14
Techr Atten Arka Okla Last Fi Larges ARK le Elor ## 01	nical fouls: Arkansas-TEA dvance: 12746 e by periods nsas homa G - ARK 2nd-00:02, OU 2nd- st lead - ARK None, OU by 2 GAME 12 GAME 12 (1000) 155 • 3-10	M 2. Oklahoma 1st 333 39 01:29. 6 2nd-01:09. 16. Game was tiel	-None.  2nd 33 49 d for 00:44.  555 Decc.  Total FG-FG. f 1-4	66 88 Elon RV/RV A 21, 2021	RKANSAS • Bud Wa	ARK OU 3 alton Al Reboui Off Det 1 2	26 2 8 4 rena f Tot 2 3	Paint 22 24 Sco Lea 9 3 Faye PF 2	T/O 24 19 ore tied - ad chang 55 81 ettevi 3	Ch 0 time red - 0 t iiiie, , ,	ance 2 4 es. times.	Bread 6 12 Blk 2	k Bench 14 14 14 Stl Mir 0 15
Techr Atten Scorn Arka Oklai Last Fi Larges ARK le Elor ## 01 13	nical fouls: Arkansas-TEA diance: 12746 e by periods nsas homa G ARK 2nd-00:02, 00 2nd t Isad-ARK None, 00 by 2 ed for 00:00. OU led for 39:: GAME 12 (Source 1) t S5 • 3-10 Player Chuck Hannah	M 2. Oklahoma 1st 33 39 01-29. 6 2nd-01-09. 16. Game was tie	-None.  2nd 33 49 d for 00:44.  555 Decc.  Total FG-FG. f 1-4	66 88 Elon RV/RV A . 21, 2021 3-Ptr A FG-FGA 1-2	RKANSAS • Bud W FT-FTA 0-0	ARK OU 3 alton Al Reboui Off Det 1 2	26 2 38 4 rena <sup>c</sup> nds f Tot 2 3 1 1	Paint 22 24 Sco Lea 9 3 Faye PF	T/O 24 19 ore tied - ad chang 55 81 ettevi	Ch e 0 time red - 0 t ille, 1	ance 2 4 es. times. B1 Ark.	Bread 6 12 Blk	k Bench 14 14 14 Stl Mir 0 15
Techn Atten Scor Arka Okla Last Fi Larges ARK le Elor ## 01 13 21 00	nical fouls: Arkansas-TEA dvance: 12746 e by periods nsas homa G - ARK 2nd-00:02, OU 2nd- tt lead - ARK None, OU by 2 GAME 12 GAME 12 For a state of a second to for 00:00. OU leaf for 39: GAME 12 For a state of a second to for 00:00. OU leaf for 39: COMME 12 For a state of a second to for 00:00. OU leaf for 39: COMME 12 For a state of a second to for 00:00. OU leaf for 39: COMME 12 For a state of a second to for 00:00. OU leaf for 39: COMME 12 For a state of a second for a state of a second	M 2. Oklahoma 1st 333 39 01-29. 5 2nd-01-09. 16. Game was tiee	-None.	66 88 Elon RV/RV A 21, 2021 3-Ptr A FG-FGA 1-2 0-1 0-0 1-3	FT-FTA           0-0           1-4           0-0	ARR OU alton Al Rebou Off Det 1 2 0 1 3 3 1 2	26 2 8 4 rena rena f Tot 2 3 1 1 3 6 2 3	Paint 22 24 Sco Les 9 3 • Faye PF 2 3 3 3 3	T/O 24 19 ore tied - ad chang 55 81 ettevi TP 3 3 14 5	Ch 0 time ed - 0 t iiiie, , A 0 1 2 3	ance 2 4 s. times. Ark. 0 1 1 3	Bread 6 12 12 12 12 12 12 12 12 12 12 12 12 12	Stl         Mir           0         12           1         22           0         25
Techn Atten Scor Arka Okla Last Fi Larges ARK le Elor ## 01 13 21 00 12	nical fouls: Arkansas-TEA doance: 12746 e by periods nsas homa G - ARK 2nd-00:02, OU 2nd- st lead - ARK hone, OU by 2 d for 00:00. OU led for 39:: GAME 12 Second Second Second Second Second Second homa 15 5 • 3-10 Player Chuck Hannah Jerald Gillens-Butle Michael Graham Hunter McIntosh Darius Burford	M 2. Oklahoma	-None.	66 88 Elon RV/RV A 21, 2021 3-Ptr A FG-FGA 1-2 0-1 -0-0 1-3 2-4	FT-FTA           0-0           1-4           0-0           0-0           0-0	ARR OU 3 alton Ar Rebou Off Der 1 2 0 1 3 3 1 2 0 4	26 2 8 4 rena f Tot 2 3 1 1 3 6 2 3 4 4	Paint 22 24 Scc Le: 9 3 3 PF 2 3 3 3 3 3 3 3 3	T/O 24 19 ore tied - ad chang 55 81 ettevi 3 3 14 5 12	Ch 0 time 10 time 10 time A 0 1 2 3 1	ance 2 4 ss. times. Ark. 0 1 1 3 1	Bread 6 12 Blk 2 0 0 0 0 0	Stl         Mir           0         12           1         12           0         22           3         3
Techn Atten Scor Arka Oklai Last Fi Larges ARK le 01 13 21 00 12 03	nical fouls: Arkansas-TEA dvance: 12746 e by periods nsas homa G - ARK 2nd-00:02, OU 2nd- st lead - ARK None, OU by 2 GANE 12 GANE 12 For 00:0.0 Uld for 33: To 55 • 3-10 Player Chuck Hannah Jerald Gillens-Butle Michael Graham Hunter McIntosh Darius Burford Charlie Mendys	M 2. Oklahoma	-None.	66 88 Elon RV/RV A 21, 2021 3-Ptr A FG-FGA 1-2 0-1 0-0 1-3 2-4 0-0	FT-FTA           0-0           1-4           0-0           0-0           0-0           0-0           0-0	ARK OU 3 alton Al 6 1 2 0 1 3 3 1 2 0 4 0 0 0 0	26 2 8 4 rena rena rena rena 1 1 3 6 2 3 4 4 0 0	Paint 22 24 Scc Lea 9 3 7 PF 2 3 3 3 3 3 3 0	T/O 24 19 ore tied - hang 55 81 <b>55</b> 81 <b>5</b> 9 <b>1</b> 12 0	Ch 0 time ed - 0 time ([[e, , , , ] 0 1 2 3 1 0	ance 2 4 ss. times. Ark. 0 1 1 3 1 0	Bread 6 12 12 12 12 12 12 12 12 12 12 12 12 12	Stl         Mir           0         19           1         12           0         22           3         32           0         22
Techn Atten Scor Arka Oklai Last Fi Larges ARK le 01 13 21 00 12 03 04	nical fouls: Arkansas-TEA doance: 12746 e by periods nsas homa G - ARK 2nd-00:02, OU 2nd- st lead - ARK None, OU by 2 ed for 00:00. OU led for 39: GAME 12 OU COND. OU led for 39: TS 5 • 3-10 Player Chuck Hannah Jerald Gillens-Butle Michael Graham Hunter McIntosh Darius Burford Charlie Mendys Sam Sherry	M 2. Oklahoma	-None.  2nd 33 49 49 4for 00:44. 555 56 56 56 56 56 56 5 5 5 5 5 5 5 5	66 88 Elon RV/RV A 21, 2021 3-Ptr A FG-FGA 1-2 0-1 0-0 1-3 2-4 0-0 0-0	<b>RKANSAS</b> • Bud We FT-FTA 0-0 1-4 0-0 0-1 0-1 0-0 0-1 0-0	ARK OU 3 alton Al 1 2 0 1 3 3 1 2 0 4 0 0 0 0	26     2       100     2       100     3       100     1	Paint 22 24 Scc Le:	T/O 24 19 ore tied - 55 81 55 55 81 55 55 81 55 55 81 55 55 81 55 55 81 55 55 81 55 55 81 55 55 81 55 55 81 55 55 81 55 55 81 55 55 81 55 55 55 55 81 55 55 55 81 55 55 55 55 55 55 55 55 55 55 55 55 55	Ch 0 time 0 time 1 1 2 3 1 0 0	ance 2 4 ss. times. Ark. 0 1 1 3 1	Bread 6 12 12 12 12 12 12 12 12 12 12 12 12 12	Stl         Min           0         12           1         12           0         22           3         32           0         25
Techn Atten Arka Oklai Last Fr Larges ARK le B Elor ## 01 13 21 00 12 03 04 05	nical fouls: Arkansas-TEA dvance: 12746 e by periods nsas homa G - ARK 2nd-00:02, OU 2nd- st lead - ARK None, OU by 2 GANE 12 GANE 12 For 00:0.0 Uld for 33: To 55 • 3-10 Player Chuck Hannah Jerald Gillens-Butle Michael Graham Hunter McIntosh Darius Burford Charlie Mendys	M 2. Oklahoma	-None.	66 88 Elon RV/RV A 21, 2021 3-Ptr A FG-FGA 1-2 0-1 0-0 1-3 2-4 0-0	FT-FTA           0-0           1-4           0-0           0-0           0-0           0-0           0-0	ARK OU 3 alton Al 6 1 2 0 1 3 3 1 2 0 4 0 0 0 0	26         2           88         4           rena         9           nds         1           a         6           2         3           4         4           0         0           0         0           1         1	Paint 22 24 Scc Lea 9 3 7 PF 2 3 3 3 3 3 3 0	T/O 24 19 55 81 55 81 55 81 5 5 12 0 0 0 5 5 5	Ch 0 time ed - 0 time ([[e, , , , ] 0 1 2 3 1 0	ance 2 4 ss. times. <b>BT</b> Ark. 0 1 1 3 1 0 0 0 2 1	Bread 6 12 12 12 12 12 12 12 12 12 12 12 12 12	Stl         Mir           0         19           1         12           0         22           3         32           0         22
Techn Atten Arka Okla Last Fi Large: ARK le Elor ## 01 13 21 00 12 03 04 05 10 11	hical fouls: Arkansas-TEA didance: 12746 e by periods nsas homa G - ARK 2nd-00:02, 0U 2nd is Ideal-ARK None, OU by 2 ed for 00:00. OU led for 39:: FS - 3-10 Player Chuck Hannah Jeraid Gillens-Butle Michael Graham Hunter McIntosh Darius Burford Charlie Mendys Sam Sherry Torrence Watson Kris Wooten RU Noord	M 2. Oklahoma	-None.  2nd 33 33 49 d for 00:44.  555 50 F 1-4 f 1-4 f - 2-7 g 5-12 5 - 2-7 g 5-12	66 88 Elon RV/RV A 21, 2021 3-Ptr 4 FG-FGA 1-2 0-0 1-3 2-4 0-0 1-5 1-3 0-0	RKANSAS • Bud W FT-FTA 0-0 1-4 0-0 0-1 0-0 0-1 0-0 0-1 0-0 0-1 0-2 2-2 2-2 0-0	ARK OU 3 alton Al 0ff Del 1 2 0 1 3 3 1 2 0 4 0 0 0 0 0 1 0 0 0 1 0 0 0 1	26         2           1         2           1         1           2         3           4         0           0         0           1         1           0         0           1         1	Paint 22 24 9 3 3 PF 2 3 3 3 8 7 8 9 9 3 3 8 7 8 9 9 3 8 8 9 9 3 8 8 8 9 9 3 8 8 8 8 8	T/O 24 19 55 81 55 81 55 81 5 5 14 5 12 0 0 5 5 0	Ch 0 time ed - 0 t 1 1 2 3 1 0 0 2 0 0 0 0	ance 2 4 ss. times. Bl Ark. 0 1 1 3 1 0 0 2 1 0	Bread 6 12 12 12 12 12 12 12 12 12 12 12 12 12	Stl         Mir           0         12           1         12           1         12           0         22           0         22           0         22           0         12           0         12           0         12           0         12           0         12           0         12           0         12           0         12           0         12           0         12
Techn Attern Arka Okla Last F: Large: ARK le Elor ## 01 13 21 00 12 03 04 05 10 11 14	nical fouls: Arkansas-TEA dvance: 12746 e by periods nsas homa G - ARK 2nd-00:02, OU 2nd- ti lead - ARK None, OU by 2 GANKE 12 GANKE 12 For a state of a second to rooto. OU used for 39: COMME 12 For a second second to rooto. OU used for 39: COMME 12 For a second second to rooto. OU used for 39: COMME 12 For a second second to rooto. OU and for a second to rooto. OU and for a second to rooto. Ou and for a second to rooto. Ou and for a second to rooto. OU and for a second to rooto. OU and for a second to rooto. Ou and for a second	M 2. Oklahoma	Image: None         Image: None           2nd         33         33           33         49         49           dfor 00:44.         50         50           ff         16         50           ff         1-6         6           ff         1-6         6           g         2-7         8         5-12           g         5-512         00         0-1           1-3         30         0         1-4	66 88 Elon RV/RV A 21, 2021 3-Ptr A FG-FGA 1-2 0-1 0-0 1-3 2-4 0-0 1-3 0-0 1-3 0-0 1-4	<b>FT-FTA</b> <b>O</b> -0 <b>D</b> -1 <b>O</b> -0 <b>O</b> -1 <b>O</b> -0 <b>O</b> -0 <b>O</b> -2 <b>C</b> -2 <b>C</b> -2 <b>O</b> -0 <b>O</b> -0 <b>C</b> -2 <b>C</b> -2 <b>C</b> -2 <b>O</b> -0 <b>O</b> -0 <b>C</b> -2 <b>C</b> -2 <b>O</b> -0 <b>O</b> -0 <b>C</b> -2 <b>C</b> -2 <b>C</b> -2 <b>C</b> -2 <b>C</b> -2 <b>C</b> -2 <b>C</b> -2 <b>C</b> -2 <b>C</b> -2 <b>C</b> -2 <b>C</b> -2 <b>C</b> -2 <b>C</b> -2 <b>C</b> -2 <b>C</b> -2 <b>C</b> -2 <b>C</b> -2 <b>C</b> -2 <b>C</b> -2 <b>C</b> -2 <b>C</b> -2 <b>C</b> -2 <b>C</b> -2 <b>C</b> -2 <b>C</b> -2 <b>C</b> -2 <b>C</b> -2 <b>C</b> -2 <b>C</b> -2 <b>C</b> -2 <b>C</b> -2 <b>C</b> -2 <b>C</b> -2 <b>C</b> -2 <b>C</b> -2 <b>C</b> -2 <b>C</b> -2 <b>C</b> -2 <b>C</b> -2 <b>C</b> -2 <b>C</b> -2 <b>C</b> -2 <b>C</b> -2 <b>C</b> -2 <b>C</b> -2 <b>C</b> -2 <b>C</b> -2 <b>C</b> -2 <b>C</b> -2 <b>C</b> -2 <b>C</b> -2 <b>C</b> -2 <b>C</b> -2 <b>C</b> -2 <b>C</b> -2 <b>C</b> -2 <b>C</b> -2 <b>C</b> -2 <b>C</b> -2 <b>C</b> -2 <b>C</b> -2 <b>C</b> -2 <b>C</b> -2 <b>C</b> -2 <b>C</b> -2 <b>C</b> -2 <b>C</b> -2 <b>C</b> -2 <b>C</b> -2 <b>C</b> -2 <b>C</b> -2 <b>C</b> -2 <b>C</b> -2 <b>C</b> -2 <b>C</b> -2 <b>C</b> -2 <b>C</b> -2 <b>C</b> -2 <b>C</b> -2 <b>C</b> -2 <b>C</b> -2 <b>C</b> -2 <b>C</b> -2 <b>C</b> -2 <b>C</b> -2 <b>C</b> -2 <b>C</b> -2 <b>C</b> -2 <b>C</b> -2 <b>C</b> -2 <b>C</b> -2 <b>C</b> -2 <b>C</b> -2 <b>C</b> -2 <b>C</b> -2 <b>C</b> -2 <b>C</b> -2 <b>C</b> -2 <b>C</b> -2 <b>C</b> -2 <b>C</b> -2 <b>C</b> -2 <b>C</b> -2 <b>C</b> -2 <b>C</b> -2 <b>C</b> -2 <b>C</b> -2 <b>C</b> -2 <b>C</b> -2 <b>C</b> -2 <b>C</b> -2 <b>C</b> -2 <b>C</b> -2 <b>C</b> -2 <b>C</b> -2 <b>C</b> -2 <b>C</b> -2 <b>C</b> -2 <b>C</b> -2 <b>C</b> -2 <b>C</b> -2 <b>C</b> -2 <b>C</b> -2 <b>C</b> -2 <b>C</b> -2 <b>C</b> -2 <b>C</b> -2 <b>C</b> -2 <b>C</b> -2 <b>C</b> -2 <b>C</b> -2 <b>C</b> -2 <b>C</b> -2 <b>C</b> -2 <b>C</b> -2 <b>C</b> -2 <b>C</b> -2 <b>C</b> -2 <b>C</b> -2 <b>C</b> -2 <b>C</b> -2 <b>C</b> -2 <b>C</b> -2 <b>C</b> -2 <b>C</b> -2 <b>C</b> -2 <b>C</b> -2 <b>C</b> -2 <b>C</b> -2 <b>C</b> -2 <b>C</b> -2 <b>C</b> -2 <b>C</b> -2 <b>C</b> -2 <b>C</b> -2 <b>C</b> -2 <b>C</b> -2 <b>C</b> -2 <b>C</b> -2 <b>C</b> -2 <b>C</b> -2 <b>C</b> -2 <b>C</b> -2 <b>C</b> -2 <b>C</b> -2 <b>C</b> -2 <b>C</b> -2 <b>C</b> -2 <b>C</b> -2 <b>C</b> -2 <b>C</b> -2 <b>C</b> -2 <b>C</b> -2 <b>C</b> -2 <b>C</b> -2 <b>C</b> -2 <b>C</b> -2 <b>C</b> -2 <b>C</b> -2 <b>C</b> -2 <b>C</b> -2 <b>C</b> -2 <b>C</b> -2 <b>C</b> -2 <b>C</b> -2 <b>C</b> -2 <b>C</b> -2 <b>C</b> -2 <b>C</b> -2 <b>C</b> -2 <b>C</b> -2 <b>C</b> -2 <b>C</b> -2 <b>C</b> -2 <b>C</b> -2 <b>C</b> -2 <b>C</b> -2 <b>C</b> -2 <b>C</b> -2 <b>C</b> -2 <b>C</b> -2 <b>C</b> -2 <b>C</b> -2 <b>C</b> -2 <b>C</b> -2 <b>C</b> -2 <b>C</b> -2 <b>C</b> -2 <b>C</b> -2 <b>C</b> -2 <b>C</b> -2 <b>C</b> -2 <b>C</b> -2 <b>C</b> -2 <b>C</b> -2 <b>C</b> -2 <b>C</b> -2 <b>C</b> -2 <b>C</b> -2 <b>C</b> -2 <b>C</b> -2 <b>C</b> -2 <b>C</b> -2 <b>C</b> -2 <b>C</b> -2 <b>C</b> -2 <b>C</b> -2 <b>C</b> -2 <b>C</b> -2 <b>C</b> -2 <b>C</b> -2 <b>C</b> -2 <b>C</b> -2 <b>C</b> -2 <b>C</b> -2 <b>C</b> -2 <b>C</b> -2 <b>C</b> -2 <b>C</b> -2 <b>C</b> -2 <b>C</b> -2 <b>C</b> -2 <b>C</b> -2 <b>C</b> -2 <b>C</b> -2 <b>C</b> -2 <b>C</b> -2 <b>C</b> -2 <b>C</b> -2 <b>C</b> -2 <b>C</b> -2 <b>C</b> -2 <b>C</b> -2 <b>C</b> -2 <b>C</b> -2 <b>C</b> -2 <b>C</b> -2 <b>C</b> -2 <b>C</b> -2 <b>C</b> -2 <b>C</b> -2 <b>C</b> -2 <b>C</b> -2 <b>C</b> -2 <b>C</b> -2 <b>C</b> -2 <b>C</b> -2 <b>C</b> -2 <b>C</b> -2 <b>C</b> -2 <b>C</b> -2	ARR OU 3 alton At 0 1 2 0 1 2 0 1 2 0 1 2 0 0 1 2 0 0 0 0 0 0 0 0 0 0 0 0 0 0 0 0 0	226     2       88     4       rena     4       7     3       8     6       2     3       8     6       2     3       8     6       2     3       8     6       2     3       1     1       0     0       1     1       0     0       1     1       0     0	Paint 22 24 Scc 24 9 3 7 PF 2 3 3 8 9 3 9 3 9 2 3 0 0 0 0 2 0 1	T/O 24 19 55 81 55 81 55 81 55 81 55 81 55 81 5 5 5 5	Ch 0 time 0 time A 0 1 2 3 1 0 0 2 0 0 0 0 0 0	ance 2 4 ss. times. Bl Ark. 0 1 1 3 1 0 0 2 1 0 0 0	Bread 6 12 12 12 12 12 12 12 12 12 12 12 12 12	Stl         Mir           0         12           1         1           1         1           1         1           1         2           0         2           0         2           0         2           0         2           0         2
Тесhi Atten Arka Okla Last Fi Larges ARK le 01 13 21 00 12 03 04 05 10 11 14 23	hical fouls: Arkansas-TEA didance: 12746 e by periods nsas homa G - ARK Znd-00:02, OU 2nd is teal- ARK None, OU by 2 ed for 00:00. OU led for 39:: Chuck Hannah Jerald Gillens-Butle Michael Graham Hunter McIntosh Darius Burtord Charlie Mendys Sam Sherry Torrence Watson Kris Wooten RI Noord Zac Ervin Ben Daugherty	M 2. Oklahoma	Image: None         Image: None           2nd         33         34           33         49         49           dfor 00:44.         50         50           FG-FG:         FG-FG:         7           ff         1-6         7           8         2.7         5-12           00         0.1         1.7           1.3         0.0         0.1	66 88 Elon RV/RV A 21, 2021 3-Ptr A FG-FGA 1-2 0-1 0-0 1-3 2-4 0-0 1-3 1-3 1-3 1-3 1-3 0-0 0-0 0-0 0-0 0-1 0-0 1-5 1-5 1-5 0-0 1-5 1-5 1-5 1-5 1-5 1-5 1-5 1-5	FT-FTA           0-0           1           0-0           2           2           0-0           2-2           0-0           0-0           0-0	ARK OU 3 alton Al 1 2 0 1 3 1 2 0 1 3 1 2 0 1 3 1 2 0 1 3 1 2 0 1 0 1 3 1 2 0 1 0 1 0 1 0 1 0 1 0 1 0 1 0 0 0 0 0 1 0 0 0 0	226     2       88     4       rena     4       2     3       1     1       2     3       4     0       0     0       1     1       0     0       0     0       1     1       0     0       0     0	Paint 22 24 Scc Le: 9 3 Faye PF 2 3 3 3 3 3 3 0 0 0 0 2 0 0 1 1	T/O 24 19 55 81 55 82 55 81 55 81 55 81 55 81 55 81 5 5 5 0 0 5 5 5 0 3 0 0	Ch 0 time 0 time A 0 1 2 3 1 0 0 2 0 0 0 0 0 0 0 0 0 0 0 0 0	ance 2 4 ss. times.	Bread 6 12 12 12 12 12 12 12 12 12 12 12 12 12	Stl         Min           0         12           1         12           0         12           0         22           0         22           0         12           0         12           0         22           0         12           0         12           0         12           0         12           0         12           0         12           0         12           0         12
Тесhi Atten Arka Okla Last Fi Larges ARK le 01 13 21 00 12 03 04 05 10 11 14 23	nical fouls: Arkansas-TEA dvance: 12746 e by periods nsas homa G - ARK 2nd-00:02, OU 2nd- ti lead - ARK None, OU by 2 GANKE 12 GANKE 12 For a state of a second to rooto. OU used for 39: COMME 12 For a second second to rooto. OU used for 39: COMME 12 For a second second to rooto. OU used for 39: COMME 12 For a second second to rooto. OU and for a second to rooto. OU and for a second to rooto. Ou and for a second to rooto. Ou and for a second to rooto. OU and for a second to rooto. OU and for a second to rooto. Ou and for a second	M 2. Oklahoma	Image: None         Image: None           2nd         33         33           33         49         49           dfor 00:44.         50         50           ff         16         50           ff         1-6         6           ff         1-6         6           g         2-7         8         5-12           g         5-512         00         0-1           1-3         30         0         1-4	66 88 Elon RV/RV A 21, 2021 3-Ptr A FG-FGA 1-2 0-1 0-0 1-3 2-4 0-0 1-3 0-0 1-3 0-0 1-4	<b>FT-FTA</b> <b>O</b> -0 <b>D</b> -1 <b>O</b> -0 <b>O</b> -1 <b>O</b> -0 <b>O</b> -0 <b>O</b> -2 <b>C</b> -2 <b>C</b> -2 <b>O</b> -0 <b>O</b> -0 <b>C</b> -2 <b>C</b> -2 <b>C</b> -2 <b>O</b> -0 <b>O</b> -0 <b>C</b> -2 <b>C</b> -2 <b>O</b> -0 <b>O</b> -0 <b>C</b> -2 <b>C</b> -2 <b>C</b> -2 <b>C</b> -2 <b>C</b> -2 <b>C</b> -2 <b>C</b> -2 <b>C</b> -2 <b>C</b> -2 <b>C</b> -2 <b>C</b> -2 <b>C</b> -2 <b>C</b> -2 <b>C</b> -2 <b>C</b> -2 <b>C</b> -2 <b>C</b> -2 <b>C</b> -2 <b>C</b> -2 <b>C</b> -2 <b>C</b> -2 <b>C</b> -2 <b>C</b> -2 <b>C</b> -2 <b>C</b> -2 <b>C</b> -2 <b>C</b> -2 <b>C</b> -2 <b>C</b> -2 <b>C</b> -2 <b>C</b> -2 <b>C</b> -2 <b>C</b> -2 <b>C</b> -2 <b>C</b> -2 <b>C</b> -2 <b>C</b> -2 <b>C</b> -2 <b>C</b> -2 <b>C</b> -2 <b>C</b> -2 <b>C</b> -2 <b>C</b> -2 <b>C</b> -2 <b>C</b> -2 <b>C</b> -2 <b>C</b> -2 <b>C</b> -2 <b>C</b> -2 <b>C</b> -2 <b>C</b> -2 <b>C</b> -2 <b>C</b> -2 <b>C</b> -2 <b>C</b> -2 <b>C</b> -2 <b>C</b> -2 <b>C</b> -2 <b>C</b> -2 <b>C</b> -2 <b>C</b> -2 <b>C</b> -2 <b>C</b> -2 <b>C</b> -2 <b>C</b> -2 <b>C</b> -2 <b>C</b> -2 <b>C</b> -2 <b>C</b> -2 <b>C</b> -2 <b>C</b> -2 <b>C</b> -2 <b>C</b> -2 <b>C</b> -2 <b>C</b> -2 <b>C</b> -2 <b>C</b> -2 <b>C</b> -2 <b>C</b> -2 <b>C</b> -2 <b>C</b> -2 <b>C</b> -2 <b>C</b> -2 <b>C</b> -2 <b>C</b> -2 <b>C</b> -2 <b>C</b> -2 <b>C</b> -2 <b>C</b> -2 <b>C</b> -2 <b>C</b> -2 <b>C</b> -2 <b>C</b> -2 <b>C</b> -2 <b>C</b> -2 <b>C</b> -2 <b>C</b> -2 <b>C</b> -2 <b>C</b> -2 <b>C</b> -2 <b>C</b> -2 <b>C</b> -2 <b>C</b> -2 <b>C</b> -2 <b>C</b> -2 <b>C</b> -2 <b>C</b> -2 <b>C</b> -2 <b>C</b> -2 <b>C</b> -2 <b>C</b> -2 <b>C</b> -2 <b>C</b> -2 <b>C</b> -2 <b>C</b> -2 <b>C</b> -2 <b>C</b> -2 <b>C</b> -2 <b>C</b> -2 <b>C</b> -2 <b>C</b> -2 <b>C</b> -2 <b>C</b> -2 <b>C</b> -2 <b>C</b> -2 <b>C</b> -2 <b>C</b> -2 <b>C</b> -2 <b>C</b> -2 <b>C</b> -2 <b>C</b> -2 <b>C</b> -2 <b>C</b> -2 <b>C</b> -2 <b>C</b> -2 <b>C</b> -2 <b>C</b> -2 <b>C</b> -2 <b>C</b> -2 <b>C</b> -2 <b>C</b> -2 <b>C</b> -2 <b>C</b> -2 <b>C</b> -2 <b>C</b> -2 <b>C</b> -2 <b>C</b> -2 <b>C</b> -2 <b>C</b> -2 <b>C</b> -2 <b>C</b> -2 <b>C</b> -2 <b>C</b> -2 <b>C</b> -2 <b>C</b> -2 <b>C</b> -2 <b>C</b> -2 <b>C</b> -2 <b>C</b> -2 <b>C</b> -2 <b>C</b> -2 <b>C</b> -2 <b>C</b> -2 <b>C</b> -2 <b>C</b> -2 <b>C</b> -2 <b>C</b> -2 <b>C</b> -2 <b>C</b> -2 <b>C</b> -2 <b>C</b> -2 <b>C</b> -2 <b>C</b> -2 <b>C</b> -2 <b>C</b> -2 <b>C</b> -2 <b>C</b> -2 <b>C</b> -2 <b>C</b> -2 <b>C</b> -2 <b>C</b> -2 <b>C</b> -2 <b>C</b> -2 <b>C</b> -2 <b>C</b> -2 <b>C</b> -2 <b>C</b> -2 <b>C</b> -2 <b>C</b> -2 <b>C</b> -2 <b>C</b> -2 <b>C</b> -2 <b>C</b> -2 <b>C</b> -2 <b>C</b> -2 <b>C</b> -2 <b>C</b> -2 <b>C</b> -2 <b>C</b> -2 <b>C</b> -2 <b>C</b> -2 <b>C</b> -2 <b>C</b> -2 <b>C</b> -2 <b>C</b> -2 <b>C</b> -2 <b>C</b> -2 <b>C</b> -2 <b>C</b> -2 <b>C</b> -2 <b>C</b> -2 <b>C</b> -2 <b>C</b> -2 <b>C</b> -2 <b>C</b> -2 <b>C</b> -2 <b>C</b> -2 <b>C</b> -2 <b>C</b> -2 <b>C</b> -2 <b>C</b> -2 <b>C</b> -2 <b>C</b> -2 <b>C</b> -2 <b>C</b> -2 <b>C</b> -2 <b>C</b> -2 <b>C</b> -2 <b>C</b> -2 <b>C</b> -2 <b>C</b> -2 <b>C</b> -2 <b>C</b> -2 <b>C</b> -2 <b>C</b> -2 <b>C</b> -2 <b>C</b> -2 <b>C</b> -2 <b>C</b> -2 <b>C</b> -2 <b>C</b> -2 <b>C</b> -2 <b>C</b> -2 <b>C</b> -2 <b>C</b> -2 <b>C</b> -2 <b>C</b> -2 <b>C</b> -2 <b>C</b> -2 <b>C</b> -2 <b>C</b> -2 <b>C</b> -2 <b>C</b> -2 <b>C</b> -2 <b>C</b> -2 <b>C</b> -2 <b>C</b> -2 <b>C</b> -2 <b>C</b> -2 <b>C</b> -2 <b>C</b> -2 <b>C</b> -2 <b>C</b> -2 <b>C</b> -2 <b>C</b> -2 <b>C</b> -2 <b>C</b> -2 <b>C</b> -2 <b>C</b> -2 <b>C</b> -2 <b>C</b> -2	ARR OU 3 alton At 0 1 2 0 1 2 0 1 2 0 1 2 0 0 1 2 0 0 0 0 0 0 0 0 0 0 0 0 0 0 0 0 0	26     2       8     4       rena     2       3     6       2     3       1     1       0     0       1     0       0     0       1     1       0     0       1     1       0     0       1     1       0     0       1     1       0     0       1     1       0     0       1     1       0     0       1     1	Paint 22 24 Scc 24 9 3 7 PF 2 3 3 8 9 3 9 3 9 2 3 0 0 0 0 2 0 1	T/O 24 19 55 81 55 81 55 81 55 81 55 81 55 81 5 5 5 5	Ch 0 time 0 time A 0 1 2 3 1 0 0 2 0 0 0 0 0 0	ance 2 4 ss. times. Bl Ark. 0 1 1 3 1 0 0 2 1 0 0 0	Bread 6 12 12 12 12 12 12 12 12 12 12 12 12 12	Stl         Mir           0         12           1         1           1         1           1         1           1         2           0         2           0         2           0         2           0         2           0         2
Тесhi Atten Arka Okla Last Fi Larges ARK le 01 13 21 00 12 03 04 05 10 11 14 23	nical fouls: Arkansas-TEA didance: 12746 e by periods nsas homa G - ARK 2nd-00:02, OU 2nd- st lead - ARK Nane, OU by 2 GANE 12 GANE 12 GANE 12 GANE 12 Difference for a second to roto.o. OU used for 33: Chuck Hannah Jerald Gillens-Butle Michael Graham Hunter McIntosh Darius Burford Charlie Mendys Sam Sherry Torrence Watson Kris Wooten RJ Noord Za Ervin Ben Daugherty Hunter Woods	M 2. Oklahoma	Image: None         Image: None           2nd         33         34           33         49         49           dfor 00:44.         50         50           FG-FG:         FG-FG:         7           ff         1-6         7           8         2.7         5-12           00         0.1         1.7           1.3         0.0         0.1	66 88 Elon RV/RV A 21, 2021 3-Ptr A FG-FGA 1-2 0-1 0-0 1-3 2-4 0-0 0-0 0-0 1-5 1-5 1-5 1-5 0-0 0-0 1-4	FT-FTA           0-0           1           0-0           2           2           0-0           2-2           0-0           0-0           0-0	ARK OU 3 alton Al 6 1 2 0 4 3 3 3 1 2 0 4 4 0 0 0 0 1 0 0 0 1 0 0 0 1 0 0 0 1 0 0 0 1 0 0 0 1 0 0 0 1 0 0 0 1 0 0 0 1 0 0 0 0	26         2           26         2           ands         2           f         Tott           2         3           L         1           6         2           3         4           0         0           0         0           1         1           0         0           0         0           0         0           0         0           0         0           0         0           0         0           0         0           0         0	Paint 22 24 Scc Le: 9 3 Faye PF 2 3 3 3 3 3 3 0 0 0 0 2 0 0 1 1	T/O 24 24 3000 core tied 55 81 55 81 55 81 55 81 5 5 12 12 0 0 5 5 5 0 0 3 0 0 5 5	Ch 0 timet weed - 0 timet 1 1 0 0 0 0 0 0 0 0 0 0 0 0 0	ance 2 4 ss. times. <b>B1</b> Ark. 0 1 1 1 3 1 0 0 2 1 1 0 0 0 1 1 1 0 0 0 1	Bread 6 12 12 12 12 12 12 12 12 12 12 12 12 12	Stl         Min           0         12           1         12           0         12           0         22           0         22           0         12           0         12           0         22           0         12           0         12           0         12           0         12           0         12           0         12           0         12           0         12
Techn Atten Scor Arka Okla Last Fi Larges ARK le 01 13 21 00 12 21 00 12 21 00 12 21 00 12 21 00 12 21 00 12 25	nicial fouls: Arkansas-TEA doance: 12746 e by periods nsas homa G - ARK 2nd-00:02, OU 2nd- st lead - ARK None, OU by 2 el df or 00:00. OU led for 39:: GAME 12 OU DE COMPANY FOR THE STANDARD Player Chuck Hannah Jerald Gillens-Butle Michael Graham Hunter McIntosh Darius Burford Charlie Mendys Sam Sherry Torrence Watson Kris Woord Zac Ervin Ben Daugherty Hunter Woods Team	M 2. Oklahoma	Image: None         Image: None           2nd         33         34           33         49         49           4 dro ob.44.         50         50           50         50         50           7         76-F6.         7           8         5-12         2-7           9         00         0-1           1-7         3         0-0           14         0-0         2-6	66         88           Elon         RV/RV A           21, 2021         3-Ptr           A         FG-FGA           1-2         0-1           0-0         1-3           2-4         0-0           1-5         1-3           0-0         1-4           0-0         1-4           0-1         8-26           10-30         32	FT-FTA           0-0           1-4           0-0           1-4           0-0           2-2           0-0           2-2           2-2           0-0           0-1           0-0           0-1           0-0           0-1           0-0           0-1           0-0           0-1           0-0           3-5           3-3%           Ga	ARK OU 3 alton Al 7 0 ff Del 1 2 0 ff Del 1 2 0 ff Del 1 2 0 ff 0 el 0 ff 0	26         2           28         4           rena         4           2         3           1         1           2         3           4         4           0         0           1         1           0         0           1         1           0         0           1         1           0         0           1         1           0         0           1         1           0         0           1         1           0         2           3         5           3         5	Paint 22 24 Scc Lei 9 3 7 7 7 7 7 7 7 7 7 7 7 7 7 7 7 7 7 7	T/O 24 24 3000 core tied 55 81 55 81 55 81 55 81 5 5 12 12 0 0 5 5 5 0 0 3 0 0 5 5	Ch 0 timet weed - 0 timet 1 1 0 0 0 0 0 0 0 0 0 0 0 0 0	ance 2 4 s. times. Bl Ark. 0 1 1 3 1 0 0 2 1 0 0 0 1 1 1	Bread 6 12 12 12 12 12 12 12 12 12 12 12 12 12	kk         Bench (14)           14         14           14         14           16         12           0         12           0         22           0         22           0         22           0         22           0         22           0         22           0         23           0         24           0         23           0         24           0         24           0         24           1         22
Гесні Atten Scor Arka Okla Iast Fi Larget Larget Iarget I I I I I I I I I I I I I I I I I I I	hical fouls: Arkansas-TEA didance: 12746 e by periods nsas homa G - ARK 7Ad-00:02, 0U 2nd is tead - ARK None, OU by 2 ed for 00:00. OU led for 39:: Chuck Hannah Jerald Gillens-Butle Michael Graham Hunter McIntosh Darius Bury Michael Graham Hunter McIntosh Darius Bury Torrence Watson Kris Wooten RI Noord Ean Daugherty Hunter Woods Team Totals FG % 115 Half: 11-29 3F	M 2. Oklahoma 1st 33 39 01.29. 6. Game was tie 6. G	-None.	66         88           Elon         RV/RV A           x 21, 2021         3-Ptr           A         FG-FGA           0-1         0-0           1-3         -4           0-0         1-3           4         FG-FGA           1-4         0-0           1-4         -0.5           1-3         -30           4-15         26           5-9         55	FT-FTA           0-0           1-4           0-0           1-4           0-0           2-2           2-2           2-2           2-2           0-0           0-0           0-0           0-0           0-1           0-0           0-1           0-0           0-1           0-0           0-1           0-2           0-0           0-1           0-2           0-3           5-9           .3%           Ga           .7%           Ga	ARR OU Off Del 1 2 0 4 0 Cff Del 1 2 0 4 0 Cff Del 1 2 0 4 0 0 0 1 0 0 0 0 1 0 0 0 0 1 0 0 0 0 1 0 0 0 0 1 0 0 0 0 1 0 0 0 1 0 0 0 1 0 0 0 1 0 0 0 1 0 0 0 1 0 0 0 1 0 0 0 1 0 0 0 1 0 0 0 0 1 0 0 0 0 1 0 0 0 0 1 0 0 0 0 1 0 0 0 0 1 0 0 0 0 1 0 0 0 0 1 0 0 0 0 1 0 0 0 0 1 0 0 0 0	26     2       88     4       rena        f     Tott       2     3       4     6       0     0       0     0       0     0       0     0       1     1       9     27       9     3       4     7       1     1       9     5	Paint 22 24 Scc Le: 9 3 3 ► Faye 7 3 3 3 3 3 0 0 0 0 2 0 0 1 1 5 5.6% 0.8%	T/O 24 24 3000 core tied 55 81 55 81 55 81 55 81 5 5 12 12 0 0 5 5 5 0 0 3 0 0 5 5	Ch 0 timet weed - 0 timet 1 1 0 0 0 0 0 0 0 0 0 0 0 0 0	ance 2 4 s. times. Bl Ark. 0 1 1 3 1 0 0 2 1 0 0 0 1 1 1	Bread 6 12 12 12 12 12 12 12 12 12 12 12 12 12	kt         Bench           14         14           14         14           14         14           14         14           15         12           16         12           17         12           18         12           19         12           10         12           10         12           11         12           12         12           10         12           11         12           12         12           13         12           14         12           15         12           16         2000           12         12           14         12
Fechi Atten Arta Okla Last Fi Large: ARK le Elor ## 01 13 21 00 12 03 04 05 10 11 14 23 25 Arka	nical fouls: Arkansas-TEA didance: 12746 e by periods nsas homa G - ARK Znd-00:02, 0U 2nd is teal- ARK None, OU by 2 ed for 00:00. OU led for 39:: Chuck Hannah Jerald Gillens-Butle Michael Graham Hunter McIntosh Darius Bury Torrence Watson Kris Wooten RU Noord Charlie Mendys Sam Sherry Torrence Watson Kris Wooten RU Noord Zac Ervin Ben Daugherty Hunter Woods Team Totals FG % 1ist Half: 11:29 SFG % 1ist Half: 11:29 SFG % 1ist Half: 11:29 SFG % 1ist Half: 11:29 SFG % 1ist Half: 11:29 SFG % 1ist Half: 10:00	M 2. Oklahoma 1st 33 39 01.29. 6. Game was tie 6. G	Image: None         Image: None           2nd         33         49           for 00:44.         Image: None         Image: None           for 00:44.         Image: None         Image: None           Image: None         Image: None         Image: None           Image: None         Image: None         Image: None           Image: None         Image: None         Image: None           Image: None         Image: None         Image: None           Image: None         Image: None         Image: None           Image: None         Image: None         Image: None           Image: None         Image: None         Image: None           Image: None         Image: None         Image: None           Image: None         Image: None         Image: None           Image: None         Image: None         Image: None           Image: None         Image: None         Image: None         Image: None           Image: None         Image: None         Image: None         Image: None         Image: None           Image: None         Image: None         Image: None         Image: None         Image: None         Image: None           Image: None         Image: None         Image: None         Image: None	66         88           Elon         RV/RV A           3-Ptr	FT-FTA           0-0           1-4           0-0           1-4           0-0           2-2           2-2           2-2           2-2           0-0           0-0           0-0           0-0           0-1           0-0           0-1           0-0           0-1           0-0           0-1           0-2           0-0           0-1           0-2           0-3           5-9           .3%           Ga           .7%           Ga	ARR OU 3 3 3 1 0 0 0 0 0 1 0 0 0 0 0 0 0 0 0 0	26     2       nds     4       rena     4       f     Tot.       2     3       1     1       2     3       4     0       0     0       1     1       0     0       1     1       0     0       1     1       0     0       1     1       0     0       1     1       0     0       1     1       0     0       1     1       0     27       9     3       5     3       3     3	Paint 22 24 Scc Le: 9 3 3 ► Faye 7 3 3 3 3 3 0 0 0 0 2 0 0 1 1 5 5.6% 0.8%	T/O 24 24 3000 core tied 55 81 55 81 55 81 55 81 5 5 12 12 0 0 5 5 5 0 0 3 0 0 5 5	Ch 0 time 1 (1 (1 (1 (1 (1 (1 (1 (1 (1 (1 (1 (1 (1	ance 2 4 55. times.	Bread 6 12 12 12 12 12 12 12 12 12 12 12 12 12	kt         Bench           14         14           14         14           14         14           14         14           15         12           16         12           17         12           18         12           19         12           10         12           10         12           11         12           12         12           10         12           11         12           12         12           13         12           14         12           15         12           16         2000           12         12           14         12
Arka Arka Okla Last Fi Larges ARK le Elor HII 01 12 12 03 04 05 10 11 14 23 25 Arka HII M	nical fouls: Arkansas-TEA dvance: 12746 e by periods nsas homa G - ARK 2nd-00:02, OU 2nd- st lead - ARK None, OU by 2 GENEE 12 EEEEEEE 12 EEEEEEEEEEEEEEEEEEE	M 2. Oklahoma 1st 33 39 01.29. 6. Game was tie 6. Game was tie 37.9% 36.4% 0.0%	-None.           2nd         33         49           dfor 00:44.         55         Dec.           Total         Dec.         Dec.           ff f 1-4         1-6         C           f f 2-7         8         5-12           g 2-7         1-3         O           0         0.4         Q           0         2.4         2.159           22nd half:         22nd half:         22nd half:           Total         FG-FGG,         FG-FG,           f - 7.3-5         7.55         5.51	66         88           Elon         RV/RV A           x         21, 2021           3-Ptr         A           A         FG-FGA           0-1         0-0           1-3         0-0           1-3         0-0           1-4         0-0           1-4         0-0           1-4         5-9           3-Ptr         A           A - FG-FGA         3-Ptr           A - FG-FGA         0-0	FT-FTA           0-0           1-4           0-0           0-1           0-0           0-0           0-1           0-2           2-2           0-0           1-2	ARR OU 3 3 3 3 1 1 0 1 1 2 1 3 3 3 1 0 1 1 3 3 2 0 4 0 1 3 3 2 0 1 3 3 2 0 1 3 3 2 0 1 0 1 3 2 0 1 0 1 3 2 0 1 0 1 0 1 0 1 0 1 0 1 0 1 0 1 0 1 0	226     2       12     2       13     1       1     1       1     1       2     3       1     1       2     3       1     1       1     1       1     1       1     1       1     1       1     1       1     1       1     1       1     1       1     1       1     1       1     1       1     1       1     1       1     1       1     1       1     1       2     3       3     5	Paint 22 24 9 3 Faye PF 2 3 3 Faye 2 3 3 3 0 0 0 2 0 0 1 1 1 5 5.6% 0.8% 5.6%	T/O 24 19 55 8 55 8 55 8 12 14 5 5 5 5 5 5 5 5 5 5 7 7 7	Ch 0 time 0 time 0 time 1 2 3 1 0 0 0 0 0 0 0 0 1 2 2 3 1 2 2 2 2 2 2 2 2 2 2 2 2 2	ance 2 4 55. times.	Brea 6 12 Blk 2 0 0 0 0 0 0 0 0 0 0 0 0 0	sti Mini Sti Mini Sti Mini Sti Mini Sti Mini Sti Mini 1 22 Sti Mini 1 22 3 3 3 3 3 3 3 3 3 3 3 3 3
Тесhi Atten Scori Arka Okla Last Fi Larges Ark le 01 13 21 00 12 03 04 05 10 11 11 12 25 8 Агк 25 8 8 8 8 8 8 8 8 8 8 8 8 9 8 9 8 9 8 9	hicial fouls: Arkansas-TEA dvance: 12746 e by periods nsas homa G - ARK 2nd-00:02, OU 2nd- ti tead - ARK None, OU by 2 GANKE 12 GANKE 12 GANKE 12 For a state of a state of a state of a routine of a state of a state of a routine of a state of a state of a state of a state of a state state of a state of a state of a state of a state of a state state of a state of a state of a state of a state of a state state of a state of a state state of a state of a state of a state of a state of a state of a state state of a state of	M 2. Oklahoma           1st           1st           33           39           01:20.           6 2nd-01:09.           6 2nd-01:09.           6 Come was tile           1000000000000000000000000000000000000	Image: None         Image: None           Image: None	66         88           Elon         RV/RV A	FT-FTA           0-0           1-4           0-0           0-1           0-0           2-2           0-0           2-2           0-0           2-2           0-0           5-9           3.3%         Ga           .6%         Ga           FT-FTA         1-2           0-0         0-0	ARR OU 3 3 3 1 1 0 0 0 0 0 0 0 0 0 0 0 0 0 0 0	C         226         2           28         4         1           renta         1         1           a         6         2           3         6         2           3         4         4           0         0         0           L         1         1           0         0         0           L         1         0           0         0         0           L         1         0           0         0         0           L         1         0           0         0         0           L         1         0           0         0         0           4         2         3           5         3         3           5         3         5           mds         f         Tot           6         Tot         3         5	Paint 22 24 Sccue PF 2 3 3 Faye PF 2 3 3 3 3 0 0 0 2 0 0 1 1 5 5 5.6% PF 1 0	T/O 0 24 24 19 55 81 55 81 55 81 7 7 9 0 5 5 5 5 5 5 5 5 7 7 0 0 7 0 0	Ch 0 time ted - 0 t 0 time ted - 0 t 0 time ted - 0 t 0 time 2 time 0 time 2 time 0 time 1 tittime 1 time 1 tittime 1 time 1 tittime 1 time	TO E 0 0 1 1 1 1 1 0 0 0 0 1 1 1 1 1 1 0 0 0 0 0 1 1 1 1 1 1 1 1 0 0 0 0 0 1 1 1 1 1 1 1 1 0 0 0 0 1	Bread 6 12 Blk 2 0 0 0 0 0 0 0 0 0 0 0 0 0 0 0 0 0 0	kt         Bench           14         14           14         14           14         14           11         12           12         3           0         12           0         12           0         12           0         12           0         12           0         12           0         12           0         12           0         12           0         12           1         12           2         14
Тесhi Atten Artka Okla Last Fr Larges Arka 01 13 21 03 04 05 10 11 12 23 03 4 4 4 8 4 8 4 8 4 8 4 8 4 8 4 8 4 8 4	hical fouls: Arkansas-TEA didance: 12746 e by periods nsas homa G ARK And-00-2, 00 2nd tel dro 70000. 00 lied for 39:3 EGANE 12 GANE 12 GANE 12 GANE 12 Chuck Hannah Jerald Gillens-Butle Michael Graham Hunter McIntosh Darius Burford Charlie Mendys Sam Sherry Torrence Watson Kris Wooten RU Noord Zac Ervin Ben Daugherty Hunter Woods Team Trotals FG% 1st Half: 11-29 3/FG% 1st Half: 11-29 3/FG% 1st Half: 11-29 3/FG% 1st Half: 10-0 ansas 81 • 10-2 Player Trey Wade Connor Vanover JD Notae	M 2. Oklahoma 1st 33 39 01:29 5:26 5:26 1:26 5:26 1:27 1	None.           2nd         33         49           33         49         49         49           affor 00:44.         55         50         60           affor 00:44.         55         50         60         60           affor 00:44.         55         50         60	66         88           Elon         RV/RV A           x         21, 2021           3-Ptr A         FG-FGA           0-1         0-0           1-3         2-4           0-0         1-5           1-3         0-0           1-4         0-0           1-4         -5           5-9         55           3-Ptr A         FG-FGA           A         FG-FGA           0-0         0-0           1-4         0-0           0-1         8-26           10-30         33           4-15         25           3-Ptr A         FG-FGA           0-0         0-0           3-9         74	FT-FTA           0-0           1-4           0-0           1-4           0-0           0-0           0-1           2-2           2-2           2-2           0-0           0-0           0-0           0-0           0-0           0-0           0-0           0-0           5-9           3%           63           65%           63           FT-FTA           1-2           0-0           2-2	ARR OU 3 3 3 1 1 2 0 1 1 2 1 2 1 2 1 2 1 2 1 2 1 2 1	$\frac{226}{100} = $	Paint 22 22 24 Scc Lei 9 3 Faye PF 2 3 3 3 3 3 3 0 0 0 2 2 3 3 3 3 0 0 0 0	T/O 24 19 55 8 8 9 55 8 9 12 14 5 5 5 5 5 5 5 7 7 7 0 15	Ch 0 time eed - 0 to 1 1 2 0 0 0 0 0 0 0 0 0 0 0 0 0	ance 2 4 ss. stimes.	Bread 6 12 12 12 12 0 0 0 0 0 0 0 0 0 0 0 0 0 0	k.         Bench 14 14           Stl         Mili 1           Stl         Mili 1           1         2           0         12           1         2           0         1           1         2           0         2           0         1           1         2           0         1           1         2           0         2           0         2           0         2           0         2           0         2           1         2           1         2           1         2           1         2           1         3
Тесhi Atten Arka Okla Okla Last F- Larges Ark le 01 13 21 00 12 21 00 12 21 00 01 11 13 22 03 04 05 10 11 14 23 25 Ин Ин Ин Ин Ин Ин Ин Ин Ин Ин Ин Ин Ин	hicial fouls: Arkansas-TEA dvance: 12746 e by periods nsas homa G - ARK 2nd-00:02, OU 2nd- st lead - ARK None, OU by 2 GANKE 12 G	M 2. Oklahoma           1st           33           39           01.29.           6.6 Game was tile           5.06 Output           37.9%           36.4%           0.0%	-None.	66         88           Elon         RV/RV A           3-Ptr         A           4         FG-FGA           0-1         0-1           0-24         0-1           0-1         0-1           0-1         0-1           1-3         2.4           0-0         1-3           1-3         0.4           0-1         -3           1-4         0-0           1-4         -0.5           1-5         9           3-Ptr         A           FG-FGA         0-0           3-9         1-4	FT-FTA           0-0           1-4           0-0           2-2           0-0           2-2           0-0           2-2           0-0           5-9           33%           6a           7.7%           6a           .6%           6a           FT-FTA           1-2           0-0           2-2           0-0           0-0           0-0           5-9           3.3%           6a           .6%           6a           .6%           1-2           0-0           2-2           1-2           1-2           1-2           1-2           1-2           1-2           1-2           1-2           1-2           1-2           1-2           1-2           1-2	ARR OU 3 3 3 1 1 0 0 0 0 0 0 0 0 0 0 0 0 0 0 0	C         26         2           R         4         1           rena         2         3           f         Tott         3           a         4         2           b         0         0           c         3         4           b         0         0           c         1         1           c         3         4           d         0         0           c         1         1           c         7         2           d         7         5           s         5         3           f         Tott         3           f         7         2           c         2         2	Paint 22 224 Scc Les PF 2 3 <b>Faye</b> PF 2 3 3 3 3 0 0 0 2 0 1 1 5 5.6% PF 1 0 0 4 0 0	T/O 0 24 19 55 8 8 9 55 5 5 5 5 5 5 5 5 5 5 5 5 5	Ch 0 time ted - 0 t 0 0 1 2 3 1 0 0 0 0 0 0 0 0 0 0 0 0 0	ance 2 4 ss. times. Bl Ark. 0 1 1 1 3 1 0 0 0 1 1 1 1 1 1 1 0 0 0 1 1 1 1	Bread 6 12 12 8 8 8 8 8 8 8 8 8 8 8 8 8 8 8 8 8	kt         Bench           14         14           14         14           11         12           11         12           11         12           0         22           0         12           0         12           0         12           0         12           0         12           0         12           1         12           1         12           1         12
Гесни Аtten Scor Arka Oklai Last F. Large: ARK le	hical fouls: Arkansas-TEA didance: 12746 e by periods nsas homa G ARK 2nd-00:02, 0U 2nd stead-ARK None, OU by 2 ed for 00:00. OU led for 39:: Comparing the stead ark None, OU by 2 ed for 00:00. OU led for 39:: Comparing the stead ark None, OU by 2 ed for 00:00. OU led for 39:: Comparing the stead ark None, OU by 2 ed for 00:00. OU led for 39:: Comparing the stead ark None, OU by 2 ed for 00:00. OU led for 39:: Comparing the stead ark None, OU by 2 ed for 00:00. OU led for 39:: Comparing the stead ark None, OU by 2 Chuck Hannah Jerald Gillens-Butle Ord Chark Hannah Jerald Gillens-Butle Comansas 81 • 10-2 Player Trey Wade Connor Vanover JD Notae Chris Lykes Jaxson Robinson	M 2. Oklahoma           1st           33           39           01.29.           6.6 Game was tile           5.06 Output           37.9%           36.4%           0.0%	-None.	66         88           Elon         RV/RV A	FT-FTA           0-0           1-4           0-0           1-4           0-0           0-1           0-0           0-1           0-0           0-1           0-0           0-1           0-0           0-1           0-0           0-0           0-0           0-0           5-9           3%           6%           63           6%           63           65%           63           64           1-2           0-0           2-2           2-2           1-2           0-0           2-2           12-12           3-3	ARR OU 3 3 31ton Ar 7 7 7 7 7 7 7 7 7 7 7 7 7 7 7 7 7 7 7	$\begin{array}{c ccccccccccccccccccccccccccccccccccc$	Paint 22 22 24 Sccience 3 3 5 7 7 8 9 3 3 7 7 8 7 8 7 8 7 8 7 8 7 8 7 8 7 8 7	T/O 0 24 19 55 81 55 81 55 81 55 12 12 0 0 5 5 5 5 5 5 5 7 7 7 7 0 15 21 14	Ch 0 time ed - 0 time A 0 1 2 3 1 0 0 0 0 0 0 0 0 0 0 1 2 0 0 1 1 0 0 1 1 0 0 0 0 0 0 0 0 0 0 0 0 0	Ark. TO E 0 1 1 1 1 0 0 0 1 1 1 1 0 0 0 1 1 1 1 0 0 0 1 1 1 1 0 0 1 1 1 0 0 1 1 1 0 0 1 1 1 1 0 0 1 1 1 1 0 0 0 1 1 1 1 1 1 1 1 1 1 1 1 1	Blk 2 0 0 0 0 0 0 0 0 0 0 0 0 0	k         Bench 14 14           Stl         Min           0         15           1         12           0         25           0         12           0         22           0         12           1         12           0         22           0         12           1         22           0         12           1         22           0         12           1         22           0         12           1         22           0         13           1         22           0         12           1         22           0         13           1         22           0         22
Techn Atten Scor Arka Okla Last Fr Larges ARK le 01 13 21 00 11 12 00 03 04 12 12 03 04 12 12 03 04 11 11 14 05 10 11 11 11	hicial fouls: Arkansas-TEA dvance: 12746 e by periods nsas homa G - ARK 2nd-00:02, OU 2nd- st lead - ARK None, OU by 2 GANKE 12 G	M 2. Oklahoma           1st           33           39           01.29.           6.6 Game was tile           5.06 Output           37.9%           36.4%           0.0%	-None.	66         88           Elon         RV/RV A           3-Ptr         A           4         FG-FGA           0-1         0-1           0-24         0-1           0-1         0-1           0-1         0-1           1-3         2.4           0-0         1-3           1-3         0.4           0-1         -3           1-4         0-0           1-4         -0.5           1-5         9           3-Ptr         A           FG-FGA         0-0           3-9         1-4	FT-FTA           0-0           1-4           0-0           2-2           0-0           2-2           0-0           2-2           0-0           5-9           33%           6a           7.7%           6a           .6%           6a           FT-FTA           1-2           0-0           2-2           0-0           0-0           0-0           5-9           3.3%           6a           .6%           6a           .6%           1-2           0-0           2-2           1-2           1-2           1-2           1-2           1-2           1-2           1-2           1-2           1-2           1-2           1-2           1-2           1-2	ARR OU 3 3 3 1 1 0 0 0 0 0 0 0 0 0 0 0 0 0 0 0	$\begin{array}{c c} c \\ c \\ c \\ c \\ c \\ c \\ c \\ c \\ c \\ c$	Paint 22 224 Scc Les PF 2 3 <b>Faye</b> PF 2 3 3 3 3 0 0 0 2 0 1 1 5 5.6% PF 1 0 0 4 0 0	T/O 0 24 19 55 8 8 9 55 5 5 5 5 5 5 5 5 5 5 5 5 5	Ch 0 time ted - 0 t 0 0 1 2 3 1 0 0 0 0 0 0 0 0 0 0 0 0 0	ance 2 4 ss. times. Bl Ark. 0 1 1 1 3 1 0 0 0 1 1 1 1 1 1 1 0 0 0 1 1 1 1	Bread 6 12 12 8 8 8 8 8 8 8 8 8 8 8 8 8 8 8 8 8	kt         Bench           14         14           14         14           11         12           11         12           11         12           0         22           0         12           0         12           0         12           0         12           0         12           0         12           1         12           1         12           1         12
Тесни Atten Atten Arka Okla Last F: Larges ARK le Elor 11 12 12 10 00 12 10 00 11 11 12 25 Агка 23 01 11 14 00 23 01 11 14 00 20 04	hical fouls: Arkansas-TEA didance: 12746 e by periods nsas homa G. ARK None, OU by2 d for 0000. OU led for 39: Chuck Hannah Jerald Gillens-Butle Uichael Graham Hunter McInab Jerald Gillens-Butle Michael Graham Hunter McInab Jerald Gillens-Butle Michael Graham Hunter McInab Jerald Gillens-Butle Michael Graham Hunter McInab Jerald Gillens-Butle Michael Graham Hunter Woods Team Torrence Watson Kris Wooten RI Noord Zac Ervin Ben Daugherty Hunter Woods Team Totals FG% 1st Half: 11-29 JRG% 1st Hal	M 2. Oklahoma           1st           33           39           01.29.           6.6 Game was tile           5.06 Output           37.9%           36.4%           0.0%	Image: None         Image: None           2nd         33         34           49         33         49           dfor 00:44.         Image: None         Image: None           Total         Dec.         Image: None           Image: None         Image: None         Image: None           Image: None         Image: None         Image: None           Image: None         Image: None         Image: None           Image: None         Image: None         Image: None           Image: None         Image: None         Image: None           Image: None         Image: None         Image: None           Image: None         Image: None         Image: None           Image: None         Image: None         Image: None           Image: None         Image: None         Image: None           Image: None         Image: None         Image: None           Image: None         Image: None         Image: None         Image: None           Image: None         Image: None         Image: None         Image: None         Image: None           Image: None         Image: None         Image: None         Image: None         Image: None         Image: None         Image: None           Image:	66         88           Elon         RV/RV A           x         21, 2021           3-Ptr         A           A         FG-FGA           0-1         0-1           0-2         1-3           0-0         0-0           1-3         0-0           1-4         0-0           1-4         5-9           3-Ptr         A           FG-FGA         0-0           1-4         0-0           0-0         1-4           1-4         0-0           1-4         0-0           1-4         0-0           1-4         0-0           1-4         0-0           1-4         0-0           1-4         0-0           1-4         0-0           1-4         0-0           1-4         0-0           1-4         0-0           1-4         0-0           1-4         0-0           1-4         0-0           1-4         0-0           1-2         0-0	FT-FTA           0-0           1-4           0-0           1-4           0-0           2-2           0-0           0-1           0-2           2-2           0-0           0-0           0-0           0-0           0-0           0-0           0-0           5-9           .3%           Ga           FT-FTA           1-2           0-0           2-2           12-12           3-3           0-0           0-0           0-0           1-2	ARR OU Off Del- 1 2 0 4 1 3 3 2 0 4 1 3 3 2 0 4 0 1 3 3 2 0 4 0 1 3 3 2 0 4 0 1 0 1 0 1 0 1 0 1 0 1 0 1 0 1 0 1 0 1	$\begin{array}{c ccccccccccccccccccccccccccccccccccc$	Paint 22 24 Scc Lei 9 3 3 Faye 9 3 3 Faye 2 3 3 3 3 3 3 3 3 3 3 3 0 0 0 2 0 1 1 5 5 .6% PF 1 0 4 0 0 1 1 2 3 3 1 9 3 1 9 3 9 3 9 3 9 3 9 3 9 3 9 3	T/O 0 24 19 ore tied - ad chang 55 8 8 9 55 5 5 5 5 5 5 5 5 5 5 5 5 5 5	Ch 0 time eed - 0 time eed - 0 time A 0 1 2 0 0 0 0 0 0 0 0 0 0 0 0 1 2 1 0 0 0 0 1 1 1 6 6	Ark. TO E 0 0 1 1 1 1 0 0 0 0 1 1 1 1 1 1 1 1 1 1 1 1 1	Bread 6 12 Blk 2 0 0 0 0 0 0 0 0 0 0 0 0 0	k         Bench           14         14           14         14           14         14           15         1           1         1           1         1           1         1           1         1           2         0           2         0           0         1           0         2           0         1           0         2           0         1           1         1           2         0           3         3           51         1           1         1           2         1           1         1           2         2           1         1           2         2           1         2           1         2           1         3
Тесhn Atten Atten Arka Okla Last Fl ARK le C Elor ## 01 13 21 00 01 11 13 22 00 04 05 10 05 10 05 10 05 11 11 14 00 23 00 11 11 14 00 00 23 00 11 11 14 00 00 05	incial fouls: Arkansas-TEA dvance: 12746 e by periods nsas homa G - ARK 2nd-00:02, OU 2nd- ti tead - ARK None, OU by 2 GANKE 12 G	M 2. Oklahoma           1st           33           39           01.29.           6.6 Game was tile           5.06 Output           37.9%           36.4%           0.0%	Image: None         Image: None           Image: None	66         88           Elon         RV/RV A           21, 2021         3-Ptr           A         FG-FGA           1-2         0-1           0-0         1-3           2-4         0-0           1-3         2-4           0-0         1-3           2-4         0-0           1-3         2-4           0-0         1-3           2-4         0-0           1-3         2-4           0-0         1-3           2-4         0-0           1-4         0-0           1-4         5-9           3-Ptr         A           FG-FGA         0-0           3-9         1-4           3-6         0-0           0-12         0-0	FT-FTA           0-0           1-4           0-0           0-1           0-0           2-2           0-0           2-2           0-0           5-9           3.3%           6           7.7%           6-3           .6%           1-2           0-0           2-2           1-1           2-3-3           3-0           0-0           0-0           2-2           1-12           0-0           2-2           12-12           3-3           0-0           0-0           0-0           0-0           0-0           0-0           0-0           0-0	ARR OU OU OUT DEC OUT	$\begin{array}{c ccccccccccccccccccccccccccccccccccc$	Paint 22 224 Scc Le: 9 3 Faye PF 2 3 3 3 3 3 3 3 3 3 0 0 0 2 2 0 1 1 5 5.6% PF 1 0 0 4 0 0 1 1 2 3 3 1 5.6%	T/O         24           19         9           ore tied - ad change         55           81         14           5         3           14         5           12         0           0         0           5         5           55         5           7         0           0         5           55         21           14         2           3         1           0         0	Ch 0 time 0	ance 2 4 ss. times.	Bik Bik 2 0 0 0 0 0 0 0 0 0 0 0 0 0	sk         Bench           14         14           14         14           14         14           16         12           1         12           0         12           0         21           1         22           0         12           0         12           0         12           0         12           0         12           0         12           0         12           0         12           0         24           0         24           0         24           0         24           0         24           0         3
Techni           Atten           Scorr           Arka           Okla           Last Flag           Belor           ##           01           13           21           03           04           03           04           23           25           ##           03           23           23           23           23           01           11           40           03           03           04           05           10	hical fouls: Arkansas-TEA didance: 12746 e by periods nsas homa G ARK And-00-02, 00 2nd tel dr 00:00. 00 led for 39:3 EGANE 12 GEANE 12 EG	M 2. Oklahoma           1st           33           39           01.29.           6.6 Game was tile           5.06 Output           37.9%           36.4%           0.0%	-None.	66         88           Elon         Rv/Rv A           a         FG-FGA           - 1-2         0-1           0-0         1-2           - 7-2         0-1           0-0         0-0           1-3         2-4           2-4         0-0           1-3	FT-FTA           0-0           1-4           0-0           1-4           0-0           0-0           0-1           2-2           2-2           0-0           0-0           0-0           0-0           0-0           0-0           0-0           0-0           0-0           0-0           0-0           1-2           0-0           0-0           1-2           0-0           1-1	ARR OU OU CIT Dela CIT DE CI	$\begin{array}{c ccccccccccccccccccccccccccccccccccc$	Paint 22 224 Scc_Let 9 3 5 Fayce PF 2 3 3 3 3 3 0 0 0 2 0 0 0 2 0 0 0 2 0 0 0 2 2 3 5 5 5 5 5 5 5 5 5 5 5 5 5 5 5 5 5	T/O 0 24 19 ore tied - ad chang 55 8 15 55 12 12 0 0 5 5 5 5 5 5 7 7 0 5 5 5 5 7 7 0 5 5 5 7 7 0 15 12 14 14 12 0 0 3 0 0 3 3 0 0 3 13 14 19	Ch 0 time ed - 0 time A 0 1 1 2 0 0 0 0 0 0 0 0 0 0 0 1 1 1 6 0 1 1	ance 2 4 ss. times. <b>B1</b> Ark. 0 1 1 1 1 0 0 0 1 1 1 1 0 0 0 1 1 1 1	Blk 2 0 0 0 0 0 0 0 0 0 0 0 0 0	k.         Bench 14 14           Stl         Mini 0           1         21           1         22           0         25           0         3           3         3           0         22           0         22           0         22           0         22           0         22           0         23           1         22           0         23           1         22           0         3           1         22           0         33           1         22           0         33           1         21           1         21           0         33           1         21           1         21           1         21           1         21           1         21           1         21           1         21           1         21           1         21
Тесhn Atten Atten Arka Okla Last Fl ARK le C Elor ## 01 13 21 00 01 11 13 22 00 04 05 10 05 10 05 10 05 11 11 14 00 23 00 11 11 14 00 00 23 00 11 11 14 00 00 05	incial fouls: Arkansas-TEA dvance: 12746 e by periods nsas homa G - ARK 2nd-00:02, OU 2nd- ti tead - ARK None, OU by 2 GANKE 12 G	M 2. Oklahoma           1st           33           39           01.29.           6.6 Game was tile           5.06 Oct.           6.6 Game vas tile           37.9%           36.4%           0.0%	Image: None         Image: None           Image: None	66         88           Elon         RV/RV A           21, 2021         3-Ptr           A         FG-FGA           1-2         0-1           0-0         1-3           2-4         0-0           1-3         2-4           0-0         1-3           2-4         0-0           1-3         2-4           0-0         1-3           2-4         0-0           1-3         2-4           0-0         1-3           2-4         0-0           1-4         0-0           1-4         5-9           3-Ptr         A           FG-FGA         0-0           3-9         1-4           3-6         0-0           0-12         0-0	FT-FTA           0-0           1-4           0-0           0-1           0-0           2-2           0-0           2-2           0-0           5-9           3.3%           6           7.7%           6-3           .6%           1-2           0-0           2-2           1-1           2-3-3           3-0           0-0           0-0           2-2           1-12           0-0           2-2           12-12           3-3           0-0           0-0           0-0           0-0           0-0           0-0           0-0           0-0	ARR OU OU OUT DEC OUT	$\begin{array}{c ccccccccccccccccccccccccccccccccccc$	Paint 22 224 Scc Le: 9 3 Faye PF 2 3 3 3 3 3 3 3 3 3 0 0 0 2 2 0 1 1 5 5.6% PF 1 0 0 4 0 0 1 1 2 3 3 1 5.6%	T/O         24           19         9           ore tied - ad change         55           81         14           5         3           14         5           12         0           0         0           5         5           55         5           7         0           0         5           55         21           14         2           3         1           0         0	Ch 0 time 0	ance 2 4 ss. times.	Bik Bik 2 0 0 0 0 0 0 0 0 0 0 0 0 0	sk         Bench           14         14           14         14           14         14           16         12           1         12           0         12           0         21           1         22           0         12           0         12           0         12           0         12           0         12           0         12           0         12           0         12           0         24           0         24           0         24           0         24           0         24           0         3

0 0 0 0 3 41 16 Lawson Blake Team Totals 
 0-1
 0-1
 0-0
 0
 0

 0-0
 0-0
 0-0
 0
 0

 22-48
 8-22
 29-35
 10
 31
 45 0 0 0 0 0 0 81 14 13 10 5 200 
 FG % 1st Half:
 12-21
 57.1%
 2nd half:
 10-27
 37.0%

 3FG % 1st Half:
 6-10
 60.0%
 2nd half:
 2-12
 16.7%

 FT % 1st Half:
 8-9
 88.9%
 2nd half:
 21-26
 80.8%
 Game: 22-48 Game: 8-22 Game: 29-35 45.8% 36.4% 82.9% Officials: Hunter Allen, Josue Nieves, Anthony Jordan Technical fouls: Elon-None. Arkansas-None. Attendance: 19200

Score by periods	1st	2nd	Total
Elon	26	29	55
Arkansas	38	43	81

Last FG - ELON 2nd-03:29, ARK 2nd-01:44. Largest lead - ELON by 5 1st-06:11, ARK by 30 2nd-07:08. ELON led for 04:08. ARK led for 31:59. Game was tied for 03:53.

In Paint 22 26 
 Off
 2nd
 Fast

 T/O
 Chance
 Break

 14
 6
 1

 19
 13
 19
 Points ELON ARK Bench 18 24 Score tied - 5 times. Lead changed - 6 times.

1

Deadball Rebounds 3



#### **68** --/RV ARKANSAS Mississippi State <sup>68</sup> 81 31 37 (BIATO) 33 48 Dec. 29, 2021 • Starkville, Miss. • Humphrey Colisuem

Arkansas 68 • 10-3,0-1 SEC

		•													
			Total	3-Ptr		Re	boun	ds							
##	Player		FG-FGA	FG-FGA	FT-FTA	Off	Def	Tot	PF	TP	Α	TO	Blk	Stl	Min
03	Trey Wade	f	1-2	1-1	0-0	0	0	0	2	3	1	1	0	0	22
10	Jaylin Williams	f	4-10	0-3	1-2	2	5	7	2	9	6	2	3	0	36
04	Davonte Davis	g	7-12	1-4	0-1	0	5	5	4	15	4	2	0	2	26
11	Chris Lykes	g	3-9	1-4	3-3	0	0	0	2	10	2	4	0	1	24
14	Jaxson Robinson	g	2-7	2-7	0-0	1	6	7	3	6	1	2	0	0	31
00	Stanley Umude		7-12	2-4	3-4	1	2	3	3	19	0	1	1	2	26
02	Khalen Robinson		0-3	0-3	0-0	1	0	1	2	0	1	1	0	0	11
05	Au'Diese Toney		1-3	1-1	3-4	1	0	1	2	6	0	2	0	0	18
23	Connor Vanover		0-1	0-0	0-0	1	0	1	0	0	0	1	0	0	6
	Team					4	2	6				1			
	Totals		25-59	8-27	10-14	11	20	31	20	68	15	17	4	5	200
	FG % 1st Half: 11-28 3FG % 1st Half: 5-13 FT % 1st Half: 4-5	38.5% 2	nd half: 3	-14 21	.4% Ga	me:	25-59 8-27 10-14	2	12.4% 19.6% 71.4%						Deadball Rebounds 3

#### Mississippi State 81 • 10-3.1-0 SEC

			Total	3-Ptr		Re	bound	ds							
##	Player		FG-FGA	FG-FGA	FT-FTA	Off	Def	Tot	PF	TP	А	то	Blk	Stl	Min
10	Garrison Brooks	f	0-6	0-2	2-2	3	7	10	1	2	1	0	0	1	28
13	D.J. Jeffries	f	4-12	1-5	1-3	0	3	3	1	10	2	0	1	0	29
35	Tolu Smith	f	5-8	0-0	8-10	4	2	6	1	18	0	2	0	5	26
01	Iverson Molinar	g	5-10	0-2	6-8	1	3	4	3	16	5	4	1	0	33
03	Shakeel Moore	g	5-8	3-4	2-2	0	2	2	3	15	5	2	0	4	34
00	Rocket Watts		3-4	0-1	1-1	0	0	0	1	7	0	0	0	0	8
02	Javian Davis		2-5	0-0	2-2	5	3	8	1	6	0	1	0	0	14
04	Cameron Matthews		0-0	0-0	0-0	0	1	1	1	0	1	0	0	0	12
05	Cam Carter		0-3	0-2	0-0	0	1	1	0	0	1	1	0	1	5
11	Andersson Garcia		3-3	1-1	0-0	1	0	1	0	7	0	1	1	1	11
_	Team					1	2	3				1			
	Totals		27-59	5-17	22-28	15	24	39	12	81	15	12	3	12	200
	FG % 1st Half: 12-29 41.4	% 2r	nd half: 15	-30 50.	.0% Ga	me:	27-59	4	5.8%						Deadball
	3FG % 1st Half: 2-9 22.2					me:	5-17		9.4%					F	tebounds
	FT % 1st Half: 7-9 77.8	% 2r	nd half: 15	-19 78.	.9% Ga	me:	22-28	7	8.6%						3

Officials: Rob Rorke, Tony Greene, Doug Shows Technical fouls: Arkansas-None. Mississippi State-None. Attendance: 6629

re by periods	1st	2nd	Total		In	Off	2nd	E
nsas	31	37	68	Points	Paint	T/0	Chance	Brea
ippi State	33	48	81	ARK MSU	28 32	12 25	6 14	9 13

Score tied - 7 times. Lead changed - 6 times.

Last FG - ARK 2nd-00:18, MSU 2nd-03:14. Largest lead - ARK by 5 1st-12:12, MSU by 16 2nd-04:57. ARK led for 05:52. MSU led for 28:15. Game was tied for 05:53.

	GAME 15		81	/RV AR Texas A	KANSAS Sm		35 37		<mark>6</mark> 19		81 86	86	5	Ā	М
	AL BURNE	V	Jan. 8,	2022 •	Bryan-Co	llege	Sta	tion	Теха	s•R	leed	Arer	ıa	7	
Arl	ansas 81 • 10-5,0-3	SEC													
			Total	3-Ptr		Re	boun	ds							
nn	Player		FG-FGA	FG-FGA	FT-FTA	Off	Def	Tot	PF	TP	Α	то	Blk	Stl	Min
10	Jaylin Williams	f	5-8	0-1	0-0	1	10	11	2	10	2	4	2	1	30
00	Stanley Umude	g	4-8	1-3	1-2	1	2	3	5	10	1	1	1	0	23
01	JD Notae	g	11-23	5-8	4-7	2	3	5	2	31	3	5	0	2	38
05	Au'Diese Toney	g	4-11	0-0	1-2	4	2	6	4	9	0	1	0	0	29
14	Jaxson Robinson	g	0-2	0-1	0-0	1	0	1	0	0	0	1	1	0	9
02	Khalen Robinson		0-0	0-0	0-0	0	0	0	1	0	0	0	0	0	1
03	Trey Wade		0-0	0-0	0-0	1	0	1	0	0	0	1	0	0	4
04	Davonte Davis		2-10	0-4	9-10	4	3	7	3	13	7	4	0	1	37
11	Chris Lykes		0-3	0-2	1-2	0	0	0	2	1	2	1	0	0	10
20	Kamani Johnson		1-1	0-0	5-6	4	4	8	4	7	1	0	1	1	19
	Team					2	2	4							
	Totals		27-66	6-19	21-29	20	26	46	23	81	16	18	5	5	200
	FG % 1st Half: 14-33 3FG % 1st Half: 3-12 FT % 1st Half: 4-8	25.0% 2	nd half:	3-7 42	9% Ga	me:	27-66 6-19 21-29	3	0.9% 1.6% 2.4%						Deadball ebound 0

#### Texas A&M 86 • 13-2,2-0 SEC

			Total	3-Ptr		Re	boun	ds							
**	Player		FG-FGA	FG-FGA	FT-FTA	Off	Def	Tot	PF	TP	Α	то	Blk	Stl	Min
10	Ethan Henderson		f 2-4	0-0	0-0	1	1	2	5	4	0	0	1	0	17
15	Henry Coleman III		f 5-6	0-0	4-6	2	7	9	2	14	1	1	1	1	26
01	Marcus Williams		g 2-11	1-5	4-6	0	3	3	4	9	3	4	1	2	32
20	Andre Gordon		5-5	2-2	1-2	0	1	1	2	13	4	2	2	1	31
23	Tyrece Radford		g 5-7	2-4	0-1	1	4	5	5	12	2	3	1	1	32
00	Aaron Cash		0-0	0-0	0-0	0	0	0	3	0	0	0	0	0	3
03	Quenton Jackson		6-10	1-4	3-4	1	4	5	4	16	3	2	0	2	23
04	Wade Taylor IV		4-10	2-4	1-4	0	3	3	1	11	2	0	1	3	19
05	Hassan Diarra		1-1	0-0	2-2	0	0	0	1	4	0	1	0	0	4
31	Javonte Brown		1-1	0-0	1-5	0	3	3	1	3	1	0	1	0	10
35	Manny Obaseki		0-0	0-0	0-0	0	0	0	0	0	0	0	1	0	3
	Team					1	0	1							
	Totals		31-55	8-19	16-30	6	26	32	28	86	16	13	9	10	200
	FG % 1st Half: 14-27	51.9%	2nd half: 1	7-28 60	.7% Ga	me:	31-55	5	6.4%						Deadball
	3FG % 1st Half: 3-9	33.3%	2nd half:	5-10 50	.0% Ga	me:	8-19	4	2.1%					F	Rebound
	FT % 1st Half: 6-14	42.9%	2nd half: 1	0-16 62	.5% Ga	me:	16-30	5	3.3%						6,1

Technical fouls: Arkansas-None. Texas A&M-None.

Attendance: 7967

ore by periods	1st	2nd	Total		In	Off	2nd	Fast	
Arkansas	35	46	81	Points	Paint	T/O	Chance	Break	B
Texas A&M	37	49	86	ARK TA&M	32 34	17 28	19	5 15	

Last FG - ARK 2nd-01:08, TA&M 2nd-00:34. Largest lead - ARK by 11 1st-13:33, TA&M by 17 2nd-11:01. ARK led for 13:23. TA&M led for 25:35. Game was tied for 01:02.



#### Vanderbilt 75 • 9-4,1-0 SEC

			Total 3-Ptr Rebounds												
##	Player		FG-FGA	FG-FGA	FT-FTA	Off	Def	Tot	PF	TP	Α	TO	Blk	Stl	Min
10	Myles Stute	f	3-9	2-8	0-0	2	4	6	4	8	0	1	1	1	31
42	Quentin Millora-Brow	f	0-0	0-0	0-0	1	5	6	2	0	1	0	0	2	25
02	Scotty Pippen Jr.	g	6-11	1-2	9-12	1	2	3	5	22	3	7	0	0	34
03	Rodney Chatman	g	3-5	2-3	3-4	1	2	3	4	11	2	2	0	2	25
04	Jordan Wright	g	3-11	0-3	6-6	2	4	6	5	12	4	3	0	2	28
00	Tyrin Lawrence		2-5	0-1	1-4	0	5	5	2	5	2	0	0	0	15
12	Trey Thomas		5-9	5-7	0-0	0	1	1	2	15	1	2	0	0	25
15	Terren Frank		1-2	0-1	0-0	0	2	2	2	2	0	2	0	0	17
	Team					1	2	3							
	Totals		23-52	10-25	19-26	8	27	35	26	75	13	17	1	7	200
	FG % 1st Half: 12-27 44.4%	2	nd half: 11	-25 44.	.0% Ga	me:	23-52	4	4.2%						Deadball
	3FG % 1st Half: 5-12 41.7%	21	nd half: 5	-13 38.	5% Ga	me:	10-25	4	0.0%					F	tebounds
	FT % 1st Half: 6-8 75.0%	2	nd half: 13	I-18 72.	2% Ga	me:	19-26	7	3.1%						5,1
Ark	ansas 74 • 10-4,0-2 SEC														
			Total	3-Ptr		Re	bound	ds							

##	Player		FG-FGA	FG-FGA	FT-FTA	Off	Def	Tot	PF	ΤР	А	TO	Blk	Stl	Min
10	Jaylin Williams	f	1-2	0-0	4-7	2	8	10	3	6	2	2	1	2	31
00	Stanley Umude	g	11-20	3-7	3-4	2	1	3	4	28	0	4	0	2	34
01	JD Notae	g	6-17	1-7	3-6	0	2	2	3	16	5	2	1	5	37
04	Davonte Davis	g	0-0	0-0	0-0	0	0	0	2	0	0	3	0	0	8
14	Jaxson Robinson	g	1-5	1-5	0-0	0	3	3	3	3	3	1	1	0	31
03	Trey Wade		0-0	0-0	0-0	0	2	2	0	0	0	0	0	0	5
05	Au'Diese Toney		6-7	1-2	7-9	1	2	3	2	20	3	1	1	1	36
11	Chris Lykes		0-3	0-1	1-2	2	1	3	2	1	1	1	0	1	11
20	Kamani Johnson		0-0	0-0	0-0	0	1	1	1	0	0	0	0	0	7
23	Connor Vanover		0-0	0-0	0-0	0	0	0	0	0	0	0	0	0	0+
_	Team					1	0	1							
	Totals		25-54	6-22	18-28	8	20	28	20	74	14	14	4	11	200
	FG % 1st Half: 15-24 3FG % 1st Half: 4-10 FT % 1st Half: 6-10	40.0% 2	nd half: 2	-12 16	7% Ga	me:	25-54 6-22 18-28	2	6.3% 7.3% 4.3%						Deadball tebounds 3,3

In Paint 24 30

Points VANDY ARK

 Off
 2nd
 Fast

 T/O
 Chance
 Break

 20
 9
 13

 23
 5
 14

Off 2nd Fast T/O Chance Break 4 6 8 26 18 17

Score tied - 0 times. Lead changed - 0 times.

Bench 2 32

In Paint 22 44

Score tied - 8 times. Lead changed - 16 times.

Bench 22 21

Officials: Owen Shortt, Steven Anderson, Pst Adams Technical fouls: Vanderbilt-None. Arkansas-TEAM.

Attendance: 19200 Score by periods

 
 1st
 2nd
 Total

 35
 40
 **75** 

 40
 34
 **74** Vanderbilt Arkansas

Last FG - VANDY 2nd-00:45, ARK 2nd-00:20. Largest lead - VANDY by 6 2nd-01:50, ARK by 9 1st-00:56. VANDY led for 16:54. ARK led for 19:04. Game was tied for 04:02.

	GAME 16	<b>R</b>	<b>43</b>	Missour ARKANS 2, 2022	SAS	alto	15 <b>49</b> 0 Arc	) 3	8 8 8 Eav	8		8	1	1	3
Mi	ssouri 43 • 7-8.1-2 S	EC .	oun. n		Duu II	unto		sna	Tuy	CIIC	vinic		1.		
			Total	3-Ptr		Re	boun	ds							
**	Player		FG-FGA	FG-FGA	FT-FTA	Off	Def	Tot	PF	TP	А	то	Blk	Stl	Min
23	Trevon Brazile	f	1-3	1-2	0-0	2	6	8	1	3	0	1	2	0	21
24	Kobe Brown	f	3-11	0-4	0-0	3	3	6	2	6	0	3	0	0	32
04	Javon Pickett	g	4-9	0-0	4-4	0	2	2	3	12	1	1	0	0	33
05	Jarron Coleman	g	5-12	1-5	0-0	0	1	1	0	11	3	2	0	0	28
12	DaJuan Gordon	g	1-4	0-2	7-8	0	3	3	4	9	1	2	0	0	17
00	Anton Brookshire		0-0	0-0	2-2	0	0	0	1	2	0	4	0	2	6
01	Amari Davis		0-3	0-0	0-0	0	1	1	3	0	1	4	0	2	22
02	Sean Durugordon		0-1	0-1	0-0	0	0	0	0	0	0	1	0	0	6
13	Kaleb Brown		0-2	0-0	0-0	0	1	1	2	0	0	3	0	0	8
21	Ronnie DeGray III		0-3	0-2	0-0	0	3	3	2	0	1	2	1	1	21
32	Jordan Wilmore		0-0	0-0	0-0	0	2	2	1	0	1	0	0	0	6
	Team					1	3	4							
	Totals		14-48	2-16	13-14	6	25	31	19	43	8	23	3	5	200
	FG % 1st Half: 3-25 3FG % 1st Half: 1-11 FT % 1st Half: 8-8	9.1% 2r	nd half:	L-5 20.	0% Ga	me:	14-48 2-16 13-14	1	9.2% 2.5% 2.9%						Deadball Rebound 1

Arkansas 87 • 11-5,1-3 SEC

				Total	3-Ptr		Re	boun	ds .							
##	Player			FG-FGA	FG-FGA	FT-FTA	Off	Def	Tot	PF	TP	Α	то	Blk	Stl	Min
03	Trey Wade		f	7-10	1-1	2-3	3	2	5	0	17	3	1	2	3	32
10	Jaylin Williams		f	3-7	0-1	7-8	1	9	10	1	13	3	1	0	2	24
20	Kamani Johnson		f	2-3	0-0	0-2	1	3	4	2	4	0	1	0	0	9
01	JD Notae		g	6-14	2-7	5-6	1	1	2	2	19	2	0	0	1	27
05	Au'Diese Toney		g	1-3	0-0	0-0	1	1	2	2	2	0	0	0	0	20
00	Stanley Umude			2-6	1-3	0-0	1	4	5	3	5	2	1	3	1	22
02	Khalen Robinson			0-0	0-0	0-1	0	0	0	1	0	1	1	0	2	4
04	Davonte Davis			5-9	0-2	5-6	2	4	6	1	15	4	1	0	3	28
11	Chris Lykes			4-7	0-2	0-0	0	0	0	3	8	2	1	1	0	21
13	Chance Moore			1-1	0-0	0-0	0	2	2	0	2	0	0	0	0	3
14	Jaxson Robinson			0-1	0-1	0-0	0	0	0	0	0	0	0	0	0	5
21	Cade Arbogast			0-1	0-1	0-0	0	0	0	0	0	0	0	0	0	1
23	Connor Vanover			1-2	0-1	0-0	1	0	1	0	2	1	1	0	1	3
45	Lawson Blake			0-0	0-0	0-0	0	0	0	0	0	0	0	0	0	1
	Team						0	2	2							
	Totals			32-64	4-19	19-26	11	28	39	15	87	18	8	6	13	200
	FG % 1st Half: 17-33	51.5%	2	nd half: 15	-31 48.	.4% Ga	me:	32-64	5	0.0%						Deadbal
	3FG % 1st Half: 2-9	22.2%	2	nd half: 2	10 20.	.0% Ga	me:	4-19	2	1.1%					F	Rebound
	FT % 1st Half: 13-17	76.5%	2	nd half: 6	-9 66.	.7% Ga	me:	19-26	7	3.1%						3

Technical fouls: Missouri-None. Arkansas-None. Attendance: 19200

Score by periods	1st	2nd	Total	
Missouri	15	28	43	Points
Arkansas	49	38	87	MIZZO ARK

Last FG - MIZZOU 2nd-05:47, ARK 2nd-02:00. Largest lead - MIZZOU None, ARK by 44 2nd-02:00. MIZZOU led for 00:00. ARK led for 39:43. Game was tied for 00:17.



#### 58 **58** 31 34 33 25 Jan. 15, 2022 • Baton Rouge, La. • Maravich Center

#### Arkansas 65 • 12-5,2-3 SEC

			Total	3-Ptr		Re	bound	ds .							
##	Player		FG-FGA	FG-FGA	FT-FTA	Off	Def	Tot	PF	TP	Α	TO	Blk	Stl	Min
03	Trey Wade	f	1-2	0-0	0-0	2	0	2	1	2	0	0	0	1	20
10	Jaylin Williams	f	4-7	1-2	2-2	1	12	13	3	11	1	0	1	3	34
00	Stanley Umude	g	2-4	1-2	3-4	1	5	6	2	8	0	3	0	0	24
01	JD Notae	g	7-13	2-6	3-4	1	2	3	4	19	4	3	0	1	27
05	Au'Diese Toney	g	4-8	0-1	4-6	2	2	4	1	12	0	4	1	1	39
02	Khalen Robinson		0-0	0-0	0-0	0	0	0	0	0	0	1	0	0	1
04	Davonte Davis		3-9	1-3	0-0	4	4	8	3	7	3	5	0	1	33
11	Chris Lykes		2-11	0-3	2-2	0	1	1	4	6	0	1	0	0	21
23	Connor Vanover		0-1	0-0	0-0	0	0	0	0	0	0	0	0	0	1
	Team					2	2	4				2			
	Totals		23-55	5-17	14-18	13	28	41	18	65	8	19	2	7	200
	FG % 1st Half: 11-27 3FG % 1st Half: 0-8 FT % 1st Half: 9-10	0.0% 2	nd half: 5	-9 55.	6% Ga	me:	23-55 5-17 14-18	2	1.8% 9.4% 7.8%						Deadball Rebounds 2

#### LSU 58 • 15-2.3-2 SEC

				Total	3-Ptr		Re	boun	ds							
##	Player			FG-FGA	FG-FGA	FT-FTA	Off	Def	Tot	PF	ΤР	Α	то	Blk	Stl	Min
04	Darius Days		f	1-8	0-3	1-2	1	3	4	5	3	2	2	1	3	30
05	Mwani Wilkinson		f	0-1	0-0	2-2	0	1	1	1	2	0	1	2	1	25
15	Efton Reid		с	3-6	1-2	0-0	0	2	2	2	7	0	2	0	0	15
00	Brandon Murray		g	1-5	0-3	0-0	0	1	1	5	2	2	3	0	0	20
02	Eric Gaines		g	6-14	1-4	1-4	3	3	6	3	14	4	4	0	4	36
03	Alex Fudge			5-6	2-2	1-2	1	3	4	1	13	0	0	1	2	23
11	Justice Williams			1-5	0-1	2-2	0	2	2	2	4	1	0	0	1	17
13	Tari Eason			4-8	1-3	4-5	2	2	4	2	13	2	3	0	3	26
24	Shareef O'Neal			0-2	0-1	0-0	0	3	3	0	0	0	1	0	0	8
	Team						4	0	4							
	Totals			21-55	5-19	11-17	11	20	31	21	58	11	16	4	14	200
	FG % 1st Half: 13-30	43.3%	2r	nd half: 8	-25 32	.0% Ga	me:	21-55	3	88.2%						Deadba
	3FG % 1st Half: 3-10	30.0%	2r	nd half: 2	2-9 22	.2% Ga	me:	5-19	2	26.3%					1	Rebound
	FT % 1st Half: 4-6	66.7%	21	nd half: 7	-11 63	8.6% Ga	me:	11-17	e	64.7%						1,1

Officials: Rob Rorke, Mike Nance, Tony Greene Technical fouls: Arkansas-None. LSU-None. Attendance: 12734

Score by periods	1st	2nd	Total		In	Off	2nd	Fast	
Arkansas	31	34	65	Points ARK	Paint 30	T/O 20	Chance	Break	
LSU	33	25	58	LSU	28	13	13	10 5	

Last FG - ARK 2nd-00:22, LSU 2nd-02:16. Largest lead - ARK by 7 2nd-00:11, LSU by 8 2nd-09:01. ARK led for 06:48. LSU led for 28:32. Game was tied for 04:40.

GAME 19	ĀM	73	RV/RV Texas A&M ARKANSAS	29 33	35 31	9 12	73 76	76	
NLP SETMENT		Jan. 2	2, 2022 • Bud Walto	n Arer	na • F	ayet	tevil	e, Ark.	
Texas A&M 73 • 15-4,4	1-2 SEC								
		Total	3-Ptr Re	bounds	1				

Score tied - 9 times. Lead changed - 7 times.

**	Player		FG-FGA	FG-FGA	FT-FTA	Off	Def	Tot	PF	TP	А	TO	Blk	Stl	Min
10	Ethan Henderson	f	1-2	0-0	0-0	2	3	5	3	2	1	0	1	0	18
15	Henry Coleman III	f	2-5	0-0	2-2	1	4	5	3	6	0	0	1	1	19
01	Marcus Williams	g	3-10	1-5	2-2	1	4	5	4	9	3	8	1	1	30
20	Andre Gordon	g	0-2	0-1	0-0	0	1	1	0	0	0	1	0	0	14
23	Tyrece Radford	g	3-11	1-6	2-2	4	7	11	1	9	2	0	2	2	37
00	Aaron Cash		1-3	0-0	2-2	0	1	1	1	4	0	0	0	3	21
02	Hayden Hefner		0-0	0-0	0-0	0	0	0	0	0	0	0	0	0	8
03	Quenton Jackson		3-9	0-3	7-7	0	1	1	5	13	1	2	4	1	28
04	Wade Taylor IV		8-14	5-8	4-5	0	1	1	2	25	2	4	0	2	27
05	Hassan Diarra		2-4	1-1	0-0	0	2	2	4	5	0	4	0	1	14
31	Javonte Brown		0-0	0-0	0-0	0	0	0	0	0	1	0	0	0	2
35	Manny Obaseki		0-2	0-2	0-0	0	1	1	0	0	0	0	0	0	7
	Team					4	3	7							
	Totals		23-62	8-26	19-20	12	28	40	23	73	10	19	9	11	225
	FG % 1st Half: 9-27				3% OT:	3-7		42.99		Game:	23-6		37.19		Deadball
	3FG % 1st Half: 3-11				3% OT:	1-3		33.39		Game:	8-2		30.89		Rebounds 0.1
	FT % 1st Half: 8-9	88.9% 2	nd half:	9-9 100.	.0% OT:	2-2	1	100.09	6	Game:	19-2	20	95.09	6	0,1

#### Arkansas 76 • 14-5,4-3 SEC

				Total	3-1	Ptr		Re	boun	ds							
nn	Player			FG-FGA	FG-I	FGA	FT-FTA	Off	Def	Tot	PF	TP	Α	то	Blk	Stl	Min
03	Trey Wade		f	2-3	2.	-2	2-2	0	1	1	3	8	1	1	1	0	34
10	Jaylin Williams		f	5-10	1.	-2	3-3	1	10	11	2	14	3	3	3	6	43
00	Stanley Umude		g	5-14	1.	-5	4-4	1	6	7	2	15	3	0	1	3	44
01	JD Notae		g	6-21	2-	10	3-3	1	5	6	5	17	4	5	1	3	31
05	Au'Diese Toney		g	4-8	0-	-0	4-4	3	3	6	0	12	1	1	0	1	42
04	Davonte Davis			1-5	0-	-0	2-3	3	2	5	4	4	2	2	0	1	19
11	Chris Lykes			1-3	1.	-1	3-6	0	1	1	1	6	2	3	0	0	11
20	Kamani Johnson			0-0	0-	-0	0-0	0	0	0	0	0	0	0	0	0	1
	Team							4	0	4				1			
	Totals			24-64	7-	20	21-25	13	28	41	17	76	16	16	6	14	225
	FG % 1st Half: 12-30	40.0%	2	nd half: 8	-29	27.6	5% OT:	4-5		80.09	6	Game:	24-	54	37.59	6	Deadba
	3FG % 1st Half: 6-12	50.0%	2	nd half: 1	L-8	12.5	% OT:	0-0		0.09	6	Game:	7-2	0	35.09	6	Rebound
	FT % 1st Half: 3-4	75.0%	2	nd half: 14	1-14	100.0	0% OT:	4-7		57.19	6	Game:	21-2	25	84.05	16	2

Officials: Jason Baker, Wil Howard, Anthony Jordan Technical fouls: Texas A&M-None. Arkansas-None.

Attendance: 19200

Score by periods	1st	2nd	OT	Total		In	Off	2nd	Fast	
Texas A&M	29	35	9	73	Points	Paint	T/0	Chance	Break	
Arkansas	33	31	12	76	TA&M ARK	24 26	21 17	9 19	16	

Last FG - TA&M OT-00:42, ARK OT-00:01. Largest lead - TA&M by 2 OT-04:16, ARK by 16 1st-11:32. TA&M led for 01:24. ARK led for 41:25. Game was tied for 02:07.



#### 59 South Carolina 40 19 59 ARKANSAS 33 42 75 Jan. 18, 2022 • Bud Walton Arena • Fayetteville, Ark

5

South Carolina 59 • 10-7,1-4 SEC

501	ith Carolina 59 • 10-7,1-4 SE	L													
			Total	3-Ptr		Re	boun	ds							
##	Player		FG-FGA	FG-FGA	FT-FTA	Off	Def	Tot	PF	ΤР	Α	то	Blk	Stl	Min
15	Wildens Leveque	f	0-2	0-0	1-2	2	1	3	3	1	0	1	0	0	11
24	Keyshawn Bryant	f	2-5	0-1	1-1	1	1	2	2	5	1	1	0	1	21
00	James Reese V	g	3-9	3-7	1-2	0	3	3	3	10	3	0	1	1	33
10	Erik Stevenson	g	1-12	1-7	0-0	0	0	0	3	3	1	3	0	1	26
23	Devin Carter	g	6-14	3-5	5-10	3	3	6	1	20	1	6	1	2	31
01	Jacobi Wright		0-1	0-1	0-0	0	3	3	1	0	3	2	0	0	21
02	Chico Carter, Jr.		0-3	0-1	3-4	0	1	1	1	3	1	2	0	2	13
14	Brandon Martin		3-5	0-1	1-1	1	3	4	3	7	0	0	0	0	13
33	Josh Gray		4-6	0-0	0-4	5	6	11	2	8	1	0	0	0	19
55	Ta'Quan Woodley		1-2	0-0	0-0	1	0	1	3	2	0	2	1	0	12
	Team					2	0	2				1			
	Totals		20-59	7-23	12-24	15	21	36	22	59	11	18	3	7	200
	FG % 1st Half: 14-32 43.89	/ P.	nd half: 6	-27 22.	2% Ga	me:	20-59		3.9%						Deadbal
	3FG % 1st Half: 6-13 46.29					me:	7-23		30.4%						Rebound
	FT % 1st Half: 6-10 60.09						12-24		50.0%						6,2
Ark	cansas 75 • 13-5,3-3 SEC					_									
			Total	3-Ptr			boun								
##	Player		FG-FGA	FG-FGA	FT-FTA	· ·	Def		PF	TP	A	TO	Blk	Stl	Min
03	Trey Wade	f	2-4	0-1	1-1	3	1	4	1	5	0	2	0	0	31
10	Jaylin Williams	f	5-11	0-1	9-10	3	6	9	4	19	2	0	0	1	26
00	Stanley Umude	g	4-8	0-2	4-6	1	5	6	3	12	0	1	2	2	30
01	JD Notae	g	5-12	0-3	7-8	1	6	7	4	17	5	4	3	1	30
05	Au'Diese Toney	g	5-12	0-1	3-4	5	3	8	2	13	1	1	0	3	33
04	Davonte Davis		3-8	0-2	1-2	1	4	5	4	7	0	1	0	0	32
11	Chris Lykes		0-2	0-1	2-2	0	1	1	1	2	0	1	0	0	12
14	Jaxson Robinson		0-0	0-0	0-0	0	1	1	0	0	0	0	0	0	4
23	Connor Vanover		0-2	0-0	0-0	0	0	0	0	0	0	0	0	0	2
	Team					0	2	2				1			
	Totals		24-59	0-11	27-33	14	29	43	19	75	8	11	5	7	200
	FG % 1st Half: 9-29 31.09	6 2	nd half: 15	5-30 50.	.0% Ga	me:	24-59	4	10.7%						Deadbal
	3FG % 1st Half: 0-7 0.09	6 21	nd half: 0	0-4 0.	0% Ga	me:	0-11		0.0%					F	Rebound
	FT % 1st Half: 15-17 88.29	6 21	nd half: 12	2-16 75.	.0% Ga	me:	27-33	8	81.8%						4,1
Offic	ials: Jeffrey Anderson, Patrick Evans	Don D	ailv												
	nical fouls: South Carolina-None. A														
	ndance: 19200														
													_		
	re by periods	1st		otal			Point	c	In Paint	0 T/		2nd Chance	Fa Bre		Bench
Sou	th Carolina	40	19	59				-							
	ansas	33	42	75			USC		22 42	1		11 18	1	.0 7	20 9

Last FG - USC 2nd-00:48, ARK 2nd-00:19. Largest lead - USC by 7 1st-00:03, ARK by 17 2nd-01:42. USC led for 10:41. ARK led for 27:24. Game was tied for 01:55.

GAME 20	<b>\$</b>	64	ARKANSAS Ole Miss	<b>30</b> 23	<b>34</b> 32	<mark>65</mark> 55	55	Ole
ALL STREET	V	Jan. 26	6, 2022 • Oxford, Miss	• \$	JB Pavi	lion at (	Ole Miss	miss

#### Arkansas 64 • 15-5,5-3 SEC

			Total	3-Ptr		Re	boun	ds							
##	Player		FG-FGA	FG-FGA	FT-FTA	Off	Def	Tot	PF	ТР	А	TO	Blk	Stl	Min
03	Trey Wade	f	5-5	2-2	0-1	1	4	5	4	12	4	0	1	0	40
10	Jaylin Williams	f	6-10	2-3	4-5	1	7	8	1	18	3	4	3	2	36
00	Stanley Umude	g	0-4	0-1	0-0	0	2	2	2	0	0	0	0	2	19
01	JD Notae	g	10-23	4-10	1-2	0	3	3	2	25	5	5	0	1	37
05	Au'Diese Toney	g	2-5	0-1	3-4	0	5	5	0	7	1	2	0	1	37
04	Davonte Davis		0-2	0-1	0-0	0	1	1	3	0	3	2	0	0	23
11	Chris Lykes		0-0	0-0	0-0	0	0	0	0	0	0	1	0	0	1
20	Kamani Johnson		1-1	0-0	0-0	1	2	3	2	2	0	0	1	0	7
	Team					1	3	4							
	Totals		24-50	8-18	8-12	4	27	31	14	64	16	14	5	6	200
	FG % 1st Half: 13-25	52.0% 2	nd half: 11	1-25 44	.0% Ga	me:	24-50	4	8.0%						Deadball
	3FG % 1st Half: 4-11	36.4% 2	nd half: 4	4-7 57	.1% Ga	me:	8-18	4	4.4%					F	Rebounds
	FT % 1st Half: 0-0	0.0% 2	nd half: 8	-12 66	.7% Ga	me:	8-12	6	6.7%						2

#### Ole Miss 55 • 10-10,2-6 SEC

				Total	3-Ptr		Re	boun	ds							
##	Player			FG-FGA	FG-FGA	FT-FTA	Off	Def	Tot	PF	ТР	Α	TO	Blk	Stl	Min
04	Jaemyn Brakefield		f	2-6	1-2	0-0	0	3	3	2	5	0	2	0	2	27
03	Nysier Brooks		с	5-10	0-0	0-0	4	2	6	1	10	0	2	0	0	30
02	Daeshun Ruffin		g	2-11	1-7	5-5	1	1	2	1	10	0	3	0	1	25
11	Matthew Murrell		g	5-13	2-5	2-2	2	4	6	0	14	3	1	0	2	39
15	Luis Rodriguez		g	2-5	0-2	0-0	1	6	7	2	4	2	1	0	1	31
00	Eric Van Der Heijden			0-0	0-0	0-0	0	0	0	0	0	0	0	0	0	1
01	Austin Crowley			1-3	0-0	0-0	0	3	3	2	2	2	3	1	0	15
05	James White			0-2	0-1	0-0	1	0	1	1	0	0	0	0	0	2
14	Tye Fagan			2-4	0-1	6-6	0	3	3	2	10	2	1	0	2	21
23	Sammy Hunter			0-1	0-0	0-0	0	1	1	4	0	0	1	0	0	9
	Team						0	1	1							
	Totals			19-55	4-18	13-13	9	24	33	15	55	9	14	1	8	200
	FG % 1st Half: 10-28	35.7%	2	nd half: 9	-27 33	.3% Ga	ame:	19-55	з	4.5%						Deadball
	3FG % 1st Half: 1-8	12.5%					ame:	4-18		2.2%					F	Rebounds
	FT % 1st Half: 2-2	100.0%	2	nd half: 11	1-11 100	.0% Ga	ame:	13-13	10	0.0%						0

Officials: Lamar Simpson, Chuck Jones, Doug Shows Technical fouls: Arkansas-None. Ole Miss-None.

Attendance: 6642

core by periods	1st	2nd	Total		In	Off	2nd	Fast	
Arkansas	30	34	64	Points	Paint	T/O	Chance	Break	
Ole Miss	23	32	55	ARK	20 28	12 12	5	5	

Last FG - ARK 2nd-03:41, OM 2nd-00:43. Largest lead - ARK by 16 2nd-04:26, OM by 1 1st-07:14. ARK led for 38:03. OM led for 01:12. Game was tied for 00:45.

Score tied - 2 times. Lead changed - 2 times.

Score tied - 6 times. Lead changed - 10 times.



			Total	3-Ptr		Re	boun	ds							
	Player		FG-FGA	FG-FGA	FT-FTA	Off	Def	Tot	PF	TP	А	то	Blk	Stl	Min
11	Jalen Bridges	f	2-7	0-4	2-2	2	4	6	4	6	0	1	0	1	25
13	Isaiah Cottrell	f	0-4	0-2	0-0	0	2	2	4	0	0	0	0	0	13
00	Kedrian Johnson	E	5-9	4-5	4-4	0	0	0	3	18	1	2	0	1	24
12	Taz Sherman	E	4-11	2-5	5-5	2	2	4	1	15	2	1	0	3	33
22	Sean McNeil	E	3-11	1-6	0-0	0	3	3	0	7	4	1	0	1	32
01	Pauly Paulicap		0-0	0-0	1-2	0	0	0	4	1	0	1	0	0	5
02	Kobe Johnson		0-0	0-0	0-0	0	1	1	0	0	1	0	0	0	6
03	Gabe Osabuohien		3-5	0-0	1-3	1	2	3	5	7	1	1	1	1	13
04	Jamel King		0-1	0-1	0-0	0	1	1	2	0	0	0	0	0	3
05	Dimon Carrigan		0-0	0-0	1-2	2	1	3	4	1	0	1	3	0	22
10	Malik Curry		5-9	0-2	1-3	0	3	3	2	11	0	1	0	0	18
45	Seth Wilson		1-3	0-1	0-0	0	0	0	0	2	0	0	0	1	6
_	Team					0	0	0							
	Totals		23-60	7-26	15-21	7	19	26	29	68	9	9	4	8	200
	FG % 1st Half: 11-32						23-60		8.3%						Deadball
	3FG % 1st Half: 2-12					me:	7-26		6.9%						Rebounds 2
	FT % 1st Half: 5-9	55.6%	2nd half: 10	0-12 83	.3% Ga	me:	15-21	7	1.4%						4

#### Arkansas 77 • 16-5

				Total	3-Ptr			poun	as							
**	Player			FG-FGA	FG-FGA	FT-FTA	Off	Def	Tot	PF	TP	Α	то	Blk	Stl	Min
03	Trey Wade		f	1-2	0-1	4-4	1	1	2	1	6	1	1	1	0	38
10	Jaylin Williams		f	3-13	1-4	5-7	1	14	15	4	12	1	4	2	2	36
00	Stanley Umude		g	4-9	1-3	3-3	4	4	8	2	12	1	3	2	0	24
01	JD Notae		g	6-8	1-2	2-2	0	0	0	3	15	2	0	0	1	23
05	Au'Diese Toney		g	6-8	0-2	7-8	2	5	7	3	19	3	2	0	0	39
04	Davonte Davis			2-9	0-2	3-6	2	4	6	1	7	3	2	0	1	28
11	Chris Lykes			1-2	0-0	4-4	0	2	2	2	6	0	1	0	0	8
20	Kamani Johnson			0-0	0-0	0-0	0	1	1	2	0	0	1	0	0	4
	Team						1	2	3				1			
	Totals			23-51	3-14	28-34	11	33	44	18	77	11	15	5	4	200
	FG % 1st Half: 10-22	45.5%	2r	nd half: 13	3-29 44	.8% (	Same:	23-51	4	5.1%						Deadball
	3FG % 1st Half: 2-7	28.6%					Game:	3-14		1.4%					1	Rebounds
	FT % 1st Half: 16-18	88.9%	2r	nd half: 12	2-16 75	.0% 0	Same:	28-34	- 8	82.4%						4,1

Dohounde

Score tied - 0 times. Lead changed - 0 times.

Total 2 Dtr

Officials: Steven Anderson, Don Daily, Terrry Oglesby Technical fouls: West Virginia-None, Arkansas-None

Attendance: 19200

Score by periods	1st	2nd	Total		In	Off	2nd	1
est Virginia	29	39	68	Points	Paint	T/O	Chance	Bre
0				WVU	26	17	11	15
arkansas	38	39		ARK	36	6	15	23

Last FG - WVU 2nd-00:27, ARK 2nd-02:23. Largest lead - WVU None, ARK by 19 2nd-16:08. WVU led for 00:00. ARK led for 39:48. Game was tied for 00:12.

GAME 23	TERMEN	55	Mississippi State RV/RV ARKANSAS	25 25	30 38	<sup>55</sup> 63	
ALL HUNDE		Feb. 5	5, 2022 • Bud Walto	n Arena	a • Fa	yetteville, Ark.	

#### Mississippi State 55 • 14-8,5-4 SEC

	sissippi state ss 1	0,0 . 010														
				Total	3-Ptr		Re	boun	ds							
##	Player			FG-FGA	FG-FGA	FT-FTA	Off	Def	Tot	PF	ΤР	Α	то	Blk	Stl	Min
10	Garrison Brooks		f	5-9	2-4	0-2	3	8	11	3	12	0	2	2	0	34
13	D.J. Jeffries		f	1-4	0-2	3-4	0	6	6	0	5	3	0	0	1	35
35	Tolu Smith		f	2-8	0-0	7-9	3	3	6	4	11	3	2	1	0	27
01	Iverson Molinar		g	7-18	0-1	5-5	0	1	1	1	19	1	3	0	0	34
03	Shakeel Moore		g	1-4	0-2	0-0	0	2	2	3	2	0	1	0	0	21
00	Rocket Watts			0-2	0-0	0-0	0	1	1	1	0	0	1	0	0	6
02	Javian Davis			1-2	0-0	1-2	0	2	2	0	3	0	0	0	0	11
04	Cameron Matthews			0-2	0-1	0-0	0	2	2	3	0	2	1	0	1	18
11	Andersson Garcia			1-2	1-2	0-0	0	2	2	2	3	2	2	0	0	14
	Team						2	3	5							
	Totals			18-51	3-12	16-22	8	30	38	17	55	11	12	3	2	200
	FG % 1st Half: 8-23 3FG % 1st Half: 1-6	34.8% 16.7%					me: me:	18-51 3-12		5.3% 5.0%						Deadball Rebounds
	FT % 1st Half: 8-11	72.7%	21	nd half: 8	-11 7	.7% Ga	me:	16-22	7	2.7%						3,1

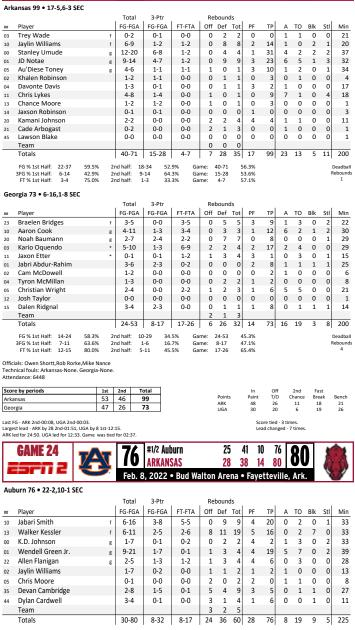
#### Arkansas 63 • 18-5,7-3 SEC

					Total	3-Ptr		Re	boun	ds							
##	Player				FG-FGA	FG-FGA	FT-FTA	Off	Def	Tot	PF	TP	А	TO	Blk	Stl	Min
03	Trey Wade			f	2-6	1-4	0-0	2	3	5	2	5	1	1	1	0	19
10	Jaylin Willian	ns		f	4-9	1-2	1-1	0	9	9	5	10	0	1	2	1	33
00	Stanley Umu	de		g	2-8	0-2	1-1	1	2	3	1	5	0	1	0	0	19
01	JD Notae			g	4-16	0-6	6-9	0	6	6	1	14	4	1	1	2	38
05	Au'Diese Ton	iey		g	1-4	0-1	4-6	2	2	4	2	6	2	0	0	2	36
04	Davonte Dav	is			3-5	0-1	0-0	0	1	1	2	6	1	0	0	1	22
11	Chris Lykes				4-8	2-3	0-0	0	2	2	2	10	2	0	0	2	20
20	Kamani John	son			3-5	0-0	1-5	4	2	6	2	7	2	1	0	0	13
	Team							2	1	3				1			
	Totals				23-61	4-19	13-22	11	28	39	17	63	12	6	4	8	200
	FG % 1st Half:	8-30	26.7%	2	nd half: 1	5-31 48	8.4% Ga	ime:	23-61	з	7.7%						Deadbal
	3FG % 1st Half:	1-13	7.7%	2	nd half:	3-6 50	0.0% Ga	ime:	4-19	2	1.1%					F	Rebound
	FT % 1st Half:	8-16	50.0%	2	nd half:	5-6 83	3.3% Ga	ime:	13-22	5	9.1%						5

	1st	2nd	Total		In	Off	2nd	Fast
lississippi State	25	30	55	Points	Paint	T/O	Chance	Break
irkansas	25	38	63	MSU ARK	24 32	7	10 15	8 18

Last FG - MSU 2nd-02:07, ARK 2nd-00:25. Largest lead - MSU by 2 1st-19:44, ARK by 9 2nd-06:03. MSU led for 02:13. ARK led for 28:42. Game was tied for 09:05.

**GAME 22** esen 🚺



99 RV/RV ARKANSAS Georgia

53 46

47 53

Feb. 2, 2022 • Athens, Ga. • Stegeman Coliseum

99

73

J

2nd half: 17-36 47.2% FG % 1st Half: 9-34 26.5% OT: 4-10 40.0% Game: 30-80 37.5% Deadball 3FG % 1st Half: 2-12 16.7% 2nd half: 4-16 25.0% OT: 2-4 50.0% Game: 8-32 25.0% Rebounds FT % 1st Half: 5-7 71.4% 2nd half: 3-7 42.9% OT 0-3 0.0% Game: 8-17 47.1% 4

#### Arkansas 80 • 19-5.8-3 SEC

					Total	3-Ptr			Re	boun	ds							
##	Player				FG-FGA	FG-FGA	FT-I	FTA	Off	Def	Tot	PF	TP	А	TO	Blk	Stl	Min
03	Trey Wade			f	0-2	0-0	0-	-0	0	1	1	1	0	0	0	0	0	6
10	Jaylin William	s		f	3-9	1-3	6-	-7	1	10	11	4	13	2	2	0	2	37
00	Stanley Umud	le		g	3-9	2-7	1-	-2	1	3	4	2	9	2	2	0	1	39
01	JD Notae			g	7-20	3-9	11-	-14	2	3	5	2	28	3	1	4	3	41
05	Au'Diese Tone	ey		g	5-11	0-2	4-	-5	5	5	10	3	14	0	3	0	0	41
04	Davonte Davis	5			4-8	2-3	0-	-0	1	3	4	3	10	0	2	0	5	32
11	Chris Lykes				1-7	0-3	4-	-4	0	4	4	1	6	2	0	0	0	17
20	Kamani Johns	on			0-1	0-0	0-	-0	0	2	2	1	0	1	1	1	0	12
	Team								1	0	1							
	Totals				23-67	8-27	26-	-32	11	31	42	17	80	10	11	5	11	225
	FG % 1st Half:	9-29	31.0%	2	nd half: 13	3-34 38	3.2%	OT:	1-4		25.09	6	Game:	23-6	57	34.35	6	Deadball
		4-13	30.8%				.3%	OT:	1-3		33.39		Game:	8-2		29.65		Rebounds
	FT % 1st Half:	6-7	85.7%	2	nd half: 9	-11 81	.8%	OT:	11-1	4	78.69	6	Game:	26-3	32	81.39	6	3

Officials: Ted Valentine, K.B, Burdett Jr, Joe Lindsay

Technical fouls: Auburn-None. Arkansas-None Attendance: 20327

Score by periods	1st	2nd	OT	Total		In	Off	2nd	Fast	
Auburn	25	41	10	76	Points	Paint	T/O	Chance	Break	Bencl
Arkansas	28	38	14	80	AUB	34 28	10 24	22 13	16	13 16

Last FG - AUB OT-00:19, ARK OT-03:06. Largest lead - AUB by 5 1st-18:16, ARK by 12 1st-04:13. AUB led for 13:30. ARK led for 24:09. Game was tied for 07:21.

Score tied - 15 times. Lead changed - 17 times.



#### **RV/RV ARKANSAS** 67 68 **68** 67 RV/RV ARKANSA RV/RV Alabama 32 35 37 31 Feb. 12, 2022 • Tuscaloosa, Ala. • Coleman Coliseum

#### Arkansas 67 • 19-6,8-4 SEC

~	(alisas 07 + 15-0,0-4 5L	.c													
			Total	3-Ptr		Re	bound	ds							
##	Player		FG-FGA	FG-FGA	FT-FTA	Off	Def	Tot	PF	TP	Α	TO	Blk	Stl	Min
03	Trey Wade	f	0-2	0-0	0-0	1	0	1	0	0	0	1	0	0	12
10	Jaylin Williams	f	6-15	1-5	9-13	2	8	10	1	22	1	1	0	0	39
00	Stanley Umude	g	7-11	3-7	2-2	3	6	9	5	19	2	2	0	1	25
01	JD Notae	g	4-11	2-5	2-3	0	1	1	3	12	3	3	0	4	24
05	Au'Diese Toney	g	1-11	0-0	4-6	3	4	7	3	6	0	2	0	0	39
04	Davonte Davis		2-8	0-3	0-0	2	4	6	2	4	2	3	0	0	30
11	Chris Lykes		1-8	0-1	0-0	1	0	1	2	2	3	0	0	2	18
20	Kamani Johnson		1-4	0-0	0-0	4	0	4	1	2	0	2	0	0	13
	Team					5	2	7				2			
	Totals		22-70	6-21	17-24	21	25	46	17	67	11	16	0	7	200
	FG % 1st Half: 11-35 3FG % 1st Half: 1-7					me: me:	22-70 6-21		1.4%						Deadball Iebounds
	FT % 1st Half: 9-12						17-24		0.8%						5

#### Alabama 68 • 16-9,6-6 SEC

00 N	Player Noah Gurley																
	Noah Gurley				FG-FGA	FG-FGA	FT-FTA	Off	Def	Tot	PF	TP	А	TO	Blk	Stl	Min
04 J				f	4-10	1-6	0-0	2	2	4	4	9	1	4	1	1	18
	uwan Gary			f	1-3	0-1	0-0	0	1	1	2	2	0	0	0	0	6
03 J	D Davison			g	4-9	1-3	2-3	2	2	4	3	11	4	6	1	1	30
05 J	aden Shackel	ford		g	4-12	1-6	1-2	2	3	5	2	10	0	5	0	1	33
14 K	Keon Ellis			g	2-4	1-3	2-2	1	4	5	2	7	2	0	3	0	33
01 J	usaun Holt				1-2	1-2	0-0	0	3	3	0	3	0	2	0	0	9
02 C	Darius Miles				1-4	1-4	0-0	0	7	7	2	3	1	0	0	0	20
10 C	Charles Bedial	(0			3-4	0-0	3-4	1	2	3	3	9	0	2	2	1	14
13 J	ahvon Quiner	ly			2-6	0-3	2-3	0	0	0	0	6	4	5	0	0	28
33 Ji	ames Rojas				2-2	1-1	3-3	1	3	4	4	8	1	0	0	0	9
Т	[eam							2	2	4							
Т	Fotals				24-56	7-29	13-17	11	29	40	22	68	13	24	7	4	200
F	FG % 1st Half: 1	L2-26	46.2%	21	nd half: 12	2-30 40	.0% Ga	ime:	24-56	4	2.9%						Deadball
3F	FG % 1st Half:	6-16	37.5%	21	nd half: 1	-13 7	.7% Ga	ime:	7-29	2	4.1%					F	Rebounds
F	FT % 1st Half:	7-8	87.5%	21	nd half: 6	6-9 66	.7% Ga	ime:	13-17	7	6.5%						0

Officials: Wil Howard, Patrick Evans, Don Daily Technical fouls: Arkansas-Au'Diese Toney. Alabama-None.

Attendance: 10353

Score by periods	1st	2nd	Total		In	Off	2nd	Fast	
Arkansas	32	35	67	Points	Paint	T/O	Chance	Break	Be
Alabama	37	31	68	ARK BAMA	20 30	22	8	ь 14	2

Score tied - 2 times. Lead changed - 5 times.

Last FG - ARK 2nd-02:36, BAMA 2nd-00:27. Largest lead - ARK by 5 1st-18:36, BAMA by 13 2nd-14:53. ARK led for 04:50. BAMA led for 34:10. Game was tied for 01:00.

	GAME 27		10	#16/13 <b>T</b> (	ennessee		23	2	5	4	8	59	2	1	Â.
		_	40	#23/24 <b>A</b>	RKANSA	S	24	3	4	5	8	J	)	1	10
	ESFII 👗		Feb. 1	9, 2022	• Bud Wa	altor	ı Are	ena e	• Fay	ettev	ville	, Arl	ς.	Y	7
Ter	nessee 48 • 19-7,10-4 SEC														
			Total	3-Ptr		Re	bound	ds							
##	Player		FG-FGA	FG-FGA	FT-FTA	Off	Def	Tot	PF	TP	Α	то	Blk	Stl	Min
02	Brandon Huntley-Hatf	f	0-1	0-0	1-2	1	2	3	0	1	0	0	0	0	9
33	Uros Plavsic	f	1-2	0-0	0-4	3	3	6	3	2	1	1	0	0	16
01	Kennedy Chandler	g	5-15	1-5	0-0	0	3	3	4	11	2	2	2	1	28
25	Santiago Vescovi	g	2-13	1-9	2-2	0	11	11	4	7	1	3	1	0	32
30	Josiah-Jordan James	g	4-13	0-6	0-0	2	2	4	5	8	1	3	0	0	31
00	Jonas Aidoo		2-3	0-0	0-0	3	3	6	1	4	0	2	0	0	17
05	Zakai Zeigler		2-8	2-3	6-6	0	2	2	2	12	0	2	0	3	33
10	John Fulkerson		0-2	0-0	2-2	0	3	3	0	2	0	0	1	2	19
12	Victor Bailey Jr.		0-1	0-0	0-0	0	2	2	2	0	0	1	0	0	6
15	Jahmai Mashack		0-0	0-0	1-2	0	0	0	1	1	0	0	0	0	3
24	Justin Powell		0-1	0-1	0-0	1	0	1	2	0	0	0	0	0	6
	Team					4	1	5				1			
	Totals		16-59	4-24	12-18	14	32	46	24	48	5	15	4	6	200
	FG % 1st Half:         7-26         26.9%           3FG % 1st Half:         3-10         30.0%           FT % 1st Half:         6-8         75.0%	21	nd half: 1	14 7.	1% Gai	me:	16-59 4-24 12-18	1	7.1% 6.7% 6.7%						Deadbal Rebound 4

#### Arkansas 58 • 21-6,10-4 SEC

					Total	3-Ptr		Re	boun	ds							
##	Player				FG-FGA	FG-FGA	FT-FTA	Off	Def	Tot	PF	TP	А	TO	Blk	Stl	Min
03	Trey Wade			f	1-5	0-2	2-2	2	4	6	2	4	0	0	1	0	21
10	Jaylin Willian	าร		f	6-13	0-2	1-3	1	15	16	3	13	2	1	1	1	40
00	Stanley Umu	de		g	2-12	0-6	1-3	1	3	4	1	5	1	1	1	3	39
01	JD Notae			g	5-11	3-6	0-0	0	1	1	5	13	1	2	0	0	24
05	Au'Diese Ton	ey		g	1-6	0-0	6-6	4	6	10	0	8	0	1	2	0	37
02	Khalen Robin	ison			0-1	0-0	0-0	0	0	0	0	0	0	0	0	0	3
04	Davonte Dav	is			2-5	2-3	1-2	3	1	4	2	7	1	1	0	0	18
11	Chris Lykes				1-6	0-3	6-6	0	1	1	3	8	2	4	0	2	18
	Team							1	0	1							
	Totals				18-59	5-22	17-22	12	31	43	16	58	7	10	5	6	200
	FG % 1st Half:	8-32	25.0%	21	nd half: 10	)-27 37.	.0% Ga	me:	18-59	3	0.5%						Deadball
	3FG % 1st Half:	2-9	22.2%	21	nd half: 3	-13 23	1% Ga	me:	5-22	2	2.7%					F	Rebounds
	FT % 1st Half:	6-7	85.7%	21	nd half: 11	L-15 73.	.3% Ga	me:	17-22	7	7.3%						2

Uniclais: Vladimir Voyard-Tadal,K.B. Burdett Jr., Tony Greene Technical fouls: Tennessee-None. Arkansas-None. Attendance: 19200

	1st	2nd	Total		In	Off	2nd	Fast	
Tennessee	23	25	48	Points	Paint	T/O	Chance	Break	Ber
Arkansas	24	34	58	UT ARK	14 18	13	12 8	9	1 1
Last FG - UT 2nd-00:28, ARK 2nd-05:17					Sco	re tied - 3	times.		

Last FG - UT 2nd-00:28, ARK 2nd-05:17. Largest lead - UT by 3 1st-15:22, ARK by 10 2nd-00:06. UT led for 09:14. ARK led for 26:45. Game was tied for 04:01.





	ALL DEPENDENCE	10	/	Fe	b. 15, 20	22 • Co	umb	ia, M	0.	Miz	zou	Arer	lâ			
Ark	ansas 76 • 20-6,9-4 SE	с														
	, -			Total	3-Ptr		Reb	oound	ls							
##	Player			FG-FGA	FG-FGA	FT-FTA	Off	Def	Tot	PF	TP	А	TO	Blk	Stl	Min
03	Trey Wade		f	5-7	0-1	2-2	4	7	11	1	12	1	0	0	1	36
10	Jaylin Williams		f	4-10	0-3	5-6	3	8	11	3	13	4	2	2	1	37
00	Stanley Umude		g	8-13	6-9	1-4	0	5	5	2	23	1	1	2	0	37
01	JD Notae		g	6-16	3-5	2-2	0	5	5	2	17	4	5	0	2	35
05	Au'Diese Toney		g	0-0	0-0	0-0	0	0	0	4	0	0	1	0	0	6
04	Davonte Davis			3-5	2-3	3-3	0	1	1	3	11	2	1	0	1	33
11	Chris Lykes			0-2	0-0	0-0	0	1	1	1	0	1	1	0	1	9
14	Jaxson Robinson			0-0	0-0	0-0	0	0	0	0	0	0	0	0	0	1
20	Kamani Johnson			0-0	0-0	0-0	0	1	1	0	0	0	0	0	0	6
	Team						0	0	0							
	Totals			26-53	11-21	13-17	7	28	35	16	76	13	11	4	6	200
	FG % 1st Half: 16-32	50.0%	2.	nd half: 10	)-21 47	6% Ga	mo: 1	06 52		9.1%						Deadball
	3FG % 1st Half: 7-14	50.0%				.0/0 00		26-53		9.1% 2.4%						Rebounds
	FT % 1st Half: 7-9	77.8%						13-17		6.5%						2
Mis	souri 57 • 10-15,4-8 SE	EC														
				Total	3-Ptr		Reb	bound	ls ,							
##	Player			FG-FGA	FG-FGA	FT-FTA	Off	Def	Tot	PF	TP	Α	TO	Blk	Stl	Min
23	Trevon Brazile		f	4-8	0-3	0-0	1	7	8	3	8	2	1	1	0	27
24	Kobe Brown		f	3-10	0-2	0-0	1	4	5	1	6	2	1	0	1	30
04	Javon Pickett		g	5-12	1-2	2-2	1	1	2	2	13	1	3	0	1	35
05	Jarron Coleman		g	1-7	0-1	2-2	1	2	3	2	4	3	2	0	0	27
12	DaJuan Gordon		g	3-6	3-4	2-2	0	3	3	1	11	0	3	0	1	20
01	Amari Davis			0-4	0-1	4-4	0	1	1	1	4	1	0	0	2	23
13	Kaleb Brown			1-4	1-3	0-0	0	1	1	2	3	3	3	0	0	12
21	Ronnie DeGray III			4-6	0-1	0-2	3	1	4	3	8	0	0	2	2	26
-	Team			-			3	2	5		-	-	-	-		
	Totals			21-57	5-17	10-12	10	22	32	15	57	12	13	3	7	200
											. 1					
	FG % 1st Half: 10-28 3FG % 1st Half: 3-10	35.7% 30.0%						21-57 5-17		5.8% 9.4%						Deadball Rebounds
		100.0%						5-17 LO-12		9.4% 3.3%						0
	re by periods ansas	_	1st 46		otal 76			Points		In Paint	Of T/0	) C	2nd Chance	Fa Bre	ak	Bench
Arka	re by periods ansas souri		_	30				ARK		Paint 20	T/0 17	) ,			ak 7	11
Arka	ansas		46	30	76					Paint	Т/0	) ,	hance 12	Bre	ak 7	
Arka Mis Last	insas souri 'G - ARK 2nd-00:47, MIZZOU 2ni	d-00:25.	46 27	30	76			ARK		Paint 20 32 Sc	T/0 17 11 ore tied	0 ( 7  -2 tin	Chance 12 9 nes.	Bre	ak 7	11
Arka Mis: Last I Large	ansas souri :G - ARK 2nd-00:47, MIZZOU 2nd st lead - ARK by 21 2nd-19:44, N	MIZZOU I	46 27 None.	30 30	76 57			ARK		Paint 20 32 Sc	T/0 17 11	0 ( 7  -2 tin	Chance 12 9 nes.	Bre	ak 7	11
Arka Mis: Last I Large	ansas souri G - ARK 2nd-00:47, MIZZOU 2nd st lead - ARK by 21 2nd-19:44, N ed for 38:08. MIZZOU led for 00	MIZZOU I	46 27 None.	30 30 1000 1000 1000 1000 1000 1000 100	76 57	DVANCA		ARK MIZZO	ÐU	Paint 20 32 Sc Le	T/0 17 11 ore tiec ad char	0 ( 1 1-2 tin nged - (	Chance 12 9 nes.	Bre	ak 7	11
Arka Mis: Last I Large	ansas souri :G - ARK 2nd-00:47, MIZZOU 2nd st lead - ARK by 21 2nd-19:44, N	MIZZOU I	46 27 None.	30 30 1000 1000 1000 1000 1000 1000 100	76 57 #18/18 A	RKANSA		ARK MIZZO 37	ου 4	Paint 20 32 Sc Le	T/0 17 11 ore tiec ad char	D ( 1 1-2 tin 1 ged - ( 2	Chance 12 9 nes.	Bre	ak 7	11
Arka Mis: Last I Large	ansas souri G - ARK 2nd-00:47, MIZZOU 2nd st lead - ARK by 21 2nd-19:44, N ed for 38:08. MIZZOU led for 00	MIZZOU I	46 27 None.	30 30	76 57	RKANSA		ARK MIZZO	ου 4	Paint 20 32 Sc Le	T/0 17 11 ore tiec ad char	0 ( 1 1-2 tin nged - (	Chance 12 9 nes.	Bre	ak 7	11
Arka Mis: Last I Large	ansas souri G - ARK 2nd-00:47, MIZZOU 2nd st lead - ARK by 21 2nd-19:44, N ed for 38:08. MIZZOU led for 00	MIZZOU I	46 27 None.	30 30 30 30 30 30 30 30 30 30 30 30 30 3	76 57 #18/18 A Florida		S	ARK MIZZO 37 34	00 4 4	Paint 20 32 Sc Le	T/0 17 11 ore tiec ad char	2 () 1 - 2 tin 1	thance 12 9 nes. D times	Bre	ak 7	11
Arka Mis Last I Large ARK I	Insas ISOUTI EG - ARK 2nd 00.47, MIIZZOU 2n Ist lead - ARK by 21 2nd 1944, 0 Ed for 33.08, MIZZOU led for 0 GAME 26	MIZZOU I D:00. Gan	46 27 None.	30 30 tied for 01:52	76 57 #18/18 A Florida	<mark>RKANSA</mark> )22 • Co	S	ARK MIZZO 37 34	00 4 4	Paint 20 32 Sc Le	T/0 17 11 ore tiec ad char	2 () 1 - 2 tin 1	thance 12 9 nes. D times	Bre	ak 7	11
Arka Mis Last I Large ARK I	ansas souri G - ARK 2nd-00:47, MIZZOU 2nd st lead - ARK by 21 2nd-19:44, N ed for 38:08. MIZZOU led for 00	MIZZOU I D:00. Gan	46 27 None.	30 : 30 : 30 : 30 : 30 : 30 : 30 : 30 :	76 57 #18/18 A Florida 5. 15, 20		S	акк міzzo 37 34 іа, М	4 4 10. 1	Paint 20 32 Sc Le	T/0 17 11 ore tiec ad char	2 () 1 - 2 tin 1	thance 12 9 nes. D times	Bre	ak 7	11
Arka Mis Last I Large ARK I	Insas ISOUTI EG - ARK 2nd 00.47, MIIZZOU 2n Ist lead - ARK by 21 2nd 1944, 0 Ed for 33.08, MIZZOU led for 0 GAME 26	MIZZOU I D:00. Gan	46 27 None.	30 30 9 30 9 11ed for 01:52 82 Fel Total	76 57 #18/18 A Florida b. 15, 20 3-Ptr		S Iumbi	ARK MIZZO 37 34 ia, M	4 4 10. 1	Paint 20 32 Sc Le	T/0 17 11 ore tiec ad char	2 () 1 - 2 tin 1	thance 12 9 nes. D times	Bre	ak 7	11
Arka Mis Last I Large ARK I	Insas ISOUTI EG - ARK 2nd 00.47, MIIZZOU 2n Ist lead - ARK by 21 2nd 1944, 0 Ed for 33.08, MIZZOU led for 0 GAME 26	MIZZOU I D:00. Gan	46 27 None.	30 30 30 stied for 01:52 <b>82</b> Fel Total FG-FGA	76 57 #18/18 A Florida b. 15, 20 3-Ptr FG-FGA	<b>)22 • Co</b>	S Iumbi	ARK MIZZO 37 34 ia, M Def	4 4 10. 1	Paint 20 32 Sc Le 5 0 • Miz	T/d 17 11 ore tiec ad char 8 ZOU TP	2 (1 1-2 tin 1	Chance 12 9 hes. D times T	Bre	sak	11
Arka Mis Last I Large ARK I	Insas Isouri G- ARX 7d 00.47, MIZZDU 2nd Isea - ARK by 21 2nd-18-4A, h ed for 38:08, MIZZDU led for 00 GAME 26 Isouri 20 Ansas 82 • 22-6,11-4 St	MIZZOU I D:00. Gan	46 27 None.	30 30 9 30 9 11ed for 01:52 82 Fel Total	76 57 #18/18 A Florida b. 15, 20 3-Ptr	)22 • Co	S Iumbi	ARK MIZZO 37 34 ia, M	4 4 10.	Paint 20 32 Sc Le 5 0 Miz	T/0 17 11 ore tiec ad char 8 7 20U 7	2 1 - 2 tin 1 - 2 tin 1 - 2 tin 1 - 2 12 1 - 2 1 2 1 - 2 1 2 1 - 2 1	thance 12 9 nes. 0 times	Bre	eak	11 15
Arka Mis: Last I Large ARK I ARK	Insas Isouri G- ARX 2nd 00.47, MIZZOU 2nd Ist lead - ARK by 21 2nd 19:44, h MIZZOU led for 00 GAME 26 ESERTIC 2 Ansas 82 • 22-6,11-4 SI Player	MIZZOU I D:00. Gan	46 27 None. ne was t	30 30 30 stied for 01:52 <b>82</b> Fel Total FG-FGA	76 57 #18/18 A Florida b. 15, 20 3-Ptr FG-FGA	<b>)22 • Co</b>	S umbi Reb Off	ARK MIZZO 37 34 ia, M Def	4 4 10. 4	Paint 20 32 Sc Le 5 0 • Miz	T/( 17 11 11 11 11 11 11 11 11 11 11 11 11	2 (1 1-2 tin 1	Chance 12 9 hes. D times T	Bre	sak	11 15
Arka Mis: Last I Large ARK I ARK I ARK	Insas ISOUTI GG - ARK 2nd 400.47, MIZZOU 2nd ISG - ARK by 21 2nd - 134.4, MIZZOU 2nd For 00 GAME 26 ESERTIO 2 Interpret 2 Player Trey Wade	MIZZOU I D:00. Gan	46 27 None. ne was	30 30 30 30 30 4 4 4 5 5 5 5 5 5 5 5 5 5 5 5 5	76 57 #18/18 A Florida b. 15, 20 3-Ptr FG-FGA 0-1	<b>22 • Co</b> FT-FTA 0-0	S Reb Off	ARK MIZZO 37 34 ia, M Def 0 7 3	4 4 0. 10 10 6	Paint 20 32 Sc Le 5 0 • Miz PF 0 4 4	T/( 12 11 11 ore tiec ad char ZOU TP	2 (1-2 tin ngged - ( 12 14 1-2 tin ngged - ( 14 1 1-2 tin ngged - ( 14 1-1 tin ngged - ( 14 1	12 9 nes. 1 times 1 times 1 times	Bree 7 7 7	sak , , , , , , , , , , , , , , , , , , ,	11 15 Min 16
Arka Mis: Last I Large ARK I ARK 4 4 4 4 4 4 4 4 4 4 4 4 4 4 4 4 4 4 4	Insas Isouri G- ARK 2nd-00.47, MIZZDU 2nd Isouri 2004	MIZZOU I D:00. Gan	46 27 None. he was t	30 30 30 30 30 30 30 30 4 52 52 52 52 52 52 52 52 52 52	76 57 #18/18 A Florida b. 15, 20 3-Ptr FG-FGA 0-1 1-3	<b>FT-FTA</b> 0-0 0-0	Ret Off 3	ARK MIZZO 34 ia, M Def 0 7 3 5	4 4 10. 10	Paint 20 32 Sc Le 5 0 • Miz 9 PF 0 4 4 4 0	T/( 17 11 11 11 11 11 11 11 11 11 11 11 11	2 1-2 tin nged - 0 14 Arer A 0 3	Chance 12 9 nes. 0 times 0 times TO 1 0	Bree 7 7 7	Stl 0 1 3 0	11 15 Min 16 33
Arka Mis: Last I Large ARK I ARK I Ark ## 03 10 00	Insas Isouri G- ARK 2nd-00.47, MIZZDU 2nd Isouri Asouries (State) - ARK by 21 2nd-13-44, A ed for 38:08. MIZZDU led for 00 CAME 26 ESCORE 26 ESCORE 26 ESCORE 27 ESCORE 26 ESCORE	MIZZOU I D:00. Gan	46 27 None. the was for the second se	30 30 30 30 30 50 50 50 50 50 50 50 50 50 5	76 57 #18/18 A Florida b. 15, 20 3-Ptr FG-FGA 0-1 1-3 2-5 0-2	<b>FT-FTA</b> 0-0 0-0 2-3 6-7 6-6	Reta Off 1 3 3 1 2	ARK MIZZO 34 ia, M Def 0 7 3 5 2	4 4 10. 4 10 10 6 6 4	Paint 20 32 Sc Le 5 0 • Miz 0 • Miz 0 4 4 0 1	T// 12 11 11 11 11 11 11 11 11 11 12 12	Arer A 1 3 1 4	TO 1 1 1 1 1 1 2	Bre 7	Stl 0 1 3 0 0 0	11 15 Min 16 33 38 39 34
Arka Mis: Last I Large ARK I ARK I ARK I 03 10 00 01	Insas Insas Insa G. ARX 6047, MIZZOU 2n. Sat lead - ARX by 21 2nd -19:44, N GAME 26 Sat 2010 Led for 00 GAME 26 Sat 2- 62-6,11-4 SI Player Trey Wade Jaylin Williams Stanley Umude JD Notae	MIZZOU I D:00. Gan	46 27 None. he was b f f f g g g g	30 30 30 30 30 50 50 50 50 50 50 50 50 50 5	76 57 #18/18 A Florida b. 15, 20 3-Ptr FG-FGA 0-1 1-3 1-3 2-5	FT-FTA 0-0 0-0 2-3 6-7	Reb Off 1 3 3 1 2 1	ARK MIZZO 34 ia, M Def 0 7 3 5 2 5	4 4 10. 4 10. 1 10 6 6 4 6	Paint 20 32 Sc Le 5 0 • Miz 0 • Miz 0 4 4 0 1 4	T/( 17 11 11 11 11 11 11 11 11 12	2 (1-2 tin lingged - (1) 2 (1) 2 (1) 4 (1)	Chance 12 9 hes. 0 times TO 1 0 1 1 2 0	Bre 7777	Stl 0 1 3 0	11 15 Min 16 33 38 39 34 28
Arka Mis: Last I Large ARK I ARK 03 10 00 01 05	Insas Isouri G- ARK 2nd-00.47, MIZZDU 2nd Isouri Assas ed for 38:08. MIZZDU led for 00 CAME 26 ESCHOL 20 Player Trey Wade Jaylin Williams Stanley Umude JD Notae Au'Diese Toney	MIZZOU I D:00. Gan	46 27 None. he was b f f f g g g g	30 30 30 30 30 50 50 50 50 50 50 50 50 50 5	76 57 #18/18 A Florida b. 15, 20 3-Ptr FG-FGA 0-1 1-3 2-5 0-2	<b>FT-FTA</b> 0-0 0-0 2-3 6-7 6-6	Reta Off 1 3 3 1 2	ARK MIZZO 34 ia, M Def 0 7 3 5 2	4 4 10. 4 10 10 6 6 4	Paint 20 32 Sc Le 5 0 • Miz 0 • Miz 0 4 4 0 1	T// 12 11 11 11 11 11 11 11 11 11 12 12	Arer A 1 3 1 4	TO 1 1 1 1 1 1 2	Bre 7	Stl 0 1 3 0 0 0	11 15 Min 16 33 38 39 34
Arka Mis: Last I Large ARK I ARK I 4 4 4 4 4 4 4 03 10 00 01 05 04	Insas Isouri G- ARX 2nd 00:47, MI2ZDU 2nd Isea - ARK by 21 2nd-18:4A, A ed for 38:08. MI2ZDU led for 00 GAME 26 Stanley Compared and the second Player Trey Wade Jaylin Williams Stanley Umude JD Notae Au'Diese Toney Davonte Davis	MIZZOU I D:00. Gan	46 27 None. he was b f f f g g g g	30 30 30 30 30 50 50 50 50 50 50 50 50 50 5	76 57 #18/18 A Florida b. 15, 20 3-Ptr FG-FGA 0-1 1-3 1-3 2-5 0-2 2-3	FT-FTA 0-0 0-0 2-3 6-7 6-6 3-4	Reb Off 1 3 3 1 2 1	ARK MIZZO 37 34 6a, M Def 0 7 3 5 2 5 0 0 0	4 4 10. 4 10. 4 10 6 6 4 6 0 0	Paint 20 32 Sc Le 5 0 • Miz 0 • Miz 0 4 4 0 1 4	T// 12 11 11 11 11 11 11 11 11 11 12 12 12 1	Arer A 1 4 0 3 1 3 1 4	Chance 12 9 hes. 0 times TO 1 0 1 1 2 0	Bre 7777	Stl 0 1 3 0 0 0 0	11 15 Min 16 33 38 39 34 28
Arka Mis: Last I Large ARK I ARK I 0 0 0 0 0 0 0 0 0 0 0 0 0 0 0 0 0 0 0	Insas Isouri GG ARX 2nd 0047, MIZZOU 2nd Ist laad - ARK by 21 2nd-1944, h GAME 26 Isource 26 Isource 26 Isource 27 Ansas 82 • 22-6,11-4 SI Player Trey Wade Jaylin Williams Stanley Umude JD Notae Au'Diese Toney Davonte Davis Chris Lykes	MIZZOU I D:00. Gan	46 27 None. he was b f f f g g g g	30 30 30 30 30 50 50 50 50 50 50 50 50 50 5	76 57 #18/18 A Florida b. 15, 20 3-Ptr FG-FGA 0-1 1-3 1-3 2-5 0-2 2-3	FT-FTA 0-0 0-0 2-3 6-7 6-6 3-4 0-0 0-0	Ret Off 1 3 1 2 1 0	<b>37</b> <b>34</b> <b>36</b> <b>37</b> <b>36</b> <b>37</b> <b>37</b> <b>36</b> <b>37</b> <b>36</b> <b>5</b> <b>2</b> <b>5</b> <b>0</b>	4 4 10. 4 10 10 6 6 4 6 0	Paint 20 32 Sc Le 5 0 • Miz 0 • Miz 0 4 4 0 1 4	T// 12 11 11 11 11 11 11 11 11 11 12 12 12 1	Arer A 1 4 0 3 1 3 1 4	Chance 12 9 hes. 0 times TO 1 0 1 1 2 0	Bre 7777	Stl 0 1 3 0 0 0 0	11 15 Min 16 33 38 39 34 28
Arka Mis: Last I Large ARK I ARK I 0 0 0 0 0 0 0 0 0 0 0 0 0 0 0 0 0 0 0	Insas Insas Isouri G- ARX And 00.47, MIZZOU Zu Ist Isad - ARX by 21 2nd 1944, A MIZZOU Ied for 00 GAME 26 ESCHOL 200 Ansas 82 • 22-6,11-4 SI Player Trey Wade Jaylin Williams Stanley Umude JD Notae Au'Diese Toney Davonte Davis Chris Lykes Kamani Johnson	MIZZOU I D:00. Gan	46 27 None. he was b f f f g g g g	30 30 30 30 30 50 50 50 50 50 50 50 50 50 5	76 57 #18/18 A Florida b. 15, 20 3-Ptr FG-FGA 0-1 1-3 1-3 2-5 0-2 2-3	FT-FTA 0-0 0-0 2-3 6-7 6-6 3-4	Reb Off 1 3 3 1 2 1 0 0	ARK MIZZO 37 34 6a, M Def 0 7 3 5 2 5 0 0 0	4 4 10. 4 10. 4 10 6 6 4 6 0 0	Paint 20 32 Sc Le 5 0 • Miz 0 • Miz 0 4 4 0 1 4	T// 12 11 11 11 11 11 11 11 11 11 12 12 12 1	Arer A 1 4 0 3 1 3 1 4	Chance 12 9 hes. 0 times TO 1 0 1 1 2 0 0 0 0 0	Bre 7777	Stl 0 1 3 0 0 0 0	11 15 Min 16 33 38 39 34 28
Arka Mis: Last I Large ARK I ARK I 0 0 0 0 0 0 0 0 0 0 0 0 0 0 0 0 0 0 0	Insas Insas General Content General Content International Conten	MIZZOU U I:00. Gan	46 27 None. the was the was the was the two sets of two sets of the two sets of tw	30 30 30 30 30 40 56-FGA 0-1 7-13 4-10 7-18 3-9 7-10 1-2 0-0 29-63	76 57 #18/18 A Florida b. 15, 20 3-Ptr FG-FGA 0-1 1-3 1-3 1-3 2-5 0-2 2-3 1-1 0-0 7-18	FT-FTA 0-0 0-0 2-3 6-7 6-6 3-4 0-0 0-0 17-20	Ret Off 1 3 3 1 2 1 0 0 1 1 2	ARK MIZZO 37 34 ia, M Def 0 7 3 5 2 5 0 0 5 27	4 4 10. 10 10 6 6 4 6 0 0 6 39	Paint 20 32 Sc Le 5 0 ► Miz PF 0 4 4 0 1 4 3 2 18	T//(17 17 17 17 17 17 17 17 17 20 10 15 11 22 12 19 3 0	Arer Arer A 1 3 1 3 1 4 1 0	Chance 12 9 hes. 0 times 7 7 1 0 1 1 0 1 1 2 0 0 0 1 1 1 2 0 0 1 1 1 1 1 1 1 1 1 1 1 1 1	Bree 7 7 7 7 7 7 7 7 7 7 7 7 7 7 7 7 7 7	Stl 0 1 3 0 0 0 1 0 5	Min 16 33 38 39 34 28 9 34 28 9 34 200
Arka Mis: Last I Large ARK I ARK I 0 0 0 0 0 0 0 0 0 0 0 0 0 0 0 0 0 0 0	Insas Insas General Content General Content Intention Content Intention Content Intention Content Intention Intentio	46.7%	46 27 None. re was f f f g g g g s	30 30 30 30 30 50 50 50 50 50 50 50 50 50 5	76 57 #18/18 A Florida 5. 15, 20 3-Ptr FG-FGA 0-1 1-3 2-5 0-2 2-3 1-1 0-0 7-18 5-33 45	FT-FTA 0-0 0-0 2-3 6-7 6-6 3-4 0-0 0-0 17-20 5% Ga	Reb Off 1 3 3 1 2 1 0 0 1 1 2 1 0 0 1 1 2 me: 2	ARK MIZZO 37 34 ia, M Def 0 7 3 5 2 5 0 0 5 27	4 4 0. 4 10. 1 10 6 6 4 6 0 0 6 39	Paint 20 32 Sc Le 5 0 • Miz • Miz • Miz 0 4 4 0 1 4 3 2	T//(17 17 17 17 17 17 17 17 17 20 10 15 11 22 12 19 3 0	Arer Arer A 1 3 1 3 1 4 1 0	Chance 12 9 hes. 0 times 7 7 1 0 1 1 0 1 1 2 0 0 0 1 1 1 2 0 0 1 1 1 1 1 1 1 1 1 1 1 1 1	Bree 7 7 7 7 7 7 7 7 7 7 7 7 7 7 7 7 7 7	Stl 0 1 3 0 0 0 1 0 0 5	11 15 Min 16 33 38 39 34 28 9 34 200 200 Deadball
Arka Mis: Last I Large ARK I ARK I 0 0 0 0 0 0 0 0 0 0 0 0 0 0 0 0 0 0 0	Insas Isouri GG ARX 2nd 0047, MIZZDU 2nd Isteal - ARK by 21 2nd-154.4 h ed for 38:08. MIZZDU led for 00 GAME 26 Stalley 22 2nd-154.4 h Stalley 22 2nd-154.4 h Player Trey Wade Jaylin Williams Stanley Umude JD Notae Au'Diese Toney Davonte Davis Chris Lykes Kamani Johnson Team Totals FG % 1st Half: 14-30	MIZZOU U I:00. Gan	46 27 None. te was f f f g g g g	30 30 30 30 30 50 50 50 50 50 50 50 50 50 5	76 57 **********************************	22 • Co FT-FTA 0-0 0-0 2-3 6-7 6-6 3-4 0-0 0-0 17-20 5% Ga 3% Ga	Ret Off 1 3 3 1 2 1 0 0 1 1 2 1 0 0 1 1 2 me: 2	ARK MIZZO 37 34 ia, M Def 0 7 3 5 2 5 0 0 5 27 29-63 7-18	4 4 10. 4 10. 4 10. 6 6 6 4 6 0 0 6 39 44 33	Paint 20 32 Sc Le 5 0 ► Miz PF 0 4 4 0 1 4 3 2 18 5.0%	T//(17 17 17 17 17 17 17 17 17 20 10 15 11 22 12 19 3 0	Arer Arer A 1 3 1 3 1 4 1 0	Chance 12 9 hes. 0 times 7 7 1 0 1 1 0 1 1 2 0 0 0 1 1 1 2 0 0 1 1 1 1 1 1 1 1 1 1 1 1 1	Bree 7 7 7 7 7 7 7 7 7 7 7 7 7 7 7 7 7 7	Stl 0 1 3 0 0 0 1 0 0 5	11 15 Min 16 33 38 39 34 28 9 3 4 200 Deadball
Arka Miss Last I Large ARK I ARK 03 10 00 01 05 04 11 20	Insas Isouri G. ARX And 0047, MIZZOU 2n st lead - ARK by 21 2nd 19:44, N MIZZOU led for 30 GAME 26 GAM	46.7% 83.3%	46 27 None. te was f f f g g g g	30 30 30 30 30 30 30 50 50 50 50 50 50 50 50 50 50 50 50 50	76 57 **********************************	22 • Co FT-FTA 0-0 0-0 2-3 6-7 6-6 3-4 0-0 0-0 17-20 5% Ga 3% Ga	Reb Off 1 3 3 1 2 1 0 0 0 1 12 me: 2 2 me: 2	ARK MIZZO 37 34 ia, M Def 0 7 3 5 2 5 0 0 5 27 29-63 7-18	4 4 10. 4 10. 4 10. 6 6 6 4 6 0 0 6 39 44 33	Paint 20 32 Sc Le 5 0 • Miz 0 • Miz 0 0 4 4 0 1 4 4 0 1 1 4 3 2 2 18 5.0%	T//(17 17 17 17 17 17 17 17 17 20 10 15 11 22 12 19 3 0	Arer Arer A 1 3 1 3 1 4 1 0	Chance 12 9 hes. 0 times 7 7 1 0 1 1 0 1 1 2 0 0 0 1 1 1 2 0 0 1 1 1 1 1 1 1 1 1 1 1 1 1	Bree 7 7 7 7 7 7 7 7 7 7 7 7 7 7 7 7 7 7	Stl 0 1 3 0 0 0 1 0 0 5	11 15 Min 16 33 38 39 34 28 9 3 3 4 28 9 3 200 Deadball
Arka Miss Last I Large ARK I ARK 03 10 00 01 05 04 11 20	Insas Isouri G. ARK 2nd:0047, MIZZDU 2nd: Isteal - ARK by 21 2nd:19:44, A ed for 38:08. MIZZDU led for 00 CAME 26 ESCOPED 2 Isouries and the second second second second Player Trey Wade Jaylin Williams Stanley Umude JD Notae JD Notae Au'Diese Toney Davonte Davis Chris Lykes Kamani Johnson Team Totals Ist Half: 14-30 36'5% 1st Half: 4-9	46.7% 83.3%	46 27 None. te was f f f g g g g	30 30 30 30 30 30 30 50 50 50 50 50 50 50 50 50 50 50 50 50	76 57 **********************************	22 • Co FT-FTA 0-0 0-0 2-3 6-7 6-6 3-4 0-0 0-0 17-20 5% Ga 3% Ga	Reb Off 1 3 3 1 2 1 0 0 0 1 12 me: 2 2 me: 2	ARK MIZZO 37 34 ia, M Def 0 7 3 5 2 5 0 0 5 27 29-63 7-18	4 4 10. 4 10. 4 10. 6 6 6 4 6 0 0 6 39 44 33	Paint 20 32 Sc Le 5 0 • Miz 0 • Miz 0 0 4 4 0 1 4 4 0 1 1 4 3 2 2 18 5.0%	T//(17 17 17 17 17 17 17 17 17 20 10 15 11 22 12 19 3 0	Arer Arer A 1 3 1 3 1 4 1 0	Chance 12 9 hes. 0 times 7 7 1 0 1 1 0 1 1 2 0 0 0 1 1 1 2 0 0 1 1 1 1 1 1 1 1 1 1 1 1 1	Bree 7 7 7 7 7 7 7 7 7 7 7 7 7 7 7 7 7 7	Stl 0 1 3 0 0 0 1 0 0 5	11 15 Min 16 33 38 39 34 28 9 3 3 4 28 9 3 200 Deadball
Arka Miss Last I Large ARK I ARK 03 10 00 01 05 04 11 20	Insas Isouri G. ARX And 0047, MIZZOU 2n st lead - ARK by 21 2nd 19:44, N MIZZOU led for 30 GAME 26 GAM	46.7% 83.3%	46 27 None. te was f f f g g g g	30         30<	76 57 57 <b>FIGHORIZA</b> 50 50 50 50 50 50 50 50 50 50 50 50 50	FT-FTA           0-0           0-3           6-7           6-6           3-4           0-0           0-0           17-20           5%         Ga           7%         Ga	S Ret Off 1 3 3 1 2 1 0 0 1 12 me: 1 Ret Ret	ARK MIZZO 37 34 ia, M Def 0 7 3 5 2 5 0 0 0 5 27 27 29-63 7-18 17-20	4 1 1 1 1 1 1 1 1 1 1 1 1 1	Paint 20 32 Sc Le 5 0 Miz 7 0 4 4 0 1 4 3 2 18 5.0%	T/(12) 111 111 111 111 111 111 111 111 111	Arer Arer A 1 3 1 3 1 4 1 0	Chance 12 9 hes. 0 times 7 7 1 0 1 1 0 1 1 2 0 0 0 1 1 1 2 0 0 1 1 1 1 1 1 1 1 1 1 1 1 1	Bik 0 0 0 0 0 0 2 0 0 0 0 2 2	Stl 0 1 3 0 0 0 1 0 5	11 15 Min 16 33 38 39 34 28 9 34 28 9 3 3 200 Deadball
Arka Miss Last I Large ARK I ARK I 03 10 00 01 05 04 11 20	Insas Issuri Ga ARX 2nd 0047, MIZZDU 2nd Isteal - ARK by 21 2nd-18-4A, h ed for 38:08. MIZZDU led for 00 GAME 26 Staal - Star 20 2 2 - 6, 11-4 SI Player Trey Wade Jaylin Williams Stanley Umude JD Notae Au'Diese Toney Davonte Davis Chris Lykes Kamani Johnson Team Totals FG % 1st Half: 14-30 3FG % 1st Half: 14-30 3FG % 1st Half: 14-30 arG % 1st Half: 1	46.7% 83.3%	46 27 None. te was f f f g g g g	30 30 30 30 30 50 50 50 50 50 50 50 50 50 50 50 50 50	76 57 **********************************	22 • Co FT-FTA 0-0 0-0 2-3 6-7 6-6 3-4 0-0 0-0 17-20 5% Ga 3% Ga	Ret Off 1 3 3 1 2 1 0 0 1 12 me: 1	ARK MIZZO 37 34 boound Def 0 7 7 3 5 2 2 5 0 0 5 27 29-63 7-18 17-20 boound Def	4 1 1 1 1 1 1 1 1 1 1 1 1 1	Paint 20 32 Sc Le 5 0 Miz 0 4 4 0 1 4 4 0 1 4 3 2 2 18 5.0%	T//(17 17 17 17 17 17 17 17 17 20 10 15 11 22 12 19 3 0	Arer Arer A 1 3 1 3 1 4 1 0	Chance 12 9 hes. 0 times 7 7 1 0 1 1 0 1 1 2 0 0 0 1 1 1 2 0 0 1 1 1 1 1 1 1 1 1 1 1 1 1	Bree 7 7 7 7 7 7 7 7 7 7 7 7 7 7 7 7 7 7	Stl Stl	Min 11 15 Min 16 33 38 39 9 34 28 9 3 34 28 9 3 200 Deedball Leedball 2,1 Min
Arka Miss Last I Large ARK I 03 10 00 01 05 04 11 20 Flo	Insas Isouri G. ARX 04 0047, MIZZU 27 st lead - ARK by 21 2nd 19:44, N MIZZU Hel for 30 GAME 26 St and 20 Higgs of 19:44, N MIZZU Hel for 30 Ansas 82 • 22-6,11-4 SI Player Trey Wade Jaylin Williams Stanley Umude JD Notae Au Diese Toney Davonte Davis Chris Lykes Kamani Johnson Team Totals FG % 1st Half: 14-30 3FG % 1st Half: 4-9 FT % 1st Half: 5-6 rida 74 • 17-11,7-8 SECC Player Anthony Duruji	46.7% 83.3%	46 27 None. te was f f f g g g g	30         30<	76 57 57 <b>#118/18 A</b> Florida 5. 15, 20 <b>3</b> -Ptr FG-FGA 0-1 1-3 2-5 0-2 2-3 1-1 0-0 7-18 5-33 45 3-Ptr FG-FGA 85 3-Ptr FG-FGA 2-3	22 • Co FT-FTA 0-0 0-0 2-3 6-7 6-6 3-4 0-0 0-0 17-20 5% Ga 3% Ga 3% Ga 3% Ga 3% Ga 3% FT-FTA 0-0	S Rete Off 1 3 3 1 2 1 0 0 1 12 me: 1 Rete Met Off 1 3 3 1 2 1 0 0 1 1 3 3 1 2 1 0 0 1 1 3 3 1 2 1 0 0 1 1 3 3 1 2 1 0 0 0 1 1 3 3 1 0 0 0 1 1 1 3 3 1 1 0 0 0 1 1 1 3 3 1 1 0 0 0 1 1 1 1 0 0 0 1 1 1 1 0 0 0 1 1 1 1 0 0 0 1 1 1 1 1 1 1 1 1 1 1 1 1	ARK MIZZO 37 34 ia, M Def 0 7 3 5 2 5 0 0 0 5 27 29-63 7-18 (7-20 Def 4	4 10. 4 10. 4 10. 6 10 10 6 6 4 4 339 4 339 15 Tot 5	Paint 20 32 Sc Le 5 0 ► Miz 5 0 ► Miz 18 5.0% PF 18 5.0% PF 2	T/( 1) 11 11 11 11 11 11 10 11 11 12 12 12 12 12 12 12 12 12 12 12	Arer Arer 13 13 Arer 13	12 9 nes. D times 0 times 10 1 1 1 2 0 0 0 1 1 6	Blk 0 0 0 0 0 0 0 0 0 0 0 0 0 0 0 0 0 0 0	Stl 0 1 3 0 0 0 1 1 0 5 5	Min 11 15 Min 16 33 38 39 34 200 Deadball Rebounds 2,1 Min 24
Arka Mis: Last L Large Ark I Ark 10 00 01 00 01 05 04 11 20 Flo ##	Insas Issuri Ga ARX 2nd 0047, MIZZDU 2nd Isteal - ARK by 21 2nd-18-4A, h ed for 38:08. MIZZDU led for 00 GAME 26 Staal - Star 20 2 2 - 6, 11-4 SI Player Trey Wade Jaylin Williams Stanley Umude JD Notae Au'Diese Toney Davonte Davis Chris Lykes Kamani Johnson Team Totals FG % 1st Half: 14-30 3FG % 1st Half: 14-30 3FG % 1st Half: 14-30 arG % 1st Half: 1	46.7% 83.3%	46 27 None. The was th	30         30<	76 57 57 <b>#18/18 /</b> Florida 5. 15, 20 3-Ptr FG-FGA 0-1 1-3 1-3 2-5 0-2 2-3 1-1 0-0 7-18 5-33 45 3-9 3-34 5-33 45 3-Ptr 7-18 5-33 45 3-Ptr 7-18	FT-FTA           0-0           0-2-3           6-7           6-6           3-4           0-0           17-20           5%           Ga           3%           Ga           7%           FT-FTA	Reb Off 1 3 3 1 2 1 0 0 0 1 12 me: 1 Reb Off 6 0 0 0 1 1 2 9 0 0 0 0 1 1 2 9 0 0 0 1 1 2 1 2 1 9 0 0 1 1 2 1 1 9 0 1 1 1 2 1 1 1 1 2 1 1 1 1 1 1 1 1 1 1	ARK MIZZO 37 34 boound Def 0 7 7 3 5 2 2 5 0 0 5 27 29-63 7-18 17-20 boound Def	4 1 1 1 1 1 1 1 1 1 1 1 1 1	Paint 20 32 Sc Le 5 0 ► Miz 5 0 ► Miz 5 0 ► 5 ► ► 5 ► 5 ► 5 ► 5 ► 5 ► 5 ► 5 ► 5 ► ►	T/(12) 111 111 111 111 111 111 111 111 111	Aren Aren 13 13	TO TO	BIK BIK BIK	Stl Stl	Min 11 15 Min 16 33 38 39 9 34 28 9 3 34 28 9 3 200 Deedball Leedball 2,1 Min
Arka Mis: Last L Large Ark I 4 4 4 10 00 01 00 01 00 01 05 04 11 20 Flo ## 04	Insas Isouri G. ARX 04 0047, MIZZU 27 st lead - ARK by 21 2nd 19:44, N MIZZU Hel for 30 GAME 26 St and 20 Higgs of 19:44, N MIZZU Hel for 30 Ansas 82 • 22-6,11-4 SI Player Trey Wade Jaylin Williams Stanley Umude JD Notae Au Diese Toney Davonte Davis Chris Lykes Kamani Johnson Team Totals FG % 1st Half: 14-30 3FG % 1st Half: 4-9 FT % 1st Half: 5-6 rida 74 • 17-11,7-8 SECC Player Anthony Duruji	46.7% 83.3%	46 27 None. re was l f f f g g g g g f f f f f f f f f f f	30         30<	76 57 57 <b>#118/18 A</b> Florida 5. 15, 20 <b>3</b> -Ptr FG-FGA 0-1 1-3 2-5 0-2 2-3 1-1 0-0 7-18 5-33 45 3-Ptr FG-FGA 85 3-Ptr FG-FGA 2-3	22 • Co FT-FTA 0-0 0-0 2-3 6-7 6-6 3-4 0-0 0-0 17-20 5% Ga 3% Ga 3% Ga 3% Ga 3% Ga 3% FT-FTA 0-0	S Rete Off 1 3 3 1 2 1 0 0 1 12 me: 1 Rete Met Off 1 3 3 1 2 1 0 0 1 1 3 3 1 2 1 0 0 1 1 3 3 1 2 1 0 0 1 1 3 3 1 2 1 0 0 0 1 1 3 3 1 0 0 0 1 1 1 3 3 1 1 0 0 0 1 1 1 3 3 1 1 0 0 0 1 1 1 1 0 0 0 1 1 1 1 0 0 0 1 1 1 1 0 0 0 1 1 1 1 1 1 1 1 1 1 1 1 1	ARK MIZZO 37 34 ia, M Def 0 7 3 5 2 5 0 0 0 5 27 29-63 7-18 (7-20 Def 4	4 10. 4 10. 4 10. 6 10 10 6 6 4 4 339 4 339 15 Tot 5	Paint 20 32 Sc Le 5 0 ► Miz 5 0 ► Miz 18 5.0% PF 18 5.0% PF 2	T/( 1) 11 11 11 11 11 11 10 11 11 12 12 12 12 12 12 12 12 12 12 12	Arer Arer 13 13 Arer 13	12 9 nes. D times 0 times 10 1 1 1 2 0 0 0 1 1 6	Blk 0 0 0 0 0 0 0 0 0 0 0 0 0 0 0 0 0 0 0	Stl 0 1 3 0 0 0 1 1 0 5 5	Min 11 15 Min 16 33 38 39 34 200 Deadball Rebounds 2,1 Min 24
Arka Mis: Last I Large Ark I 03 10 00 01 05 04 11 20 Flo ## 04 12	Insas Insas Insas Insa Ins	46.7% 83.3%	46 27 None. re was to f f f g g g g g f f f f f f f f f f f	30         30         30           30         30         9           idead for 01:52           B2         Fe           FG         60           7-13         4-10           7-13         4-10           7-13         7-10           1-2         0-0           0-1         7-10           1-2         0-0           0-3         40 half:           40 half:         12           Total         Half:           Total         Half:           70-10         10-16	76 57 **********************************	22 • Co FT-FTA 0-0 0-0 2-3 6-7 6-6 3-4 0-0 0-0 17-20 5% Ga 3-4 0-0 0-0 17-20 5% Ga 5% Ga 5% Ga 6 6 6 7% 6-7 6-7 6-7 17-20 17-	S Rett Off 1 3 3 1 2 1 0 0 1 12 me: 2 me: 1 Rett Off 1 12 Rett 0 0 1 1 2 1 0 0 1 1 2 1 1 1 2 1 1 2 1 1 2 1 1 2 1 1 2 1 1 2 1 1 2 1 1 2 1 1 1 2 1 1 2 1 1 2 1 1 2 1 1 2 1 1 2 1 1 2 1 1 1 2 1 1 2 1 1 2 1 1 2 1 1 2 1 1 2 1 1 1 2 1 1 2 1 1 1 2 1 1 1 2 1 1 1 2 1 1 1 2 1 1 1 1 1 1 1 1 1 1 1 1 1	ARK MIZZO 37 34 ia, M Def 0 7 3 5 2 5 0 0 5 27 29-63 7-18 17-20 Def 27 29-63 7-18 17-20 Def 4 4	4 10. 4 10. 4 10. 4 10 10 6 6 4 4 339 4 339 4 339 15 10 10 10 10 10 10 10 10 10 10	Paint 20 32 50 0 Miz 50 0 9 Miz 6 0 4 4 4 0 1 4 4 3 2 18 6.0% 9 8.5.0%	T/( 17/ 111 111 111 111 111 111 111	A C C C C C C C C C C C C C C C C C C C	TO 12 9 hes. 0 1 0 1 0 1 0 1 0 1 1 0 1 1 2 0 0 1 1 2 0 1 1 1 1 1 1 1 1 1 1 1 1 1	Blk 0 0 0 0 0 0 0 0 0 0 0 0 0 0 0 0 0 0 0	Stl 0 1 3 0 0 0 1 1 0 0 5 5 5 5 5	Min 15 15 15 15 15 15 15 15 15 15 15 15 15
Arka Mis: Last I Large Ark I 03 10 00 01 05 04 11 20 Flo ## 04 12 00	Insas Isouri Generation 2017, MIZZDU 2017 Isteal - ARK 2014 0047, MIZZDU 2017 Isteal - ARK 2017 Isteal	46.7% 83.3%	46 27 None. he was t f f f g g g g g g g g g g f f f f g g g g g g g f f f f f g g g g g g g g g	30         30<	76 57 57 <b>FIGHOLD</b> 57 <b>FIGHOLD</b> 50 57 <b>FIGHOLD</b> 50 57 57 57 57 57 57 57 57 57 57 57 57 57	22 • Co FT-FTA 0-0 0-0 2-3 6-7 6-6 7-7 6-6 3-4 0-0 0-0 17-20 5% Ga 3% Ga 3% Ga 3% Ga 3% Ga 9-10 0-0 9-10 0-0	S Rete Off 1 3 3 1 2 1 0 0 1 12 me: 1 Rete Off 1 2 0 0 1 12 0 0 0 1 12 0 0 0 1 0 0 1 0 0 1 0 0 0 1 0 0 0 1 0 0 0 0 1 0 0 0 0 0 0 0 0 0 0 0 0 0	ARK MIZZO 37 34 000000 0 7 3 5 2 7 3 5 2 5 0 0 5 2 7 2 7 2 7 2 7 2 7 2 7 2 7 2 7 2 7 2	4 4 5 7 Tot 1 10 6 6 4 4 6 0 0 6 39 4 339 8 7 Tot 5 6 2	Paint 20 32 Sc Le 50 0 PF 0 4 4 0 1 4 4 0 1 4 3 2 18 5.0% PF 2 3 2 2 2 2 2 2 2 2 2 2 2 2 2	T/( 177 111 ore tiec ad char TP 0 15 111 22 12 12 12 13 0 82 TP 8 29 0	Arer A A A A A A A A A A A A A A A A A A	TO 12 9 hes. 0 1 1 0 1 1 0 1 1 0 1 1 1 1 1 1 1 1 1 1 1 1 1	Blk 0 0 0 0 0 0 0 0 0 0 0 0 0 0 0 0 0 0 0	Stl 0 1 3 0 0 0 1 0 5 5 5 5 5 5 1 0 0 0 1 1	Min           11           15           Min           16           33           39           34           28           9           3           200           Deadball           Deadball           201           Deadball           202           Min           24           35           30
Arka Miss Last I Large Ark 03 10 00 01 05 04 11 20 Flo ## 04 12 00 22	Insas Issuri Issuri IG- ARX 2nd 0047, MIZOU ISSURIA 200 ISSURIA 2	46.7% 83.3%	46 27 None. ne was t f f f g g g g g g f f f f f g g g g f f f g g g g f f f g g g g g g g g f	30         30<	76 57 57 <b>***</b> <b>***</b> <b>***</b> <b>***</b> <b>***</b> <b>***</b> <b>***</b> <b>***</b> <b>***</b> <b>***</b> <b>***</b> <b>***</b> <b>***</b> <b>***</b> <b>***</b> <b>***</b> <b>***</b> <b>***</b> <b>***</b> <b>***</b> <b>***</b> <b>***</b> <b>***</b> <b>***</b> <b>***</b> <b>***</b> <b>***</b> <b>***</b> <b>***</b> <b>***</b> <b>***</b> <b>***</b> <b>***</b> <b>***</b> <b>***</b> <b>***</b> <b>***</b> <b>***</b> <b>***</b> <b>***</b> <b>***</b> <b>***</b> <b>***</b> <b>***</b> <b>***</b> <b>***</b> <b>***</b> <b>***</b> <b>***</b> <b>***</b> <b>***</b> <b>***</b> <b>***</b> <b>***</b> <b>***</b> <b>***</b> <b>***</b> <b>***</b> <b>***</b> <b>***</b> <b>***</b> <b>***</b> <b>***</b> <b>***</b> <b>***</b> <b>***</b> <b>***</b> <b>***</b> <b>***</b> <b>***</b> <b>***</b> <b>***</b> <b>***</b> <b>***</b> <b>***</b> <b>***</b> <b>***</b> <b>***</b> <b>***</b> <b>***</b> <b>***</b> <b>***</b> <b>***</b> <b>***</b> <b>***</b> <b>***</b> <b>***</b> <b>***</b> <b>***</b> <b>***</b> <b>***</b> <b>***</b> <b>***</b> <b>***</b> <b>***</b> <b>***</b> <b>***</b> <b>***</b> <b>***</b> <b>***</b> <b>***</b> <b>***</b> <b>***</b> <b>***</b> <b>***</b> <b>***</b> <b>***</b> <b>***</b> <b>***</b> <b>***</b> <b>**</b> <b>**</b> <b>**</b> <b>**</b> <b>**</b> <b>***</b> <b>***</b> <b>*****</b> <b>*************</b>	22 • Co FT-FTA 0-0 2-3 6-7 6-6 3-4 0-0 0-0 17-20 5% Ga 3% Ga 3% Ga 7% Ga	S Rete Off 1 3 3 1 2 1 0 0 1 12 me: 1 Rete Off 1 12 me: 2 0 0 0 0 0 0 0 0 0 0 0 0 0	ARK MIZZO 37 34 10, M 10	4 4 1 1 1 1 1 1 1 1 1 1 1 1 1	Paint 20 32 Sc Le 50 0 PF 0 4 4 0 1 4 3 2 18 5.0% PF 2 3 2 2 2 2	T// 177 111 ore tiec ad char 2001 / 7 7 7 7 7 9 9 3 0 15 11 22 12 12 12 12 12 13 0 8 2 9 9 9 3 0 0 82	Aren Aren 1 - 2 tin 2 4 4 - 0 3 1 3 1 4 1 0 1 3 1 4 1 0 1 3 5 4	TO 12 9 nes. 0 times TO 1 0 1 1 2 0 0 0 0 1 1 2 0 1 2 1 2 1 2 1 1 1 1 1 1 1 1 1 1 1 1 1	Blk 0 0 0 0 0 0 0 0 0 0 0 0 0 0 0 0 0 0 0	Stl 0 1 3 0 0 0 1 0 5 5 5 5 5 1 1 1	Min 11 15 Min 16 33 38 39 34 200 Deadball 2,1 Min 24 35 30 34
Arka Mis: Last I Large ARK I 03 10 00 01 05 04 11 20 	Insas Isouri G. ARK 2nd 00.47, MIZZUU 2nd Isouri 2004 GANE 2nd Steal - ARK by 21 2nd-13-4, A ed for 38:08. MIZZUU led for 00 GAME 26 Stanley 2 - 22-6,11-4 SI Player Trey Wade Jaylin Williams Stanley Umude JD Notae JD Notae JD Notae JD Notae Au Diese Toney Davonte Davis Chris Lykes Kamani Johnson Team Total Ist Half: 4-30 FG % Ist Half: 4-9 FT % Ist Half: 5-6 rida 74 • 17-11,7-8 SECC Player Anthony Duruji Colin Castleton Myreon Jones Tyree Appleby	46.7% 83.3%	46 27 None. ne was t f f f g g g g g g f f f f f g g g g f f f g g g g f f f g g g g g g g g f	30 30 30 50 50 50 50 50 50 50 50 50 50 50 50 50	76 57 **********************************	22 • Co FT-FTA 0-0 0-0 2-3 6-7 6-6 7-7 6-6 7-7 6-6 7-7 6-6 7-7 6-7 6	S Control Con	ARK MIZZO 37 34 000000 0 7 3 5 2 5 0 0 5 27 29-63 7-18 17-20 000000 27 29-63 7-18 17-20 000000 27 29-63 7-18 17-20 000000 27 29-63 7-18 17-20 29-63 7-18 17-20 29-63 7-18 17-20 29-63 7-18 17-20 17-18 17-20 17-18 17-20 17-18 17-20 17-18 17-20 17-18 17-20 17-18 17-20 17-18 17-20 17-18 17-20 17-18 17-20 17-18 17-20 17-18	4 10 4 10 4 10 6 6 4 6 0 6 4 4 6 0 6 39 4 33 8 7 0 6 6 39 4 33 8 7 0 6 6 6 6 6 7 1 1 1 1 1 1 1 1 1 1 1 1 1	Paint 20 32 Sc Le 5 0 PF 0 4 4 4 0 1 1 4 3 2 1 8 5.0% PF 2 3 2 2 1	TP 0 15 11 2001 7 7 7 7 7 7 7 7 7 7 7 7 7 7 7 7 7 7	Arer Arer Arer 13 11 3 11 3 11 3 11 3 11 3 11 3 11	TO 12 9 12 12 10 10 10 10 10 10 10 10 10 10	Blk Blk 0 0 0 0 0 0 0 0 0 0 0 0 0 0 0 0 0 0 0	Stl 0 1 3 0 0 0 1 1 5 5 5 5 1 1 1 1	Min         Min           16         33           38         39           34         28           9         3           200         Deebounds           2,1         Min           24         35           30         34           32         34
Arka Mis: Last I arge ARK I 0 0 0 0 0 0 0 0 0 0 0 0 0 0 0 0 0 0 0	Insas Insas Insas Insa Ins	46.7% 83.3%	46 27 None. ne was t f f f g g g g g g f f f f f g g g g f f f g g g g f f f g g g g g g g g f	30         70         70<	76 57 <b>¥18/18 /</b> <b>Florida</b> 5. <b>15, 2C</b> 3-Ptr FG-FGA 0-1 1-3 1-3 2-5 0-2 2-3 1-1 0-0 7-18 5-3 3-9tr FG-FGA 3-Ptr FG-FGA 3-Ptr FG-FGA 3-Ptr 5-3 3-9tr 5-3tr 5	22 • Co FT-FTA 0-0 2-3 6-7 6-3-4 0-0 0-0 17-20 5% Ga 3% Ga 3% Ga 3% Ga 7% Ga 9-10 0-0 0-0 4-5 1-2 0-0	S Rete Off 1 3 3 1 2 1 0 0 0 1 12 me: 1 Rete Off 1 2 1 0 0 0 1 12 Met Off 1 2 1 0 0 0 1 1 2 1 0 0 0 1 1 2 1 0 0 0 1 1 2 1 0 0 0 1 1 2 1 0 0 0 1 1 0 0 0 1 1 0 0 0 1 1 0 0 0 1 1 0 0 0 1 1 0 0 0 1 1 0 0 0 1 1 0 0 0 1 1 0 0 0 1 1 0 0 0 1 1 0 0 0 1 1 0 0 0 1 1 0 0 0 0 1 1 0 0 0 0 1 1 0 0 0 0 0 1 1 0 0 0 0 1 1 0 0 0 0 0 1 1 0 0 0 0 0 0 0 0 0 0 0 0 0	ARK MIZZO 37 34 000000 0 7 3 5 2 5 0 0 7 7 3 5 2 5 0 0 5 27 29 5 0 0 5 27 29 5 0 0 5 27 29 5 0 0 5 27 20 5 27 20 5 20 5 27 20 5 20 5	4 10 4 10 4 10 6 6 4 4 33 8 10 6 6 4 4 33 8 10 6 6 4 4 33 10 6 6 4 4 33 10 6 6 6 1 5 10 6 6 6 10 6 6 10 6 6 10 10 6 6 10 10 10 10 10 10 10 10 10 10	Paint 20 32 Sc Le 5 0 PF 0 4 4 4 0 1 1 8 5.0% PF 2 3 2 2 1 1	T// 111 ore tiec ad char 2001 TP 0 5 15 15 11 22 12 19 3 0 5 15 11 22 2 12 19 3 0 82 82 9 0 19 9 9 0 0	Arer Arer Arer 13 11 2 4 4 10 13	то 12 9 nes. 0 times 7 1 0 1 1 2 0 0 1 1 2 1 1 2 1 1 2 1 1 2 1 1 1 2 1 1 1 1 1 1 1 1 1 1 1 1 1	Blk 0 0 0 0 0 0 0 0 0 0 0 0 0 0 0 0 0 0 0	Stl 0 1 3 0 0 0 1 1 3 0 0 0 1 1 1 1 0 0 1 1 1 0	Min 11 15 Min 16 33 38 8 39 34 200 9 3 34 200 0 0 200 0 0 2,1 Min 24 35 30 34 2,1 14
Arka Mis: Last I Large Ark I 03 10 00 01 05 04 11 20 01 05 04 11 20 01 05 04 11 20 01 02 20 <i>Hill</i> 12 00 22 24 01 14	Insas Isouri Isouri GG-ARX 2nd 00.47, MIZOU Isouri Alexan ed for 38:08. MIZZOU led for 00 GANE 26 Isouri Alexan Player Trey Wade Jaylin Williams Stanley Umude JD Notae Au'Diese Toney Davonte Davis Chris Lykes Kamani Johnson Team Totals FG % 1st Half: 14-30 3rG % 1st Half: 14-30 3rG % 1st Half: 14-30 3rG % 1st Half: 14-30 Grida 74 • 17-11,7-8 SECC Player Anthony Duruji Colin Castleton Myreon Jones Tyree Appleby Phiandrous Fleming J CJ Felder Kowacie Reeves	46.7% 83.3%	46 27 None. ne was t f f f g g g g g g f f f f f g g g g f f f g g g g f f f g g g g g g g g f	30         30<	76         76           57         57           #18/16 A         Florida           5.15, 20         3-Ptr           FG-FGA         0-1           1-3         1-3           2-5         2-23           1-1         0-0           7-18         33           3-34         45           3-91         3-2-14           85         3-Ptr           FG-FGA         0-3           3-92         2-4           0-3         3-9           2-4         0-1           0-2         2-4	22 • Co FT-FTA 0-0 0-0 2-3 6-7 6-6 3-4 0-0 0-0 17-20 5% Ga 3% Ga 3% Ga 3% Ga 3% Ga 3% Ga 3% Ga 4 5% Ga 3% Ga 4 5% Ga 5% Ga 4 5% Ga 4 5% Ga 4 5% Ga 4 5% Ga 4 5% Ga 4 5% Ga 4 5% Ga 4 5% Ga 4 5% Ga 4 5% Ga 4 5% Ga 4 5% Ga 4 5% Ga 4 5% Ga 4 5% Ga 4 5% Ga 4 5% Ga 4 5% Ga 4 5% Ga 5	S Rete Off 1 3 3 1 2 1 0 0 1 1 2 1 0 0 1 1 2 1 0 0 1 1 2 1 0 0 1 1 2 1 1 0 0 1 1 2 1 1 2 1 1 0 0 0 1 1 2 1 1 0 0 0 1 1 0 0 0 1 1 0 0 0 1 1 0 0 0 1 1 0 0 0 1 1 0 0 0 1 1 0 0 0 1 1 0 0 0 1 1 0 0 0 1 1 0 0 0 1 1 0 0 0 1 1 0 0 0 1 1 0 0 0 1 1 0 0 0 1 1 0 0 0 0 1 1 0 0 0 0 1 1 0 0 0 0 1 1 0 0 0 0 1 1 0 0 0 0 0 1 0 0 0 0 0 0 0 0 0 0 0 0 0	ARK MIZZO 37 34 ia, M Def 0 7 3 5 2 5 0 0 5 27 29-63 77-18 17-20 0 0 0 5 27 29-63 77-18 17-20 0 0 0 5 2 7 29-63 20 20 20 20 20 20 20 20 20 20 20 20 20	4 1 1 1 1 1 1 1 1 1 1 1 1 1	Paint 20 32 Sc Le 50 0 Miz 50 0 4 4 4 0 1 4 4 0 1 4 4 3 2 2 1 1 1 1	T/( 11 11 000 tiec ad char 200 1 15 15 11 122 12 19 3 0 0 82 19 82 19 9 0 0 19 9 9 0 0 0 0 0 0	A A A A A A A A A A A A A A	TO 12 9 10 10 10 10 10 10 10 10 10 10	Blk 0 0 0 0 0 0 0 0 0 0 0 0 0 0 0 0 0 0 0	Stl 0 1 3 0 0 0 1 0 0 0 1 0 0 0 1 1 0 0 0 1 1 1 0 0 0 0 1 1 1 0	Min 11 15 Min 16 33 38 39 9 3 4 200 Decadball Rebounds 2,1 Min 24 35 30 34 32 14 34 32 8 8 9 3 3 14 34 35 2,1 1 15 16 16 33 38 39 30 34 2,1 16 33 30 34 30 34 30 34 30 34 30 34 30 34 30 34 30 34 30 34 30 34 30 30 34 30 30 34 30 30 34 30 30 34 30 30 30 30 30 30 30 30 30 30 30 30 30
Arka Mis: Last I Large Ark I 03 00 01 00 01 05 04 11 20 01 05 04 11 20 0 0 0 0 0 0 0 0 0 0 0 0 0 0 0 0 0	Insas Iouri Garante 20047, MIZZOU 2004 Garante 20047, MIZZOU 2004 Edited - ARK by 21 2nd-13-44, A ed for 38:08. MIZZOU led for 00 GARE 26 Edited 2004 Edited 2004 Player Trey Wade Jaylin Williams Stanley Umude Jaylin Williams Stanley Umude Jaylin Williams Stanley Umude Jaylin Williams Stanley Umude Jaylin Williams Stanley Umude Jaylin Williams Stanley Umude Jaylin Williams Stanley Umude Jaylin Williams Stanley Umude Jaylin Williams Stanley Umude Jaylin Williams Stanley Umude Jaylin Williams Stanley Umude Jo Notae Au'Diese Toney Davonte Davis Chris Lykes Kamani Johnson Team Totals Haff 4 statiati 4-9 Ff % 1st Half: 4-9 Ff % 1st Half: 5-6 Frida 74 • 17-11,7-8 SECC Player Anthony Duruji Colin Castleton Myreo Jones Tyree Appleby Phlandrous Fleming J CJ Felder Kowacie Reeves Brandon McKissic	46.7% 83.3%	46 27 None. ne was t f f f g g g g g g f f f f f g g g g f f f g g g g f f f g g g g g g g g f	30         30<	76 57 57 57 57 57 57 57 57 57 57 57 57 57	22 • Co FT-FTA 0-0 0-0 2-3 6-7 6-6 -7 6-6 -7 -6-6 -7 -7 -7 -6-7 -7 -7 -7 -7 -7 -7 -7 -7 -7	Rett           Off           1           3           1           2           1           0           1           12           me:           1           0           1           0           0           1           2           0           1           2           0           1           2           0           1           2           0           0           3           1           2           0           1           2           0           0           3           1           0           0           0           0	ARK MIZZO 37 34 10, M 000000 0 0 7 3 5 0 0 5 2 7 5 0 0 5 2 7 5 0 0 5 2 7 2 7 2 9 9 6 3 7 7 18 7 7 9 9 6 3 7 7 8 9 9 6 0 5 2 7 9 9 6 9 9 9 9 9 9 9 9 9 9 9 9 9 9 9 9	4 4 1 1 1 1 1 1 1 1 1 1 1 1 1	Paint 20 32 Sc Le 50 0 ► Miz 50 0 ► Miz 70 4 4 4 0 1 4 4 3 2 18 5.0% 8.9% 8.9% 8.9% 8.9% 2 2 1 1 2 2	T/( 11) ore tiec ad char 200 J TP 0 15 11 22 12 19 3 0 0 82 2 9 9 9 0 0 19 9 9 0 0 7 7	A rer A 0 3 1 3 1 4 4 0 1 3 1 4 1 0 1 3 1 4 1 0 1 3 1 0 0 0	то 12 9 нез. 0 times 10 times	Blk 0 0 0 0 0 0 0 0 0 0 0 0 0 0 0 0 0 0 0	Sti 0 1 3 0 0 1 1 3 0 0 0 1 1 5 5 5 5 5 5 7 7 7 7 7 7 7 7 7 7 7 7	111 15 Min 16 33 38 39 34 200 Deadball Rebounds 2,1 Min 24 35 30 0 200 Deadball Rebounds 2,1
Arka Mis: Last I Large Ark I 03 00 01 00 01 05 04 11 20 01 05 04 11 20 0 0 0 0 0 0 0 0 0 0 0 0 0 0 0 0 0	Insas Isouri	46.7% 83.3%	46 27 None. ne was t f f f g g g g g g f f f f f g g g g f f f g g g g f f f g g g g g g g g f	30         30<	76 57 57 57 57 57 57 57 57 57 57 57 57 57	22 • Co FT-FTA 0-0 0-0 2-3 6-7 6-6 -7 6-6 -7 -6-6 -7 -7 -7 -6-7 -7 -7 -7 -7 -7 -7 -7 -7 -7	Rett Off 1 3 3 1 2 1 0 0 1 1 2 1 0 0 1 1 2 1 0 0 1 1 2 1 0 0 1 1 2 1 1 1 2 1 1 1 2 0 0 0 0 1 1 2 0 0 0 0 1 1 2 0 0 0 0 0 0 1 1 2 0 0 0 0 0 0 0 0 0 0 0 0 0	ARK MIZZO 37 34 10, M 0 0 0 1 7 3 5 0 0 7 3 5 2 7 3 5 0 0 5 27 29-63 5 27 29-63 5 27 29-63 5 27 29-63 4 4 27 17-20 0 0 5 27 29-63 3 14 17-20 18 19 19 19 19 19 19 19 19 19 19 19 19 19	4 4 10 10 6 6 4 10 6 6 4 339 4 339 15 10 6 6 4 339 15 10 6 6 10 6 6 10 6 10 6 10 10 6 10 10 6 10 10 10 10 10 10 10 10 10 10	Paint 20 32 Sc Le 50 0 ► Miz 50 0 ► Miz 70 4 4 4 0 1 4 4 3 2 18 5.0% 8.9% 8.9% 8.9% 8.9% 2 2 1 1 2 2	T/( 11) ore tiec ad char 200 J TP 0 15 11 22 12 19 3 0 0 82 2 9 9 9 0 0 19 9 9 0 0 7 7	A rer A 0 3 1 3 1 4 4 0 1 3 1 4 1 0 1 3 1 4 1 0 1 3 1 0 0 0	то 12 9 нез. 0 times 10 times	Blk 0 0 0 0 0 0 0 0 0 0 0 0 0 0 0 0 0 0 0	Sti 0 1 3 0 0 1 1 3 0 0 0 1 1 5 5 5 5 5 5 7 7 7 7 7 7 7 7 7 7 7 7	11 15 Min 16 33 38 39 34 28 9 3 3 200 Deadball tebounds 2,1 Min 24 35 30 0 24 23 14 4 32 14 8 34 34 21 7 10 10 10 10 10 10 10 10 10 10 10 10 10

 
 FG % 1st Half:
 13-30
 43.3%
 2nd half:
 13-28
 46.4%
 Game:
 26-58
 44.8%

 3FG % 1st Half:
 7-16
 43.8%
 2nd half:
 1-9
 11.1%
 Game:
 8-25
 32.0%

 FT % 1st Half:
 1-1
 100.0%
 2nd half:
 13-17
 76.5%
 Game:
 14-18
 77.8%
 Officials: Michael Roberts, Olandis Poole, Mike Nance

Technical fouls: Arkansas-Davonte Davis. Florida-None. Attendance: 9023

Score by periods	1st	2nd	Total		In	Off
Arkansas	37	45	82	Points	Paint	т/о
Florida	34	40	74	ARK UF	38 32	6

Last FG - ARK 2nd-00:19, UF 2nd-00:33. Largest lead - ARK by 8 2nd-00:07, UF by 8 1st-16:19. ARK led for 19:06. UF led for 17:43. Game was tied for 03:06.

Score tied - 8 times. Lead changed - 7 times.

Deadball Rebounds 0

2nd Fast Chance Break Bench 16 7 22 8 7 9



#### Kentucky 73 • 23-6,12-4 SEC

				Total	3-Ptr		Re	bound	ds							
##	Player			FG-FGA	FG-FGA	FT-FTA	Off	Def	Tot	PF	TP	А	то	Blk	Stl	Min
00	Jacob Toppin		f	1-2	0-1	0-0	0	0	0	2	2	2	1	0	0	12
12	Keion Brooks Jr.		f	7-13	0-1	0-0	1	4	5	2	14	1	3	0	2	31
34	Oscar Tshiebwe		f	13-21	0-0	4-7	8	10	18	3	30	2	0	3	1	39
10	Davion Mintz		g	0-2	0-2	0-0	0	1	1	2	0	2	2	0	1	20
31	Kellan Grady		g	1-3	1-3	0-0	1	2	3	4	3	1	2	0	1	30
02	Sahvir Wheeler			5-13	2-4	2-2	2	1	3	2	14	5	3	0	0	29
03	TyTy Washington Jr.			3-12	1-4	3-4	1	0	1	2	10	3	0	0	2	35
04	Daimion Collins			0-0	0-0	0-0	0	0	0	0	0	0	0	0	0	0+
23	Bryce Hopkins			0-0	0-0	0-0	0	0	0	0	0	0	0	0	0	3
55	Lance Ware			0-0	0-0	0-0	0	1	1	0	0	0	0	0	0	1
	Team						3	4	7				1			
	Totals			30-66	4-15	9-13	16	23	39	17	73	16	12	3	7	200
	FG % 1st Half: 11-33	33.3%					me:	30-66		15.5%						Deadball
	3FG % 1st Half: 0-8	0.0%					me:	4-15		6.7%					F	lebounds
	FT % 1st Half: 6-9	66.7%	21	nd half: 3	-4 75	.0% Ga	me:	9-13	e	69.2%						0

#### Arkansas 75 • 23-6,12-4 SEC

			Total	3-Ptr		Re	boun	ds							
##	Player		FG-FGA	FG-FGA	FT-FTA	Off	Def	Tot	PF	TP	А	TO	Blk	Stl	Min
03	Trey Wade	f	2-2	0-0	1-1	1	2	3	1	5	0	2	1	0	14
10	Jaylin Williams	f	5-13	0-4	6-7	2	10	12	3	16	2	2	1	2	32
00	Stanley Umude	g	5-10	3-5	0-0	1	5	6	0	13	0	1	0	1	35
01	JD Notae	g	13-26	2-8	2-2	0	1	1	2	30	8	5	1	1	37
05	Au'Diese Toney	g	2-5	0-1	0-0	0	2	2	2	4	0	1	2	0	37
04	Davonte Davis		0-1	0-0	5-7	0	2	2	1	5	2	0	0	0	31
11	Chris Lykes		0-0	0-0	0-0	0	0	0	2	0	1	0	0	0	6
20	Kamani Johnson		1-1	0-0	0-0	2	1	3	2	2	1	1	0	1	8
	Team					2	1	3							
	Totals		28-58	5-18	14-17	8	24	32	13	75	14	12	5	5	200
	FG % 1st Half: 14-30 3FG % 1st Half: 3-10 FT % 1st Half: 3-3	30.0% 2	nd half: 2	-28 50. -8 25. -14 78.	0% Ga	me:	28-58 5-18 14-17	2	18.3% 17.8% 32.4%						Deadball Rebounds 2

#### Officials: Rob Rorke, Chuck Jones, Doug Shows Technical fouls: Kentucky-None. Arkansas-None.

Attendance: 19200

Score by periods	1st	2nd	Total		In	Off	2nd	Fast	
Kentucky	28	45	73	Points	Paint	T/O	Chance	Break	
Arkansas	34	41	75	UK	42 36	15 20	13	16	

Score tied - 5 times. Lead changed - 17 times.

Score tied - 0 times. Lead changed - 0 times.

Last FG - UK 2nd-00:00, ARK 2nd-01:22.

Last FG - UK 2nd-00:00, ARK 2nd-01:22. Largest lead - UK by 4 2nd-09:35, ARK by 13 1st-13:10. UK led for 07:30. ARK led for 29:46. Game was tied for 02:44.

1	GAME 31		<b>74</b> Mar. 5,	14/15 AR 13/13 Ten 2022 • K		e, Ten	29 50 1n. •	) 2	1 <mark>5</mark> 28 mpso	1	74 78 Oling	<b>78</b> Are	<b>}</b> na	)	C
Ark	ansas 74 • 24-7,13-5	SEC													
			Total	3-Ptr		Rel	bound	ds .							
88	Player		FG-FGA	FG-FGA	FT-FTA	Off	Def	Tot	PF	TP	Α	TO	Blk	Stl	Min
03	Trey Wade	f	0-2	0-0	0-0	3	2	5	3	0	1	1	0	0	19
10	Jaylin Williams	f	3-8	1-3	2-2	1	6	7	4	9	1	1	0	0	30
00	Stanley Umude	g	5-13	3-9	2-4	0	3	3	3	15	0	2	0	1	36
01	JD Notae	g	6-20	2-8	6-8	1	4	5	0	20	4	2	1	3	34
04	Davonte Davis	g	2-5	0-1	0-1	1	0	1	4	4	0	3	0	0	20
02	Khalen Robinson		1-2	0-0	0-0	0	2	2	4	2	2	3	0	0	9
11	Chris Lykes		4-7	3-5	4-4	0	0	0	5	15	3	2	0	3	25
14	Jaxson Robinson		1-2	1-2	0-0	0	0	0	0	3	0	0	0	0	3
20	Kamani Johnson		1-3	0-0	4-8	5	3	8	2	6	0	0	1	2	24
	Team					5	1	6				1			
	Totals		23-62	10-28	18-27	16	21	37	25	74	11	15	2	9	200
	FG % 1st Half: 9-25 3FG % 1st Half: 4-9 FT % 1st Half: 7-15	44.4% 2	nd half: 6	4-37 37. -19 31. 1-12 91.	.6% Ga	me:	23-62 10-28 18-27	3	7.1% 5.7% 6.7%						Deadball tebounds 5,4

#### Tennessee 78 • 23-7,14-4 SEC

Total 3-Ptr Rebounds TP \*\* Player FG-FGA FG-FGA FT-FTA Off Def Tot PF A TO Blk Stl Min 02 Brandon Huntley-Hatf 2-6 0-0 3-5 1 3 4 2 7 6 0 2 0 0 1 0 0 17 33 Uros Plavsic 2-2 0-0 2-2 1 2 3 4 11 f 5-6 4-9 5-6 3-4 0-3 4-4 4 1 5 15 15 0 0 25 37 01 Kennedy Chandler 0 0 2 4 2 4 3 4 2 4 25 Santiago Vescovi g Josiah-Jordan James 4-8 2-3 2-2 0 7 7 12 2 2 1 3 37 30 ٤ 0 1 3 6 4 0 2 0 0 0 0 0 00 Jonas Aidoo 0-3 0-0 3-4 3 2 0 5 5 5 3 1 3 19 1 0 Zakai Zeigler 4-12 3-6 13 30 2-5 05 1 4 0 10 John Fulkerson 1-3 0-0 3-4 1 0 5 0 14 Victor Bailey Jr. 0-0 0-0 0-0 0 1 0 0 12 1 1 15 Jahmai Mashack 0-0 0-0 0-0 0 0 0 0 0 0 0 0 1 0 0 1 0 24 Justin Powell 1-1 0-0 0-0 0 0 1 2 0 8 Team 0 23-50 12-18 20-30 Totals 6 27 33 25 78 17 17 5 7 200 2nd half: 9-22 2nd half: 3-6 2nd half: 7-12 FG % 1st Half: 14-28 3FG % 1st Half: 9-12 FT % 1st Half: 13-18 40.9% 50.0% 58.3% Game: 23-50 Game: 12-18 Game: 20-30 Deadball Rebounds 6 50.0% 46.0% 75.0% 72.2% 66.7% 66.7% Officials: Wil Howard, Bart Lenox, Joe Lindsay Technical fouls: Arkansas-TEAM. Tennessee-None. Attendance: 21678

by periods	1st	2nd	Total		In	Off	2nd	Fast
nsas	29	45	74	Points	Paint	T/O	Chance	Break
nessee	50	28	78	ARK UT	18 14	19 17	14	16 8

Last FG - ARK 2nd-03:05, UT 2nd-06:04. Largest lead - ARK None, UT by 24 1st-04:18. ARK led for 00:00. UT led for 39:48. Game was tied for 00:12.



					#14/15 A	KVAN2A:	)	3:	) 4	12						- 34
1				Mar. 2	2, 2022	• Bud Wa	altor	Are	na	<ul> <li>Faye</li> </ul>	ette	ville	Ark			9
150	76 • 20-10,8-9 SEC															
200	70 - 20 10,0 5 520			Total	3-Ptr		Ro	boun	de							
==	Player			FG-FGA	FG-FGA	FT-FTA	l off	Def	Tot	PF	тр	A	то	Blk	Stl	Min
	Darius Days		f	7-12	3-5	2-2	2	4	6	3	19	1	2	0	30	34
04 05	Mwani Wilkinson		f	1-2	1-2	0-0	1	3	4	5	3	3	0	0	1	34
15	Efton Reid			1-2	0-1	0-0	3	5	4	4	2	0	2	1	0	37
00	Brandon Murray		c	2-11	0-1	2-3	2	1	3	0	6	1	0	0	2	36
00	Xavier Pinson		g	5-21	0-3	2-3	3	2	5	4	12	5	3	0	1	30
01	Eric Gaines		g	3-6	0-7	0-0	1	0	1	2	6	2	0	0	0	20
	Justice Williams			0-0	0-1	0-0	0	0	0	1	0	2	0	0	0	20
11 13	Tari Eason			6-14	2-6	10-10	4	3	7	5	24	1	2	1	2	17
13 24	Shareef O'Neal			1-3	0-1	2-2	4	2	2	1	4	0	2	1	2	7
24				1-5	0-1	2-2	-	1		1	4	0	-	1	0	/
_	Team			26.72	6.20	10.10	6		7	25	70	12	10	2	0	200
	Totals			26-72	6-28	18-19	22	21	43	25	76	13	10	3	9	200
	FG % 1st Half: 14-34	41.25	% 2	nd half: 1	2-38 31	.6% Ga	me:	26-72	3	36.1%						Deadball
	3FG % 1st Half: 3-14	21.45					me:	6-28		21.4%					1	Rebounds
	FT % 1st Half: 4-4	100.05	% 2	nd half: 14	4-15 93	.3% Ga	me:	18-19	1	94.7%						0
Δrk	ansas 77 • 24-6,13-	4 SEC														
	unisus // · 24 0,15 ·	4 JLC		Total	3-Ptr		Ro	boun	de							
	Diaman			FG-FGA	FG-FGA	FT-FTA	0ff	Def	Tot	PF	тр	A	то	Blk	Stl	Min
##	Player							-					-			
03	Trey Wade		f	0-1	0-0	0-0	0	0	0	0	0	0	0	0	0	9
10	Jaylin Williams		f	6-11	0-2	7-8	0	10	10	5	19	1	3	1	2	35
00	Stanley Umude		g	8-16	3-8	4-4	1	4	5	1	23	1	1	1	1	39
01	JD Notae		g	3-12	2-6	4-4	0	7	7	2	12	5	4	1	0	39
05	Au'Diese Toney		g	6-9	0-1	6-6	4	0	4	2	18	1	1	0	0	39
04	Davonte Davis			1-4	0-3	2-4	0	1	1	3	4	4	3	0	0	30
11	Chris Lykes			0-1	0-1	0-0	0	1	1	0	0	0	0	0	0	3
20	Kamani Johnson			0-0	0-0	1-2	1	0	1	2	1	0	0	1	0	6
	Team						4	1	5							
	Totals			24-54	5-21	24-28	10	24	34	15	77	12	12	4	3	200
	FG % 1st Half: 12-31	38.75	% 2	nd half: 1	2-23 52	.2% Ga	me:	24-54		44.4%						Deadball
	3FG % 1st Half: 2-14	14.39					me:	5-21	2	23.8%						Rebounds
	FT % 1st Half: 9-11	81.85	% 2	nd half: 1	5-17 88	.2% Ga	me:	24-28	;	85.7%						3,1
06	ials: Owen Shortt, Terry V	Mumor Del														
	nical fouls: LSU-None. Ar															
	ndance: 19200															
	e by periods		1st		otal					In	0		2nd	Fa		
LSU			35		76			Point	S	Paint 28	T/ 1		Chance 21	Bre		Bench 34
Arka	ansas		35	42	77			ARK		32	1	6	11	1	1	5
	G - LSU 2nd-00:52, ARK 2nd st lead - LSU by 7 2nd-18:31		1st-19:10	1							ore tie ad cha		nes. 8 times			
	ed for 17:43. ARK led for 20:													-		
_	0.000				1.00							/7 F				
	GAME 32			67	LSU			20		41	(	67	70		1	
			JU	01	#15/16 A	RKANSAS	S	- 29	) !	50	7	79	17	7	1	
				SEC	Juartor	Mar. 11, 2	122	Am	alio	Arona	• Ta	mna	Fla		1	1
				JEC (	augi ter.	Mai. 11, 2		AIII	ane	Alelia	* la	ilipa,	ria.			er_
LSU	67 • 22-11															
				Total	3-Ptr		Re	boun	ds							
##	Player			FG-FGA	FG-FGA	FT-FTA	Off	Def	Tot	PF	TP	A	TO	Blk	Stl	Min
04	Darius Days		f	3-7	0-3	8-10	3	7	10	4	14	0	1	1	1	29
04	Mwani Wilkinson		f	3-6	2-5	0-0	0	2	2	1	8	0	1	1	1	29
05	www.diii wwiikiiiSOII		T	5-0	2-3	0-0	0	2	2	1	0	0	T	T	1	20

04	Darius Days		f	3-7	0-3	8-10	3	7	10	4	14	0	1	1	1	29
05	Mwani Wilkinson		f	3-6	2-5	0-0	0	2	2	1	8	0	1	1	1	28
15	Efton Reid		с	2-6	0-0	0-0	0	2	2	4	4	0	0	0	2	21
00	Brandon Murray		g	4-9	2-4	3-4	0	3	3	3	13	4	0	0	0	32
01	Xavier Pinson		g	1-6	0-4	2-2	0	1	1	2	4	3	3	0	1	28
02	Eric Gaines			1-7	0-1	7-8	1	4	5	3	9	2	3	1	3	30
03	Alex Fudge			0-0	0-0	0-0	0	1	1	0	0	0	1	1	0	4
13	Tari Eason			4-10	0-2	7-7	0	1	1	3	15	3	2	1	3	28
	Team						2	1	3				1			
	Totals			18-51	4-19	27-31	6	22	28	20	67	12	12	5	11	200
	FG % 1st Half: 7-24	29.2%	2r	nd half: 11	L-27 40.	.7% Ga	ime:	18-51	3	35.3%						Deadball
	3FG % 1st Half: 1-8	12.5%	2r	nd half: 3	-11 27.	.3% Ga	ime:	4-19	1	21.1%					1	Rebounds
	FT % 1st Half: 11-12	91.7%	2r	nd half: 16	5-19 84.	2% Ga	ime:	27-31	8	37.1%						3

#### Arkansas 79 • 25-7

			Total	3-Ptr		Re	boun	ds							
##	Player		FG-FGA	FG-FGA	FT-FTA	Off	Def	Tot	PF	TP	Α	TO	Blk	Stl	Min
03	Trey Wade	f	3-6	1-3	0-0	3	4	7	3	7	1	2	1	0	37
10	Jaylin Williams	f	3-10	0-1	0-0	2	9	11	2	6	2	1	4	1	37
00	Stanley Umude	g	3-7	1-3	0-0	2	3	5	4	7	2	2	0	0	20
01	JD Notae	g	4-14	1-7	10-13	2	4	6	2	19	3	4	0	4	32
05	Au'Diese Toney	g	6-11	2-3	8-10	3	7	10	4	22	2	1	0	0	37
04	Davonte Davis		0-0	0-0	0-0	0	0	0	1	0	0	2	0	0	5
11	Chris Lykes		5-9	1-4	7-8	0	1	1	4	18	2	1	0	3	29
20	Kamani Johnson		0-0	0-0	0-0	2	0	2	1	0	0	0	0	1	3
	Team					0	0	0				2			
	Totals		24-57	6-21	25-31	14	28	42	21	79	12	15	5	9	200
	FG % 1st Half: 7-29			7-28 60.	.7% Ga	me:	24-57	4	2.1%						Deadball
	3FG % 1st Half: 2-12	16.7% 2	nd half: 4	1-9 44.	.4% Ga	me:	6-21	2	8.6%					F	lebounds
	FT % 1st Half: 13-17	76.5% 2	nd half: 12	2-14 85.	.7% Ga	me:	25-31	8	80.6%						3

Officials: Patrick Evans, Mike Nance, Joe Lindsay Technical fouls: LSU-TEAM. Arkansas-None.

Attendance: 16094

re by periods	1st	2nd	Total		In	Off	2nd	Fast	
U	26	41	67	Points	Paint	T/O	Chance	Break	
rkansas	29	50	79	LSU ARK	24 28	16 6	9	10 14	

Last FG - LSU 2nd-00:23, ARK 2nd-00:02. Largest lead - LSU by 4 1st-04:04, ARK by 17 2nd-14:23. LSU led for 06:26. ARK led for 31:13. Game was tied for 02:21.

24	10	9	10	
28	6	7	14	
	re tied - 2 t d changed			



Tex	as A&M 82 • 23-11													
				Total	3-Ptr		Rebo	ounds						
**	Player			FG-FGA	FG-FGA	FT-FTA	1	ef To	ot PF	TP	А	то	Blk	Stl M
15	Henry Coleman III		f	4-8	0-0	2-2	3		4 1	10	2	1	0	0 2
03	Quenton Jackson		g	7-16	1-3	5-8	1		5 2	20	6	4	0	4 3
04	Wade Taylor IV		g	3-9	1-3	2-2	0		1 1	9	1	1	0	1 2
23	Tyrece Radford		g	4-5	2-2	1-1	0		5 1	11	3	1	0	1 3
35	Manny Obaseki		g	1-4	1-1	0-0	0		0 2	3	1	1	0	1 1
00	Aaron Cash		Б	4-4	0-0	0-0	1	-	3 4	8	1	0	0	0 1
02	Hayden Hefner			4-8	1-3	0-0	0		3 1	9	2	Ö	0	1 1
05	Hassan Diarra			4-6	2-2	2-2	0		1 2	12	0	1	0	0 1
10	Ethan Henderson			0-0	0-0	0-0	1		4 1	0	1	0	0	1
	Andre Gordon			0-0	0-0	0-0	0		3 1	0	1	2	1	0 1
20 24	Zach Walker			0-1	0-1	0-0	0		1 0	0	0	2	0	0
24 31	Javonte Brown			0-0	0-0	0-0	0		0 0	0	0	0	0	0
31 32				0-0		0-0	0		0 0	_	0	0	0	0
52	Ashton Smith			0-0	0-0	0-0			8	0	0	0	0	0
	Team			21.61	0.15	12-15	3			82	18	10	1	9 20
	Totals			31-61	8-15				8 16	02	10	13	1	
	FG % 1st Half: 13-30 3FG % 1st Half: 6-11 FT % 1st Half: 4-4	43.39 54.59 100.09	62	nd half: 2	2-4 50	.0% Ga	me: 8-	-61 -15 -15	50.8% 53.3% 80.0%					Deadl Rebou 3
٩rk	ansas 64 • 25-8													
	Player			Total	3-Ptr		1	ounds	ot PF	тр		то	DIL	5+1 M
##	Player Trov Wada			FG-FGA	FG-FGA	FT-FTA		ef To			A	TO	Blk	Stl M 0 1
03	Trey Wade		f	0-1	0-0	0-0	1		3 1	0	0	0	0	
10	Jaylin Williams		f	2-5	0-1	0-1	1		9 3	4	2	5	0	1 2
00	Stanley Umude		g	7-13	3-5	3-3	0		3 0	20	0	2	2	1 3
01	JD Notae		g	2-8	0-5	1-1	0		4 3	5	5	3	1	0 2
05	Au'Diese Toney		g	6-9	0-1	6-6	1		3 4	18	1	2	2	1 3
02	Khalen Robinson			1-1	0-0	3-4	0		0 0	5	0	0	0	1
04	Davonte Davis			5-12	0-4	1-1	1		2 1	11	4	1	0	1 3
11	Chris Lykes			0-4	0-2	1-2	0		0 2	1	1	2	0	1 1
14	Jaxson Robinson			0-0	0-0	0-0	0	-	0 0	0	0	0	0	0
20	Kamani Johnson			0-0	0-0	0-0	0		0 0	0	0	0	0	0
	Team			22.52	2.40	45.40	0	-	1		40	45	-	
	Totals			23-53	3-18	15-18	4 2	21 2	5 14	64	13	15	5	6  20
	FG % 1st Half: 11-28 3FG % 1st Half: 1-9	39.39 11.19				.0% Ga .2% Ga		-53 -18	43.4% 16.7%					Deadl Rebou
	s A&M		26											
Arka	nsas	nd-00:25	36 24	-	82 64		Т	oints A&M .RK	Paint 36 30	T/C 18 12		13 4	Bre 13 10	29
Arka ast Fi arges		21, ARK N	24 one.	40	-		Т	A&M	36 30 Si	18	- 0 tim	13 4 nes.	13	29
Arka ast Fi arges	nsas G - TA&M 2nd-01:21, ARK 2n st lead - TA&M by 23 2nd-01:	21, ARK N	24 one.	40	New Me	xico Stat	т. А	а&м пк 17	36 30 Le 31	18 12 core tied	- 0 tim ged - 0	13 4 nes.	13	29
Arka ast Fi arges	nsas G - TA&M 2nd-01:21, ARK 2r st lead - TA&M by 23 2nd-01: I led for 37:34. ARK led for 0(	21, ARK N	24 one.	40 ed for 02:26.	64 New Me #17/18 A	RKANSAS	т. А	а&м кк 17 26	36 30 Si Le <b>31</b> <b>27</b>	18 12 core tied ad chan 4 5	- 0 tim ged - 0 8 3	13 4 nes. ) times.	13	29
Arka ast Fi arge: A&N	nsas G - TA&M 2nd-01:21, ARK 2n It lead - TA&M by 23 2nd-01: I led for 37:34. ARK led for 00 GAME 35	21, ARK N 2:00. Gam	24 one.	40 ed for 02:26.	64 New Me #17/18 A		т. А	а&м кк 17 26	36 30 Si Le <b>31</b> <b>27</b>	18 12 core tied ad chan 4 5	- 0 tim ged - 0 8 3	13 4 nes. ) times.	13	29
Arka ast Fi arge: A&N	nsas G - TA&M 2nd-01:21, ARK 2r st lead - TA&M by 23 2nd-01: I led for 37:34. ARK led for 0(	21, ARK N 2:00. Gam	24 one.	40 ed for 02:26. 48 NCAA 2	New Me #17/18 A and Rd: M	RKANSAS	e 22 • K	а&м RK 17 26 eyBar	36 30 Si Le <b>31</b> <b>27</b>	18 12 core tied ad chan 4 5	- 0 tim ged - 0 8 3	13 4 nes. ) times.	13	29
Arka ast Fi arges A&M	nsas G - TA&M 2nd-01:21, ARK 2n t lead - TA&M by 23 2nd-01 lead for 37:34, ARK led for 00 GAME 35 to Mexico St. 48 • 27-	21, ARK N 2:00. Gam	24 one.	40 ed for 02:26. 48 NCAA 2 Total	64 New Me #117/18 A Ind Rd: M	RKANSAS ar. 19, 20	т. А 22 • К Rebc	A&M RK 26 eyBar	36 30 Si 27 Nk Cent	18 12 core tied cad chan 4 5 er • B	- 0 tim ged - 0 8 3 uffa	13 4 ) times. 553	13 10 Y.	29 17
Arka ast Fi arges A&W	nsas G - TA&M 2nd-01:21, ARK 2n It ead - TA&M by 23 2nd-01 lead for 37:34. Ark Ited for 0 GAME 35 W Mexico St. 48 • 27- Player	21, ARK N 2:00. Gam	24 one. e was ti	40 ed for 02:26. 48 NCAA 2 Total FG-FGA	54 New Me #17/18 A nd Rd: M 3-Ptr FG-FGA	RKANSAS ar. 19, 20 <sup>FT-FTA</sup>	т. А 22 • Ко Rebc Off D	A&M RK 26 eyBar ounds Def To	36 30 Si Le 31 27 nk Cent	18 12 core tied	- 0 tim ged - 0 8 3 uffa	13 4 ) times. ) times.	Y.	29 17
Arka ast Fi arge: A&W	nsas 5 - TABM 2nd 01-21, ARK 2d Head - TABM 01-21, ARK 2d Head To 27-34. ARK led for 00 GAME 35 W Mexico St. 48 • 27- Player Will McNair Jr.	21, ARK N 2:00. Gam	24 one. e was ti	40 ed for 02:26. NCAA 2 Total FG-FGA 3-4	54 New Me #17/18 A ind Rd: M 3-Ptr FG-FGA 0-1	RKANSAS ar. 19, 20 FT-FTA 0-0	T. A 22 • K Rebc Off D 2	A&M RK 26 eyBar ounds Def Tc 5	36 30 Site 27 Nk Cent 27 Nk Cent	18 12 core tied cad chan 4 5 er • B TP 6	- 0 tim ged - 0 8 3 Uffa A 0	13 4 nes. ) times. <b>553</b> 10, N	13 10 Y. Blk 0	29 17 17 5tl M 0 2
Arka ast Fi arges A&N Nev II 35	nsas G - TA&M 2nd-01:21, ARK 2n t lead - TA&M by 23 2nd-01: lead or 3:3:4, ank kiel for 00 GAME 35 w Mexico St. 48 • 27- Player Will McNair Jr. Johnny McCants	21, ARK N 2:00. Gam	24 one. e was ti	40 ed for 02:26. <b>48</b> NCAA 2 Total FG-FGA 3-4 6-13	64 New Me #17/18 A nd Rd: M 3-Ptr FG-FGA 0-1 2-7	RKANSAS ar. 19, 20 FT-FTA 0-0 2-3	22 • K Rebo Off D 2 2 :	17 26 eyBar ounds bef To 5	36 30 Since 27 NK Cent ot PF 7 3 2 4	18 12 core tied cad chan 4 5 er • B TP 6 16	- 0 tim ged - 0 8 3 uffa 0 2	13 4 ) times. ) times. <b>5</b> <b>5</b> <b>1</b> <b>1</b> <b>5</b>	13 10 Y. Blk 0 2	sti M 0 2 2 3
Arka ast Fi arges A&N Nev ## 13 35 00	nsas G. TA&M and 01:21, AKK 20 I tead: TAAM Way 22 and 01 I tead: TAAM Way 22 and 01 I tead: TAAM Way 20 and 01 GAME 35 W Mexico St. 48 • 27- Player Will McNair Jr. Johnny McCants Teddy Allen	21, ARK N 2:00. Gam	24 one. e was ti	40 ed for 02:26. <b>48</b> NCAA 2 Total FG-FGA 3-4 6-13 5-16	54 New Me #17/18 A nd Rd: M 3-Ptr FG-FGA 0-1 2-7 2-6	RKANSAS ar. 19, 20 FT-FTA 0-0 2-3 0-0	22 • K Rebo Off D 2 2 2	17 26 eyBar bunds bef Tc 5 10 1 4	36 30 31 27 nk Cent 7 3 2 4 4 2	18 12 core tied ead chan 4 5 er • B TP 6 16 12	- 0 tim ged - 0 8 3 uffa A 0 2 0	13 4 hes. 0 times. 0	13 10 Y. Blk 0 2 0	stl M 29 17 5 1 3 1 3
Arka ast Fi arges A&N Nev # .3 .5 .00 .05	nsas 5 - TA&M 2nd-01-21, AR2 2a-d-01- ti lead-TA&M by 23 2nd-01- lead-TA&M by 23 2nd-01- lead or 37:34 - AAK led for 00 GAME 35 Wexico St. 48 • 27- Player Will McNair Jr. Johnny McCants Teddy Allen Clayton Henry	21, ARK N 2:00. Gam	24 oone. e was ti f f g g	40 ed for 02:26. NCAA 2 Total FG-FGA 3-4 6-13 5-16 1-5	54 New Me #17/18 A nd Rd: M 3-Ptr FG-FGA 0-1 2-7 2-6 1-5	FT-FTA 0-0 2-3 0-0 3-3	22 • K Rebc Off D 2 2 2 0 0	17 26 eyBar ounds bef Tc 5 10 1 4 6	36 30 Since 27 31 27 31 27 32 4 4 2 4 4 2 6 1	18 12 core tied ead chan 4 5 er • B TP 6 16 12 6	- 0 tim ged - 0 8 3 4 0 2 0 1	13 4 nes. 0 times. 5 5 10, N. 70 1 5 3 0	13 10 Y. Blk 0 2 0 1	5tl M 0 22 1 3 1 3
Arka ast Franges A&W Nev ## 13 35 00 05 10	nsas G - TA&M 2nd-01:21, ARK 2n It lead - TA&M by 23 2nd-01: It lead or 3:34. Atkle dfor 00 GAME 35 Wexico St. 48 • 27- Player Will McNair Jr. Johnny McCants Teddy Allen Clayton Henry Sir'Jabari Rice	21, ARK N 2:00. Gam	24 one. e was ti	40 ed for 02:26. NICAA 2 Total FG-FGA 3-4 6-13 5-16 1-5 2-10	54 New Me #17/18 A nd Rd: M 3-Ptr FG-FGA 0-1 2-7 2-6 1-5 1-5	FT-FTA 0-0 2-3 0-0 3-3 0-0	22 • K Rebc Off D 2 2 2 3 0 0 0	17 26 eyBar bounds beef Tc 5 10 1 4 6 0	36 30 Since 27 NK Cent 7 3 2 4 4 2 6 1 0 2	18 12 core tied and chan 4 5 er • B TP 6 16 12 6 5	- 0 tim ged - 0 8 3 4 0 2 0 1 0	13 4 nes. 0 times. 5 5 5 10, N. 10, N. 1 5 3 0 4	13 10 Y. Blk 0 2 0 1 1	st   M 0 2 2 3 1 3 0 2 2 3 1 3 0 2
Arka ast Franges A&W Nev ## 13 35 00 05 10 03	nsas G. TABM 2nd 01:21, ARK 2d Head TABM 2d 22 2nd 01 Hed for 37:34. ARK led for 00 GAME 35 W Mexico St. 48 • 27- Player Will McNair Jr. Johnny McCants Teddy Allen Clayton Henry Sir Jabari Rice Nate Pryor	21, ARK N 2:00. Gam	24 oone. e was ti f f g g	40 ed for 02:26. NCAA 2 Total FG-FGA 3-4 6-13 5-16 1-5 2-10 1-2	64 New Me #17/18 A nd Rd: M 3-Ptr FG-FGA 0-1 2-7 2-6 1-5 0-0	FT-FTA 0-0 2-3 0-0 3-3 0-0 0-2	Rebc 0ff D 2 0 0 0 0	17 26 eyBar bunds bef Tc 5 10 1 4 6 0 2	36 30 31 27 nk Cent 7 3 2 4 4 2 6 1 0 2 2 0	18 12 core tied chan, 4 5 er • B TP 6 16 12 6 5 2	- 0 tim ged - 0 8 3 uffa A 0 2 0 1 0 4	13 4 hes. 0 times. 0 times. 0 times. 0 times. 0 times. 0 times. 10, N.	13 10 Y. Blk 0 2 0 1 1 1 0	Stil         M           0         2           2         3           1         3           0         2           0         1
Arka ast Fi arges A&N Nev II II II II II II II II II II II II II	nsas 5 - TA&M Drd 01-21, AR 2 and ti lead - TA&M by 23 and 01: lead - TA&M by 23 and 01: lead or 37:34 - AAK led for 00 GAME 35 (a) W Mexico St. 48 • 27- Player Will McNair Jr. Johnny McCants Teddy Allen Clayton Henry Sir'Jabari Rice Nate Pryor Mario McKinney Jr.	21, ARK N 2:00. Gam	24 oone. e was ti f f g g	40 ed for 02:26. <b>48</b> NCAA 2 FG-FGA 3-4 6-13 5-16 1-5 2-10 1-2 0-1	64 New Me #17/18 A nd Rd: M 3-Ptr FG-FGA 0-1 2-7 2-6 1-5 1-5 1-5 0-0 0-0 0-0	RKANSAS ar. 19, 20 FT-FTA 0-0 2-3 0-0 3-3 0-0 0-2 0-0	Rebo Off D 2 2 4 0 0 0 0 0 0	17 26 eyBar bounds bef Tc 5 10 1 1 4 6 0 2 3	36 30 31 27 hk Cent 7 3 2 4 4 2 6 1 0 2 2 0 3 3	18 12 core tied core tied chan 4 5 5 cr ● B 16 16 12 6 5 2 0	- 0 tim ged - 0 8 3 uffa 0 4 1 0 4 1	13 4 hes. 0 times. 0 times. 0 times. 0 times. 0 times. 0 times. 10, N. 10, N. 10, N. 11 5 3 0 4 1 3	13 10 Y. Blk 0 2 0 1 1 1 0 0 0	sti M 0 22 2 3 1 3 0 22 0 1 1 3 0 2 0 1 0 1
Arka ast Fi arges A&N Nev II II II II II II II II II II II II II	A start and the second	21, ARK N 2:00. Gam	24 oone. e was ti f f g g	40 ed for 02:26. <b>48</b> NCAA 2 FG-FGA 3-4 6-13 5-16 1-5 2-10 1-5 2-10 1-2 0-1 0-0	New Me           #17/18 A           nd Rd: M           3-Ptr           FG-FGA           0-1           2-7           1-5           0-0           0-0           0-0	RKANSAS ar. 19, 20 FT-FTA 0-0 2-3 0-0 3-3 0-0 0-2 0-0 0-0 0-0	22 • K Rebc Off D 2 2 0 0 0 0 0 0 0 0 0 0 0 0 0	17 26 eyBar bounds bef Tc 5 10 1 1 4 6 0 2 3	36 30 Si 27 hk Cent 7 3 2 4 4 2 6 1 0 2 2 0 3 3 0 0	18 12 core tied chan 4 5 5 cr ● B 6 16 12 6 5 2 0 0 0	- 0 tim ged - 0 8 3 uffa A 0 2 0 1 0 4	13 4 hes. 0 times. 5 5 5 6 10, N. 5 3 0 4 1 3 0 4 1 3 0	13 10 Y. Blk 0 2 0 1 1 1 0 0 0 0	Stl         M           0         2           1         3           0         2           0         1           0         2           0         1           0         2           0         1           0         0
Arka ast Fi Aarge: A&M Nev ## 13 35 00 05 10 05 10 03 04 12	nsas G. TABM 2nd 01-21, ANK 20 Head TABM by 22 2nd 01 Hed for 37:34. ARK led for 00 GAME 35 W Mexico St. 48 • 27- Player Will McNair Jr. Johnny McCants Teddy Allen Clayton Henry Sir'Jabari Rice Nate Pryor Matrio McKinney Jr. Virshon Cotton Mike Peake	21, ARK N 2:00. Gam	24 oone. e was ti f f g g	40 ef for 02:26. NCAA2 FG-FGA 3-4 6-13 5-16 1-5 2-10 1-2 0-1 0-0 0-1	New Me #17/18 A nd Rd: M 3-Ptr FG-FGA 0-1 2-7 2-6 1-5 0-0 0-0 0-0 0-1	RKANSAS ar. 19, 20 FT-FTA 0-0 2-3 0-0 3-3 0-0 3-3 0-0 0-2 0-0 0-2 0-0 0-0 0-0	22 • K Rebo 0ff D 2 2 2 2 2 2 0 0 0 0 0 0 0 0 0 0 0 0 0	17         26           eyBar         5           5         5           10         1           4         -           6         -           0         -           2         -           3         -           0         -           1         -	36 30 Since 27 31 27 32 4 4 2 4 4 2 6 1 0 2 2 0 3 3 0 0 1 0	18 12 core tied 4 5 er • B 7 7 6 16 12 6 5 5 2 0 0 0 0 0	- 0 tim ged - 0 8 3 uffa 0 4 1 0 4 1 0 0	13 4 hes. 0 times. 5 5 5 6 10, N. 5 3 0 4 1 3 0 4 1 3 0 0	13 10 Y. Blk 0 2 0 1 1 1 0 0 0 0 0 0 0	Sti M 0 22 2 33 1 33 0 22 0 11 0 12 0 12 0 12 0 12 0 12 0 12
Arka ast Fi A&W Nev 13 35 00 05 10 03 04 12 15	A TA&M 2nd-01:21, ARK 2n K tead - TA&M by 23 2nd-01: tead or 3:3:4, AKK def or 00 GAME 35 Wexico St. 48 • 27- Player Will McCNair Jr. Johnny McCants Teddy Allen Clayton Henry Si'Jabari Rice Nate Pryor Mario McKinney Jr. Virshon Cotton	21, ARK N 2:00. Gam	24 oone. e was ti f f g g	40 ed for 02:26. <b>48</b> NCAA 2 FG-FGA 3-4 6-13 5-16 1-5 2-10 1-5 2-10 1-2 0-1 0-0	New Me           #17/18 A           nd Rd: M           3-Ptr           FG-FGA           0-1           0-0           0-1           0-0	RKANSAS ar. 19, 20 FT-FTA 0-0 2-3 0-0 3-3 0-0 0-2 0-0 0-0 0-0	22 • K Rebc Off D 2 2 2 : 0 0 0 0 0 0 0 0 0 0 0 0 0 0 0 0 0 0 0	I7         26           eyBar         1           bunds         1           bunds         1           c         3           c         3           c         1           c         1	36 30 31 27 1k Cent 1k Cent 1 2 4 4 2 2 0 3 3 2 2 2 0 3 3 0 0 0 0 0	18 12 core tied chan 4 5 5 cr ● B 6 16 12 6 5 2 0 0 0	- 0 tim ged - 0 8 3 uffa 0 4 1 0 4 1 0	13 4 hes. 0 times. 5 5 3 0 4 1 3 0 0 0 0 0 0	13 10 Y. Blk 0 2 0 1 1 0 0 0 0 0 0 0 0 0	Still         M           0         22         3           1         3         0         22         3           1         3         0         1         3         0         1         1         3         0         1         1         3         0         1         1         3         0         1         1         0         1         1         0         1         1         0         1         1         0         1         1         0         1         1         0         1         1         0         1         1         0 </td
Arka ast Fi arges A&W Nev 13 35 00 05 10 03 05 10 03 04 12 15 20	nsas G. TABM 2nd 01-21, ANK 20 Head TABM by 22 2nd 01 Hed for 37:34. ARK led for 00 GAME 35 W Mexico St. 48 • 27- Player Will McNair Jr. Johnny McCants Teddy Allen Clayton Henry Sir'Jabari Rice Nate Pryor Matrio McKinney Jr. Virshon Cotton Mike Peake	21, ARK N 2:00. Gam	24 oone. e was ti f f g g	40 ef for 02:26. NCAA2 FG-FGA 3-4 6-13 5-16 1-5 2-10 1-2 0-1 0-0 0-1	New Me #17/18 A nd Rd: M 3-Ptr FG-FGA 0-1 2-7 2-6 1-5 0-0 0-0 0-0 0-1	RKANSAS ar. 19, 20 FT-FTA 0-0 2-3 0-0 3-3 0-0 3-3 0-0 0-2 0-0 0-2 0-0 0-0 0-0	22 • K Rebo 0ff D 2 2 2 2 2 2 0 0 0 0 0 0 0 0 0 0 0 0 0	17 26 eyBar bunds bunds tef Tc 5 10 1 4 	36 30 Since 27 31 27 32 4 4 2 4 4 2 6 1 0 2 2 0 3 3 0 0 1 0	18 12 core tied 4 5 er • B 7 7 6 16 12 6 5 5 2 0 0 0 0 0	- 0 tim ged - 0 8 3 uffa 0 4 1 0 4 1 0 0	13 4 hes. 0 times. 5 5 5 6 10, N. 5 3 0 4 1 3 0 4 1 3 0 0	13 10 Y. Blk 0 2 0 1 1 1 0 0 0 0 0 0 0	Sti M 0 22 2 33 1 33 0 22 0 11 0 12 0 12 0 12 0 12 0 12 0 12
Arka ast Fi arges A&W Nev 13 13 13 13 13 13 13 13 13 13 13 13 13	nsas 5 - TA&M Drd 01-21, AR 2 and rt lead - TA&M by 23 and 01: lead - TA&M by 23 and 01: lead or 37:34 - AAK led for 00 GAME 35 (a) W Mexico St. 48 • 27- Player Will McNair Jr. Johnny McCants Teddy Allen Clayton Henry Sir'Jabari Rice Nate Pryor Mario McKinney Jr. Virshon Cotton Mike Peake Cameron Crawford	21, ARK N 2:00. Gam	24 e was ti	40 ed for 02:26. NCAA 2 Total FG-FGA 3-4 6-13 5-16 1-5 2-10 1-2 0-1 0-1 0-1 0-0	New Me           #17/18 A           nd Rd: M           3-Ptr           FG-FGA           0-1           0-0           0-1           0-0	FT-FTA           0-0           2-3           0-0           3-3           0-0           0-2           0-0           0-0           0-0	22 • K Rebc Off D 2 2 2 : 0 0 0 0 0 0 0 0 0 0 0 0 0 0 0 0 0 0 0	17 26 eyBar bounds 5 10 1 4 0 2 3 3 1 0 0 1	36 30 31 27 1k Cent 1k Cent 1k Cent 2 4 4 2 2 6 1 0 2 2 0 3 3 0 0 1 1 0 0 0	18 12 2:core tied ead chan 4 5 5 er • B 7 7 7 6 16 12 6 5 5 2 0 0 0 0 0 0 0	- 0 tim ged - 0 8 3 uffa 0 4 1 0 4 1 0 0 0 0	13 4 hes. 0 times. 5 5 3 0 4 1 3 0 0 0 0 0 0	13 10 Y. Blk 0 2 0 1 1 0 0 0 0 0 0 0 0 0	Still         M           0         22         3           1         3         0         22         3           1         3         0         1         3         0         1         1         3         0         1         1         3         0         1         1         3         0         1         1         0         1         1         0         1         1         0         1         1         0         1         1         0         1         1         0         1         1         0         1         1         0 </td
Arka ast Fi arges A&W Nev 13 13 13 13 13 13 13 13 13 13 13 13 13	nsas G. TA&W and 01:21, AKE 2 tead: TAAM Wat 22 and 01 Tel dro 37:34. ARK led for 00 GAME 35 Wexico St. 48 • 27- Player Will McNair Jr. Johnny McCants Teddy Allen Clayton Henry Sir'Jabari Rice Nate Pryor Mario McKinney Jr. Virshon Cotton Mike Peake Cameron Crawford Levar Williams	21, ARK N 2:00. Gam	24 e was ti	40 ed for 02:26. NCAA 2 Total FG-FGA 3-4 6-13 5-16 1-5 2-10 1-2 0-1 0-0 0-1 0-0 0-0	New Me           #17/18 A           nd Rd: M           3-Ptr           FG-FGA           0-1           2-7           2-6           1-5           1-5           0-0           0-1           0-0           0-0           0-1	FT-FTA           0-0           2-3           0-0           3-3           0-0           0-2           0-0           0-2           0-0           0-2           0-0           0-2           0-0           0-2           0-0           0-2           0-0           0-0           0-0           0-0           0-0	22 • K Rebcc 0ff D 2 2 2 0 0 0 0 0 0 0 0 0 0 0 0 0	17 26 eyBar bounds 5 5 5 5 5 5 5 5 5 1 0 1 0 1 0 1 1 0 1 1 0 1 1 1 1 1 1 1 1 1 1 1 1 1	36 30 31 27 1k Cent 1k Cent 1 2 4 4 2 6 1 2 0 3 3 3 0 0 0 0 0 0 0 0 0 0 0 0	18 12 2007 et ied ead channel 4 5 5 2 6 16 16 12 6 5 2 2 0 0 0 0 0 0 0 0 0 0	- 0 tim ged - 0 8 3 uffa 0 4 1 0 4 1 0 0 4 1 0 0 0 0 0 0 0	13 4 bes. 0 times. 5 5 3 0 4 1 3 0 0 4 1 3 0 0 0 0 0 0	13 10 9 7 9 8 10 1 1 0 0 0 0 0 0 0 0 0 0 0 0	Stil         M           0         29           17
Arka ast Fi arges A&W Nev 13 13 13 13 13 13 13 13 13 13 13 13 13	nsas G TABM 2nd 01-21, ARE 2 Head TABM by 22 2nd 01 Hed for 37:34. ARK led for 02 GAME 35 W Mexico St. 48 • 27- Player Will McNair Jr. Johnny McCants Teddy Allen Clayton Henry Sir'Jabari Rice Nate Pryor Mario McKinney Jr. Virshon Cotton Mike Peake Cameron Crawford Levar Williams Yuat Alok	21, ARK N 2:00. Gam	24 e was ti	40 ed for 02:26. NCAA 2 Total FG-FGA 3-4 6-13 5-16 1-5 2-10 1-2 0-1 0-0 0-1 0-0 0-0	New Me           #17/18 A           nd Rd: M           3-Ptr           FG-FGA           0-1           2-7           2-6           1-5           1-5           0-0           0-1           0-0           0-0           0-1	FT-FTA           0-0           2-3           0-0           3-3           0-0           0-2           0-0           0-2           0-0           0-2           0-0           0-2           0-0           0-2           0-0           0-2           0-0           0-0           0-0           0-0           0-0	22 • Ki Rebc 0ff C 2 2 2 2 2 2 2 2 2 2 2 2 2	17 26 eyBar bounds 5 5 5 5 5 5 5 5 5 1 0 1 0 1 0 1 1 0 1 1 0 1 1 1 1 1 1 1 1 1 1 1 1 1	36 30 31 27 kk Cent 7 3 2 4 4 2 2 0 6 1 6 1 6 2 2 0 0 0 1 0 0 0 0 0 0 0 5 5	18 12 2007 et ied ead channel 4 5 5 2 6 16 16 12 6 5 2 2 0 0 0 0 0 0 0 0 0 0	- 0 tim ged - 0 8 3 uffa 0 4 1 0 4 1 0 0 4 1 0 0 0 0 0 0 0	13 4 hes. t times. 5 5 3 0 4 1 3 0 0 4 1 3 0 0 0 0 0 0 0 0 0	13 10 7 7 8 8 8 8 8 8 8 8 9 8 9 8 9 8 9 8 9 8	Stil         M           0         29           17
Arka ast Fi arges 'A&V Nev 13 13 13 13 13 13 10 00 5 10 00 5 10 00 5 10 00 5 10 00 5 10 00 23 42	nsas 5 T&BAN Drd-01-21, ARP 2- rt lead-TABM by 23 2nd-01: lead-TABM by 23 2nd-01: lead or 37.44 Ankited for 00 GAME 35 W Mexico St. 48 • 27- Player Will McNair Jr. Johnny McCants Teddy Allen Clayton Henry Sir'Jabari Rice Nate Pryor Mario McKinney Jr. Virshon Cotton Mike Peake Cameron Crawford Levar Williams Yuat Alok Team Totals FG % 1st Half: 6-25 SIG % 1st Half: 6-25	24.09 20.09	24 ione. e was ti f f g g g g g g	40 ed for 02:26. <b>48</b> NCAA 2 Total FG-FGA 3-4 6-13 5-16 1-5 2-10 1-2 0-1 0-0 0-1 18-53 nd half: 32 NCAA 2 10 10 10 10 10 10 10 10 10 10	New Me           #17/18 Å           nd Rd: M           3-Ptr           FG-FGA           0-1           2-7           2-6           0-1           1-5           0-0           0-0           0-0           0-0           0-1           6-26           -228           -11           11	FT-FTA           0-0           2-3           0-0           3-3           0-2           0-0           0-2           0-0           0-1           2-3           0-0      0-0           0-1-2           6-10           -9%           3%           0-1	Control Contro Control Control Control Control Control Control Control Control Co	17         26           eyBan         eyBan           bunds         eyBan           bunds         eyBan           counds         eyBan           def Tcc         5           5         10           10         1           4         -           0         -           1         0           0         -           1         -           3         -           3         -           0         -           1         -           3         -           3         -           -         -           -         -           -         -           -         -           -         -           -         -           -         -           -         -           -         -           -         -           -         -           -         -           -         -           -         -           -         -           -         - <t< td=""><td>36 30 51 27 8 8 7 3 2 4 4 2 2 0 3 3 3 2 4 4 4 2 2 0 0 0 0 1 0 0 0 0 1 1 0 5 5 1 1 15</td><td>18 12 200re tied ead chan 4 5 6 16 16 12 6 5 2 2 0 0 0 0 0 0 0 0 0 0 0</td><td>- 0 tim ged - 0 8 3 4 0 2 0 1 0 4 1 0 0 4 1 0 0 0 0 0 0 0 0</td><td>13 4 hes. b times. <b>555</b> 10, N 1 5 3 0 4 1 3 0 4 1 3 0 0 0 0 0 0 0 0 0 2</td><td>13 10 9 9 9 9 9 9 9 9 9 9 9 9 9 9 9 9 9 9</td><td>Sttl         M           0         2           2         3           1         3           0         2           3         1           0         2           0         1</td></t<>	36 30 51 27 8 8 7 3 2 4 4 2 2 0 3 3 3 2 4 4 4 2 2 0 0 0 0 1 0 0 0 0 1 1 0 5 5 1 1 15	18 12 200re tied ead chan 4 5 6 16 16 12 6 5 2 2 0 0 0 0 0 0 0 0 0 0 0	- 0 tim ged - 0 8 3 4 0 2 0 1 0 4 1 0 0 4 1 0 0 0 0 0 0 0 0	13 4 hes. b times. <b>555</b> 10, N 1 5 3 0 4 1 3 0 4 1 3 0 0 0 0 0 0 0 0 0 2	13 10 9 9 9 9 9 9 9 9 9 9 9 9 9 9 9 9 9 9	Sttl         M           0         2           2         3           1         3           0         2           3         1           0         2           0         1
Arka ast F: arges A&W Nev ## 13 35 00 05 10 03 04 12 15 20 23 42	nsas G. TABM 2nd 01:21, AK 2 G. TABM 2nd 01:21, AK 2 Head 7 3At Will 2 2 2 0:00 GAME 32 2 0:00 GAME 35 GAME 35 GAME 35 GAME 35 GAME 32 Player Will McNair Jr. Johnny McCants Teddy Allen Clayton Henry Sir Jabari Rice Nate Pryor Mario McKinney Jr. Virshon Cotton Mike Peake Cameron Crawford Mike Peake Cameron Crawford Levar Williams Yuat Alok Team Totals FG % 1st Half. 6-25	24.09	24 ione. e was ti f f g g g g g g	40 ed for 02:26. 48 Total FG-FGA 3-4 6-13 5-16 1-5 2-10 1-2 0-1 0-0 0-1 18-53 nd halft 12 14-53	New Me           #17/18 Å           nd Rd: M           3-Ptrr           FG-FGA           0-1           2-7           2-6           0-1           1-5           0-0           0-0           0-0           0-0           0-1           6-26           -228         42           11         27	FT-FTA           0-0           2-3           0-0           3-3           0-2           0-0           0-2           0-0           0-1           2-2           0-0           0-0           0-0           0-0           0-10           0-2           0-10           0-2           0-12           1-2           1-2           9%         Ga           3%         Ga	Control Contro Control Control Control Control Control Control Control Control Co	I7         26           eyBan         26           bunds         26           cyBan         27           dunds         30           dunds         30           dunds         30           dunds         30           dunds         30           dunds         30           dunds         33  <	36 30 51 27 52 54 54 55 55 1 1 55 5 5 5 5 5 5 5 5 5 5	18 12 200re tied ead chan 4 5 6 16 16 12 6 5 2 2 0 0 0 0 0 0 0 0 0 0 0	- 0 tim ged - 0 8 3 4 0 2 0 1 0 4 1 0 0 4 1 0 0 0 0 0 0 0 0	13 4 hes. b times. <b>555</b> 10, N 1 5 3 0 4 1 3 0 4 1 3 0 0 0 0 0 0 0 0 0 2	13 10 9 9 9 9 9 9 9 9 9 9 9 9 9 9 9 9 9 9	Still         M           0         22           1         3           0         2           1         3           0         2           0         1           0         2           0         1           0         0
Arka ast Fi arges A&N U U U U U U U U U U U U U U U U U U U	nsas G. TABM 2nd 01-21, AK 2 G. TABM 2nd 01-21, AK 2 Hed or 37:34, ARK led for 00 GAME 32 2nd 01 Hed for 37:34, ARK led for 00 GAME 32 W Mexico St. 48 • 27- Player Will McNair Jr. Johnny McCants Teddy Allen Clayton Henry Sir Jabari Rice Nate Pryor Mario McKinney Jr. Virshon Cotton Mike Peake Cameron Crawford Mike Peake Cameron Crawford Levar Williams Yuat Alok Team Totals FG % 1st Half: 6-25 3FG % 1st Half: 6-23 anasas 53 • 27-8	24.09 20.09	24 ione. e was ti f f g g g g g g	40 ed for 02-26. <b>48</b> <b>FG-FGA</b> 3-4 6-13 5-16 1-5 2-10 0-1 0-1 0-1 0-1 0-1 0-1 0-1	New Me           #17/18 A           and Rd: M           3-Ptr           FG-FGA           0-1           2-7           2-6           1-5           1-5           0-0           0-0           0-1           0-0           0-1           0-0           0-1           0-28           42           11           27           3-Ptr	FT-FTA           0-0           2-3           0-0           3-3           0-0           0-2           0-0           0-2           0-0           0-1           0-2           0-0           0-0           0-1-2           0-0           1-2           6-10           -9%           -3%           Ga           11%           Ga	22 • K Rebcc Off D 2 2 2 2 2 2 2 2 2 2 2 2 2	17         26           eyBan         eyBan           bunds         eyBan           cyBan         eyBan           dunds         eyBan           dunds         eyBan           dunds         eyBan           eyBan         eyBan           dunds         eyBan           eyBan	360 307 31 27 kk Cente	18 12 12 12 13 12 14 12 14 15 16 16 16 16 16 16 16 16 16 16 16 16 16	- 0 tim ged - 0 8 3 4 0 2 0 1 0 4 1 0 0 4 1 0 0 0 0 0 0 0 0	13 4 15 10 times.	13 10 8 8 8 8 7 7 8 7 8 7 7 7 7 7 7 7 7 7 7	Stil         M           0         29           17         3           1         3           1         3           0         2           20         1           3         3           0         2           0         1           0         2           0         1           0         2           0         1           0         2           0         1           0         2           0         1           0         2           0         1           0         2           0         1           0         2           0         1           0         2           0         2           0         2           0         2           0         2           0         2           0         2           1         3
Arka ast Franges A&W 3 3 5 00 05 00 03 4 4 2 2 5 00 03 4 4 2 2 3 12 4 7 4 8 4 8 5 00 03 4 4 2 2 5 10 10 10 10 10 10 10 10 10 10 10 10 10	nsas 6 - TABM 3nd 01-21, AR 2 and 01- et lead - TABM by 22 2nd 01- lead - TABM by 22 2nd 01- lead ra 73:4. ARK led for 00 GAME 35 00 Mexico St. 48 • 27- Player Will McNair Jr. Johnny McCants Teddy Allen Clayton Henry Sir'Jabari Rice Nate Pryor Nate Pryor Nate Pryor Nate Pryor Mario McKinney Jr. Virshon Cotton Mike Peake Cameron Crawford Levar Williams Yuat Alok Team Totals FG % 1st Half: 6-25 SF % Lst Half: 2-3 ansas 53 • 27-8 Player	24.09 20.09	24 ione. e was ti f f g g g g g g g g g g g g g g g g g	40 ed for 02:26. 48 FG-FGA 5-16 1-5 2-10 1-5 2-5 2-5 2-5 2-5 2-5 2-5 2-5 2	New Me           #17/18 A           and Rd: M           3-Ptr           FG-FGA           0-1           2-6           0-1           1-5           1-5           0-0           0-0           0-0           0-0           0-1           6-26           2-28           11           2-7           3-Ptr           FG-FGA	FT-FTA           0-0           2-3           0-0           3-3           0-0           0-0           0-0           0-0           0-0           0-1           0-2           6-10           9%         Ga           1%         Ga           1%         Ga           FT-FTA	Comparison     C	A&M ARK 26 eyBar 5 5 5 5 5 5 5 7 6 1 0 1 1 4 - 5 5 - 1 0 - 1 - 1 - 0 - 1 - 0 - - - - - - - - - - - - -	36         30           31         27           kk Centi         7           32         4           42         1           0         2           20         0           0         0           0         0           0         0           0         0           1         1           34.0%         23.1%           60.0%         PF	18 12 12 12 14 12 15 12 16 16 16 16 12 6 16 12 6 16 12 6 16 12 6 16 12 6 16 12 12 0 0 0 0 0 1 1 48	- 0 tim ged - 0 8 3 uffa 4 0 0 0 0 0 0 0 0 0 0 8 8	13 4 неs. 0 times. 5 5 6, N. 70 1 5 3 0 4 1 1 3 0 0 0 0 0 0 0 0 2 19	13 10 8 8 8 7 7 7 7 7 7 7 7 7 7 7 7 7 7 7 7	Stil         M           29         17           31         32           1         33           0         2           3         0           2         3           0         1           0         1           0         0      0         0
Arka ast Franges A&W Nev 13 35 00 05 10 03 00 05 10 03 00 05 10 03 10 03 10 23 12 12 12 12 12 12 12 12 12 12 12 12 12	nsas G. TA&W and 01:21, AK 2 G. TA&W and 01:21, AK 2 the dea: TAAW by 2 2 and 01 The for 37:34. ARK led for 07 GAME 35 GAME 35 Wexico St. 48 • 27 Player Will McNair Jr. Johnny McCants Teddy Allen Clayton Henry Sir'Jabari Rice Nate Pryor Mario McKinney Jr. Marko McKinney Jr. Wirshon Cotton Mike Peake Cameron Crawford Levar Williams Yuat Alok Team Totals FG % 1st Half: 6-25 SFG % 1st Half: 2-3 ansas 53 • 27-8 Player Trey Wade	24.09 20.09	24 ione. e was ti f f f g g g g	40 ed for 02-26. <b>48</b> <b>NCAA 2</b> Total FG-FGA 3-4 6-13 5-16 1-5 2-10 1-2 0-1 0-0 0-1 1-2 0-1 0-0 0-1 18-53 nd half: 12 nd half: 12 rd half: 12 FG-FGA Total FG-FGA 0-1 0-0 0-1 0-1 0-0 0-1 0-1 0-0 0-1 0-1	See         New Me           #17/18 A	FT-FTA           0-0           2-3           0-0           2-3           0-0           0-1/2           9%           Ga           3%           Ga           1%           Ga           1%           Ga           1%           Ga           1%           Ga           1%           Ga           1%           Ga           1%           Ga           1%           0-0	Rebc     Off D     O	17         26           eyBar         0           10         1           4         -           0         -           1         0           1         0           1         0           3         -           3         -           0         -           3         -           0         -           3         -           -         -           3         -           0         -           1         0           -         -           36         4           -         -           -         -           -         10           0         -           -         -           -         -           -         -           -         -           -         -           -         -           -         -           -         -           -         -           -         -           -         -           -	36         30           St         PF           kc         Cents           xt         PF           xt         PF           xt         PF           xt         PF           xt         PF           xt         PF           xt         PF           xt         PF           xt         PF           xt         PF           xt         PF           xt         PF           xt         PF           xt         PF           xt         PF	18 12 2007 Etide ead chan er ● B 7 7 7 6 16 16 12 6 5 2 0 0 0 0 0 0 0 0 0 0 0 0 1 1 4 8	- 0 tim ged - 0 8 3 4 0 2 0 1 1 0 4 1 0 0 0 0 0 0 0 0 0 0 8 8	13 4 hes. 10, N. 5 5 10, N. 10,	13 10 8 8 8 8 7 7 7 7 7 7 7 7 7 7 7 7 7 7 7	Stil         M           0         2           1         3           1         3           0         2           1         3           0         2           0         1           0         2           0         1           0         2           0         1           0         2           0         1           0         2           3         3           stil         M
Arka ast Fr arge: arge: A&W U U U U U U U U U U U U U U U U U U U	nsas G. TABM 2nd 01-21, APC 2 G. TABM 2nd 01-21, APC 2 Hed for 37:34. APK led for 00 GAME 32 2 ad 01 I led for 37:34. APK led for 00 GAME 32 W Mexico St. 48 • 27- Player Will McNair Jr. Johnny McCants Teddy Allen Clayton Henry Sir'Jabari Rice Nate Pryor Mario McKinney Jr. Virshon Cotton Mike Peake Cameron Crawford Levar Williams Yuat Alok <u>Team</u> Totals FG % 1st Half: 6-25 3rG % 1st Half: 6-25 arG % 1st Half: 2-3 ansas 53 • 27-8 Player Trey Wade Jaylin Williams	24.09 20.09	24 ione. e was ti f f f g g g g g 6 6 2 2 f f f f	40 ed for 02-26. <b>48</b> <b>FG-FGA</b> 3-4 6-13 5-16 1-5 2-10 1-2 0-1 0-0 0-1 18-53 nd half: 12 nd half: 12 nd half: 12 rd chalf: 3 nd half: 12 rd chalf: 3 nd half: 12 rd chalf: 3 rd chalf: 12 rd c	New Me           #17/18 A           and Rd: M           3-Ptr           FG-FGA           0-1           2-7           2-6           1-5           1-5           0-0           0-0           0-1           0-0           0-1           0-0           0-1           6-26           2-28           42           2-11           27           3-Ptr           FG-FGA           0-1	FT-FTA           0-0           2-3           0-0           3-3           0-0           0-2           0-0           0-2           0-1           0-2           0-0           0-0           0-0           0-0           0-0           0-0           0-0           0-0           0-0           0-0           0-0           0-0           0-12           6-10           9%           Ga           1%           Ga           FT-FTA           0-0           4-4		A&M A&M Provide the second s	36         30           St         L           27         L           10         2           11         15           11         10           12         0           13         3           10         1           10         2           20         0           10         2           10         1           10         2           11         15           11         15           12         1           13         34.0%           60.0%         1	18         12           core tied         core tied           ead chan         4           5         core           er         B           TP         6           16         12           6         5           2         0           0         0           0         0           1         48	- 0 tim ged - C 8 3 Uffa 0 4 1 0 0 0 0 0 0 0 0 0 8 8	13 4 нев. 0 times. 5 5 3 0 0 1 1 5 3 0 0 0 0 0 0 0 0 0 1 9	Blk 0 2 0 1 1 1 0 0 0 0 0 0 0 0 0 0 0 0 0 0	Stil         M           0         2           1         3           0         2           3         1           0         2           3         1           0         2           0         1           0         2           0         1           0         0
Arka ast Fr arge: arge: A&W B B B B B B B B B B B B B B B B B B B	nsas 6 - TA&M Dad-01-21, AR2 et al: ead-TA&M by 23 2ad-01: lie dor 37:34 A&K led for 02 GAME 35 (a): A A&K led for 02 GAME 35 (b): A A&K led for 02 GAME 35 (c): A A&K led for 02 (c): A A&K led for	24.09 20.09	24 ione. e was ti f f f g g g g g g g f f f f f g g g g	40 ed for 02:26. Total FG-FGA 3-4 6-13 5-16 1-5 2-10 1-5 1-5 1-5 1-5 1-5 1-5 1-5 1-5	New Me           #17/18 A           and Rd: M           3-Ptr           FG-FGA           0-1           2-7           2-6           0-1           1-5           1-6           0-0           0-0           0-0           0-1           6-26           2-28           2-28           3-Ptr           FG-FGA           0-1           0-1           0-1           2-8	FT-FTA           0-0           2-3           0-0           3-3           0-0           3-3           0-0           0-1/2           3-1/2           3-1/2           6-10           3-3           3-1/2           0-1           1-1	Control Contro Control Control Control Control Control Control Control Control Co	17         26           eyBar         eyBar           bunds         eyBar           bunds         eyBar           bunds         eyBar           bunds         eyBar           bunds         eyBar           counds         eyBar           bunds         eyBar           counds         eyBar	36         30           31         27           kc cent         27           kc cent         28           yt         PF           7         3           32         4           4         2           0         2           20         0           0         0           0         0           0         0           0         0           0         0           0         0           0         0           0         0           0         0           0         0           5         1           1         0           5         1           0         5           1         0           5         1         0      5         1         0           5         1         0           5         1         0           5         1         0           5         1         0           5         1         0      5         1         0 <tr< td=""><td>18 12 2007e tied 2007e tied 2007e tied 2007e 10 12 6 5 5 2 2 0 0 0 0 0 0 0 0 1 48 TP 0 0 9</td><td>- 0 tim ged - 0 8 3 Uffa 0 0 1 0 0 2 0 1 0 0 4 1 0 0 0 0 0 8 8</td><td>13 4 hes. to times. to times. to ne. 1 5 3 0 4 4 1 3 0 0 0 0 0 0 0 2 19</td><td>BIK 0 2 0 1 1 1 0 0 0 0 0 0 0 0 0 0 0 0 0 0</td><td>Stil         M           0         22           3         3           0         2           3         3           0         2           0         1           0         0           0         1           1         4  </td></tr<>	18 12 2007e tied 2007e tied 2007e tied 2007e 10 12 6 5 5 2 2 0 0 0 0 0 0 0 0 1 48 TP 0 0 9	- 0 tim ged - 0 8 3 Uffa 0 0 1 0 0 2 0 1 0 0 4 1 0 0 0 0 0 8 8	13 4 hes. to times. to times. to ne. 1 5 3 0 4 4 1 3 0 0 0 0 0 0 0 2 19	BIK 0 2 0 1 1 1 0 0 0 0 0 0 0 0 0 0 0 0 0 0	Stil         M           0         22           3         3           0         2           3         3           0         2           0         1           0         0           0         1           1         4
Arka ast Fr A&W Nev 13 35 00 05 10 03 05 10 03 05 10 03 03 12 20 23 12 12 12 12 12 12 12 12 12 12 12 12 12	nsas G. TABM 2nd 01-21, AK 2 G. TABM 2nd 01-21, AK 2 the dr 37.34, ARK led for 00 GAME 32 2nd 01 led for 37.34, ARK led for 00 GAME 35 GAME 35 W Mexico St. 48 • 27 Player Will McNair Jr. Johnny McCants Teddy Allen Clayton Henry Sir Jabari Rice Nate Pryor Mario McKinney Jr. Virshon Cotton Mike Peake Cameron Crawford Levar Williams Yuat Alok Team Totals FG % 1st Half: 6-25 3rG % 1st Half: 6-25 3rG % 1st Half: 6-25 3rG % 1st Half: 2-3 ansas 53 • 27-8 Player Trey Wade Jaylin Williams Stanley Umude JD Notae	24.09 20.09	24 ione. e was ti f f g g g g g g g g g g g g g g g g g	40 ed for 02-26. <b>48</b> <b>7</b> <b>7</b> <b>7</b> <b>7</b> <b>7</b> <b>7</b> <b>7</b> <b>7</b>	See         New Me           #17/18 A	FT-FTA           0-0           2-3           0-0           2-3           0-0           3-3           0-0           0-1/2           5%           6a           3%           6a           1%           6a           1%           6a           1%           6a           1%           6a           1%           6a           1%           6a           1%           6a           1%           <	T. T. A           B           222 • K           Off D           22           0	A&M AARK 26 eyBar bounds bef To 5 10 1 4 - 0 - 1 - 0 - 1 - - - - - - - - - - - - -	36         30           St         27           kc         Cents           kc         Cents           kc         24           kc         2           kc         2           kc         0           kc         2           kc         0	18         12           core tied chan         4           5         5           er • B         12           6         16           12         6           5         2           0         0           0         0           0         0           0         0           1         48           TP         0           10         9           18         18	- 0 tim ged - 0 8 3 4 0 1 0 0 1 0 0 0 0 0 0 0 0 0 0 8 8 8	13 4 es. times. times. times. TO 1 5 3 0 4 4 1 3 0 0 0 0 0 0 1 19	13 10 10 10 2 0 2 0 1 1 0 0 0 0 0 0 0 0 0	Sti         M           0         22           3         3           0         2           3         1           0         2           3         0           0         1           0         0
Arka ast Fr Ask/ Ak/ L3 35 00 05 10 03 03 04 12 15 20 23 12 20 23 12 12 12 12 12 12 12 12 12 12 12 12 12	nsas 5 TABM 2nd 01-21, APC 2 5 TABM 2nd 01-21, APC 2 11ed for 37:34. ARK led for 00 <b>GAME 35</b> <b>5</b> <b>5</b> <b>5</b> <b>5</b> <b>5</b> <b>5</b> <b>5</b> <b></b>	24.09 20.09	24 ione. e was ti f f f g g g g g g g f f f f f g g g g	40 ed for 02:26. Total FG-FGA 3-4 6-13 5-16 1-5 2-10 0-1 0-1 0-1 0-1 0-1 0-1 0-1	See         New Me           #17/18 A         A           and Rd: M         B           FG-FGA         0-1           2-7         2-6           1-5         1-5           1-5         0-0           0-0         0-0           0-1         0-0           0-0         0-0           0-1         0-7           57         57           3-Ptr         FG-FGA           1-2         3-Ptr           FG-FGA         0-1           2-8         1-3           0-2         0-2	FT-FTA           0-0           2-3           0-0           3-3           0-0           0-2           0-0           0-1           0-0           0-0           0-0           0-0           0-0           0-0           0-0           0-0           0-0           0-0           0-1-2           6-10           9%           6-3           3%           6-10           9%           6-10           9%           6-10           9%           6-10           9%           6-10           9%           6-10           9%           6-10           9%           6-10           9%           6-10           9%           6-10           9           6-10           9           6-11           7           8           1-3	Rebor           0	17         26           eyBar         eyBar           bunds         e           eyBar         e           f         f           c         5           10         1           4         -           6         0           0         1           1         1           336         4           -533         -26           -10	36         30           31         27           10         2         1           7         3         2         4           4         2         2         4           4         2         2         0 <td>188 12 corre tied ead chan 4 5 5 6 7 7 7 6 6 16 12 6 16 12 6 16 12 6 6 5 2 2 0 0 0 0 0 0 0 1 1 4 8 7 7</td> <td>- 0 tim ged - 0 8 3 4 0 2 0 0 1 0 0 0 0 0 0 0 0 0 0 8 8 8</td> <td>13 4 16 10 10 10 10 10 10 10 10 10 10</td> <td>BIK 0 2 0 1 1 0 0 0 0 0 0 0 0 0 0 0 0 0 0 0</td> <td>Stil         M           0         2           2         3           1         3           0         2           3         0           0         1           0         0           0         1           0         2           3         0           4         2CC           3         3           Stil         M           1         4           8         3           0         4</td>	188 12 corre tied ead chan 4 5 5 6 7 7 7 6 6 16 12 6 16 12 6 16 12 6 6 5 2 2 0 0 0 0 0 0 0 1 1 4 8 7 7	- 0 tim ged - 0 8 3 4 0 2 0 0 1 0 0 0 0 0 0 0 0 0 0 8 8 8	13 4 16 10 10 10 10 10 10 10 10 10 10	BIK 0 2 0 1 1 0 0 0 0 0 0 0 0 0 0 0 0 0 0 0	Stil         M           0         2           2         3           1         3           0         2           3         0           0         1           0         0           0         1           0         2           3         0           4         2CC           3         3           Stil         M           1         4           8         3           0         4
Arka ast Fi A&W Nev 44 13 35 00 05 10 03 04 12 15 20 00 05 10 03 04 12 23 42 42 42 42 42 42 53 64 54 50 60 55 10 00 55 10 55 54 54 54 54 54 54 54 54 54 54 54 54	nsas 6 - TA&W 2nd-01-21, AV2 c r it lead-TA&W by 23 2nd-01 it lead-TA&W by 23 2nd-01 GAME 35 G	24.09 20.09	24 ione. e was ti f f g g g g g g g g g g g g g g g g g	40 ed for 02:26. Total FG-FGA 3-4 6-13 5-16 1-5 2-10 1-5 2-10 1-5 2-10 1-5 2-10 1-5 1-5 2-10 1-5 1-5 2-10 1-5 1-5 2-10 1-5 1-5 2-10 1-5 1-5 2-10 1-5 1-5 2-10 1-5 1-5 2-10 1-5 1-5 2-10 1-5 1-5 2-10 1-5 2-10 1-5 2-10 1-5 1-5 2-10 1-5 1-5 2-10 1-5 1	New Me           #17/18 Å           and Rd: M           3-Ptr           FG-FGA           0-1           2-7           2-6           0-1           1-5           1-5           0-0           0-1           6-26           2-28           42           11           2-7           57           3-Ptr           FG-FGA           0-1           0-1           2-8           1-3           0-2           0-1	FT-FTA           0-0           2-3           0-0           3-3           0-0           3-3           0-0           0-0           0-0           0-0           0-0           0-0           0-0           0-0           0-0           0-0           0-0           0-0           0-0           0-0           0-0           0-0           0-0           0-0           0-0           9%           3%           Ga           1%           Ga           FT-FTA           0-0           4-1           7-8           1-3           2-2	T. T. A           B           222 • K           Off D           22           0	17         26           cy/Ban         cy/Ban           bunds         cy/Ban           bunds         cy/Ban           cy/Ban         cy/Ban           bunds         cy/Ban           cy/Ban         cy/Ban           bunds         cy/Ban           cy/Ban         cy/Ban           bunds         cy/Ban           cy/Ban         cy	36         30           St         27           K Cent         Cent           xt         PF           xt         PF           xt         0           xt         2           xt         0           xt         2           xt         0	18       12         corre tied chan       4         5       5         61       12         66       12         6       6         12       6         60       12         6       12         6       12         0       0         0       0         0       0         1       48         TP       0         10       9         18       7         2       2	- 0 tim ged - 0 8 3 4 0 1 0 0 4 1 0 0 0 0 0 0 0 8 8 8 8 8	13 4 es. times. times. times. TO 1 5 3 0 4 4 1 3 0 0 0 0 0 0 1 19	BIK 0 2 0 1 1 0 0 0 0 0 0 0 0 0 0 0 0 0 0 0	Sttl         M           Sttl         M           0         2           3         1           3         0           0         1           0         0           0         0           0         0           0         0           0         0           0         0           0         0           0         0           0         0           0         0           0         0           0         0           0         1           1         1           4         8           3         3           0         1           1         1           1         1           1         1           1         2
Arka ast Fr A&W Nev 113 35 00 05 10 03 04 12 15 20 03 12 15 20 23 42 42 42 42 03 10 00 01 10 00 01 05 04	nsas 5 TABM 2nd 01-21, APC 2 5 TABM 2nd 01-21, APC 2 11ed for 37:34. ARK led for 00 <b>GAME 35</b> <b>5</b> <b>5</b> <b>5</b> <b>5</b> <b>5</b> <b>5</b> <b>5</b> <b></b>	24.09 20.09	24 ione. e was ti f f g g g g g g g g g g g g g g g g g	40 ed for 02:26. Total FG-FGA 3-4 6-13 5-16 1-5 2-10 0-1 0-1 0-1 0-1 0-1 0-1 0-1	See         New Me           #17/18 A         A           and Rd: M         B           FG-FGA         0-1           2-7         2-6           1-5         1-5           1-5         0-0           0-0         0-0           0-1         0-0           0-0         0-0           0-1         0-7           57         57           3-Ptr         FG-FGA           1-2         3-Ptr           FG-FGA         0-1           2-8         1-3           0-2         0-2	FT-FTA           0-0           2-3           0-0           3-3           0-0           0-2           0-0           0-1           0-0           0-0           0-0           0-0           0-0           0-0           0-0           0-0           0-0           0-0           0-1-2           6-10           9%           6-3           3%           6-10           9%           6-10           9%           6-10           9%           6-10           9%           6-10           9%           6-10           9%           6-10           9%           6-10           9%           6-10           9%           6-10           9           6-10           9           6-11           7           8           1-1           7-8      <	Rebor           0	A&M AA&M AA&M AA&M AA&M AA AA AA AA AA AA AA AA AA A	36         30           31         27           10         2         1           7         3         2         4           4         2         2         4           4         2         2         0 <td>188 12 corre tied ead chan 4 5 5 6 7 7 7 6 6 16 12 6 16 12 6 16 12 6 6 5 2 2 0 0 0 0 0 0 0 1 1 4 8 7 7</td> <td>- 0 tim ged - 0 8 3 4 0 2 0 0 1 0 0 0 0 0 0 0 0 0 0 8 8 8</td> <td>13 4 16 10 10 10 10 10 10 10 10 10 10</td> <td>BIK 0 2 0 1 1 0 0 0 0 0 0 0 0 0 0 0 0 0 0 0</td> <td>Stil         M           0         2           2         3           1         3           0         2           3         0           0         1           0         0           0         1           0         2           3         0           4         2CC           3         3           Stil         M           1         4           8         3           0         4</td>	188 12 corre tied ead chan 4 5 5 6 7 7 7 6 6 16 12 6 16 12 6 16 12 6 6 5 2 2 0 0 0 0 0 0 0 1 1 4 8 7 7	- 0 tim ged - 0 8 3 4 0 2 0 0 1 0 0 0 0 0 0 0 0 0 0 8 8 8	13 4 16 10 10 10 10 10 10 10 10 10 10	BIK 0 2 0 1 1 0 0 0 0 0 0 0 0 0 0 0 0 0 0 0	Stil         M           0         2           2         3           1         3           0         2           3         0           0         1           0         0           0         1           0         2           3         0           4         2CC           3         3           Stil         M           1         4           8         3           0         4
Arka Arka Arka Ast. Mev Mev Mev Mev Mev Mev Mev Mev Mev Mev	nsas G. TABM 2nd 01-21, AK 2 G. TABM 2nd 01-21, AK 2 the dr 37.34, ARK led for 00 GAME 32 2nd 01 led for 37.34, ARK led for 00 GAME 35 GAME 35 GAME 35 GAME 35 GAME 35 GAME 35 GAME 35 GAME 35 GAME 35 FG 31 ST Jabari Rice Nate Pryor Mario McKinney Jr. Johnny McCants Teddy Allen Clayton Henry Sir Jabari Rice Nate Pryor Mario McKinney Jr. Virshon Cotton Mike Peake Cameron Crawford Levar Williams Yuat Alok Team Yuat Alok Team Yuat Alok Teamsa 53 • 27-8 Player Trey Wade Jaylin Williams Stanley Umude JD Notae Au'Diese Toney Davonte Davis Chris Lykes	24.09 20.09	24 ione. e was ti f f g g g g g g g g g g g g g g g g g	40 ed for 02-26. <b>48</b> <b>7</b> <b>7</b> <b>7</b> <b>7</b> <b>7</b> <b>7</b> <b>7</b> <b>7</b>	New Me           #17/18 A           and Rd: M           3-Ptr           FG-FGA           0-1           2-7           2-6           1-5           1-5           1-5           0-0           0-1           0-0           0-1           0-0           0-1           0-0           0-1           0-0           0-1           0-0           0-1           2-28           42           11           2-7           3-Ptr           FG-FGA           0-1           2-3           0-1           0-2           0-1           0-2           0-1           0-2           0-1	FT-FTA           0-0           2-3           0-0           3-3           0-0           3-3           0-0           0-0           0-0           0-0           0-0           0-0           0-0           0-0           0-0           0-0           0-0           0-0           0-0           0-0           0-0           0-0           0-0           0-0           0-0           9%           3%           Ga           1%           Ga           FT-FTA           0-0           4-1           7-8           1-3           2-2	Rebc     C	17         26           eyBar         eyBar           bunds         eyBar           bunds         e           10         1           4         -           6         -           7         -           8         -           13         1           8         -           2         2           0         -           13         1           8         -           2         2           0         0	36         30           St         PF           7         3           27         1           10         2           2         4           4         2           6         1           0         2           2         4           4         2           6         1           0         2           0         0           0         0           0         0           0         0           0         0           1         1           0         3.3.3           1         1           0         0           0         0           0         0           0         0           0         0           0         1           1         1           1         1           1         1           1         1           1         1           1         1           1         1           1         1           1 <td< td=""><td>18       12         corre tied       4         5       5         er ● B       6         12       6         6       6         12       0         0       0         0       0         0       0         0       0         10       9         18       7         2       7</td><td>- 0 tim ged - 0 8 3 0 1 1 0 2 0 1 0 4 1 1 0 0 0 0 0 8 8 8 8 8 8 8 8 8 8 8 1 0 0 0 0</td><td>13 4 nes. 0 times. 5 5 3 0 1 5 3 0 0 4 1 3 0 0 0 0 0 0 0 0 0 2 19</td><td>BIK 0 2 0 1 1 1 0 0 0 0 0 0 0 0 0 0 0 0 0 0</td><td>Stil         M           0         2           2         3           1         3           0         2           3         3           0         2           3         1           0         2           0         1           0         0           0         0           0         0           0         0           0         0           0         0           1         1           1         4           3         0           4         1           0         4</td></td<>	18       12         corre tied       4         5       5         er ● B       6         12       6         6       6         12       0         0       0         0       0         0       0         0       0         10       9         18       7         2       7	- 0 tim ged - 0 8 3 0 1 1 0 2 0 1 0 4 1 1 0 0 0 0 0 8 8 8 8 8 8 8 8 8 8 8 1 0 0 0 0	13 4 nes. 0 times. 5 5 3 0 1 5 3 0 0 4 1 3 0 0 0 0 0 0 0 0 0 2 19	BIK 0 2 0 1 1 1 0 0 0 0 0 0 0 0 0 0 0 0 0 0	Stil         M           0         2           2         3           1         3           0         2           3         3           0         2           3         1           0         2           0         1           0         0           0         0           0         0           0         0           0         0           0         0           1         1           1         4           3         0           4         1           0         4
Arka ast Fr ast Fr A&M Nev 113 35 00 05 00 05 00 05 00 10 00 20 20 00 10 00 20 20 20 20 20 20 20 20 20 20 20 20	nsas 5 - TABM 2nd 01-21, APC 2 5 - TABM 2nd 01-21, APC 2 1 def for 37:34. ARK led for 00 GAME 32 2:x401 1 def for 37:34. ARK led for 00 GAME 32 V Mexico St. 48 • 27- Player Will McNair Jr. Johnny McCants Teddy Allen Clayton Henry Sir'Jabari Rice Nate Pryor Mario McKinney Jr. Virshon Cotton Mike Peake Cameron Crawford Levar Williams Totals FG % 1st Half: 6-25 3rG % 1st Half: 6-25 3rG % 1st Half: 6-25 3rG % 1st Half: 2-3 ansas 53 • 27-8 Player Trey Wade Jaylin Williams Stanley Umude JD Notae Au'Diese Toney Davonte Davis Chris Lykes Chance Moore	24.09 20.09	24 ione. e was ti f f g g g g g g g g g g g g g g g g g	40 ed for 02:26. Total FG-FGA 1-5 2-10 1-5 2-10 0-1 0-1 0-1 0-0 0-1 18-53 nd half: 12 nd half: 3 nd half: 3 nd half: 3 nd half: 4 FG-FGA 0-1 3-10	New Me           #17/18 A           3-Ptr           FG-FGA           0-1           2-7           2-6           0-1           1-5           1-5           1-5           1-5           1-6           0-0           0-0           0-1           6-26           -28           1-3           1-7           57           3-Ptr           FG-FGA           0-1           2-8           1-3           0-2           0-1           0-28           1-3           0-20	FT-FTA           0-0           2-3           0-0           3-3           0-0           0-2           0-0           3-3           0-0           0-12           0-0           0-0           0-0           0-0           0-0           0-12           6-10           9%           6-3           6-10           9%           6-10           9%           6-10           9%           6-10           9%           6-10           9%           6-10           9%           6-10           9%           6-10           9%           6-10           9%           6-10           9%           6-10           9%           6-10           9%           6-10           9%           6-10           9%           6-10           9%           6-10 <td>T. T. A           Rebc           Off D           2           2           2           2           2           2           0</td> <td>17         26           ceyBan         0           bunds         0           10         1           4         -           3         0           1         1           4         -           36         4           453         -           10         1           4         -           36         4           453         -           10         1           13         1           8         -           2         0           0         0</td> <td>36         30           30         5           31         27           10         2         4           4         2         4           10         2         4           10         2         2         4           10         2         2         4           10         2         2         3         3         0         <th< td=""><td>188 12 2007 et ied ead chan TP 6 16 16 12 6 6 16 12 6 6 16 12 6 6 16 12 6 0 0 0 0 0 0 0 0 0 0 0 0 0 0 0 0 0 0</td><td>- 0 tim ged - 0 8 3 4 1 0 0 0 4 1 0 0 0 0 0 0 0 8 8 8 8 8 8 8</td><td>13 4 Defines. Defines</td><td>BIK 0 2 0 1 1 0 0 0 0 0 0 0 0 0 0 0 0 0 0 0</td><td>Sti         M           Sti         M           0         2           3         3           0         2           3         3           0         2           0         1           0         2           0         1           0         0           0         0           0         0           0         0           0         0           0         0           0         0           1         4           3         0           4         20</td></th<></td>	T. T. A           Rebc           Off D           2           2           2           2           2           2           0	17         26           ceyBan         0           bunds         0           10         1           4         -           3         0           1         1           4         -           36         4           453         -           10         1           4         -           36         4           453         -           10         1           13         1           8         -           2         0           0         0	36         30           30         5           31         27           10         2         4           4         2         4           10         2         4           10         2         2         4           10         2         2         4           10         2         2         3         3         0 <th< td=""><td>188 12 2007 et ied ead chan TP 6 16 16 12 6 6 16 12 6 6 16 12 6 6 16 12 6 0 0 0 0 0 0 0 0 0 0 0 0 0 0 0 0 0 0</td><td>- 0 tim ged - 0 8 3 4 1 0 0 0 4 1 0 0 0 0 0 0 0 8 8 8 8 8 8 8</td><td>13 4 Defines. Defines</td><td>BIK 0 2 0 1 1 0 0 0 0 0 0 0 0 0 0 0 0 0 0 0</td><td>Sti         M           Sti         M           0         2           3         3           0         2           3         3           0         2           0         1           0         2           0         1           0         0           0         0           0         0           0         0           0         0           0         0           0         0           1         4           3         0           4         20</td></th<>	188 12 2007 et ied ead chan TP 6 16 16 12 6 6 16 12 6 6 16 12 6 6 16 12 6 0 0 0 0 0 0 0 0 0 0 0 0 0 0 0 0 0 0	- 0 tim ged - 0 8 3 4 1 0 0 0 4 1 0 0 0 0 0 0 0 8 8 8 8 8 8 8	13 4 Defines. Defines	BIK 0 2 0 1 1 0 0 0 0 0 0 0 0 0 0 0 0 0 0 0	Sti         M           Sti         M           0         2           3         3           0         2           3         3           0         2           0         1           0         2           0         1           0         0           0         0           0         0           0         0           0         0           0         0           0         0           1         4           3         0           4         20
Arka Arka Arka Arka Arka Arka Arka Arka	nsas G. TA&W and 01:21, AK 2 G. TA&W and 01:21, AK 2 tead: TA&M view 22 and 01 Ted for 37:34. AK 1ed for 07 GAME 35 GAME 35 GAME 35 V Mexico St. 48 • 27 Player Will McNair Jr. Johnny McCants Teddy Allen Clayton Henry Sirl Jabari Rice Nate Pryor Mario McKinney Jr. Virshon Cotton Mike Peake Cameron Crawford Levar Williams Yuat Alok Team Totals FG % 151 Half: 2-3 ansas 53 • 27-8 Player Trey Wade Jaylin Williams Stanley Umude JD Notae Au'Diese Toney Davonte Davis Chris Lykes Chance Moore Cade Arbogast	24.09 20.09	24 ione. e was ti f f g g g g g g g g g g g g g g g g g	40 ed for 02-26. <b>48</b> <b>7</b> <b>7</b> <b>7</b> <b>7</b> <b>7</b> <b>7</b> <b>7</b> <b>7</b>	New Me           #17/18 Å           and Rd: M           3-Ptr           FG-FGA           0-1           2-7           2-6           0-1           1-5           0-0           0-1           0-1           0-2           0-2           0-1           0-1           0-2           1-2           7           3-Ptr           FG-FGA           0-1           0-1           0-2           2-8           1-3           0-2           0-1           0-2	FT-FTA           0-0           2-3           0-0           2-3           0-0           3-3           0-0           0-0           0-0           0-0           0-0           0-0           0-0           0-0           0-0           0-0           0-0           0-0           0-0           0-0           0-0           0-0           9%           3%           6a           1%           6a           1%           6a           1%           0-0           4-1           7-7           0-0           0-0	Control Contro Control Control Control Control Control Control Control Control Co	I7         26           cyyBar         cyyBar           ounds         cyrBar           ounds         cyrBar           10         1           4         -           3         0           0         -           3         -           36         4	36         30           30         Si           27         Si           kk         Cents           kk         Cents           kk         PF           kk         Cents           kk         Si           kk	118 12 2000 re tied tag 4 5 2 0 0 0 0 0 0 0 0 0 0 0 0 0	A A A C C C C C C C C C C C C C	13 4 Des. Detimes. De	13 10 Blk 0 2 0 1 1 1 0 0 0 0 0 0 0 0 0 0 0 0 0 0	Stl         M           Stl         M           0         2           3         3           0         2           3         0           0         1           0         0           0         0           0         0           0         0           0         0           0         0           0         0           0         0           0         0           0         0           0         0           0         0           0         0           0         0           0         0
Arka ast Fr arge:arge: a arge:	nsas G TABM 2nd 01-21, MP 2 G TABM 2nd 01-21, MP 2 Hed for 37:34, ARK led for 00 GAME 32 2nd 01 Hed for 37:34, ARK led for 00 GAME 32 W Mexico St. 48 • 27- Player Will McNair Jr. Johnny McCants Teddy Allen Clayton Henry Sir Jabari Rice Nate Pryor Mario McKinney Jr. Virshon Cotton Mike Peake Cameron Crawford Mike Peake Cameron Crawford Mike Peake Cameron Crawford Leavar Williams Yuat Alok Team Totals FG % 1st Half. 6-25 3FG % 1st Half. 6-25 3FG % 1st Half. 2-3 ansas 53 • 27-8 Player Trey Wade Jaylin Williams Stanley Umude JD Notae Au'Diese Toney Davonte Davis Chance Moore Cade Arbogast Lawson Blake	24.09 20.09	24 ione. e was ti f f g g g g g g g g g g g g g g g g g	40 ed for 02:26. Total FG-FGA 1-5 2-10 1-5 2-10 0-1 0-1 0-1 0-0 0-1 18-53 nd half: 12 nd half: 3 nd half: 3 nd half: 4 FG-FGA 0-1 3-10	New Me           #17/18 A           3-Ptr           FG-FGA           0-1           2-7           2-6           0-1           1-5           1-5           1-5           1-5           1-6           0-0           0-0           0-1           6-26           -28           1-3           1-7           57           3-Ptr           FG-FGA           0-1           2-8           1-3           0-2           0-1           0-28           1-3           0-20	FT-FTA           0-0           2-3           0-0           3-3           0-0           0-2           0-0           3-3           0-0           0-12           0-0           0-0           0-0           0-0           0-0           0-12           6-10           9%           6-3           6-10           9%           6-10           9%           6-10           9%           6-10           9%           6-10           9%           6-10           9%           6-10           9%           6-10           9%           6-10           9%           6-10           9%           6-10           9%           6-10           9%           6-10           9%           6-10           9%           6-10           9%           6-10 <td>Rebc     Off D     Z     Z     Z     K     Rebc     Off D     Z</td> <td>17         26           eyBain         10         1           bunds         10         1           1         4         -           3         0         -           1         1         -           36         4         -           -53         -         0           0         -         1           -53         -         0           -10         -         -           0         -         1           -53         -         0           0         -         1           13         1         8           2         -         0           0         -         0           0         -         0</td> <td>36         30           30         S.           21         S.           1         27           1         1           1         7           2         4           4         4           4         2           2         0           3         3           0         0           0         0           1         1           3         3           0         0           0         0           1         1           3         3           4         4           4         2           4         1           0         0           0         0           0         0           0         0           0         0           1         1           3         1           1         1           5         1           8         4           2         3           1         1           0         0      0         0     <td>188 12 2007 et ied ead chan TP 6 16 16 12 6 6 16 12 6 6 16 12 6 6 16 12 6 0 0 0 0 0 0 0 0 0 0 0 0 0 0 0 0 0 0</td><td>- 0 tim ged - 0 8 3 4 1 0 0 0 4 1 0 0 0 0 0 0 0 8 8 8 8 8 8 8</td><td>13 4 Defines. Defines</td><td>BIK 0 2 0 1 1 0 0 0 0 0 0 0 0 0 0 0 0 0 0 0</td><td>Sti         M           Sti         M           0         2           3         3           0         2           3         3           0         2           0         1           0         2           0         1           0         0           0         0           0         0           0         0           0         0           0         0           0         0           1         4           3         0           4         20</td></td>	Rebc     Off D     Z     Z     Z     K     Rebc     Off D     Z	17         26           eyBain         10         1           bunds         10         1           1         4         -           3         0         -           1         1         -           36         4         -           -53         -         0           0         -         1           -53         -         0           -10         -         -           0         -         1           -53         -         0           0         -         1           13         1         8           2         -         0           0         -         0           0         -         0	36         30           30         S.           21         S.           1         27           1         1           1         7           2         4           4         4           4         2           2         0           3         3           0         0           0         0           1         1           3         3           0         0           0         0           1         1           3         3           4         4           4         2           4         1           0         0           0         0           0         0           0         0           0         0           1         1           3         1           1         1           5         1           8         4           2         3           1         1           0         0      0         0 <td>188 12 2007 et ied ead chan TP 6 16 16 12 6 6 16 12 6 6 16 12 6 6 16 12 6 0 0 0 0 0 0 0 0 0 0 0 0 0 0 0 0 0 0</td> <td>- 0 tim ged - 0 8 3 4 1 0 0 0 4 1 0 0 0 0 0 0 0 8 8 8 8 8 8 8</td> <td>13 4 Defines. Defines</td> <td>BIK 0 2 0 1 1 0 0 0 0 0 0 0 0 0 0 0 0 0 0 0</td> <td>Sti         M           Sti         M           0         2           3         3           0         2           3         3           0         2           0         1           0         2           0         1           0         0           0         0           0         0           0         0           0         0           0         0           0         0           1         4           3         0           4         20</td>	188 12 2007 et ied ead chan TP 6 16 16 12 6 6 16 12 6 6 16 12 6 6 16 12 6 0 0 0 0 0 0 0 0 0 0 0 0 0 0 0 0 0 0	- 0 tim ged - 0 8 3 4 1 0 0 0 4 1 0 0 0 0 0 0 0 8 8 8 8 8 8 8	13 4 Defines. Defines	BIK 0 2 0 1 1 0 0 0 0 0 0 0 0 0 0 0 0 0 0 0	Sti         M           Sti         M           0         2           3         3           0         2           3         3           0         2           0         1           0         2           0         1           0         0           0         0           0         0           0         0           0         0           0         0           0         0           1         4           3         0           4         20
Arka Arka Arka Arka Arka Arka Arka Arka	nsas 5 TABAN 2nd 01-21, APC 2 5 TABAN 2nd 01-21, APC 2 1 def for 37:34. ARK led for 02 <b>GAME 32</b> 2x-0401 1 def for 37:34. ARK led for 02 <b>GAME 35</b> <b>GAME 35</b> <b>GAME 35</b> <b>GAME 35</b> <b>GAME 35</b> <b>GAME 35</b> <b>GAME 35</b> <b>GAME 35</b> <b>GAME 35</b> <b>GAME 35</b> <b>GAME 35</b> <b>GAME 35</b> <b>GAME 35</b> <b>GAME 35</b> <b>GAME 35</b> <b>r</b> Next Payson Milk Peake Cameron Crawford Levar Williams <b>Yuat Alok</b> <b>Team</b> <b>Totals</b> <b>F</b> % 1st Half: 6-25 <b>3</b> F % 1st Half: 6-25 <b>3</b> F % 1st Half: 2-3 <b>ansas 53 • 27-8</b> <b>Player</b> <b>Trey Wade</b> Jaylin Williams <b>Stanley Umude</b> JD Notae <b>Au'Diese Toney</b> Davonte Davis Chris Lykes Chance Moore Cade Arbogast Lawson Blake Team	24.09 20.09	24 ione. e was ti f f g g g g g g g g g g g g g g g g g	40 ed for 02:26. Total FG-FGA 1-5 2-10 1-5 2-5 2-5 2-5 2-5 2-5 2-5 2-5 2	New Me           #17/18 Å           and Rd: M           #17/18 Å           and Rd: M	FT-FTA           0-0           2-3           0-0           3-3           0-0           0-0           0-0           0-0           0-0           0-0           0-0           0-0           0-0           0-0           0-0           0-0           0-0           0-0           0-0           0-0           0-12           6-10           9%           3%           Ga           1%           Ga           FT-FTA           0-0           4-4           1-1           7-7           0-0           0-0           0-0           0-0           0-0           0-0	Comparison of the second	I7         26           eyBar         10         1           4         4         6           0         1         1           4         3         3           0         1         1           4         4         4           4         4         4           4         4         4           4         4         4           10         1         1           4         -553         266           100         1         1           3         1         1           8         -         2           0         -         0           13         1         3           2         0         0           0         0         0           0         0         0	36         30           30         50           St         FF           7         3         2           kk         Centit           30         0         2           31         2         4         2           32         4         2         2           30         0         0         0         0           0         0         0         0         0           33         3         3         0         0           1         0         5         1         0         0           1         1         0         5         1         0         0           1         1         0         5         1         0         0         0           1         1         0	188 12 2007e tied ead chan 4 5 5 2 0 0 0 0 0 0 0 0 0 0 0 0 0 0 0 0 0	- 0 tim ged - C 8 3 4 0 0 1 0 0 0 0 0 0 0 0 8 8 8 8 8 8 8 8 8	13 4 Detimes. Detimes	BIK 0 2 0 1 1 0 0 0 0 0 0 0 0 0 0 0 0 0 0 0	Stl         M         29         29         17           Stl         M         0         2         1         3         1         3         1         3         1         3         1         3         1         3         1         1         3         1         0         1         1         1         1         1         1         1         0         0         0         0         0         0         0         0         0         0         0         0         0         0         1         1         1         4         8         3         4         1         3         0         0         1         1         3         0         0         1         1         4         8         3         4         1         3         0         0         0         0         1         1         3         0<
Arka ast Fr arges A&W 113 35 00 05 10 03 04 12 15 20 23 42	nsas G TABM 2nd 01-21, MP 2 G TABM 2nd 01-21, MP 2 Hed for 37:34, ARK led for 00 GAME 32 2nd 01 Hed for 37:34, ARK led for 00 GAME 32 W Mexico St. 48 • 27- Player Will McNair Jr. Johnny McCants Teddy Allen Clayton Henry Sir Jabari Rice Nate Pryor Mario McKinney Jr. Virshon Cotton Mike Peake Cameron Crawford Mike Peake Cameron Crawford Mike Peake Cameron Crawford Leavar Williams Yuat Alok Team Totals FG % 1st Half. 6-25 3FG % 1st Half. 6-25 3FG % 1st Half. 2-3 ansas 53 • 27-8 Player Trey Wade Jaylin Williams Stanley Umude JD Notae Au'Diese Toney Davonte Davis Chance Moore Cade Arbogast Lawson Blake	24.09 20.09	24 ione. e was ti f f g g g g g g g g g g g g g g g g g	40 ed for 02-26. <b>48</b> <b>7</b> <b>7</b> <b>7</b> <b>7</b> <b>7</b> <b>7</b> <b>7</b> <b>7</b>	New Me           #17/18 Å           and Rd: M           3-Ptr           FG-FGA           0-1           2-7           2-6           0-1           1-5           0-0           0-1           0-1           0-2           0-2           0-1           0-1           0-2           1-2           7           3-Ptr           FG-FGA           0-1           0-1           0-2           2-8           1-3           0-2           0-1           0-2	FT-FTA           0-0           2-3           0-0           2-3           0-0           3-3           0-0           0-0           0-0           0-0           0-0           0-0           0-0           0-0           0-0           0-0           0-0           0-0           0-0           0-0           0-0           0-0           9%           3%           6a           1%           6a           1%           6a           1%           0-0           4-1           7-7           0-0           0-0	Comparison of the second	I7         26           eyBar         10         1           4         4         6           0         1         1           4         3         3           0         1         1           4         4         4           4         4         4           4         4         4           4         4         4           10         1         1           4         -553         266           100         1         1           3         1         1           8         -         2           0         -         0           13         1         3           2         0         0           0         0         0           0         0         0	36         30           30         S.           21         S.           1         27           1         1           1         7           2         4           4         4           4         2           2         0           3         3           0         0           0         0           1         1           3         3           0         0           0         0           1         1           3         3           4         4           4         2           4         1           0         0           0         0           0         0           0         0           0         0           1         1           3         1           1         1           5         1           8         4           2         3           1         1           0         0      0         0 <td>118 12 2000 re tied tag 4 5 2 0 0 0 0 0 0 0 0 0 0 0 0 0</td> <td>A A A C C C C C C C C C C C C C</td> <td>13 4 Defines. Defines</td> <td>13 10 Blk 0 2 0 1 1 1 0 0 0 0 0 0 0 0 0 0 0 0 0 0</td> <td>Stl         M           Stl         M           0         2           3         3           0         2           3         0           0         1           0         0           0         0           0         0           0         0           0         0           0         0           0         0           0         0           0         0           0         0           0         0           0         0           0         0           0         0           0         0</td>	118 12 2000 re tied tag 4 5 2 0 0 0 0 0 0 0 0 0 0 0 0 0	A A A C C C C C C C C C C C C C	13 4 Defines. Defines	13 10 Blk 0 2 0 1 1 1 0 0 0 0 0 0 0 0 0 0 0 0 0 0	Stl         M           Stl         M           0         2           3         3           0         2           3         0           0         1           0         0           0         0           0         0           0         0           0         0           0         0           0         0           0         0           0         0           0         0           0         0           0         0           0         0           0         0           0         0
Arka Fr R Arka Fr R Mev Mev Mev Mev Mev Mev Mev Mev Mev Mev	nsas 5 TABAN 2nd 01-21, APC 2 5 TABAN 2nd 01-21, APC 2 1 def for 37:34. ARK led for 02 <b>GAME 32</b> 2x-0401 1 def for 37:34. ARK led for 02 <b>GAME 35</b> <b>GAME 35</b> <b>GAME 35</b> <b>GAME 35</b> <b>GAME 35</b> <b>GAME 35</b> <b>GAME 35</b> <b>GAME 35</b> <b>GAME 35</b> <b>GAME 35</b> <b>GAME 35</b> <b>GAME 35</b> <b>GAME 35</b> <b>GAME 35</b> <b>GAME 35</b> <b>r</b> Next Payson Milk Peake Cameron Crawford Levar Williams <b>Yuat Alok</b> <b>Team</b> <b>Totals</b> <b>F</b> % 1st Half: 6-25 <b>3</b> F % 1st Half: 6-25 <b>3</b> F % 1st Half: 2-3 <b>ansas 53 • 27-8</b> <b>Player</b> <b>Trey Wade</b> Jaylin Williams <b>Stanley Umude</b> JD Notae <b>Au'Diese Toney</b> Davonte Davis Chris Lykes Chance Moore Cade Arbogast Lawson Blake Team	24.09 20.09	24 one. e was ti f f g g g g g g g g g g g g g g g g g	40 ed for 02-26. <b>48</b> <b>7</b> <b>7</b> <b>7</b> <b>7</b> <b>7</b> <b>7</b> <b>7</b> <b>7</b>	New Me           #17/18 A           and Rd: M           3-Ptr           FG-FGA           0-1           2-7           2-6           1-5           1-5           1-5           1-5           0-0           0-1           0-0           0-1           0-0           0-1           0-0           0-1           0-2           3-Ptr           FG-FGA           0-1           1-3           0-2           0-1           1-3           0-2           0-1           3-3-16	FT-FTA           0-0           2-3           0-0           2-3           0-0           2-3           0-0           2-3           0-0           2-3           0-0           2-3           0-0           0-1           2-2           0-0           0-0           0-0           0-0           0-0           0-0           0-0           0-0           0-0           3%           Ga           1.1           7-8           1-3           2-7           0-0           0-0           0-0           2-77           0-0           0-0           2-225	Rebc     Off D     Z     Z • K     Rebc     Off D     Z	I7         26           eyBar         10         1           4         4         6           0         1         1           4         3         3           0         1         1           4         4         4           4         4         4           4         4         4           4         4         4           10         1         1           4         -553         266           100         1         1           3         1         1           8         -         2           0         -         0           13         1         3           2         0         0           0         0         0           0         0         0	36         30           30         50           St         FF           7         3         2           kk         Centit           30         0         2           31         2         4         2           32         4         2         2           30         0         0         0         0           0         0         0         0         0           33         3         3         0         0           1         0         5         1         0         0           1         1         0         5         1         0         0           1         1         0         5         1         0         0         0           1         1         0	188 12 2007e tied ead chan 4 5 5 2 0 0 0 0 0 0 0 0 0 0 0 0 0 0 0 0 0	- 0 tim ged - C 8 3 4 0 0 1 0 0 0 0 0 0 0 0 8 8 8 8 8 8 8 8 8	13 4 Detimes. Detimes	BIK 0 2 0 1 1 0 0 0 0 0 0 0 0 0 0 0 0 0 0 0	Stl         M         29         29         17           Stl         M         0         2         1         3         1         3         1         3         1         3         1         3         1         3         1         1         3         1         0         1         1         1         1         1         1         1         0         0         0         0         0         0         0         0         0         0         0         0         0         0         1         1         1         4         8         3         4         1         3         0         0         1         1         3         0         0         1         1         4         8         3         4         1         3         0         0         0         0         1         1         3         0<

Technical fouls: New Mexico St.-None. Arkansas-None. Attendance: 18299

	1st	2nd	Total		In	Off	2nd	Fast	
New Mexico St.	17	31	48	Points	Paint	T/O	Chance	Break	1
Arkansas	26	27	53	NMSU ARK	16 22	11 15	4	0 15	
ast FG - NMSU 2nd-00:02, ARK 2nd	d-06:06.				Sco	re tied - S	times.		
argest lead - NMSU by 2 1st-19:25,	, ARK by 13 1st-0	1:53.			Lea	d change	d - 5 times.		

Last FG - NMSU 2nd-00:02, ARK 2nd-06:06. Largest lead - NMSU by 2 1st-19:25, ARK by 13 1st-01:53. NMSU led for 03:08. ARK led for 31:32. Game was tied for 05:20.



#### 71 RV/RV Vermont #17/18 ARKANSAS <sup>71</sup> **75** 27 44 34 41 NOAA 1-6 Dd. Mar. 17, 2022 - Key Deals Cond

	-	· 3	<u> </u>	NCAA	lst Rd: Ma	ar. 17, 202	22 • KeyBa	nk Cente	er • Buff	alo, N.Y		v
Ver	rmont 71 • 28-6											
				Total	3-Ptr	1	Rebounds					
#	Player			FG-FGA	FG-FGA	FT-FTA		Fot PF		A TO		tl Mir
L4	Isaiah Powell		f	0-1	0-0	2-2	0 7	7 3		1 0		0 32
15	Ryan Davis		f	7-10	4-5	2-4	0 3	3 2		0 1		0 33
.5	Finn Sullivan		g	2-7	1-5	1-2	1 3	4 4		41 40		0 30
1	Justin Mazzulla Ben Shungu		g	5-11 8-17	1-4 2-5	2-3 2-3	2 7	9 3 6 3		40 13		0 29
)1	Aaron Deloney		g	2-8	0-3	0-0	1 1	2 2		0 1		0 18
12	Nick Fiorillo			0-1	0-1	0-0	0 0	0 1		1 0		1 7
5	Robin Duncan			2-3	1-1	1-3	0 0	0 3		2 0		0 19
	Team						1 0	1				
	Totals			26-58	9-24	10-17	6 26	32 21	71 1	36	1	1 200
	FG % 1st Half: 10-25 3FG % 1st Half: 4-11	40.0% 36.4%					me: 26-58 me: 9-24	44.8% 37.5%				Deadba Rebound
	FT % 1st Half: 3-4	75.0%			-13 53	8% Ga	me: 10-17	58.8%				2
				Total	3-Ptr	l	Rebounds	1	1			.1
##	Player			FG-FGA	FG-FGA	FT-FTA		Tot PF		A TO		tl Min
)3	Trey Wade		f	1-2	0-1	0-0	1 0	1 0		1 0		0 18
LO DO	Jaylin Williams Stanley Umude		f	4-10 6-11	1-4 3-4	4-6 6-6	28	10 2 9 4		12 30		0 33 0 40
)U )1	JD Notae		g	5-16	1-7	6-8	0 7	7 4		4 2		0 27
)1 )5	Au'Diese Toney		g	2-4	1-7	1-2	2 3	5 4		0 0		0 40
15	Khalen Robinson		g	0-0	0-0	0-0	0 0	0 0		0 0		0 40
14	Davonte Davis			6-10	1-2	1-1	0 3	3 4		3 1		2 36
1	Chris Lykes			0-3	0-2	2-2	0 0	0 1		0 0		0 6
	Team						3 1	4				
_	Totals		_	24-56	7-21	20-25	8 31	39 19	75 1	25	3	2 200
	FG % 1st Half: 13-29	44.8%	( <b>)</b>	nd half: 1:	1-27 40	.7% Ga	me: 24-56	42.9%				Deadba
	3FG % 1st Half: 4-11	36.4%	6 2	nd half: 3	-10 30	0% Ga	me: 7-21	33.3%				Reboun
	FT % 1st Half: 4-7	57.1%	6 2	nd half: 10	6-18 88	9% Ga	me: 20-25	80.0%				3
ffic	ials: Steve McJunkins,Gre	e Nixon. B	ert Smi	th								
ech	nical fouls: Vermont-Non ndance: 16194											
cor	re by periods		1st	2nd T	otal			In	Off	2nd	Fast	
err	mont		27		71		Points UVM	Paint 30	T/O 1	Chance 10	Break 4	Bench 10
Arka	ansas		34	41	75		ARK	28	9	12	4	16
VIVI	GAMF 36	5.57. Game	was ueu	74	#17/19 <b>∆</b>	RKANSAS	5 32	42	78			
,		S.	0	14	#1/1 Go		29	39	68	60		Ph.
			7	Mar.	24. 2022	• Can E				Canton	- 10	a second
			-			• Jall r	rancisco,	Calif. •	Chase (	Lenter	7	-
<b>Ark</b>	ansas 74 • 28-8			Total	3-Ptr	- Jail r	Rebounds		Chase (	Lenter		
	a <b>nsas 74 • 28-8</b> Player					FT-FTA	Rebounds			A TO	Bik S	tl Min
#			f	Total	3-Ptr	1	Rebounds		TP			tl Min 1 33
#	Player		f	Total FG-FGA	3-Ptr FG-FGA	FT-FTA	Rebounds Off Def 1 0 7	fot PF	TP 15	A TO	1	
# )3 .0	Player Trey Wade			Total FG-FGA 6-10	3-Ptr FG-FGA 3-4	FT-FTA 0-0	Rebounds Off Def 1 0 7 1 11 0 2	Tot PF 7 3 12 4 2 4	TP	A TO 1 0 3 0 1 2	1 1 0	1 33 0 37 0 20
# )3 .0	Player Trey Wade Jaylin Williams Stanley Umude JD Notae		f	Total FG-FGA 6-10 5-12 3-5 9-29	3-Ptr FG-FGA 3-4 2-5 0-1 2-12	FT-FTA 0-0 3-5 0-0 1-2	Rebounds           Off         Def           0         7           1         11           0         2           2         4	Fot         PF           7         3           12         4           2         4           6         2	TP	A TO 1 0 3 0 1 2 6 5	1 1 0 2	1 33 0 37 0 20 3 38
# 03 00 01 05	Player Trey Wade Jaylin Williams Stanley Umude JD Notae Au'Diese Toney		f g	Total FG-FGA 6-10 5-12 3-5 9-29 4-8	3-Ptr FG-FGA 3-4 2-5 0-1 2-12 0-1	FT-FTA 0-0 3-5 0-0 1-2 1-3	Rebounds           Off         Def           0         7           1         11           0         2           2         4           4         3	Fot         PF           7         3           12         4           2         4           6         2           7         2	TP	A TO 1 0 3 0 1 2 6 5 0 0	1 1 0 2 2	1 33 0 37 0 20 3 38 1 39
# 03 00 01 05 04	Player Trey Wade Jaylin Williams Stanley Umude JD Notae Au'Diese Toney Davonte Davis		f g g	Total FG-FGA 6-10 5-12 3-5 9-29 4-8 2-7	3-Ptr FG-FGA 3-4 2-5 0-1 2-12 0-1 0-1 0-2	FT-FTA 0-0 3-5 0-0 1-2 1-3 2-2	Rebounds           Off         Def           0         7           1         11           0         2           2         4           4         3           0         3	Fot         PF           7         3           12         4           2         4           6         2           7         2           3         2	TP 15 15 5 6 21 9 6	A     TO       1     0       3     0       1     2       6     5       0     0       2     1	1 1 2 2 0	1 33 0 37 0 20 3 38 1 39 1 26
# 0 1 5 4	Player Trey Wade Jaylin Williams Stanley Umude JD Notae Au'Diese Toney Davonte Davis Chris Lykes		f g g	Total FG-FGA 6-10 5-12 3-5 9-29 4-8 2-7 0-0	3-Ptr FG-FGA 3-4 2-5 0-1 2-12 0-1 0-2 0-0	FT-FTA 0-0 3-5 0-0 1-2 1-3 2-2 2-2	Rebounds Off Def 1 0 7 1 11 0 2 2 4 4 3 0 3 0 0	Fot         PF           7         3           12         4           2         4           6         2           7         2           3         2           0         1	TP . 15 . 15 . 21 . 9 . 6 . 2 .	A     TO       1     0       3     0       1     2       6     5       0     0       2     1       0     0	1 1 2 2 0 0	1 33 0 37 0 20 3 38 1 39 1 26 0 4
# 0 1 5 4	Player Trey Wade Jaylin Williams Stanley Umude JD Notae Au'Diese Toney Davonte Davis Chris Lykes Kamani Johnson		f g g	Total FG-FGA 6-10 5-12 3-5 9-29 4-8 2-7	3-Ptr FG-FGA 3-4 2-5 0-1 2-12 0-1 0-1 0-2	FT-FTA 0-0 3-5 0-0 1-2 1-3 2-2	Rebounds Off Def 1 0 7 1 11 0 2 2 4 4 3 0 3 0 3 0 0 0 0	Fot         PF           7         3           12         4           2         4           6         2           7         2           3         2           0         1           0         2	TP . 15 . 15 . 21 . 9 . 6 . 2 .	A     TO       1     0       3     0       1     2       6     5       0     0       2     1	1 1 2 2 0 0	1 33 0 37 0 20 3 38 1 39 1 26 0 4
# 0 1 5 4	Player Trey Wade Jaylin Williams Stanley Umude JD Notae Au'Diese Toney Davonte Davis Chris Lykes Kamani Johnson Team		f g g	Total FG-FGA 6-10 5-12 3-5 9-29 4-8 2-7 0-0 0-1	3-Ptr FG-FGA 3-4 2-5 0-1 2-12 0-1 0-2 0-0 0-0	FT-FTA 0-0 3-5 0-0 1-2 1-3 2-2 2-2 2-2 0-0	Rebounds           Off         Def           0         7           1         11           0         2           4         3           0         3           0         0           3         0	Fot         PF           7         3           12         4           2         4           6         2           7         2           3         2           0         1           0         2           5	TP	A     TO       1     0       3     0       1     2       6     5       0     0       2     1       0     0       0     0       0     0	1 1 2 2 0 0 0	1 33 0 37 0 20 3 38 1 39 1 26 0 4 0 3
# 3 0 1 5 4	Player Trey Wade Jaylin Williams Stanley Umude JD Notae Au'Diese Toney Davonte Davis Chris Lykes Kamani Johnson Team Totals		f g g	Total FG-FGA 6-10 5-12 3-5 9-29 4-8 2-7 0-0 0-1 29-72	3-Ptr FG-FGA 3-4 2-5 0-1 2-12 0-1 0-2 0-0 0-0 0-0 7-25	FT-FTA 0-0 3-5 0-0 1-2 1-3 2-2 2-2 2-2 0-0 9-14	Rebounds           Off         Def           0         7           1         11           0         2           2         4           4         3           0         3           0         0           0         10           1         11           0         2           2         4           3         0           0         0           0         0           10         3           10         3	Fot         PF           7         3           12         4           2         4           6         2           7         2           3         2           0         1           0         2           5	TP . 15 . 15 . 21 . 9 . 6 . 2 .	A     TO       1     0       3     0       1     2       6     5       0     0       2     1       0     0       0     0       0     0	1 1 2 2 0 0 0	1 33 0 37 0 20 3 38 1 39 1 26 0 4 0 3 6 200
# 0 1 5 4	Player Trey Wade Jaylin Williams Stanley Umude JD Notae Au'Diese Toney Davonte Davis Chris Lykes Kamani Johnson Team Totals F6 % 1st Half: 15-40	37.5%	f g g g	Total FG-FGA 6-10 5-12 3-5 9-29 4-8 2-7 0-0 0-1 29-72 nd half: 1-	3-Ptr FG-FGA 3-4 2-5 0-1 2-12 0-1 0-2 0-0 0-0 0-0 7-25 4-32 43	FT-FTA 0-0 3-5 0-0 1-2 1-3 2-2 2-2 0-0 9-14 8% Ga	Rebounds           Off         Def           0         7           1         11           0         2           4         3           0         3           0         0           0         0           10         32           10         32           10         32	Fot         PF           7         3           12         4           2         4           6         2           7         2           3         2           0         1           0         2           5	TP	A     TO       1     0       3     0       1     2       6     5       0     0       2     1       0     0       0     0       0     0	1 1 2 2 0 0 0	1 33 0 37 0 20 3 38 1 39 1 26 0 4 0 3 6 200 Deadba
# 0 1 5 4	Player Trey Wade Jaylin Williams Stanley Umude JD Notae Au'Diese Toney Davonte Davis Chris Lykes Kamani Johnson Team Totals	37.5% 16.7% 0.0%	f g g g 6 20 6 20	Total FG-FGA 6-10 5-12 3-5 9-29 4-8 2-7 0-0 0-1 29-72 nd half: 1 nd half: 5	3-Ptr FG-FGA 3-4 2-5 0-1 2-12 0-1 0-2 0-0 0-0 0-0 7-25 4-32 43 38	FT-FTA 0-0 3-5 0-0 1-2 1-3 2-2 2-2 2-2 0-0 9-14 8% Ga 5% Ga	Rebounds           Off         Def           0         7           1         11           0         2           2         4           4         3           0         3           0         0           0         10           1         11           0         2           2         4           3         0           0         0           0         0           10         3           10         3	Fot         PF           7         3           12         4           2         4           6         2           7         2           3         2           0         1           0         2           5	TP	A     TO       1     0       3     0       1     2       6     5       0     0       2     1       0     0       0     0       0     0	1 1 2 2 0 0 0	1 33 0 37 0 20 3 38 1 39 1 26 0 4 0 3 6 200 Deadba
# 0 1 5 4 1 0	Player Trey Wade Jaylin Williams Stanley Umude JD Notae Au'Diese Toney Davonte Davis Chris Lykes Kamani Johnson Team Totals F6% 1st Half: 1540 366% 1st Half: 2-12	16.7%	f g g g 6 20 6 20	Total FG-FGA 6-10 5-12 3-5 9-29 4-8 2-7 0-0 0-1 29-72 nd half: 1 nd half: 5	3-Ptr FG-FGA 3-4 2-5 0-1 2-12 0-1 0-2 0-0 0-0 7-25 4-32 43 8	FT-FTA 0-0 3-5 0-0 1-2 1-3 2-2 2-2 2-2 0-0 9-14 8% Ga 5% Ga	Rebounds           Off         Def           0         7           1         11           0         2           2         4           3         0           0         3           10         32           me:         29-72           me:         29-72	Fot         PF           7         3           12         4           2         4           6         2           7         2           3         2           0         1           0         2           5	TP	A     TO       1     0       3     0       1     2       6     5       0     0       2     1       0     0       0     0       0     0	1 1 2 2 0 0 0	1 33 0 37 0 20 3 38 1 39 1 26 0 4 0 4 0 3 6 200 Deadba Rebound
# 0 1 5 4 1 0	Player Trey Wade Jaylin Williams Stanley Umude JD Notae Au'Diese Toney Davonte Davis Chris Lykes Kamani Johnson Team Totals FG % 1st Half: 15-40 SFG % 1st Half: 15-40 SFG % 1st Half: 0-2 FT % 1st Half: 0-2	16.7%	f g g g 6 20 6 20	Total FG-FGA 6-10 5-12 3-5 9-29 4-8 2-7 0-0 0-1 29-72 nd half: 1- 10 d half: 1- 9 d half: 9 Total	3-Ptr FG-FGA 3-4 2-5 0-1 2-12 0-1 0-2 0-0 0-0 7-25 4-32 43 8-12 75 3-Ptr	FT-FTA 0-0 3-5 0-0 1-2 1-3 2-2 2-2 2-2 2-2 0-0 9-14 8% Ga 5% Ga 0% Ga	Rebounds           Off         Def           0         7           1         11           0         2           2         4           4         3           0         0           0         0           0         0           10         32           10         32           me:         29-72           me:         7-95           me:         9-14	Fot         PF           7         3           12         4           2         4           6         2           7         2           3         2           0         1           0         2           5         -           442         20           40.3%         28.0%           64.3%         -	TP 15 15 6 21 9 6 2 0 74 1	A TO 1 0 3 0 1 2 6 5 0 0 0 2 1 0 0 0 0 3 8	1 0 2 2 0 0 0 0 6	1 33 0 37 0 20 3 38 1 39 1 26 0 4 0 3 6 200 Deadba Rebound 3
# 0 0 11 5 4 1 0	Player Trey Wade Jaylin Williams Stanley Umude JD Notae Au'Diese Toney Davonte Davis Chris Lykes Kamani Johnson Team Totals FG % 1st Half: 15-40 3FG % 1st Half: 0-2 nnzaga 68 • 28-4 Player	16.7%	f g g g 6 20 6 20	Total FG-FGA 6-10 5-12 3-5 9-29 4-8 2-7 0-0 0-1 29-72 nd half: 1- nd half: 1- sond half: 9 Total FG-FGA	3-Ptr FG-FGA 3-4 2-5 0-1 2-12 0-1 0-2 0-0 0-0 7-25 4-32 43 +12 75 3-Ptr FG-FGA	FT-FTA 0-0 3-5 0-0 1-2 1-3 2-2 2-2 0-0 9-14 8% Ga 5% Ga 0% Ga 0% Ga	Rebounds           Off         Def           0         7           1         11           0         2           4         3           0         3           10         3           10         3           10         32           me:         29-72           me:         9-14           Rebounds         Off	Fot         PF           7         3           12         4           2         4           6         2           7         2           3         2           0         1           0         2           5	TP	A         TO           1         0           3         0           1         2           6         5           0         0           2         1           0         0           3         8	1 1 2 2 0 0 0 0 8 8 8 8 8 8 8 8 8 8 8 8 8 8	1 33 0 37 0 20 3 38 1 39 1 26 0 4 0 3 6 200 Deadba Rebound 3
# 0 0 1 5 4 1 0	Player Trey Wade Jaylin Williams Stanley Umude JD Notae Au'Diese Toney Davonte Davis Chris Lykes Kamani Johnson Team Totals FG % 1st Half: 15-40 3FG % 1st Half: 2-12 FT % 1st Half: 0-2 <b>nnzaga 68 • 28-4</b> Player Drew Timme	16.7%	f g g g 6 20 6 20	Total FG-FGA 6-10 5-12 3-5 9-29 4-8 2-7 0-0 0-1 29-72 nd half: 1- nd half: 5- nd half: 9 Total FG-FGA 9-19	3-Ptr FG-FGA 3-4 2-5 0-1 2-12 0-1 0-2 0-0 0-0 7-25 4-32 43 1-3 38 1-12 75 3-Ptr FG-FGA 0-1	FT-FTA 0-0 3-5 0-0 1-2 1-3 2-2 2-2 0-0 9-14 8% Ga 5% Ga 0% Ga FT-FTA 7-8	Rebounds           Off         Def           0         7           1         10           2         4           4         3           0         3           0         3           10         32           me:         29-72           me:         29-72           me:         9-14	Fot         PF           7         3           12         4           2         4           6         2           7         2           3         2           0         1           0         2           5         -           442         20           40.3%         64.3%           64.3%         -           Fot         PF           7         2	TP        15        6        21        9        6        2        0        74     1       TP        25	A TO 1 0 3 0 1 2 6 5 0 0 2 1 0 0 0 0 3 8 8 4 TO 3 5	1 1 2 2 0 0 0 0 6 Blk S 0	1 33 0 37 0 20 3 38 1 39 1 26 0 4 0 3 6 200 Deadba Rebound 3 tt Min 0 37
# 0 1 1 1 1 1 0 5 1 1 1 0 5 1 1 1 1 1 1 1 1 1 1 1 1 1	Player Trey Wade Jaylin Williams Stanley Umude JD Notae Au'Diese Toney Davonte Davis Chris Lykes Kamani Johnson Team Totals FG % 1st Half: 15-40 3FG % 1st Half: 15-40 3FG % 1st Half: 2-12 FT % 1st Half: 0-2 mzaga 68 • 28-4 Player Drew Timme Chet Holmgren	16.7%	f g g g 6 2:	Total FG-FGA 6-10 5-12 3-5 9-29 4-8 2-7 0-0 0-1 29-72 nd half: 10 4-40 29-72 nd half: 5 9-10 10 5-9 5-9	3-Ptr FG-FGA 3-4 2-5 0-1 2-12 0-1 0-2 0-0 0-0 0-0 7-25 4-32 43 8-13 38 1-13 38 1-1 75 3-Ptr FG-FGA	FT-FTA 0-0 3-5 0-0 1-2 1-3 2-2 2-2 2-2 0-0 9-14 8% Ga 5% Ga 0% Ga FT-FTA 7-8 0-2	Rebounds           Off         Def           0         7           1         11           0         2           2         4           4         3           0         0           3         0           0         0           3         2           10         32           10         32           me:         29-72           me:         29-72           me:         29-74           Rebounds         Off           Off         Def           3         4           3         11	Fot         PF           7         3           12         4           2         4           6         2           7         2           3         2           0         2           5         -           422         20           40.3%         28.0%           64.3%         -           7         2           7         2           7         2           7         2           7         2           7         2           64.3%         -           7         2           7         2           7         2           7         2           7         2           7         2           7         2           7         2           14         5	TP            15            15            21            9            6            2            0            74         1           TP            25            11	A TO 1 0 3 0 1 2 6 5 0 0 2 1 0 0 0 0 3 8 4 TO 3 5 1 1	1 1 2 2 2 0 0 0 0 0 0 6 8 8 8 8 8 8 8 8 8 8 8 8 8	1 33 0 37 0 20 3 38 1 39 1 26 0 4 0 3 6 200 Deadba Rebound 3 tl Min 0 37 0 24
# 13 10 15 14 10 5 6 6 6 7 7 7 8 10 10 11 10 11 10 11 10 11 12 12 14 11 10 10 10 10 10 10 10 10 10	Player Trey Wade Jaylin Williams Stanley Umude JD Notae Au'Diese Toney Davonte Davis Chris Lykes Kamani Johnson Team Totals FG % 1st Half: 15-40 SFG % 1st Half: 15-40 SFG % 1st Half: 0-2 FT % 1st Half: 0-2 Player Player Drew Timme Chet Holmgren Julian Strawther	16.7% 0.0%	f g g g g g g g g g g g g g g g g g g g	Total FG-FGA 6-10 5-12 3-5 9-29 4-8 2-7 0-0 0-1 29-72 md half: 15	3-Ptr FG-FGA 3-4 2-5 0-1 2-12 0-1 0-2 0-0 0-0 7-25 4-32 43 1-13 38 1-2 75 3-Ptr FG-FGA 0-1 1-3 1-5	FT-FTA 0-0 3-5 0-0 1-2 1-3 2-2 0-0 9-14 8% Ga 0% Ga 0% Ga 0% Ga 0% FT-FTA 7-8 0-2 5-6	Rebounds           Off         Def           0         7           1         11           0         2           2         4           4         3           0         0           0         0           0         0           10         2           10         3           10         3           10         3           10         3           11         2	rot         PF           7         3           12         4           2         4           67         2           3         2           0         1           0         2           40         3           42         20           40         7           2         3           40         3           40         3           42         20           42         20           442         20           443         3           64.3%	TP            15            15            21            9            6            70            74         1           TP            11         12	A TO 1 0 3 0 1 2 6 5 0 0 0 2 1 0 0 0 0 0 0 0 0 0 0 0 0 0 0 0	1 1 2 2 2 0 0 0 0 0 6 8 8 8 8 8 8 8 8 8 8 8 8 8 8	1 333 0 377 0 200 3 388 1 399 1 266 0 4 0 3 1 266 0 4 0 3 6 200 Deadba Rebound 3 tt Min 0 37 0 24 0 34
# 13 10 15 14 10 5 6 6 6 7 7 7 8 10 10 11 10 11 10 11 10 11 12 12 14 11 10 10 10 10 10 10 10 10 10	Player Trey Wade Jaylin Williams Stanley Umude JD Notae Au'Diese Toney Davonte Davis Chris Lykes Kamani Johnson Team Totals FG % 1st Half: 15-40 3FG % 1st Half: 2-12 FT % 1st Half: 0-2 <b>nzaga 68 • 28-4</b> Player Drew Timme Chet Holmgren Julian Strawther Andrew Nembhard	16.7% 0.0%	f g g g g g ( 6 ( 2) ( 2) ( 7) ( 7) ( 7) ( 7) ( 7) ( 7)	Total FG-FGA 6-10 5-12 3-5 9-29 4-8 2-7 0-0 0-1 29-72 nd half: 1 9 29-72 nd half: 5 nd half: 5 9 nd half: 5 9 19 5-9 3-9 2-11	3-Ptr FG-FGA 3-4 2-5 0-1 2-12 0-1 0-2 0-0 0-0 7-25 4-32 43 8-12 75 3-Ptr FG-FGA 0-1 1-3 1-5 1-3	FT-FTA 0-0 3-5 0-0 1-2 2-2 2-2 2-2 0-0 9-14 8% Ga 5% Ga 0% Ga FT-FTA 7-8 0-2 2-6 2-2	Rebounds           Off         Def           0         7           1         11           0         2           2         4           3         0           0         3           10         32           10         32           10         32           me:         29-72           me:         9-14           Rebounds           Off         Def           3         4           3         11           1         2           0         7	For         PF           7         3           12         4           2         4           6         2           7         2           3         2           0         2           5         2           42         20           42         20           42         20           64.3%           64.3%           7         2           14         5           7         1	TP            15            15            15            6            9            6            70            74         1           TP            11            12            7	A TO 1 0 3 0 1 2 6 5 0 0 1 2 6 5 0 0 0 1 0 0 0 0 0 0 0 0 3 8 A TO 3 5	1 1 2 2 0 0 0 0 0 Blk S 0 2 0 0 0 2 0 0 0 0 0 0 0 0 0 0 0 0 0	1 333 0 37 0 200 3 3 38 1 39 1 26 0 4 0 3 1 26 0 4 0 3 6 200 6 200 8 8 8 8 9 0 3 7 0 3 7 0 24 0 3 4 0 3 3 40
# 0 10 11 15 14 1 0 0 4 12 4 0 13	Player Trey Wade Jaylin Williams Stanley Umude JD Notae Au'Diese Toney Davonte Davis Chris Lykes Kamani Johnson Team Totals FG % 1st Half: 15-40 3FG % 1st Half: 2-12 FT % 1st Half: 0-2 mzaga 68 • 28-4 Player Drew Timme Chet Holmgren Julian Strawther Andrew Nembhard Rasir Bolton	16.7% 0.0%	f g g g g g g g g g f c g g	Total FG-FGA 6-10 5-12 3-5 9-29 4-8 2-7 0-0 0-1 29-72 Total FG-FGA 9-19 5-9 3-9 3-9 3-9 2-11 3-10	3-Ptr FG-FGA 3-4 2-5 0-1 0-2 0-0 0-0 7-25 4-32 4-32 4-32 3-Ptr FG-FGA 0-1 1-3 1-5 1-3 2-7	FT-FTA 0-0 3-5 0-0 1-2 2-2 2-2 2-2 0-0 9-14 8% Ga 5% Ga 0% Ga 0% Ga FT-FTA 7-8 0-2 5-6 2-2 0-0	Rebounds           Off         Def           0         7           1         11           0         2           2         4           4         3           0         3           0         0           3         2           10         32           me:         9-72           me:         9-72           me:         9-14           Rebounds         Off Def           3         4           3         11           1         2           0         7           0         7	fot         PF           7         3           12         4           6         2           7         2           4         6           7         2           0         1           0         2           5         2           442         200           423         20           442         20           40.3%         28.0%           64.3%         3           7         7           14         5           3         1           2         4	TP            15            15            21            9            6            7            77         1           12            7            8	A TO 1 0 3 0 1 2 6 5 0 0 0 0 2 1 0 0 0 0 0 0 0 0 0 0 3 8 8 4 TO 3 5 1 1 0 0 0 0 3 5 1 1 1 1 1 1 1 1 1 1 1 1 1 1 1	1 1 2 2 0 0 0 0 6 Blk S 0 2 0 0 0 0 0 0 0 0 0 0 0 0 0	1 333 0 37 0 200 3 3 38 1 39 1 26 0 4 4 0 3 The second sec
# 03 00 01 05 04 11 10 11 10 11 10 11 10 11 10 11 10 11 10 11 10 11 10 10	Player Trey Wade Jaylin Williams Stanley Umude JD Notae Au'Diese Toney Davonte Davis Chris Lykes Kamani Johnson Team Totals F6 % 1st Half: 15-40 3F6 % 1st Half: 2-12 FT % 1st Half: 0-2 <b>nzaga 68 • 28-4</b> Player Drew Timme Chet Holmgren Julian Strawther Andrew Nembhard Andrew Nembhard Andrew Nembhard Andrew Nembhard Andrew Nembhard Andrew Nembhard Andrew Nembhard Andrew Nembhard Andrew Nembhard Andrew Nembhard Andrew Nembhard Andrew Nembhard Andrew Nembhard Andrew Nembhard Solton Hunter Sallis	16.7% 0.0%	f g g g g g g g f c c g g g	Total FG-FGA 6-10 5-12 3-5 9-29 4-8 2-7 0-0 0-1 29-72 0-0 0-1 29-72 29-72 10-1 FG-FGA 9-19 5-9 3-9 2-11 3-10 1-1	3-Ptr FG-FGA 3-4 2-5 0-1 2-12 0-1 0-2 0-0 0-0 0-0 7-25 4-32 43 1-3 38 1-2 75 3-Ptr FG-FGA 0-1 1-3 1-5 1-3 2-7 0-0 0-0	FT-FTA 0-0 3-5 0-0 1-2 2-2 2-2 0-0 9-14 8% Ga 0% Ga 0% Ga 0% Ga 0% Ga 0% Ga 0% Ga 0% 0 0 0 0 0 0 0 0 0 0 0 0 0	Rebounds           Off         Def           0         7           1         11           0         2           2         4           4         3           0         0           0         0           0         0           10         32           10         32           me:         29-72           me:         29-72           me:         29-74           Rebounds         Off           0         1           3         4           3         11           1         2           0         7           0         2           0         0	Form         PF           7         3           12         4           6         2           4         6           7         2           3         2           4         6           7         2           3         2           4         0           0         2           40.3%         2           40.3%         2           40.3%         64.3%           6         3           1         7           1         2           1         1           1         1           1         1           1         1           1         1           1         1           1         1           1         1           1         1           1         1           1         1           1         1           1         1           1         1           1         1           1         1           1         1           1	TP            15            15            6         21           9            6            7         1           11            77         1           7            8         2	A TO 1 0 3 0 1 2 6 5 0 0 0 0 2 1 0 0 0 0 0 0 0 3 8 4 TO 3 5 1 1 0 0 3 5 1 1 1 0 0 0 3 5 1 1 1 0 0 0 1 1 1 2 0 0 0 0 0 0 0 0 0 0 0 0 0 0 0	1 1 2 2 0 0 0 0 0 0 0 2 0 0 0 0 0 0 0 0 0 0 0 0 0	1 333 0 37 0 20 3 38 1 39 1 266 0 4 0 3 1 266 0 4 0 3 7 0 4 0 37 0 37 0 37 0 24 0 3 3 0 24 0 22 1 6
# 0 0 11 15 44 11 10 5 44 10 3 5 0 1	Player Trey Wade Jaylin Williams Stanley Umude JD Notae Au'Diese Toney Davonte Davis Chris Lykes Kamani Johnson Team Totals FG % 1st Half: 15-40 3FG % 1st Half: 0-2 mzaga 68 • 28-4 Player Drew Timme Chet Holmgren Julian Strawther Andrew Nembhard Rasir Bolton Hunter Sallis	16.7% 0.0%	f g g g g g g g f c c g g g	Total FG-FGA 6-10 5-12 3-5 9-29 4-8 2-7 0-0 0-1 29-72 Total FG-FGA 9-19 5-9 2-11 3-10 3-10 1-1 1-3	3-Ptr FG-FGA 3-4 2-5 0-1 2-12 0-1 0-2 0-0 0-0 7-25 4-32 43 1-13 3-Ptr FG-FGA 0-1 1-3 1-5 1-3 2-7 0-2 0-2 0-2 0-1 1-5 1-3 2-7 0-2 0-2 0-2 0-1 1-5 1-5 1-5 1-5 1-5 1-5 1-5 1	FT-FTA 0-0 3-5 0-0 1-2 2-2 2-2 0-0 9-14 8% Ga 5% Ga 0% Ga FT-FTA 7-8 0-2 5-6 2-2 0-0 0-0 0-0 0-0 0-0 0-0 0-0	Rebounds           Off         Def           0         7           1         11           0         2           4         3           0         3           10         3           10         3           10         3           10         3           10         3           10         3           10         3           10         3           10         3           11         1           12         0           11         1           11         1           11         1           11         1           11         1           11         1           11         1           11         1           11         1           12         0           13         0	fot         PF           7         3           12         4           6         2           7         2           40         1           0         2           42         20           42         20           42         20           442         20           5         5           6         3%           6         4.3%           6         5.1           7         7           1         3           1         3	TP            15         5           6         21           9         6           2         0           7         1           77         1           11         1           77         1           78         2           2         2	A TO 1 0 3 0 1 2 5 0 0 2 1 0 0 2 1 0 0 0 0 0 0 0 0 0 0 0 0 0 0 0	1 1 2 2 0 0 0 0 0 0 2 0 0 0 0 0 0 0 0 0 0 0 0 0	1 333 0 37 0 200 3 38 1 26 0 4 0 3 1 26 0 4 0 3 1 26 0 4 0 3 7 0 200 0 4 0 3 7 0 200 0 4 0 3 7 0 200 0 4 0 3 7 0 200 0 4 0 3 7 0 200 3 38 9 1 26 0 200 3 38 9 1 26 0 200 3 38 9 1 26 0 200 3 38 9 1 26 0 200 3 38 9 1 26 0 200 3 38 9 1 26 0 200 3 38 9 1 26 0 200 3 38 9 1 26 0 200 3 38 9 1 26 0 200 3 38 9 1 26 0 200 3 38 9 1 26 0 200 3 38 9 1 26 0 200 3 38 9 1 26 0 200 3 38 9 1 26 0 200 3 38 9 1 26 0 200 3 38 9 1 26 0 200 3 38 9 1 26 0 200 3 3 8 9 1 26 0 200 3 3 8 9 1 26 0 200 3 3 8 9 1 26 0 200 3 3 8 9 1 26 0 200 3 3 8 9 1 26 0 200 3 3 8 9 1 26 0 200 3 3 8 9 1 26 0 200 3 3 8 9 1 26 0 200 3 3 8 9 1 26 0 200 3 3 8 9 1 26 1 200 200 200 1 20
# 0 0 11 15 44 11 10 5 44 10 3 5 0 1	Player Trey Wade Jaylin Williams Stanley Umude JD Notae Au'Diese Toney Davonte Davis Chris Lykes Kamani Johnson Team Totals F6 % 1st Half: 15-40 3F6 % 1st Half: 2-12 FT % 1st Half: 0-2 <b>nzaga 68 • 28-4</b> Player Drew Timme Chet Holmgren Julian Strawther Andrew Nembhard Andrew Nembhard Andrew Nembhard Andrew Nembhard Andrew Nembhard Andrew Nembhard Andrew Nembhard Andrew Nembhard Andrew Nembhard Andrew Nembhard Andrew Nembhard Andrew Nembhard Andrew Nembhard Andrew Nembhard Solton Hunter Sallis	16.7% 0.0%	f g g g g g g g f c c g g g	Total FG-FGA 6-10 5-12 3-5 9-29 4-8 2-7 0-0 0-1 29-72 0-0 0-1 29-72 29-72 10-1 FG-FGA 9-19 5-9 3-9 2-11 3-10 1-1	3-Ptr FG-FGA 3-4 2-5 0-1 2-12 0-1 0-2 0-0 0-0 0-0 7-25 4-32 43 1-3 38 1-2 75 3-Ptr FG-FGA 0-1 1-3 1-5 1-3 2-7 0-0 0-0	FT-FTA 0-0 3-5 0-0 1-2 2-2 2-2 0-0 9-14 8% Ga 0% Ga 0% Ga 0% Ga 0% Ga 0% Ga 0% Ga 0% 0 0 0 0 0 0 0 0 0 0 0 0 0	Rebounds           Off         Def           0         7           1         11           0         2           2         4           4         3           0         0           0         0           0         0           10         32           10         32           me:         29-72           me:         29-72           me:         29-74           Rebounds         Off           0         1           3         4           3         11           1         2           0         7           0         2           0         0	Form         PF           7         3           12         4           6         2           4         6           7         2           3         2           4         6           7         2           3         2           4         0           0         2           40.3%         2           40.3%         2           40.3%         64.3%           6         3           1         7           1         2           1         1           1         1           1         1           1         1           1         1           1         1           1         1           1         1           1         1           1         1           1         1           1         1           1         1           1         1           1         1           1         1           1         1           1	TP            15         5           6         21           9         6           2         0           7         1           77         1           11         1           77         1           78         2           2         2	A TO 1 0 3 0 1 2 6 5 0 0 0 0 2 1 0 0 0 0 0 0 0 3 8 4 TO 3 5 1 1 0 0 3 5 1 1 1 0 0 0 3 5 1 1 1 0 0 0 1 1 1 2 0 0 0 0 0 0 0 0 0 0 0 0 0 0 0	1 1 2 2 0 0 0 0 0 0 2 0 0 0 0 0 0 0 0 0 0 0 0 0	1 33 0 37 0 20 3 38 1 26 0 4 0 3 1 26 0 4 0 3 1 26 0 4 0 3 0 0 4 0 3 7 0 0 20 0 4 0 3 7 0 0 24 0 3 7 0 24 0 3 7 0 24 0 0 20 0 3 7 0 20 0 3 1 39 0 1 20 0 4 0 4 0 3 7 7 0 20 0 3 1 39 1 26 0 4 0 4 0 4 7 7 0 20 0 3 1 39 9 1 26 0 4 7 0 20 0 3 1 39 9 1 26 0 4 7 0 4 0 4 7 0 4 0 4 7 0 4 0 4 7 0 4 0 4 7 0 4 0 4 7 0 4 0 4 7 0 4 0 4 7 0 4 0 4 7 0 4 0 4 7 0 4 0 4 7 0 4 7 0 4 0 4 7 0 4 0 4 7 0 4 7 0 4 7 0 4 7 0 4 7 0 4 7 0 4 7 0 4 7 1 1 1 1 1 1 1 1 1 1 1 1 1 1 1 1 1 1
# 0 0 1 5 4 1 0 0 6 0 1 2 4 0 3 5 0 1	Player Trey Wade Jaylin Williams Stanley Umude JD Notae Au'Diese Toney Davonte Davis Chris Lykes Kamani Johnson Team Totals F6 % 1st Half: 15-40 3F6 % 1st Half: 2-12 FT % 1st Half: 0-2 nnzaga 68 • 28-4 Player Drew Timme Chet Holmgren Julian Strawther Andrew Nembhard Rasir Bolton Hunter Sallis Nolan Hickman Anton Watson	16.7% 0.0%	f g g g g g g g f c c g g g	Total FG-FGA 6-10 5-12 3-5 9-29 4-8 2-7 0-0 0-1 29-72 Total FG-FGA 9-19 5-9 2-11 3-10 3-10 1-1 1-3	3-Ptr FG-FGA 3-4 2-5 0-1 2-12 0-1 0-2 0-0 0-0 7-25 4-32 43 1-13 3-Ptr FG-FGA 0-1 1-3 1-5 1-3 2-7 0-2 0-2 0-2 0-1 1-5 1-3 2-7 0-2 0-2 0-2 0-1 1-5 1-5 1-5 1-5 1-5 1-5 1-5 1	FT-FTA 0-0 3-5 0-0 1-2 2-2 2-2 0-0 9-14 8% Ga 5% Ga 0% Ga FT-FTA 7-8 0-2 5-6 2-2 0-0 0-0 0-0 0-0 0-0 0-0 0-0	Rebounds           Off         Def           0         7           1         11           0         2           2         4           4         3           0         0           3         2           10         32           10         32           me:         29-72           me:         29-73           Methods         9-14           Rebounds         6ff           Off         2           0         3           1         2           0         2           0         2           0         2           0         2           0         2           0         0           1         7           2         1	fot         PF           7         3           12         4           6         2           7         2           4         6           2         4           6         2           7         2           2         4           0         2           5         5           422         20           0.3%         28.0%           64.3%         5           7         2           4         5           3         1           2         4           0         0           2         4           0         0           3         1           2         4           0         0           3         1	TP	A         TO           1         0           3         0           2         1           2         1           0         0           0         0           3         3           3         5           1         1           3         5           1         1           0         0           3         5           1         1           1         1           0         0           1         1           1         1           1         1           1         1	1 1 2 2 0 0 0 0 0 0 0 0 0 0 0 0 0	1 33 0 37 0 20 3 38 1 39 1 26 0 4 0 3 1 26 0 4 0 3 4 0 3 4 0 3 4 0 3 4 0 3 4 0 29 1 6 200 0 24 0 3 4 3 400 0 24 1 139 1 26 6 200 0 4 1 39 1 26 6 200 0 4 1 39 7 7 7 8 8 8 8 8 9 8 9 8 9 8 9 9 9 1 9 9 9 9 1 9 9 9 9
# 0 0 11 15 44 11 10 5 44 10 3 5 0 1	Player Trey Wade Jaylin Williams Stanley Umude JD Notae Au'Diese Toney Davonte Davis Chris Lykes Kamani Johnson Team Totals FG % 1st Half: 15-40 3FG % 1st Half: 2-12 FT % 1st Half: 0-2 <b>nnzag 68 • 28-4</b> Player Drew Timme Chet Holmgren Julian Strawther Andrew Nembhard Rasir Bolton Hunter Sallis Nolan Hickman Anton Watson Team Totals FG % 1st Half: 12-34	16.7% 0.0%	f g g g g g g g g g g g g g g g g g g g	Total <u>FG-FGA</u> <u>6-10</u> 5-12 3-5 <u>9-29</u> 4-8 2-7 0-0 0-1 29-72 10-1 11-1 3-10 1-1 1-3 0-2 24-64 md half: 1: 1-3 0-2	3-Ptr FG-FGA 3-4 2-5 0-1 2-12 0-1 0-2 0-0 0-0 7-25 4-32 43-13 38 1-12 75 3-Ptr FG-FGA 0-1 1-3 1-5 1-3 1-5 1-3 2-7 0-0 0-0 0-2 0-0 0-2 0-0 1-2 2-2 4-2 2-2 0-1 1-2 1-2 1-2 1-2 1-2 1-2 1-2 1	FT-FTA           0-0           3-5           0-0           1-2           1-3           2-2           0-0           9-14           8%           6a           0%           6a           0%           6a           0%           6a           0%           6a           0%           6a           0%           6a           0%           6a           0%           6a           0%           6a           0%           6a           0%           6a           0%           6a           0%           0%           0%           15-20           0%           6a	Rebounds           Off         Def           0         7           1         11           0         2           2         4           4         3           0         0           0         0           0         0           10         2           11         3           0         0           0         0           0         0           0         0           0         10           3         4           3         11           1         2           0         7           0         2           0         0           1         0           1         0           2         0           1         0           2         1           11         34	fot         PF           7         3           12         4           6         2           7         2           3         1           4         2           40         2           42         20           42         20           43         2           40.3%         2           442         20           64.3%           64.3%           7         1           2         3           14         5           3         1           7         1           2         0           0         0           1         3           8         1           45         17	TP	A       TO         1       0         3       0         2       1         2       1         0       0         2       1         0       0         3       5         1       1         0       0         3       5         1       1         0       0         3       5         1       1         0       0         1       1         1       1         1       1	1 1 2 2 0 0 0 0 0 0 0 0 0 0 0 0 0	1 33 0 37 0 200 3 37 0 200 0 4 0 3 3 38 1 39 1 26 0 4 0 3 3 8 6 200 0 4 6 200 0 3 6 200 0 3 7 0 24 0 3 4 0 37 0 24 0 3 7 0 24 0 1 1 1 3 0 17 7 0 20 0 4 0 3 7 7 0 20 0 4 0 3 7 7 1 26 0 4 0 3 7 7 1 26 0 4 0 3 7 7 7 7 7 8 7 8 7 8 7 8 7 8 7 8 7 8 7
# 0 0 11 15 44 11 10 5 44 10 3 5 0 1	Player Trey Wade Jaylin Williams Stanley Umude JD Notae Au'Diese Toney Davonte Davis Chris Lykes Kamani Johnson Team Totals FG % 1st Half: 15-40 3FG % 1st Half: 2-12 FT % 1st Half: 0-2 mzaga 68 • 28-4 Player Drew Timme Chet Holmgren Julian Strawther Andrew Nembhard Rasir Bolton Hunter Sallis Nolan Hickman Anton Watson Team Totals	16.7% 0.0%	f g g g g g g g g g g g g g g g g g g g	Total FG-FGA 6-10 5-12 3-5 9-29 4-8 2-7 0-0 0-1 2-7 2-7 0-0 0-1 2-7 2-7 0-0 0-1 2-7 2-7 0-0 0-1 2-7 2-7 2-7 0-0 0-1 2-7 2-7 2-7 0-0 0-1 2-7 2-7 5-9 9-29 9-72 9-72 9-72 9-72 9-72 9-72 9-	3-Ptr FG-FGA 3-4 2-5 0-1 2-12 0-2 0-0 0-0 7-25 4-32 4-32 4-31 38 1-12 75 3-Ptr FG-FGA 0-1 1-3 1-5 1-3 2-7 0-0 0-2 0-0 0-2 1-3 2-7 0-0 0-2 0-1 1-3 2-7 0-0 0-2 0-0 0-1 1-3 2-7 0-0 0-2 0-1 0-2 0-0 0-0 0-0 0-0 0-0 0-0 0-0	FT-FTA           0-0           3-5           0-0           1-2           1-3           2-2           2-2           2-2           2-2           2-2           2-2           3-5%           Ga           5%           Ga           6%           63           7-8           0-2           5-6           2-2           0-0           1-2           15-20           0%           Ga	Rebounds           Off         Def           0         7           1         11           0         2           2         4           4         3           0         3           0         3           10         32           me:         29-72           me:         29-73           me:         9-14           3         4           3         11           1         2           0         7           0         7           0         2           0         0           11         2           0         7           0         2           0         0           1         0           1         0           1         7           2         1           11         3	fot         PF           7         3           12         4           6         2           4         6           7         2           3         1           4         0           5         2           42         20           42         20           42         20           64.3%           64.3%           65           7         1           2         4           0         0           1         3           3         1           3         1           3         3           3         3           3         3           45         17	TP	A       TO         1       0         3       0         2       1         2       1         0       0         2       1         0       0         3       5         1       1         0       0         3       5         1       1         0       0         3       5         1       1         0       0         1       1         1       1         1       1	1 1 2 2 0 0 0 0 0 0 0 0 0 0 0 0 0	1 33 0 37 0 200 3 37 0 200 0 4 0 3 3 38 1 39 1 26 0 4 0 3 3 8 6 200 0 4 6 200 0 3 6 200 0 3 7 0 24 0 3 4 0 37 0 24 0 3 7 0 24 0 1 1 1 3 0 17 7 0 20 0 4 0 3 7 7 0 20 0 4 0 3 7 7 1 26 0 4 0 3 7 7 1 26 0 4 0 3 7 7 7 7 7 8 7 8 7 8 7 8 7 8 7 8 7 8 7
# 3 0 0 1 1 5 4 1 0 <b>Gor</b> # 2 4 0 3 5 0 1 2 4 4 0 0 1 1 5 4 4 1 0 0 1 1 5 1 1 5 1 1 1 5 1 1 1 1 1 1 1 1 1 1 1 1 1	Player Trey Wade Jaylin Williams Stanley Umude JD Notae Au'Diese Toney Davonte Davis Chris Lykes Kamani Johnson Team Totals FG % 1st Half: 15-40 3FG % 1st Half: 2-12 FT % 1st Half: 0-2 mzaga 68 • 28-4 Player Drew Timme Chet Holmgren Julian Strawther Andrew Nembhard Rasir Bolton Hunter Sallis Nolan Hickman Anton Watson Team Totals FG % 1st Half: 12-34 3FG % 1st Half: 12-34 3FG % 1st Half: 3-13 FT % 1st Half: 2-34 3FG % 1st Half: 12-34 3FG % 1st Hal	16.7% 0.0%	f f g g g g g g g g g g g g g g g g g g	Total FG-FGA 6-10 5-12 3-5 9-29 4-8 2-7 0-0 0-1 29-72 2-7 0-0 0-1 29-72 2-7 0-0 0-1 29-72 2-7 0-0 0-1 29-72 2-7 0-0 0-1 29-72 2-7 1-5 5-9 2-7 1-5 5-9 2-7 1-5 5-9 2-7 1-5 5-9 2-7 1-5 1-5 1-5 1-5 1-5 1-5 1-5 1-5	3-Ptr FG-FGA 3-4 2-5 0-1 2-12 0-2 0-0 0-0 7-25 4-32 4-32 4-31 38 1-12 75 3-Ptr FG-FGA 0-1 1-3 1-5 1-3 2-7 0-0 0-2 0-0 0-2 1-3 2-7 0-0 0-2 0-1 1-3 2-7 0-0 0-2 0-0 0-1 1-3 2-7 0-0 0-2 0-1 0-2 0-0 0-0 0-0 0-0 0-0 0-0 0-0	FT-FTA           0-0           3-5           0-0           1-2           1-3           2-2           2-2           2-2           2-2           2-2           2-2           3-5           6a           5%           6a           0%           6a           0-0           1-2           0-0           1-2           0-0           1-2           15-20           0%           6a	Rebounds           Off         Def           0         7           1         11           0         2           2         4           4         3           0         3           0         3           10         32           me:         29-72           me:         29-72           me:         9-14           Rebounds         Off           Off         Def           3         4           3         11           1         2           0         7           0         2           0         7           0         2           0         7           1         2           0         0           1         7           2         1           11         34           me:         5-21	fot         PF           7         3           12         4           6         2           7         2           4         6           2         7           2         4           6         2           7         2           2         2           0         1           0         2           2         4           0.03%         5           7         1           2         4           0         0           3         1           3         1           3         1           3         1           45         17.5%	TP	A TO 1 0 3 0 4 2 6 5 0 0 2 1 0 0 0 0 0 0 0 0 0 0 0 0 0 0 0	1 1 2 2 0 0 0 0 0 0 0 0 0 0 0 0 0	1 33 0 37 0 200 3 38 1 39 1 266 0 4 0 3 1 266 6 200 0 3 7 8 8 0 3 7 8 1 39 1 266 200 0 3 7 0 3 7 0 24 1 13 3 40 0 37 0 3 7 1 1 13 9 1 1 26 5 200 0 200 0 3 7 7 0 3 8 8 8 9 9 1 1 26 6 1 200 2 9 1 26 1 26 1 20 1 20 1 20 1 20 1 20 1 20 1 20 1 20
# 3 0 0 1 1 5 4 1 0 <b>Gor</b> # 2 4 0 3 5 0 1 2 4 4 0 0 1 1 5 4 4 1 0 0 1 1 5 1 1 5 1 1 1 5 1 1 1 1 1 1 1 1 1 1 1 1 1	Player Trey Wade Jaylin Williams Stanley Umude JD Notae Au'Diese Toney Davonte Davis Chris Lykes Kamani Johnson Team Totals FG % 1st Half: 15-40 3FG % 1st Half: 2-12 FT % 1st Half: 0-2 mzaga 68 • 28-4 Player Drew Timme Chet Holmgren Julian Strawther Andrew Nembhard Andrew Nembhard Rasir Bolton Hunter Sallis Nolan Hickman Anton Watson Team Totals FG % 1st Half: 12-34 3FG % 1st Half: 12-34 3FG % 1st Half: 2-3 itals: Michael Irving.Doug	16.7% 0.0%	f f g g g g g g g g g g g g g g g g g g	Total FG-FGA 6-10 5-12 3-5 9-29 4-8 2-7 0-0 0-1 29-72 2-7 0-0 0-1 29-72 2-7 0-0 0-1 29-72 2-7 0-0 0-1 29-72 2-7 0-0 0-1 29-72 2-7 1-5 5-9 2-7 1-5 5-9 2-7 1-5 5-9 2-7 1-5 5-9 2-7 1-5 1-5 1-5 1-5 1-5 1-5 1-5 1-5	3-Ptr FG-FGA 3-4 2-5 0-1 2-12 0-2 0-0 0-0 7-25 4-32 4-32 4-31 38 1-12 75 3-Ptr FG-FGA 0-1 1-3 1-5 1-3 2-7 0-0 0-2 0-0 0-2 1-3 2-7 0-0 0-2 0-1 1-3 2-7 0-0 0-2 0-0 0-1 1-3 2-7 0-0 0-2 0-1 0-2 0-0 0-0 0-0 0-0 0-0 0-0 0-0	FT-FTA           0-0           3-5           0-0           1-2           1-3           2-2           2-2           2-2           2-2           2-2           2-2           3-5           6a           5%           6a           0%           6a           0-0           1-2           0-0           1-2           0-0           1-2           15-20           0%           6a	Rebounds           Off         Def           0         7           1         11           0         2           2         4           4         3           0         3           0         3           10         32           me:         29-72           me:         29-72           me:         9-14           Rebounds         Off           Off         Def           3         4           3         11           1         2           0         7           0         2           0         7           0         2           0         7           1         2           0         0           1         7           2         1           11         34           me:         5-21	fot         PF           7         3           12         4           6         2           7         2           4         6           2         7           2         4           6         2           7         2           2         2           0         1           0         2           2         4           0.03%         5           7         1           2         4           0         0           3         1           3         1           3         1           3         1           45         17.5%	TP	A TO 1 0 3 0 4 2 6 5 0 0 2 1 0 0 0 0 0 0 0 0 0 0 0 0 0 0 0	1 1 2 2 0 0 0 0 0 0 0 0 0 0 0 0 0	1 33 0 37 0 200 3 38 1 39 1 26 6 200 0 4 8 8 8 0 3 7 8 8 0 3 7 2 0 3 7 2 0 3 7 2 0 3 7 7 2 2 0 0 3 7 7 2 0 200 7 7 2 0 0 3 7 7 2 0 0 3 7 7 2 0 0 3 7 7 7 7 2 6 0 200 7 7 7 7 7 7 7 7 7 7 7 7 7 7 7 7 7 7
# # 00 00 00 11 15 54 11 10 00 11 12 2 12 14 10 00 13 15 00 11 12 2 0 11 12 2 0 0 11 12 2 0 0 0 0	Player Trey Wade Jaylin Williams Stanley Umude JD Notae Au'Diese Toney Davonte Davis Chris Lykes Kamani Johnson Team Totals FG % 1st Half: 15-40 3FG % 1st Half: 0-2 mzaga 68 • 28-4 Player Drew Timme Chet Holmgren Julian Strawther Andrew Nembhard Rasir Bolton Hunter Sallis Nolan Hickman Anton Watson Team Totals FG % 1st Half: 12-34 3FG % 1st Half: 3-13 FT % 1st Half: 2-3 maia: Michael Irving,Doug mical fould: Arkansa-Non ndance: 18000	16.7% 0.0%	f g g g g g f f c c g g g g g g g g g g	Total         FG-FGA           FG-FGA         6-10           5-12         3-5           9-29         4-8           2-7         0-0           0-1         -           29-72         -           and half:         1           rotal         -           FG-FGA         9-19           5-9         2-91           3-9         2-11           3-10         1-3           1-3         0-2           24-64         and half:           and half:         1:           -         -	3-Ptr FG-FGA 3-4 2-5 0-1 2-12 0-1 0-2 0-0 0-0 7-25 4-32 4-32 4-32 3-Ptr FG-FGA 0-1 1-3 1-5 1-3 2-7 0-0 0-2 0-2 0-0 5-21 2-30 40 2-8 25 3-17 76 0-1 0-2 0-0 0-2 0-2 0-2 0-2 0-2 0-1 0-2 0-2 0-0 0-2 0-2 0-0 0-2 0-0 0-2 0-0 0-2 0-2	FT-FTA           0-0           3-5           0-0           1-2           1-3           2-2           2-2           2-2           2-2           2-2           2-2           3-5           6a           5%           6a           0%           6a           0-0           1-2           0-0           1-2           0-0           1-2           15-20           0%           6a	Rebounds           Off         Def           0         7           1         11           0         2           4         3           0         3           0         3           10         32           me:         29-72           me:         9-14           Rebounds         Off           Off         Def           3         4           3         11           1         2           0         7           0         2           0         7           0         2           0         7           0         2           0         7           0         2           0         1           1         34           1         134           me:         24-64           me:         15-20	fot         PF           7         3           12         4           6         2           7         3           2         4           6         2           7         2           2         4           0         2           5         2           0         1           2         2           4         0.3%           64.3%         5           7         1           2         4           0         0           3         7           45         1           37.5%         75.0%	TP            15            6            9            6            7            7            8            2            1            668	A TO 1 0 3 0 4 2 6 5 0 0 0 0 0 0 0 0 0 0 0 0 0 0 0 0 0 0 0	1 1 2 2 0 0 0 0 0 0 0 0 0 0 0 0 0	1 33 0 37 0 200 3 38 1 39 1 26 0 4 6 200 0 3 4 6 200 0 3 4 8 8 6 0 3 4 0 3 4 0 3 4 0 3 4 0 3 4 0 3 4 0 17 5 5 200 0 2,1
## 33 30 30 30 31 35 34 41 11 20 33 33 33 33 35 10 33 33 33 33 35 10 22 34 41 55 56 67 76 76 76 76 76 76 76 76 7	Player Trey Wade Jayin Williams Stanley Umude JD Notae Au'Diese Toney Davonte Davis Chris Lykes Kamani Johnson Team Totals F6 % 1st Half: 15-40 3F6 % 1st Half: 2-12 FT % 1st Half: 0-2 nnaga 68 • 28-4 Player Drew Timme Chet Holmgren Julian Strawther Andrew Nembhard Rasir Bolton Hunter Sallis Nolan Hickman Anton Watson Team Totals F6 % 1st Half: 1-2-3 Ialis: Michael Irving.Doug nical fouls: Arkansa-Non ndnere: 1800 re by periods ansas	16.7% 0.0%	f g g g g g g g g g g g g g g g g g g g	$\begin{array}{c c c c c c c c c c c c c c c c c c c $	3-Ptr FG-FGA 3-4 2-5 0-1 2-12 0-1 0-2 0-0 0-0 7-25 4-32 4-32 4-32 3-Ptr FG-FGA 0-1 1-3 1-5 1-3 2-7 0-0 0-2 0-1 1-3 2-7 0-0 0-2 1-3 2-7 0-0 0-2 1-3 2-7 0-0 0-2 1-3 2-7 0-0 0-2 1-3 2-7 0-0 0-2 1-3 2-7 0-0 0-2 1-3 2-7 0-0 0-0 0-0 1-3 1-3 2-7 0-0 0-0 0-0 1-3 1-3 2-7 0-0 0-0 0-0 1-3 1-3 2-7 0-0 0-0 0-0 1-3 1-3 2-7 0-0 0-0 0-0 1-3 1-3 2-7 0-0 0-0 0-0 1-3 1-3 2-7 0-0 0-0 0-0 0-0 1-3 1-3 2-7 0-0 0-0 0-0 0-0 1-3 2-7 0-0 0-0 0-0 0-0 1-3 2-7 0-0 0-0 0-0 0-0 1-3 2-7 0-0 0-0 0-0 0-0 0-1 1-3 2-7 0-0 0-0 0-0 0-0 0-0 0-0 0-0 0	FT-FTA           0-0           3-5           0-0           1-2           1-3           2-2           2-2           2-2           2-2           2-2           2-2           3-5           6a           5%           6a           0%           6a           0-0           1-2           0-0           1-2           0-0           1-2           15-20           0%           6a	Rebounds           Off         Def           0         7           1         11           0         2           2         4           4         3           0         3           0         3           10         32           me:         29-72           me:         29-72           me:         9-14           Rebounds         Off           Off         Def           3         4           3         11           1         2           0         7           0         2           0         7           0         2           0         7           1         2           0         0           1         7           2         1           11         34           me:         5-21	fot         PF           7         3           12         4           6         2           7         3           12         4           6         2           4         0           0         1           2         2           4         20           0         1           28.0%         64.3%           6         3           1         7           14         5           3         1           7         1           4         0           0         0           1         3           8         1           75.0%         75.0%	TP       15       6       21       9       6       2       0       7       1       12       7       8       2       1       68	A         TO           1         0           3         0           2         5           0         0           0         0           3         8           A         TO           3         5           1         1           0         0           3         5           1         1           0         0           1         1           0         0           1         1           1         1           9         15	1 1 2 2 0 0 0 0 0 0 0 0 0 0 0 1 3	1 33 37 0 200 37 0 200 0 37 1 26 0 4 4 1 39 1 26 6 200 0 4 8 8 8 8 9 0 3 7 8 8 9 0 3 7 0 3 7 0 24 1 13 3 40 0 37 0 24 1 13 3 40 0 37 7 5 200 0 20 0 20 0 37 7 8 8 8 9 9 9 9 9 9 9 9 9 9 9 9 9 9 9
	Player Trey Wade Jaylin Williams Stanley Umude JD Notae Au'Diese Toney Davonte Davis Chris Lykes Kamani Johnson Team Totals FG % 1st Half: 15-40 3FG % 1st Half: 0-2 mzaga 68 • 28-4 Player Drew Timme Chet Holmgren Julian Strawther Andrew Nembhard Rasir Bolton Hunter Sallis Nolan Hickman Anton Watson Team Totals FG % 1st Half: 12-34 3FG % 1st Half: 3-13 FT % 1st Half: 2-3 mained fublic Arkansa-Non ndance: 18000	16.7% 0.0%	f g g g g g f f c c g g g g g g g g g g	$\begin{array}{c c c c c c c c c c c c c c c c c c c $	3-Ptr FG-FGA 3-4 2-5 0-1 2-12 0-1 0-2 0-0 0-0 7-25 4-32 4-32 4-32 3-Ptr FG-FGA 0-1 1-3 1-5 1-3 2-7 0-0 0-2 0-2 0-0 5-21 2-30 40 2-8 25 3-17 76 0-1 0-2 0-0 0-2 0-2 0-2 0-2 0-2 0-1 0-2 0-2 0-0 0-2 0-2 0-0 0-2 0-0 0-2 0-0 0-2 0-2	FT-FTA           0-0           3-5           0-0           1-2           1-3           2-2           2-2           2-2           2-2           2-2           2-2           3-5           6a           5%           6a           0%           6a           0-0           1-2           0-0           1-2           0-0           1-2           15-20           0%           6a	Rebounds           Off         Def           0         7           1         11           0         2           2         4           4         3           0         3           10         32           10         32           10         32           me:         29-72           me:         29-72           me:         72-5           me:         29-72           0         3         4           3         11           1         2           0         7           3         4           3         11           1         2           0         0           1         0           2         1           11         34           me:         2-21           111         34           me:         5-21           me:         15-20	fot         PF           7         3           12         4           6         2           3         12           4         6           2         4           6         2           7         2           3         1           0         2           42         20           0         1           28.0%         64.3%           60         PF           7         1           5         1           7         2           40         0           1         3           3         1           45         17           5         5.0%	тр 15 5 6 21 9 6 2 1 7 7 4 1 7 7 7 7 8 2 2 1 1 7 7 8 8 2 1 1 7 6 6 7 4 1 7 7 7 1 7 7 7 7 7 7 7 7 7 7 7 7 7	A TO 1 0 0 3 0 1 2 2 6 5 0 0 2 6 5 0 0 2 0 0 0 0 3 8 4 TO 0 0 3 5 1 1 0 0 3 5 1 1 0 0 1 1 1 9 15	1 1 2 2 0 0 0 0 0 0 0 0 0 0 0 0 0	1 33 0 37 0 200 3 38 1 39 1 26 6 200 0 3 1 6 6 200 0 3 3 8 8 8 8 0 3 7 0 24 0 3 4 0 37 1 26 6 200 0 4 0 4 0 3 1 1 6 200 0 29 1 6 1 13 0 0 20 7 0 24 0 3 8 8 8 8 8 8 8 9 9 1 26 6 200 0 3 7 7 7 8 8 8 8 8 8 8 8 8 8 8 8 8 8 8 8

Last FG - ARK 2nd-00:01, GONZ 2nd-00:16. Largest lead - ARK by 9 2nd-06:38, GONZ by 8 1st-06:52. ARK led for 21:46. GONZ led for 17:35. Game was tied for 00:39.

Score tied - 1 time. Lead changed - 9 times.



#### **69 #17/19 ARKANSAS #9/10 Duke 33 36** 45 33 <mark>69</mark> 78 Mar. 26, 2022 • San Francisco, Calif. • Chase Center

	ansas 69 • 28-9			Total	3-Ptr		Po	boun	de							
									· · ·							
##	Player			FG-FGA	FG-FGA	FT-FTA	Off	Def	Tot	PF	TP	Α	TO	Blk	Stl	Min
03	Trey Wade		f	3-7	1-3	0-0	3	0	3	0	7	0	1	0	1	29
10	Jaylin Williams		f	8-17	0-2	3-3	1	9	10	2	19	3	3	0	2	34
00	Stanley Umude		g	4-8	2-6	4-4	0	1	1	1	14	2	2	2	1	35
01	JD Notae		g	5-14	2-5	2-2	1	3	4	5	14	4	2	2	1	34
05	Au'Diese Toney		g	2-7	0-1	0-0	1	2	3	4	4	1	1	1	1	31
04	Davonte Davis			4-7	1-2	0-0	2	1	3	1	9	1	2	0	0	28
11	Chris Lykes			0-2	0-1	2-2	0	1	1	1	2	1	0	0	0	8
20	Kamani Johnson			0-0	0-0	0-0	0	0	0	1	0	0	0	0	0	1
	Team						0	0	0							
	Totals			26-62	6-20	11-11	8	17	25	15	69	12	11	5	6	200
	FG % 1st Half: 13-32	40.6%	2r	nd half: 13	8-30 43.	3% Ga	me:	26-62	4	1.9%						Deadball
	3FG % 1st Half: 4-11	36.4%			2-9 22.		me:	6-20		0.0%						Rebounds
	FT % 1st Half: 3-3	100.0%	2r	nd half: 8	3-8 100.	0% Ga	me:	11-11	10	0.0%						0,1

Duke	78	•	32-6
------	----	---	------

				Total	3-Ptr		Re	boun	ds							
##	Player			FG-FGA	FG-FGA	FT-FTA	Off	Def	Tot	PF	TP	Α	TO	Blk	Stl	Min
00	Wendell Moore Jr.		f	5-10	0-0	4-4	2	0	2	1	14	2	2	0	2	36
05	Paolo Banchero		f	4-11	1-2	7-8	0	7	7	4	16	3	1	1	1	38
21	AJ Griffin		f	7-9	2-3	2-2	0	3	3	2	18	0	2	1	1	26
15	Mark Williams		с	6-6	0-0	0-1	3	9	12	3	12	0	2	3	0	35
03	Jeremy Roach		g	3-8	0-1	3-3	1	0	1	3	9	2	5	0	2	35
01	Trevor Keels			4-9	1-4	0-0	0	0	0	2	9	1	2	0	1	25
12	Theo John			0-0	0-0	0-0	0	2	2	0	0	0	0	0	0	5
	Team						1	6	7				1			
	Totals			29-53	4-10	16-18	7	27	34	15	78	8	15	5	7	200
	FG % 1st Half: 17-31 3FG % 1st Half: 2-5 FT % 1st Half: 9-10	54.8% 40.0% 90.0%	2	nd half: 2	-22 54. !-5 40. '-8 87.	0% Ga	me:	29-53 4-10 16-18	4	64.7% 10.0% 88.9%						Deadball Rebounds 1,1

Officials: Joseph Lindsay,Larry Scirotto,Ronald Groover Technical fouls: Arkansas-None. Duke-None. Attendance: 17739

core by periods	1st	2nd	Total		In	Off	2nd	Fast	
Arkansas	33	36	69	Points	Paint	T/0	Chance	Break	
Duke	45	33	78	ARK DUKE	34 46	21 12	8 10	3	
ast FG - ARK 2nd-00:39, DUKE 2nd	J-01:49.			DOKE		re tied - 3		0	

Last FG - ARK 2nd-00:39, DUKE 2nd-01:49. Largest lead - ARK by 3 1st-16:40, DUKE by 18 2nd-06:31. ARK led for 03:51. DUKE led for 33:33. Game was tied for 02:36.

# NCAA Tournament Results (48-34, .585)

35 NCAA Tournament Bids [34 appearances\*] \* - The 1944 team earned an NCAA bid but was unable to participate due to an automobile acc # next to team indicates NCAA tournament seed – (# in parenthesis indicate team)

		# next	to te	eam i	ndic
2022 WEST	REGIONAL	#4 se	ed (	<b>#17)</b>	
1st RD:			W	75	71
2nd RD:	#12 New Mexico State	9	W	53	48
Sweet 16:	#1 (#1) Gonzaga		W	74	68
ELITE 8:	#2 (#9) Duke		L	69	<b>78</b>
					_
	H REGIONAL	#3 se	• • •		
1st RD:			W	85	68
	#4 seed (#21) Texas	Tech	W	68	66
	#15 Oral Roberts		W	72	70
ELITE 8:	#1 (#3) Baylor		<u> </u>	72	81
2018 EAST	REGIONAL	#7 se	ha		
1st RD:	#10 Butler	<b>HI JU</b>		62	79
151 110.			L	02	17
2017 SOUT	H REGIONAL	#8 se	ed		
1st RD:	#9 Seton Hall		W	77	71
2nd RD:	#1 (#6) North Carolin	a	L	65	72
					_
2015 WEST		#5 se	• • •		
*1st RD:	#12 Wofford		W.	56	53
*2nd RD:	#4 (#15) North Caroli considered 1st Rd game in 2		L	78 w Pds	87
THSETOUT Was	considered ist nu game in z	2013, 10110	weu b	y nus	2α3
2008 EAST	REGIONAL	#9 se	ed		
1st RD:	#8 (#24 coaches) Inc	liana	W	86	72
2nd RD:	#1 (#1) North Carolin	а	L	77	108
					_
2007 EAST		#12 s			
1st RD:	#5 Southern Californ	ia	L	60	77
2006 OAKI	AND REGIONAL	#8 se	ha		
	#9 Bucknell	HU JC	<b>cu</b>	55	59
151 110.	my Ducklich		L	55	57
2001 WEST	REGIONAL	#7 se	ed		
1st RD:	#10 (#21) Georgetow	n	L	61	63
		1144			
	H REGIONAL	#11 se		71	75
1st RD:	#6 (#23) Miami (Fla.)		L	71	75
1999 WEST	REGIONAL	#4 se	ed (:	<b>#17)</b>	
1st RD:	#13 Siena		W	94	80
2nd RD:	#5 (#21) Iowa		L	72	82
			_		
1998 WEST		#6 se			
1st RD:	#11 Nebraska		W	74	65
2nd RD:	#3 (#7) Utah		L	65	69
1996 EAST	DECIONAL	#12 ~	<b>b a d</b>		
1996 EAST 1st RD:	#5 (#18) Penn State	#12 so	eea W	86	80
2nd RD:	#4 (#20) Marguette		W	65	56
	#1 (#1) Massachus	atte	<u> </u>	<b>63</b>	79
JHCC1 10.	mi (mi) mussucilus		1	00	1
1995 MIDW	EST REGIONAL	#2 se	ed (	#6)	
1st RD:	#15 Texas Southern		W	79	78
2nd RD:	#7 (#25) Syracuse	(OT)	W	96	95
	#6 Memphis	(OT)	W	96	91
ELITE 8:			W	68	61
	L FOUR				
	#2 (#4) North Caro	lina	W	75	68
Final:	#1 (#1) UCLA		L	78	89

NATIONAL RUNNER-UP

ntes NCAA tou	urnament seed – (#	in pare	nthe	sis ir	dicat
1994 MIDW	EST REGIONAL	#1 sec	ed (†	<b>‡2)</b>	
1st RD:	#16 North Carolina A	λ&T	W	94	79
2nd RD:	#9 Georgetown		W	85	73
	#12 Tulsa		W	103	84
	#3 (#11) Michigan		W	76	<b>68</b>
FINA	L FOUR				
Semifinal:	#2 (#9) Arizona		W	91	82
Final:	#2 (#6) Duke		W	76	72
NATI	ONAL CHA	MPI	<b>D</b> N		
1993 EAST	REGIONAL	#4 se	ed (	<b>#14</b> )	
1st RD:	#13 Holy Cross		W	94	
2nd RD:	#5 St. John's		W	80	74
Sweet 16:	#1 (#4) North Car	olina	L	74	80
	EST REGIONAL	#3 se	• • •		
1st RD:	#14 Murray State		W.	80	60
2nd RD:	#6 Memphis		L	80	82
1991 SOUT	HEAST REGIONAL	#1 sec	ed (†	<b>‡2)</b>	
1st RD:	#16 Georgia State		W	117	76
2nd RD:	#8 Arizona State		W	97	90
Sweet 16:	#4 (#19) Alabama		W	93	70
ELITE 8:	#3 (#12) Kansas		L	81	93
1000 MIDW	EST REGIONAL	#4 **	od /	#7\	
1st RD:	#13 Princeton	#4 se	ea (* W	<b>#/)</b> 68	64
2nd RD:	#12 Dayton		W	86	04 84
	#8 North Carolina		W	<u>96</u>	73
ELITE 8:			w	88	85
Semifinal:	#3 (#15) Duke		L	83	97
1989 MIDW	EST REGIONAL	#5 se	ed		
1st RD:	#12 Loyola-Marymou	ınt	W	120	101
2nd RD:	#4 (#12) Louisville		L	74	93
1000 0011	HEAST REGIONAL	#11 se	ad		
1900 3001 1st RD:	#6 Villanova	#11 56	eu	74	82
lot no.					02
	REGIONAL	#9 se			
1st RD:	#8 lowa		W.	63	
2nd RD:	#1 (#3) St. John's		L	65	68
1984 EAST	REGIONAL	#2 se	ed (	<b>#8)</b>	
	#7 Virginia		L		53
* earned 1st rd		(01)	-	0.	
1983 MIDE	AST REGIONAL	#4 se	ed (	<b>#9)</b>	
*2nd RD:	#5 Purdue		W	78	68
	#1 (#2) Louisville		L	63	65
* earned 1st rd	буе				
1982 MIDW	EST REGIONAL	#4 se	ed (	#12)	
* 2nd RD: * earned 1st rd	#5 Kansas State <i>bye</i>		L	64	65
1001 MIDW		#E **	od /	#121	
1981 MIDW 1st RD:	EST REGIONAL	#5 se	<b>ea (</b> ; W		
	#12 Mercer #4 (#12) Louisville		W	73 74	•
			٧V	14	73
Swoot 16-	#1 (#4) LSU		- L	56	72

accident pri e team's AP i	ior to the tournamen ranking)	t			
1980 MIDW	EST REGIONAL	#10 se	ed		
1st RD:	#7 Kansas State		L	53	71
1979 MIDW	EST REGIONAL	#2 see	ed (1	<b>#5^)</b>	)
	#7 Weber State		W	74	63
Sweet 16:	#3 (#13) Louisville		W	73	62
ELITE 8:	#1 (#1) Indiana Sta	te	L,	71	73
* earned 1st rd L ^ Arkansas was	bye ranked #7 for the Weber Sta	ate game			
	<b>REGIONAL</b> team regions had 4 automa	#2L se			
1-1-00-	at-large selections (	(L)		70	50
1st RD:	#4Q Weber State		W	73	52 70
	#1Q (#2) UCLA	-		74	
	#4L Cal State Fulle	rton	W	61	58
	#20 (#1) Kentucky		_L	59	64
	#2L (#6) Notre Dam		W	71	69
	<b>VAL 3RD-PLAC</b> ranked #7 for the Weber Sta				
1977 MIDW	EST REGIONAL		(	(#8)	)
1st RD:	Wake Forest		L	80	86
1958 MIDW	EST REGIONAL				
	(#18) Oklahoma Sta	te	1	40	65
	(#3) Cincinnati	ite	ī		97
consolation.	(#J) cinciniati		-		
	ERN REGIONAL			(#20	
ELITE 8:	Oregon State		L	38	<b>56</b>
	Oregon State				
ELITE 8: Consolation:	Oregon State		L	38	<b>56</b>
ELITE 8: Consolation:	Oregon State Wyoming ERN REGIONAL		L	38	<b>56</b>
ELITE 8: Consolation: 1945 WEST ELITE 8:	Oregon State Wyoming ERN REGIONAL		W	<b>38</b> 61	<b>56</b> 48
ELITE 8: Consolation: 1945 WEST ELITE 8: FIN A	Oregon State Wyoming ERN REGIONAL Oregon L FOUR Oklahoma State +		W	<b>38</b> 61	<b>56</b> 48
ELITE 8: Consolation: 1945 WEST ELITE 8: FINAL Semifinal: + known as Okla	Oregon State Wyoming ERN REGIONAL Oregon L FOUR Oklahoma State + homa A&M then 1944	did not pa	L L	38 61 79 41	56 48 76
ELITE 8: Consolation: 1945 WEST ELITE 8: FINAL Semifinal: + known as Okla	Oregon State Wyoming ERN REGIONAL Oregon L FOUR Oklahoma State + homa A&M then	,	L L	38 61 79 41	56 48 76
ELITE 8: Consolation: 1945 WEST ELITE 8: FINAL Semifinal: + known as Okla Team 6 1941 WESTI	Oregon State Wyoming ERN REGIONAL Oregon L FOUR Oklahoma State + shoma A&M then 1944 earned an NCAA Berth but of due to automobile acc ERN REGIONAL	,	L W L	<ul><li>38</li><li>61</li><li>79</li><li>41</li></ul>	56 48 76
ELITE 8: Consolation: 1945 WEST ELITE 8: FINAL Semifinal: + known as Okla Team 6 1941 WESTI	Oregon State Wyoming ERN REGIONAL Oregon L FOUR Oklahoma State + shoma A&M then 1944 earned an NCAA Berth but of due to automobile acc ERN REGIONAL Wyoming	,	L L	<ul><li>38</li><li>61</li><li>79</li><li>41</li></ul>	56 48 76
ELITE 8: Consolation: 1945 WEST ELITE 8: FINAL Semifinal: + known as Okla Team 6 1941 WESTI ELITE 8: FINAL	Oregon State Wyoming ERN REGIONAL Oregon L FOUR Oklahoma State + homa A&M then 1944 earned an NCAA Berth but of due to automobile acc ERN REGIONAL Wyoming L FOUR	,	L W L	<b>38</b> 61 <b>79</b> 41	<b>56</b> 48 <b>76</b> 68
ELITE 8: Consolation: 1945 WEST ELITE 8: FINAL Semifinal: + known as Okla Team 6 1941 WESTI ELITE 8: FINAL	Oregon State Wyoming ERN REGIONAL Oregon L FOUR Oklahoma State + shoma A&M then 1944 earned an NCAA Berth but of due to automobile acc ERN REGIONAL Wyoming	,	L W L	<b>38</b> 61 <b>79</b> 41	<b>56</b> 48 <b>76</b> 68
ELITE 8: Consolation: 1945 WEST ELITE 8: FINAL Semifinal: + known as Okla Team 6 1941 WESTI ELITE 8: FINAL	Oregon State Wyoming ERN REGIONAL Oregon L FOUR Oklahoma State + homa A&M then 1944 varned an NCAA Berth but of due to automobile acc ERN REGIONAL Wyoming L FOUR Washington State+	ident	L W L articij	38 61 79 41 0ate 52 53	<ul> <li>56</li> <li>48</li> <li>76</li> <li>68</li> <li>40</li> </ul>
ELITE 8: Consolation: 1945 WEST ELITE 8: FINAL Semifinal: + known as Okla Team e 1941 WESTI ELITE 8: FINAL Semifinal:	Oregon State Wyoming ERN REGIONAL Oregon L FOUR Oklahoma State + homa A&M then 1944 earned an NCAA Berth but of due to automobile acc ERN REGIONAL Wyoming L FOUR Washington State+	13 NC	L W articip L SW SIX	38 61 79 41 52 53 EET TEE	56 48 76 68 40 64

1995 NCAA RUNNER-UP