

24 NCAA Tournament Appearances » 5 CWS Appearances » 14 SEC Championships » 69 Major League Players



### **\*\*ALABAMA \*\*ARKANSAS**

MARCH 19-21, 2021 / FAYETTEVILLE, ARK. **BAUM-WALKER STADIUM (4,218)** 

#### TV: SEC NETWORK+ / SEC NETWORK

(PxP: Brett Dolan, Color: Troy Eklund / PxP: John Schriffen, Color: Chris Burke)

### RADIO: CRIMSON TIDE SPORTS NETWORK

(Play-By-Play: Roger Hoover, Color: N/A)

#### **CRIMSON TIDE**

2021 Record	14-3
2021 SEC Record	0-0
Head Coach Bra	d Bohannon
Record at Alabama (Years)	87-59 (4th)
Career Record (Years)	87-59 (4th)

#### **RAZORBACKS**

<b>2021 Record</b>	12-2
2021 SEC Record	0-0
Head Coach D	ave Van Horn
<b>Record at Arkansas (Years)</b>	712-391 (19th)
Career Record (Years) 1,2	297-631 (33rd)

#### **INSIDE THE SERIES**

Overall: 92nd Meeting on Friday (Alabama leads, 48-43)

Alabama's Record: At Home: 25-16 | In Fayetteville: 18-24 | At Neutral Sites: 5-3

Current Streak: Alabama, Lost 1

**Last Meetings:** March 22-24, 2019 in Tuscaloosa (Alabama, 1-2 || L, 3-12 / W, 10-0 / L, 2-10) Series Notes: Alabama's weekend in Fayetteville with the top-ranked Razorbacks will mark the Crimson Tide's first game and series against the nation's No. 1 team since 2013.

PROBABLE STARTING PITCHING MATCHUPS									
FRIDAY	W-L	ERA	G/GS	IP	Н	R	ER	BB	SO
UA - Tyler Ras (Jr., RHP) ARK - Peyton Pallette (So., RHP)	2-1 1-0	3.60 2.08	4/3 4/4	20.0 17.1	14 10	11 4	8 4	5 7	16 31
SATURDAY	W-L	ERA	G/GS	IP	Н	R	ER	BB	SO
UA - Dylan Smith (Jr., RHP) ARK - Zebulon Vermillion (Sr., RHP)	0-1 1-0	2.13 2.60	4/4 4/3	25.1 17.1	16 10	6 5	6 5	5 9	32 8
SUNDAY	W-L	ERA	G/GS	IP	Н	R	ER	BB	SO
UA - Antoine Jean (So., LHP) ARK - Lael Lockhart (Gr., LHP)	2-0 1-1	1.45 3.00	4/4 4/4	18.2 18.0	12 14	8 6	3 6	11 7	19 22

### SOCIAL MEDIA:





Follow us on Twitter and Instagram @AlabamaBSB



Like us on Facebook at AlabamaBSB

Follow ALABAMA BASEBALL on the social media sites listed for up-to-date news, exclusive content and more.

### 2021 SCHEDULE

	Opponent	TV Time	(CT)/Result
FF	BRUARY (7-1) <b>—</b>		
19	McNEESE	SEC Network+	W, 10-6
20	McNEESE	SEC Network+	W, 4-3
21	McNEESE	SEC Network+	W, 9-5
23 <b>24</b>	at Jacksonville State UT-MARTIN	ESPN+ SEC Network+	W, 5-2 <b>L, 4-9</b>
26	WRIGHT STATE	SEC Network+	W, 8-4
27	WRIGHT STATE WRIGHT STATE	SEC Network+ SEC Network+	(11) W, 8-7 (7) W, 1-0
R/I	ARCH (7-2)		
3	TROY	SEC Network+	W, 9-1
5	at College of Charleston	FloSports	W, 8-0
6	at College of Charleston	FloSports	L, 0-1 W, 21-3
7	at College of Charleston	FloSports	W, 21-3
9	SOUTH ALABAMA JACKSONVILLE STATE	SEC Network SEC Network+	W, 11-8 W, 7-2
12	STETSON	SEC Network+	L. 2-4
13	STETSON	SEC Network+	(12) W, 4-3
<b>14</b> 19	STETSON	SEC Network+	W, 9-4
20	at #1 Arkansas* at #1 Arkansas*	SEC Network+ SEC Network+	6:30 P.M. 6:30 P.M.
21	at #1 Arkansas*	SEC Network	2 P.M.
23	SOUTHERN MISS	SEC Network+	6 P.M.
25 26	OLE MISS* OLE MISS*	ESPNU SEC Naturalis	6 P.M.
20 27	OLE MISS*	SEC Network+ SEC Network	6 P.M. 1 P.M.
AI 2	PRIL	SEC Network+	6 P.M.
3	TENNESSEE*	SEC Network	6 P.M.
4	TENNESSEE*	SEC Network	11 A.M.
6 7	ULM ULM	SEC Network+ SEC Network+	6 P.M. 3 P.M.
9	at Texas A&M*	SEC Network+	6:30 P.M.
10	at Texas A&M*	SEC Network+	2 P.M.
11	at Texas A&M*	SEC Network+	1 P.M.
13 15	SAMFORD AUBURN*	SEC Network+ SEC Network	6 P.M. 6 P.M.
16	AUBURN*	SEC Network+	6 P.M.
17	AUBURN*	SEC Network+	4 P.M.
20	NORTH ALABAMA	SEC Network+	6 P.M.
23 24	at Kentucky* at Kentucky*	SEC Network+ SEC Network+	5:30 P.M. 1 P.M.
25	at Kentucky*	SEC Network+	12 P.M.
30	MISSOURI*	SEC Network+	6 P.M.
M	AY		
1	MISSOURI*	SEC Network+	2 P.M.
2	MISSOURI* at Samford	SEC Network	11 A.M. 6 P.M.
7	at Vanderbilt*	SFC Network+	6:30 P.M.
8	at Vanderbilt*	SEC Network+	2 P.M.
9	at Vanderbilt*	SEC Network+	1 P.M.
11 14	at LSU*	SEC Network+	6 <b>P.M.</b> 7 P.M.
15	at LSU*	SEC Network	2 P.M.
16	at LSU*	SEC Network+	2 P.M.
20	MISSISSIPPI STATE*	SEC Network+	6 P.M.
21	MISSISSIPPI STATE*	SEC Network+	6 P.M.

BOLD indicates home game Rankings are Baseball America or USA Today Coaches (highest ranking listed)

MISSISSIPPI STATE\*

ALABAMA		ARKANSAS
2021 STATS	Season	2021 STATS
.282	Average	.267
7.1	Runs / Game	7.1
9.7	Hits / Game	8.6
26	Doubles	23
2	Triples	3
21	Home Runs	23
105	Runs Batted In	87
88/123	Walks / Strikeouts	72/134
11-15	Stolen Bases	22-26
155.0	Innings Pitched	123.0
2.90	ERA	3.66
3.7	Runs Allowed / Game	3.9
7.0	Hits Allowed / Game	6.8
44/174	Walks / Strikeouts	64/147
.972	Fielding Percentage	.982
18	Errors	9
8	Double Plays	13

ALABAM	A			ARKANSAS
2021 STATS		Season	2021 STATS	
Hamiter	.364	Average	.340	Slavens
Wilson	18	Runs	14	Slavens
Denton/Hamiter	24	Hits	18	Moore/Slavens
Hamiter	5	Doubles	5	Battles/Opitz
Diodati/Jarvis	1	Triples	1	Franklin/Opitz/Slavens
Denton	6	Home Runs	5	Slavens
Hamiter	17	Runs Batted In	19	Slavens
Diodati/Jarvis/Wilson	12	Walks	11	Smith
Wilson	4	Stolen Bases	5	Moore
Jarvis	.492	On-Base %	.517	Gregory
Denton	.662	Slugging %	.717	Slavens
Smith	25.1	Innings Pitched	18.0	Lockhart
Lee/McNairy	6	Appearances	8	Kopps
Lee	0.00	ERA (reliever)	0.00	Wiggins
Lee	4	Wins	3	Kopps
Freeman/Guffey/Lee	1	Saves	2	Wiggins
Smith	32	Strikeouts	31	Pallette

### **ABOUT ARKANSAS**

- Alabama and Arkansas will meet for the 92nd time in series history when the two team meet at Baum-Walker Stadium on Friday evening. The Tide holds the overall series advantage, 48-34, but is 18-24 all-time in Fayetteville.
- The two teams met last met from March 22-24, 2019, in Tuscaloosa. The ninth-ranked Razorbacks claimed a 2-1 series win, notching victories in the bookend games of the weekend. Arkansas came away with a 12-3 win in the opener on Friday with Alabama returning on Saturday to blank the Hogs, 10-0. The Razorbacks came right back on Sunday with another double-digit scoring day, taking down the Tide by a 10-2 margin.
- Arkansas swept Alabama in the last meeting in Fayetteville from April 27-29, 2018. The Razorbacks won 7-3, 7-4 and 9-7 in three consecutive days. Alabama's last series win in Fayetteville came from May 13-15, 2016 - a sweep.
- The Razorbacks finished the pandemic-shortened 2020 campaign at 11-5 overall. Arkansas was set to travel to Mississippi State for the beginning of SEC play when the season was officially canceled.
- Dave Van Horn is in his 19th year leading the Arkansas baseball program and his 27th season overall as a Division I head coach. In total, Van Horn has accumulated 33 seasons as a collegiate head coach, including stints at the Division II and Junior College levels. Van Horn is assisted by Nate Thompson and Matt Hobbs along with volunteer assistant Bobby Wernes.
- The Razorbacks were selected to finish third in the West and fifth overall in the SEC in the league's preseason poll, as voted on by the conference's head coaches.

ALABAMA IN THE POLLS
----------------------

	BA	CBN	D1	NCBWA	PG	USA Today
			וע		гu	
Preseason	25	27		30		RV
Feb. 22	22	23		26		RV
March 1	23	23		23		RV
March 8	24	24		22		23
March 15	22	24		19		24
March 22						
March 29						
April 5						
April 12						
April 19						
April 26						
May 3						
May 10						
May 17						
May 24						

#### **2021 SEC STANDINGS**

EASTERN DIVISION		
SCHOOL	OVERALL	SEC
Vanderbilt	13-2	0-0
Tennessee	15-3	0-0
Georgia	13-3	0-0
Kentucky	11-3	0-0
South Carolina	11-4	0-0
Florida	13-5	0-0
Missouri	7-10	0-0

WESTERN DIVISION		
SCHOOL	OVERALL	SEC
Arkansas	12-2	0-0
LSU	15-3	0-0
Alabama	14-3	0-0
Mississippi State	14-3	0-0
Texas A&M	15-4	0-0
Ole Miss	13-4	0-0
Auburn	11-5	0-0

#### CRIMSON TIDE ON THE RADIO

Every game of the 2021 baseball season is available on commercial radio through the Crimson Tide Sports Network and will be broadcast on various stations locally in Tuscaloosa. The broadcast team of Chris Stewart and Roger Hoover provide the commentary throughout the season. Below is local listings for the broadcast stations.

· · · · · · · · · · · · · · · · · · ·	
ANNISTON	WHMA-FM 95.5
ASHLAND	WCKF-FM 100.7
BIRMINGHAM	WENN-FM 100.1
	WENN-AM 1320
	WBHJ-HD3 95.7-3
BREWTON	WKNU-FM 106.3
CENTRE	WEIS-FM 100.5
	WEIS-AM 990
CULLMAN	WFMH-AM 1340
DECATUR	WWTM-FM 94.3
	WWTM-AM 1400
FAYETTE	WLDX-FM 97.1
FORT PAYNE	WLDX-AM 990 WFPA-AM 1400
GADSDEN	WAAX-AM 570
HALEYVILLE	WWWH-FM 92 7
HALETVILLE	WWWH-AM 1230
HATTIESBURG (Miss.)	WEOR-FM 92 7
HAI HESDONG (MISSS.)	WFOR-AM 1400
HUNTSVILLE	W77N-FM 97 7
JACKSON (Ala.)	WHOD-FM 94.5
LINDEN	WINI -FM 98.5
MONROEVILLE	WMFC-FM 99.3
MONTGOMERY	WLWI-FM 106.3
	WLWI-AM 1440
	WXFX-HD3 95.1-3
ROME (Ga.)	WLAQ-FM 96.9
	WLAQ-AM 1400
RUSSELLVILLE	WGOL-FM 100.7
OF LAND	WGOL-AM 920
SELMA	WDXX-FM 100.1
SYLACAUGA TALLASSEE	WFEB-AM 1340 WTLS-FM 106.5
IALLASSEE	WTLS-FIVI 106.5 WTLS-AM 1300
TUSCALOOSA	TIDE-FM 100.9
IUSCALUUSA	WTUG-HD2 100.9
VERNON	W.JFC-FM 106.5
WINFIELD	WKXM-FM 98.7
***************************************	WKXM-AM 1300
	VVIOLIVI MIVI 1000

### **QUICK FACTS**

### **UNIVERSITY** Location ...... Tuscaloosa, Ala. **Founded** ...... April 12, 1831

Conference ...... Southeastern Colors ...... Crimson and White Nickname ...... Crimson Tide President ...... Dr. Stuart Bell Director of Athletics..... Greg Byrne

#### **FACULTY ATHLETICS**

Representative	Dr. James King
Sport Administrator	Chris Besanceney
Venue (Capacity) Sewell	-Thomas Stadium (1,800)

#### **COACHING STAFF**

Head Coach	Brad Bohannon
Alma Mater	Berry College, 1998
Record at Alabama	87-59 (Fourth Season)
Assistant Coach Ja	ason Jackson (Fourth Season)
Assistant Coach	Jerry Zulli (Fourth Season)
Student Assistant Coach	Chandler Avant (First Season)
Student Assistant Coach	Kyle Cameron (First Season)
Director of Operations	Jack Hoehl
	Brett Price
Athletic Trainer	Sean Stryker

#### **TEAM INFORMATION**

2020 Record	16-1
2020 SEC Record/Finish	N/A/T1 <sup>st</sup> West/T1 <sup>st</sup> Overall
2020 H/A/N Record	12-1/4-0/0-0
Letterwinners Returning/Lost	20/12
<b>Starting Position Players Return</b>	ing/Lost 6/3
Pitchers Returning/Lost	10/6
Newcomers	14

#### PROGRAM HISTORY

All-Time Record	2,671-1,660-25 (.616)
SEC Record	964-843-5 (.533)
SEC Tournament Record	49-43 (.533)
SEC Championships	
SEC Divisional Championships	11
NCAA Tournament Appearances	24
CWS Appearances	5

#### ATHLETICS COMMUNICATIONS

Baseball Contact	Alex Thompson
Office	205-348-6084
Cell	440-666-7615
E-mail	athompson@ia.ua.edu
Fax	205-348-8841
Website	www.RollTide.com
Mailing Address	1201 Coliseum Drive
	Room 170
	Tuscaloosa, AL 35487

#### **HOW TO FOLLOW ALABAMA BASEBALL**

Get all the latest information on the team by following @AlabamaBSB on Twitter and Instagram and on Facebook at Alabama Baseball. General athletic news can be found at UA\_Athletics on Twitter and Instagram and AlabamaAthletics on Facebook

#### **ABOUT ALABAMA**

- Alabama wrapped up last week at 4-1 overall to push the 22nd-ranked Tide's win total to 14 on the season, matching LSU, Tennessee and Texas A&M for the most wins by a Division I baseball team as of Monday, March 15. The Crimson Tide first downed South Alabama last Tuesday followed by a win over Jacksonville State on Wednesday. Alabama then came away victorious, 2-1, in a three-game weekend series with Stetson last Friday through Sunday.
- . Owen Diodati recorded his third grand slam of the season, this one in walkoff fashion as the sophomore's roundtripper led Alabama to an 11-8 win over South Alabama last Tuesday night at Sewell-Thomas Stadium.
- The Crimson Tide and Jaguars traded runs all night with South carrying an 8-6 lead into the bottom of the ninth. Down to a final chance, Alabama used two hits and a pair of errors to score one and load them up for Diodati, with the sophomore sending a ball deep into the student section for the grand slam and walkoff win.
- Alabama used another solid start from Connor Shamblin to earn a 7-2 win over Jacksonville State last Wednesday evening in Tuscaloosa to complete the 2021 home-and-home sweep of the Gamecocks.
- Shamblin was reliable once again, posting a career-long 6.0 innings of work and allowing just one run on three hits to pick up his second win of the season. He did not issue a walk while striking out six to match his career-high total before handing the ball over to his bullpen.
- The Tide's comeback effort came up short last Friday evening as UA fell to Stetson, 4-2, in Tuscaloosa.
- · Alabama was no-hit through eight innings and trailed 4-0 heading to the bottom of the ninth. Drew Williamson began that final frame with a single to left. He came home in the next at-bat when Zane Denton sent a home run deep over the visitor's bullpen in right-center to cut the lead in half. A single from Diodati and a two-out double from Andrew **Pinckney** brought the go-ahead run to the plate but a 6-3 groundout ended the Tide's comeback.
- Crimson Tide starter Tyler Ras was handed the hard-luck loss in the series opener as his defense failed him, committing a season-high four errors on the night. The four miscues played a part in his four runs allowed - only one of which was earned – across his 5.0-plus innings of work.
- Alabama walked it off in extras on Saturday against Stetson, downing the Hatters, 4-3, in 12 innings. The two teams were knotted up at three apiece through regulation. The Crimson Tide got runners on in the 10th and 11th but were unable to capitalize on the opportunities until the 12th.
- William Hamiter began the 12th with a leadoff single. Sam Praytor followed with a walk to put two on with no outs, creating a sacrifice bunt situation for Williamson. The Tide cleanup hitter dropped down a perfect sac bunt that was fielded by the Stetson pitcher, but an errant throw sent the ball into right field and allowed Hamiter to come all the way in for the game-winning run.
- UA starter **Dylan Smith** was stellar, tossing a career-long 8.0 innings in the start. The junior allowed three runs on six hits and a walk with a career-high tying 10 Ks. He retired the final 10 batters faced before *Chase Lee* took over.
- The Tide closer picked up his fourth win of the year with a season-long 4.0 innings of scoreless, hitless baseball that included four strikeouts. Lee picked up right where Smith left off, retiring the first six batters he faced to help UA post a stretch of 16 straight retired from the sixth through the 10th inning to push it to extras for the eventual Alabama win.
- · A seven-run third inning proved to be more than enough for the win as Alabama downed Stetson, 9-4, on Sunday afternoon for the series-clinching win.
- The Hatters got out front for a third straight game, crossing a run in the top of the first, but that would be the last time Stetson held a lead on Sunday. The Crimson Tide answered with a seven-run third inning to put the game out of reach. Stetson battled for two in the fourth and one in the seventh, but a two-run eighth by UA ensured the win.
- Eight of the Tide's nine starters recorded a hit on the day with five of those eight posting multi-hit efforts. Hamiter and Pinckney led the charge with three-hit efforts. Hamiter went 3-for-4, including a two-RBI double, and added one walk while Pinckney finished 3-for-4 with an RBI, one run and a stolen base. Pinckney's stolen base was one of the Tide's season-high six on the afternoon.
- Antoine Jean claimed his second win of the season. The sophomore worked 6.0 innings, allowing three runs (one earned) on four hits and two walks with a career-high tying six strikeouts.
- Alabama returned 20 letterwinners while losing 12 from the 2020 squad. The 2021 Crimson Tide welcomed back six positional starters and 10 total pitchers while hosting 14 redshirts or newcomers.

#### TIED FOR SECOND NATIONALLY IN WINS

- Alabama baseball owns a 14-3 record heading to the weekend in Fayetteville.
- The Crimson Tide's 14 wins are tied with Mississippi State, Southern Illinois and Texas Tech for the second-most wins by a Division I program so far this season.
- · Alabama joins the Bulldogs and Red Raiders with an .824 winning percentage, which is tied for sixth-best in the nation among teams with at least 15 games played. Only the Salukis (14-1, .933); Vanderbilt and East Carolina (13-2, .867); and LSU and Tennessee (15-3, .833) have a better winning percentage to date.
- UA owns a 30-4 (.882) mark across its last 34 games dating back to the start of the 2020 pandemic-shortened season.

#### ALABAMA vs. NO. 1

- Alabama has faced off with college baseball's top-ranked team on 37 occasions prior to Friday's opener with No. 1 Arkansas. The Tide holds a 17-20 (.459) record in those matchups.
- Despite the 17-20 record, the Crimson Tide is 7-3 in three-game weekend series against the top-ranked team. Alabama has also taken part in two-game series and single games against the nation's No. 1 team in the NCAA postseason.
- The Crimson Tide's last meeting with the nation's No. 1 team came when UA traveled to Nashville to take on Vanderbilt from May 16-18, 2013. The Commodores opened with a 7-6 win before the Tide evened things up with a 5-4 victory in game two. Vandy came out on top in the finale, 14-11, to claim the series win.
- Alabama has never faced Arkansas when the Razorbacks are ranked No. 1.

#### **SEC PLAY - A FIRST TIME FOR MANY ON UA**

- Alabama enters Southeastern Conference play with very limited experience against league opponents.
- The Crimson Tide has eight total pitchers and only three active position players that have seen time in an SEC matchup.
- On the pitching side, the 2021 roster features just one SEC win which came from Hunter Ruth while at Florida. Ruth came out with the win against the Crimson Tide on March 31, 2019.
- Positionally, Alabama is without one of its most experienced players in T.J. Reeves, who suffered an injury that will keep him off the field to begin conference play. Additionally, veteran catcher Sam Praytor has not seen SEC action since his freshman season in 2018 due to a season-ending injury in 2019 and the cancelation of league play a season ago.
- A young roster, the 2021 Tide group is made up of 10 true freshmen and eight COVID freshmen. In addition to the 18, Davis Heller, Will Patota and Jackson Tate (JUCO) along with Landon Green (injury) have never played in an SEC game.

PLAYER	GAMES/GAMES STARTED	INNINGS PITCHED
Brock Guffey	26/0	34.1
Chase Lee	13/0	19.1
Hunter Ruth*	6/0	13.1
Tyler Ras	5/3	8.1
Connor Shamblin	5/0	6.1
William Freeman	4/3	6.1
Dylan Smith	5/0	5.2
Jacob McNairy	2/0	1.2
TOTALS	66/6	95.1

<sup>\* -</sup> Totals came while at the University of Florida

PLAYER	GAMES/GAMES STARTED	AT-BATS
Drew Williamson	30/30	105
Sam Praytor	28/27	90
Johnny Hawk	12/6	21
T.J. Reeves^	29/26	92
TOTALS	70/63	216

<sup>\* -</sup> Not included in totals (injured)

#### FREE PASSES - THE EASY WAY AND THE HARD WAY

- The Crimson Tide offense has been patient at the plate this season, drawing 88 walks in 17 contests. In addition, Tide batters have been hit by a pitch on 25 occasions.
- Alabama's 88 walks are seventh in the SEC and rank 16th nationally. The trio of Owen Diodati, Jim Jarvis and Peyton Wilson pace the UA hitters with 12 each to tie for 16th in the conference.
- The 25 hit-by-pitch is tops on the SEC charts while ranking 18th in Division I. Diodati leads the Tide in that category as well, being beaned five times so far to tie for fourth in the conference.

#### HIT PARADE

- Alabama's bats have accumulated 165 hits through 17 games this season. That total includes seven games with double-digit hits and a season-high total of 20 at the College of Charleston on March 7.
- The Crimson Tide's 165 hits rank as the 12th-most nationally and are sixth-best in the SEC.
- Alabama's hit totals have trended upward as of late with UA recording 10-plus hits in six of the last nine games after recording just one game with double-digit hits across the first eight contests.
- Zane Denton and William Hamiter lead the Crimson Tide in hits with 24 apiece, a number that is tied for 26th nationally and ranks seventh in the conference. The duo is followed by Peyton Wilson, who has 21 to rank 13th in the SEC.

#### IT'S BOMB TIME

- Alabama's offense has shown early power during the 2021 season, producing two-or-more home runs in seven of 17 games and at least one home run in 11 games overall. That power surge has pushed UA's home run total to 21 heading into the weekend with top-ranked Arkansas.
- The Crimson Tide has totaled two home runs in a game on four occasions while posting three-homer efforts in three contests. UA also hit one home run at the College of Charleston on March 7, against South Alabama on March 9 and in back-to-back games against Stetson from March 12-13. The Tide is 10-1 in games in which it has homered, including a perfect 7-0 mark in the games with two-plus homers. For contrast, UA is 4-2 in matchups without a roundtripper.
- Alabama's home run total is currently eighth in SEC and 20th nationally while UA's 1.24 home runs per game rank 10th in the league and 43rd in the country.
- The Tide bats started off the 2021 season by combining for seven home runs across Opening Weekend, the most in a season-opening series since 2007. That impressive start paired with two bombs at Jacksonville State saw the Tide record multiple homers across the first four games. The stretch marked the first time a Crimson Tide offense has posted two-plus homers in four straight games since 2013.
- Alabama's early-season power surge comes one year removed from Tide hitters producing at least one home run in 13 of 17 games with multiple homers in five of those contests. The Crimson Tide's home run total in 2020 finished ninth nationally and third in the Southeastern Conference.
- Heading into SEC play last season, Alabama was averaging 1.29 home runs per game. That total was 14th nationally and fifth in the SEC. It put the Tide on-pace for 73 homers by season's end. That total would have been the most by any UA roster in the BBCOR era and would have been close to eclipsing the program's top-10 ranks for homers in a season.

#### HOW BIG IS THE JOE?

320' to left field 360' to the alleys 390' to center field 320' to right field

### **SEWELL-THOMAS SELLOUT TRACKER**

(NO) DATE	ATTENDANCE	OPPONENT
1. February 19, 2016*	5,867	Maryland
2. February 20, 2016	6,449	Maryland
3. March 25, 2016	5,867	Tennessee
4. April 15, 2016	5,950	Ole Miss
5. April 16, 2016	6,385	Ole Miss
6. April 17, 2016	6,354	Ole Miss
7. April 30, 2016	6,644	Mississippi State (DH)
8. May 7, 2016	6,324	Auburn
9. May 8, 2016	5,991	Auburn
10. March 3, 2017	5,867	ULM
11. April 29, 2017	4,918	LSU
12. April 20, 2018*	5,593	Auburn
13. April 21, 2018	6,051	Auburn (DH)
14. May 5, 2018	4,631	Mississippi State
15. May 6, 2018	4,637	Mississippi State
16. February 20, 2021^	1,764	McNeese
17. February 21, 2021 <sup>^</sup>	1,764	McNeese
18. February 27, 2021^	1,764	Wright State (DH)
19. March 9, 2021 <sup>^</sup>	1,764	South Alabama
20. March 10, 2021 <sup>^</sup>	1,764	Jacksonville State
21. March 12, 2021 <sup>^</sup>	1,764	Stetson
21. March 13, 2021 <sup>^</sup>	1,764	Stetson
22. March 14, 2021 <sup>^</sup>	1,764	Stetson

<sup>\* -</sup> postgame fireworks show | ^ - limited capacity due to social distancing

#### PRESEASON & WATCH LIST HONORS

#### Owen Diodati

Third Team All-American (NCBWA) Second Team All-SEC - Outfielder

#### Sam Praytor

Third Team All-American (Collegiate Baseball News)

#### Connor Prielipp

Golden Spikes Award Preseason Watch List
First Team All-American (Collegiate Baseball News)
First Team All-American (D1Baseball.com)

First Team All-American (NCBWA)

First Team All-American (Perfect Game USA)

First Team All-SEC - Starting Pitcher

#### 2021 HOME RUN TRACKER

PLAYER (NO.)	INN	COUNT	RBI	LOC	OPP. (DATE)
Praytor (1)	3rd	0-0	2	LF	McNeese (2/19)
Wilson (1)	5th	3-2	1	LF	McNeese (2/19)
Diodati (1)	8th	2-0	2	CF	McNeese (2/20)
Denton (1)	9th	1-2	1	RF	McNeese (2/20)
Williamson (1)	4th	1-1	1	RF	McNeese (2/21)
Denton (2)	5th	0-0	2	LF	McNeese (2/21)
Diodati (2)	6th	3-1	4	LF	McNeese (2/21)
Wilson (2)	1st	3-2	1	LF	at JSU (2/23)
Praytor (2)	5th	1-2	2	LF	at JSU (2/23)
Wilson (3)	1st	1-0	1	CF	Wright St. (2/26)
Denton (3)	4th	3-1	1	LF	Wright St. (2/26)
Reeves (1)	4th	1-1	1	LF	Wright St. (2/26)
Wilson (4)	1st	1-0	1	LF	Troy (3/3)
Praytor (3)	3rd	3-2	2	LCF	Troy (3/3)
Denton (4)	3rd	2-2	1	LF	Troy (3/3)
Wilson (5)	3rd	0-1	1	LF	at Charleston (3/5)
Rose (1)	7th	1-1	1	LF	at Charleston (3/5)
Diodati (3)	3rd	3-1	4	RCF	at Charleston (3/7)
Diodati (4)	9th	0-1	4	RF	USA (3/9)
Denton (5)	9th	0-0	2	RCF	Stetson (3/12)
Denton (6)	2nd	0-2	1	LF	Stetson (3/13)

#### **BY INNING**

181
2nd
3rd 5
4th
5th
6th1
7th
8th1
9th
Extras

#### **BY COUNT**

0-0
0-1
0-2
1-0
1-1
1-2 2
2-0
2-1
2-2
3-0 0
3-1
3-7 3
0

#### **BY RBI**

1
26
30
4

#### **DIO'S GRAND SLAMS**

- Sophomore Owen Diodati has recorded three grand slams through 17 games this season.
- Diodati's grand slam total ties for the second-most in a single season in program history since grand slams were recorded at UA (since 1983). He has already matched Doug Duke (1986), Roberto Vaz (1997) and Beau Hearod (2003), who all totaled three over a full season. Duke's squad played in 63 games while Vaz and the 1997 team made it to the College World Series, playing in 70 total contests. Hearod and the 2003 group took part in 62 games.
- Mike Pitisci's six grand slams is the NCAA and Alabama single-season mark, which he accomplished in 1984. The six grand slams also serve as the Crimson Tide's all-time career mark.
- Diodati's three grand slams are the most by any Crimson Tide player in the BBCOR era (since 2011) for a single season or a career. Only Austen Smith has recorded multiple grand slams in the same season with two in 2011, while Smith (2011), Kenny Roberts (2012-13), Casey Hughston (2014-15), Chandler Avant (2017-18) and Hunter Alexander (2017-18) have posted two for their careers during the new era of bats.
- Two of Diodati's grand slams came in back-to-back contests, first at College of Charleston on March 7 followed by a second in the Tide's next game against South Alabama on March 9. Diodati is the only player in program history to record a grand slam in back-to-back games.
- Entering this weekend's series in Fayetteville, Diodati is 3-for-3 with the bases loaded all three opportunities have finished with a grand slam.

#### START ME UP

- The Crimson Tide has been able to lean on its starting pitchers early this season, helping UA to a 14-3 mark.
- Alabama has had six different pitchers make a start through 17 games. That group has combined for 89.1 innings, or 5.1 innings per start, and owns a lowly 1.61 ERA (16 ER).
- The six starters have given up just 58 total hits (3.4 hits per game) and limited opposing batters to a .183 average.
- Alabama's starting group has also struck out 94 compared to just 19 walks and holds an impressive 0.86 WHIP.
- The group of six is made up of William Freeman, Antoine Jean, Connor Prielipp, Tyler Ras, Connor Shamblin and Dylan Smith. Together, the six starters have combined for a 7-2 record and two shutouts.

#### PRIELIPP'S EARNS MULTIPLE PRESEASON ALL-AMERICA HONORS

- Alabama sophomore pitcher Connor Prielipp picked up multiple preseason All-America honors heading into his second season with the Crimson Tide. He was tabbed as a preseason first team All-American by Collegiate Baseball News, the NCBWA, Perfect Game USA and D1Baseball.com.
- The honors come one-year removed from an impressive first season of collegiate baseball. Prielipp finished the pandemic-shortened 2020 campaign at a perfect 3-0 across four starts and 21.0 IP. He recorded 35 strikeouts compared to six walks and led the SEC with a 0.52 WHIP. Prielipp allowed the fewest hits (five) and earned runs (zero) in the league and gave up just 2.14 hits per nine innings to lead the conference and rank third nationally.
- · His freshman efforts earned him First Team All-America honors from CBN along with Freshman All-America recognition while being named as one of CBN's 'National Freshman Players of the Year'. Prielipp was also selected as Perfect Game's 'Impact Freshman of the Year' and named D1Baseball's 'Top Freshman Pitcher'.

#### **GOLDEN SPIKES AWARD PRESEASON WATCH LIST - CONNOR PRIELIPP**

- · Connor Prielipp was selected to the Gold Spikes Award Preseason Watch List, USA Baseball announced on Thursday, Feb. 18. Prielipp was one of 55 student-athletes featured on the preseason list.
- He became the sixth UA player named to the award's preseason watch list, the first since Mikey White back in 2015.

#### PRAYTOR PICKS UP PRESEASON ALL-AMERICA ACCOLADES

- Alabama catcher Sam Praytor was selected as a preseason third team All-American by Collegiate Baseball News. He joined Connor Prielipp on CBN's preseason All-America list.
- Praytor made a name for himself as a freshman in 2018 but saw his sophomore season cut short after only six games. He returned for the 2020 campaign and got off to a hot start before the season was canceled just 17 games in.
- The Tide backstop saw time in 16 games a season ago, leading UA in home runs (six) while ranking third in average at .350 (21-60). He added 18 RBI and 14 runs while walking seven times. Praytor's red-hot start saw him set new singleseason career-highs in home runs and RBI in just those 16 games.

#### DIODATI NAMED PRESEASON ALL-AMERICAN BY NCBWA

- Crimson Tide outfielder Owen Diodati was selected as an NCBWA Preseason Third Team All-American, the writers announced on Wednesday, Feb. 17. Diodati joined Connor Prielipp on the preseason list.
- Diodati batted .309 as a freshman with nine extra-base hits, including three doubles, a triple and five home runs.
- He added 22 RBI and maintained a .673 slugging percentage to lead all SEC freshmen hitters.
- The Canadian tied for third in RBI and seventh in home runs across all league hitters in 2020 and finished as the Crimson Tide's leader in RBI while ranking second in roundtrippers.

#### PRIELIPP, DIODATI SELECTED TO PRESEASON ALL-SEC LISTS

- Rising sophomores Connor Prielipp and Owen Diodati were selected to the 2021 Preseason All-SEC Baseball teams, as voted on by the conference head coaches.
- Prielipp was selected as a first-teamer at starting pitcher while Diodati was tabbed as a second-teamer in the outfield.
- Tabbed as a preseason All-American by three separate outlets, Prielipp joined Kumar Rocker (Vanderbilt) in the league's two starting pitcher slots.
- Diodati built a name for himself a season ago despite a shortened 2020 schedule. He wrapped up his freshman campaign with 22 RBI and a .673 slugging percentage to lead all SEC freshmen hitters while adding five home runs and 13 walks to tie for the league lead among first-year players. The Tide outfielder tied for third in RBI and seventh in home runs across all league hitters while finishing as Alabama's overall leader in RBI and ranking second in home runs.
- In addition to the all-conference honors, the Crimson Tide was selected to finish 12th overall in the SEC.

### ALABAMA HEAD COACH BRAD BOHANNON



#### PREVIOUS COACHING EXPERIENCE

Wake Forest Assistant Coach (2001-02)
Kentucky Wildcats Assistant Coach (2004-05)
Asst. Coach/Recruiting Coord. (2005-15)

Auburn Tigers Assistant Coach (2016-17)

### YEAR-BY-YEAR RECORD UNIVERSITY OF ALABAMA (87-59, .596)

Year	Overall	Conf.	Notes
2018	27-29	8-22	First-Year Head Coach
2019	30-26	7-23	
2020	16-1	N/A	
2021	14-3	0-0	

TOTAL: 87-59 (.596) || 15-45 (.250) SEC

#### BOHANNON'S TOP-RANKED RECRUITING CLASSES

Since 2008, all but one of Bohannon's recruiting classes have been ranked in the top-25 by Perfect Game USA.

2008 - #4 (at Kentucky) 2009 - #6 (at Kentucky) 2010 - #16 (at Kentucky) 2011 - #25 (at Kentucky) 2012 - #11 (at Kentucky) 2013 - #25 (at Kentucky) 2014 - #16 (at Kentucky) 2015 - #9 (at Auburn) 2016 - #9 (at Auburn) 2017 - #6 (for Auburn) 2018 - #23 (at Alabama) 2019 - #13 (at Alabama) • Brad Bohannon was hired as Alabama's 32nd head baseball coach on June 1, 2017, and formally introduced at The University of Alabama on Monday, June 5.

- Known for his recruiting prowess, Bohannon has started to stock the Crimson Tide with top recruits and welcomed a second consecutive top-10 class to campus in the Fall of 2019. The crop of Crimson Tide players (now sophomores) were rated as a top-19 or better class by all major recruiting outlets, peaking as the nation's No. 7 class (Collegiate Baseball News).
- Since 2008, all but one of Bohannon's recruiting classes have been ranked in the top-25 by Perfect Game USA among other outlets. His first recruiting class at Alabama, the Crimson Tide's current juniors, was ranked No. 23 by Perfect Game USA, No. 15 by Baseball America and as high as No. 10 by Collegiate Baseball News. Last season's group, the 2019 class, earned a No. 19 rating by D1Baseball.com and PG USA while also being tabbed as the No. 15 class by BA and No. 7 group from CBN.
- UA's 2019 class, highlighted by Owen Diodati, Antoine Jean and Connor Prielipp, all made significant contributions to the 2020 team going 16-1 before a global pandemic ended the season early. The trio helped Alabama enter SEC play ranked for the first time since 2010 and finish the year at No. 18 by CBN along with a No. 21 ranking in both the NCBWA and the USA Today Coaches polls.
- The 2018 class played a key role in helping Alabama finish 30-26 overall in 2019. The Crimson Tide's record was highlighted by a 23-3 mark in non-conference pairings and included a 13-1 record in midweek matchups along with a 14-3 record against schools from the state of Alabama. The 23 wins against non-conference opponents were the most by a Crimson Tide team since 2010 and the .885 winning percentage was UA's highest since 2002 when the team finished at 24-2 (.923) during the regular season.
- Bohannon immediately made his mark on the Alabama program in 2018. His first season saw the Crimson Tide get off to a perfect 9-0 start, with Bohannon matching Wallace Wade (1924) for the second-best start to an Alabama head coaching career.
- Under his direction in 2018, Alabama improved its win total by eight from the previous season, including three more victories in SEC play, to finish 27-29 overall and 8-22 in SEC action. The 27 wins were highlighted by six victories over top-25 teams, including a series win over then-No. 7 Kentucky.
- Bohannon came to Tuscaloosa with 14 years of Southeastern Conference coaching experience after having served as an assistant at Kentucky
  from 2004-15 and Auburn from 2016-17. He played a pivotal role in turnivoxxifdszdgfdth Kentucky and Auburn within three years on the job. The
  Wildcats became the first team in SEC history to go from worst to first in only one season, winning 44 games and the program's first SEC title in
  2006, while the Tigers won 12 more games in 2017 than in 2016 and advanced to the NCAA Tournament.
- While at Kentucky, Bohannon served under two SEC Coach of the Year winners in John Cohen and Gary Henderson. Along with winning the school's only league title, Bohannon was a part of a trio of record-breaking win seasons, capped off by the 2012 team that won 45 games to set the UK program mark.
- A combined 69 Wildcat student-athletes were chosen in the Major League Baseball Draft or signed as a free agent during Bohannon's tenure as recruiting coordinator. He was responsible for signing 13 Kentucky Wildcat student-athletes that went on to play in the Major Leagues, including 2014 Golden Spikes Award winner A.J. Reed.
- Prior to his time at UK, Bohannon worked for two seasons as Wake Forest where the Demon Deacons advanced to the NCAA Tournament twice and captured the ACC title in 2001.
- Bohannon earned an undergraduate degree from Berry College in 1998 and then graduated with a master's from Wake Forest in 2002. He began his collegiate career playing at Vanderbilt and Georgia Tech before ending up at Berry.
- A native of Rome, Ga., Bohannon is married to the former Kim Traylor.

### BOHANNON VS. OPPONENTS (HEAD COACHING CAREER)

DECORD

ODDONENT

OPPONENT	RECORD
Alabama A&M	2-0
Alabama State	2-0
Alcorn State	1-0
ARKANSAS	1-5
AUBURN	2-6
Ball State	2-1
<b>COLLEGE OF CHARLESTON</b>	2-1
Florida	0-3
Georgia	1-5
Harvard	3-0
JACKSONVILLE STATE	5-1
KENTUCKY	2-1
Lipscomb	2-1
LSU	2-4
Maine	1-0
McNEESE STATE	3-0
Middle Tennessee	3-0
OLE MISS	2-4
MISSISSIPPI STATE	1-5
MISSOURI	2-1
New Mexico State	2-1
Northeastern	3-0
NORTH ALABAMA	2-0
Northern Kentucky	3-0
Oklahoma	1-2
Presbyterian	2-1
•	

OPPONENT	RECORD
SAMFORD	3-1
SOUTH ALABAMA	5-0
South Carolina	2-1
South Dakota State	1-0
SOUTHERN MISS	1-0
STETSON	2-1
TENNESSEE	0-3
UT-MARTIN	1-1
TEXAS A&M	1-5
TROY	3-1
UAB	4-1
ULM	0-0
UNLV	3-0
Valparaiso	3-0
VANDERBILT	0-3
Washington State	3-0
WRIGHT STATE	3-0

**BOLD** indicates 2021 opponent

CATEGORY	RECORD
Home	65-29
Road	21-29
Neutral	1-1
Day	48-29
Night	39-30
vs. Top-25 Teams	11-34
In February	34-3
In March	34-20
In April	11-23
In May	8-13
In June	0-0

### 2021 ROSTER

PIT	CHERS						
NO.	NAME	POS.	B-T	HT.	WT.	CL.	HOMETOWN (PREVIOUS SCHOOL)
1	Connor Prielipp	LHP	L-L	6-3	205	So.	Tomah, Wis. (Tomah)
)	Tyler Ras	RHP	S-R	6-4	205	Jr.	Middletown, N.J. (Middletown North)
4	Brayden Rowe Antoine Jean	RHP LHP	R-R R-L	6-0 6-1	190 180	Fr. So.	Warrior, Ala. (Corner) Montreal, Quebec (École Édouard-Montpetit)
20	Logan Morris	RHP	R-R	6-2	200	Fr.	Madison, Ala. (James Clemens)
23	Dylan Ray	RHP/INF	S-R	6-3	225	Fr.	New Market, Ala. (Bob Jones)
25	Dylan Smith	RHP	R-R	6-2	180	Jr.	Stafford, Texas (Stafford)
26	Grayson Hitt	LHP	R-L	6-3	195	Fr.	Germantown, Tenn. (Houston)
27	Chase Lee	RHP	R-R	6-0	170	Jr.	McCalla, Ala. (McAdory)
28	Eli Giles	RHP	R-R	5-10	180	Fr.	Mobile, Ala. (Faith Academy)
29	Connor Shamblin	RHP	R-R	6-1	195	Jr.	Lakeland, Tenn. (Briarcrest Christian)
30	William Freeman	RHP	R-R	6-1	225	R-Sr.	Semmes, Ala. (Jones County J.C./Faith Academy)
34	Jacob McNairy	RHP	R-R	6-2	200	Jr.	Athens, Ala. (Athens)
35 37	Jake Eddington Hunter Ruth	RHP RHP	R-R R-R	6-2 6-2	195 195	Fr. R-Jr.	Doniphan, Mo. (Doniphan) Gainesville, Fla. (Palm Beach State C.C./Florida/Buchhol.
40	Brock Guffey	LHP	S-L	6-1	180	Sr.	Hoover, Ala. (Hoover)
18	Landon Green	RHP	R-R	6-1	200	R-So.	Helena, Ala. (Helena)
CA	TCHERS						
VO.	NAME	POS.	B-T	HT.	WT.	CL.	HOMETOWN (PREVIOUS SCHOOL)
2	Johnny Hawk	C C	R-R	5-9	190	R-Sr.	McClelland, Iowa (Iowa Western C.C./Creighton Prep)
9	Sam Praytor	Č	R-R	5-10	200	R-Jr.	Helena, Ala. (Helena)
24	Grant Knipp	С	R-R	6-2	210	Fr.	Louisville, Ky. (Louisville Male)
NF	FIELDERS						
NO.	NAME	POS.	B-T	HT.	WT.	CL.	HOMETOWN (PREVIOUS SCHOOL)
7	Caden Rose	INF/OF	R-R	5-10	175	Fr.	Madison, Ala. (Bob Jones)
3	Peyton Wilson	UTL	S-R	5-9	180	So.	Hoover, Ala. (Hoover)
0	Jim Jarvis	INF	L-R	5-10	185	So.	San Diego, Calif. (Clairemont)
13	Bryce Eblin	INF	L-R	5-11	175	Fr.	Greenwood, Ind. (Center Grove)
8	Drew Williamson	INF	L-R	6-4	230	Jr.	Brewton, Ala. (T.R. Miller)
31 12	Will Portera Davis Heller	INF INF/RHP	S-R R-R	5-10 6-8	190 240	Fr. So.	Memphis, Tenn. (Memphis University School) Gilbert, Ariz. (South Mountain C.C./Mesquite)
14	Zane Denton	INF	S-R	6-0	200	So.	Brentwood, Tenn. (Ravenwood)
วบ	TFIELDERS						
١٥.	NAME	POS.	B-T	HT.	WT.	CL.	HOMETOWN (PREVIOUS SCHOOL)
VO.	Jackson Tate	OF	R-R	6-0	210	Sr.	Montgomery, Ala. (Lawson State C.C./Park Crossing)
1	William Hamiter	OF/INF	L-R	5-11	190	So.	Tuscaloosa, Ala. (Northridge)
6	Owen Diodati	OF	L-R	6-3	210	So.	Niagara Falls, Ontario (A.N. Myer)
21	Andrew Pinckney	OF	R-R	6-3	205	R-Fr.	Peachtree City, Ga. (McIntosh)
22	T.J. Reeves	OF	R-R	5-10	205	Jr.	Birmingham, Ala. (Hueytown)
2	Will Patota	OF	L-R	6-3	235	Jr.	Suwanee, Ga. (Southern Union C.C./Pinecrest Academy
20	AOUEO AND O	TA FF					
υU	ACHES AND S	TAFF					
3	Brad Bohannon						Head Coach/Fourth Ye
15	Jason Jackson						Assistant Coach/Pitching Coach/Fourth Ye
3	Jerry Zulli						Assistant Coach/Hitting Coach/Fourth Ye
50	Chandler Avant						Student Assistant Coach/First Ye
33	Kyle Cameron						Student Assistant Coach/First Ye
	Jack Hoehl						Director of Baseball Operations/Fourth Ye

Brett Price

Sean Stryker

NU	IMERICAL
1	Jackson Tate, OF
3	Jerry Zulli, ASSISTANT COACH
	Connor Prielipp, LHP
	Tyler Ras. RHP
	Brad Bohannon, HEAD COACH
	Caden Rose. INF/OF
	Peyton Wilson, UTL
	Brayden Rowe, RHP
	Jim Jarvis, INF
11	
	Johnny Hawk, C
	Bryce Eblin, INF
	Antoine Jean, LHP
	Jason Jackson, ASSISTANT COACH
16	Owen Diodati, OF
18	Drew Williamson, INF
	Sam Praytor, C
	Logan Morris, RHP
	Andrew Pinckney, OF
	T.J. Reeves, OF
	Dylan Ray, RHP/INF
	Grant Knipp, C
25	Dylan Smith, RHP
26	Grayson Hitt, LHP
	Chase Lee, RHP
	Eli Giles, RHP
29	Connor Shamblin, RHP
30	William Freeman, RHP
31	Will Portera, INF
32	Will Patota, OF
33	Kyle Cameron, STUDENT COACH
	Jacob McNairy, RHP
35	Jake Eddington, RHP
	Hunter Ruth, RHP
	Brock Guffey, LHP
	Davis Heller, INF/RHP
	Zane Denton, INF
	Landon Green, RHP
	. Chandler Avant, STUDENT COACH
JU	. Chandler Availt, STUDENT COACH
PRONUN	CIATION GUIDE
Owen DIODATI	DEE-oh-dot-EE
	JHAWN
	JHAWN
	puh-TOE-tuh
Andrew PINCKNEY	PINK-knee
Connor PRIELIPP	PRE-lip
	ROSS

### STATE/COUNTRY BREAKDOWN

A-vant

Z00-lee

HAIL

Chandler AVANT ..

Jack HOEHL .

Jerry ZULLI

Alabama 1	6
Tennessee	4
Georgia	2
Arizona	1
California	1
Florida	1
Indiana	
lowa	1
Kentucky	1
Missouri	1
New Jersey	1
Texas	1
Wisconsin	
Canada	2

Amanda Branson Nutrition/Third Year Brett McCracken Data Analyst/Second Year Jenny Sanders Academics/Eighth Year Junior Walden Equipment/13th Year Chris Besanceney Baseball Administrator Team Physician Cody Bauer, Trace Beasley, Connor Farrell, Drew Guffey, Ethan Haines, Peyton Mohler, Austin Randolph, Josh Voss Student Managers

> #ROLLTIDE PAGE 7

Strength & Conditioning/Third Year

Athletic Trainer/Fourth Year

#### GAME-BY-GAME CAREER STAT AND

#### #4 CONNOR PRIELIPP, LHP - SO.

- · Made the season-opening start but has missed time since due to a medical condition
- · Has not allowed a run during his Crimson Tide career, working 26.0 scoreless innings across his first two seasons of collegiate baseball
- Tossed 5.0 scoreless frames against McNeese, allowing four hits while striking out eight
- Picked up Golden Spikes Award Preseason Watch List recognition from USA Baseball
- Selected as a Preseason First Team All-American by Collegiate Baseball News, D1Baseball.com, the NCBWA and Perfect Game USA entering his sophomore season
- Named to the All-SEC First Team as a starting pitcher
- Listed as the No. 4 pitcher on Baseball America's College Top 150 list for 2021
- Earned First Team All-America honors from CBN following the 2020 pandemic-shortened season
- Tabbed to CBN's Freshman All-America roster and named one of the outlet's four National Freshman of the Year honorees
- Selected as PG USA's "Impact Freshman of the Year" in 2020
- Named D1Baseball.com's "Top Freshman Pitcher" at season's end

2021 SEASON TOT	ALS										
OPPONENT	ERA	W-L-S	G/GS	IP	Н	R	ER	BB	S0	HR	NP
(2/19) McNeese	0.00	1-0-0	1/1	5.0	4	0	0	0	8	0	74
TOTALS	0.00	1-0-0	1/1	5.0	4	0	0	0	8	0	
2020 SEASON TOT	ALS										
OPPONENT	ERA	W-L-S	G/GS	IP	Н	R	ER	BB	S0	HR	NP
(2/14) Northeastern	0.00	1-0-0	1/1	4.0	1	0	0	4	7	0	68
(2/21) at UNLV-1	0.00	1-0-0	1/1	5.0	0	0	0	1	8	0	64
(2/28) Harvard	0.00	1-0-0	1/1	6.0	2	0	0	1	9	0	78
(3/6) Lipscomb	0.00	0-0-0	1/1	6.0	2	0	0	0	11	0	75
TOTALS	0.00	3-0-0	4/4	21.0	5	0	0	6	35	0	
CAREER TOTALS											
YEAR	ERA	W-L	APP/GS	SV	IP	Н	R	ER	BB	S0	B/AVG
2020	0.00	3-0	4/4	0	21.0	5	0	0	6	35	.077
2021	0.00	1-0	1/1	0	5.0	4	0	0	0	8	.211
TOTALS	0.00	4-0	5/5	0	26.0	9	0	0	6	43	.107
SEC CAREER TOTA	ILS										
YEAR	ERA	W-L	APP/GS	SV	IP	Н	R	ER	BB	S0	B/AVG
2020											
2021											
TOTALS											

#### #5 TYLER RAS, RHP - JR.

- Stepped into the Friday starter role in the absence of Connor Prielipp and has excelled
- Suffered the hard-luck loss in his start against Stetson on March 12, lasting 5.0 innings and allowing four runs (one earned) on three hits and a walk with three punchouts
- Got the Friday nod against College of Charleston on March 5, picking up another win thanks to 6.0 innings of shutout baseball that included six strikeouts and three hits with no walks
- Made the Feb. 26 start against Wright State, tossing a career-long 6.0 innings and allowing only one run on one hit with two walks and five strikeouts
- Entered for 3.0 innings of relief against McNeese on Feb. 19

<i>2021 SEASON TOT.</i> OPPONENT	ERA	W-L-S	G/GS	IP	н	R	ER	BB	SO	HR	NP
(2/19) McNeese	18.00	0-0-0	1/0	3.0	7	6	6	2	2	0	67
(2/26) Wright State	7.00	1-0-0	1/1	6.0	1	1	1	2	5	1	71
(3/5) at Charleston	4.20	1-0-0	1/1	6.0	3	Ó	Ó	0	6	Ó	77
(3/12) Stetson	3.60	0-1-0	1/1	5.0	3	4	1	1	3	1	71
TOTALS	3.60	2-1-0	4/3	20.0	14	11	8	5	16	2	
2020 SEASON TOT	ALS										
OPPONENT	ERA	W-L-S	G/GS	IP	н	R	ER	BB	SO	HR	NP
(2/14) Northeastern	0.00	0-0-0	1/0	3.0	1	0	0	2	2	0	47
(2/21) at UNLV-1	0.00	0-0-0	1/0	3.0	5	0	0	0	1	0	40
(2/29) Harvard	0.00	0-0-0	1/0	2.1	2	0	0	0	3	0	31
(3/3) USA	0.00	0-0-0	1/0	2.0	0	0	0	0	2	0	22
(3/6) Lipscomb	0.00	0-0-0	1/0	0.0	0	1	0	1	0	0	13
(3/10) at UAB	0.00	0-0-0	1/1	1.0	1	0	Ō	Ó	0	0	15
TOTALS	0.00	0-0-0	6/1	11.1	9	1	0	3	8	0	
2019 SEASON TOT	ALS										
OPPONENT	ERA	W-L-S	G/GS	IP	Н	R	ER	BB	S0	HR	NP
(2/16) Presbyterian-1	2.45	0-0-0	1/1	3.2	5	1	1	2	5	1	65
(2/23) Ball State	10.80	0-1-0	1/1	1.1	4	5	5	2	3	0	45
(2/27) UNA	9.53	0-0-0	1/0	0.2	2	0	0	2	1	0	35
(3/6) SDSU	5.59	0-0-0	1/1	4.0	3	0	0	1	2	0	59
(3/12) MTSU	4.26	0-0-0	1/1	3.0	3	0	0	0	1	0	40
(3/19) Maine	3.06	1-0-0	1/1	5.0	3	0	0	1	5	0	68
(3/26) vs. Auburn	2.61	0-0-0	1/1	3.0	1	0	0	0	2	0	44
(3/31) at Florida	3.22	0-1-0	1/1	1.2	3	2	2	1	0	0	41
(4/6) South Carolina	3.47	0-0-0	1/1	1.0	5	3	1	0	2	0	29
(4/12) at Miss. St.	3.33	0-0-0	1/0	1.0	1	0	0	0	0	0	12
(4/16) at UAB	3.18	0-0-0	1/1	4.0	3	1	1	0	1	0	38
(4/24) at JSU	2.97	0-0-0	1/1	2.0	1	0	0	0	1	0	20
(5/3) at Auburn	3.06	0-0-0	1/0	2.0	3	1	1	0	1	0	27
(5/8) at Troy	3.41	0-0-0	1/1	2.0	5	2	2	0	0	0	29
(5/16) at Georgia	4.14	0-1-0	1/1	2.2	5	4	4	1	1	1	54
TOTALS	4.14	1-3-0	15/12	37.0	47	19	17	10	25	2	
CAREER TOTALS											
YEAR	ERA	W-L	APP/GS	SV	IP	Н	R	ER	BB	SO	B/AVG
2019	4.14	1-3	15/12	0	37.0	47	19	17	10	25	.320
2020	0.00	0-0	6/1	0	11.1	9	1	0	3	8	.225
2021	3.60	2-1	4/3	0	20.0	14	11	8	5	16	.189
TOTALS	3.29	3-4	25/16	0	68.1	70	31	25	18	49	.268
TOTALS (as SP)	3.16	3-4	16		51.1	49	23	18	11	<i>3</i> 7	
SEC CAREER TOTA											
YEAR	ERA	W-L	APP/GS	SV	IP	Н	R	ER	BB	S0	B/AVG
2019	8.64	0-2	5/3	0	8.1	17	10	8	2	4	.447
2020											
2021											
TOTALS	8.64	0-2	5/3	0	8.1	17	10	8	2	4	.447

#### #9 BRAYDEN ROWE, RHP - FR.

- Entered against UT-Martin on Feb. 24 for his first career appearance as a member of the Crimson Tide, allowing one run while punching out one batter
- Attended Corner High School in Warrior

TOTALS (as SP)

- The No. 5 right-handed pitcher and 10th-rated prospect in Alabama by Perfect Game USA
- Ranked No. 6 at his position and the No. 16 overall player in Alabama by Prep Baseball Report
- Named to the AL.com 5A All-State Baseball 'Terrific 20' Team in 2020

2021 SEASON TO	TALS										
OPPONENT	ERA	W-L-S	G/GS	IP	Н	R	ER	BB	S0	HR	NP
(2/24) UT-Martin	27.00	0-0-0	1/0	0.1	0	1	1	2	1	0	19
TOTALS	27.00	0-0-0	1/0	0.1	0	1	1	2	1	0	
CAREER TOTALS	;										
YEAR	ERA	W-L	APP/GS	SV	IP	Н	R	ER	BB	SO	B/AVG
2021	27.00	0-0	1/0	0	0.1	0	1	1	2	1	.000
TOTALS	27.00	0-0	1/0	0	0.1	0	1	1	2	1	.000
SEC CAREER TO	TALS										
YEAR	ERA	W-L	APP/GS	SV	IP	Н	R	ER	BB	SO	B/AVG
2021											
TOTALS											

#### CHING **GAME-BY-GAME AND** CAREER STATS

#### #14 ANTOINE JEAN, LHP - SO.

- Joins Dylan Smith as a weekend starter in each of the first four weeks of the season
- . Earned the win against Stetson on March 14, working 6.0 innings and allowing three runs (one earned) on four hits and two walks with six punchouts
- Picked up his first win of the season in the start at College of Charleston on March 7 with 5.0 scoreless frames that included four strikeouts
- Made the start in game one of the doubleheader against Wright State on Feb. 27, allowing five runs (two earned) on four hits and three walks with five punchouts
- Got the Saturday start vs. McNeese on Feb. 20, tossing 3.0 scoreless frames with four strikeouts
- Earned Freshman All-America accolades from Collegiate Baseball News in 2020

2021 SEASON TO	TALS										
OPPONENT	ERA	W-L-S	G/GS	IP	Н	R	ER	BB	SO	HR	NP
(2/20) McNeese	0.00	0-0-0	1/1	3.0	1	0	0	4	4	0	69
(2/27) Wright State-	1 2.35	0-0-0	1/1	4.2	4	5	2	3	5	0	93
(3/7) at Charleston	1.42	1-0-0	1/1	5.0	3	0	0	2	4	0	68
(3/14) Stetson	1.45	1-0-0	1/1	6.0	4	3	1	2	6	1	101
TOTALS	1.45	2-0-0	4/4	18.2	12	8	3	11	19	1	
2020 SEASON TO	TALS										
OPPONENT	ERA	W-L-S	G/GS	IP	Н	R	ER	BB	SO	HR	NP
(2/16) Northeastern	4.50	1-0-0	1/1	4.0	4	3	2	1	2	0	62
(2/23) at UNLV	3.38	1-0-0	1/1	4.0	5	1	1	1	3	0	48
(3/1) Harvard	3.75	0-0-0	1/1	4.0	5	2	2	1	6	0	73
(3/8) Lipscomb	3.18	1-0-0	1/1	5.0	4	1	1	0	6	0	74
TOTALS	3.18	3-0-0	4/4	17.0	18	7	6	3	17	0	
CAREER TOTALS											
YEAR	ERA	W-L	APP/GS	SV	IP	н	R	ER	BB	SO	B/AVG
2020	3.18	3-0	4/4	0	17.0	18	7	6	3	17	.26
2021	1.45	2-0	4/4	0	18.2	12	8	3	11	19	.188
TOTALS	2.27	5-0	8/8	0	35.2	30	15	9	14	36	.22
SEC CAREER TOTA	ALS										
YEAR	ERA	W-L	APP/GS	SV	IP	Н	R	ER	BB	SO	B/AVG
2020											-
2021											-
TOTALS											_

#### #20 LOGAN MORRIS, RHP - FR.

Attended James Clemens High School in Madison

2021 CEACON TOTAL C

- The state of Alabama's No. 11 right-handed pitcher and No. 24 overall prospect according to Perfect Game USA
- Rated as the No. 18 right-hander and 51st overall prospect in Alabama by Prep Baseball Report
- Finished his junior campaign at 3-1 with a save and added 46 strikeouts in just 27.0 innings of work
- A two-sport athlete who also competed in basketball while at JCHS

ZUZI SEASUN IU	JIALO										
OPPONENT	ERA	W-L-S	G/GS	IP	Н	R	ER	BB	S0	HR	NP
(DATE) Opponent											
TOTALS											
CAREER TOTALS	;										
YEAR	ERA	W-L	APP/GS	SV	IP	Н	R	ER	BB	SO	B/AVG
2021											
TOTALS											
SEC CAREER TO	TALS										
YEAR	ERA	W-L	APP/GS	SV	IP	Н	R	ER	BB	SO	B/AVG
2021											
TOTALS											

#### #25 DYLAN SMITH, RHP - JR.

2021 SEASON TOTALS

- Been Alabama's ace as of late and leads the team in innings pitched (25.1) and strikeouts (32)
- Owns a 0.83 WHIP, good for seventh in the conference
- Ranks eighth in the SEC in strikeouts and 26th nationally
- Did not factor into the decision against Stetson on March 13 despite a strong start that saw him work 8.0 innings and allow three runs on six hits and a walk with a career-high tying 10 Ks
- Suffered the loss despite an outstanding start at the College of Charleston on March 6, tossing 7.0 innings of one-run baseball with 10 strikeouts and no walks allowed
- Was electric in his start against Wright State in game two of the Feb. 27 doubleheader, striking out a career-high seven across 5.2 scoreless frames
- Made the Sunday start against McNeese on Feb. 21 to begin his junior season, working 4.2 innings and allowing two runs on five hits and a walk with a career-high five strikeouts

OPPONENT	ERA	W-L-S	G/GS	IP	н	R	ER	ВВ	SO	HR	NP
(2/21) McNeese	3.86	0-0-0	1/1	4.2	5	2	2	1	5	0	72
(2/27) Wright State-2	1.74	0-0-0	1/1	5.2	1	0	0	3	7	0	96
(3/6) at Charleston	1.56	0-1-0	1/1	7.0	4	1	1	0	10	1	84
(3/13) Stetson	2.13	0-0-0	1/1	8.0	6	3	3	1	10	0	101
TOTALS	2.13	0-1-0	4/4	25.1	16	6	6	5	32	1	
2020 SEASON TOTA	ALS										
OPPONENT	ERA	W-L-S	G/GS	IP	Н	R	ER	BB	SO	HR	NP
(2/14) Northeastern	0.00	0-0-0	1/0	1.0	0	0	0	0	1	0	16
(2/19) Alabama St.	0.00	1-0-0	1/0	2.0	1	0	0	1	2	0	29
(2/25) UT-Martin	6.75	0-0-0	1/1	2.1	7	4	4	1	3	1	51
(3/8) Lipscomb	5.68	0-0-0	1/0	1.0	0	0	0	1	0	0	11
TOTALS	5.68	1-0-0	4/1	6.1	8	4	4	3	6	1	
2019 SEASON TOTA	ALS										
OPPONENT	ERA	W-L-S	G/GS	IP	Н	R	ER	BB	SO	HR	NP
(2/18) Jacksonville St.	. 0.00	0-0-0	1/0	1.2	2	0	0	0	1	0	15
(2/22) Ball State	3.38	0-0-0	1/0	1.0	1	1	1	1	1	0	19
(3/6) SDSU	2.08	0-0-0	1/0	1.2	1	0	0	1	0	0	29
(3/8) NKU	1.69	0-0-0	1/0	1.0	0	0	0	0	1	0	7
(3/12) MTSU	1.23	0-0-0	1/0	2.0	1	0	0	0	0	0	25
(3/17) at Ole Miss	3.00	0-0-0	1/0	1.2	2	2	2	2	1	0	27
(3/22) Arkansas	4.50	0-0-0	1/0	1.0	3	2	2	0	2	1	20
(3/30) at Florida	6.55	0-0-0	1/0	1.0	2	3	3	2	1	1	28
(4/2) Troy	5.68	0-0-0	1/0	1.2	1	0	0	2	2	0	26
(4/9) at Samford	5.93	0-0-0	1/0	1.0	2	1	1	0	1	0	26
(4/16) at Miss. St.	6.14	0-0-0	1/0	1.0	1	1	1	1	0	1	13
(5/8) at Troy	5.74	0-0-0	1/0	1.0	0	0	0	1	1	0	13
(5/18) at Georgia	6.48	0-0-0	1/0	1.0	2	2	2	1	1	0	21
TOTALS	6.48	0-0-0	13/0	16.2	18	12	12	11	12	3	
CAREER TOTALS											
YEAR	ERA	W-L	APP/GS	SV	IP	Н	R	ER	BB	SO	B/AVG
2019	6.48	0-0	13/0	0	16.2	18	12	12	11	12	.286
2020	5.68	1-0	4/1	0	6.1	8	4	4	3	6	.308
2021	2.13	0-1	4/4	0	25.1	16	6	6	5	32	.188
TOTALS	4.10	1-1	21/5	0	48.1	42	22	22	19	50	.241
TOTALS (as SP)	3.25	0-1	5		27.2	23	10	10	6	35	
SEC CAREER TOTA	LS										
YEAR	ERA	W-L	APP/GS	SV	IP	Н	R	ER	BB	S0	B/AVG
2019	15.88	0-0	5/0	0	5.2	10	10	10	6	5	.417
2020											
2021											
TOTALS	15.88	0-0	5/0	0	5.2	10	10	10	6	5	.417

#### #26 GRAYSON HITT, LHP - FR.

- Worked 3.0 innings, allowing a hit and a walk while striking out a pair vs. Stetson on March 12
- Made his first career appearance in the Sunday matchup with McNeese on Feb. 21, picking up the win after entering for 3.0 innings of relief that included four strikeouts
- Attended Houston High School in Germantown, Tenn.
- The top-rated left-handed pitcher in Tennessee and the state's No. 13 overall prospect by PG USA
- Also tabbed the No. 50 left-hander in the nation by PG coming out of high school
- The third-ranked southpaw and No. 11 player from Tennessee according to Prep Baseball Report
- Ranked the 81st overall prospect in the 2020 MLB Draft according to ESPN.com

2021 SEASON TOTALS													
OPPONENT	ERA	W-L-S	G/GS	IP	Н	R	ER	BB	S0	HR	NP		
(2/21) McNeese	9.00	1-0-0	1/0	3.0	4	3	3	1	4	0	46		
(2/26) Wright State	13.50	0-0-0	1/0	0.1	2	3	2	0	1	0	12		
(3/5) at Charleston	10.38	0-0-0	1/0	1.0	0	0	0	0	2	0	9		
(3/12) Stetson	6.14	0-0-0	1/0	3.0	1	0	0	1	2	0	45		
TOTALS	6.14	1-0-0	4/0	7.1	7	6	5	2	9	0			
CAREER TOTALS													
YEAR	ERA	W-L	APP/GS	SV	IP	Н	R	ER	BB	SO	B/AVG		
2021	6.14	1-0	4/0	0	7.1	7	6	5	2	9	.259		
TOTALS	6.14	1-0	4/0	0	7.1	7	6	5	2	9	.259		
SEC CAREER TOTA	ALS												
YEAR	ERA	W-L	APP/GS	SV	IP	Н	R	ER	BB	SO	B/AVG		
2021													

PAGE 9

#ROLLTIDE

#### CHING GAME-BY-GAME AND CAREER STATS

#### #27 CHASE LEE, RHP - JR.

- . Tied for the Division I lead with four wins so far this season
- Appeared in six games, claiming the win in four of those outings
- . Matches McNairy for the team lead in relief appearances with six
- Leads all relievers with 17 strikeouts, a total that is third overall on the team
- Earned the win with 4.0 scoreless, hitless frames and four strikeouts against Stetson on March 13
- · Picked up his third win of the season with .2 scoreless frames that included three strikeouts against South Alabama on March 9
- Tossed the final 1.0 inning at the College of Charleston on March 7, striking out a pair
- Posted 2.0 scoreless frames with four strikeouts for the win in game one of the doubleheader against Wright State on Feb. 27
- Earned the save at Jacksonville State on Feb. 23 thanks to 2.1 scoreless innings that featured four strikeouts and four walks
- Secured the win in game two of the weekend with McNeese on Feb. 20, tossing 1.0 scoreless frame before the Tide walked it off in the ninth
- Named to the NCBWA's Stopper of the Year Watch List to start the 2021 season

	2024 CEACON TOT	ALC.										
			W I C	C/CC	ID	u	D	ED	DD	en	ЦΒ	ND
3/7  at Charleston   0.00   0-0-0   1/0   1.0   1   0   0   0   2   0   10   10   3/9  South Alabama   0.00   1-0-0   1/0   4.0   0   0   0   0   4   0   4   4   0   10   1	(-))			., -			-	-			-	
3/9  South Alabama   0.00	. , , ,			., -		_	-		-		-	
				, .			-	-	-	_	-	
TOTALS				, .			-	-	-	-	-	
### Composition of Co						-						
DPPONENT   CRA	TUTALS	0.00	4-0-1	6/0	12.0	5	U	U	4	17	U	
	2020 SEASON TOT	ALS										
	OPPONENT	ERA	W-L-S	G/GS	IP	Н	R	ER	BB	SO	HR	NP
2/29  Harvard   3.86   1-0-0   1/0   1.2   3   2   2   0   4   0   32   32   33   32   2   2   0   4   0   32   33   33   32   32   2   0   4   0   32   33   33   33   32   32   2   0   0   0   0   0   0   0   0	(2/16) Northeastern	0.00	0-0-1	1/0	2.0	0	0	0	0	4	0	27
	(2/21) at UNLV-2	0.00	0-0-1	1/0	1.0	0	0	0	0	1	0	8
3/3  USA		3.86	1-0-0			3	2	2	0	4	0	32
3/6  Lipscomb												
### TOTALS   ### T												
OPPONENT         ERA         W-L-S         G/GS         IP         H         R         ER         BB         SO         HR         NP           (2/15) Presbyterian         0.00         0-0-0         1/0         1.0         0         0         0         2         0         9           (2/27) UNA         0.00         1-0-0         1/0         1.1         0         0         0         2         0         25           (3/2) at USA-1         0.00         0-0-0         1/0         1.0         1         0         0         0         1         0         9           (3/5) UAB         0.00         0-0-0         1/0         1.0         1         0         0         0         1         0         14           (3/9) NKU         0.00         0-0-0         1/0         1.1         1         0         0         0         0         1         1         1         0         0         0         0         1         1         1         0         0         0         0         0         1         1         0         0         1         1         0         0         1         0         0         0		1.64				4	2	2	2	19	0	
OPPONENT         ERA         W-L-S         G/GS         IP         H         R         ER         BB         SO         HR         NP           (2/15) Presbyterian         0.00         0-0-0         1/0         1.0         0         0         0         2         0         9           (2/27) UNA         0.00         1-0-0         1/0         1.1         0         0         0         2         0         25           (3/2) at USA-1         0.00         0-0-0         1/0         1.0         1         0         0         0         1         0         9           (3/5) UAB         0.00         0-0-0         1/0         1.0         1         0         0         0         1         0         14           (3/9) NKU         0.00         0-0-0         1/0         1.1         1         0         0         0         0         1         1         1         0         0         0         0         1         1         1         0         0         0         0         0         1         1         0         0         1         1         0         0         1         0         0         0	0040 054 004 555	410										
22/15  Presbyterian   0.00			W : C	0/00	ID.	,.		FD	p.p.		ш	p.m.
12/23  Ball State				-,								
(2/27) UNA				, .		-						
3/2   at USA-1   0.00   0-0-0   1/0   1.0   1   0   0   0   1   0   9     3/5   UAB   0.00   0-0-0   1/0   1.0   1   0   0   0   1   0   14     3/9   NKU   0.00   0-0-0   1/0   1.1   1   0   0   0   1   0   11     3/16   at Ole Miss   0.00   0-0-0   1/0   2.1   2   1   0   0   0   0   0   37     3/24   Arkansas   3.38   0-0-0   1/0   1.0   3   4   4   0   3   0   22     3/26   vs. Auburn   3.86   0-0-0   1/0   1.0   2   1   1   0   0   1   1   0   12     3/29   at Florida   3.29   0-0-0   1/0   2.0   1   0   0   1   1   0   35     4/21   Troy   2.93   0-0-0   1/0   2.0   1   0   0   1   1   0   35     4/21   Troy   2.93   0-0-0   1/0   2.1   2   1   1   1   2   0   20     4/6   South Carolina   3.06   0-0-0   1/0   2.1   2   1   1   1   2   0   29     4/36   South Carolina   3.06   0-0-0   1/0   2.1   2   1   1   1   2   0   29     4/36   South Carolina   3.06   0-0-0   1/0   2.1   2   1   1   1   2   0   2   2     4/39   Vanderbilt   2.91   0-0-0   1/0   1.0   2   2   0   0   0   0   0   0   7     4/39   Vanderbilt   2.91   0-0-0   1/0   0.2   2   0   0   0   0   0   0   7     4/26   LSU   2.55   0-0-0   1/0   1.2   1   0   0   0   0   2   2   0   28     5/36   Auburn   2.42   0-0-0   1/0   1.1   3   0   0   1   0   0   1     5/30   Texas A&M   2.83   0-0-0   1/0   0.1   1   0   0   0   0   0   0   3     5/36   Totals   2.67   1-0-0   22/0   30.1   28   10   9   5   24   0   0   0      CAREER TOTALS    YEAR   ERA   W-L   APP/GS   SV   IP   H   R   ER   BB   SO   B/AVG   SO   SO   SO   SO   SO   SO   SO   S				, .		-	-	-	-	-	-	
13/5  UAB								-	-			
13/9  NKU								-				
								-				
3/24  Arkansas   3.38								-	-			
13/26  vs. Auburn   3.86												
3/29   at Florida   3.29									-			
(4/2) Troy						_			-		-	
(4/6) South Carolina   3.06   0-0-0   1/0   2.1   2   1   1   1   2   0   29     (4/14) at Miss. St.   3.15   0-0-0   1/0   2.1   2   1   1   1   0   2   0   33     (4/16) at UAB   3.00   0-0-0   1/0   1.0   2   0   0   0   0   0   7     (4/19) Vanderbilt   2.91   0-0-0   1/0   0.2   2   0   0   0   1   1   0   16     (4/21) Vanderbilt   2.74   0-0-0   1/0   1.1   0   0   0   0   0   1   0   15     (4/26) LSU   2.55   0-0-0   1/0   1.2   1   0   0   0   2   0   2   0     (5/4) at Auburn   2.42   0-0-0   1/0   1.1   3   0   0   1   1   0   21     (5/5) at Auburn   2.86   0-0-0   1/0   2.1   3   2   2   0   0   0   0   35     (5/10) Texas A&M   2.83   0-0-0   1/0   0.1   1   0   0   0   0   0   0   0     (5/12) Texas A&M   2.83   0-0-0   1/0   0.1   1   0   0   0   0   0   0     (5/16) at Georgia   2.67   0-0-0   1/0   0.2   0   0   0   0   0   0   0     TOTALS   2.67   1-0-0   22/0   30.1   28   10   9   5   24   0      **CAREER TOTALS**  YEAR   ERA   W-L   APP/GS   SV   IP   H   R   ER   BB   SO   B/AVG   2020   0.00   4-0   6/0   1   12.0   5   0   0   4   17   1.35    TOTALS   1.86   6-0   33/0   3   53.1   37   12   11   11   60   .195    **SEC CAREER TOTALS**  YEAR   ERA   W-L   APP/GS   SV   IP   H   R   ER   BB   SO   B/AVG   2019   3.72   0-0   13/0   0   19.1   21   9   8   5   13   2.66   2020   3.72   0-0   3.70   0   19.1   21   9   8   5   13   2.66   2020   3.72   0-0   3.70   0   3.72   0-0   3.70   0   3.71   2   1   9   8   5   13   2.66   2020   3.72   0-0   3.70   0   3.70   0   3.71   2   1   9   8   5   13   2.66   2020   3.72   0-0   3.70   0   3.70   0   3.71   2   3   9   7   7   7   7   7   7   7   7   7				, .			-	-			-	
(4/14) at Miss. St.   3.15				, .				-	-		-	
(4/16) at UAB	(4/6) South Carolina	3.06	0-0-0	1/0	2.1		1				-	29
(4/19) Vanderbilt   2.91	(4/14) at Miss. St.	3.15	0-0-0	1/0	2.1		1		0		-	33
(4/21) Vanderbilt	(4/16) at UAB	3.00	0-0-0	1/0	1.0		0	0	0	-	0	7
(4/26) LSU         2.55         0-0-0         1/0         1.2         1         0         0         0         2         0         28           (5/4) at Auburn         2.42         0-0-0         1/0         1.1         3         0         0         1         1         0         22         0         0         35           (5/10) Texas A&M         2.83         0-0-0         1/0         0.1         1         0         0         1         0         0         1         0         0         11         0         0         1         0         0         11         0         0         1         0         0         1         0         0         1         0         0         0         0         0         11         1         0	(4/19) Vanderbilt	2.91	0-0-0	1/0	0.2	2	0	-	1	1	0	16
10   10   10   10   10   10   10   10					1.1	-		-	-			
15/5  at Auburn	(4/26) LSU	2.55	0-0-0	1/0	1.2	1	0	0	0	2	0	28
	(5/4) at Auburn	2.42	0-0-0	1/0	1.1	3	0	0	1	1	0	21
10   10   10   10   10   10   10   10	(5/5) at Auburn	2.86	0-0-0	1/0	2.1	3	2	2	0	0	0	35
Totals   2.67   0-0-0   1/0   0.2   0   0   0   0   0   0   0   0   0	(5/10) Texas A&M	2.83	0-0-0	1/0	0.1	1	0	0	1	0	0	11
TOTALS 2.67 1-0-0 22/0 30.1 28 10 9 5 24 0  CAREER TOTALS  YEAR ERA W-L APP/GS SV IP H R ER BB SO B/AVG 2019 2.67 1-0-0 22/0 0 30.1 28 10 9 5 24 24 241 2020 1.64 1-0 5/0 2 11.0 4 2 2 2 2 19 .108 2021 0.00 4-0 6/0 1 12.0 5 0 0 4 17 .135  TOTALS 1.86 6-0 33/0 3 53.1 37 12 11 11 60 .195  SEC CAREER TOTALS  YEAR ERA W-L APP/GS SV IP H R ER BB SO B/AVG 2019 3.72 0-0 13/0 0 19.1 21 9 8 5 13 2.666 2020	(5/12) Texas A&M	2.73	0-0-0	1/0	1.0	1	0	0	0	0	0	16
CAREER TOTALS  YEAR  ERA  W-L  APP/GS  SV  IP  H  R  ER  BB  SO  B/AVG  2019  2.67  1-0  22/0  0  30.1  28  10  9  5  24  .241  .2020  1.64  1-0  5/0  2  11.0  4  2  2  2  19  .108  2021  0.00  4-0  6/0  1  12.0  5  0  4  1  11  11  60  .195  SEC CAREER TOTALS  YEAR  ERA  W-L  APP/GS  SV  IP  H  R  ER  BB  SO  B/AVG  19  .108  .108  .109  .108  .109  .108  .109  .108  .109  .108  .109  .												9
YEAR         ERA         W-L         APP/GS         SV         IP         H         R         ER         BB         SO         BAVG           2019         2,67         1-0         22/0         0         30.1         28         10         9         5         24         241         24         22         2         19         .108         2021         0.00         4-0         6/0         1         12.0         5         0         0         4         17         .135         10         18         17         .135         10         18         17         .135         10         18         17         .135         10         18         17         .135         10         18         17         .135         .135         10         18         17         .135	TOTALS	2.67	1-0-0	22/0	30.1	28	10	9	5	24	0	
YEAR         ERA         W-L         APP/GS         SV         IP         H         R         ER         BB         SO         BAVG           2019         2,67         1-0         22/0         0         30.1         28         10         9         5         24         241         24         22         2         19         .108         2021         0.00         4-0         6/0         1         12.0         5         0         0         4         17         .135         10         18         17         .135         10         18         17         .135         10         18         17         .135         10         18         17         .135         10         18         17         .135         .135         10         18         17         .135	CAREER TOTALS											
2019		ERA	W-L	APP/GS	SV	IP	Н	R	ER	BB	SO	B/AVG
2020         1.64         1-0         5/0         2         11.0         4         2         2         2         19         .108           2021         0.00         4-0         6/0         1         12.0         5         0         0         4         17         .135           TOTALS         1.86         6-0         33/0         3         53.1         37         12         11         11         60         .195           SEC CAREER TOTALS           YEAR         ERA         W-L         APP/GS         SV         IP         H         R         ER         BB         SO         B/AVG           2019         3.72         0-0         13/0         0         19.1         21         9         8         5         13         .266           2020		2.67	1-0	22/0	0	30.1	28	10	9	5	24	.241
2021         0.00         4-0         6/0         1         12.0         5         0         0         4         17         .135           TOTALS         1.86         6-0         33/0         3         53.1         37         12         11         11         60         .195           SEC CAREER TOTALS           YEAR         ERA         W-L         APP/GS         SV         IP         H         R         ER         BB         SO         B/AVG           2019         3.72         0-0         13/0         0         19.1         21         9         8         5         13         .266           2020 <td>2020</td> <td>1.64</td> <td>1-0</td> <td>5/0</td> <td>2</td> <td>11.0</td> <td>4</td> <td>2</td> <td>2</td> <td>2</td> <td>19</td> <td>.108</td>	2020	1.64	1-0	5/0	2	11.0	4	2	2	2	19	.108
TOTALS 1.86 6-0 33/0 3 53.1 37 12 11 11 60 .195  SEC CAREER TOTALS  YEAR ERA W-L APP/GS SV IP H R ER BB SO B/AVG 2019 3.72 0-0 13/0 0 19.1 21 9 8 5 13 .266 2020												
YEAR         ERA         W-L         APP/GS         SV         IP         H         R         ER         BB         SO         BAVG           2019         3.72         0-0         13/0         0         19.1         21         9         8         5         13         266           2020												
YEAR         ERA         W-L         APP/GS         SV         IP         H         R         ER         BB         SO         BAVG           2019         3.72         0-0         13/0         0         19.1         21         9         8         5         13         266           2020	SEC CADEED TOTA	110										
2019         3.72         0-0         13/0         0         19.1         21         9         8         5         13         .266           2020			W-I	ΔPP/CS	SV.	ĮD	н	R	FR	RR	sn	R/AVC
2020												
2021												.200
												.266

#### #28 ELI GILES, RHP - FR.

- Worked 1.0 scoreless frame against Stetson on March 12, striking out a pair
- Entered for 1.0 inning of relief at the College of Charleston on March 7
- Made his first collegiate appearance on Feb. 24 against UT-Martin, suffering the loss after allowing five runs (four earned) across 2.1 innings of work
- Attended Faith Academy in Mobile
- The No. 5 right-handed pitcher and No. 13 overall prospect in Alabama by Prep Baseball Report
- Ranked No. 13 at his position and the No. 28 overall player in the state by Perfect Game USA
- Helped the Rams to the Class 5A state title in 2018, earning Class 5A Series Most Valuable Player
- Sported a lowly 0.53 ERA as a sophomore, setting the Faith Academy's all-time single-season mark for ERA (minimum 50.0 innings)

2021 SEASON TO	TALS										
OPPONENT	ERA	W-L-S	G/GS	IP	Н	R	ER	BB	S0	HR	NP
(2/24) UT-Martin	15.43	0-1-0	1/0	2.1	4	5	4	1	3	2	37
(3/7) at Charleston	18.90	0-0-0	1/0	1.0	3	3	3	1	1	0	17
(3/12) Stetson	14.54	0-0-0	1/0	1.0	1	0	0	1	2	0	18
TOTALS	14.54	0-1-0	3/0	4.1	8	8	7	3	6	2	
CAREER TOTALS											
YEAR	ERA	W-L	APP/GS	SV	IP	Н	R	ER	BB	SO	B/AVG
2021	14.54	0-1	3/0	0	4.1	8	8	7	3	6	.381
TOTALS	14.54	0-1	3/0	0	4.1	8	8	7	3	6	.381
SEC CAREER TOT	ALS										
YEAR	ERA	W-L	APP/GS	SV	IP	Н	R	ER	BB	S0	B/AVG
2021											
TOTALS											

#### #29 CONNOR SHAMBLIN, RHP - JR.

- Totaled 15.1 innings across his three starts and has yet to walk a batter
- Notched a win for the second straight week, tossing a career-long 6.0 innings of one-run baseball with six punchouts against Jacksonville State on March 10
- Picked up his first win of the season thanks to 5.1 innings of one-run baseball, allowing four hits and striking out six without issuing a walk on the way to a win against Troy on March 3
- Got the midweek start against UT-Martin on Feb. 24, tossing 4.0 scoreless frames and allowing only two hits while striking out three

<i>2021 SEASON TOT</i> OPPONENT	ERA	W-L-S	G/GS	IP	н	R	ER	BB	SO	HR	NP
(2/24) UT-Martin	0.00	0-0-0	1/1	4.0	2	0	0	0	3	0	57
(3/3) Troy	0.96	1-0-0	1/1	5.1	4	1	1	0	6	1	69
(3/10) Jacksonville St		1-0-0	1/1	6.0	3	1	1	0	6	0	97
TOTALS	1.17	2-0-0	3/3	15.1	9	2	2	0	15	1	
2020 SEASON TOT	2115										
OPPONENT	ERA	W-L-S	G/GS	IP	Н	R	ER	ВВ	SO	HR	NP
(2/15) Northeastern		1-0-0	1/1	5.0	3	0	0	1	5	0	57
(2/21) at UNLV-2	2.70	0-0-0	1/1	5.0	7	4	3	1	4	0	83
(2/29) Harvard	3.60	0-0-0	1/1	5.0	6	3	3	1	5	1	78
(3/7) Lipscomb	4.05	0-1-0	1/1	5.0	6	3	3	4	6	'n	87
TOTALS	4.05	1-1-0	4/4	20.0	22	10	9	7	20	1	
							-	-		-	
2019 SEASON TOT						_					
OPPONENT	ERA	W-L-S	G/GS	IP	Н	R	ER	BB	SO	HR	NP
(2/16) Presbyterian-2		1-0-0	1/1	4.0	5	3	2	1	5	0	60
(2/24) Ball State	2.00	1-0-0	1/1	5.0	0	0	0	1	5	0	67
(3/2) at USA-1	2.79	0-0-0	1/1	0.2	1	1	1	3	0	0	28
(3/6) SDSU	2.53	0-0-0	1/0	1.0	2	1	0	1	0	0	16
(3/17) at Ole Miss	2.13	0-0-0	1/0	2.0	0	0	0	3	1	0	35
(3/22) Arkansas	1.98	0-0-0	1/0	1.0	0	0	0	1	1	0	18
(3/30) at Florida	3.07	0-0-0	1/0	1.0	3	2	2	0	0	0	18
(4/2) Troy	4.86	0-1-0	1/1	2.0	1	4	4	3	3	1	38
(4/9) at Samford	4.34	0-0-0	1/0	2.0	1	0	0	1	4	0	30
(4/16) at UAB	4.12	0-0-0	1/0	1.0	0	0	0	0	3	0	14
(4/20) Vanderbilt	5.66	0-0-0	1/0	1.0	4	4	4	0	1	2	25
(4/24) at JSU	5.82	0-0-0	1/0	1.0	2	2	1	0	0	0	18
(5/8) at Troy	5.82	0-0-0	1/0	0.0	0	0	0	2	0	0	10
(5/17) at Georgia	6.26	0-0-0	1/0	1.1	1	2	2	1	3	1	33
TOTALS	6.26	2-1-0	14/4	23.0	20	19	16	17	26	4	
CAREER TOTALS											
YEAR	ERA	W-L	APP/GS	SV	IP	н	R	ER	BB	SO	B/AV6
2019	6.26	2-1	14/4	0	23.0	20	19	16	17	26	.22
2020	4.05	1-1	4/4	0	20.0	22	10	9	7	20	.293
2021	1.17	2-0	3/3	0	15.1	9	2	2	0	15	.167
TOTALS	4.17	5-2	21/11	0	58.1	51	31	27	24	61	.235
TOTALS (as SP)	3.45	4-2	11		47.0	38	20	18	15	48	
SEC CAREER TOTA	ı, ç										
YEAR	ERA	W-L	APP/GS	SV	IP	н	R	ER	ВВ	SO	B/AV0
2019	11.37	0-0	5/0	0	6.1	8	<b>n</b> 8	8 8	5 5	<b>ა</b> ს ნ	.29
2020		U-U 	3/U 		0.1						.230
2020											-

PAGE 10

TOTALS

11.37

### PITCHING GAME-BY-GAME AND CAREER STATS

#### #30 WILLIAM FREEMAN, RHP - R-SR.

- The Crimson Tide's midweek starter through the first month of the season
- Did not factor into the decision in his March 9 start against South Alabama, working 4.0 innings and allowing two runs on six hits with one punchout
- Gave up just one hit and struck out a pair across 3.2 frames on the way to the save against Troy
  on March 3.
- Got the start at Jacksonville State on Feb. 23, tossing 4.0 innings and allowing one run on four hits with five punchouts

OPPONENT	ERA	W-L-S	G/GS	IP	н	R	ER	BB	SO	HR	NP
2/23) at JSU	2.25	0-0-0	1/1	4.0	4	1	1	0	5	0	85
3/3) Troy	1.17	0-0-0	1/0	3.2	1	Ö	Ö	0	2	0	36
(3/9) South Alabama		0-0-0	1/1	4.0	6	2	2	0	1	1	49
TOTALS	2.31	0-0-1	3/2	11.2	11	3	3	0	8	1	
2020 SEASON TOT	ALS										
OPPONENT	ERA	W-L-S	G/GS	IP	н	R	ER	BB	SO	HR	NP
(2/19) Alabama St.	3.00	0-0-0	1/1	3.0	3	1	1	0	5	0	43
(2/26) MTSU	7.71	0-0-0	1/1	1.2	3	3	3	4	1	0	45
(3/7) Lipscomb	4.15	0-0-0	1/0	4.0	2	Ō	Ō	0	7	0	56
TOTALS	4.15	0-0-0	3/2	8.2	8	4	4	4	13	0	
2019 SEASON TOTA	ALS										
OPPONENT	ERA	W-L-S	G/GS	IP	Н	R	ER	BB	SO	HR	NP
(2/15) Presbyterian	0.00	0-0-0	1/0	3.0	2	0	0	1	0	0	36
(2/18) Jacksonville St	. 2.25	0-0-0	1/1	1.0	2	1	1	0	0	0	10
(2/26) UNA	1.12	1-0-0	1/1	4.0	1	0	0	0	4	0	51
(3/2) at USA-2	1.74	0-0-0	1/0	2.1	2	1	1	1	2	0	41
(3/6) SDSU	1.54	0-0-0	1/0	1.1	0	0	0	0	2	0	15
(3/10) NKU	1.56	1-0-0	1/1	5.2	6	1	1	1	4	0	64
(3/17) at Ole Miss	3.20	0-1-0	1/1	2.1	3	4	4	1	0	0	36
(3/24) Arkansas	3.74	0-1-0	1/1	2.0	3	2	2	1	1	1	28
(4/2) Troy	4.09	0-0-0	1/0	0.1	3	3	1	1	1	0	17
(4/24) at JSU	4.30	0-0-0	1/0	1.0	1	1	1	0	1	0	11
(5/5) at Auburn	4.94	0-0-0	1/0	0.2	2	2	2	0	0	1	10
(5/10) Texas A&M	5.40	0-0-0	1/1	1.1	3	2	2	2	0	0	30
TOTALS	5.40	2-2-0	12/6	25.0	28	17	15	8	15	2	
CAREER TOTALS (a	at Alaba										
YEAR	ERA	W-L	APP/GS	SV	IP	Н	R	ER	BB	SO	B/AVG
2019	5.40	2-2	12/6	0	25.0	28	17	15	8	15	.286
2020	4.15	0-0	3/2	0	8.2	8	4	4	4	13	.235
2021	2.31	0-0	3/2	1	11.2	11	3	3	0	8	.239
TOTALS	4.37	2-2	18/10	1	45.1	47	24	22	12	36	.264
TOTALS (as SP)	5.28	2-2	10		29.0	34	17	17	9	21	
SEC CAREER TOTA	LS (at A	labama)									
YEAR	ERA	W-L	APP/GS	SV	IP	Н	R	ER	BB	S0	B/AVG
2019	14.21	0-2	4/3	0	6.1	11	10	10	4	1	.379
2020											
2021											
TOTALS	14.21	0-2	4/3	0	6.1	11	10	10	4	1	.379

TOTALS (as SP) 12.71

#### #34 JACOB McNAIRY, RHP - JR.

- Paces the UA bullpen with 15.0 relief innings so far
- Tied with Lee for the team lead in relief appearances at six
- Ranks second in strikeouts among the relievers with 13 to his name
- Allowed one run on three hits with two strikeouts against Stetson on March 14
- Combined for the shutout of the College of Charleston on March 5, contributing 2.0 innings
- Tossed a career-long 4.1 innings, allowing two runs (none earned) on four hits and a walk with four strikeouts in game one of the doubleheader against Wright State on Feb. 27
- · Worked 3.0 frames against McNeese on Feb. 20, striking out four and walking one

2021 SEASON TOT											
OPPONENT	ERA	W-L-S	G/GS	IP	Н	R	ER	BB	SO	HR	NP
(2/20) McNeese	9.00	0-0-0	1/0	3.0	3	3	3	1	4	0	57
(2/24) UT-Martin	7.36	0-0-0	1/0	0.2	0	0	0	0	0	0	8
(2/27) Wright State-1		0-0-0	1/0	4.1	4	2	0	1	4	0	65
(3/5) at Charleston	2.70	0-0-0	1/0	2.0	3	0	0	0	0	0	31
(3/9) South Alabama	4.15	0-0-0	1/0	3.0	4	3	3	0	3	1	40
(3/14) Stetson	4.20	0-0-0	1/0	2.0	3	1	1	0	2	0	35
TOTALS	4.20	0-0-0	6/0	15.0	17	9	7	2	13	1	
2020 SEASON TOT	ALS										
OPPONENT	ERA	W-L-S	G/GS	IP	Н	R	ER	BB	SO	HR	NP
(2/16) Northeastern	0.00	0-0-0	1/0	3.0	1	0	0	0	4	0	31
(2/23) at UNLV	0.00	0-0-0	1/0	4.0	2	0	0	0	0	0	57
(3/1) Harvard	1.00	0-0-0	1/0	2.0	3	1	1	0	2	0	29
TOTALS	1.00	0-0-0	3/0	9.0	6	1	1	0	6	0	
2019 SEASON TOT	ALS										
OPPONENT	ERA	W-L-S	G/GS	IP	Н	R	ER	BB	SO	HR	NP
(2/16) Presbyterian-1	4.50	0-0-0	1/0	2.0	3	1	1	2	0	0	30
(2/23) Ball State	10.12	0-0-0	1/0	0.2	3	2	2	0	0	0	13
(2/27) UNA	5.79	0-0-1	1/0	2.0	1	0	0	0	1	0	19
(3/2) at USA-1	6.35	0-0-0	1/0	1.0	2	1	1	1	1	0	22
(3/6) SDSU	9.95	0-0-0	1/0	0.2	3	3	3	0	0	0	18
(4/9) at Samford	7.56	0-0-0	1/0	2.0	1	0	0	0	1	0	28
(4/14) at Miss. St.	9.00	0-0-0	1/0	0.2	2	2	2	2	0	0	21
(5/8) at Troy	7.36	0-0-0	1/0	2.0	2	0	0	n	2	0	25
(5/14) Samford	6.75	0-0-0	1/0	1.0	0	0	0	0	0	0	11
(5/16) at Georgia	6.23	0-0-0	1/0	1.0	2	0	0	0	0	0	17
TOTALS	6.23	0-0-1	10/0	13.0	19	9	9	5	5	0	
CAREER TOTALS											
YEAR	ERA	W-L	APP/GS	SV	IP	н	R	ER	BB	SO	B/AVG
2019	6.23	0-0	10/0	1	13.0	19	9	9	5	5	.339
2020	1.00	0-0	3/0	0	9.0	6	1	1	0	6	.200
2021	4.20	0-0	6/0	0	15.0	17	9	7	2	13	.274
TOTALS	4.14	0-0	19/0	1	37.0	42	19	17	7	24	.284
SEC CAREER TOTA	LS										
YEAR	ERA	W-L	APP/GS	SV	IP	н	R	ER	BB	SO	B/AVG
2019	10.80	0-0	2/0	0	1.2	4	2	2	2	0	.444
2020							-				
2020											

#### #35 JAKE EDDINGTON, RHP - FR.

- Allowed one run on two hits and a walk with four strikeouts across 2.0 innings against Jacksonville State on March 10
- Tossed 1.0 frame at the College of Charleston on March 7
- Made his first career appearance against UT-Martin on Feb. 24, working 1.2 innings and allowing three runs while adding two strikeouts
- Attended Doniphan High School in Doniphan, Mo.
- The top-ranked player in the state of Missouri according to Perfect Game USA
- · Rated as the No. 86 right-handed pitcher nationally by PG
- Tabbed the No. 4 right-hander in Missouri and the 13th overall prospect in the state by Prep Baseball Report
- Selected to the MLB Prospect Developmental Pipeline League for the summer following his junior year at DHS, joining current teammate Dylan Ray
- Two-sport athlete who also competed in basketball, earning all-conference honors

2021 SEASON TO	TALS										
OPPONENT	ERA	W-L-S	G/GS	IP	Н	R	ER	BB	S0	HR	NP
(2/24) UT-Martin	16.20	0-0-0	1/0	1.2	3	3	3	2	2	0	37
(3/7) at Charleston	10.12	0-0-0	1/0	1.0	0	0	0	0	0	0	8
(3/10) Jacksonville S	St. 7.71	0-0-0	1/0	2.0	2	1	1	1	4	1	34
TOTALS	7.71	0-0-0	3/0	4.2	5	4	4	3	6	0	
CAREER TOTALS											
YEAR	ERA	W-L	APP/GS	SV	IP	Н	R	ER	BB	SO	B/AVG
2021	7.71	0-0	3/0	0	4.2	5	4	4	3	6	.263
TOTALS	7.71	0-0	3/0	0	4.2	5	4	4	3	6	.263
SEC CAREER TOT	ALS										
YEAR	ERA	W-L	APP/GS	SV	IP	Н	R	ER	BB	S0	B/AVG
2021											
TOTALS											

### GAME-BY-GAME

#### #37 HUNTER RUTH, RHP - R-JR.

- Made his Alabama debut against Jacksonville State on March 10, tossing 1.0 scoreless frame with a strikeout
- Spent the pandemic-shortened season at Palm Beach State Community College in 2020
- · Began his collegiate career at the University of Florida for two seasons
- Named to the SEC Spring Academic Honor Roll in 2019
- Had his redshirt freshman season cut short when he was sidelined due to injury on April 18
- Combined for 26.0 innings across 12 appearances prior to the injury
- Made his collegiate debut against Long Beach State on Feb. 17, tossing a pair of scoreless innings
- Selected to the 2017-18 SEC First-Year Academic Honor Roll
- Redshirted in his first season in Gainesville following an offseason surgery
- Attended Buchholz High School in Gainesville, Fla.
- Ranked as the No. 55 player and the 10th-rated recruit from Florida by Perfect Game USA
- Named a 2017 Under Armour All-American at the conclusion of his prep career

2021 SEASON	TOTALS										
OPPONENT	ERA	W-L-S	G/GS	IP	Н	R	ER	BB	S0	HR	NP
(3/10) Jacksonv	ille St. 0.00	0-0-0	1/0	1.0	0	0	0	0	1	0	14
TOTALS	0.00	0-0-0	1/0	1.0	0	0	0	0	1	0	
CAREER TOTA	ALS (at Alaba	ma)									
YEAR	ERA	W-L	APP/GS	SV	IP	Н	R	ER	BB	SO	B/AVG
2021	0.00	0-0	1/0	0	1.0	0	0	0	0	1	.000
TOTALS	0.00	0-0	1/0	0	1.0	0	0	0	0	1	.000
SEC CAREER	TOTALS (at A	labama)									
YEAR	ERA	W-L	APP/GS	SV	IP	Н	R	ER	BB	SO	B/AVG
2021											
TOTALS											

#### #40 BROCK GUFFEY, LHP - SR.

- A left-handed specialist out of the Crimson Tide bullpen
- Tied for second in relief appearances with five so far
- Allowed three runs on two hits and a pair of walks across 0.1 IP vs. South Alabama on March 9
- Picked up his first save since 2018 with 1.1 innings of work that included a pair of punchouts against McNeese on Feb. 21

2021 SEASON TOTA											
OPPONENT	ERA	W-L-S	G/GS	IP.	H	R	ER	BB	SO.	HR	NP
(2/19) McNeese	0.00	0-0-0	1/0	1.0	1 1	0 0	0	0	2	0	16
(2/21) McNeese (2/26) Wright State	0.00	0-0-1 0-0-0	1/0 1/0	1.1 2.2	3	0	0	2	5	0	22 67
(3/7) at Charleston	0.00	0-0-0	1/0	1.0	1	0	0	1	2	0	23
(3/9) South Alabama		0-0-0	1/0	0.1	2	3	3	2	0	0	20
TOTALS	4.26	0-0-1	5/0	6.1	8	3	3	5	11	0	
2020 SEASON TOTA	4LS										
OPPONENT	ERA	W-L-S	G/GS	IP	Н	R	ER	BB	SO	HR	NP
(2/15) Northeastern	0.00	0-0-0	1/0	1.0	0	0	0	0	0	0	6
(2/21) at UNLV-2	0.00	1-0-0	1/0	1.0	0	0	0	0	1	0	10
(2/25) UT-Martin	2.25	0-0-0	1/0	2.0	3	1	1	0	0	1	22
(3/1) Harvard	1.29	1-0-0	1/0	3.0	0	0	0	0	7	0	34
(3/6) Lipscomb	1.04	1-0-0	1/0	1.2	1 4	0	0	1	5	0	35
TOTALS	1.04	3-0-0	5/0	8.2	4	1	1	'	13	1	
2019 SEASON TOTA OPPONENT	4 <i>LS</i> Era	wie	C/CS	IP	н	R	ER	ВВ	SO	HR	NP
(2/18) Jacksonville St.		<b>W-L-S</b> 0-0-0	<b>G/GS</b> 1/0	2.0	п 2	n 1	ER 1	0	<b>30</b>	<b>пк</b> 0	32
(2/26) UNA	3.00	0-0-0	1/0	1.0	1	0	0	0	2	0	14
(3/16) at Ole Miss	2.45	0-0-0	1/0	0.2	0	0	0	1	0	0	9
(3/19) Maine	1.93	0-0-0	1/0	1.0	1	0	0	Ö	3	0	15
(3/23) Arkansas	1.23	0-0-0	1/0	2.2	2	0	0	0	2	0	42
(3/26) vs. Auburn	1.17	0-0-0	1/0	0.1	1	1	0	1	0	0	14
(3/31) at Florida	0.96	0-0-0	1/0	1.2	0	0	0	0	0	0	11
(4/6) South Carolina	0.93	0-0-0	1/0	0.1	0	0	0	0	0	0	5
(4/14) at Miss. St.	2.53	0-0-0	1/0	1.0	3	2	2	0	1	1	22
(4/19) Vanderbilt	2.19	0-0-0	1/0	1.2	1	0	0	0	3	0	21
(4/21) Vanderbilt	2.03	0-0-0	1/0	1.0	1	0	0	0	1	0	23
(4/26) LSU	2.45	0-0-0	1/0	1.1	2	1	1	0	3	0	20
(4/28) LSU	2.04	0-0-0	1/0	3.0	1	0	0	0	2	0	31
(5/4) at Auburn	2.00	0-0-0	1/0	0.1	0	0	0	0	0	0	5
(5/5) at Auburn	2.21	0-1-0	1/0	2.1	3	1	1	0	0	0	36
(5/10) Texas A&M	2.01	0-0-0	1/0	2.0 1.2	0 2	0 1	0 1	0 1	2	0	24
(5/12) Texas A&M (5/16) at Georgia	2.25	0-0-0 0-0-0	1/0 1/0	0.1	1	0	0	0	1	0	28 5
(5/18) at Georgia	2.22	0-0-0	1/0	0.1	2	2	2	1	0	1	16
TOTALS	2.92	0-1-0	19/0	24.2	23	9	8	4	21	2	
2018 SEASON TOTA	41S										
OPPONENT	ERA	W-L-S	G/GS	IP	Н	R	ER	BB	SO	HR	NP
(2/18) Valparaiso	0.00	0-0-1	1/0	1.2	0	0	0	0	3	0	23
(2/24) Wash. State	0.00	1-0-0	1/0	2.1	1	0	0	1	3	0	32
(3/3) at Oklahoma	2.70	0-0-0	1/0	2.2	4	2	2	1	2	1	57
(3/9) N.M. State-2	2.45	0-0-0	1/0	0.2	1	0	0	0	1	0	16
(3/13) Alabama A&M		0-0-0	1/0	1.0	0 1	0 0	0	0	1 0	0	14 15
(3/17) Georgia (3/20) at UAB	1.93 2.53	0-0-0 0-0-0	1/0 1/0	1.0 1.1	3	1	1	0	0	0	27
(3/20) at OAB (3/27) vs. Auburn	2.25	0-0-0	1/0	1.1	0	0	0	0	1	0	16
(3/30) Kentucky	2.23	0-0-0	1/0	1.1	0	0	0	0	0	0	19
(4/1) Kentucky	2.51	0-1-0	1/0	1.0	1	2	1	0	1	1	25
(4/7) at Missouri-2	2.45	0-0-0	1/0	0.1	0	0	0	0	1	0	3
(4/13) at Texas A&M		0-0-0	1/0	1.1	1	1	0	1	1	0	41
(4/17) Samford	2.65	0-0-0	1/0	1.0	2	2	1	0	1	0	18
(4/21) Auburn-2	2.41	0-0-0	1/0	1.2	2	0	0	2	1	0	42
(4/24) Troy	2.18	0-0-0	1/0	2.0	1	0	0	1	2	0	37
(4/28) at Arkansas	3.74	0-1-0	1/0	1.0	2	4	4	3	1	0	36
(5/5) Miss. State	3.75	0-0-0	1/0	2.1	4	1	1	0	1	1	31
(5/8) Jacksonville St.		0-0-0	1/0	1.2	2	2	2	1	3	0	36
(5/12) at LSU	4.05	0-0-0	1/0	1.0	1	0	0	0	0	0	18
(5/17) Ole Miss	3.77	0-0-0	1/0	2.0	1	0	0	0	1	0	24
(5/19) Ole Miss TOTALS	3.64 <b>3.64</b>	0-0-0 <b>1-2-1</b>	1/0 <b>21/0</b>	1.0 <b>29.2</b>	1 <b>28</b>	0 <b>15</b>	12	10	0 <b>24</b>	<b>3</b>	15
	0.0.		2.70							•	
CAREER TOTALS YEAR	ERA	W-L	APP/GS	sv	IP	Н	R	ER	ВВ	SO	B/AVG
	3.64	1-2	21/0	3 <b>v</b>	29.2	28	<b>n</b> 15	12	10	24	.246
2018		0-1	19/0	0	24.2	23	9	8	4	21	.242
2018 2019	2.92				8.2	4	1	1	1	13	.138
2019	2.92 1.04		5/0	U							
2019 2020	2.92 1.04 4.26	3-0 0-0	5/0 5/0	0 1	6.1	8	3	3	5	11	.296
	1.04	3-0					3 <b>28</b>				
2019 2020 2021	1.04 4.26 <b>3.12</b>	3-0 0-0	5/0	1	6.1	8		3	5	11	.296
2019 2020 2021 <b>TOTALS</b>	1.04 4.26 <b>3.12</b>	3-0 0-0	5/0	1	6.1	8		3	5	11	.296
2019 2020 2021 <b>TOTALS</b> <i>SEC CAREER TOTA</i> YEAR 2018	1.04 4.26 3.12 LS ERA 3.86	3-0 0-0 <b>4-3</b> <b>W-L</b> 0-2	5/0 <b>50/0</b> <b>APP/GS</b> 11/0	2 SV 0	6.1 <b>69.1</b> <b>IP</b> 14.0	8 <b>63</b> <b>H</b> 14	28 R 8	3 24 ER 6	5 20 BB 6	11 <b>69</b> <b>SO</b> 7	.296 .238 B/AVG .255
2019 2020 2021 TOTALS SEC CAREER TOTA YEAR 2018 2019	1.04 4.26 3.12 LS ERA 3.86 3.10	3-0 0-0 <b>4-3</b> <b>W-L</b> 0-2 0-1	5/0 <b>50/0</b> <b>APP/GS</b> 11/0 15/0	2 SV 0 0	6.1 69.1 IP 14.0 20.1	8 <b>63</b> <b>H</b> 14 18	28 R 8 7	3 24 ER 6 7	5 20 BB 6 3	11 69 \$0 7 15	.296 .238 B/AVG
2019 2020 2021 TOTALS SEC CAREER TOTA YEAR 2018	1.04 4.26 3.12 LS ERA 3.86	3-0 0-0 <b>4-3</b> <b>W-L</b> 0-2	5/0 <b>50/0</b> <b>APP/GS</b> 11/0	2 SV 0	6.1 <b>69.1</b> <b>IP</b> 14.0	8 <b>63</b> <b>H</b> 14	28 R 8	3 24 ER 6	5 20 BB 6	11 <b>69</b> <b>SO</b> 7	.296 .238 B/AVG .255

PAGE 12

26/0

TOTALS

3.41

0-3

0

34.1 32

15 13 9

22

242

### PITCHING GAME-BY-GAME AND CAREER STATS

#### #42 DAVIS HELLER, INF/RHP - SO.

- Spent the pandemic-shortened season at South Mountain Community College in Phoenix, Ariz.
- Played in 15 games for the Cougars
- Batted .531 with seven doubles while adding 15 RBI and 11 runs scored
- · Also recorded five walks and three stolen bases for SMCC
- Earned NJCAA Academic All-America recognition at season's end
- Attended Mesquite High School in Gilbert, Ariz.
- Tabbed the No. 3 overall prospect and No. 2 right-handed pitcher in Arizona by Perfect Game USA
- Rated as the No. 4 player and right-handed pitcher in his home state by Prep Baseball Report
- Earned all-state honors on three occasions while being selected as an all-league honoree four times at MHS
- Finished his prep career at 19-4 with a 2.20 ERA and 163 strikeouts across 127.0 innings of work
- Helped the Wildcats to a state title as a freshman
- Went a perfect 10-0 in his first season of high school ball
- · Originally committed to Oklahoma before attending South Mountain C.C.

2021 SEASON TO	TALS										
OPPONENT	ERA	W-L-S	G/GS	IP	Н	R	ER	BB	S0	HR	NP
(DATE) Opponent											
TOTALS											
CAREER TOTALS	(at Alaba	ma)									
YEAR	ERA	W-L	APP/GS	SV	IP	Н	R	ER	BB	S0	B/AVG
2021											
TOTALS											
SEC CAREER TO	TALS (at A	labama)									
YEAR	ERA	W-L	APP/GS	SV	IP	Н	R	ER	BB	S0	B/AVG
2021											
TOTALS											

#### #48 LANDON GREEN, RHP - R-SO.

- Tied for second on UA in relief appearances with five
- Picked up two wins in his five outings this season
- · Pitched 1.0 frame against Stetson on March 14, tallying one strikeout in the appearance
- Earned his second win in as many outings, tossing 1.1 scoreless innings with three punchouts in game two of the doubleheader with Wright State on Feb. 27
- Picked up his first career win, giving up one run on a hit and two walks while striking out three across 2.2 frames at Jacksonville State on Feb. 23
- Was electric in his first outing of 2021, tossing 2.0 innings and striking out four against McNeese on Feb. 20

2021 SEASON TOT	ALS										
OPPONENT	ERA	W-L-S	G/GS	IP	Н	R	ER	BB	S0	HR	NP
(2/20) McNeese	0.00	0-0-0	1/0	2.0	0	0	0	0	4	0	22
(2/23) at JSU	1.93	1-0-0	1/0	2.2	1	1	1	2	3	1	40
(2/27) Wright State-2	1.50	1-0-0	1/0	1.1	1	0	0	0	3	0	23
(3/6) at Charleston	1.29	0-0-0	1/0	1.0	1	0	0	0	1	0	15
(3/14) Stetson	1.12	0-0-0	1/0	1.0	0	0	0	0	1	0	8
TOTALS	1.12	2-0-0	5/0	8.0	3	1	1	2	12	1	
2020 SEASON TOT	ALS										
OPPONENT	ERA	W-L-S	G/GS	ΙP	Н	R	ER	BB	S0	HR	NP
(2/14) Northeastern	0.00	0-0-0	1/0	1.0	2	0	0	1	1	0	25
(2/19) Alabama St.	0.00	0-0-0	1/0	1.0	0	0	0	0	2	0	11
(2/23) at UNLV	0.00	0-0-0	1/0	1.0	0	0	0	1	3	0	19
(2/26) MTSU	0.00	0-0-0	1/0	1.0	0	0	0	2	0	0	16
(3/3) USA	0.00	0-0-0	1/0	1.0	0	0	0	0	0	0	8
(3/10) at UAB	4.50	0-0-0	1/0	1.0	2	3	3	2	2	1	31
TOTALS	4.50	0-0-0	6/0	6.0	4	3	3	6	8	1	
CAREER TOTALS											
YEAR	ERA	W-L	APP/GS	SV	IP	Н	R	ER	BB	S0	B/AVG
2019			DID NO	OT PLAY	DUE TO	INJURY					
2020	4.50	0-0	6/0	0	6.0	4	3	3	6	8	.190
2021	1.12	2-0	5/0	0	8.0	3	1	1	2	12	.120
TOTALS	2.57	2-0	11/0	0	14.0	7	4	4	8	20	.152
SEC CAREER TOTA											
YEAR	ERA	W-L	APP/GS	SV	IP	Н	R	ER	BB	S0	B/AVG
2019			DID NO	OT PLAY	DUE TO	INJURY					
2020											
2021											
TOTALS											

#### #1 JACKSON TATE, OF - SR.

LAST SERIES (Stetson): 1 G/1 GS - .000 (0-2) LAST 10 GAMES: 7 G/6 GS - .368 (7-19), 2B, 2 RBI, 3 R, BB, 3 HBP **CURRENT STREAK:** N/A

- Got the start on Friday against Stetson, finishing 0-for-2
- Started all three games at College of Charleston, batting .500 (6-12) with a double, two RBI, a run, one walk and a hit-by-pitch
- Returned from injury to play in two games with one start against Wright State
- · Played in 14 games with six starts during his first season with the Crimson Tide

#### CAREER TOTALS (at Alabama)

YEAR	GP-GS	AVG	AB	R	Н	2B	3B	HR	RBI	BB	S0	SB-A		
2020	14-6	286	35	8	10	2	1	2	9	3	10	0-0		
2021	8-6	.333	21	3	7	1	0	0	2	1	9	0-0		
TOTALS	22-12	.304	56	11	17	3	1	2	11	4	19	0-0		
CAREER SEC T	CAREER SEC TOTALS (at Alabama)													

YEAR	GP-GS	AVG	AB	R	Н	2B	3B	HR	RBI	BB	S0	SB-A
2020												
2021												
TOTALS												

2021 SEASON	HIGHS		CAR	EER HIGHS (at Alabama)
Hits	2	3x, last at Col. of Charleston (3/7)	2	5x, last at College of Charleston (3/7/21)
Doubles	1	at College of Charleston (3/6)	1	3x, last vs. College of Charleston (3/6/21)
Triples	N/A		1	vs. MTSU (2/26/20)
Home Runs	N/A		1	2x, last at UNLV - GM 2 (2/21/20)
RBI	1	2x, last at Col. of Charleston (3/7)	2	2x, last vs. Harvard (2/28/20)
Runs	1	3x, last vs. South Alabama (3/9)	2	2x, last at UAB (3/10/20)
Walks	1	at College of Charleston (3/6)	1	4x, last at College of Charleston (3/6/21)
Stolen Bases	N/A		N/A	

#### #7 CADEN ROSE, INF/OF - FR.

LAST SERIES (Stetson): 3 G/2 GS - .125 (1-8), 2 RBI, R, BB, HBP, 2-2 SB LAST 10 GAMES: 10 G/6 GS - .111 (3-27), HR, 4 RBI, 4 R, BB, HBP, 2-2 SB **CURRENT STREAK: N/A** 

- Seen time in 15 games with 10 starts all in the outfield
- Totaled three hits, including a home run, to go with four RBI, four runs, a walk, a hit-by-pitch and two stolen bases across the Stetson series
- Played in all three games, starting two, at College of Charleston and recorded his first career home run to go with two RBI and a pair of runs scored
- Appeared in three games with two starts against Wright State, going 3-for-6 with a 2B and 3 RBI
- Started two games in center on Opening Weekend, finishing with a single, an RBI, one walk and a hit-by-pitch against McNeese
- Attended Bob Jones High School in Madison
- The top-ranked shortstop and third-rated player in Alabama by Prep Baseball Report
- Perfect Game USA's No. 3 shortstop and 15th overall prospect in the state
- Owns the career records at BJHS in doubles and runs scored
- The only player in Bob Jones history to be named first team all-state three times
- A two-sport athlete who also excelled on the football field for the Patriots
- Selected as a first team all-state honoree in his final season making him the first male athlete in BJHS history to be named first team all-state in two different sports

#### CAREER TOTALS

YEAR	GP-GS	AVG	AB	R	Н	2B	3B	HR	RBI	BB	S0	SB-A
2021	15-10	.158	38	4	6	1	0	1	8	3	8	2-3
TOTALS	15-10	.158	38	4	6	1	0	1	8	3	8	2-3

#### CARFER SEC TOTALS

YEAR	GP-GS	AVG	AB	R	Н	2B	3B	HR	RBI	BB	SO	SB-A
2021												
TOTALS												

2021 SEASON	HIGHS		CAREER HIGHS	
Hits	2	vs. Wright State (2/26)	2	vs. Wright State (2/26/21)
Doubles	1	vs. Wright State (2/26)	1	vs. Wright State (2/26/21)
Triples	N/A	-	N/A	
Home Runs	1	at College of Charleston (3/5)	1	at College of Charleston (3/5/21)
RBI	3	vs. Wright State (2/26)	3	vs. Wright State (2/26/21)
Runs	1	4x, last vs. Stetson (3/14)	1	4x, last vs. Stetson (3/14/21)
Walks	1	3x, last vs. Stetson (3/13)	1	3x, last vs. Stetson (3/13/21)
Stolen Bases	2	vs. Stetson (3/14)	2	vs. Stetson (3/14)

#### #8 PEYTON WILSON, UTL - SO.

LAST SERIES (Stetson): 3 G/3 GS - .267 (4-15), BBI, 2 B, BB, 1-1 SE LAST 10 GAMES: 10 G/10 GS - .310 (13-42), 2 HR, 6 RBI, 10 R, 7 BB, HBP, 3-3 SB **CURRENT STREAK: N/A** 

- Tied for 31st in the nation and 10th in the SEC in home runs with five
- Three of his five home runs have come to lead off the game
- Ranks ninth in the SEC and tied for 29th nationally in runs with 18
- Alabama's leader in runs and stolen bases (4) while tying for the team lead in walks (12)
- Reached base safely in the first 10 games to start the season and has gotten aboard in 15 of 17 contests thus far
- Totaled four hits to go with an RBI, two runs, a walk and a stolen base against Stetson
- Recorded two hits, including a home run, and added three RBI, three runs, a trio of walks, one hit-by-pitch and a stolen base at College of Charleston
- Sat at .308 (4-13) with a home run, three RBI, two runs a walk and one stolen base across the three-game series with Wright State
- Batted .455 (5-11) with a double, home run, RBI, two walks, a hit-by-pitch and a stolen base to go with a team-high five runs scored across his three starts on Opening Weekend against McNeese
- Put together a five-game hitting streak from Feb. 26-March 5, batting .350 (7-20) with three home runs, six RBI, six runs scored, three walks and a pair of stolen bases during that stretch
- Younger brother of Ross and John Parker Wilson

CAREER SEC TOTALS

CAREER TOTAL	LS											
YEAR	GP-GS	AVG	AB	R	Н	2B	3B	HR	RBI	BB	S0	SB-A
2020	12-7	.333	30	12	10	3	0	0	8	4	6	1-2
2021	17-17	.296	71	18	21	1	0	5	11	12	7	4-4
TOTALS	29-24	.307	101	30	31	4	0	5	19	16	13	5-6

#### YEAR GP-GS ΔVG AB 2B ЗR HR RRI BB sn SB-A 2020 TOTALS

2021 SEASON	HIGHS		CAR	EER HIGHS
Hits	3	2x, last vs. South Alabama (3/9)	4	vs. MTSU (2/26/20)
Doubles	1	vs. McNeese (2/19)	2	vs. MTSU (2/26/20)
Triples	N/A		N/A	
Home Runs	1	5x, last at Col. of Charleston (3/5)	1	5x, last at College of Charleston (3/5/21)
RBI	2	2x, last at Col. of Charleston (3/5)	2	4x, last at College of Charleston (3/5/21)
Runs	3	2x, last vs. Troy (3/3)	4	vs. MTSU (2/26/20)
Walks	2	2x, last vs. Jacksonville St. (3/10)	2	2x, last vs. Jacksonville State (3/10/21)
Stolen Bases	1	4x, last vs. Stetson (3/14)	1	5x, last vs. Stetson (3/14/21)

#### #10 JIM JARVIS, INF - SO.

LAST SERIES (Stetson): 3 G/3 GS - .500 (4-8), RBL R, 3 BB. HBB **LAST 10 GAMES:** 10 G/10 GS - .429 (12-28), 3B, 3 RBI, 7 R, 9 BB, HBP, 1-1 SB CURRENT STREAK: 15 G reached base (dates back to Feb. 21)

- Tied for the team lead and 16th in the SEC in walks with 12
- Led UA with a .500 (4-8) weekend vs. Stetson that included an RBI, one run, three BBs and a HBP
- Recorded a career-high three walks to go with two runs in the March 10 contest with JSU
- Batted .444 (4-9) with an RBI, three runs, a pair of BBs and a stolen base at College of Charleston
- Played in all three games with two starts against Wright State, batting .429 (3-7) with a double, two runs, a walk and pair of hit-by pitch
- Started all three games of Opening Weekend, totaling a hit and a walk against the Cowboys
- Recorded a nine-game hitting streak from Feb. 24-March 9, batting .407 (11-27) with a double, triple, three RBI, six runs, four walks, two hit-by-pitch and one stolen base across that stretch
- Played in 17 games with 15 starts in his first season in Tuscaloosa

YEAR	GP-GS	AVG	AB	R	н	2B	3B	HR	RBI	ВВ	SO	SB-A
2020	17-15	.267	45	8	12	2	0	0	8	8	7	4-5
2021	17-16	.333	48	10	16	1	1	0	4	12	4	2-2
TOTALS	34-31	.301	93	18	28	3	1	0	12	20	11	6-7

#### CARFER SEC TOTALS AVG HR RBI BB YEAR GP-GS AB S<sub>0</sub> SB-A 2020 TOTALS

2021 SEASON	HIGHS		CAREER HIGHS					
Hits	2	4x, last vs. Stetson (3/14)	3	vs. South Alabama (3/3/20)				
Doubles	1	vs. Wright State - GM 1 (2/27)	1	3x, last vs. Wright State - GM 1 (2/27/21)				
Triples	1	vs. South Alabama (3/9)	1	vs. South Alabama (3/9/21)				
Home Runs	N/A		N/A					
RBI	1	4x, last vs. Stetson (3/14)	2	vs. MTSU (2/26/20)				
Runs	2	2x, last vs. Jacksonville St. (3/10)	2	3x, last vs. Jacksonville State (3/10/21)				
Walks	3	vs. Jacksonville State (3/10)	3	vs. Jacksonville State (3/10/21)				
Stolen Bases	1	2x, last at Col. of Charleston (3/6)	1	5x, last at Col. of Charleston (3/6/21)				

PAGE 14 BASEBALL

### 2021 PLAYER BIOS

#### #11 WILLIAM HAMITER, OF/INF - SO.

LAST SERIES (Stetson): 3 G/3 GS - .429 (6-14), 2B, 2 RBI, R, BB LAST 10 GAMES: 10 G/10 GS - .405 (17-42), 3 2B, 9 RBI, 6 R, BB, HBP CURRENT STREAK: N/A

- Team leader in batting average at .364 and doubles (5) while tying for the team lead in hits (24)
- · Paces UA in RBI with 17, a total that ranks 15th in the SEC
- Reached base safely in the first 14 games and has reached in 16 of 17 contests overall
- Put together a .429 (6-14) weekend against Stetson that included a 2B, two RBI, one run and a BB
- Batted .500 (6-12) at College of Charleston, adding three RBI and three runs scored
   Let the Title in RBI (4) and runs are selected to the letter at 2014 (4.11) with the selected to the selected
- Led the Tide in RBI (4) and runs scored (4) while batting .364 (4-11) with two doubles, a pair of
  walks and a hit-by pitch against Wright State
- Helped UA walk it off in game one of the doubleheader against the Raiders with an RBI-single in the bottom of the 11th
- · Started all three games in left field against McNeese, drawing three walks and scoring a run
- Put together a six game hitting streak from Feb. 27-March 10, batting .423 (11-26) with two doubles, seven RBI and five runs scored during that time
- Saw time in three games in his first year with the Crimson Tide

CA	DEED	TOTA	10

CAREER TOTA	4LS											
YEAR	GP-GS	AVG	AB	R	Н	2B	3B	HR	RBI	BB	SO	SB-A
2020	3-0	.333	3	0	1	0	0	0	0	0	0	0-0
2021	17-17	.364	66	12	24	5	0	0	17	7	9	0-1
TOTALS	20-17	.362	69	12	25	5	0	0	17	7	9	0-1
CAREER SEC	TOTALS											
YEAR	GP-GS	AVG	AB	R	Н	2B	3B	HR	RBI	BB	S0	SB-A
2020												
2021												
TOTALS												
2021 SEASON	I HIGHS					CAREE	R HIGHS	s				
Hits	3	4x. las	t vs. Ste	tson (3/	14) 3	3			4x. la	st vs. St	etson (3	3/14/21)

2021 SEASON	HIGHS		CAREER HIGHS	
Hits	3	4x, last vs. Stetson (3/14)	3	4x, last vs. Stetson (3/14/21)
Doubles	2	vs. Wright State (2/26)	2	vs. Wright State (2/26/21)
Triples	N/A		N/A	
Home Runs	N/A		N/A	
RBI	3	vs. Wright State - GM 1 (2/27)	3	vs. Wright State - GM 1 (2/27/21)
Runs	3	vs. Wright State (2/26)	3	vs. Wright State (2/26/21)
Walks	2	vs. Wright State - GM 1 (2/27)	2	vs. Wright State - GM 1 (2/27/21)
Stolen Bases	N/A		N/A	

#### #12 JOHNNY HAWK, C - R-SR.

LAST SERIES (Stetson): DNP

LAST 10 GAMES: 2 G/1 GS - .200 (1-5), R, BB

CURRENT STREAK: N/A

- Got the start against Jacksonville State on March 10, recording a walk and a run scored
- Worked in the Sunday game at College of Charleston, finishing 1-for-3 at the plate
- Entered as a defensive replacement against Wright State
- Made his first appearance of the 2021 season with a start at catcher against UT-Martin
- Suffered a season-ending injury prior to the start of the 2020 season and did not participate
- Appeared in 25 games with 13 starts in his first season in Tuscaloosa
- Totaled 11 hits, including two doubles and three home runs, to go with nine RBI, 12 runs scored and 12 walks in 2019

#### CAREER TOTALS (at Alabama)

YEAR	GP-GS	AVG	AB	R	Н	2B	3B	HR	RBI	BB	S0	SB-A
2019	25-13	.224	49	12	11	2	0	3	9	12	15	0-0
2020			DID	NOT PI	AY DUI	E TO IN.	JURY					
2021	4-2	.111	9	1	1	0	0	0	0	1	3	0-0
TOTALS	29-15	.207	58	13	12	2	0	3	9	13	18	0-0
CAREER SEC	TOTALS (at Al	abama)										
YEAR	GP-GS	AVG	AB	R	Н	2B	3B	HR	RBI	BB	S0	SB-A
2019	12-6	.238	21	2	5	1	0	1	2	3	6	0-0
2020			DID	NOT PI	AY DUI	E TO IN.	JURY					
2021												
TOTALS	12-6	.238	21	2	5	1	0	1	2	3	6	0-0

2021 SEASON	HIGHS		CAREER HIGHS	
Hits	1	at College of Charleston (3/7)	2	2x, last at Mississippi State (4/14/19)
Doubles	N/A		1	2x, last vs. Arkansas (3/22/19)
Triples	N/A		N/A	_
Home Runs	N/A		1	3x, last at Mississippi State (4/14/19)
RBI	N/A		2	3x, last at Samford (4/9/19)
Runs	1	vs. Jacksonville State (3/10)	2	3x, last at Samford (4/9/19)
Walks	1	vs. Jacksonville State (3/10)	2	4x, last at Samford (4/9/19)
Stolen Bases	N/A		N/A	

#### #13 BRYCE EBLIN, INF - FR.

LAST SERIES (Stetson): DNP

LAST 10 GAMES: 2 G/0 GS - .400 (2-5), 2B, RBI

CURRENT STREAK: N/A

- Played in two games at College of Charleston, batting .400 (2-5) with a double and an RBI
- · Earned one start at short against Wright State
- Got the start at shortstop in Saturday's matchup with McNeese, drawing one walk
- Attended Center Grove High School in Greenwood, Ind.
- . The top-rated player in Indiana and No. 36 shortstop nationally according to Prep Baseball Report
- No. 1 shortstop prospect and the No. 5 overall player in the state of Indiana by Perfect Game USA
- Holds the Center Grove career record for runs scored despite playing only three seasons
- Earned first team all-state honors from Prep Baseball Report as a junior
- Added first team all-state recognition from the Indiana High School Athletic Association (IHSAA) and the Indiana High School Baseball Coaches Association (IHSBCA) in 2019

#### ARFFR TOTAL

YEAR	GP-GS	AVG	AB	R	Н	2B	3B	HR	RBI	BB	SO	SB-A
2021	5-3	.167	12	0	2	1	0	0	1	1	4	0-0
TOTALS	5-3	.167	12	0	2	1	0	0	1	1	4	0-0

#### CAREER SEC TOTALS

OMILELII OLO I	UINEU											
YEAR	GP-GS	AVG	AB	R	Н	2B	3B	HR	RBI	BB	S0	SB-A
2021												
TOTALS												

2021 SEASON	HIGHS		CAREER HIGHS	
Hits	2	at College of Charleston (3/7)	2	at College of Charleston (3/7/21)
Doubles	1	at College of Charleston (3/7)	1	at College of Charleston (3/7/21)
Triples	N/A		N/A	_
Home Runs	N/A		N/A	_
RBI	1	at College of Charleston (3/7)	1	at College of Charleston (3/7/21)
Runs	N/A		N/A	
Walks	1	vs. McNeese (2/20)	1	vs. McNeese (2/20/21)
Stolen Bases	N/A		N/A	

#### #16 OWEN DIODATI, OF - SO.

**LAST SERIES (Stetson):** 3 G/3 GS - .250 (3-12), 2 R, BB, HBP **LAST 10 GAMES:** 10 G/10 GS - .229 (8-35), 2B, 2 HR, 8 RBI, 7 R, 6 BB, HBP

CURRENT STREAK: N/A

- Tied for the team lead in walks with 12
- Recorded 15 hits, six are for extra bases (double, triple, four home runs)
- Totaled three grand slams so far this season to tie for the second-most in a single season in UA records (since 1983)
- Totaled three hits to go with a pair of runs, a walk and a hit-by-pitch in the series with Stetson
- Recorded a grand slam in back-to-back games against College of Charleston on March 7 and then against South Alabama on March 9, the first player in UA history to accomplish the feat
- Walked it off for the Tide with a grand slam against USA on March 9, part of his 2-for-5 effort that included a double, four RBI and two runs scored
- Hammered his second grand slam of the season as part of his two hits at College of Charleston while also adding four RBI, three runs and four walks on the weekend
- Put together a solid effort against McNeese, batting .300 (3-10) with two home runs one of which was a grand slam - and adding six RBI, four runs and a pair of hit-by-pitch
- Recorded an eight-game hitting streak from March 8, 2020 through Feb. 26, 2021, batting .357
  (10-28) with a double, one triple, three home runs, 11 RBI, nine runs scored, six walks, three HBP
  and one stolen base in as many attempts across that stretch
- Selected as an NCBWA Preseason Third Team All-American

AVG AB

.309 55 13 17 3

GP-GS

17-14

- Also tabbed to the Preseason All-SEC Second Team by the league coaches
- Earned Freshman All-America honors from Collegiate Baseball News in 2020

### CAREER TOTALS YEAR

2020

2021	17-17	.268	56	15	15	1	1	4	14	12	16	0-1
TOTALS	34-31	.288	111	28	32	4	2	9	36	25	29	1-2
040550 050												
CAREER SEC												
YEAR	GP-GS	AVG	AB	R	Н	2B	3B	HR	RBI	BB	S0	SB-A
2020												
2021												
TOTALS												

2R 3R HR RRI RR

SO SR-A

22 13 13 1-1

2021 SEASON	HIGHS		CAREER HIGHS	
Hits	2	2x, last vs. South Alabama (3/9)	3	vs. Northeastern (2/16/20)
Doubles	1	vs. South Alabama (3/9)	1	4x, last vs. South Alabama (3/9/21)
Triples	1	vs. UT-Martin (2/24)	1	2x, last vs. UT-Martin (2/24/21)
Home Runs	1	4x, last vs. South Alabama (3/9)	2	vs. Northeastern (2/14/20)
RBI	4	3x, last vs. South Alabama (3/9)	4	3x, last vs. South Alabama (3/9/21)
Runs	2	4x, last vs. South Alabama (3/9)	4	vs. Northeastern (2/14/20)
Walks	3	at College of Charleston (3/5)	5	vs. Harvard (2/28/20)
Stolen Bases	N/A		1	at UAB (3/10/20)

#### #18 DREW WILLIAMSON, INF - JR.

LAST SERIES (Stetson): 3 G/3 GS - .214 (3-14), RBI, 2 R, 1-1 SB LAST 10 GAMES: 10 G/10 GS - .184 (7-38), 2B, 3 RBI, 8 R, 5 BB, HBP, 1-1 SB CURRENT STREAK: N/A

- Alabama's everyday first baseman
- · Recorded three hits to go with an RBI, two runs and a stolen base against Stetson
- Contributed two hits to go with an RBI, three runs and four walks at the College of Charleston
- Finished with one hit, an RBI, three runs and a team-high four BBs in three starts vs. Wright State
- Totaled four hits, including a double and a home run, to go with four RBI and two runs against McNeese to open the 2021 campaign
- Started 16 games in 2020 all at first base

CAREER TOTA	LS											
YEAR	GP-GS	AVG	AB	R	Н	2B	3B	HR	RBI	BB	S0	SB-A
2019	54-53	.290	176	27	51	8	1	2	21	40	50	4-5
2020	16-16	.340	50	14	17	2	1	1	6	18	11	5-5
2021	17-17	.212	66	13	14	2	0	1	9	9	15	1-1
TOTALS	87-86	.281	292	54	82	12	2	4	36	67	76	10-11
CAREER SEC	TOTALS											
CAREER SECT YEAR	<i>TOTALS</i> GP-GS	AVG	AB	R	Н	2B	3B	HR	RBI	ВВ	S0	SB-A
		<b>AVG</b> .238	<b>AB</b> 105	<b>R</b> 9	<b>H</b> 25	<b>2B</b> 5	<b>3B</b> 0	<b>HR</b>	<b>RBI</b> 10	<b>BB</b> 18	<b>SO</b> 35	<b>SB-A</b> 1-1
YEAR	GP-GS							<b>HR</b> 1				
<b>YEAR</b> 2019	<b>GP-GS</b> 30-30	.238	105	9	25	5	0	1	10	18	35	1-1

2021 SEASON	HIGHS		CAREER HIGHS	
Hits	3	vs. McNeese (2/19)	4	vs. Auburn (3/26/19)
Doubles	1	2x, last vs. Troy (3/3)	1	12x, last vs. Troy (3/3/21)
Triples	N/A		1	2x, last vs. Northeastern (2/14/20)
Home Runs	1	vs. McNeese (2/21)	1	4x, last vs. McNeese (2/21/21)
RBI	3	vs. McNeese (2/19)	3	2x, last vs. McNeese (2/19/21)
Runs	2	2x, last at Col. of Charleston (3/7)	3	at Samford (4/9/19)
Walks	2	2x, last at Col. of Charleston (3/7)	4	at UAB (3/10/20)
Stolen Bases	1	vs. Stetson (3/14)	2	2x, last vs. Lipscomb (3/7/20)

#### #19 SAM PRAYTOR, C - R-JR.

LAST SERIES (Stetson): 3 G/3 GS - .077 (1-13), RBI, 2 R, BB, HBP, 1-1 SB **LAST 10 GAMES:** 10 G/10 GS - .243 (9-37), 2 2B, HR, 9 RBI, 7 R, 7 BB, 3 HBP, 1-1 SB **CURRENT STREAK: N/A** 

- . The Crimson Tide's starting catcher
- Recorded one hit to go with an RBI, two runs, a walk, a hit-by-pitch and a stolen base vs. Stetson
- · Finished with four hits, including a double, to go with four RBI, three runs, three walks and a hitby-pitch at College of Charleston
- Batted .273 (3-11) with a double, two RBI, one run and a pair of walks against Wright State
- Started all three games against McNeese to open the 2021 season, totaling two hits, a home run, two RBI, four runs and a pair of walks
- Posted a career-long and UA season-long 11-game hitting streak from Feb. 23-March 10, batting .293 (12-41) with four 2B, two HRs, 11 RBI, eight runs, eight BB and two HBP over that stretch
- Reached base safely in 12 straight games from Feb. 21-March 10
- Selected as a Preseason Third Team All-American by Collegiate Baseball News entering 2021
- Saw time in 16 games, splitting duties between catcher and designated hitter in 2020

CAREER TOTALS	S											
YEAR	GP-GS	AVG	AB	R	Н	2B	3B	HR	RBI	BB	SO	SB-A
2018	46-43	.279	147	23	41	6	0	3	16	25	28	1-1
2019	6-5	.222	18	6	4	0	0	2	3	2	4	0-0
2020	16-16	.350	60	14	21	1	0	6	18	7	10	0-0
2021	17-17	.231	65	14	15	4	0	3	14	11	18	1-1
TOTALS	85-81	.279	290	57	81	11	0	14	51	45	60	2-2
CAREER SEC TO	TALS											
CAREER SEC TO YEAR	TALS GP-GS	AVG	AB	R	Н	2B	3B	HR	RBI	ВВ	SO	SB-A
		<b>AVG</b> .278	<b>AB</b> 90	<b>R</b> 14	<b>H</b> 25	<b>2B</b>	<b>3B</b> 0	<b>HR</b> 2	<b>RBI</b> 7	<b>BB</b> 21	<b>SO</b> 15	<b>SB-A</b> 1-1
YEAR	GP-GS		90	14	25		0		<b>RBI</b> 7			
<b>YEAR</b> 2018	GP-GS		90	14	25	3	0		<b>RBI</b> 7			
<b>YEAR</b> 2018 2019	<b>GP-GS</b> 28-27	.278	90 DID	14	25	3	0		<b>RBI</b> 7			

2021 SEASON	HIGHS		CARI	EER HIGHS
Hits	2	2x, last at Col. of Charleston (3/7)	4	vs. Mississippi State (5/4/18)
Doubles	1	4x, last at Col. of Charleston (3/7)	1	11x, last at College of Charleston (3/7/21)
Triples	N/A		N/A	
Home Runs	1	3x, last vs. Troy (3/3)	2	at UNLV - GM 1 (2/21/20)
RBI	4	at College of Charleston (3/7)	4	2x, last at College of Charleston (3/7/21)
Runs	3	2x, last at Col. of Charleston (3/7)	3	2x, last at College of Charleston (3/7/21)
Walks	2	2x, last at Col. of Charleston (3/6)	3	2x, last at LSU (5/12/18)
Stolen Bases	1	vs. Stetson (3/14)	1	2x, last vs. Stetson (3/14/21)

#### #21 ANDREW PINCKNEY, OF - R-FR.

LAST SERIES (Stetson): 3 G/3 GS - .462 (6-13), 2 2B, RBI, 2 R, 1-1 SB **LAST 10 GAMES:** 8 G/6 GS - .444 (12-27), 4 2B, 7 RBI, 6 R, BB, 2 HBP, 1-1 SB CURRENT STREAK: N/A

- Inserted into the starting lineup in the series finale at the College of Charleston and hasn't looked back since, starting six consecutive games in the outfield
- Ranked second in average for the weekend series with Stetson, batting .462 (6-13) and tying for the team-high mark for hits while adding two doubles, an RBI, a pair of runs and one stolen base
- Stayed hot with a 2-for-4 effort that included a double, three RBI and a run scored against South Alabama on March 9
- Put together an impressive weekend at College of Charleston, batting .667 (4-6) with a double, three RBI, two runs, a walk and a hit-by-pitch in his two games of action, including his first career start in Sunday's series finale
- Entered off the bench in right against Troy on March 3, making a highlight-reel and home-run saving catch that finished No. 6 on SportsCenter's Top 10 Plays
- Entered as a defensive replacement in two games against McNeese, recording an assist on Saturday on his throw to the plate from right field that cut down the go-ahead run and allowed UA to eventually win the game
- Did not see playing time in his first season at Alabama
- Born in Tuscaloosa before moving to Georgia

CAREER TOTA	ALS											
YEAR	GP-GS	AVG	AB	R	Н	2B	3B	HR	RBI	BB	SO	SB-A
2020												
2021	14-6	.364	33	6	12	4	0	0	7	1	7	1-1
TOTALS	14-6	.364	33	6	12	4	0	0	7	1	7	1-1
CAREER SEC	TOTALS											
YEAR	GP-GS	AVG	AB	R	Н	2B	3B	HR	RBI	BB	SO	SB-A
2020												
2021												
TOTALS												
2021 SEASON	N HIGHS				-	CAREE	HIGH	s				
Hits	3	2x, las	t vs. Ste	tson (3/	(14) 3	3			2x, la	st vs. St	etson (	3/14/21)
Doubles	1	4x. las	t vs. Ste	tson (3/	(13) 1				4x. la	st vs. St	etson (	3/13/21)

ZUZI JLMJUN	IIIuII		UMNLLN IIIGII3	
Hits	3	2x, last vs. Stetson (3/14)	3	2x, last vs. Stetson (3/14/21)
Doubles	1	4x, last vs. Stetson (3/13)	1	4x, last vs. Stetson (3/13/21)
Triples	N/A		N/A	
Home Runs	N/A		N/A	
RBI	3	2x, last vs. South Alabama (3/9)	3	2x, last vs. South Alabama (3/9/21)
Runs	2	at College of Charleston (3/7)	2	at College of Charleston (3/7/21)
Walks	1	at College of Charleston (3/7)	1	at College of Charleston (3/7/21)
Stolen Bases	1	vs. Stetson (3/14)	1	vs. Stetson (3/14)

#### #22 T.J. REEVES, OF - JR.

LAST SERIES (Stetson): DNP LAST 10 GAMES: 1 G/1 GS - 1.000 (3-3), 2B, R, BB

**CURRENT STREAK:** N/A

- Suffered a hand injury against Troy that will keep him off the field for the coming weeks
- Led UA in hits against Troy on March 3, going 3-for-3 with a double, one run and a walk
- Started the first two games against Wright State before an injury kept him out of for game three
- Batted .333 (2-6) with a home run, RBI and run against the Raiders prior to his injury
- Returned to the field against UT-Martin on Feb. 24, going 1-for-3 with a walk
- Missed the McNeese series due to injury concerns
- Made 15 starts in his second season with the Crimson Tide
- Got aboard in the first 14 games of the 2020 campaign, extending a stretch that dated back to May 4, 2019, for a 25-game streak of reaching base safely

CAREER TOTALS YEAR	GP-GS	AVG	АВ	R	н	2B	3B	HR	RBI	ВВ	SO	SB-A
ILAN	ur-us	AVG	AD	n		20	JD	III	nDi	ъъ	30	3D-M
2019	48-39	.255	141	37	36	5	0	9	25	30	44	9-11
2020	15-15	.246	57	15	14	2	0	1	6	9	19	2-3
2021	4-4	.500	12	2	6	1	0	1	1	2	5	0-0
TOTALS	67-58	.267	210	54	56	8	0	11	32	41	68	11-14

TOTALS	29-26	.217	92	19	20	4	0	5	10	20	33	6-8
2021												
2020												
2019	29-26	.217	92	19	20	4	0	5	10	20	33	6-8
YEAR	GP-GS	AVG	AB	R	Н	2B	3B	HR	RBI	BB	SO	SB-A
CAREER SEC	TOTALS											

2021 SEASUN	HIGHS		CAKEEK HIGHS	
Hits	3	vs. Troy (3/3)	3	vs. Troy (3/3/21)
Doubles	1	vs. Troy (3/3)	1	8x, last vs. Troy (3/3/21)
Triples	N/A		N/A	
Home Runs	1	vs. Wright State (2/26)	2	at Samford (4/9/19)
RBI	1	vs. Wright State (2/26)	4	at Samford (4/9/19)
Runs	1	2x, last vs. Troy (3/3)	3	2x, last vs. Maine (3/19/19)
Walks	1	2x, last vs. Troy (3/3)	3	2x, last at Georgia (5/16/19)
Stolen Bases	N/A		1	11x, last vs. Harvard (2/29/20)

PAGE 16 BASEBALL

#### #24 GRANT KNIPP, C - FR.

LAST SERIES (Stetson): DN LAST 10 GAMES: N/A **CURRENT STREAK: N/A** 

- Attended Louisville Male High School in Louisville, Ky.
- · Rated as the top catcher and No. 3 recruit in Kentucky by Prep Baseball Report
- The No. 1 catcher and seventh-ranked prospect in Kentucky according to Perfect Game USA
- Also selected as the nation's No. 26 backstop by PBR and the No. 54 catcher in the country by PG
- Earned first team all-state recognition from the Kentucky High School Baseball Coaches Association in 2019
- Also selected to the all-region and all-district teams by the KHSBCA as a junior
- Put together an impressive junior campaign that saw him bat .364 with 10 doubles, two triples and five home runs
- Added 22 RBI and eight runs scored across his 32 games of action in 2019
- Totaled six doubles and two home runs to go with 18 RBI and 13 runs scored as a sophomore
- A multi-sport athlete who also competed in basketball, football and swimming at LMHS

$^{\circ}\Lambda$ RFFR	TOTALS

LS											
GP-GS	AVG	AB	R	н	2B	3B	HR	RBI	BB	SO	SB-A
TOTALS											
GP-GS	AVG	AB	R	Н	2B	3B	HR	RBI	BB	S0	SB-A
HIGHS					CAREEI	R HIGH:	s				
N/A					N/A						
N/A					N/A						
N/A					N/A						
N/A					N/A						
N/A					N/A						
N/A					N/A						
N/A					N/A						
N/A					N/A						
	GP-GS	GP-GS AVG  **TOTALS** GP-GS AVG  **HIGHS** N/A	GP-GS AVG AB  "OTALS GP-GS AVG AB  "N/A N/A N/A N/A N/A N/A N/A N/A N/A N/A	GP-GS AVG AB R	GP-GS AVG AB R H	GP-GS AVG AB R H 2B	GP-GS AVG AB R H 2B 3B	GP-GS AVG AB R H 2B 3B HR	GP-GS AVG AB R H 2B 3B HR RBI   **TOTALS**  GP-GS AVG AB R H 2B 3B HR RBI	GP-GS AVG AB R H 2B 3B HR RBI BB	GP-GS AVG AB R H 2B 3B HR RBI BB SO

#### #31 WILL PORTERA, INF - FR.

LAST SERIES (Stetson): DNF LAST 10 GAMES: N/A CURRENT STREAK: N/A

- Attended Memphis University School in Memphis, Tenn.
- The No. 4 shortstop and 44th-ranked player in Tennessee by Prep Baseball Report
- Rated Perfect Game USA's No. 8 shortstop and the No. 23 overall prospect in the state
- Started on the varsity squad at MUS from eighth grade on, totaling 126 career hits
- Named team captain for the Owls as both a junior and senior
- Earned all-state honors from the Tennessee Baseball Coaches Association as a junior
- Named to the 2019 Memphis Commercial Appeal's All-Metro Second Team
- Sported a 1.062 OPS in that junior season while batting .376
- Posted a .352 average as a sophomore, improving on his .317 mark from his freshman campaign
- A two-sport athlete who also competed in football for the Owls
- Selected to Memphis University School's Cum Laude Society as a junior and graduated Summa Cum Laude in 2020

CAREER TOTA	LS											
YEAR	GP-GS	AVG	AB	R	Н	2B	3B	HR	RBI	BB	S0	SB-A
2021												
TOTALS												
CAREER SEC	TOTALS											
YEAR	GP-GS	AVG	AB	R	Н	2B	3B	HR	RBI	BB	S0	SB-A
2021												
TOTALS												
2021 SEASON	HIGHS					CAREE	R HIGH	s				
Hits	N/A				1	N/A						
Doubles	N/A					N/A						
Triples	N/A					N/A						
Home Runs	N/A					N/A						
RBI	N/A					N/A						
Runs	N/A					N/A						
Walks	N/A					N/A						
Stolen Bases	N/A					N/A						

#### #32 WILL PATOTA, OF - JR.

LAST SERIES (Stetson): 1 G/0 GS - .000 (0-1) LAST 10 GAMES: 2 G/0 GS - .250 (1-4), 2B, 3 RBI, 2 R, BB **CURRENT STREAK:** N/A

- Pinch-hit in game one against Stetson
- Went 1-for-3 off the bench with a double, three RBI, two runs and a walk in Sunday's matchup at College of Charleston
- Made two starts at DH against McNeese, recording one walk
- Spent two seasons at Southern Union State Community College in Wadley
- Saw time in eight games during the pandemic-shortened season
- Recorded five hits, including three doubles and a home run, in 2020
- Also posted three RBI and three runs while walking twice and stealing a base as a sophomore
- Earned all-conference honors in his first season at Southern Union
- Played in 44 total games as a freshman, batting .407 with 16 doubles, four triples and eight HRs
- Added 39 RBI and 31 runs scored to go with five stolen bases and 15 walks in that first season
- Attended Pinecrest Academy in South Forsyth, Ga.
- Selected as the 2018 All-Forsyth County News Player of the Year

CAREER TOTALS (at Alabama)

YEAR	GP-GS	AVG	AB	R	н	2B	3B	HR	RBI	BB	SO	SB-A	
2021	5-2	.125	8	2	1	1	0	0	3	2	2	0-1	
TOTALS	5-2	.125	8	2	1	1	0	0	3	2	2	0-1	
CAREER SEC	TOTALS (at Al	abama)											
YEAR	GP-GS	AVG	AB	R	Н	2B	3B	HR	RBI	BB	S0	SB-A	
2021													
TOTALS													

2021 SEASON	uncue		CAREE	R HIGHS (at Alabama)
ZUZI SEASUN	HIGHS		CAREE	K HIGHS (At Alabama)
Hits	1	at College of Charleston (3/7)	1	at College of Charleston (3/7/21)
Doubles	1	at College of Charleston (3/7)	1	at College of Charleston (3/7/21)
Triples	N/A		N/A	_
Home Runs	N/A		N/A	
RBI	3	at College of Charleston (3/7)	3	at College of Charleston (3/7/21)
Runs	2	at College of Charleston (3/7)	2	at College of Charleston (3/7/21)
Walks	1	2x, last at Col. of Charleston (3/7)	1	2x, last at College of Charleston (3/7/21)
Stolen Bases	N/A		N/A	_

#### #42 DAVIS HELLER, INF/RHP - SO.

LAST SERIES (Stetson): DNP LAST 10 GAMES: 3 G/0 GS - .200 (1-5), R **CURRENT STREAK:** N/A

- Pinch-hit and remained in the game at first base against Jacksonville State on March 10
- Entered as a defensive replacement in the series finale at College of Charleston, finishing 1-for-3
- Pinch-hit against Troy last Wednesday
- Made the start at DH in game one of the doubleheader with Wright State, recording three BBs
- Saw time in two games against McNeese, totaling a pair of walks and two runs scored
- Spent the pandemic-shortened season at South Mountain Community College in Phoenix, Ariz.
- Batted .531 with seven doubles while adding 15 RBI and 11 runs in 15 games for the Cougars
- Earned NJCAA Academic All-America recognition at season's end
- Attended Mesquite High School in Gilbert, Ariz.
- Tabbed the No. 3 overall prospect and No. 2 right-handed pitcher in Arizona by Perfect Game USA
- Rated as the No. 4 player and right-handed pitcher in his home state by Prep Baseball Report
- Earned all-state honors on three occasions while being selected as an all-league honoree four times at MHS
- Finished his prep career at 19-4 with a 2.20 ERA and 163 strikeouts across 127.0 innings of work
- Went a perfect 10-0 in his first season of high school ball
- Originally committed to Oklahoma before attending South Mountain C.C.

CAREER TOTALS (at Alabama)

TEAN	ur-us	AVU	AD	n	п	ZD	3D	ПN	nDI	DD	30	3D-A
2021	6-2	.077	13	3	1	0	0	0	0	5	6	0-0
TOTALS	6-2	.077	13	3	1	0	0	0	0	5	6	0-0
CAREER SEC TO	TALS (at Al	abama)										
YEAR	GP-GS	AVG	AB	R	Н	2B	3B	HR	RBI	BB	S0	SB-A
2021												
TOTALS												

2021 SEASON	HIGHS		CAREER	HIGHS (at Alabama)
Hits	1	at College of Charleston (3/7)	1	at College of Charleston (3/7/21)
Doubles	N/A		N/A	
Triples	N/A		N/A	
Home Runs	N/A		N/A	
RBI	N/A		N/A	
Runs	1	3x, last at Col. of Charleston (3/7)	1	3x, last at College of Charleston (3/7/21)
Walks	3	vs. Wright State - GM 1 (2/27)	3	vs. Wright State - GM 1 (2/27/21)
Stolen Bases	N/A		N/A	

### **2021 PLAYER BIOS**

#### #44 ZANE DENTON, INF - SO.

LAST SERIES (Stetson): 3 G/3 GS - .154 (2-13), 2 HB, 3 RBI, 2 R, HBP LAST 10 GAMES: 10 G/10 GS - .268 (11-41), 2 2B, 3 HB, 7 RBI, 9 R, 6 BB, HBP CURRENT STREAK: N/A

- Recorded a team-high six home runs to rank fifth in the SEC and 15th nationally
- Totaled a team-high 45 bases, good for 17th in Division I and sixth in the SEC
- Tied for 26th nationally and tied for seventh in the SEC in hits with 24
- Ranks 11th in the league in slugging at .662
- Homered twice while adding three RBI, a pair of runs and a hit-by-pitch against Stetson
- Went 2-for-5 with two RBI and a run scored in the Wednesday pairing with Jacksonville State
- Finished 1-for-5 with an RBI and two runs scored vs. South Alabama on Tuesday
- Led the Tide in walks with five as part of his weekend at College of Charleston that included a 4-for-11 (.364) effort with a double and three runs to go with the free passes
- Stayed hot with another solid weekend, batting .417 (5-12) with a home run, two RBI, three runs, a walk and a hit-by-pitch against Wright State
- Put together a huge weekend against McNeese, batting .583 (7-12) with two home runs, five RBI and four runs scored
- · His home run in Saturday's matchup with the Cowboys walked it off for the Crimson Tide
- Notched an eight-game hitting streak from game two of the Feb. 27 doubleheader to March 13, batting .333 (11-33) with two 2B, three HR, seven RBI, nine runs and six BBs across that stretch
- Recorded a six-game hitting streak from March 8, 2020 to Feb. 23, 2021, batting .526 (10-19) with a double, triple, two home runs, five RBI, five runs scored and a walk
- Saw time in 13 games with 11 starts in his first season at the Capstone

CAREER TOTA				_								
YEAR	GP-GS	AVG	AB	R	Н	2B	3B	HR	RBI	BB	SO	SB-A
2020	13-11	.220	41	5	9	3	1	0	9	3	11	0-0
2021	17-17	.353	68	17	24	3	0	6	14	9	10	0-0
TOTALS	30-28	.303	109	22	33	6	1	6	23	12	21	0-0
CAREER SEC	TOTALC											
UANEEN SEU	IUIALS											
YEAR	GP-GS	AVG	AB	R	Н	2B	3B	HR	RBI	ВВ	SO	SB-A
		AVG	AB	R 	H 	2B	3B	HR 	RBI	BB	S0 	SB-A
YEAR	GP-GS			R 	H 	2B 	3B 		RBI 	BB 		
<b>YEAR</b> 2020	GP-GS											

2021 SEASON	HIGHS		CARE	EER HIGHS
Hits	3	3x, last vs. Wright State - GM 1 (2/27)	3	3x, last vs. Wright State - GM 1 (2/27/21)
Doubles	1	3x, last at Col. of Charleston (3/5)	1	6x, last at College of Charleston (3/5/21)
Triples	N/A		1	vs. Lipscomb (3/8/20)
Home Runs	1	6x, last vs. Stetson (3/13)	1	6x, last vs. Stetson (3/13/21)
RBI	2	3x, last vs. Stetson (3/12)	2	6x, last vs. Stetson (3/12/21)
Runs	2	4x, last vs. South Alabama (3/9)	2	5x, last vs. South Alabama (3/9/21)
Walks	3	at College of Charleston (3/7)	3	at College of Charleston (3/7/21)
Stolen Bases	N/A		N/A	

PAGE 18 BASEBALL

## **2021 SINGLE-GAME HIGHS**

ALABAMA	
Runs Game	
	5, 3rd inning vs. Troy (3/3)
	4, twice, last at College of Charleston (3/7)
Extra-Base Hits	
	2 vs. McNeese (2/19)
	N/A
OPPONENTS	
Runs, Inning	3, 9x, last 6th and 8th inning, South Alabama (3/9)
Hits, Game	
Hits, Inning	
Consecutive Hits, Inning	4, 5th inning, McNeese (2/21)
Home Runs	
Extra-Base Hits	9, South Alabama (3/9)
	.,,
INDIVIDUAL BATTING	
INDIVIDUAL BATTING	11 games Praytor (2/22-2/10)
Longest mitting Streak	11 games, Praytor (2/23-3/10)
Runs	3, 5x, last Praytor at College of Charleston (3/7)
RunsHits	
RunsHits	
Runs	3, 5x, last Praytor at College of Charleston (3/7)  3, 13x, last Hamiter and Pinckney vs. Stetson (3/14)  2, Hamiter vs. Wright State (2/26)  1, twice, last Jarvis vs. South Alabama (3/9)  1, 21x, last Denton vs. Stetson (3/13)  N/A  2, 5x, last Denton (3/12-13)  4, 4x, last Diodati vs. South Alabama (3/9)  2, Rose vs. Stetson (3/14)  3, 3x, last Hamiter vs. Stetson (3/12)
Runs	
Runs	
Runs	3, 5x, last Praytor at College of Charleston (3/7)  3, 13x, last Hamiter and Pinckney vs. Stetson (3/14)  2, Hamiter vs. Wright State (2/26)  1, twice, last Jarvis vs. South Alabama (3/9)  1, 21x, last Denton vs. Stetson (3/13)  N/A  2, 5x, last Denton (3/12-13)  4, 4x, last Diodati vs. South Alabama (3/9)  2, Rose vs. Stetson (3/14)  3, 3x, last Hamiter vs. Stetson (3/12)  3, 4x, last Jarvis vs. Jacksonville State (3/10)
Runs	3, 5x, last Praytor at College of Charleston (3/7)  3, 13x, last Hamiter and Pinckney vs. Stetson (3/14)  2, Hamiter vs. Wright State (2/26)  1, twice, last Jarvis vs. South Alabama (3/9)  1, 21x, last Denton vs. Stetson (3/13)  N/A  2, 5x, last Denton (3/12-13)  4, 4x, last Diodati vs. South Alabama (3/9)  2, Rose vs. Stetson (3/14)  3, 3x, last Hamiter vs. Stetson (3/12)  3, 4x, last Jarvis vs. Jacksonville State (3/10)  8.0, Smith vs. Stetson (3/13)
Runs	3, 5x, last Praytor at College of Charleston (3/7)  3, 13x, last Hamiter and Pinckney vs. Stetson (3/14)  2, Hamiter vs. Wright State (2/26)  1, twice, last Jarvis vs. South Alabama (3/9)  1, 21x, last Denton vs. Stetson (3/13)  N/A  2, 5x, last Denton (3/12-13)  4, 4x, last Diodati vs. South Alabama (3/9)  2, Rose vs. Stetson (3/14)  3, 3x, last Hamiter vs. Stetson (3/12)  3, 4x, last Jarvis vs. Jacksonville State (3/10)  8.0, Smith vs. Stetson (3/13)  4.1, McNairy vs. Wright State - GM 1 (2/27)
Runs	3, 5x, last Praytor at College of Charleston (3/7)  3, 13x, last Hamiter and Pinckney vs. Stetson (3/14)  2, Hamiter vs. Wright State (2/26)  1, twice, last Jarvis vs. South Alabama (3/9)  1, 21x, last Denton vs. Stetson (3/13)  N/A  2, 5x, last Denton (3/12-13)  4, 4x, last Diodati vs. South Alabama (3/9)  2, Rose vs. Stetson (3/14)  3, 3x, last Hamiter vs. Stetson (3/12)  3, 4x, last Jarvis vs. Jacksonville State (3/10)  8.0, Smith vs. Stetson (3/13)  4.1, McNairy vs. Wright State - GM 1 (2/27)  10, twice, last Smith vs. Stetson (3/13)  4, twice, last Lee at Jacksonville State (2/23)
Runs	3, 5x, last Praytor at College of Charleston (3/7)  3, 13x, last Hamiter and Pinckney vs. Stetson (3/14)  2, Hamiter vs. Wright State (2/26)  1, twice, last Jarvis vs. South Alabama (3/9)  1, 21x, last Denton vs. Stetson (3/13)  N/A  2, 5x, last Denton (3/12-13)  4, 4x, last Diodati vs. South Alabama (3/9)  2, Rose vs. Stetson (3/14)  3, 3x, last Hamiter vs. Stetson (3/12)  3, 4x, last Jarvis vs. Jacksonville State (3/10)  8.0, Smith vs. Stetson (3/13)  4.1, McNairy vs. Wright State - GM 1 (2/27)  10, twice, last Smith vs. Stetson (3/13)
Runs	3, 5x, last Praytor at College of Charleston (3/7)  3, 13x, last Hamiter and Pinckney vs. Stetson (3/14)  2, Hamiter vs. Wright State (2/26)  1, twice, last Jarvis vs. South Alabama (3/9)  1, 21x, last Denton vs. Stetson (3/13)  N/A  2, 5x, last Denton (3/12-13)  4, 4x, last Diodati vs. South Alabama (3/9)  2, Rose vs. Stetson (3/14)  3, 3x, last Hamiter vs. Stetson (3/12)  3, 4x, last Jarvis vs. Jacksonville State (3/10)  8.0, Smith vs. Stetson (3/13)  4.1, McNairy vs. Wright State - GM 1 (2/27)  10, twice, last Smith vs. Stetson (3/13)  4, twice, last Lee at Jacksonville State (2/23)
Runs	3, 5x, last Praytor at College of Charleston (3/7)  3, 13x, last Hamiter and Pinckney vs. Stetson (3/14)  2, Hamiter vs. Wright State (2/26)  1, twice, last Jarvis vs. South Alabama (3/9)  1, 21x, last Denton vs. Stetson (3/13)  (N/A)  2, 5x, last Denton (3/12-13)  4, 4x, last Diodati vs. South Alabama (3/9)  2, Rose vs. Stetson (3/14)  3, 3x, last Hamiter vs. Stetson (3/12)  3, 4x, last Jarvis vs. Jacksonville State (3/10)  8.0, Smith vs. Stetson (3/13)  4.1, McNairy vs. Wright State - GM 1 (2/27)  10, twice, last Smith vs. Stetson (3/13)  4, twice, last Lee at Jacksonville State (2/23)  1, twice, last Smith vs. Wright State - GM 2 (2/27)  14.0, Smith (2/27-3/13)  12.0, Lee (2/20-Present)
Runs	

#### **STARTS BY POSITION**

Pitcher (6) - Prielipp (1), Jean (4), Smith (4), Freeman (2), Shamblin (3), Ras (3)

Catcher (2) - Praytor (15), Hawk (2) First Base (1) - Williamson (17) Second Base (2) - Wilson (15), Jarvis (2)

**Third Base (1)** - Denton (17) **Shortstop (2)** - Jarvis (14), Eblin (3)

Left Field (4) - Hamiter (8), Wilson (1), Reeves (2), Tate (6) Center Field (4) - Rose (10), Wilson (1), Reeves (2), Pinckney (4)

Right Field (3) - Diodati (6), Hamiter (9), Pinckney (2)

Designated Hitter (4) - Heller (2), Patota (2), Diodati (11), Praytor (2)

#### CRIMSON TIDE AT A GLANCE

Overall Record	14-3
Current Streak	Won 2
Series Record	5-0-0
Home	11-2
Road	3-1
Neutral	0-0
Day/Night	10-2/4-1
vs. Top-25 Teams	0-0
In February	7-1
In March	7-2
In April	0-0
In May	0-0
In June	
vs. RHS/LHS	10-3/4-0
Alabama Scores First	
Comeback Wins	6
Losses After Leading	1
Extra Innings	2-0
One-Run Games	4-1
Two-Run Games	0-1
Leading After 6/7/8	10-1/10-0/9-0
Trailing After 6/7/8	3-2/2-2/1-3
Alabama Out-Hits Opponent	10-1
Opponent Out-Hits Alabama	
Two Teams Match on Hits	1-0

### LAST TIME IT HAPPENED

LAJI IIIVIL II	NAFFENEU
INDIVIDUAL	Back-to-Back Home Runs Alabama: Sam Praytor and Zane D
Four Hits in One Game	Opponent: Ethan Whitley and Wil LaFollet
Alabama: Brett Auerbach (4-7) vs. Lipscomb (March 6, 2020)  Opponent: Tanner Allen (4-6) of Mississippi State (April 14, 2019)	Back-to-Back-to-Back Home Runs
	Alabama: T.J. Reeves, Morgan McCullough and Tyler
Five Hits in One Game  Alabama: Brett Auerbach (5-5) vs. Northern Kentucky (March 8, 2019)	Opponent: Russ Sneed, Connor Powers and Ryan Duffy o
Opponent: John Cable (5-5) of Georgia (May 17, 2019)	Two Home Runs in the Same Inning
Six Hits in One Game	Alabama: Sam Praytor and Zane Denton vs. Tro Opponent: Ethan Whitley and Wil LaFollette of UT-Ma
Alabama: Has not occurred	
Opponent: Kendrick Moore of Arkansas (May 20, 1995)	Three+ Home Runs in the Same Inning Alabama: Reeves (2), McCullough, Gentry and Auerbach at Same
Three Runs in One Game	Opponent: Jacob Young, Nelson Maldonado and Wil Dalton of Flo
Alabama: Sam Praytor at College of Charleston (March 7, 2021) Opponent: Aaron Schunk of Georgia (May 17, 2019)	Home Run to Lead Off a Game
	Alabama: Peyton W Opponent: Casey Mai
Four Runs in One Game Alabama: Peyton Wilson vs. Middle Tennessee (Feb. 26, 2020)	,
Opponent: Will Holland of Auburn - GM 2 (April 21, 2018)	Home Run in Two Consecutive At-Bats Alabama: T.J. F
Five Runs in One Game	Opponent: Kaleb DeLaTorre of S
Alabama: Josh Rutledge vs. UIC (Feb. 27, 2010)	Home Run in Three Consecutive At-Bats
Opponent: Alec Sayre of Wright State - GM 1 (Feb. 27, 2021)	Alabama: G.W. K
Six+ Runs in One Game Alabama: Shy Craig Shiplay at Goorgia Southern (March 24, 1094)	Opponent: Tom Belza o
Alabama: 6 by Craig Shipley at Georgia Southern (March 24, 1984)	Pinch-Hit Home Run
Four RBI in One Game	Alabama: T.J. Ri Opponent: Tim
Alabama: Owen Diodati vs. South Alabama (March 9, 2021) Opponent: Kaleb DeLaTorre of South Alabama (March 9, 2021)	
	Home Run in 3 Straight Games Alabama: Co
Five RBI in One Game  Alabama: Hunter Alexander vs. Alabama A&M (March 14, 2018)	Aldudiid.
Opponent: Grae Kessinger of Ole Miss (March 17, 2019)	Home Run in 4 Straight Games
Two Players with Five RBI in One Game	Ālabama:
Alabama: Casey Hughston and Kyle Overstreet vs. Maryland Eastern Shore (Feb. 15, 2015)	Home Run in 5 Straight Games
Six RBI in One Game	Alabama: Kent
Alabama: Tyler Gentry vs. South Alabama (March 3, 2020)	Home Run in 6 Straight Games
Opponent: Cole Zabowski of Ole Miss (May 19, 2018)	Alabama: Kent
Seven RBI in One Game	Hit for the Cycle
Alabama: Cody Henry vs. Alcorn State (April 18, 2017)	Alabama: Josh Rutledge a
Eight RBI in One Game	Stole 3 Bases in One Game
Alabama: Andy Phillips at UAB (April 14, 1999)	Alabama: Brett A Opponent: Adam E
Nine+ RBI in One Game	
Alabama: 9 by Roberto Vaz at Aubum (April 12, 1997)	Stole 4 Bases in One Game Alabama: Scott McClanahai
Two Doubles in One Game	Opponent: Nick C
Alabama: William Hamiter vs. Wright State (Feb. 26, 2021)  Opponent: Cam Shepherd of Georgia (May 16, 2019)	Stole 5 Bases in One Game
	Alabama: Ted Willi
Three Doubles in One Game Alabama: Chandler Avant vs. New Mexico State (March 10, 2018)	Stole Home (Straight Steal)
Opponent: Tanner Allen of Mississippi State (April 14, 2019)	Alabama: Alex Kubal vs. Southea
Four Doubles in One Game	Opponent: Rys
Alabama: Mickey Kerns vs. Auburn (April 20, 1991)	Stole Home (Double Steal)
Two Triples in One Game	Alabama: Morgan McCullough (HP) and Walker McCleney (2B) at South Opponent: Robbie Glendinning (HP) and Kameron Misner (
Alabama: Georgie Salem vs. Mississippi Valley State - GM 2 (April 21, 2015)	
Three Triples in One Game	Perfect Game Alabama: Al Drumheller, John Collins and Brett Sullenberger a
Alabama: Ken Chapman vs. Samford (March 22, 1960)	Opponent:
Tura Hama Rima in One Inning	Nine-Inning No-Hitter
Two Home Runs in One Inning  Alabama: T.J. Reeves at Samford (April 9, 2019) (3rd inning)	Alabama: Justin Kamplain, Jay Shaw and Geoffrey Bramblett vs. Miss
	Seven-Inning No-Hitter
Two Home Runs in One Game  Alabama: Tyler Gentry vs. South Alabama (March 3, 2020)	Alabama: Vince Barra
Opponent: Kaleb DeLaTorre of South Alabama (March 9, 2021)	Opponent: Rob
Three Home Runs in One Game	Complete Game One-Hitter
Alabama: G.W. Keller vs. Vanderbilt (May 8, 1999)	Alabama: Lance Cormier v
Opponent: Tom Belza of Oklahoma State (May 29, 2009)	Opponent: Robe
Inside the Park Home Run	Complete Game Two-Hitter
Alabama: T.J. Reeves vs. Maine (March 19, 2019)  Opponent: Justin Christian of SE Missouri State (Feb. 22, 2003)	Alabama: Geoffrey Bramblett vs.  Opponent: Keaton McI
Grand Slam Home Run  Alabama: Owen Diodati vs. South Alabama (walkoff) (March 9, 2021)	Complete Game Three-Hitter Alabama: Charley Sullivan
Opponent: Reed Smith of Troy (April 2, 2019)	Opponent: Tommy
	Recorded 10+ Strikeouts
Walkott Home Run	
Walkoff Home Run  Alabama: Owen Diodati vs. South Alabama (9th inning) (March 9, 2021)	Alabama: 10 by Dylan Smit
Alabama: Owen Diodati vs. South Alabama (9th inning) (March 9, 2021)	Opponent: 10 by Scott E
Alabama: Owen Diodati vs. South Alabama (9th inning) (March 9, 2021) Opponent: Tate Blackman of Ole Miss (9th inning) (April 8, 2017)  Game-Winning Home Run	Opponent: 10 by Scott E
Alabama:         Owen Diodati vs. South Alabama (9th inning) (March 9, 2021)           Opponent:         Tate Blackman of Ole Miss (9th inning) (April 8, 2017)	Opponent: 10 by Scott E

Back-to-Back Home Runs  Som Prouter and Zone Ponton vs. Tray (March 2, 20)	24\
Alabama: Sam Praytor and Zane Denton vs. Troy (March 3, 20; Opponent: Ethan Whitley and Wil LaFollette of UT-Martin (Feb. 24, 20;	
Back-to-Back-to-Back Home Runs	
Alabama: T.J. Reeves, Morgan McCullough and Tyler Gentry at Samford (April 9, 20 Opponent: Russ Sneed, Connor Powers and Ryan Duffy of Mississippi State (May 2, 20)	
Two Home Runs in the Same Inning Alabama: Sam Praytor and Zane Denton vs. Troy (March 3, 2021) (3rd inning the Same Inning Sam	ıg)
Opponent: Ethan Whitley and Wil LaFollette of UT-Martin (Feb. 24, 2021) (8th innin	g)
Three+ Home Runs in the Same Inning Alabama: Reeves (2), McCullough, Gentry and Auerbach at Samford (April 9, 2019) (3rd inni Opponent: Jacob Young, Nelson Maldonado and Wil Dalton of Florida (March 30, 2019) (3rd inni	
Home Run to Lead Off a Game Alabama: Peyton Wilson vs. Troy (March 3, 20)	21)
Opponent: Casey Martin of Arkansas (March 24, 20	19)
Home Run in Two Consecutive At-Bats Alabama: T.J. Reeves at Samford (April 9, 20 Opponent: Kaleb DeLaTorre of South Alabama (March 9, 20)	
Home Run in Three Consecutive At-Bats	
Alabama: G.W. Keller vs. Niagara (March 7, 19' Opponent: Tom Belza of Oklahoma State (May 29, 20'	
	101
Pinch-Hit Home Run Alabama: T.J. Reeves at Florida (March 31, 20	
Opponent: Tim Rowe of Ole Miss (April 8, 20	17)
Home Run in 3 Straight Games       Alabama:     Cobie Vance (April 28-May 4, 20	18)
Home Run in 4 Straight Games Alabama: Kent Matthes (March 7-14, 20)	<u></u>
Home Run in 5 Straight Games Alabama: Kent Matthes (Feb. 22-March 3, 20)	09)
Home Run in 6 Straight Games Alabama: Kent Matthes (Feb. 22-March 3, 20)	
Hit for the Cycle Alabama: Josh Rutledge at South Alabama (April 22, 20)	09)
Stole 3 Bases in One Game	
Alabama: Brett Auerbach at UAB (March 10, 20: Opponent: Adam Engel of Louisville (March 9, 20:	
Stole 4 Bases in One Game	
Alabama: Scott McClanahan vs. Miami (Ohio) (Feb. 18, 20) Opponent: Nick Crawford of UAB (March 24, 20)	
Stole 5 Bases in One Game Alabama: Ted Williams vs. Samford (March 5, 19)	36)
Stole Home (Straight Steal)       Alabama:     Alex Kubal vs. Southeast Missouri State (Feb. 20, 20)       Opponent:     Ryan Ussery of UAB (April 10, 20)	
Stole Home (Double Steal)	
Alabama: Morgan McCullough (HP) and Walker McCleney (2B) at South Alabama - GM 1 (March 2, 20 Öpponent: Robbie Glendinning (HP) and Kameron Misner (CS) of Missouri (March 19, 20	
Perfect Game           Alabama:         Al Drumheller, John Collins and Brett Sullenberger at South Florida (March 31, 19)	
Opponent: Bruce Baudier of LSU (19)	<u>i/)</u>
Nine-Inning No-Hitter Alabama: Justin Kamplain, Jay Shaw and Geoffrey Bramblett vs. Mississippi Valley St. (March 8, 20	14)
Seven-Inning No-Hitter       Alabama:     Vince Barrantine at Auburn (March 27, 19)       Opponent:     Robert Earl Sidell of Ole Miss (19)	
Complete Game One-Hitter	
Alabama: Lance Cormier vs. Winthrop (March 4, 2001) (Copponent: Robert Tyler of Georgia (April 1, 20	
Complete Game Two-Hitter       Alabama:     Geoffrey Bramblett vs. Georgia Southern (June 1, 20 Opponent:       Keaton McKinney of Arkansas (May 2, 20 Opponent:	
Complete Game Three-Hitter	
Alabama: Charley Sullivan vs. Tennessee (March 15, 20 Opponent: Tommy Mace of Florida (March 29, 20	
Recorded 10+ Strikeouts	
Alabama:     10 by Dylan Smith vs. Stetson (March 13, 20)       Opponent:     10 by Scott Elgin of Lipscomb (March 6, 20)	

## LAST TIME IT HAPPENED...

Scored 5 Runs in One Inning Alabama: Opponent:	vs. South Alabama (f
Scored 6 Runs in One Inning Alabama: Opponent:	
Scored 7 Runs in One Inning Alabama: Opponent	vs
Scored 8 Runs in One Inning Alabama:	
Scored 9 Runs in One Inning Alabama:	vs. Maryland
Scored 10 Runs in One Inning	at College of C
Opponent:  Scored 11+ Runs in One Inning	S
Opponent:  Scored 12+ Runs in One Inning	11 by A
Opponent:  Recorded 6 Hits in One Inning	
Alabama: Opponent:  Recorded 7 Hits in One Inning	
Opponent:	vs. Ala
Alabama: Opponent:	
Alabama: Opponent:	
Recorded 10 Hits in One Inning Alabama: Opponent:	Auburn
Recorded 11+ Hits in One Inning Alabama: Opponent:	(Alabama record)
Made 3 Errors in One Game Alabama:	11 b vs. Wright S
Made 4 Errors in One Game Alabama:	
Opponent:  Made 5 Errors in One Game Alabama:	
Opponent:  Made 6 Errors in One Game Alabama:	
Opponent:  Made 8 Errors in One Game Alabama:	
Turned 3 Double Plays Alabama: Opponent:	
Turned 4 Double Plays Alabama:	
Turned 5 Double Plays Alabama:	
Turned a Triple Play Alabama:	
Opponent:	
	Alabama: Opponent:  Scored 6 Runs in One Inning Alabama: Opponent:  Scored 7 Runs in One Inning Alabama: Opponent:  Scored 8 Runs in One Inning Alabama: Opponent:  Scored 9 Runs in One Inning Alabama: Opponent:  Scored 10 Runs in One Inning Alabama: Opponent:  Scored 11+ Runs in One Inning Alabama: Opponent:  Scored 12+ Runs in One Inning Alabama: Opponent:  Recorded 6 Hits in One Inning Alabama: Opponent:  Recorded 7 Hits in One Inning Alabama: Opponent:  Recorded 8 Hits in One Inning Alabama: Opponent:  Recorded 9 Hits in One Inning Alabama: Opponent:  Recorded 10 Hits in One Inning Alabama: Opponent:  Recorded 10 Hits in One Inning Alabama: Opponent:  Recorded 11+ Hits in One Inning Alabama: Opponent:  Recorded 10 Hits in One Inning Alabama: Opponent:  Recorded 11- Hits in One Inning Alabama: Opponent:  Made 3 Errors in One Game Alabama: Opponent:  Made 5 Errors in One Game Alabama: Opponent:  Made 6 Errors in One Game Alabama: Opponent:  Made 8 Errors in One Game Alabama: Opponent:

Scored 5 Runs in One Inning Alabama: Opponent:	vs. South Alabama (March 9, 2021) (7th inning) (9th inning) Texas A&M (May 12, 2019) (1st inning)
Scored 6 Runs in One Inning Alabama: Opponent:	vs. Troy (March 3, 2021) (3rd inning) Arkansas (March 22, 2019) (2nd inning)
Scored 7 Runs in One Inning Alabama: Opponent:	<b>vs. Stetson (March 14, 2021) (3rd inning)</b> Ole Miss (March 17, 2019) (3rd inning)
Scored 8 Runs in One Inning Alabama: Opponent:	vs. Lipscomb (March 8, 2020) (4th inning) Oklahoma (March 3, 2018) (8th inning)
Scored 9 Runs in One Inning Alabama: Opponent:	vs. Maryland Eastern Shore (Feb. 15, 2015) (7th inning) Auburn (May 5, 2019) (8th inning)
Scored 10 Runs in One Inning Alabama: Opponent:	at College of Charleston (March 7, 2021) (3rd inning) South Alabama (April 22, 2009) (3rd inning)
Scored 11+ Runs in One Inning Alabama: Opponent:	11 vs. UAB (April 14, 2000) (7th inning) 11 by Auburn - GM 2 (April 21, 2018) (8th inning)
Scored 12+ Runs in One Inning Alabama: Opponent:	13 at Samford (April 9, 2019) 12 by Florida (March 19, 1989) (6th inning)
Recorded 6 Hits in One Inning Alabama: Opponent:	vs. Harvard (Feb. 28, 2020) (3rd inning) Arkansas (March 22, 2019) (2nd inning)
Recorded 7 Hits in One Inning Alabama: Opponent:	vs. Alabama A&M (March 14, 2018) (5th inning) Oklahoma (March 3, 2018) (8th inning)
Recorded 8 Hits in One Inning Alabama: Opponent:	<b>vs. Troy (March 3, 2021) (3rd inning)</b> Auburn (May 5, 2019) (8th inning)
Recorded 9 Hits in One Inning Alabama: Opponent:	vs. Canisius (Feb. 16, 2007) (7th inning) South Alabama (April 4, 1989) (3rd inning)
Recorded 10 Hits in One Inning Alabama: Opponent:	at UAB (April 14, 1999) (7th inning) Auburn (May 20, 1993) (SEC Tourney) (4th inning)
Recorded 11+ Hits in One Inning Alabama: Opponent:	(Alabama record) 11 at Samford (April 9, 2019) (3rd inning) 11 by Florida (1989)
Made 3 Errors in One Game Alabama: Opponent:	11 by Miami (CWS) (June 2, 1996) (3rd inning)  vs. Wright State - GM 1 (11 innings) (Feb. 27, 2021)  South Alabama (March 9, 2021)
Made 4 Errors in One Game Alabama: Opponent:	vs. Stetson (March 12, 2021) Troy (March 3, 2021)
Made 5 Errors in One Game Alabama: Opponent:	vs. Texas A&M (April 13, 2017) Auburn (May 10, 2015)
Made 6 Errors in One Game Alabama: Opponent:	at Texas-Arlington (March 2, 2008) Mississippi Valley State (April 1, 2009)
Made 8 Errors in One Game Alabama:	vs. Georgia (April 4, 1992)
Turned 3 Double Plays Alabama: Opponent:	vs. Middle Tennessee (Feb. 26, 2020) Harvard (Feb. 29, 2020)
Turned 4 Double Plays Alabama: Opponent:	at LSU (May 12, 2018) Auburn (April 12, 2014)
<b>Turned 5 Double Plays</b> Alabama:	vs. Kentucky (March 20, 2005) vs. Huntingdon (April 27, 1990
<b>Turned a Triple Play</b> Alabama: Ōpponent:	at UAB (March 21, 2017) Middle Tennessee (Feb. 25, 1997)

## 2021 RESULTS



#### **Crimson Tide Baseball** Game Results for Alabama (as of Mar 15, 2021) (All games)



Date	Opponent		Score	Inns	Overall	Conference	Pitcher of record	Attend	Time
Feb 19, 2021	MCNEESE	W	10-6	9	1-0-0	0-0-0	Prielipp (W 1-0)	1748	2:47
Feb 20, 2021	MCNEESE	W	4-3	9	2-0-0	0-0-0	Lee (W 1-0)	1764	2:54
Feb 21, 2021	MCNEESE	W	9-5	9	3-0-0	0-0-0	Hitt (W 1-0)	1764	2:45
Feb 23, 2021	at Jacksonville State	W	5-2	9	4-0-0	0-0-0	Green (W 1-0)	982	2:58
Feb 24, 2021	UTM	L	4-9	9	4-1-0	0-0-0	Giles (L 0-1)	1701	3:07
Feb 26, 2021	WRIGHT STATE	W	8-4	9	5-1-0	0-0-0	Ras (W 1-0)	1743	3:04
Feb 27, 2021	WRIGHT STATE-1	W	8-7	(11)	6-1-0	0-0-0	Lee (W 2-0)	-	4:06
Feb 27, 2021	WRIGHT STATE-2	W	1-0	7	7-1-0	0-0-0	Green (W 2-0)	1764	2:17
Mar 3, 2021	TROY	W	9-1	9	8-1-0	0-0-0	Shamblin (W 1-0)	1742	2:33
Mar 5, 2021	at Charleston	W	8-0	9	9-1-0	0-0-0	Ras (W 2-0)	620	2:32
Mar 6, 2021	at Charleston	L	0-1	9	9-2-0	0-0-0	Smith (L 0-1)	616	2:08
Mar 7, 2021	at Charleston	W	21-3	9	10-2-0	0-0-0	Jean (W 1-0)	637	3:10
Mar 9, 2021	SOUTH ALABAMA	W	11-8	9	11-2-0	0-0-0	Lee (W 3-0)	1764	3:10
Mar 10, 2021	JACKSONVILLE STATE	W	7-2	9	12-2-0	0-0-0	Shamblin (W 2-0)	1764	2:44
Mar 12, 2021	STETSON	L	2-4	9	12-3-0	0-0-0	Ras (L 2-1)	1747	2:29
Mar 13, 2021	STETSON	W	4-3	(12)	13-3-0	0-0-0	Lee (W 4-0)	1764	2:56
Mar 14, 2021	STETSON	W	9-4	9	14-3-0	0-0-0	Jean (W 2-0)	1764	2:52

<sup>\* =</sup> Conference game

<sup>()</sup> extra inning game

## **2021 GAMES SUMMARY**



#### Crimson Tide Baseball Games Summary for Alabama (as of Mar 15, 2021) (All games)



Score by Alabama Opponents	<b>1</b> 7 1		<b>2</b> 9 7	<b>3</b> 30 1	<b>4</b> 13 5	<b>5</b> 14 12	<b>6</b> 6 17	<b>7</b> 16 7	<b>8</b> 12 10	<b>9</b> 11 2	<b>EX</b> 2 0		otal 120 62		
	14-: 0-( 14-: 11-: 3-: 0-( 10-: 4-: 4-(	0 3 2 1 0 2 1				Afte 	t t t  r 8 le t	eadin railin tie eadin railin railin railin tie	9 9 9 9 9 9	10-1 3-2 1-0 10-0 2-2 1-1 9-0 1-3 3-0					
	nt start n gam n gam n gam a innin	es es es gs		10-3 4-3 0-3 5-3 2-0	1 1 1 0				2+	hon hom	ne ru e run	n IS	4-2 3-1 7-0		
	ts ns ns		2-: 1-: 3-:	2		Op		ent 0 1 	. hon		n	8-0 5-2 1-1			
	าร าร		7-0 3-0	0					1	error error	or	5-0 7-2 2-1			
			0-2 rui 3-5 rui 6-9 rui 10+ rui	าร าร		5- 6- 3- 0-0	1 1				o. mad	1	erro	or	4-1 6-1 4-1
	Opp	o. scor Sc	st innir ed in 1 ores fir ores fir	st		5-0 1-0 9-1 5-2	0 1		Out-hit opponent Out-hit by opponent Hits are tied						10-1 3-2 1-0
	<b>hen t</b> 0 -1	eam s 1 1-0	cores 2 0-1		3 -0	2-	-	5 1-0		5 -0	7 1-0		8 -0	9 3-0	10+ 3-0
	<b>hen c</b> 0 -0	oppon 1 1-1	<b>ent sc</b> 2 2-0		<b>s:</b> 3 -0	2- 2-		5 1-0		5 -0	7 1-0		8 -0	9 0-1	10+ 0-0
	<b>hen l</b> o 1 -0	eading 2 7-0	<b>g afte</b> i 3 9-0	4	4 )-1	5 9-		6 10-1		7 1-0	8 9-0				
	<b>hen t</b> 1 -0	railing 2 1-2	<b>g after</b> 3 1-2	4	4 -2	2-		6 3-2		7 -2	8 1-3				
	1	ied af 2 6-1	<b>ter:</b> 3 4-1		4 -0	3-	<del>5</del> ·0	6 1-0		7 -1	8 3-0				
Current wi Longest w Longest lo	inning	streal	k: 5												

Home attendance : 21029 ( 12 dates avg = 1752 ) Away attendance : 2855 ( 4 dates avg = 713 ) Total attendance: 23884 ( 16 dates avg = 1492 )

## 2021 TEAM GAME-BY-GAME

#### **Crimson Tide Baseball** Team Game-by-Game for Alabama (as of Mar 15, 2021) Batting (All games)

Date	Opponent	ab	r	h	rbi	2b	3b	hr	tb	bb	ibb	sb	cs	hbps	sac	sf	gdp	k	ро	а	е	lob	avg
Feb 19	MCNEESE	32	10	9	7	2	0	2	17	5	0	0	0	2	0	0	1	8	27	12	1	5	.281
Feb 20	MCNEESE	30	4	7	4	0	0	2	13	3	0	0	1	0	0	0	0	6	27	9	1	4	.258
Feb 21	MCNEESE	29	9	7	9	0	0	3	16	5	0	1	0	2	1	1	0	5	27	11	0	5	.253
Feb 23	at Jacksonville Stat	30	5	6	5	1	0	2	13	8	0	1	1	1	1	0	0	9	27	6	1	8	.240
Feb 24	UTM	34	4	8	3	1	1	0	11	5	0	0	0	0	0	0	1	8	27	10	1	8	.239
Feb 26	WRIGHT STATE	34	8	12	8	4	0	3	25	4	0	0	0	3	0	1	0	6	27	3	2	10	.259
Feb 27	WRIGHT STATE	39	8	9	7	1	0	0	10	11	0	0	0	2	0	0	0	10	33	9	3	13	.254
Feb 27	WRIGHT STATE	23	1	5	1	1	0	0	6	1	0	1	0	1	0	0	0	10	21	10	1	7	.251
Mar 3	TROY	37	9	12	7	3	0	3	24	4	0	0	0	1	0	0	1	4	27	12	1	9	.260
Mar 5	at Charleston	34	8	11	7	1	0	2	18	8	0	1	1	0	1	1	1	4	27	8	0	9	.267
Mar 6	at Charleston	35	0	9	0	1	0	0	10	5	0	1	1	0	0	0	0	9	24	9	1	13	.266
Mar 7	at Charleston	47	21	20	20	4	0	1	27	11	0	0	0	4	0	0	1	4	27	11	0	14	.285
Mar 9	SOUTH ALABAMA	39	11	13	10	3	1	1	21	2	0	0	0	1	0	0	1	12	27	10	0	6	.289
Mar 10	JACKSONVILLE ST	30	7	7	5	1	0	0	8	8	0	0	0	3	0	0	0	8	27	10	1	11	.285
Mar 12	STETSON	33	2	4	2	1	0	1	8	2	0	0	0	2	0	0	0	11	27	11	4	8	.275
Mar 13	STETSON	43	4	11	3	1	0	1	15	3	0	0	0	2	1	0	1	4	36	16	0	12	.273
Mar 14	STETSON	37	9	15	7	1	0	0	16	3	0	6	0	1	1	0	0	5	27	14	1	9	.282
Totals		586	120	165	105	26	2	21	258	88	0	11	4	25	5	3	7	123	465	171	18	151	.282

#### Crimson Tide Baseball Team Game-by-Game for Alabama (as of Mar 15, 2021) Pitching (All games)

Date	Opponent	ip	h	r	er	bb	so	2b	3b	hr	wp	bk	hbp	dp	ibb	score	w-l	sv	era
Feb 19	MCNEESE	9.0	12	6	6	2	12	4	0	0	1	1	1	0	0	10-6	1-0	0	6.00
Feb 20	MCNEESE	9.0	5	3	3	5	12	2	0	0	0	0	3	1	0	4-3	2-0	0	4.50
Feb 21	MCNEESE	9.0	10	5	5	2	11	2	0	0	0	0	2	1	0	9-5	3-0	1	4.67
Feb 23	at Jacksonville Stat	9.0	5	2	2	6	12	1	0	1	0	0	1	2	0	5-2	4-0	2	4.00
Feb 24	UTM	9.0	9	9	8	5	9	2	1	2	2	0	1	0	0	4-9	4-1	2	4.80
Feb 26	WRIGHT STATE	9.0	6	4	3	4	11	0	0	1	1	0	2	0	0	8-4	5-1	2	4.50
Feb 27	WRIGHT STATE	11.0	10	7	2	4	13	3	0	0	1	0	1	0	0	8-7	6-1	2	4.02
Feb 27	WRIGHT STATE	7.0	2	0	0	3	10	0	0	0	0	0	0	0	0	1-0	7-1	2	3.62
Mar 3	TROY	9.0	5	1	1	0	8	0	0	1	0	0	1	1	0	9-1	8-1	3	3.33
Mar 5	at Charleston	9.0	6	0	0	0	8	1	0	0	0	0	0	0	0	8-0	9-1	3	3.00
Mar 6	at Charleston	8.0	5	1	1	0	11	1	0	1	0	0	0	0	0	0-1	9-2	3	2.85
Mar 7	at Charleston	9.0	8	3	3	4	9	2	0	0	1	1	0	1	0	21-3	10-2	3	2.86
Mar 9	SOUTH ALABAMA	9.0	13	8	8	2	7	6	0	2	2	0	0	0	0	11-8	11-2	3	3.26
Mar 10	JACKSONVILLE ST	9.0	5	2	2	1	11	2	0	1	0	0	0	0	0	7-2	12-2	3	3.17
Mar 12	STETSON	9.0	5	4	1	3	7	1	0	1	1	0	0	1	0	2-4	12-3	3	3.02
Mar 13	STETSON	12.0	6	3	3	1	14	2	0	0	0	0	2	1	0	4-3	13-3	3	2.96
<u>Mar 14</u>	STETSON	9.0	7	4	2	2	9	2	0	1	1	0	1	0	0	9-4	14-3	3	2.90
Totals		155.0	119	62	50	44	174	31	1	11	10	2	15	8	0	120-62	14-3	3	2.90

PAGE 24 BASEBALL

### 2021 CUMULATIVE STATS



# Crimson Tide Baseball Overall Statistics for Alabama (as of Mar 15, 2021) (All games Sorted by Batting avg)



Record: 14-3 Home: 11-2 Away: 3-1 Conference: 0-0

Player	avg	gp-gs	ab	r	h	2b	3b	hr	rbi	tb	slg%	bb	hp	so	gdp	ob%	sf	sh	sb-att	ро	а	e f	ld%
William Hamiter	.364	17-17	66	12	24	5	0	0	17	29	.439	7	1	9	1	.427	1	0	0-1	18	1	0 :	1.000
Andrew Pinckney	.364	14-6	33	6	12	4	0	0	7	16	.485	1	2	7	0	.417	0	0	1-1	18	2	1	.952
Zane Denton	.353	17-17	68	17	24	3	0	6	14	45	.662	9	2	10	0	.443	0	0	0-0	9	28	3	.925
Jim Jarvis	.333	17-16	48	10	16	1	1	0	4	19	.396	12	3	4	1	.492	0	2	2-2	28	50	6	.929
Peyton Wilson	.296	17-17	71	18	21	1	0	5	11	37	.521	12	2	7	0	.407	1	0	4-4	22	39	2	.968
Owen Diodati	.268	17-17	56	15	15	1	1	4	14	30	.536	12	5	16	1	.438	0	0	0-1	10	0	1	.909
Sam Praytor	.231	17-17	65	14	15	4	0	3	14	28	.431	11	3	18	1	.367	0	0	1-1	137	13	1	.993
Drew Williamson	.212	17-17	66	13	14	2	0	1	9	19	.288	9	2	15	1	.325	0	1	1-1	145	10	0 :	1.000
Caden Rose	.158	15-10	38	4	6	1	0	1	8	10	.263	3	2	8	0	.250	1	1	2-3	17	4	0 :	1.000
T.J. Reeves	.500	4-4	12	2	6	1	0	1	1	10	.833	2	0	5	0	.571	0	0	0-0	8	0	1	.889
Jackson Tate	.333	8-6	21	3	7	1	0	0	2	8	.381	1	3	9	0	.440	0	1	0-0	7	0	0 :	1.000
Bryce Eblin	.167	5-3	12	0	2	1	0	0	1	3	.250	1	0	4	0	.231	0	0	0-0	3	7	1	.909
Will Patota	.125	5-2	8	2	1	1	0	0	3	2	.250	2	0	2	0	.300	0	0	0-1	0	0	0	.000
Johnny Hawk	.111	4-2	9	1	1	0	0	0	0	1	.111	1	0	3	1	.200	0	0	0-0	29	3	0 :	1.000
Davis Heller	.077	6-2	13	3	1	0	0	0	0	1	.077	5	0	6	1	.333	0	0	0-0	6	0	0 :	1.000
Totals	.282	17	586	120	165	26	2	21	105	258	.440	88	25	123	7	.396	3	5	11-15	465	171	18	.972
Opponents	.211	17	564	62	119	31	1	11	56	185	.328	44	15	174	5	.283	6	3	8-11	438	144	20	.967

LOB - Team (151), Opp (105). DPs turned - Team (8), Opp (12). CI - Team (0), Opp (2). Picked off - Wilson 1.

#### (All games Sorted by Earned run avg)

Player	era	w-I	app gs	cg	sho	sv	ip	h	r	er	bb	so	2b	3b	hr	b/avg	wp	hp	bk s	sfa s	sha_
Chase Lee	0.00	4-0	6 0	0	0/0	1	12.0	5	0	0	4	17	2	0	0	.135	0	3	0	0	1
Connor Shamblin	1.17	2-0	3 3	0	0/0	0	15.1	9	2	2	0	15	2	0	1	.167	0	1	0	0	0
Antoine Jean	1.45	2-0	4 4	0	0/0	0	18.2	12	8	3	11	19	0	0	1	.188	3	3	0	2	0
Dylan Smith	2.13	0-1	4 4	0	0/1	0	25.1	16	6	6	5	32	2	0	1	.188	0	0	0	1	2
William Freeman	2.31	0-0	3 2	0	0/0	1	11.2	11	3	3	0	8	3	0	1	.239	1	0	0	0	0
Tyler Ras	3.60	2-1	4 3	0	0/1	0	20.0	14	11	8	5	16	4	0	2	.189	1	2	0	0	0
Jacob McNairy	4.20	0-0	6 0	0	0/1	0	15.0	17	9	7	2	13	8	0	1	.274	0	1	0	0	0
Connor Prielipp	0.00	1-0	1 1	0	0/0	0	5.0	4	0	0	0	8	1	0	0	.211	0	0	1	0	0
Hunter Ruth	0.00	0-0	1 0	0	0/0	0	1.0	0	0	0	0	1	0	0	0	.000	0	0	0	0	0
Landon Green	1.12	2-0	5 0	0	0/1	0	8.0	3	1	1	2	12	1	0	1	.120	0	1	0	0	0
Brock Guffey	4.26	0-0	5 0	0	0/0	1	6.1	8	3	3	5	11	3	0	0	.296	2	0	0	1	0
Grayson Hitt	6.14	1-0	4 0	0	0/1	0	7.1	7	6	5	2	9	2	0	0	.259	1	3	0	2	0
Jake Eddington	7.71	0-0	3 0	0	0/0	0	4.2	5	4	4	3	6	1	0	1	.263	2	0	0	0	0
Eli Giles	14.54	0-1	3 0	0	0/0	0	4.1	8	8	7	3	6	2	1	2	.381	0	0	1	0	0
Brayden Rowe	27.00	0-0	1 0	0	0/0	0	0.1	0	1	1	2	1	0	0	0	.000	0	1	0	0	0
Totals	2.90	14-3	17 17	0	2/2	3	155.0	119	62	50	44	174	31	1	11	.211	10	15	2	6	3
Opponents	5.92	3-14	17 17	0	1/1	3	146.0	165	120	96	88	123	26	2	21	.282	18	25	3	3	5

PB - Team (2), Praytor 2, Opp (4). Pickoffs - Team (6), Jean 2, Ras 1, Green 1, Smith 1, Praytor 1, Opp (1). SBA/ATT - Praytor (7-9), Smith (3-3), Shamblin (1-2), Jean (1-2), Hawk (1-2), Guffey (1-1), Giles (1-1), Freeman (1-1), McNairy (0-1).

## 2021 CUMULATIVE STATS



# Crimson Tide Baseball Overall Statistics for Alabama (as of Mar 15, 2021) (All games Sorted by Fielding pct)



Player	С	ро	a	е	fld%	dp	sba	csb	sba%	pb	ci
Drew Williamson	155	145	10	0	1.000	4	0	0		0	0
Johnny Hawk	32	29	3	0	1.000	0	1	1	.500	0	0
Caden Rose	21	17	4	0	1.000	1	0	0		0	0
William Hamiter	19	18	1	0	1.000	0	0	0		0	0
Jackson Tate	7	7	0	0	1.000	0	0	0		0	0
Antoine Jean	6	2	4	0	1.000	0	1	1	.500	0	0
Davis Heller	6	6	0	0	1.000	1	0	0		0	0
Connor Shamblin	3	0	3	0	1.000	0	1	1	.500	0	0
Grayson Hitt	2	1	1	0	1.000	0	0	0		0	0
Landon Green	2	1	1	0	1.000	0	0	0		0	0
Tyler Ras	1	0	1	0	1.000	0	0	0		0	0
Brock Guffey	1	0	1	0	1.000	0	1	0	1.000	0	0
Chase Lee	1	0	1	0	1.000	0	0	0		0	0
Sam Praytor	151	137	13	1	.993	1	7	2	.778	2	0
Peyton Wilson	63	22	39	2	.968	3	0	0		0	0
Andrew Pinckney	21	18	2	1	.952	1	0	0		0	0
Jim Jarvis	84	28	50	6	.929	5	0	0		0	0
Zane Denton	40	9	28	3	.925	2	0	0		0	0
Owen Diodati	11	10	0	1	.909	0	0	0		0	0
Bryce Eblin	11	3	7	1	.909	0	0	0		0	0
T.J. Reeves	9	8	0	1	.889	0	0	0		0	0
Dylan Smith	5	2	2	1	.800	0	3	0	1.000	0	0
Jacob McNairy	3	2	0	1	.667	0	0	1	.000	0	0
Connor Prielipp	0	0	0	0	.000	0	0	0		0	0
Jake Eddington	0	0	0	0	.000	0	0	0		0	0
William Freeman	0	0	0	0	.000	0	1	0	1.000	0	0
Hunter Ruth	0	0	0	0	.000	0	0	0		0	0
Brayden Rowe	0	0	0	0	.000	0	0	0		0	0
Will Patota	0	0	0	0	.000	0	0	0		0	0
Eli Giles	0	0	0	0	.000	0	1	0	1.000	0	0
Totals	654	465	171	18	.972	8	8	3	.727	2	0
Opponents	602	438	144	20	.967	12	11	4	.733	4	2

Hitting minimums - 1 Games 50% of Games 1.0 AB/Game 1.0 TPA/Game Pitching minimums - 1 Games 10 IP

PAGE 26 BASEBALL

## 2021 TEAM MISCELLANEOUS STATS (OVERALL)



# Crimson Tide Baseball Miscellaneous Stats for Alabama (as of Mar 15, 2021) (All games)



Multiple Hit Games	2	3	4	5+	Total
William Hamiter	4	4	-	-	8
Peyton Wilson	5	2	-	-	7
Zane Denton	4	3	-	-	7
Jim Jarvis	4	-	-	-	4
Andrew Pinckney	2	2	-	-	4
Jackson Tate	3	-	-	-	3
Drew Williamson	1	1	-	-	2
Sam Praytor	2	-	-	-	2
Owen Diodati	2	-	-	-	2
T.J. Reeves	1	1	-	-	2
Caden Rose	1	-	-	-	1
Bryce Eblin	1	-	-	-	1
TEAM	30	13	0	0	43

<b>Multiple RBI Games</b>	2	3	4	5+	Total
William Hamiter	5	1	-	-	6
Owen Diodati	1	-	3	-	4
Sam Praytor	2	1	1	-	4
Zane Denton	4	-	-	-	4
Andrew Pinckney	-	2	-	-	2
Peyton Wilson	2	-	-	-	2
Caden Rose	1	1	-	-	2
Drew Williamson	-	1	-	-	1
Will Patota	-	1	-	-	1
TEAM	15	7	4	0	26

Hitting Streaks	Longest	Current
Sam Praytor	11	1
Jim Jarvis	9	2
Zane Denton	8	-
William Hamiter	6	2
Owen Diodati	6	3
Peyton Wilson	5	2
Jackson Tate	4	-
Drew Williamson	3	1
Andrew Pinckney	3	3
T.J. Reeves	2	1
Caden Rose	2	1
Davis Heller	1	-
Will Patota	1	-
Bryce Eblin	1	1
Johnny Hawk	1	-

<b>Reached Base Streaks</b>	Longest	Current
Jim Jarvis	15	15
William Hamiter	14	2
Sam Praytor	12	2
Peyton Wilson	10	2
Drew Williamson	10	1
Owen Diodati	9	9
Zane Denton	8	-
Andrew Pinckney	7	7
Caden Rose	5	2
Jackson Tate	5	-
Davis Heller	3	-
T.J. Reeves	2	1
Johnny Hawk	2	2
Will Patota	1	-
Brvce Eblin	1	1

### UNIVERSITY OF ALABAMA / CRIMSON TIDE / BASEBALL




1 Jackson Tate

OF • 6-0 • 210 • Montgomery, Ala. Lawson State C.C./Park Crossing



4 Connor Prielipp

SOPHOMORE LHP • 6-3 • 205 • Tomah, Wis.



**5** Tyler Ras

RHP • 6-4 • 205 • Middletown, N.J. Middletown North



7 Caden Rose

INF/OF • 5-10 • 175 • Madison, Ala. Bob Jones



Peyton Wilson

UTL • 5-9 • 180 • Hoover, Ala. Hoover



Brayden Rowe

RHP • 6-0 • 190 • Warrior, Ala. Corner



INF • 5-10 • 185 • San Diego, Calif. Clairemont



11 William Hamiter

OF/INF • 5-11 • 190 • Tuscaloosa, Ala. Northridge



12 Johnny Hawk

R-SENIOR
C • 5-9 • 190 • McClelland, Iowa.
Iowa Western C.C./Creighton Prep



13 Bryce Eblin

INF • 5-11 • 175 • Greenwood, Ind. Center Grove



14 Antoine Jean

SOPHOMORE —— LHP • 6-1 • 180 • Montreal, Quebec École Édouard-Montpetit




**16** / Owen Diodati

OF • 6-3 • 210 • Niagara Falls, Ontario A.N. Myer



18 Drew Williamson

INF • 6-4 • 230 • Brewton, Ala. T.R. Miller



19 / Sam Praytor

R-JUNIOR
C • 5-10 • 200 • Helena, Ala.
Helena



ZN Logan Morris

RHP • 6-2 • 200 • Madison, Ala. James Clemens



**21** Andrew Pinckney

OF • 6-3 • 205 • Peachtree City, Ga.
McIntosh



**22** / T.J. Reeves

OF • 5-10 • 205 • Birmingham, Ala. Hueytown



23 / Dylan Ray

RHP/INF • 6-3 • 225 • New Market, Ala. Bob Jones



**24** Grant Knipp

C • 6-2 • 210 • Louisville, Ky. Louisville Male



25 Dylan Smith


RHP • 6-2 • 180 • Stafford, Texas Stafford

### UNIVERSITY OF ALABAMA / CRIMSON TIDE / BASEBALL



**26 Grayson Hitt**FRESHMAN -

LHP • 6-3 • 195 • Germantown, Tenn. Houston



**27** Chase Lee

RHP • 6-0 • 170 • McCalla, Ala. McAdory



**28** / Eli Giles

FRESHMAN
RHP • 5-10 • 180 • Mobile, Ala.
Faith Academy




**29** Connor Shamblin

RHP • 6-1 • 195 • Lakeland, Tenn. Briarcrest Christian



**31** William Freeman

RHP • 6-1 • 225 • Semmes, Ala. Jones County J.C./Faith Academy




**31** Will Portera

FRESHMAN

INF • 5-10 • 190 • Memphis, Tenn.

Memphis University School



**32** Will Patota


JUNIOR

OF • 6-3 • 235 • Suwanee, Ga.
So. Union State C.C./Pinecrest Aca.




**34** Jacob McNairy

RHP • 6-2 • 200 • Athens, Ala. Athens



**35** Jake Eddington

RHP • 6-2 • 195 • Doniphan, Mo.
Doniphan



**37** Hunter Ruth

RHP • 6-2 • 195 • Gainesville, Fla. Palm Beach St. C.C./Florida/Buchholz



**4** ☐ ✓ Brock Guffey

LHP • 6-1 • 180 • Hoover, Ala. Hoover



42 Davis Heller

SOPHOMORE

INF/RHP • 6-8 • 240 • Gilbert, Ariz.
South Mountain C.C./Mesquite



**44** Zane Denton

INF • 6-0 • 200 • Brentwood, Tenn. Ravenwood



**4A** Landon Green

R-SOPHOMORE
RHP • 6-1 • 200 • Helena, Ala.
Helena



Brad Bohannon

HEAD COACH Fourth Season
 Berry College, 1998



15 / Jason Jackson

 ASST. COACH -Fourth Season Florida State, 2000



3 / Jerry Zulli

— ASST. COACH -Fourth Season New Orleans, 2002



Jack Hoehl

DIR. OF OPS. Fourth Season Auburn, 2012