Eight NCAA Regional Appearances (1971, 1974, 1975, 1978, 1980, 1986, 1987, 2016)

2021 SCHEDULE / RESULTS

OVERALL: 8-3 | C-USA: 0-0 | H: 6-0 | A: 1-3 | N: 1-0 FEBRUARY (4-2)

FEDRUA	KI (4-2)	
21	vs. Air Force%	W, 18-1
22	at LSU	L, 7-16
23	at UL-Lafayette	L, 0-2
26	SOUTHERN	W, 9-2
27	SOUTHERN	W, 5-1
28	SOUTHERN	W, 12-4
MARCH	(4-1)	
2	at UL-Lafayette	L, 2-7
5	MCNEESE STATE	W, 11-0
6	MCNEESE STATE	W, 4-3
7	MCNEESE STATE	W, 14-4 (8)
9	at ULM	W, 10-3
12	No.1 ARKANSAS	6 p.m.
13	No.1 ARKANSAS	2 p.m.
14	No.1 ARKANSAS	1 p.m.
16	No. 4 OLE MISS	6 p.m.
17	No. 4 OLE MISS	2 p.m.
19	at Tulane	6 p.m.
20	at Tulane	2 p.m.
21	at Tulane	1 p.m.
23	ULM	6 p.m.
26	at Southern Miss*	6 p.m
27	at Southern Miss*^	2 p.m.
27	at Southern Miss*^	DH2
28	at Southern Miss*	1 p.m.
APRIL (0-0)	
1	UAB*	6 p.m.
2	UAB*^	2 p.m.
2	UAB*^	DH2
3	UAB*	1 p.m.
9	at Rice*	6 p.m.
10	at Rice*^	DH1
10	at Rice*^	DH2
11	at Rice*	1 p.m.
16	SOUTHERN MISS*	6 p.m.
17	SOUTHERN MISS*^	2 p.m.
17	SOUTHERN MISS*^	DH2
18	SOUTHERN MISS*	1 p.m.

24	MARSHALL* ^	2 p.m.
24	MARSHALL*^	DH2
25	MARSHALL*	1 p.m.
30	at Middle Tennessee*	6 p.m.
MAY (o-	·o)	
1	at Middle Tennessee*^	1 p.m.
1	at Middle Tennessee*^	DH2
2	at Middle Tennessee*	1 p.m.

MARSHALL*

23

at FIU* 6 p.m. at FIU*^ 8 1 p.m. at FIU*^ 8 DH₂ at FIU* 9 1 p.m. 11 at LSU 6:30 p.m. UTSA* 6 p.m 14 UTSA*^ 2 p.m 15 15 UTSA*^ DH2 UTSA* 16 1 p.m. 20 OLD DOMINION 6 p.m. 21 OLD DOMINION 6 p.m.

% Games played at LSU in Alex Box Stadium ^ C-USA Seven-Inning Doubleheaders

C-USA Tournament (Ruston, La.)

* Conference USA games

All Times CT

26-30

Louisiana Tech Bulldogs (8-3) vs. No. 1 Arkansas Razorbacks (10-0)

March 12-14 • 6 p.m. | 2 p.m. | 1 p.m. • Ruston, La. • J.C. Love Field at Pat Patterson Park



LOUISIANA TECH
2021 Record 8-3
Last 5/10 Games 4-1/7-3
All-Time vs. Arkansas 6-25

Head Coach: Lane Burroughs (5th) Record at LA Tech 128-73



 ARKANSAS

 2021 Record
 10-0

 Last 5/10
 5-0/10-0

 All-Time vs. LA Tech
 25-6

Head Coach: Dave Van Horn (19th) Record at Arkansas 710-389

How to Follow the Diamond Dogs

TV/Video StreamRadio (Fri. & Sun. | Sat.)Play-by-PlayLive StatsCox Sports TV/ESPN+KNBB 99.3 FM | Skyview 1 Z107.5 FMDave Nitzlatechsports.com

Cox Sports TV Talent

Producer	Play-by-Play	Color
Gary Kirby	Brett Dolan	Troy Eklund

First Pitch

- Louisiana Tech will ride a four-game winning streak into a weekend home series against No. 1 Arkansas starting on Friday night. The Bulldogs search for their first win versus a top-ranked team in program history during the three-game home series against the 10-0 Razorbacks.
- LA Tech is 0-14 in program history against top-ranked opponents, dropping five of those contests by two runs or less. The Bulldogs last played a No. 1 team in 2010, which is when the 'Dogs dropped a pair of games at No. 1 Texas.
- Tech's most recent victory over a top-five opponent came against the Razorbacks in 2007. The Diamond Dogs defeated No. 4 Arkansas 9-2 on Feb. 3, 2007, in the old Love Shack. Former LA Tech third baseman Courtney Jones went 3-for-4 with four RBI and two runs scored in the win.
- LA Tech earned its first true road victory of the season on Tuesday with a 10-3 come-from-behind triumph at ULM. The 'Dogs trailed 3-1 entering the seventh, but Tech's bats came alive as the Bulldogs tallied seven runs on five hits, three walks and an HBP. Right after Tech took a 4-3 lead, left fielder Philip Matulia cleared the bases with a three-run triple to push the lead to 7-3.
- Relievers Tanner Knight and Greg Martinez provided outstanding performances in relief on Tuesday, combining to tally 10 strikeouts while allowing just one earned run in 7.1 innings on the mound. Martinez nailed down the final 10 outs of the game to earn his second pitching victory of the season. The 10 combined strikeouts between the bullpen duo made it the first time since May 10, 2019, that Bulldog relievers combined to tally 10 punchouts of opposing batters.
- With a walk in Tuesday's win at ULM, senior slugger Steele Netterville extended his on-base streak to 22 games dating back to last season. Netterville's bases-loaded walk put the Bulldogs in the lead for good on Tuesday night.
- •The last Conference USA team to defeat the Razorbacks has three more opportunities to update its claim this weekend. LA Tech defeated No. 10 Arkansas 12-7 at Baum-Walker Stadium on March 9, 2019. A pair of Masons former Diamond Dogs Mason Mallard and Mason Robinson combined for two homers, seven RBI and three runs scored in the road victory.
- LA Tech has been dominate at its new ballpark in 2021, winning all six games at the new Love Shack while outscoring opponents 55-14. Tech has won by margins of 11, 10, eight and seven runs in home games this year.
- Bulldog Philip Matulia has had a breakout season so far for LA Tech, leading the team in batting average (.429), RBI (13), triples (two), slugging percentage (.743) and OPS (1.218).
- Senior centerfielder Parker Bates was one of just two non-Power Five players to be named a Preseason First-Team All-American by the NCBWA.

LA Tech's Weekend Rotation

Friday	Saturday	Sunday
Jonathan Fincher	Ryan Jennings	Jarret Whorff
LHP • 6-3 • 240 • R-Jr./2L	RHP • 6-0 • 180 • R-Jr./RS	RHP • 6-3 • 195 • Sr./1L
Shreveport, La.	New Braunfels, Texas	Cypress, Texas
W-L: 2-0	W-L: 1-0	W-L: 2-1
ERA: 1.20	ERA: 3.65	ERA: 2.76
IP: 15.0	IP: 12.1	IP: 16.1
K/BB: 22/4	K/BB: 14/2	K/BB: 13/4

Arkansas' Weekend Rotation

Peyton Pallette	Zebulon Vermillion	Lael Lockhart
RHP • 6-1 • 175 • So.	RHP • 6-4 • 230 • Sr.	LHP • 6-3 • 220 • Gr.
Benton, Ark.	Prairie Village, Kan.	Friendswood, Texas
1-0 • 1.35 ERA	0-0 • 3.86 ERA	1-0 • 2.77 ERA
3 GS • 13.1 IP	2 GS • 9.1 IP	3 GS • 13.0 IP
26 K • 5 BB	6 K • 6 BB	19 K ⋅ 6 BB

LATECHSPORTS.COM

6 p.m.

Series History (Arkansas)

ARKANSAS LEADS 6-25

Last 10 games in the series: Arkansas leads 7-3

YEAR	SCORE	LOCATION
2007	Arkansas, 6-2	Home
2008	Arkansas, 9-8	Neutral
2010	Arkansas, 5-4 (10)	Away
2012	Arkansas, 6-5 (10)	Neutral
2016	LA Tech, 3-2	Away
2017	LA Tech, 4-3	Home
2017	Arkansas, 13-10	Home
2019	Arkansas, 4-2	Away
2019	LA Tech, 12-7	Away
2019	Arkansas, 11-0	Away

DIBaseball Top 25

Posted March 8, 2021

- 1 Arkansas
- 2 Vanderhilt
- 3 Mississippi State

4 - Ole Miss

- 5 Florida
- 6 UCLA
- 7 Georgia Tech
 - 8 Miami
- 9 Texas Tecb
- 10 Louisville
- 11 TCU
- 12 South Carolina
- 13 Oklahoma State
- 14 East Carolina
- 15 Tennessee
- 16 Oregon State
- 17 Boston College
- 18 Virginia Tech
 - 19 Texas
- 20 Florida Atlantic

21 - LSU

- 22 UC Santa Barbard
 - 23 West Virginia
 - 24 Arizona
 - 25 Notre Dame
- *Previous/Future LA Tech opponents

Baseball America Top 25

Posted March 8, 2021

1 - Arkansas

- 2 Mississippi State
 - 3 Vanderbilt

4 - Ole Miss

- 5 Miami
- 6 Florida
- 7 Georgia Tech
 - 8 UCLA 9 - TCU
- 10 South Carolina
 - 11 Texas Tech
- 12 Virginia Tech
- 13 Boston College
- 14 East Carolina
 - 15 Louisville
 - 16 Arizona
- 17 Oregon State
- 18 North Carolina
- 19 Oklahoma State
 - 20 Texas
 - 21 Virginia
 - 22 Michigan
 - 23 Tennessee 24 - Alabama
- 25 Florida Atlantic *Previous/Future LA Tech opponents

Bulldog Notes and Nuggets

GUESS WHO'S BACK...BACK AGAIN

All six of Louisiana Tech's seniors from the 2020 season – Manny Garcia, Bryce Fagan, Hunter Wells, Kyle Griffen, Tyler Follis and Parker Bates – are returning for the Diamond Dogs in 2021. The Bulldogs turned down multiple offers to play professional baseball in order to return to Ruston for one last season. The returning seniors have combined for 124 wins in over four years in a Bulldog uniform, including a 39-win season in 2018.

BACK IN THE SHACK

In Tech's 9-2 win over Southern on Feb. 26, a run of 675 days without playing a home game on campus came to a welcomed end. It had been since April 23, 2019, that Louisiana Tech's baseball program had played a home game on campus. On April 25, 2019, an EF-3 tornado roared through Ruston, causing major damage to LA Tech's baseball, softball, soccer and tennis complexes. LA Tech's baseball, softball and tennis programs will all play in their new facilities this spring. Tech's 11-0 win over McNeese State on Friday, March 5, marked the first time in 682 days that the Bulldogs had played a home game on campus with fans in the stands. The 'Dogs welcomed fans back to the Love Shack with a sweep of the Cowboys this past weekend. The Bulldogs walked off their final game in the old J.C. Love Field at Pat Patterson Park 5-4 over Little Rock before the tornado struck Ruston in the early hours of April 25, 2019.

NEW HOME, SAME SPOT

The corner of Alabama Avenue and Tech Drive was the home of the former J.C. Love Field at Pat Patterson Park for 38 years. The Diamond Dogs posted an 843-460-1 record at the 48-year-old facility before the 2019 tornado caused its destruction. Lucky for longtime LA Tech Baseball fans, the new "Love Shack" will remain in the exact same location. Alltime records from the old facility will carry over with the new J.C. Love Field. With six wins already this season, LA Tech can tally win No. 850 in a big way with the No. 1 Hogs in Ruston.

NEW ARMS IN RUSTON

Louisiana Tech added eight newcomers to its 2021 roster in the fall, all of which were pitchers. Four of the new Bulldogs are junior-college transfers and four are first-year students from high schools in Georgia, Maryland and Texas. Two of LA Tech's new pitchers are southpaws, giving the Bulldogs seven left-handed pitchers on this year's roster. Landon Tomkins, Tanner Knight, Nick Ellis, Cade Hodges and Wesley Kreger have all already made their debuts in a LA Tech uniform.

IT'S AN HONOR

After posting a breakout season in 2020, returning senior Parker Bates collected <u>four</u> Conference USA Preseason Player of the Year honors. Collegiate Baseball, D1Baseball, Baseball America and Conference USA named Bates their Preseason POTY. Other accolades for Bates include third-team Preseason All-American honors from Collegiate Baseball and Preseason All-Conference USA honors from Perfect Game Baseball. D1Baseball also listed Bates as its No. 18 prospect from the C-USA for the 2021 MLB Draft. The Tyler, Texas native recorded a .422/.531/.891 (AVG/OBP/SLG) triple-slash line during the shortened 2020 season.

WALK THIS WAY

Taylor Young has been a tough out since he arrived in Ruston for the 2018 season. After entering his junior season 11th in program history with 84 walks, he recorded 10 walks in the shortened 2020 season to move up to tie for seventh in the all-

Senior centerfielder Parker Bates was just one of two non-Power Five players named a Preseason First-Team All-American by the NCBWA.



Bulldog Notes and Nuggets

before five walks in his first 11 games moved him into sixth place alone with 99 free passes. LA Tech's record holder in walks, Toronto Blue Jays' manager Charlie Montoyo (1985-87), has a strong grip on first place with 172 bases on balls.

MR. RELIABLE

In 2019's regular season finale, LA Tech reliever and swiss-army knife Kyle Griffen rewrote the Diamond Dog record books with his 33rd pitching appearance of the year. The crafty lefty broke the previous eight-year record held by Caleb Dudley (32 posts in 2011). Griffen notched eight pitching appearances in 2020 to tie for sixth in program history at 71. The left-hander would need just seven appearances to tie for second place at 78, but he still has a way to go to catch Dudley's LA Tech record of 110 appearances. The southpaw that "always posts," according to head coach Lane Burroughs, has recorded four appearances and one start already this season, moving up to 75 career pitching appearances.

NO PAIN, NO GAIN

One of head coach Lane Burroughs' favorite statistics every season is how his batters have a knack for getting on base via the HBP. LA Tech has led Conference USA in hit-by-pitches five of the past six seasons – (35 in 2020, 94 in 2019, 103 in 2018, 84 in 2016 and 89 in 2015). Tech's 2017 mark ranks first in program history. LA Tech tallied 35 HBPs in the COVID-19-shortened 2020 season, which was eight more than the second-place Southern Miss Golden Eagles had a year ago. Parker Bates moved into second place alone after wearing one in Tech's season opener against Air Force at Alex Box Stadium in Baton Rouge. Bates was then plunked on Feb. 27 against Southern, moving into a tie with Brent Diaz for first place. The centerfielder broke the record with an HBP against McNeese State this past Saturday in the bottom of the first, moving up to 34 career HBPs. Bates was hit again the next day to extend his new record total to 35 HBPs. Teammate and outfield partner Steele Netterville wore two pitches on Feb. 27 against Southern, moving into a tie for third place in school history.

Rank	Player	HBPs
1	Parker Bates	35
2	Brent Diaz	33
<u>T-3</u>	Cullen Simmons	31
<u>T-3</u>	Steele Netterville	31
5	Matt Combs	30
6	Tanner Huddleston	29
<u>T-7</u>	Nick Cauley	28
<u>T-7</u>	John Brandon	28
<u>T-7</u>	Taylor Love	28
10	Albie Goulder	26

UP TO THE CHALLENGE

Since 2016, the Bulldogs have played 41 games against opponents ranked inside the top 25, including three contests this past season. The Diamond Dogs are 23-18 in those games against ranked opponents, going 2-1 against top-25 foes in 2020. LA Tech has five victories over ranked SEC opponents – three against Arkansas, one against Texas A&M and one against LSU. Under head coach Lane Burroughs, the Bulldogs are 12-11 against ranked competition, sweeping No. 24 UL-Lafayette on the road before dropping a contest to No. 11 LSU in 2020. Earlier this year, the Diamond Dogs jumped ahead 6-2 at No. 11 LSU before the Tigers' bats heated up to pull away from Tech with a 16-7 victory. LA Tech will get five straight opportunities to earn a win over a top-five team with No. 1 Arkansas and No. 4 Ole Miss coming to town.

Philip Matulia has recorded a hit in eight straight games for the Bulldogs. He leads LA Tech with five multi-hit games and five multi-RBI games in 2021.



2021 C-USA Standings

	School	Overall	Pct.	C-USA	Pct.
	EAST				
	Old Dominion	9-3	0.750	0-0	0.000
	No. 20 Florida Atlantic	8-3	0.727	0-0	0.000
	Charlotte	8-3	0.727	0-0	0.000
	FIU	4-6	0.400	0-0	0.000
	WKU	4-7	0.364	0-0	0.000
)	Marshall	1-2	0.333	0-0	0.000
	WEST				
	Louisiana Tech	8-3	0.727	0-0	0.000
	Middle Tennessee	7-3	0.700	0-0	0.000
	UTSA	5-3	0.625	0-0	0.000
5.	UAB	6-5	0.545	0-0	0.000
	Southern Miss	6-5	0.545	0-0	0.000
	Rice	5-6	0.455	0-0	0.000

C-USA Preseason Poll



EAST

- 1. Florida Atlantic (10)
- 2. Old Dominion (1)
- 3. FIU (1)
- 4. WKU
- 5. Charlotte
- 6. Marshall

WEST

- 1. Southern Miss (10)
- 2. Louisiana Tech (2)
- 3. Rice
- 4. Middle Tennessee
- 5. UTSA
- 6. UAB

(first place votes in parentheses)

2021 C-USA Preseason Team

- SP Gabe Shepard, So., Southern Miss
- SP Hunter Gregory, Jr., Old Dominion
- SP Walker Powell, Sr., Southern Miss
- RP Hunter Stanley, Sr., Southern Miss
- C J Paul Fullerton, Sr., UAB
- IF Derek Cartaya, R-Sr., FIU
- IF Brett Coker, So., Middle Tennessee
- IF Braden Comeaux, Sr., Rice
- IF Hunter Wells, Sr., Louisiana Tech
- IF Taylor Young, Sr., Louisiana Tech
- OF Parker Bates, Sr., Louisiana Tech
- OF Bobby Morgensen, Sr., Florida Atlantic
- OF Gabe Montenegro, Jr., Southern Miss
- DH/UT Mitchell Hartigan, So., Florida Atlantic
- DH/UT Davis Sims, Sr., WKU



Quick Facts

Bulldog Notes and Nuggets

GENERAL

Ticket Office:

Location:Ruston, La.Founded:1894Enrollment:11,197 (As of Fall 2020)Colors:Blue & RedNickname:Bulldogs

Affiliation: NCAA Division I Conference: Conference USA Years in Conference: **Eighth Season** Dr. Les Guice President: **Athletic Director:** Dr. Eric A. Wood Mary Kay Hungate SWA: FAR: Dr. Donna Thomas **Sport Administrator** Gerald Jordan

(318) 257-3631

STADIUM INFORMATION

Home Facility: (New) J.C. Love Field at Pat Patterson Park
Home Record: 849-460-1 (.648)
Largest Crowd: 3,311 (3/15/17 vs. UL-Lafayette)
Capacity: TBA
Surface: Fieldturf
Dimensions: 315-387-325

COACHING STAFF

Head Coach: Lane Burroughs Mississippi College, 1995 (BA) - 1996 (MS) Alma Mater: Record at LA Tech: 128-73 (Fifth Year) Career Record: 241-186 (8 Years) Associate Head Coach (Pitching): Mike Silva Bellevue/East Central Univ. (Okla.) Alma Mater: Years at LA Tech: Third Year Asst. Coach/Recruiting Coord: Mitch Gaspard Alma Mater: UL-Lafavette (1989) Years at LA Tech: Second Year Assistant Coach: Matt Miller Alma Mater: Louisiana Tech (2019) Years at LA Tech: Second Year

ATHLETIC COMMUNICATIONS

Assoc. AD/Communications: Malcolm Butler **Baseball Contact:** Tyler Hotz Hotz's Office: (318) 257-5305 Hotz's Cell: (318) 265-1948 Hotz's Email: thotz@latech.edu Media Relations Office: (318) 257-3144 Media Relations Fax: (318) 257-3757 Official Athletic Website: LATechSports.com Office Address: Louisiana Tech Athletics

Media Relations P.O. Box 3166, Ruston, LA

71270

WE ARE..."LOUISIANA TECH"

WE ARE..."LA TECH"

WE ARE..."Bulldogs" & "'Dogs" WE ARE..."Diamond Dogs"

WE ARE <u>NOT</u> "LTU," "LaTECH" OR "Dawgs"

LADIES AND GENTLEMEN...THE WEEKEND

Louisiana Tech has been on fire during weekend games this season, holding a perfect 7-0 record while outscoring opponents 73-15. Tech has tallied hit totals of 18, 17, 14, 12 and 11 in five of those seven games, failing to crack the 10-hit mark just twice in weekend competition. LA Tech's pitching staff has also performed well over the weeknd, combining to strikeout 73 opposing batters while allowing just 18 walks. Six of those walks came in just one contest against Southern on Feb. 28.

MAKING A "STATE" MENT

Since Burroughs' first season in Ruston in 2017, the 'Dogs are 32-13 (.711) against in-state opponents. LA Tech's stellar performances against Louisiana schools continued in 2020, posting a 5-1 record in the shortened campaign. Tech won eight games in 2018 and 2019 against in-state opponents with its best winning percentage (.727) coming in 2018 after an 8-3 record versus in-state foes. Despite some early season schedule changes, the Bulldogs are still scheduled to play five more games against Louisiana schools in 2021 – Tulane (three), LSU (one) and ULM (two). LA Tech swept Southern University and McNeese State at home and dropped two games on the road to UL-Lafayette and one away from the Love Shack at No. 11 LSU. Tech's recent victory at ULM gave the 'Dogs their first road win of the season.

LA Tech's Record Against In-State Opponents Under Burroughs

2017	4-2
2018	8-3
2019	8-4
2020	5-1
2021	7-3

WELLS TWO AWAY FROM TRIPLES' RECORD

Hunter Wells is not only one of the six Bulldog seniors who returned for the 2021 season, but he's also one on the verge of rewriting the LA Tech record books. Wells batted .324 during the 2020 season and smacked the seventh triple of his career, moving him into a tie for sixth place in program history. In his first game back at the Love Shack on Feb. 26, Wells laced a triple to right center for the eighth triple of his career, moving into a tie for third place with former Bulldogs Jac Adcock, Bobby Brasher and Dale Holman. The Katy, Texas native now needs just one three-bagger to move into a tie for first with John Cassibry (1969-72) and Bill Laird (1963-65).

BOMB SQUAD

The Bulldogs ranked No. 4 in the nation in 2020 with 26 home runs as a team. LA Tech tallied eight more homers than the next closest Conference USA opponent (Florida Atlantic – 18). The Diamond Dogs swept the top-three spots in the C-USA for individual home run leaders. Bates (eight), Netterville (six) and Young (five) rounded out the top three for the conference. Bates' eight dingers ranked tied for third in the nation this past season. Through 11 games in 2021, the 'Dogs have tallied 17 round-trippers as a team. Bulldogs Taylor Young (four), Steele Netterville (three), Hunter Wells (three), Parker Bates (two), Manny Garcia (two) and Philip Matulia (two) have all recorded multiple home runs this season.

Rank	Team	2020 Home Runs
1	Ole Miss	37
2	Tennessee	31
3	NC State	28
4	Louisiana Tech	26

This Week in LA Tech Baseball

THU MON WED TUE **GAME DAY GAME DAY GAME DAY GAME DAY** vs. No. 1 Arkansas vs. No. 1 Arkansas vs. No. 1 Arkansas at ULM (J.C. Love Field) (J.C. Love Field) (J.C. Love Field) (Warhawk Field) 2 p.m. 1 p.m. 6 p.m. W, 10-3

History Against No. 1 Teams

		Bulldog Notes and Nugge
T-5	Wake Forest	24
<u>T-5</u>	Murray State	24
<u>T-7</u>	Texas Tech	23
<u>T-7</u>	Fresno State	23
<u>T-7</u>	Portland	23
<u>T-10</u>	Virginia	22
<u>T-10</u>	Alabama	22
<u>T-10</u>	Kentucky	22

KINGS OF THE HILL

Bulldog pitchers led the way in multiple Conference USA pitching categories in 2020, including team ERA (3.03), opposing batting average (.205), fewest hits allowed (112), fewest runs allowed (64), fewest earned runs allowed (50) and fewest hit batters (seven). Starting pitcher Jarret Whorff tied for a league-best three wins while recording 13 strikeouts and allowing just four extra-base hits over 23.1 innings pitched. Both Whorff and Tech's Jonathan Fincher ranked inside the top 10 in the C-USA in opposing batting average. Fincher finished sixth with a .174 average against him, while Whorff placed just a place behind in seventh with a .172 opposing average.

ets

PUTTING UP O'S

LA Tech's pitching staff posted four shutouts in the shortened 2020 season, which tied for fifth in the NCAA. The Bulldogs shut out four different opponents a year ago, blanking Southeastern Louisiana (2-0), No. 24 UL-Lafayette (10-0), Troy (9-0) and Maine (19-0). Whorff recorded the win in two of Tech's shutouts, including spinning the Bulldogs' only complete-game shutout of the 2020 season against the Troy Trojans. The Bulldogs recorded their first shutout of 2021 against McNeese State on Friday, March 5.

Rank	Team	Shutouts
<u>T-1</u>	Georgia Southern	6
<u>T-1</u>	Duke	6
<u>T-3</u>	Auburn	<u>5</u>
<u>T-3</u>	UC Santa Barbara	<u>5</u>
<u>T-5</u>	Louisiana Tech	4
<u>T-5</u>	Stetson	4
<u>T-5</u>	West Virginia	4
<u>T-5</u>	Clemson	4
<u>T-5</u>	Kennesaw State	4
<u>T-5</u>	Georgia	4
<u>T-5</u>	Vanderbilt	4

A CLEAN SLATE

After announcing a schedule with a record-setting 37 home games in November, the Diamond Dogs announced changes to their 2021 schedule in January. Due to Big Ten Conference COVID-19 protocols, the Bulldogs replaced their opening weekend series at home against Illinois with an opening weekend trip to Baton Rouge. LA Tech also added eight Conference USA contests to its schedule, boosting the number of conference games from 24 to 32. The Diamond Dogs will play three-day, four-game conference weekends with one day including a doubleheader. The doubleheaders will consist of two seven-inning matchups. Other key changes include moving both I-20 showdowns against ULM to March. LA Tech will also close the season by hosting Old Dominion instead of Rice in a pair of games that will not count toward conference standings.

THE GOLDEN VOICE OF THE BULLDOGS

Longtime Louisiana Tech play-by-play announcer Dave Nitz enters his 46th season calling LA Tech baseball games. Nitz remains the longest tenured active play-by-play voice in college baseball.

1. Dave Nitz (Louisiana Tech - 46 years)

T-2. Jim Ellis (Mississippi State – 43 years)

T-2. David Kellum (Ole Miss – 43 years)

T-2. John Cox (Southern Miss – 43 years)

5. Mike Reis (Southern Illinois – 42 years)

LA TECH IS...0-14

	<u>Bulldogs s</u>	earching for first victory over a top-	<u>ranked opponent</u>
	YEAR	SCORE	LOCATION
	1975	Texas, 6-2	Neutral
	1983	Texas, 6-4	Away
	1983	Texas, 9-4	Away
	1983	Texas, 7-6 (11)	Away
	1991	LSU, 10-3	Away
	1991	LSU, 13-6	Home
	1996	LSU, 6-1	Away
	1997	LSU, 8-2	Away
	1997	LSU, 13-1	Home
	2003	Rice, 4-3	Home
	2003	Rice, 5-3	Home
	2003	Rice, 12-0	Home
	2010	Texas, 10-9	Away
	2010	Texas, 13-2	Away
1			

Record While Wearing...

LA Tech has worn six different uniform combinations in 2021.

Combination*	Record	Dates Worn
Pin-Pin-Blue	2-0	2/26; 3/5
White-White-Blue	2-0	2/27; 3/6
Baby Blue-Baby Blue-Red	2-1	2/22; 2/28; 3/7
Red-Gray-Blue	2-0	2/21; 3/10
Blue-Gray-Blue	0-1	2/23
Black-Gray-Blue	0-1	3/2

Combinations go jersey top-pants-accessories*

2021 C-USA Players of the Week

DATE	NAME (HITTER/PITCHER) SCHOOL
March 8	Manny Garcia (Co-Hitter) LA Tech
March 8	Carter Trice (Co-Hitter) Old Dominion
March 8	Shane Daughety (Pitcher) UTSA
March 1	Zach Keenan (Pitcher) Middle Tennessee
March 1	David McCabe (Hitter) Charlotte
Feb. 23	Hunter Stanley (Pitcher) Southern Miss
Feb. 23	Nolan Schanuel (Hitter) Florida Atlantic



A FAMILIAR FACE

Bates is on the verge of climbing up the all-time lists in the LA Tech record book in multiple categories, including games played in a Bulldog uniform. With an extra year of eligibility, Bates (175 games played) is within striking distance of setting the all-time record for career games at Louisiana Tech, needing to play in 58 games during the 2021 season to set a new program record. Bates has started in his past 150 appearances as a Bulldog, starting every game dating back to the 2018 season opener.

Rank	Player	Games Played
<u>T-1</u>	T.J. Soto	221
<u>T-1</u>	Wade Robinson	221
<u>T-1</u>	Alex Williams	221
4	Jay Adcock	213
5	Albie Goulder	211
6	Jeff Best	206
7	Daniel Robinson	204
<u>T-8</u>	Carl Boyd	202
<u>T-8</u>	Chris Loy	202
10	Bre'shon Kimbell	201

FAMOUS BULLDOGS AND LADY TECHSTERS

Louisiana Tech is full of famous alumni, both inside and outside of the sports world. Some famous LA Tech alums include the following:

Name	Profession/Connection to LA Tech
Terry Bradshaw	NFL Hall of Famer; 4x Super Bowl Champion
Karl Malone	NBA Hall of Famer; 14x NBA All-Star
Charlie Montoyo	Current Blue Jays' Manager
Kim Mulkey	Current Baylor Women's Basketball Coach; 3x NCAA Champion
Paul Millsap	Current Denver Nugget; 4x NBA All-Star
Teresa Weatherspoon	NCAA Champion at Tech (1988); Women's Basketball Hall of Famer
Trace Adkins	Country Singer
Kix Brooks	Country Singer
Phil Robertson	"Duck Dynasty" star; Former LA Tech quarterback
Sonja Hogg	Coached Tech's Women's Basketball Team to Two National Titles
Josh Scobee	Former NFL Kicker
Matt Stover	Former NFL Kicker: Super Bowl Champion

Numerical Roster

No.	Name	Ht.	Wt.	Pos.	B/T	Yr./Exp.	Hometown (Previous School)
1	Manny Garcia	6-0	200	OF/INF	R/R	Sr./2L	Caguas, Puerto Rico (Northeast Texas CC)
2	Parker Bates	6-1	205	OF	L/R	Sr./4L	Tyler, Texas (Tyler Legacy HS)
3	Alex Ray	5-10	170	INF	R/R	Sr./1L	Apopka, Fla. (Tallahassee CC)
4	Cade Gibson	6-2	195	LHP	L/L	R-Sr/RS	Ruston, La. (LSU-Shreveport)
5	Cole McConnell	6-1	200	INF	L/L	So./1L	Beaumont Tex. (West Brook HS)
6	Kyle Griffen	5-10	165	LHP	L/L	Sr./4L	Sulphur, La. (Sulphur HS)
7	Adarius Myers	5-10	185	OF	R/R	R-So./1L	Seminary, Miss. (Seminary HS)
8	Taylor Young	5-9	170	INF	R/R	SR./3L	West Monroe, La. (West Monroe HS)
9	Hunter Wells	5-10	185	INF	S/R	R-Sr./3L	Katy, Texas (Tyler JC)
10	Logan McLeod	5-10	185	INF	R/R	So./1L	Sour Lake, Texas (Hardin-Jefferson HS)
11	Jorge Corona	6-2	192	C	R/R	So./1L	Miami, Fla. (Miami Killian HS)
12	Philip Matulia	6-2	205	OF/RHP	L/R	Jr./2L	Houston, Texas (St. Thomas HS)
13	Tyler Follis	6-4	190	RHP	R/R	Sr./4L	Sulphur Springs, Texas (Sulphur Springs HS)
14	Casey Ouellette	6-2	170	INF/RHF	P R/R	So./1L	Pflugerville, Tex. (Hendrickson HS)
<u>15</u>	Shemar Page	6-3	220	RHP/INF		Sr./1L	Raleigh, Miss. (Pearl River CC)
16	Ryan Jennings	6-0	180	RHP	R/R	R-Jr./RS	New Braunfels, Tex. (Wharton JC)
17	CJ McWilliams	5-9	165	INF/OF		Fr./HS	Haughton, La. (Haughton HS)
18	Bryce Wallace	6-2	185	OF	L/L	R-So./1L	Bastrop, La. (Ouachita Christian HS)
19	Jackson Slaughter	6-0	190	C	R/R	R-Fr./RS	El Dorado Hills, Calif. (Oak Ridge HS)
20	Nick Ellis	5-10	170	LHP	L/L	Jr./TR	Keller, Texas (Odessa College)
21	Joseph Carbone	6-1	175	LHP	L/L	R-Fr./RS	Cypress, Tex. (Cypress Christian HS)
25	Jarret Whorff	6-3	195	RHP	R/R	Sr./1L	Winnsboro, Tex. (Panola College)
26	Kyle Crigger	6-2	180	INF	R/R	Sr./1L	Corinth, Miss. (Itawamba CC)
28	Evan Lewis	6-2	185	RHP	R/R	Fr./HS	Severna Park, Md. (Severna Park HS)
29	Bryson Bales	6-2	175	LHP	L/L	R-Fr./RS	Round Rock, Tex. (Cedar Ridge HS)
30	Steele Netterville	6-2	230	OF	R/R	Sr./3L	Shreveport, La. (C.E. Byrd HS)
31	Cade Hodges	6-1	215	RHP	R/R	Jr./TR	Brookhaven, Miss. (Pearl River CC)
32	Kyle Hasler	6-0	190	C	R/R	So./1L	Chandler, Ariz. (Hamilton HS)
33	Beau Billings	6-4	225	RHP	L/R	Jr./2L	Houston, Texas (Cypress Falls HS)
<u>34</u>	Tanner Knight	6-5	180	RHP	R/R	Jr./TR	Eupora, Miss. (East Central CC)
36	Greg Martinez	6-3	205	RHP	R/R	So./1L	Southwest Ranches, Fla. (Archbishop McCarthy HS)
37	Bryce Fagan	6-4	210	RHP	R/R	R-Sr./2L	Petal, Miss. (Jones County JC)
38	Landon Tomkins	6-3	200	RHP	R/R	Jr./TR	Brandon, Miss. (Hinds CC)
39	Mason Kelley	6-1	200	RHP	R/R	Fr./HS	Bullard, Texas (Bullard HS)
40	Seth Traweek	6-5	210	RHP	R/R	So./1L	West Monroe, La. (Ouachita Christian School)
42	Zachary Green	6-0	170	LHP	L/L	Fr./HS	Hoschton, Georgia (Mill Creek HS)
44	Ben Brantley	6-3	205	1B/DH	L/R	So./1L	Hernando, Miss. (Hernando HS)
45	Wesley Kreger	6-8	230	RHP	R/R	Fr./HS	Georgetown, Texas (Georgetown HS)
47	Jonathan Fincher	6-3	240	LHP	L/L	R-Jr./2L	Shreveport, La. (CE Byrd HS)
48	Jack Payne	6-4	215	RHP	R/R	So./1L	San Antonio, Tex. (Clark HS)

Pronunciation Guide

7 – Adarius Myers (uh-DARE-ee-us)

10 – Logan McLeod - (Mih-CLOUD)

11 – Jorge Corona (George)

12 - Philip Matulia (muh-TOOL-yuh)

14 – Casey Ouellette (OH-let)

15 – Shemar Page (shih-MAR)

21 – Joseph Carbone (Car-bone)

37 – Bryce Fagan (FEY-gen, g as in gun)

40 - Seth Traweek (TRAY-wick)

45 - Wesley Kreger (Kr-EH-ger)

ALPHABETICAL ROSTER

Alphabetical Roster

Bryson Bales

Parker Bates 2

33 **Beau Billings**

Ben Brantley 44

21 **Joseph Carbone**

11 **Jorge Corona**

26 **Kyle Crigger**

Nick Ellis 20

37 **Bryce Fagan**

47 Jonathan Fincher

13 **Tyler Follis**

1 **Manny Garcia**

4 **Cade Gibson**

42 **Zachary Green**

6 **Kvle Griffen**

32 **Kyle Hasler**

31 **Cade Hodges**

16 **Ryan Jennings**

39 **Mason Kelley**

34 **Tanner Knight**

45 **Wesley Kreger** 28 **Evan Lewis**

36 **Greg Martinez**

12 **Philip Matulia**

5 **Cole McConnell**

10 Logan McLeod

17 **CJ McWilliams**

Adarius Myers 7

30 **Steele Netterville**

14 **Casey Ouellette**

15 **Shemar Page**

48 **Jack Payne**

3 Alex Rav

19 Jackson Slaughter

38 **Landon Tomkins**

Seth Traweek 40

18 **Bryce Wallace**

Hunter Wells 9

25 **Jarrett Whorff**

8 **Taylor Young**

Coaching Staff



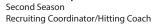
Head Coach #23 Lane Burroughs Fifth Season



Associate Head Coach



Assistant Coach #24 Mitch Gaspard





Assistant Coach

#22 Matt Miller Second Season **Assistant Coach**

Roster Breakdown

BY CLASS

Seniors (13)

Hunter Wells (RS), Cade Gibson (RS), Bryce Fagan (RS), Manny Garcia, Parker Bates, Alex Ray, Kyle Griffen, Taylor Young, Tyler Follis, Shemar Page, Jarret Whorff, Kyle Crigger, Steele Netterville

Juniors (8)

Ryan Jennings (RS), Jonathan Fincher (RS), Philip Matulia, Beau Billings, Nick Ellis, Cade Hodges, Landon Tomkins, Tanner Knight

Sophomores (11)

Adarius Myers (RS), Bryce Wallace (RS), Cole McConnell, Logan McLeod, Jorge Corona, Casey Ouellette, Jack Payne, Kyle Hasler, Greg Martinez, Seth Traweek, Ben Brantley

Freshmen (8)

Jackson Slaughter (RS), Joseph Carbone (RS), Bryson Bales (RS), Zachary Green, Evan Lewis, Mason Kelley, Wesley Kreger, CJ

BY HOME STATE

Texas	10
Louisiana	
Mississippi	
<u>Florida</u>	:
Arizona	
California	
Georgia	
Maryland	
Puerto Rico	

Head Coach Lane Burroughs



Louisiana Tech head baseball coach Lane Burroughs enters his fifth season coaching the Bulldogs in 2021 after two of the most tumultuous years in Louisiana Tech history.

Burroughs led the 'Dogs to an 11-6 record in 2020 before the public health threat of COVID-19 resulted in the cancellation of the remainder of the season. The Bulldogs were getting ready to face off with Middle Tennessee in Jackson, Mississippi, when they got the news of the cancellation. Tech went 5-1 against other Louisiana schools in 2020.

Burroughs has amassed 109 victories through his first three years, more than any Tech baseball coach in their first three seasons.

In 2019, Burroughs led LA Tech to a 34-24 overall record, including a 17-13 mark in Conference USA. Though a mid-April tornado forced the Bulldogs out of J.C. Love Field at Pat Patterson Park, Louisiana Tech still finished the regular season strongly with a victory over then-no. 15 LSU and series wins over FIU and Western Kentucky. LA Tech picked up four wins over ranked teams in 2019, defeating Arkansas, LSU, and Florida Atlantic.

The 2019 campaign also saw two Bulldogs make their way into Major League Baseball. The Oakland Athletics drafted pitcher David Leal in the 38th round, and the Tampa Bay Rays signed Mason Mallard as a free agent after the draft.

In 2018, Burroughs led the Bulldogs to a 39-20 record - including a program record 21 victories in conference play - en route to the second seed in the Conference USA Tournament after the team was picked to finish seventh in the preseason poll. Under his leadership, the Bulldogs won 18 true road games (sixth-most in NCAA, and most in C-USA) for the first time since 1982. Tech also finished a perfect 5-0 in league series on the road.

Tech also claimed several signature victories in 2018, including wins over Power 5 foes in then No. 9 Texas A&M and Cal, as Tech claimed The Frisco Classic Championship Title. Burroughs also led the Bulldogs to a road series win over then No. 9 Southern Miss, finishing as the only team to beat the Golden Eagles in a regular-season series in 2018.

Burroughs continued his home success, leading the Bulldogs to 18 home victories, marking the first time that a Tech team posted 18 wins at home and on the road in the same season since 1982.

With a new-look roster, featuring eight brand new starting position players, Burroughs paced the Tech offense, finishing the regular season second in OBP, runs scored, hits, RBI, doubles, triples and total bases.

In his first year in Ruston, Burroughs registered a 36-20 inaugural season in 2017, leading the 'Dogs to their first back-to-back 35+ win seasons in more than 25 years for the program.

In 2017, Tech drew a record number of season ticket holders that saw a 22-7 record in Ruston. The Bulldogs also held the nation's longest home winning streak after knocking off nationally-ranked Arkansas on February 28.

Burroughs saw three players selected in the 2017 MLB Draft, as pitcher Nate Harris (Conference USA Pitcher of the Year), catcher Brent Diaz (Johnny Bench Award Finalist) and outfielder Raphael Gladu (First Team All-Conference USA) all heard their names called to compete at the next level.

Burroughs joined the LA Tech family after spending the past four years as the head baseball coach at Northwestern State, where he compiled 113 wins and led the Demons to three straight 30-win seasons from 2014-16.

In his final three seasons in Natchitoches, Burroughs guided Northwestern State to a 97-73 record and qualified for the Southland Conference Tournament each year, while the Demons averaged 19.7 conference wins in that span.

Burroughs replaced Greg Goff, who led LA Tech to a 67-47 record in two seasons and the program's first NCAA Regional appearance in 29 years before accepting the position of head coach at the University of Alabama last week.

In 2016, the Meridian, Mississippi, native led Northwestern State to a 33-24 record, while the Demons recorded back-to-back seasons of 20 Southland Conference victories and ended the season No. 47 in the NCAA Ratings Percentage Index (RPI).

After being named head coach at Northwestern State in 2013, Burroughs was tasked with the job of rebuilding the historic baseball program and delivered soon after taking over the helm. Burroughs guided the Demons to the largest turnaround in Southland Conference history after NSU increased its league win total from 2013 to 2014 by 14 to finish third in the

Southland, while NSU also tied the school record for the largest increase in total wins from a previous season with 17 more victories than the previous season.

Prior to being named the Demons skipper in 2013, Burroughs spent a total of 17 years as an assistant coach at Mississippi College (1996), East Mississippi Community College (1997), Northwestern State (1998), Southern Miss (1999-2007), Kansas State (2008) and Mississippi State (2009-12). In all, the 21-year veteran has coached in the SEC, Big 12, Conference USA and Southland Conference.

Burroughs coached eight NCAA Regional tournament teams as an assistant.

During his playing career, Burroughs spent two years at Meridian Community College where he helped lead the Eagles to back-to-back Region 23 championships and the NJCAA College World Series in 1993. From 1994-95, Burroughs was an outfielder and catcher for Mississippi College and earned first team All-Gulf South Conference honors.

Burroughs studied pre-law at Mississippi College, where he earned his bachelor's degree in 1995, before earning his master's in social sciences in 1996.

Burroughs and his wife, Susan, have three children: Parker Grace, Camryn Laine and Thomas Jackson. Burroughs spent four seasons as the recruiting coordinator and assistant under John Cohen at Mississippi State from 2009-12, while the new LA Tech skipper also brings nine years of Conference USA experience with him to Ruston after he spent time on Corky Palmer's staff at Southern Miss from 1999-2007. Burroughs served as the hitting coach, recruiting coordinator and infield coach for the Golden Eagles and helped lead Southern Miss to six NCAA Regional appearances in nine seasons before spending one year coaching in the Big 12 as an assistant at Kansas State.

Early in his coaching career, Burroughs also spent the 1998 season as an assistant under Cohen, who was the head coach at Northwestern State, as the two helped lead the Demons to 40 wins and a Southland Conference title.

Burroughs began his coaching career in 1996 as a graduate assistant at Mississippi College before spending the 1997 season as an assistant at East Mississippi Community College.

As an assistant, Burroughs has coached eight NCAA Regional tournament teams. During his playing career, Burroughs spent two years at Meridian Community College where he helped lead the Eagles to back-to-back Region 23 championships and the NJCAA College World Series in 1993. From 1994-95, Burroughs was an outfielder and catcher for Mississippi College and earned first team All-Gulf South Conference honors.

Burroughs studied pre-law at Mississippi College, where he earned his bachelor's degree in 1995, before earning his master's in social sciences in 1996.

Burroughs and his wife, Susan, have three children: Parker Grace (19), Camryn Laine (17) and Thomas Jackson (13).

BULLDOG TRENDS UNDER BURROUGHS

The Opposition

. (

The New Home of the Bulldogs




A NEW HOME IN 2021

On Nov. 21, 2019, Louisiana Tech officials presented their vision for the future of Bulldog and Lady Techster baseball, softball and soccer.

The new home for baseball will remain at its traditional location -- the corner of Tech Drive and West Alabama -- and will include an indoor practice facility. The estimated capacity is 2,500 with all chairback seats, as well as right-field berm seating that students recommended.

"The entire landscape of our athletic facilities is being taken to an entirely new level. The same can be said for our recruitment and development of our current and future student athletes. We are so thankful to everyone that worked so diligently and tirelessly to make this a possibility," head coach Lane Burroughs said. "It has been a long process since that awful night in April, but our people have stood firm and patiently worked every day to see us come out better than before. Our loyalty, patience and persistence will allow us to reap benefits in the future. It's a great day to be a Bulldog and Lady Techster."

Construction on the new facilities for baseball, softball, and soccer began after January



1, 2020. The Bulldogs practiced for the first time in their new facility on Feb. 9. The facility will include four luxury suites, a spacious press box, the Origin Bank Baseball Complex and hitting facility, and coaches' offices as well as other enhancements to Tech's new facility. LA Tech played its first home game in the facility on Feb. 26, 2021, in a 9-2 win over Southern. While fans were not allowed into the stadium due to the fire marshall's orders, many members of the Louisiana Tech Baseball fan base watched the game beyond the wall in left field. Tech welcomed fans into the stadium for the first time on March 5, 2021, against McNeese State. The Bulldogs rewarded LA Tech fans with an 11-0 win in the first of three weekend victories at the Love Shack.

🌠 2021 LA TECH BASEBALL | GAMES 12-14





APRIL 25, 2019

In the early morning hours of Thursday, April 25, 2019, an EF3 tornado ravaged the city of Ruston, Louisiana, and the campus of Louisiana Tech. Two residents of Ruston lost their lives, while Louisiana Tech's baseball facility (J.C. Love Field at Pat Patterson Park), affectionately named the "Love Shack" was destroyed, along with Tech's softball, soccer and tennis complexes.

Tech's players and coaches were forced to clean out their locker rooms and offices, relocating to nearby Ruston High School's facilities for the remainder of the 2019 season. Tech junior outfielder Seth White's father, Toby, is the head coach for the Ruston High Bearkats, who allowed Tech to play its final home series of the year vs. WKU at Ruston High School, as well as practice at the field for the duration of the 2020 season.

Fundraising efforts after the storm collected incredible amounts for not only the Tech athletic programs, but also for the university and surrounding community. When the Bulldogs played at Mississippi State in 2019, the host Bulldogs waived admission and accepted donations throughout the game - totalling just over \$14,000. Similar fundraising efforts were conducted by neighboring programs in Northwestern State, Rice and LSU.

With the new complex set to be built over the next year, Bulldogs were without a true home facility for the 2020 season. Despite not allowing fans on opening day, the new Love Shack will be ready for game use in Tech's opening series against Southern beginning on Feb. 26.

Though he didn't know it at the time, Hunter Wells hit a walk-off home run in the 'Dogs final at-bat inside the Love Shack. The now-redshirt senior sent a solo shot over the center field wall to defeat Little Rock 5-4.

The Last Time...

A BULLDOG...

Led off a game with a home run on the first team AB: Taylor Young [vs. McNeese St. (3/6/21)] Hit a home run for his first career hit: Kyle Hasler (at Troy, Feb. 23, 2020) Hit a pinch-hit home run: Shelton Wallace (Top 7th at Grambling; May 9, 2018) Hit a ninth-inning, pinch-hit home run: Kody Neel (at SFA; Feb. 27, 2013) Hit a grand slam: Parker Bates (at ULL, Feb. 16, 2020) Hit a grand slam for 1st career home run: Bryce Stark (at McNeese State; Feb. 18, 2015) Hit two grand slams in a season: Marshall Boggs, 2017 Hit two grand slams in an inning: T.J. Soto (vs. Western Kentucky; 3/25/00) Hit two home runs in a game: Taylor Young (vs. Air Force (Neutral)) (2); Feb. 21, 2021 Hit two home runs in the same inning: C. Kersten (vs. NMSU; 5/15/09) (2nd inn.) Homered in consecutive innings: Taylor Young (vs. Air Force (N)) (4th-5th); Feb. 21, 2021 Homered in consecutive games: Manny Garcia (McNeese St. & ULM – 3/7/21; 3/9/21) Homered in 3 straight games: Parker Bates (vs. WichitaX2/SELA; 3/7-3/10/20) (3) Homered in both games of a doubleheader: Steele Netterville (Maine; 2/29/20) Reached base in 20+ straight games: Steele Netterville (Feb. 23, 2020-Present) (22) Scored 5+ runs in a game: Parker Bates & Taylor Young (vs. Maine - Mar. 1, 2020 (6) Had 4+ hits in a game: Manny Garcia (vs. McNeese State, March 7, 2020) (4) Had 5+ hits in a game: Hunter Wells (vs. McNeese State, March 7, 2020) (5) Had 6+ hits in a game: Mark Threlkeld (vs. Sacramento State; May 8, 2010) (6) Had 4+ RBI in a game: Manny Garcia (vs. McNeese State, March 7, 2020) (4) Had 5+ RBI in a game: Parker Bates (Southern, Feb. 26, 2021) (5) Had 6+ RBI in a game: Steele Netterville (vs. Southeastern LA, March 1, 2020) (6) Had 8+ RBI in a game: T.J. Soto (vs. Western Kentucky; March 25, 2000) (8) Had 10+ total bases in a game: Mason Robinson (at UL-Lafayette, April 18, 2018) (10) Stole three bases in a game: Chandler Hall (at WKU*; 4/9/16) (3) Stole home: Hunter Wells (vs. McNeese State; March 7, 2021) Stole home twice in a season: Taylor Love (2014) (2) **Stole second & third in the same inning:** Taylor Love (vs. FIU*; 4/17/16) Walked 3+ times in a game: Taylor Young (Southeastern LA, March 10, 2019) (3) Was hit two times in a game: Steele Netterville (Southern, Feb. 27, 2021) (2) Was hit three times in a game: Matt Combs (vs. ULM; May 13, 2008) (3)

A LA TECH TEAM... Scored 10+ runs in three straight games: Feb. 29 - March 1, 2020 (3 games) Scored 15+ runs in a game: Feb. 21, 2021 (vs. Air Force (N)) (18) Scored 20+ runs in a game: March 1, 2020 (vs. Maine) (26) **Scored 25+ runs in a game:** March 1, 2020 (vs. Maine) (26) **Scored 10+ runs in a loss:** March 1, 2017 (vs. Arkansas) (10) Scored 10+ unanswered runs: March 5, 2021 (vs. McNeese State) (11) Scored 15+ unanswered runs: March 19, 2019 (vs. Mississippi Valley St.) (21) Scored 20+ unanswered runs: March 19, 2019 (vs. Mississippi Valley St.) (21) Scored 25+ unanswered runs: Feb. 9, 1997 (vs. Arkansas-Monticello) (32) Scored in 6 consecutive innings: May 5, 2018 (vs. Middle Tennessee*, 1st-6th innings) Scored multiple runs in 5 consecutive innings: March 19, 2019 (vs. Mississippi Valley St.) (2nd-6th innings) Scored multiple runs in 4 consecutive innings: March 5, 2021 (vs. McNeese State) (5th-8th innings) Scored 5+ runs in the first inning: March 7, 2021 (vs. McNeese State) (5) Scored 7+ runs in an inning: March 9, 2021 (at ULM, Top 7) (7) Scored 8+ runs in an inning: Feb. 16, 2020 (at ULL, Top 7) (8) Scored 10+ runs in an inning: May 8, 2010 (vs. Sac. State, 2nd inn.) (11) Scored 5+ in three different innings: 3/1/20 (vs. Maine 2nd/7th/8th innings) Scored 10 or more runs in a road game: March 9, 2021 (at ULM) (10) Scored 15 or more runs in a road game: Feb. 16, 2019 (at Southeastern La.) (15)

Allowed 10 or more runs in a loss: Feb. 22, 2021 (at No. 11 LSU) (16) Allowed 10 or more runs in a win: Feb. 16, 2019 (at Southeastern La.) (11) Allowed 15 or more runs in a game: Feb. 22, 2021 (at No. 11 LSU) (16) Allowed 20 or more runs in a game: March 5, 2014 (vs. McNeese State) (20) Allowed 7 runs in an inning: March 8, 2020 (at Wichita State) (8, 2nd inning) Allowed 8 runs in an inning: March 8, 2020 (at Wichita State) (8, 2nd inning) **Allowed 9 runs in an inning:** May 3, 2019 (at Old Dominion) (9, 7th inning) Allowed 10 or more runs in an inning: April 21, 2017 (vs. UAB*) (10, 6th inning) Allowed 5+ runs in the first inning: April 3, 2016 (at Marshall*) (5) Allowed 6+ runs in the first inning: March 18, 2016 (at UAB*) (6) Overcame a deficit of 4+ runs in a win: April 15, 2019 (vs. UTSA) (5) (Down 0-5, won 8-7) Overcame a deficit of 5+ runs in a win: April 15, 2019 (vs. UTSA) (5) (Down 0-5, won 8-7) Overcame a deficit of 6+ runs in a win: 5/2/15 (vs. UTSA*) (6) (Down 0-6, Won 12-11) Overcame a deficit of 7+ runs in a win: 2/16/19 (vs. SELA) (Down 8-1, Won 15-11) Overcame a deficit in the 9th to win: March 30, 2019 (vs. UAB) (Down 5-6, won 7-6) Overcame a deficit of 3+ runs in the 9th to win: 4/18/09 (vs. Fresno State) (9-6, 11-9) Overcame a deficit of 6+ runs in the 9th to win: 4/27/08 (vs. Hawai'i) (9-3, 10-9) Squandered a lead of 6+ runs in a loss: March 1, 2017 (vs. Arkansas) (Led 10-1, lost 13-10) Squandered a lead of 8+ runs in a loss: March 1, 2017 (vs. Arkansas) (Led 10-1, lost 13-10) Squandered a lead of 3+ in the 9th in a loss.: 3/1/05 (vs. Grambling (9-6, 10-9) Walked 4+ times in an inning: April 20, 2018 (at Marshall*, Top 6) (4) Walked 5+ times in an inning: March 3, 2018 (vs. Cal, Top 4) (5) Walked 4+ consecutive times: 5/6/16 (vs. MTSU*, Bottom 2) (4) Walked 10 or more times in a game: Feb. 21, 2021 (vs. Air Force (N)) (11) Had back-to-back HRs in the first team AB: March 6, 2021 (McNeese State) Had two or more hit batters in an inning: 5/4/19 (at Old Dominion) (2 HBP, T7) Had three or more hit batters in an inning: April 19, 2019 (vs. Marshall) (3) Had three or more hit batters in a game: March 6, 2021 (McNeese State) (3) Had four or more hit batters in a game: March 10, 2020 (Southeastern LA) (4) Had five or more hit batters in a game: April 19, 2019 (vs. Marshall) (5) Batted around to start the game: April 15, 2018 (vs. Charlotte*) Batted around in back-to-back innings: March 1, 2020 (vs. Maine, 7th-8th) Batted around in three or more times in a game: 5/19/17 (at Middle Tenn.*) (3, 1st, 3rd, 7th) Had 15 or more hits in a game: March 7, 2021 (McNeese State) (18) Had 20 or more hits in a win: March 1, 2020 (vs. Maine) (21) Had 20 or more hits in a loss: March 13, 2010 (at New Mexico) (25) Had 20 or more hits in back-to-back games: 5/7-5/8/10 (vs. Sac. State; 23,27) Had 10+ hits in five consecutive games: Feb. 23 - March 1, 2019 (5) Had 10 or more hits in 10 consecutive games: 2/20-3/14/10 (14 games) Had 10 or more hits in 14 consecutive games: 2/20-3/14/10 (14 games) Had 10 or more extra-base hits in a game: March 14, 2017 (vs. Grambling) (10) Had all nine starters hit safely in a game: Feb. 21, 2021 (vs. Air Force (N)) Had all nine starters score a run in a game: April 15, 2018 (vs. Charlotte) Had all nine starters hit safely & score a run in a game: April 15, 2018 (vs. Charlotte) Won a game when being out-hit by 5+ hits: Feb. 20, 2019 (vs. ULL, W 3-2) Stole seven or more bases in a game: Feb. 26, 2016 (vs. UT Arlington) (11) Left 15 or more runners on base, 9-inning game: May 9, 2018 (at Grambling) (15) Was shut out: Feb. 23, 2021 (L, 2-0 at UL-Lafayette) Was shut out in a conference game: March 23, 2018 (L, 3-0 at UAB*) Was shut out in a conf. road game: March 23, 2018 (L, 3-0 at UAB*) Was shut out at home: April 15, 2016 (L, 1-0 vs. FIU*) Was shut out in a conference home game: April 15, 2016 (L, 1-0 vs. FIU*)

Was shut out in consecutive games: April 18-19, 2014 (2-0, 1-0 at Southern Miss)

Underlines denote 2021 performances

The Last Time...

A LA TECH TEAM...

Threw a no-hitter: 2/16/02 vs. Prairie View A&M (Gwaltney/Whalen)

Was no-hit: Feb. 19, 1984 vs. Houston (Matt Beech, perfect game)

Was held to one-hit: February 21, 2020 (L, 4-0 at Troy)

Shut out an opponent (7-inn. game): April 8, 2018 (13-0 at UTSA)

Shut out an opponent (9-inn. game): March 5, 2021 (11-0 vs. McNeese State)

Shut out an opponent on the road: February 23, 2020 (W, 9-0 at Troy)

Shut out an opponent at home: March 5, 2021 (11-0 vs. McNeese State)

Shut out 2 consecutive opp.: Feb. 15-16, 2020 (2-0 vs. Southeastern/10-0 at ULL)

Did not walk a batter in a game: May 12, 2019 (vs. WKU)

Walked 10 or more batters: March 17, 2019 (vs. Southern Miss) (10)

Walked 12 or more batters: March 7, 2010 (at UTPA) (12)

Walked 13 or more batters: March 14, 2009 (at Southern Miss) (13)

Walked 15 or more batters: April 10, 2004 (vs. Nevada) (20)

Walked 20 or more batters: April 10, 2004 (vs. Nevada) (20)

Walked 10 or more batters in a conference game: 3/17/19 (vs. Southern Miss) (10)

Struck out 10 or more batters: March 9, 2021 (at ULM) (11)

Struck out 15 or more batters: Feb. 21, 2021 (vs. Air Force (N)) (16)

Struck out 10 or more batters in relief: March 9, 2021 (at ULM) (10)

Struck out 10 or more times: Feb. 23, 2021 (at UL-Lafayette) (11)

Struck out 12 or more times: Feb. 22, 2021 (at LSU) (16)

Struck out 14 or more times: Feb. 22, 2021 (at LSU) (16)

Swept a three-game series: March 5-7, 2021 (McNeese State)

Swept back-to-back three-game series: 2/26-28/21; 3/5-7/21 (Southern & McNeese St.)

Swept a four-game series: Feb. 28-March 1, 2020 (vs. Maine)

Swept a three-game home series: March 5-7, 2021 (McNeese State)

Swept back-to-back three-game series at home: 2/26-28/21; 3/5-7/21 (Southern & McNeese St.)

Swept a four-game home series: Feb. 28-March 1 (vs. Maine)

Swept a conference series: April 15-17, 2019 (vs. UTSA)

Swept a conference road series: April 20-22, 2018 (at Marshall*)

Swept a 3-game non-conference home series: March 5-7, 2021 (McNeese State)

Swept a 3-game non-conference road series: Feb. 15-17, 2019 (at SELA)

Was swept in a three-game series: March 6-8, 2020 (at Wichita State)

Was swept in a three-game conference series: April 26-28, 2019 (at Rice)

Was swept in a four-game road conference series: 4/30–5/2/10 (@ NMSU)

Was swept in a 4-game road series: March 10, 2011 – May 13, 2011 (at #17 Baylor)

Swept a conference home doubleheader: May 12, 2019 (vs. WKU)

Swept a conference road doubleheader: April 30, 2017 (at UTSA*)

Was swept in a conference doubleheader: March 2, 2019 (vs. Arkansas State)

Was swept in a non-conference doubleheader: May 16, 2010 (at #1 Texas)

Swept a non-conference home doubleheader: Feb. 29, 2020 (vs. Maine)

Defeated a ranked opponent: Feb. 16, 2020 (at #24 ULL, 10-0)

Defeated a ranked opponent at home: April 18, 2017 (vs. #23 McNeese, 8-7)

Defeated a ranked opponent on the road: Feb. 16, 2020 (at #24 ULL, 10-0)

Defeated a top-10 opponent: March 9, 2019 (at #10 Arkansas, 12-7)

Defeated a top-five opponent: Feb. 3, 2007 (vs. #4 Arkansas, 9-2)

12

2021 Overall Statistics

The Automated ScoreBook Overall Statistics for Louisiana Tech (as of Mar 09, 2021) (All games Sorted by Batting avg)

Record: 8-3 Home: 6-0 Away: 1-3 Neutral: 1-0 Conference: 0-0

Player	avg	gp-gs	ab	r	h	2b	3b	hr	rbi	tb	sig%	bb	hp	so	gdp	ob%	sf	sh	sb-att	ро	а	e fld%
Philip Matulia	.429	11-9	35	11	15	1	2	2	13	26	.743	4	0	7	0	.475	1	0	1-2	10	0	0 1.000
Cole McConnell	.412	7-5	17	5	7	1	0	1	2	11	.647	2	0	5	0	.474	0	0	1-1	4	1	0 1.000
Alex Ray	.367	11-9	30	4	11	1	0	0	3	12	.400	4	0	13	0	.441	0	1	0-0	11	29	3 .930
Manny Garcia	.342	11-10	38	9	13	4	0	2	11	23	.605	6	2	7	1	.457	0	0	0-0	35	2	0 1.000
Taylor Young	.340	11-11	47	16	16	1	0	4	10	29	.617	5	1	11	0	.393	3	0	3-4	22	26	0 1.000
Hunter Wells	.333	11-11	45	12	15	2	1	3	8	28	.622	9	0	7	0	.444	0	0	1-1	9	21	4 .882
Jorge Corona	.333	11-8	33	5	11	1	0	0	5	12	.364	4	0	8	0	.405	0	0	0-0	65	7	0 1.000
Parker Bates	.289	11-11	45	9	13	4	0	2	11	23	.511	5	4	2	0	.407	0	0	1-1	19	0	0 1.000
Adarius Myers	.286	10-2	7	3	2	1	0	0	1	3	.429	3	0	2	0	.455	1	1	0-0	0	0	1 .000
Steele Netterville	.256	11-11	39	12	10	1	1	3	12	22	.564	9	2	13	1	.412	1	0	0-0	12	1	1 .929
Kyle Hasler	.250	6-3	8	0	2	0	0	0	2	2	.250	2	0	3	1	.400	0	1	0-0	27	2	0 1.000
Ben Brantley	.240	8-7	25	4	6	1	0	0	5	7	.280	4	1	7	1	.367	0	0	0-0	54	3	0 1.000
Logan McLeod	.000	5-1	6	1	0	0	0	0	0	0	.000	2	0	2	0	.250	0	0	0-0	4	1	0 1.000
Shemar Page	.000	4-0	4	0	0	0	0	0	1	0	.000	0	0	1	0	.000	1	0	0-0	0	0	0 .000
Kyle Crigger	.000	4-1	4	1	0	0	0	0	0	0	.000	1	0	1	0	.200	0	0	0-0	1	1	0 1.000
Bryce Wallace	.000	4-0	3	0	0	0	0	0	0	0	.000	0	0	1	0	.000	0	0	0-0	5	1	0 1.000
Jackson Slaughter	.000	2-0	0	0	0	0	0	0	0	0	.000	0	0	0	0	.000	0	0	0-0	5	0	0 1.000
Totals	.313	11	386	92	121	18	4	17	84	198	.513	60	10	90	4	.413	7	3	7-9	285	116	11 .973
Opponents	.263	11	357	43	94	21	0	5	38	130	.364	35	16	104	8	.354	2	10	19-22	278	85	16 .958

LOB - Team (96), Opp (92). DPs turned - Team (9), Opp (7). IBB - Team (1), Bates 1.

(All games Sorted by Earned run avg)

Player	era	w-l	app gs	cg	sho	sv	ip	h	r	er	bb	so	2b	3b	hr l	b/avg	wp	hp	bk s	fa s	sha_
Landon Tomkins	0.00	0-0	4 0	0	0/1	1	8.0	4	0	0	1	8	2	0	0	.154	1	0	0	0	1
Bryce Fagan	0.00	0-0	2 0	0	0/0	0	1.1	1	0	0	0	3	0	0	0	.200	0	0	0	0	0
Wesley Kreger	0.00	0-0	1 0	0	0/0	0	1.0	1	0	0	1	1	0	0	0	.250	1	0	0	0	0
Jonathan Fincher	1.20	2-0	3 3	0	0/1	0	15.0	11	2	2	4	22	5	0	0	.212	0	3	2	0	0
Tanner Knight	1.35	0-0	3 0	0	0/0	0	6.2	4	2	1	2	8	0	0	0	.190	0	2	0	0	1
Cade Hodges	2.70	0-0	5 1	0	0/0	0	3.1	1	1	1	3	4	0	0	0	.111	2	1	0	0	2
Jarret Whorff	2.76	2-1	3 3	0	0/0	0	16.1	18	6	5	4	13	4	0	1	.286	2	2	0	1	0
Ryan Jennings	3.65	1-0	3 3	0	0/0	0	12.1	14	5	5	2	14	3	0	2	.286	3	3	0	0	0
Casey Ouellette	4.15	0-0	4 0	0	0/0	2	4.1	2	2	2	2	6	0	0	0	.118	4	0	0	1	0
Cade Gibson	6.14	0-0	5 0	0	0/0	0	7.1	12	6	5	3	9	3	0	1	.387	0	2	0	0	2
Greg Martinez	6.23	2-0	4 0	0	0/0	0	8.2	11	6	6	4	11	1	0	0	.297	2	1	0	0	1
Kyle Griffen	7.11	1-1	4 1	0	0/0	0	6.1	7	8	5	3	3	1	0	0	.280	2	2	0	0	1
Nick Ellis	8.10	0-0	3 0	0	0/0	0	3.1	6	4	3	3	2	2	0	0	.429	2	0	0	0	2
Tyler Follis	9.00	0-1	2 0	0	0/0	0	1.0	2	1	1	3	0	0	0	1	.500	0	0	0	0	0
Totals	3.32	8-3	11 11	0	1/1	3	95.0	94	43	35	35	104	21	0	5	.263	19	16	2	2	10
Opponents	8.26	3-8	11 11	0	1/1	1	92.2	121	92	85	60	90	18	4	17	.313	14	10	0	7	3

PB - Team (4), Corona 3, Hasler 1, Opp (3). Pickoffs - Team (4), Whorff 2, Ellis 1, Fincher 1. SBA/ATT - Corona (18-19), Fincher (8-9), Whorff (3-4), Tomkins (1-2), Hasler (1-2), Knight (2-2), Griffen (2-2), Hodges (1-1), Jennings (1-1), Martinez (1-1).



2021 Overall Statistics

The Automated ScoreBook Overall Statistics for Louisiana Tech (as of Mar 09, 2021) (All games Sorted by Fielding pct)

Player	С	ро	а	е	fld%	dp	sba	csb	sba%	pb	ci
Jorge Corona	72	65	7	0	1.000	0	18	1	.947	3	0
Ben Brantley	57	54	3	0	1.000	4	0	0		0	0
Taylor Young	48	22	26	0	1.000	7	0	0		0	0
Manny Garcia	37	35	2	0	1.000	4	0	0		0	0
Kyle Hasler	29	27	2	0	1.000	0	1	1	.500	1	0
Parker Bates	19	19	0	0	1.000	0	0	0		0	0
Philip Matulia	10	10	0	0	1.000	0	0	0		0	0
Bryce Wallace	6	5	1	0	1.000	0	0	0		0	0
Jackson Slaughter	5	5	0	0	1.000	0	0	0		0	0
Cole McConnell	5	4	1	0	1.000	0	0	0		0	0
Logan McLeod	5	4	1	0	1.000	0	0	0		0	0
Jarret Whorff	4	1	3	0	1.000	0	3	1	.750	0	0
Landon Tomkins	3	0	3	0	1.000	0	1	1	.500	0	0
Jonathan Fincher	3	0	3	0	1.000	0	8	1	.889	0	0
Nick Ellis	3	0	3	0	1.000	0	0	0		0	0
Cade Gibson	2	0	2	0	1.000	0	0	0		0	0
Greg Martinez	2	0	2	0	1.000	0	1	0	1.000	0	0
Ryan Jennings	2	1	1	0	1.000	0	1	0	1.000	0	0
Kyle Crigger	2	1	1	0	1.000	0	0	0		0	0
Tanner Knight	2	0	2	0	1.000	0	2	0	1.000	0	0
Kyle Griffen	1	0	1	0	1.000	0	2	0	1.000	0	0
Alex Ray	43	11	29	3	.930	7	0	0		0	0
Steele Netterville	14	12	1	1	.929	0	0	0		0	0
Hunter Wells	34	9	21	4	.882	1	0	0		0	0
Cade Hodges	3	0	1	2	.333	0	1	0	1.000	0	0
Adarius Myers	1	0	0	1	.000	0	0	0		0	0
Bryce Fagan	0	0	0	0	.000	0	0	0		0	0
Tyler Follis	0	0	0	0	.000	0	0	0		0	0
Casey Ouellette	0	0	0	0	.000	0	0	0		0	0
Shemar Page	0	0	0	0	.000	0	0	0		0	0
Wesley Kreger	0	0	0	0	.000	0	0	0		0	0
Totals	412	285	116	11	.973	9	19	3	.864	4	0
Opponents	379	278	85	16	.958	7	7	2	.778	3	0

2021 Results

The Automated ScoreBook Game Results for Louisiana Tech (as of Mar 10, 2021) (All games)

Date	Opponent		Score	Inns	Overall	Conferenc	e Pitcher of record	Attend	Time
Feb 21, 2021	vs Air Force	W	18-1	9	1-0-0	0-0-0	Fincher (W 1-0)	111	3:09
Feb 22, 2021	at #11 LSU	L	7-16	9	1-1-0	0-0-0	Follis (L 0-1)	2059	3:32
Feb 23, 2021	at Louisiana-Lafayette	L	0-2	9	1-2-0	0-0-0	Whorff (L 0-1)	795	2:36
Feb 26, 2021	SOUTHERN	W	9-2	9	2-2-0	0-0-0	Martinez (W 1-0)	0	2:48
Feb 27, 2021	SOUTHERN	W	5-1	9	3-2-0	0-0-0	Jennings (W 1-0)	0	3:06
Feb 28, 2021	SOUTHERN	W	12-4	9	4-2-0	0-0-0	Whorff (W 1-1)	0	3:05
Mar 02, 2021	at Louisiana-Lafayette	L	2-7	9	4-3-0	0-0-0	Griffen (L 0-1)	387	3:37
Mar 05, 2021	MCNEESE	W	11-0	9	5-3-0	0-0-0	Fincher (W 2-0)	1000	2:52
Mar 06, 2021	MCNEESE STATE	W	4-3	9	6-3-0	0-0-0	Griffen (W 1-1)	1000	3:04
Mar 07, 2021	MCNEESE STATE	W	14-4	8	7-3-0	0-0-0	Whorff (W 2-1)	1000	3:04
Mar 09, 2021	at ULM Warhawks	W	10-3	9	8-3-0	0-0-0	Martinez (W 2-0)	1100	3:35

⁽⁾ extra inning game



2021 Situational Stats

The Automated ScoreBook Batting Analysis for Louisiana Tech (as of Mar 10, 2021) (All games Sorted by Player Name)

		vs lef	:	v	s right		w/runners w		w/bases empty			w/bases loade			as leadoff			fly	gnd	fly/
Player	h a	b avç	h	ab	avg	h	ab	avg	h	ab	avg	h	ab	avg	rch	ор	pct	out	out	gnd
Parker Bates	3 1	4 .214	10	31	.323	8	27	.296	5	18	.278	1	2	.500	2	3	.667	17	11	1.5
Ben Brantley	0	000. 8	6	17	.353	5	15	.333	1	10	.100	1	4	.250	1	5	.200	8	4	2.0
Jorge Corona	4	9 .444	7	24	.292	6	18	.333	5	15	.333	0	0		3	5	.600	7	7	1.0
Kyle Crigger	0	2 .000	0	2	.000	0	3	.000	0	1	.000	0	0		0	0		2	0	99.9
Manny Garcia	3 1	3 .231	10	25	.400	7	20	.350	6	18	.333	0	0		6	11	.545	7	10	0.7
Kyle Hasler	0	1 .000	2	7	.286	1	5	.200	1	3	.333	0	0		1	3	.333	1	3	0.3
Philip Matulia	3 1	0 .300	12	25	.480	9	17	.529	6	18	.333	1	2	.500	4	10	.400	7	6	1.2
Cole McConnell	0	3 .000	7	14	.500	5	12	.417	2	5	.400	0	0		1	2	.500	2	4	0.5
Logan McLeod	0	1 .000	0	5	.000	0	2	.000	0	4	.000	0	0		0	1	.000	3	1	3.0
Adarius Myers	1	2 .500	1	5	.200	0	4	.000	2	3	.667	0	0		2	2	1.000	4	1	4.0
Steele Netterville	1 1	0 .100	9	29	.310	6	25	.240	4	14	.286	0	2	.000	5	10	.500	9	7	1.3
Shemar Page	0	0	. 0	4	.000	0	2	.000	0	2	.000	0	0		0	2	.000	1	3	0.3
Alex Ray	2	6 .333	9	24	.375	8	19	.421	3	11	.273	1	2	.500	2	6	.333	3	3	1.0
Bryce Wallace	0	0	. 0	3	.000	0	2	.000	0	1	.000	0	0		0	1	.000	2	0	99.9
Hunter Wells	3 1	1 .273	12	34	.353	6	20	.300	9	25	.360	1	2	.500	5	12	.417	12	9	1.3
Taylor Young	5 1	1 .455	11	36	.306	5	17	.294	11	30	.367	0	2	.000	7	20	.350	15	7	2.1
Totals	25 1	0 .248	96	28	.337	66	20	.317	55	17	.309	5	16	.313	39	93	.419	100	76	1.3
Opponents	36 1	2 .295	58	23	.247	42	19	.218	52	16	.317	3	9	.333	46	95	.484	67	97	0.7

					w/ru	nners	w/ru	nne	r on 3r					su	ccess	2-	rnrs				
	pir	ıch h	nitting	in so	orin	g pos	an	d L	Γ2 out	V	vith 2	2 outs	ac	dv ru	nners	out	adv	rnrs	rch	rch	
Player	h	ab	avg	h	ab	avg	rbi	ор	pct	h	ab	avg	adv	ор	pct	rbi	w/o	lob	err	fc	kl
Parker Bates	0	0		6	16	.375	2	2	1.000	3	16	.188	16	32	.500	3	3	11	2	0	1
Ben Brantley	0	0		4	13	.308	2	5	.400	2	7	.286	9	17	.529	1	2	10	0	0	2
Jorge Corona	0	1	.000	4	10	.400	1	3	.333	5	14	.357	12	19	.632	3	7	3	0	1	2
Kyle Crigger	0	0		0	2	.000	0	0		0	1	.000	2	4	.500	0	0	2	1	0	0
Manny Garcia	0	1	.000	6	13	.462	2	2	1.000	5	15	.333	11	23	.478	4	0	9	1	1	1
Kyle Hasler	0	0		1	3	.333	1	1	1.000	0	0		5	7	.714	0	5	0	0	0	3
Philip Matulia	1	2	.500	5	10	.500	4	4	1.000	5	10	.500	13	19	.684	4	4	7	1	1	1
Cole McConnell	0	0		0	3	.000	0	0		1	4	.250	8	13	.615	2	2	5	0	0	2
Logan McLeod	0	1	.000	0	2	.000	0	0		0	2	.000	0	2	.000	0	0	3	0	0	0
Adarius Myers	0	0		0	2	.000	1	1	1.000	0	4	.000	2	6	.333	0	3	3	0	0	1
Steele Netterville	0	0		2	13	.154	3	7	.429	3	16	.188	12	28	.429	0	4	12	1	1	3
Shemar Page	0	4	.000	0	1	.000	1	1	1.000	0	1	.000	1	3	.333	0	1	2	0	0	0
Alex Ray	0	0		5	12	.417	1	3	.333	3	10	.300	11	21	.524	0	2	8	1	0	4
Bryce Wallace	0	0		0	0		0	0		0	1	.000	0	2	.000	0	0	1	0	0	1
Hunter Wells	0	0		3	13	.231	2	3	.667	3	7	.429	15	24	.625	3	2	7	2	1	2
Taylor Young	0	0		2	10	.200	3	5	.600	5	16	.313	11	22	.500	2	5	11	1	3	3
Totals	1	9	.111	38	12	.309	23	37	.622	35	12	.282	128	24	.529	22	40	96	10	8	26
Opponents	3	10	.300	30	13	.217	17	32	.531	26	11	.230	98	22	.441	13	34	92	6	12	33

Success Advancing Runners = percentage of times the batter advanced at least one runner during a plate appearance #Rnrs Adv w/Out = TOTAL number of runners advanced when the player made an out

2021 Situational Stats

The Automated ScoreBook Pitching Analysis for Louisiana Tech (as of Mar 10, 2021) (All games Sorted by Player Name)

			vs left		vs	right		w/ru	nners	w/ba	ses	em pty		vs l	eadoff	v	vith 2	2 outs	fly	gnd	fly/	
Player	h	ab	avg	h	ab	avg	h	ab	avg	h	ab	avg	rch	ор	pct	h	ab	avg	out	out	gn	gd
Nick Ellis	3	7	.429	3	7	.429	3	10	.300	3	4	.750	2	3	.667	1	4	.250	4	3	1.	0
Bryce Fagan	0	1	.000	1	4	.250	0	1	.000	1	4	.250	0	2	.000	1	2	.500	1	0	99	0
Jonathan Fincher	2	16	.125	9	36	.250	3	23	.130	8	29	.276	6	15	.400	4	17	.235	8	11	0.	1
Tyler Follis	0	0		2	4	.500	1	2	.500	1	2	.500	0	1	.000	0	0		0	2	0.	1
Cade Gibson	3	15	.200	9	16	.563	6	15	.400	6	16	.375	2	8	.250	3	9	.333	3	8	0.	0
Kyle Griffen	2	8	.250	5	17	.294	3	17	.176	4	8	.500	6	8	.750	1	6	.167	5	9	0.	2
Cade Hodges	0	2	.000	1	7	.143	1	3	.333	0	6	.000	1	3	.333	0	3	.000	1	5	0.	0
Ryan Jennings	8	19	.421	6	30	.200	4	26	.154	10	23	.435	8	13	.615	3	15	.200	6	15	0.	1
Tanner Knight	1	4	.250	3	17	.176	2	13	.154	2	8	.250	4	6	.667	1	7	.143	2	8	0.	2
Wesley Kreger	0	0		1	4	.250	1	4	.250	0	0		1	1	1.000	0	1	.000	2	0	99	0
Greg Martinez	1	7	.143	10	30	.333	8	27	.296	3	10	.300	5	8	.625	2	12	.167	6	10	0.	0
Casey Ouellette	0	3	.000	2	14	.143	1	12	.083	1	5	.200	2	3	.667	2	8	.250	4	4	1.	1
Landon Tomkins	4	14	.286	0	12	.000	1	8	.125	3	18	.167	1	7	.143	2	9	.222	4	11	0.	0
Jarret Whorff	7	27	.259	11	36	.306	8	32	.250	10	31	.323	8	17	.471	6	20	.300	21	11	1.	0
Totals	31	12	.252	63	23	.269	42	19	.218	52	16	.317	46	95	.484	26	11	.230	67	97	0.	8
Opponents	53	16	.325	68	22	.305	66	20	.317	55	17	.309	39	93	.419	35	12	.282	100	76	1.	4
Diaman	l		: / a	. +1.	<i>1</i>	*I	* !	*	I *	/ I		*0 l- /	*0.67	+1	/ *4		k I	. +1.21.		_ 44		-4

<u>Player</u>	ар	gs	ip/app	*h/g	*r/g	*er/g	*bb/g	*so/g	k/bb	*2b/g	*3b/g	*hr/g	*fo/g	*go/g	*bf/g	sba	att	pct
Nick Ellis	3	0	1.11	16.20	10.80	8.10	8.10	5.40	0.7	5.40	0.00	0.00	10.80	8.10	51.30	0	0	
Bryce Fagan	2	0	0.67	6.75	0.00	0.00	0.00	20.25	99.0	0.00	0.00	0.00	6.75	0.00	33.75	0	0	
Jonathan Fincher	3	3	5.00	6.60	1.20	1.20	2.40	13.20	5.5	3.00	0.00	0.00	4.80	6.60	35.40	8	9	.889
Tyler Follis	2	0	0.50	18.00	9.00	9.00	27.00	0.00	0.0	0.00	0.00	9.00	0.00	18.00	63.00	0	0	
Cade Gibson	5	0	1.47	14.73	7.36	6.14	3.68	11.05	3.0	3.68	0.00	1.23	3.68	9.82	46.64	0	0	
Kyle Griffen	4	1	1.58	9.95	11.37	7.11	4.26	4.26	1.0	1.42	0.00	0.00	7.11	12.79	44.05	2	2	1.000
Cade Hodges	5	1	0.67	2.70	2.70	2.70	8.10	10.80	1.3	0.00	0.00	0.00	2.70	13.50	40.50	1	1	1.000
Ryan Jennings	3	3	4.11	10.22	3.65	3.65	1.46	10.22	7.0	2.19	0.00	1.46	4.38	10.95	39.41	1	1	1.000
Tanner Knight	3	0	2.22	5.40	2.70	1.35	2.70	10.80	4.0	0.00	0.00	0.00	2.70	10.80	35.10	2	2	1.000
Wesley Kreger	1	0	1.00	9.00	0.00	0.00	9.00	9.00	1.0	0.00	0.00	0.00	18.00	0.00	45.00	0	0	
Greg Martinez	4	0	2.17	11.42	6.23	6.23	4.15	11.42	2.8	1.04	0.00	0.00	6.23	10.38	44.65	1	1	1.000
Casey Ouellette	4	0	1.08	4.15	4.15	4.15	4.15	12.46	3.0	0.00	0.00	0.00	8.31	8.31	41.54	0	0	
Landon Tomkins	4	0	2.00	4.50	0.00	0.00	1.12	9.00	8.0	2.25	0.00	0.00	4.50	12.38	31.50	1	2	.500
Jarret Whorff	3	3	5.44	9.92	3.31	2.76	2.20	7.16	3.3	2.20	0.00	0.55	11.57	6.06	38.57	3	4	.750
Totals	11	11	8.64	8.91	4.07	3.32	3.32	9.85	3.0	1.99	0.00	0.47	6.35	9.19	39.79	19	22	.864
Opponents	11	11	8.42	11.75	8.94	8.26	5.83	8.74	1.5	1.75	0.39	1.65	9.71	7.38	45.26	7	9	.778

^{* =} average based on 9-inning game



The Automated ScoreBook Batting Leaders for Louisiana Tech (as of Mar 10, 2021) (All games)

2021 Category Leaders

Hitting minimums - 1 Games Pitching minimums - 1 Games

1. Philip Matulia	Batting avg		Slugging pct		On base pct	
2. Cole McConnell		.29		743		475
3. Alex Ray						
4. Manny Garcia 342 4. Taylor Young 6.17 4. Adarius Myers 4.55 5. Taylor Young 3.40 5. Manny Garcia 6.05						
S. Taylor Young	,					
Runs scored 1. Taylor Young 16 1. Philip Matulia 13 2. Steele Netterville 12 2. Hunter Wells 15 3. Manny Garcia 11 1. Parker Bates 13 3. Taylor Young 10 15 2. Taylor Young 10 15 2. Taylor Young 10 15 2. Taylor Young 10 10 2. Taylor Young 10 10 2. Taylor Young 10 10 2. Taylor Young 2. Taylor Young 2. Taylor Young 3. Taylor Young 2. Taylor Young 3. Taylor Young 3. Taylor Young 4. Taylor Young 5. Taylor Young 5. Taylor Young 5. Taylor Young 5. Taylor Young 7.	· ,				•	
1. Taylor Young	3. Taylor roung 13		3. Hamily Carcia	1005	3. Harrest Wells	
2. Hunter Wells 12 2. Hunter Wells 15 3. Manny Garcia 11 4. Philip Matulia 15 3. Manny Garcia 11 4. Philip Matulia 15 4. Parker Bates 13 7 7 7 7 7 7 5. 2 tied at 9 Manny Garcia 13 5. Taylor Young 10 Doubles Triples Home runs 1. Parker Bates 4 1. Philip Matulia 2 1. Taylor Young 4 Manny Garcia 4 2. Steele Netterville 1 2. Hunter Wells 3 4. 8 tied at 1 4. Parker Bates 4 4. Taylor Young 4 4. 8 tied at 1 4. Taylor Young 29 1. Steele Netterville 9 1. Parker Bates 4 2. Hunter Wells 28 Hunter Wells 9 2. Manny Garcia 2 3. Parker Bates 23 4. Taylor Young 5 4. Ben Brantley 1 2. Parker Bates 23 Parker Bates 5 Taylor Young 1 3. Adarius Myers 1 1. Taylor Young 5 4. Ben Brantley 1 3. Alarius Myers 1 1. Taylor Young 3 1. Taylor Young 3 3. Alex Ray 1 2. Adarius Myers 1 1. Taylor Young 3 1. Taylor Young 3 3. Hunter Wells 1 Parker Bates 1 3. Alarius Myers 1 1. Taylor Young 3 1. Taylor Young 3 3. Alex Ray 1 2. Adarius Myers 1 1. Taylor Young 3 3. Alex Ray 1 2. Adarius Myers 1 1. Taylor Young 3 3. Alex Ray 1 3. Hunter Wells 1 Parker Bates 1. 1000 4. Philip Matulia 1 1. Taylor Young 4 1. Parker Bates 1. 1000 5. Caught stealing 1 2. Parker Bates 1. 1000 5. Caught stealing 1 1. Taylor Young 4 1. Parker Bates 1. 1000 6. Caught Stealing 1 1. Taylor Young 4 1. Parker Bates 1. 1000 7. Caught Stealing 1 1. Taylor Young 4 1. Parker Bates 1. 1000 7. Caught Stealing 1 1. Taylor Young 4 1. Parker Bates 1. 1000 7. Caught Stealing 1 1. Taylor Young 4 1. Parker Bates 1. 1000 7. Alex Ray 13 1. Ben Brantley 1 1. Taylor Young 5 1. T	Runs scored		Hits		Runs batted in	
Steele Netterville		16	Taylor Young		 Philip Matulia 	
4. Philip Matulia 11					Steele Netterville	
Doubles			Philip Matulia			
Doubles Parker Bates						
1. Parker Bates	5. 2 tied at	9	Manny Garcia	13	5. Taylor Young	10
1. Parker Bates	Doubles		Triples		Home rune	
Manny Garcia 4 2. Steele Netterville 1 2. Hunter Wells 3 3. Hunter Wells 1 2 4. 8 tied at 2		1		2		1
Total bases Walks 1. Taylor Young 29 1. Steele Netterville 9 1. Parker Bates 4 2. Hunter Wells 28 Hunter Wells 9 2. Manny Garcia 2 2. Manny Garcia 3 3. Taylor Young 5 4. Manny Garcia 3 4. Taylor Young 3 1. Taylor Young 3 1. Taylor Young 3 3. Manny Garcia 3 4. Taylor Young 3 3. Taylor Young 3 3. Taylor Young 3 3. Taylor Young 3 3. Manny Garcia 3 4. Taylor Young 3 4. Taylor Young 3 4. Taylor Young 3 4. Taylor Poung 4 4. Taylor Poung 5 4. Taylor Young 5 4. Taylor Young 7. Manny Garcia 7 7 7 7 7 7 7 7 7						4 2
Total bases Walks 1. Taylor Young 29 1. Steele Netterville 9 1. Parker Bates 4 2. Hunter Wells 28 Hunter Wells 9 2. Manny Garcia 2 2. Manny Garcia 3 3. Taylor Young 5 4. Manny Garcia 3 4. Taylor Young 3 1. Taylor Young 3 1. Taylor Young 3 3. Manny Garcia 3 4. Taylor Young 3 3. Taylor Young 3 3. Taylor Young 3 3. Taylor Young 3 3. Manny Garcia 3 4. Taylor Young 3 4. Taylor Young 3 4. Taylor Young 3 4. Taylor Poung 4 4. Taylor Poung 5 4. Taylor Young 5 4. Taylor Young 7. Manny Garcia 7 7 7 7 7 7 7 7 7						3
Total bases Walks Hit by pitch			numer wens	1		ა ე
1. Taylor Young	4. 6 tieu at	1			4. 3 tieu at	2
1. Taylor Young						
1. Taylor Young	Total bases		Walks		Hit by pitch	
2. Hunter Wells 28 Hunter Wells 26 3. Manny Garcia 6 Steele Netterville 2 2 4. Manny Garcia 23 4. Taylor Young 5 4. Ben Brantley 1 1 7aylor Young 5 4. Ben Brantley 1 1 7aylor Young 1 1 7aylor Young 1 1 7aylor Young 3 1. Taylor Young 3 1. Taylor Young 3 3. Adarius Myers 1 2. Adarius Myers 1 2. Cole McConnell 1 1 Hunter Wells 1 1 Hunter Wells 1 1 Shemar Page 1 Parker Bates 1 1 Philip Matulia 1 1 1. Taylor Young 4 1. Parker Bates 1 1.000 1 Parker Bates 1 2. Philip Matulia 2 Hunter Wells 1 1. Cole McConnell 1.000 Cole McConnell 1.000 Cole McConnell 1 1.000 Cole McConne		29		9		4
Parker Bates 23						2
Parker Bates 23			3. Manny Garcia			2
Parker Bates 23	•		•			1
Sac bunts 1. Adarius Myers 1 1. Taylor Young 3 1. Taylor Young 3 3. Taylor Young 1 2. Adarius Myers 1 2. Cole McConnell 1 4. Taylor Bates 1. Daylor Young 1 4. Taylor Parker Bates 1. Daylor Young 4 1. Parker Bates 1. Daylor Young 5 4. Taylor Young 7. Toole McConnell 1. Daylor Young 1. Taylor Young 5 5 7 7 7 7 7 7 7 7						
1. Adarius Myers Alex Ray Alex					, 3	
Alex Ray						
Shemar Page			, ,		-,	3
Shemar Page	,		•			1
Philip Matulia	Kyle Hasler	1				1
Steal attempts Stolen base pct 1. Philip Matulia 1 1. Taylor Young 4 1. Parker Bates 1.000 1.000 2. Philip Matulia 2 Hunter Wells 1.000 3. Hunter Wells 1 5. Philip Matulia 2. Philip Matulia 2. Philip Matulia 2. Hunter Wells 1.000 Cole McConnell 1.000 Cole McConnell 1.000 Cole McConnell 1.000 Tolen McC						1
1. Philip Matulia 1 1. Taylor Young 4 1. Parker Bates 1.000 Taylor Young 1 2. Philip Matulia 2 Hunter Wells 1.000 3. Hunter Wells 1 4. Taylor Young .750 Strikeouts 1. Alex Ray 13 1. Ben Brantley 1 1. Taylor Young 56 Steele Netterville 13 Kyle Hasler 1 2. Hunter Wells 54 3. Taylor Young 11 Steele Netterville 1 2. Hunter Wells 54 4. Jorge Corona 8 Manny Garcia 1 4. Steele Netterville 51 5. 4 tied at 7 6 Games played 6 Game starts 1 1. Taylor Young 47 1. 8 tied at 11 1. Hunter Wells 11 2. Hunter Wells 45 45 45 45 45 3. Taylor Young 47 1. 8 tied at 11 1. Hunter Wells 11 4. Steele Netterville 39 5. Manny Garcia 10 5. Manny Garcia 10 Games as sub			Philip Matulia	1	Philip Matulia	1
1. Philip Matulia 1 1. Taylor Young 4 1. Parker Bates 1.000 Taylor Young 1 2. Philip Matulia 2 Hunter Wells 1.000 3. Hunter Wells 1 4. Taylor Young .750 Strikeouts 1. Alex Ray 13 1. Ben Brantley 1 1. Taylor Young 56 Steele Netterville 13 Kyle Hasler 1 2. Hunter Wells 54 3. Taylor Young 11 Steele Netterville 1 2. Hunter Wells 54 4. Jorge Corona 8 Manny Garcia 1 4. Steele Netterville 51 5. 4 tied at 7 6 Games played 6 Game starts 1 1. Taylor Young 47 1. 8 tied at 11 1. Hunter Wells 11 2. Hunter Wells 45 45 45 45 45 3. Taylor Young 47 1. 8 tied at 11 1. Hunter Wells 11 4. Steele Netterville 39 5. Manny Garcia 10 5. Manny Garcia 10 Games as sub	Caught stealing		Stool attompts		Stolon base not	
Taylor Young		1		4		1 000
3. Hunter Wells 1 Cole McConnell 1.000 Cole McConnell 1 4. Taylor Young .750 Parker Bates 1 5. Philip Matulia .500	•					
Cole McConnell 1	rayior roung	-	•			
Parker Bates 1 5. Philip Matulia .500						
Strikeouts						
1. Alex Ray 13 1. Ben Brantley 1 1. Taylor Young 56 Steele Netterville 13 Kyle Hasler 1 2. Hunter Wells 54 3. Taylor Young 11 Steele Netterville 1 Parker Bates 54 4. Jorge Corona 8 Manny Garcia 1 4. Steele Netterville 51 5. 4 tied at 7 5. Manny Garcia 46 Games played 1. Taylor Young 47 1. 8 tied at 11 1. Hunter Wells 11 2. Hunter Wells 45 1. 8 tied at 11 1. Hunter Wells 11 3. Taylor Young 47 1. 8 tied at 11 1. Hunter Wells 11 4. Steele Netterville 11 39 Steele Netterville 11 5. Manny Garcia 38 38 5. Manny Garcia 10 Games saub 1. Adarius Myers 8 2. Shemar Page 4 Bryce Wallace 4			. a. Ne. Bacce	_	5	.555
Steele Netterville 13 Kyle Hasler 1 2. Hunter Wells 54 3. Taylor Young 11 Steele Netterville 1 Parker Bates 54 4. Jorge Corona 8 Manny Garcia 1 4. Steele Netterville 51 5. 4 tied at 7 5. Manny Garcia 46 Games played 1. Taylor Young 47 1. 8 tied at 11 1. Hunter Wells 11 2. Hunter Wells 45 Steele Netterville 11 Taylor Young 11 3. Steele Netterville 39 Steele Netterville 11 4. Steele Netterville 11 Parker Bates 11 5. Manny Garcia 38 5. Manny Garcia 10 The property of the parker Bates of the parker					Total plate appeara	
3. Taylor Young 11 Steele Netterville 1 Parker Bates 54 4. Jorge Corona 8 Manny Garcia 1 4. Steele Netterville 51 5. 4 tied at 7 6 5 Manny Garcia 46 At bats 1. Taylor Young 47 1. 8 tied at 11 1. Hunter Wells 11 2. Hunter Wells 45 Taylor Young 11 11 Steele Netterville 11 4. Steele Netterville 39 Steele Netterville 11 Parker Bates 11 5. Manny Garcia 38 5. Manny Garcia 10 Taylor Young Steele Netterville 11 Parker Bates 11 5. Manny Garcia 10 Taylor Young Steele Netterville 11 Parker Bates 11 5. Manny Garcia 10 Taylor Young Steele Netterville 11 Parker Bates 11 12 13 14 15 15 16 17 17 17 17 17 18 18 18 19 10 10 10 10 10 10 10 10 10						
4. Jorge Corona 8 7 Manny Garcia 1 4. Steele Netterville 51 5. 4 tied at 7 Games played 5. Manny Garcia 46 At bats Games played 5. Hunter Wells 45 1. 8 tied at 11 1. Hunter Wells 11 1. Hunter Wells 11 1. Steele Netterville 39 5. Manny Garcia 38 5. Manny Garcia 38 5. Manny Garcia 10 Games as sub 1. Adarius Myers 8 2. Shemar Page 4 Bryce Wallace 4			,			
5. 4 tied at 7 5. Manny Garcia 46 At bats Games played Game starts 1. Taylor Young 11 1. Hunter Wells 11 2. Hunter Wells 45 Taylor Young 11 3. Steele Netterville 39 Steele Netterville 11 4. Steele Netterville 39 Parker Bates 11 5. Manny Garcia 10 5. Manny Garcia 10 Games as sub 1. Adarius Myers 8 8 2. Shemar Page 4 Bryce Wallace 4						
At bats Games played Game starts 1. Taylor Young 47 1. 8 tied at 11 1. Hunter Wells 11 2. Hunter Wells 45 Taylor Young 11 Parker Bates 45 Steele Netterville 11 4. Steele Netterville 39 Parker Bates 11 5. Manny Garcia 38 5. Manny Garcia 10 Games as sub 1. Adarius Myers 2. Shemar Page 4 Bryce Wallace 4			Manny Garcia	1		
1. Taylor Young 47 1. 8 tied at 11 1. Hunter Wells 11 2. Hunter Wells 45 Taylor Young 11 Parker Bates 45 Steele Netterville 11 4. Steele Netterville 39 Parker Bates 11 5. Manny Garcia 38 5. Manny Garcia 10 Games as sub 1. Adarius Myers 8 2. Shemar Page 4 Bryce Wallace 4	5. 4 tied at	7			5. Manny Garcia	46
1. Taylor Young 47 1. 8 tied at 11 1. Hunter Wells 11 2. Hunter Wells 45 Taylor Young 11 Parker Bates 45 Steele Netterville 11 4. Steele Netterville 39 Parker Bates 11 5. Manny Garcia 38 5. Manny Garcia 10 Games as sub 1. Adarius Myers 8 2. Shemar Page 4 Bryce Wallace 4	At hate		Games played		Game starts	
2. Hunter Wells 45 Taylor Young 11 Parker Bates 45 Steele Netterville 11 4. Steele Netterville 39 Parker Bates 11 5. Manny Garcia 38 5. Manny Garcia 10 Games as sub 1. Adarius Myers 8 2. Shemar Page 4 Bryce Wallace 4		47		11		11
Parker Bates 45 Steele Netterville 11 4. Steele Netterville 39 5. Manny Garcia 38 Games as sub 1. Adarius Myers 8 2. Shemar Page 4 Bryce Wallace 4			1. o tied at	11		
4. Steele Netterville 39 5. Manny Garcia 38 Games as sub 1. Adarius Myers 8 2. Shemar Page 4 Bryce Wallace 4						
5. Manny Garcia 38 Games as sub 1. Adarius Myers 8 2. Shemar Page 4 Bryce Wallace 4						
Games as sub 1. Adarius Myers 8 2. Shemar Page 4 Bryce Wallace 4						
1. Adarius Myers 8 2. Shemar Page 4 Bryce Wallace 4					30.00	
2. Shemar Page 4 Bryce Wallace 4						
Bryce Wallace 4						
Logan McLeod 4						
5. 3 tied at 3	5. 3 tied at	3				

18 #RUSTONSTRONG

2021 Category Leaders

The Automated ScoreBook Pitching Leaders for Louisiana Tech (as of Mar 10, 2021) (All games)

Hitting minimums - 1 Games Pitching minimums - 1 Games

Earned run avg 1. Landon Tomkins					
Bryce Fagan Wesley Kreger 4. Jonathan Fincher	0.00 0.00 0.00 1.20	Opposing bat avg 1. Cade Hodges 2. Casey Ouellette 3. Landon Tomkins 4. Tanner Knight	.111 .118 .154 .190	Won-loss pct 1. Jonathan Fincher Greg Martinez Ryan Jennings 4. Jarret Whorff	1.000 1.000 1.000 .667
5. Tanner Knight	1.35	5. Bryce Fagan	.200	5. Kyle Griffen	.500
Wins		Losses		Saves	
 Greg Martinez Jonathan Fincher Jarret Whorff Ryan Jennings Kyle Griffen 	2 2 2 1 1	1. Kyle Griffen Tyler Follis Jarret Whorff	1 1 1	 Casey Ouellette Landon Tomkins 	2
Innings nitched		Batters struck out		Appearances	
Innings pitched 1. Jarret Whorff	16 1	1. Jonathan Fincher	22		_
	16.1 15.0		14	 Cade Gibson Cade Hodges 	5
 Jonathan Fincher Ryan Jennings 	12.1	 Ryan Jennings Jarret Whorff 	13	3. 4 tied at	5 4
4. Greg Martinez	8.2	4. Greg Martinez	11	3. 4 tieu at	7
5. Landon Tomkins	8.0	5. Cade Gibson	9		
5. Landon Tomkins	0.0	3. Cade Gibson	,		
Games started		Games finished		Games in relief	
1. Jarret Whorff	3	1. Greg Martinez	3	1. Cade Gibson	5
Ryan Jennings	3	2. Casey Ouellette	2	2. Greg Martinez	4
Jonathan Fincher	3	Landon Tomkins	2	Casey Ouellette	4 4
4. Cade Hodges	1	4. 4 tied at	1	Cade Hodges	4 4
Kyle Griffen	1			Landon Tomkins	4
,					
Wild pitches		Balks		Hit batters	
 Casey Ouellette 	4	 Jonathan Fincher 	2	 Ryan Jennings 	3
 Ryan Jennings 5 tied at 	3 2			Jonathan Fincher 3. 4 tied at	3 3 2
Intentional BB allowed		Runners picked off		Batters SO out looking	
Tittelitiolial BB allowed		1. Jarret Whorff	2	1. Jonathan Fincher	8
		2. Nick Ellis	1	2. Cade Gibson	U
					6
		lonathan Fincher			6 5
		Jonathan Fincher	1	3. Landon Tomkins	6 5 4
		Jonathan Fincher			8 6 5 4 2
		Jonathan Fincher		3. Landon Tomkins4. Tanner Knight	6 5 4 2
Sac bunts allowed		Sac flies allowed		 Landon Tomkins Tanner Knight 3 tied at Hits allowed	
Sac bunts allowed 1. Cade Gibson	2	Sac flies allowed 1. Jarret Whorff	1	3. Landon Tomkins4. Tanner Knight5. 3 tied atHits allowed1. Wesley Kreger	1
 Cade Gibson Nick Ellis 	2	Sac flies allowed	1	 3. Landon Tomkins 4. Tanner Knight 5. 3 tied at Hits allowed 1. Wesley Kreger Cade Hodges 	1 1
1. Cade Gibson Nick Ellis Cade Hodges	2 2	Sac flies allowed 1. Jarret Whorff	1	3. Landon Tomkins 4. Tanner Knight 5. 3 tied at Hits allowed 1. Wesley Kreger Cade Hodges Bryce Fagan	1 1 1
 Cade Gibson Nick Ellis 	2	Sac flies allowed 1. Jarret Whorff	1	3. Landon Tomkins 4. Tanner Knight 5. 3 tied at Hits allowed 1. Wesley Kreger Cade Hodges Bryce Fagan 4. Tyler Follis	1 1 1
1. Cade Gibson Nick Ellis Cade Hodges	2 2	Sac flies allowed 1. Jarret Whorff	1	3. Landon Tomkins 4. Tanner Knight 5. 3 tied at Hits allowed 1. Wesley Kreger Cade Hodges Bryce Fagan	1 1
 Cade Gibson Nick Ellis Cade Hodges 4. 4 tied at 	2 2	Sac flies allowed 1. Jarret Whorff Casey Ouellette	1	3. Landon Tomkins 4. Tanner Knight 5. 3 tied at Hits allowed 1. Wesley Kreger Cade Hodges Bryce Fagan 4. Tyler Follis Casey Ouellette	1 1 1
1. Cade Gibson Nick Ellis Cade Hodges 4. 4 tied at Runs allowed	2 2 1	Sac flies allowed 1. Jarret Whorff Casey Ouellette Earned runs allowed	1 1 1	3. Landon Tomkins 4. Tanner Knight 5. 3 tied at Hits allowed 1. Wesley Kreger Cade Hodges Bryce Fagan 4. Tyler Follis Casey Ouellette Walks allowed	1 1 1 2 2
 Cade Gibson Nick Ellis Cade Hodges 4 tied at Runs allowed Wesley Kreger 	2 2 1	Sac flies allowed 1. Jarret Whorff Casey Ouellette Earned runs allowed 1. Wesley Kreger	1 1 1	3. Landon Tomkins 4. Tanner Knight 5. 3 tied at Hits allowed 1. Wesley Kreger Cade Hodges Bryce Fagan 4. Tyler Follis Casey Ouellette Walks allowed 1. Bryce Fagan	1 1 1 2 2
1. Cade Gibson Nick Ellis Cade Hodges 4. 4 tied at Runs allowed 1. Wesley Kreger Landon Tomkins	2 2 1	Sac flies allowed 1. Jarret Whorff Casey Ouellette Earned runs allowed 1. Wesley Kreger Landon Tomkins	1 1 1	3. Landon Tomkins 4. Tanner Knight 5. 3 tied at Hits allowed 1. Wesley Kreger Cade Hodges Bryce Fagan 4. Tyler Follis Casey Ouellette Walks allowed 1. Bryce Fagan 2. Wesley Kreger	1 1 1 2 2 2
 Cade Gibson Nick Ellis Cade Hodges 4 tied at Runs allowed Wesley Kreger Landon Tomkins Bryce Fagan 	2 2 1 0 0 0	Sac flies allowed 1. Jarret Whorff Casey Ouellette Earned runs allowed 1. Wesley Kreger Landon Tomkins Bryce Fagan	1 1 1 0 0 0	3. Landon Tomkins 4. Tanner Knight 5. 3 tied at Hits allowed 1. Wesley Kreger Cade Hodges Bryce Fagan 4. Tyler Follis Casey Ouellette Walks allowed 1. Bryce Fagan 2. Wesley Kreger Landon Tomkins	1 1 1 2 2 2
1. Cade Gibson Nick Ellis Cade Hodges 4. 4 tied at Runs allowed 1. Wesley Kreger Landon Tomkins	2 2 1	Sac flies allowed 1. Jarret Whorff Casey Ouellette Earned runs allowed 1. Wesley Kreger Landon Tomkins	1 1 1 0 0	3. Landon Tomkins 4. Tanner Knight 5. 3 tied at Hits allowed 1. Wesley Kreger Cade Hodges Bryce Fagan 4. Tyler Follis Casey Ouellette Walks allowed 1. Bryce Fagan 2. Wesley Kreger	1 1 1 2 2 2
 Cade Gibson Nick Ellis Cade Hodges 4 tied at Runs allowed Wesley Kreger Landon Tomkins Bryce Fagan Tyler Follis Cade Hodges 	2 2 1 0 0 0 0	Sac flies allowed 1. Jarret Whorff Casey Ouellette Earned runs allowed 1. Wesley Kreger Landon Tomkins Bryce Fagan 4. Tanner Knight Cade Hodges	1 1 1 0 0 0 0	3. Landon Tomkins 4. Tanner Knight 5. 3 tied at Hits allowed 1. Wesley Kreger Cade Hodges Bryce Fagan 4. Tyler Follis Casey Ouellette Walks allowed 1. Bryce Fagan 2. Wesley Kreger Landon Tomkins 4. Casey Ouellette Ryan Jennings	1 1 1 2 2 2
 Cade Gibson Nick Ellis Cade Hodges 4 tied at Runs allowed Wesley Kreger Landon Tomkins Bryce Fagan Tyler Follis Cade Hodges Doubles allowed 	2 2 1 0 0 0 1 1	Sac flies allowed 1. Jarret Whorff Casey Ouellette Earned runs allowed 1. Wesley Kreger Landon Tomkins Bryce Fagan 4. Tanner Knight Cade Hodges Triples allowed	1 1 1 0 0 0 0 1 1	3. Landon Tomkins 4. Tanner Knight 5. 3 tied at Hits allowed 1. Wesley Kreger Cade Hodges Bryce Fagan 4. Tyler Follis Casey Ouellette Walks allowed 1. Bryce Fagan 2. Wesley Kreger Landon Tomkins 4. Casey Ouellette Ryan Jennings Home runs allowed	1 1 1 2 2 2
1. Cade Gibson Nick Ellis Cade Hodges 4. 4 tied at Runs allowed 1. Wesley Kreger Landon Tomkins Bryce Fagan 4. Tyler Follis Cade Hodges Doubles allowed 1. Bryce Fagan 4. Bryce Fagan	2 2 1 0 0 0 1 1	Sac flies allowed 1. Jarret Whorff Casey Ouellette Earned runs allowed 1. Wesley Kreger Landon Tomkins Bryce Fagan 4. Tanner Knight Cade Hodges Triples allowed 1. Bryce Fagan	1 1 1 0 0 0 1 1	3. Landon Tomkins 4. Tanner Knight 5. 3 tied at Hits allowed 1. Wesley Kreger Cade Hodges Bryce Fagan 4. Tyler Follis Casey Ouellette Walks allowed 1. Bryce Fagan 2. Wesley Kreger Landon Tomkins 4. Casey Ouellette Ryan Jennings Home runs allowed 1. Bryce Fagan	1 1 1 2 2 2
1. Cade Gibson Nick Ellis Cade Hodges 4. 4 tied at Runs allowed 1. Wesley Kreger Landon Tomkins Bryce Fagan 4. Tyler Follis Cade Hodges Doubles allowed 1. Bryce Fagan Wesley Kreger	2 2 1 0 0 0 1 1 1	Sac flies allowed 1. Jarret Whorff Casey Ouellette Earned runs allowed 1. Wesley Kreger Landon Tomkins Bryce Fagan 4. Tanner Knight Cade Hodges Triples allowed 1. Bryce Fagan Wesley Kreger	1 1 1 1 0 0 0 1 1 1	3. Landon Tomkins 4. Tanner Knight 5. 3 tied at Hits allowed 1. Wesley Kreger Cade Hodges Bryce Fagan 4. Tyler Follis Casey Ouellette Walks allowed 1. Bryce Fagan 2. Wesley Kreger Landon Tomkins 4. Casey Ouellette Ryan Jennings Home runs allowed 1. Bryce Fagan Wesley Kreger	1 1 1 2 2 2 0 1 1 1 2 2
1. Cade Gibson Nick Ellis Cade Hodges 4. 4 tied at Runs allowed 1. Wesley Kreger Landon Tomkins Bryce Fagan 4. Tyler Follis Cade Hodges Doubles allowed 1. Bryce Fagan Wesley Kreger Cade Hodges	2 2 1 0 0 0 1 1 1	Sac flies allowed 1. Jarret Whorff Casey Ouellette Earned runs allowed 1. Wesley Kreger Landon Tomkins Bryce Fagan 4. Tanner Knight Cade Hodges Triples allowed 1. Bryce Fagan Wesley Kreger Cade Hodges	1 1 1 1 0 0 0 1 1 1	3. Landon Tomkins 4. Tanner Knight 5. 3 tied at Hits allowed 1. Wesley Kreger Cade Hodges Bryce Fagan 4. Tyler Follis Casey Ouellette Walks allowed 1. Bryce Fagan 2. Wesley Kreger Landon Tomkins 4. Casey Ouellette Ryan Jennings Home runs allowed 1. Bryce Fagan Wesley Kreger Cade Hodges	1 1 1 2 2 2 0 1 1 1 2 2 2
1. Cade Gibson Nick Ellis Cade Hodges 4. 4 tied at Runs allowed 1. Wesley Kreger Landon Tomkins Bryce Fagan 4. Tyler Follis Cade Hodges Doubles allowed 1. Bryce Fagan Wesley Kreger	2 2 1 0 0 0 1 1 1	Sac flies allowed 1. Jarret Whorff Casey Ouellette Earned runs allowed 1. Wesley Kreger Landon Tomkins Bryce Fagan 4. Tanner Knight Cade Hodges Triples allowed 1. Bryce Fagan Wesley Kreger	1 1 1 1 0 0 0 1 1 1	3. Landon Tomkins 4. Tanner Knight 5. 3 tied at Hits allowed 1. Wesley Kreger Cade Hodges Bryce Fagan 4. Tyler Follis Casey Ouellette Walks allowed 1. Bryce Fagan 2. Wesley Kreger Landon Tomkins 4. Casey Ouellette Ryan Jennings Home runs allowed 1. Bryce Fagan Wesley Kreger	1 1 1 2 2 2 0 1 1 1 2 2



2021 Category Leaders

The Automated ScoreBook Fielding Leaders for Louisiana Tech (as of Mar 10, 2021) (All games)

Hitting minimums - 1 Games Pitching minimums - 1 Games

rieiding pct	
1. Jorge Corona	1.000
Ben Brantley	1.000
Taylor Young	1.000
Manny Garcia	1.000
Kyle Hasler	1.000
Assists	
1. Alex Ray	29
2. Taylor Young	26
3. Hunter Wells	21
4. Jorge Corona	7
5. 5 tied at	3
Stolen bases against	
1. Jorge Corona	18
Jonathan Fincher	8
Jarret Whorff	8 3 2 2
4. Tanner Knight	2
Kyle Griffen	2
Passed balls	
1. Jorge Corona	3
2 Kyle Hasler	1

Chances	
 Jorge Corona 	72
2. Ben Brantley	57
3. Taylor Young	48
4. Alex Ray	43
5. Manny Garcia	37
3. Maility Garcia	37
Errors	
1. Hunter Wells	4
2. Alex Ray	4 3 2
3. Cade Hodges	2
4. Adarius Myers	1
Steele Netterville	1
Steele Netter ville	1
Caught stealing by	
1. Jorge Corona	1
Jonathan Fincher	1
Landon Tomkins	1
Kyle Hasler	ī
Jarret Whorff	1
Jairet Wiloili	1
Catchers interference	

Putouts 1. Jorge Corona 2. Ben Brantley 3. Manny Garcia 4. Kyle Hasler 5. Taylor Young	65 54 35 27 22
Fielding double plays	
 Taylor Young Alex Ray Ben Brantley Manny Garcia Hunter Wells 	7 7 4 4 1
Steal attempts against	
 Jorge Corona Jonathan Fincher Jarret Whorff 4 tied at 	19 9 4 2

2021 Summary

The Automated ScoreBook Games Summary for Louisiana Tech (as of Mar 10, 2021) (All games)

Score Louisia Oppone	na Tech		1 11 3	9	3 8 8	4 13 1	5 8 5	6 12 8	7 13 10	8 15 5	9 3 0	Total 92 43	
	ſ	Non-Co Hom Awa Ne Da Nigl vs Le	Over onferent onferent ay gam utral s ay gam ont gam oft start	all ace ace es ite es es ter	8-3 0-0 8-3 6-0 1-3 1-0 5-1 3-2 4-0) }) } !				After	6 lead trail t 7 lead trail t 8 lead trail	ing ied ing ing ied ing ing	6-0 2-3 0-0 7-0 1-3 0-0 7-0 0-3 0-0
		2-Ru 5+Ru	in gam in gam in gam in gam a innin	es es es	1-0 0-1 6-2 0-0) 				1	nome ru home ru nome ru	run	0-2 4-0 4-1
		Scoring	Shutou 0-2 ru	its ns	1-1 0-2	<u>.</u>		Ор		1	nome ru home i 2+ h	run	6-2 2-0 0-1
			3-5 ru 6-9 ru 10+ ru	ns	2-0 1-1 5-0	_					le 0 err 1 er 2+ err	ror	3-1 4-0 1-2
	Ор		3-5 ru 6-9 ru	ns ns	4-1 4-0 0-1 0-1)					e 0 err 1 er 2+ err	ror	3-2 0-0 5-1
		red in 1 pp. scor Sc Opp. sc	ed in 1 ores fi	lst rst	3-0 1-2 7-1 1-2	<u> </u>				hit by	oppon oppon ts are t	ent	7-0 1-2 0-1
Record Runs W-L	0 0-1	team s 1 0-0	2 0-1	3 0-0	4 1-		5 1-0		5 -0	7 0-1	8 0-0	9 1-0	10+ 5-0
Record Runs W-L	d when 0 1-0	oppon 1 2-0	ent sc 2 1-1	ores: 3 2-0	4 2-(5 0-0		5 -0	7 0-1	8 0-0	9 0-0	10+ 0-1
Record Inn. W-L	1 3-0	leadin 2 6-0	g afte 3 5-1	r: 4 5-1	5 6-:		6 6-0	-	7 -0	8 7-0			
Record Inn. W-L	1 0-2	trailin 2 0-2	g afte : 3 2-2	r: 4 2-2	5 2-2		6 2-3		7 -3	8 0-3			
Record Inn. W-L	1 when 1 5-1	tied at 2 2-1	ter: 3 1-0	4 1-0	5 0-0		6 0-0	0-	7 -0	8 0-0			
Longes	t winnir	ng strea ng strea streak:	k: 4										
		nce: 4	3000 (452 (52 (1	5 dat	es av	$\tilde{q} =$	50/ 890 677))					

16

17

Wells

Garcia



2021 Home Run Tracker No. **Player** Opponent **Date** Runs Outs Pitcher Inning Score (Post HR) McConnell 2 1 vs. Air Force 2/21 2 Argo 3 2-0 (4-0) 2 Young vs. Air Force 2/21 2 1 Chilcutt 4 4-1 (6-1) 3 Netterville vs. Air Force 3 1 Chilcutt 4 2/21 6-1 (9-1) 4 Young vs. Air Force 2/21 1 0 Sansing 5 11-1 (12-1) 5 Young at No. 11 LSU 2/22 1 0 Labas 3 0-0 (1-0) 6 **Bates** at No. 11 LSU 2/22 1 1 Labas 4 4-1 (5-1) 7 Wells at No. 11 LSU 1 Coleman 6 2/22 1 5-2 (6-2) 2 8 2 8 **Bates** Southern 2/26 Paul 7-2 (9-2) 9 Matulia Southern 2/27 2 1 Page 7 2-1 (4-1) 10 2 Matulia Southern 2/28 2 Davis 1 2-0 (4-0) 11 Netterville Southern 2/28 2 0 Allen 6 8-4 (10-4) 12 Netterville 2 1 McNeese State 3/5 Peloquin 8 9-0 (11-0) 13 Young McNeese State 3/6 1 0 Abraham 1 0-1 (1-1) 14 Wells 0 McNeese State 3/6 1 **Abraham** 1 1-1 (2-1) 15 3/7 1 Garcia McNeese State 3 Vega 1 2-0 (5-0)

1

1

1

1

Vega

Martin

2

2

5-0 (6-0)

0-0 (1-0)

3/7

3/9

McNeese State

at ULM

2021 Team Game-by-Game

The Automated ScoreBook Team Game-by-Game for Louisiana Tech (as of Mar 10, 2021) Batting (All games)

Date	Opponent	ab	r	h	rbi	2b	3b	hr	tb	bb	ibb	sb	cs	hbps	sac	sf	gdp	k	ро	а	е	lob	avg
Feb 21	vs Air Force	42	18	17	17	3	0	4	32	11	0	0	0	1	0	1	0	7	27	6	0	10	.405
Feb 22	at LSU	40	7	14	7	0	1	3	25	5	0	0	0	0	0	0	1	16	24	15	2	11	.378
Feb 23	at Louisiana-Lafayet	30	0	3	0	0	0	0	3	3	0	0	0	0	0	0	2	11	24	10	3	6	.304
Feb 26	SOUTHERN	33	9	11	9	4	2	1	22	6	0	2	0	0	0	1	0	3	27	11	0	7	.310
Feb 27	SOUTHERN	32	5	10	5	0	0	1	13	4	0	1	0	3	1	1	0	1	27	10	2	12	.311
Feb 28	SOUTHERN	39	12	16	12	5	0	2	27	4	0	2	1	0	0	0	0	7	27	13	1	7	.329
Mar 02	at Louisiana-Lafayet	32	2	7	2	0	0	0	7	6	0	0	0	1	0	0	0	8	24	12	0	10	.315
Mar 05	MCNEESE	32	11	8	8	1	0	1	12	7	0	0	0	0	1	2	0	7	27	14	0	7	.307
Mar 06	MCNEESE STATE	29	4	7	4	3	0	2	16	4	0	0	0	3	0	0	1	7	27	9	1	8	.301
Mar 07	MCNEESE STATE	39	14	18	12	2	0	2	26	5	0	2	1	1	0	2	0	9	24	4	1	10	.319
Mar 09	at ULM Warhawks	38	10	10	8	0	1	1	15	5	1	0	0	1	1	0	0	14	27	12	1	8	.313
Totals		386	92	121	84	18	4	17	198	60	1	7	2	10	3	7	4	90	285	116	11	96	.313

The Automated ScoreBook Team Game-by-Game for Louisiana Tech (as of Mar 10, 2021) Pitching (All games)

_ Date	Opponent	ip	h	r	er	bb	SO	2b	3b	hr	wp	bk	hbp	dp	ibb	score	w-l	s۷	era
Feb 21	vs Air Force	9.0	3	1	1	2	16	1	0	0	0	1	1	0	0	18-1	1-0	0	1.00
Feb 22	at LSU	8.0	14	16	.12	6	5	1	0	3	6	0	2	1	0	7-16	1-1	0	6.88
Feb 23	at Louisiana-Lafayet	8.0	7	2	1	2	6	1	0	0	0	0	1	0	0	0-2	1-2	0	5.04
Feb 26	SOUTHERN	9.0	9	2	2	2	9	2	0	0	0	1	3	2	0	9-2	2-2	0	4.24
Feb 27	SOUTHERN	9.0	7	1	0	2	13	1	0	0	3	0	3	1	0	5-1	3-2	1	3.35
Feb 28	SOUTHERN	9.0	10	4	4	6	5	1	0	1	2	0	0	2	0	12-4	4-2	1	3.46
Mar 02	at Louisiana-Lafayet	8.0	10	7	7	3	9	5	0	0	2	0	3	0	0	2-7	4-3	1	4.05
Mar 05	MCNEESE	9.0	6	0	0	2	11	2	0	0	1	0	0	1	0	11-0	5-3	2	3.52
Mar 06	MCNEESE STATE	9.0	11	3	3	2	12	3	0	1	3	0	1	1	0	4-3	6-3	3	3.46
Mar 07	MCNEESE STATE	8.0	11	4	3	2	7	4	0	0	1	0	1	0	0	14-4	7-3	3	3.45
<u>Mar 09</u>	at ULM Warhawks	9.0	6	3	2	6	11	0	0	0	1	0	1	1	0	10-3	8-3	3	3.32
Totals		95.0	94	43	35	35	104	21	0	5	19	2	16	9	0	92-43	8-3	3	3.32

The Automated ScoreBook Season Game Highs for Louisiana Tech (as of Mar 10, 2021) (All games)

2021 Team Game-Highs

TEAM GAME HIGHS

Batting

At bats: 42 - vs Air Force (Feb 21, 2021 at Baton Rouge, La.) Runs scored: 18 - vs Air Force (Feb 21, 2021 at Baton Rouge, La.) 18 - vs McNeese State (Mar 07, 2021) Hits: RBIs: 17 - vs Air Force (Feb 21, 2021 at Baton Rouge, La.) 5 - vs Southern (Feb 28, 2021) Doubles: 2 - vs Southern (Feb 26, 2021) Triples: 4 - vs Air Force (Feb 21, 2021 at Baton Rouge, La.) Home runs: Total bases: 32 - vs Air Force (Feb 21, 2021 at Baton Rouge, La.) Walks: 11 - vs Air Force (Feb 21, 2021 at Baton Rouge, La.) Strikeouts: 16 - at LSU (Feb 22, 2021) 1 - vs Southern (Feb 27, 2021) Sac hits: 1 - vs McNeese (Mar 05, 2021) 1 - at ULM Warhawks (Mar 09, 2021) 2 Sac flies: vs McNeese (Mar 05, 2021) - vs McNeese State (Mar 07, 2021) 2 Stolen bases: 2 - vs Southern (Feb 26, 2021) 2 - vs Southern (Feb 28, 2021) 2 - vs McNeese State (Mar 07, 2021) 3 - vs Southern (Feb 27, 2021) Hit by pitch: 3 - vs McNeese State (Mar 06, 2021) 1 - vs Southern (Feb 28, 2021) Caught stealing: 1 - vs McNeese State (Mar 07, 2021) Runners LOB: 12 - vs Southern (Feb 27, 2021) 2 - at Louisiana-Lafayette (Feb 23, 2021) Hit into DP: 2 - vs McNeese State (Mar 06, 2021)

Fielding

27 - (7 times) Putouts:

15 - at LSU (Feb 22, 2021) Assists:

Errors: 3 - at Louisiana-Lafayette (Feb 23, 2021)

Passed balls: 2 - at LSU (Feb 22, 2021) DPs turned: 2 - vs Southern (Feb 26, 2021) 2 - vs Southern (Feb 28, 2021)

Pitching

Innings pitched: 9.0 - (7 times)

Runs allowed: 16 - at LSU (Feb 22, 2021) Earned runs: 12 - at LSU (Feb 22, 2021) Walks allowed: 6 - at LSU (Feb 22, 2021)

- vs Southern (Feb 28, 2021) 6 - at ULM Warhawks (Mar 09, 2021)

16 - vs Air Force (Feb 21, 2021 at Baton Rouge, La.) Strikeouts:

Hits allowed: 14 - at LSU (Feb 22, 2021)

Doubles allowed: 5 - at Louisiana-Lafayette (Mar 02, 2021)

Homers allowed: 3 - at LSU (Feb 22, 2021) 6 - at LSU (Feb 22, 2021) Wild pitches: Hit batters: 3 - vs Southern (Feb 26, 2021)

3 - vs Southern (Feb 27, 2021)

#RUSTONSTRONG

2021 Individual Game-Highs

The Automated ScoreBook Season Game Highs for Louisiana Tech (as of Mar 10, 2021) (All games)

INDIVIDUAL GAME HIGHS

Batting 6 - Jorge Corona vs Air Force (Feb 21, 2021 at Baton Rouge, La.) At bats: 6 - Hunter Wells vs McNeese State (Mar 07, 2021) 4 - Taylor Young vs Air Force (Feb 21, 2021 at Baton Rouge, La.) Runs scored: - Cole McConnell vs Air Force (Feb 21, 2021 at Baton Rouge, La.) - Hunter Wells vs McNeese State (Mar 07, 2021) - Hunter Wells vs McNeese State (Mar 07, 2021) 5 Hits: 5 - Parker Bates vs Southern (Feb 26, 2021) RBIs: 2 - Parker Bates vs Southern (Feb 26, 2021) Doubles: 2 - Manny Garcia vs Southern (Feb 28, 2021) Triples: 1 - (4 times) 2 - Taylor Young vs Air Force (Feb 21, 2021 at Baton Rouge, La.) Home runs: 9 - Taylor Young vs Air Force (Feb 21, 2021 at Baton Rouge, La.) Total bases: 9 - Hunter Wells vs McNeese State (Mar 07, 2021) 2 - (10 times) Walks: - Taylor Young at Louisiana-Lafayette (Feb 23, 2021) 4 Strikeouts: Sac hits: - Kyle Hasler vs Southern (Feb 27, 2021) 1 1 - Adarius Myers vs McNeese (Mar 05, 2021) 1 - Alex Ray at ULM Warhawks (Mar 09, 2021) 2 - Taylor Young vs McNeese (Mar 05, 2021) Sac flies: 2 - Taylor Young vs Southern (Feb 28, 2021) Stolen bases: 2 - Steele Netterville vs Southern (Feb 27, 2021) Hit by pitch: 1 - Philip Matulia vs Southern (Feb 28, 2021) Caught stealing: 1 - Taylor Young vs McNeese State (Mar 07, 2021) Runners LOB: 7 - Ben Brantley vs McNeese State (Mar 07, 2021) **Fielding** 13 - Ben Brantley vs McNeese (Mar 05, 2021) Putouts: 7 - Alex Ray vs Southern (Feb 28, 2021) Assists: 7 - Hunter Wells at Louisiana-Lafayette (Mar 02, 2021) 2 - Alex Ray at LSU (Feb 22, 2021) Errors: Passed balls: 1 - (4 times) **Pitching** 6.0 - Jonathan Fincher vs McNeese (Mar 05, 2021) Innings pitched: 6.0 - Jarret Whorff vs McNeese State (Mar 07, 2021) Runs allowed: 5 Greg Martinez at LSU (Feb 22, 2021) 5 - Kyle Griffen at Louisiana-Lafayette (Mar 02, 2021) Earned runs: - Greg Martinez at LSU (Feb 22, 2021) 5 - Kyle Griffen at Louisiana-Lafayette (Mar 02, 2021) 3 - Jarret Whorff vs Southern (Feb 28, 2021) Walks allowed: 10 - Jonathan Fincher vs Air Force (Feb 21, 2021 at Baton Rouge, La.) Strikeouts: 7 - Jarret Whorff vs Southern (Feb 28, 2021) Hits allowed:

7 - Ryan Jennings vs McNeese State (Mar 06, 2021) 7 - Jarret Whorff vs McNeese State (Mar 07, 2021)

3 - Jarret Whorff vs McNeese State (Mar 07, 2021) Doubles allowed:

1 - (5 times) Homers allowed: 2 - (5 times) Wild pitches:

> 2 - Jonathan Fincher vs Southern (Feb 26, 2021) Hit batters:

					2021 Batting	g Orders	;			
DATE	OPP	1	2	3	4	5	6	7	8	9
2/21	vs. Air Force	Young	Wells	Bates	Netterville	Garcia	McConnell	Corona	Brantley	Ray
2/22	at No. 11 LSU	Young	Wells	Bates	Netterville	Garcia	McConnell	Corona	Brantley	Ray
2/23	at UL-Lafayett	e Young	Wells	Bates	Netterville	Garcia	Matulia	Brantley	Hasler	McLeod
2/26	Southern	Young	Wells	Bates	Netterville	Garcia	Corona	Matulia	Myers	Crigger
2/27	Southern	Young	Wells	Bates	Netterville	Garcia	Matulia	McConnell	Hasler	Ray
2/28	Southern	Young	Wells	Bates	Netterville	Garcia	Matulia	Corona	Myers	Ray
3/2	at UL-Lafayett	e Young	Wells	Bates	Netterville	Matulia	Garcia	McConnell	Corona	Ray
3/5	McNeese State	Young	Wells	Bates	Netterville	Matulia	Garcia	Corona	Brantley	Ray
3/6	McNeese State	Young	Wells	Bates	Netterville	Matulia	McConnell	Brantley	Hasler	Ray
3/7	McNeese State	Young	Wells	Bates	Netterville	Matulia	Garcia	Brantley	Corona	Ray
3/9	at ULM	Young	Wells	Bates	Netterville	Matulia	Garcia	Brantley	Corona	Ray

				2021	Lineups i	n the Fiel	ď			
DATE	OPP	C	1B	2B	SS	3B	LF	CF	RF	DH
2/21	vs. Air Force	Corona	Brantley	Young	Ray	Wells	McConnell	Bates	Netterville	Garcia
2/22	at No. 11 LSU	Corona	Brantley	Young	Ray	Wells	McConnell	Bates	Netterville	Garcia
2/23	at UL-Lafayette	Hasler	Brantley	Young	McLeod	Wells	Matulia	Bates	Netterville	Garcia
2/26	Southern	Corona	Garcia	Wells	Young	Crigger	Matulia	Bates	Netterville	Myers
2/27	Southern	Hasler	Garcia	Young	Ray	Wells	Matulia	Bates	Netterville	McConnell
2/28	Southern	Corona	Garcia	Young	Ray	Wells	Matulia	Bates	Netterville	Myers
3/2	at UL-Lafayette	Corona	Garcia	Young	Ray	Wells	Matulia	Bates	Netterville	McConnell
3/5	McNeese State	Corona	Brantley	Young	Ray	Wells	Matulia	Bates	Netterville	Garcia
3/6	McNeese State	Hasler	Brantley	Young	Ray	Wells	Matulia	Bates	Netterville	McConnell
3/7	McNeese State	Corona	Brantley	Young	Ray	Wells	Matulia	Bates	Netterville	Garcia
3/9	at ULM	Corona	Brantley	Young	Ray	Wells	Matulia	Bates	Netterville	Garcia

27 LATECHSPORTS.COM



The Automated ScoreBook Individual Game-by-Game for Louisiana Tech (as of Mar 10, 2021)

#2 Parker Bates - 11 games (All games)

Date	Opponent	Pos	AΒ	R	Н	RBI	2B	3B	HR	ВВ	SB	CS F	IBP S	A C	SF G	DP	K	РΟ	Α	Ε	Avg
Feb 21	vs Air Force	*of	4	3	2	2	1	0	0	1	0	0	1	0	0	0	0	3	0	0	.50Ŏ
Feb 22	at LSU	*of	4	2	3	1	0	0	1	1	0	0	0	0	0	0	0	1	0	0	.625
Feb 23	at Louisiana-Lafay	*of	4	0	1	0	0	0	0	0	0	0	0	0	0	0	0	3	0	0	.500
Feb 26	SOUTHERN	*of	5	1	3	5	2	0	1	0	0	0	0	0	0	0	0	1	0	0	.529
Feb 27	SOUTHERN	*of	3	0	0	0	0	0	0	1	0	0	1	0	0	0	0	1	0	0	.450
Feb 28	SOUTHERN	*of	5	1	2	2	1	0	0	0	0	0	0	0	0	0	0	2	0	0	.440
Mar 02	at Louisiana-Lafay	*of	4	0	1	0	0	0	0	1	0	0	0	0	0	0	0	1	0	0	.414
Mar 05	MCNEESE	*of	5	0	0	0	0	0	0	0	0	0	0	0	0	0	1	0	0	0	.353
Mar 06	MCNEESE STATE	*of	3	0	0	0	0	0	0	0	0	0	1	0	0	0	0	1	0	0	.324
Mar 07	MCNEESE STATE	*of	4	1	1	1	0	0	0	0	1	0	1	0	0	0	0	6	0	0	.317
<u>Mar 09</u>	at ULM Warhawks	*of	4	1	0	0	0	0	0	1	0	0	0	0	0	0	1	0	0	0	.289
Totals		11gs	45	9	13	11	4	0	2	5	1	0	4	0	0	0	2	19	0	0	.289

On base pct. .407 • Slugging pct. .511

#44 Ben Brantley - 8 games (All games)

Date	Opponent	Pos	ΑB	R	Н	RBI	2B	3B	HR	ВВ	SB	CSF	IBP S	ΑC	SFG	DP	K	PΟ	Α	Ε	Avg
Feb 21	vs Air Force	*1b	3	1	1	2	1	0	0	1	0	0	0	0	0	0	0	4	0	0	.333
Feb 22	at LSU	*1b	5	0	2	0	0	0	0	0	0	0	0	0	0	0	2	10	1	0	.375
Feb 23	at Louisiana-Lafay	*1b	1	0	0	0	0	0	0	1	0	0	0	0	0	0	1	5	0	0	.333
Feb 28	SOUTHERN	dh	2	0	1	1	0	0	0	0	0	0	0	0	0	0	1	0	0	0	.364
Mar 05	MCNEESE	*1b	2	2	1	2	0	0	0	2	0	0	0	0	0	0	0	13	0	0	.385
Mar 06	MCNEESE STATE	*1b	3	0	0	0	0	0	0	0	0	0	1	0	0	1	0	8	1	0	.312
Mar 07	MCNEESE STATE	*1b	4	0	0	0	0	0	0	0	0	0	0	0	0	0	1	3	1	0	.250
<u>Mar 09</u>	at ULM Warhawks	*1b	5	1	1	0	0	0	0	0	0	0	0	0	0	0	2	11	0	0	.240
Totals		7gs	25	4	6	5	1	0	0	4	0	0	1	0	0	1	7	54	3	0	.240

On base pct. .367 • Slugging pct. .280

#11 Jorge Corona - 11 games (All games)

Feb 21	Opponent vs Air Force at LSU	Pos *C *C	AB 6	R 0	H 1	RBI 2	2B 0	3B 0	HR 0	BB 0	SB 0	CS F	1 BP S	A C	SF G	DP 0	K 1	PO 10	A 3	E 0	Avg .167 .222
Feb 23	at Louisiana-Lafay SOUTHERN	ph *c	1	0	0 1	0	0	0	0	Ó	0	0	0	0	0	0	0	0	0	0	.200
Feb 27	SOUTHERN SOUTHERN	c *c	1 5	Ó	0 2	Ŏ	Ó	0	Ŏ	Ŏ	Ŏ	Ŏ	Ŏ	0	Ŏ	0	0	4	Ŏ	Ŏ	.200
Mar 02	at Louisiana-Lafay MCNEESE	*C	3	Ŏ 3	1	1	Ŏ	Ŏ	Ŏ	0	Ŏ	Ŏ	Ŏ	Ŏ	Ŏ	Ŏ	0	8	1 3	Ŏ	.261
Mar 06	MCNEESE STATE MCNEESE STATE	c *c	1 3	Ŏ 1	0 2	Ŏ O	Ŏ	0	0	0	Ŏ	Ŏ	Ŏ O	0	Ŏ	0	1	4 5	0	Ŏ	.269
Mar 09 Totals	at ULM Warhawks	*c 8gs	33	<u>0</u> 5	11	<u>2</u> 5	<u>0</u> 1	0	0	4	0	0	0	0	0	0	8	10 65	7	0	.333

On base pct. .405 • Slugging pct. .364

#26 Kyle Crigger - 4 games (All games)

Date	Opponent	Pos	ΑB	R	Н	RBI	2B	3B	HR	ВВ	SB	CS H	IBP SAC	SF (GDP	K	PΟ	Α	Ε	Avg
Feb 21	vs Air Force	3 b	1	1	0	0	0	0	0	0	0	0	0 0	0	0	0	1	0	0	.00Ŏ
Feb 22	at LSU	ph	0	0	0	0	0	0	0	1	0	0	0 0	0	0	0	0	0	0	.000
Feb 26	SOUTHERN	*3b	3	0	0	0	0	0	0	0	0	0	0 0	0	0	1	0	1	0	.000
<u>Feb 27</u>	SOUTHERN	3 b	0	0	0	0	0	0	0	0	0	0	0 0	0	0	0	0	0	0	.000
Totals		1gs	4	1	0	0	0	0	0	1	0	0	0 0	0	0	1	1	1	0	.000

On base pct. .200 • Slugging pct. .000

#20 Nick Ellis - 2 games (All games)

Date	Opponent	Pos	AΒ	R	Н	RBI	2B	3B	HR	BB	SB	CSF	IBP SAC	S	FG	DP	K	PΟ	Α	Ε	Avg
Feb 23	aṫ Louisiana-Lafay	р	0	0	0	0	0	0	0	0	0	0	0 ()	0	0	0	0	2	0	.00Ŏ
Mar 02	at Louisiana-Lafay	þ	0	0	0	0	0	0	0	0	0	0	0 ()	0	0	0	0	1	0	.000
Totals	-	0gs	0	0	0	0	0	0	0	0	0	0	0 ()	0	0	0	0	3	0	.000

On base pct. .000 • Slugging pct. .000

The Automated ScoreBook Individual Game-by-Game for Louisiana Tech (as of Mar 10, 2021)

#20 Nick Ellis - 3 appearances (All games)

Date	Opponent	GS	IP	Н	R	ER	ВВ	so	2 B	3B	HR	WP	BK HBP	IBB	Score	W-L	Sv	ERA	NΡ
Feb 23	at Louisiana-Lafay		1.0	ï	1	1	1	0	1	0	0	0	0 0	0	0-2	0-0	0	9.00	12
Mar 02	at Louisiana-Lafay		1.2	1	0	0	1	2	0	0	0	2	0 0	0	2-7	0-0	0	3.38	28
Mar 07	MCNFFSF STATE		0.2	4	3	2	1	0	1	0	0	0	0 0	0	14-4	0-0	0	8.10	33
Totals	•	0	3.1	6	4	3	3	2	2	0	0	2	0 0	0	16-13	0-0	0	8.10	-

#37 Bryce Fagan - 2 appearances (All games)

Date Feb 21	Opponent vs Air Force	GS	IP 1.0	Н 1	R 0	ER 0	ВВ 0	so 2	2 B 0	3B 0	н R 0	W P 0	вк н 0			Score 18-1	W-L 0-0	S v 0	ERA 0.00	N P 15
Feb 26	SOUTHERN		0.1	Ó	Ŏ	Ŏ	Ŏ	1	Ō	Ŏ	Ó	0	0	0	Ó	9-2	0-0	0	0.00	<u>5</u>
Totals		0	1.1	1	0	0	0	3	0	0	0	0	0	0	0	27-3	0-0	0	0.00	-

#47 Jonathan Fincher - 1 game (All games)

Date Opponent Feb 26 SOUTHERN	Pos *n	AB ()	R 0	H 0	RBI ()	2B ()	3B 0	H R 0	BB 0	SB 0	CS F	HBP SA	4C	SF G	DP	K 0	PO 0	A 3	E 0	Avg .000
Totals	1gs	Ŏ	Ö	Ö	Ö	Ö	Ö	Ö	Ö	Ö	Ŏ	Ö	Ō	Ö	Ö	Ō	0	3	0	.000

On base pct. .000 • Slugging pct. .000

#47 Jonathan Fincher - 3 appearances (All games)

Date Feb 21 Feb 26	Opponent vs Air Force SOUTHERN	GS *	1 P 5.0 4.0	Н 2 4	R 1	ER 1 1	88 2 1	so 10 4	2B 1 2	3 B 0 0	HR 0 0	W P 0 0	BK H I 1	BP I 1 2	0 0	Score 18-1 9-2	W-L 1-0 1-0	Sv 0 0	ERA 1.80 2.00	NP 87 63
Mar 05	MCNEESE	*	6.0	5	Ò	Ó	1	8	2	Ŏ	0	Ó	0	0	0	11-0	2-0	0	1.20	87
Totals		3	15.0	11	2	2	4	22	5	0	0	0	2	3	0	38-3	2-0	0	1.20	-

#13 Tyler Follis - 2 appearances (All games)

Date	Opponent	GS	ΙP	н	R	ER	BB	SO	2B	3 B	HR	WΡ	BK HB	P IB	B Score	W-L	Sv		NΡ
Feb 22			0.0	1	1	1	_ 2	0	0	0	1	0	0	0	0 7-16	0-1	0 !	999.0	16
			1.0	1	Ó	Ó	1	Ŏ	Ŏ	Ŏ	Ó	Ŏ	Ŏ	Ξ	0 12-4	0-1	Ŏ	9.00	20
Totals	OOOTHERN	0	1.0	2	1	1	3	Ö	Ö	Ö	1	0	Ö	Ö	0 19-20	0-1	Ö	9.00	-

#1 Manny Garcia - 11 games (All games)

Date	Opponent	Pos	AΒ	R	Н	RBI	2B	3B	HR	ВВ	SB	CSF	IBP S	ΑÇ	SFG	DP	Ķ	ΡQ	A	Ē	Avg
Feb 21	vs Air Force	*dh	3	2	1	0	0	0	0	1	0	0	0	Q	Q	Ō	Q	0	0	0	.333
Feb 22	at LSU	*dh	4	1	2	1	0	0	0	1	0	0	0	0	0	Q	1	0	0	0	.429
Feb 23	at Louisiana-Lafay	*dh	4	0	0	0	0	0	0	0	0	0	0	0	0	1	1	0	Ò	0	.273
Feb 26	SOUTHERN	*1b	3	0	1	0	0	0	0	1	0	0	0	0	0	Q	0	9	1	0	.286
Feb 27	SOUTHERN	*1b	5	0	1	0	0	0	0	0	0	0	0	0	0	Ō	1	9	Ō	0	.263
Feb 28	SOUTHERN	*1b	5	2	2	3	2	0	0	0	0	0	0	0	0	0	1	9	1	0	.292
Mar 02	at Louisiana-Lafay	*1b	3	0	0	0	0	0	0	Q	Q	0	1	Ō	0	0	2	8	Ũ	Ũ	.259
Mar 05	MCNEESE	*dh	2	1	0	0	0	0	0	1	0	0	0	Ō	0	0	Q	0	0	Q	.241
Mar 06	MCNEESE STATE	ph/d	2	0	1	2	1	0	0	Q	0	0	0	Ō	0	0	1	0	0	Ũ	.258
Mar 07	MCNEESE STATE	*dh	4	2	4	4	1	0	1	1	0	0	Q	Ō	0	0	0	0	0	0	.343
Mar 09	at ULM Warhawks	*dh	3	1_	1_	1_	0	0	1	1_	0	0	1	0	0	<u> 0</u>	<u>0</u>	0	0	<u>0</u>	.342
Totals		10gs	38	9	13	11	4	0	2	6	0	0	2	0	0	1	7	35	2	0	.342

On base pct. .457 • Slugging pct. .605

The Automated ScoreBook Individual Game-by-Game for Louisiana Tech (as of Mar 10, 2021)

#4 Cade Gibson - 2 games (All games)

Date Opponent	Pos	AΒ	R	Н	RBI	2B	3B	HR	BB	SB	CS F	IBP SAC	SF (3 D P	K	PΟ	Α	Ε	Avg
Feb 27 SÖUTHERN	р	0	0	0	0	0	0	0	0	0	0	0 0	0	0	0	0	1	0	.00Ŏ
Mar 09 at ULM Warhawks	þ	0	0	0	0	0	0	0	0	0	0	0 0	0	0	0	0	1	0	.000
Totals	0ġs	0	0	0	0	0	0	0	0	0	0	0 0	0	0	0	0	2	0	.000

On base pct. .000 • Slugging pct. .000

#4 Cade Gibson - 5 appearances (All games)

Date	Opponent	GS	IP	Н	R	ER	ВВ	so	2B	3B	HR	WP	BK H	IBP	IBB	Score	W-L	Sv	ERA	NΡ
Feb 22	aṫ LSU		1.0	5	4	4	0	1	0	0	1	0	0	0	0	7-16	0-0	0	36.00	19
Feb 27	SOUTHERN		1.1	2	1	0	1	1	0	0	0	0	0	1	0	5-1	0-0	0	15.43	31
Mar 02	at Louisiana-Lafay		0.2	2	1	1	0	1	2	0	0	0	0	1	0	2-7	0-0	0	15.00	12
Mar 06	MCNEESE STATE		4.0	3	0	0	1	6	1	0	0	0	0	0	0	4-3	0-0	0	6.43	71
Mar 09	at ULM Warhawks		0.1	0	0	0	1	0	0	0	0	0	0	0	0	10-3	0-0	0	6.14	8
Totals		0	7.1	12	6	5	3	9	3	0	1	0	0	2	0	28-30	0-0	0	6.14	-

#6 Kyle Griffen - 1 game (All games)

Date Opponent	Pos	AΒ	R	Н	RBI	2B	3B	HR	ВВ	SB	CS H	IBP SAC	SF	GDP	K	PΟ	Α	Ε	Avg
Mar 06 MCNEESE STATE	р	0	0	0	0	0	0	0	0	0	0	0 0	0	0	0	0	1	0	.00Ŏ
Totals	0gs	0	0	0	0	0	0	0	0	0	0	0 0	0	0	0	0	1	0	.000

On base pct. .000 • Slugging pct. .000

#6 Kyle Griffen - 4 appearances (All games)

Date	Opponent	GS	IP	Н	R	ER	ВВ	SO	2B	3B	HR	WP	вк н	ВР	IBB	Score	W-L	Sv	ERA	ΝP
Feb 22	at LSU		1.0	0	3	0	1	0	0	0	0	2	0	0	0	7-16	0-0	0	0.00	28
Feb 28	SOUTHERN		2.0	1	0	0	1	0	0	0	0	0	0	0	0	12-4	0-0	0	0.00	30
Mar 02	at Louisiana-Lafay	*	2.0	5	5	5	1	2	1	0	0	0	0	1	0	2-7	0-1	0	9.00	49
Mar 06	MCNEESE STATE		1.1	1	0	0	0	1	0	0	0	0	0	1	0	4-3	1-1	0	7.11	14
Totals		1	6.1	7	8	5	3	3	1	0	0	2	0	2	0	25-30	1-1	0	7.11	-

#32 Kyle Hasler - 6 games (All games)

Date	Opponent	Pos	AΒ	R	Н	RBI	2B	3B	HR	ВВ	SB	CSF	IBP SAC	SFG	DP	K	PΟ	Α	Ε	Avg
Feb 22	ať LSU	С	1	0	0	1	0	0	0	0	0	0	0 0	0	0	0	1	0	0	.00Ŏ
Feb 23	at Louisiana-Lafay	*c	3	0	0	0	0	0	0	0	0	0	0 0	0	1	1	7	1	0	.000
Feb 27	SOUTHERN '	*c	2	0	2	1	0	0	0	0	0	0	0 1	0	0	0	8	0	0	.333
Mar 02	at Louisiana-Lafay	ph/c	0	0	0	0	0	0	0	1	0	0	0 0	0	0	0	1	0	0	.333
Mar 06	MCNEESE STATE	*'c	1	0	0	0	0	0	0	1	0	0	0 0	0	0	1	8	1	0	.286
<u>Mar 07</u>	MCNEESE STATE	С	1	0	0	0	0	0	0	0	0	0	0 0	0	0	1	2	0	0	.250
Totals	<u> </u>	3gs	8	0	2	2	0	0	0	2	0	0	0 1	0	1	3	27	2	0	.250

On base pct. .400 • Slugging pct. .250

#31 Cade Hodges - 3 games (All games)

Date	Opponent	Pos	ΑB	R	Н	RBI	2B	3B	HR	ВВ	SB	CSF	HBP S	AC	SF	BDP	K	PΟ	Α	Ε	Avg
Feb 23	aṫ Louisiana-Lafay	р	0	0	0	0	0	0	0	0	0	0	0	0	0	0	0	0	0	1	.00Ŏ
Feb 27	SOUTHERN	p	0	0	0	0	0	0	0	0	0	0	0	0	0	0	0	0	0	1	.000
Mar 09	at ULM Warhawks	* p	0	0	0	0	0	0	0	0	0	0	0	0	0	0	0	0	1	0	.000
Totals		1gs	0	0	0	0	0	0	0	0	0	0	0	0	0	0	0	0	1	2	.000

On base pct. .000 • Slugging pct. .000

The Automated ScoreBook Individual Game-by-Game for Louisiana Tech (as of Mar 10, 2021)

#31 Cade Hodges - 5 appearances (All games)

Date	Opponent	GS	IP	Н	R	ER	ВВ	so	2B	3B	HR	WP	ВКН	BP I	IBB Sco		Sy	ERA	ΝP
Feb 21	vs Air Force		1.0	0	0	0	0	1	0	0	0	0	0	0	0 18-	1 0-0	0	0.00	8
Feb 23	at Louisiana-Lafay		0.2	1	0	0	0	2	0	0	0	0	0	0	0 0-2	0-0	0	0.00	14
Feb 27	SOUTHERN		0.0	0	0	0	1	0	0	0	0	2	0	0	0 5-	0-0	0	0.00	6
Mar 02	at Louisiana-Lafav		0.1	0	0	0	0	0	0	0	0	0	0	1	0 2-	0-0	0	0.00	2
Mar 09	at ULM Warhawks	*	1.1	0	1	1	2	1	0	0	0	0	0	0	0 10-	<u>3 0-0</u>	0	2.70	<u>30</u>
Totals		1	3.1	1	1	1	3	4	0	0	0	2	0	1	0 35-	4 0-0	0	2.70	-

#16 Ryan Jennings - 2 games (All games)

Date Opponent	Pos	AΒ	R	H R	BI 2	B 3B	HR	BB	SB	CS H	IBP SAC	SF G	DP	K	PΟ	Α	Ε	Avg
Feb 22 at LSU	*n	0	0	0	0	0 0	0	0	0	0	0 0	0	0	0	1	0	0	.000
Feb 27 SOUTHERN	*n	ň	Ŏ	Ŏ	Ŏ	ŏ ŏ	Õ	Ŏ	Ŏ	Ŏ	0 0	Ŏ	Ō	0	0	1	0	.000
Totals	2gs	ŏ	ŏ	Ŏ	Ŏ	0 0	Ŏ	Ö	Ö	Ö	0 0	Ö	Ŏ	Ö	1	1	Ö	.000

On base pct. .000 . Slugging pct. .000

#16 Ryan Jennings - 3 appearances (All games)

Date	Opponent	GS	IP	н	R	ER	ВВ	so	2B	3B	HR	WΡ	BK HB	IB E	Score	W-L	Sv	ERA	NΡ
Feb 22	at LSU	*	4.1	4	2	2	1	2	0	0	1	1	0	(7-16	0-0	0	4.15	58
Feb 27	SOUTHERN	*	5.0	3	0	0	0	7	1	0	0	0	0 :	2 (5-1	1-0	0	1.93	70
Mar 06	MCNEESE STATE	*	3.0	7	3	3	1	5	2	0	1	2	0 () () 4-3	1-0	0	<u>3.65</u>	<u>73</u>
Totals		3	12.1	14	5	5	2	14	3	0	2	3	0 :	3 (16-20	1-0	0	3.65	-

#34 Tanner Knight - 1 game (All games)

Date Opponent	Pos	ΑB	R	H F	RBI	2B	3B	HR	ВВ	SB	CŞI	HBP SA	Ç	SFG	DP	Ķ	ΡQ	A	Ē	Avg
Mar 09 at ULM Warhawks	р	0	0	0	0	0	0	0	0	0	0_	0	0	0	0	0	0	2	0	<u>.000</u>
Totals	0gs	0	0	0	0	0	0	0	0	0	0	0	0	0	0	0	0	2	0	.000

On base pct. .000 • Slugging pct. .000

#34 Tanner Knight - 3 appearances (All games)

Date	Opponent	GS	IP	Н	R	ER	ВВ	SO	2B	3B	НŖ	WP	BKH	ВP	IBB	Score	W-L	Sv	ERA	NP
Feb 21	vs Air Force		1.0	0	0	0	0	2	0	0	0	0	0	0	0	18-1	0-0	Q	0.00	12
Feb 26			1.2	0	0	0	1	2	0	0	0	0	0	1	0	9-2	0-0	0	0.00	34
Mar 09	at ULM Warhawks		4.0	4	2	1	1	4	0	0	0	0	0	1_	0	10-3	0-0	0	1.35	<u>62</u>
Totals		0	6.2	4	2	1	2	8	0	0	0	0	0	2	0	37-6	0-0	0	1.35	-

#45 Wesley Kreger - 1 appearance (All games)

Date Opponent Feb 28 SOUTHERN	GS	IP 1 0	Н 1	R 0	ER 0	ВВ 1	so 1	2B	3B 0	HR ()	W P 1	BK HBI) IBB	Score 12-4	W-L 0-0	S v 0	ERA 0.00	N P 28
Totals	0	1.0	1	Õ	Õ	1	1	Ö	Ö	Ö	1	Ŏ () 0	12-4	0-0	Ö	0.00	-

#36 Greg Martinez - 2 games (All games)

Date Opponent Feb 26 SOUTHERN	Pos	AB ()	R 0	H 0	RBI ()	2B ()	3B ()	HR 0	BB 0	SB 0	сs н	BP SAC	SF 0	DP 0	K 0	PO 0	A 1	E 0	Avg .000
Mar 07 MCNEESE STATE Totals	p Ogo	Ŏ	Ŏ	Ö	Ŏ	Ŏ	Ŏ	0	<u> </u>	<u>0</u>	0	0 0	0	0	0	0	1	0	.000

On base pct. .000 . Slugging pct. .000



The Automated ScoreBook Individual Game-by-Game for Louisiana Tech (as of Mar 10, 2021)

#36 Greg Martinez - 4 appearances (All games)

Date	Opponent	GS	ΙP	Н	R	ER	ВВ	SO	2B	3B	HR	WP	BK H	BP I	BB Score	W-L	Sv EF	
Feb 22	af LSU		1.0	4	5	5	1	1	1	0	0	1	0	1	0 7-16	0-0	0 45.0	
Feb 26	SOUTHERN		3.0	5	1	1	0	2	0	0	0	0	0	0	0 9-2	1-0	0 13.5	
Mar 07	MCNEESE STATE		1.1	0	0	0	1	2	0	0	0	0	0	0	0 14-4	1-0	0 10.1	2 22
Mar 09	at ULM Warhawks		3.1	2	0	Ó	2	6	0	0	0	1	0	0	0 10-3	2-0	0 6.2	<u> 23 54 </u>
Totals		0	8.2	11	6	6	4	11	1	0	0	2	Ō	1	0 40-25	2-0	0 6.2	.3 -

#12 Philip Matulia - 11 games (All games)

Date	Opponent	Pos	ΑB	R	Н	RBI	2B	3B	ΗŖ	ΒŖ	SB	C S I	IBP SA	C	SF G	DP	K	ΡO	A	Ē	Avg
Feb 21	vs Air Force	ph/of	2	0	2	1	0	Q	Q	Q	0	0	0	0	0	0	Q	Ŭ.	Ũ	0	1.000
Feb 22	at LSU	рh	1	0	0	0	0	0	0	Q	0	0	0	0	0	0	1	Ŭ.	Ũ	Q	.667
Feb 23	at Louisiana-Lafay	*of/ph	2	0	0	0	0	Q	Ō	Ō	Q	0	0	0	0	0	1	2	Ũ	Ü	.400
Feb 26	SOUTHERN	*of `	4	1	2	2	0	1	Q	0	1	0	0	0	0	0	0	1	Ō	Q	.444
Feb 27	SOUTHERN	*of	3	1	2	2	0	Q	1	1	0	Q	0	0	0	0	0	Ó	Ũ	Q	.500
Feb 28	SOUTHERN	*of	4	3	3	3	0	0	1	1	0	1	0	0	0	0	Ō	1	Ō	Ō	.562
Mar 02	at Louisiana-Lafay	*of	4	1	1	0	0	0	Q	Q	0	0	0	0	0	0	1	0	Ō	Q	.500
Mar 05	MCNEESE	*of	5	1	1	0	0	0	Q	Q	0	0	0	0	0	0	1	3	Ō	Q	.440
Mar 06	MCNEESE STATE	*of	3	1	1	0	1	0	Q	1	0	0	0	0	Ō	0	0	1	Ũ	Q	.429
Mar 07	MCNEESE STATE	*of	2	1	1	2	0	Q	0	1	0	0	0	Õ	1	Q	Q	2	Ŏ	Ŏ	.433
<u>Mar 09</u>	at ULM Warhawks	*of	5	2_	2	3	0	1_	0	<u>0</u>	0	<u> </u>	0	0	0	0	<u>3</u>	0	<u>0</u>	<u> 0</u>	.429
Totals		9gs	35	11	15	13	1	2	2	4	1	1	0	0	1	0	7	10	Ü	0	.429

On base pct. .475 • Slugging pct. .743

#5 Cole McConnell - 7 games (All games)

Date	Opponent	Pos	AΒ	R	Н	RBI	2B	3B	HR	ВВ	SB	CSF	HBP S	ΑC	SFG	DP	Ķ	ΡQ	Ą	Ē	Avg
Feb 21	vs Air Force	*of	3	4	3	2	1	0	1	1	0	0	0	0	0	0	0	1	0	Q	1.000
Feb 22	at LSU	*of	4	0	0	0	0	0	0	0	0	0	0	0	0	0	3	2	1	0	.429
Feb 23	at Louisiana-Lafay	of	1	0	0	0	0	0	0	0	0	0	0	0	0	0	1	0	0	0	.375
Feb 27	SOUTHERN	*dh	4	1	2	0	0	0	0	0	1	0	0	0	0	0	0	0	0	0	.417
Mar 02	at Louisiana-Lafav	*dh	3	0	1	0	0	0	0	0	0	0	0	0	0	0	0	0	0	0	.400
Mar 06	MCNEESE STATE	*dh	1	0	0	0	0	0	0	1	0	0	0	0	0	0	1	0	0	0	.375
Mar 07	MCNEESE STATE	of	1	0	1	0	0	0	0	0	0	0	0	0	0	0	0	1	0	0	<u>.412</u>
Totals	<u> </u>	5gs	17	5	7	2	1	0	1	2	1	0	0	0	0	0	5	4	1	0	.412

On base pct. .474 • Slugging pct. .647

#10 Logan McLeod - 5 games (All games)

Date	Opponent	Pos	AB	R	Н	RBI	2B	3B	HR	ВВ	SB	CS H	IBP SAC	SF	GDP	K	PΟ	Α	Ε	Avg
Feb 21	vs Air Force	SS	2	0	0	0	0	0	0	0	0	0	0 0	0	0	1	1	1	0	.000
Feb 22	at LSU	SS	1	0	0	0	0	0	0	0	0	0	0 0	0	0	0	0	0	0	.000
Feb 23	at Louisiana-Lafay	*ss	2	0	0	0	0	0	0	1	0	0	0 0	0	0	0	3	0	0	.000
Mar 02	at Louisiana-Lafav	SS	0	0	0	0	0	0	0	0	0	0	0 0	0	0	0	0	0	0	.000
Mar 07	MCNEESE STATE	ph/ss	1	1	0	0	0	0	0	1_	0	0	0 0	0	0	_1_	0	<u> 0</u>	0	.000
Totals		1gs	6	1	0	0	0	0	0	2	0	0	0 0	0	0	2	4	1	0	.000

On base pct. .250 • Slugging pct. .000

#7 Adarius Myers - 10 games (All games)

Date	Opponent	Pos	ΑB	R	Н	RBI	2B	3 B	HR	ВВ	SB	CS F	HBP S	ΑC	SFG	DP	Ķ	ΡŌ	Ą	Ē	Avg
Feb 21	vs Air Force	of	0	0	0	0	0	0	0	1	0	0	Ō	0	0	0	0	0	0	0	.000
Feb 23	at Louisiana-Lafay	ph	0	0	0	0	0	0	0	1	0	0	0	0	Q	0	0	0	0	Q	.000
Feb 26	SOUTHERN	*ḋh	2	1	1	1	1	0	0	1	0	0	0	0	1	0	0	0	0	Ũ	.500
Feb 27	SOUTHERN	pr	0	1	0	0	0	0	0	0	0	0	0	0	0	0	Ō	0	0	Ō	.500
Feb 28	SOUTHERN	*ḋh	2	0	0	0	0	0	0	0	0	0	0	0	0	0	1	0	0	0	.250
Mar 02	at Louisiana-Lafay	dh/p	1	0	1	0	0	0	Q	Q	0	0	0	Q	0	Ō	Q	Ŏ.	Ō	Q	.400
Mar 05	MCNEESE	ph/d	1	0	0	0	0	0	Q	0	0	0	0	1	0	Ũ	1	0	Ũ	0	.333
Mar 06	MCNEESE STATE	pr	0	0	0	0	0	0	Q	0	0	0	0	0	0	Ŏ	Q	0	Q	Q	.333
Mar 07	MCNEESE STATE	öf	1	0	0	0	0	0	0	0	0	0	0	0	0	Ō	Ũ	0	0	1	.286
Mar 09	at ULM Warhawks	dh	0	_1_	0	0_	0	0	0	0	0	0	0	<u>0</u>	0	0	0	0	0	<u> </u>	.286
Totals		2gs	7	3	2	1	1	0	0	3	0	0	0	1	1	Ü	2	0	0	1	.286

On base pct. .455 • Slugging pct. .429

The Automated ScoreBook Individual Game-by-Game for Louisiana Tech (as of Mar 10, 2021)

#30 Steele Netterville - 11 games (All games)

Date	Opponent	Pos	ΑB	R	Н	RBI	2B	3B	HR	ВВ	SB	CSF	IBP S	ΑC	SF G	DP	K	ΡŌ	Ą	Ē	Avg
Feb 21	vs Air Force	*of	5	1	2	3	0	0	1	0	0	0	0	0	0	Ō	2	0	0	0	.400
Feb 22	at LSU	*of	5	1	2	2	0	1	0	0	0	0	0	0	0	1	2	2	Ō	Ų	.400
Feb 23	at Louisiana-Lafay	*of	4	0	2	0	0	0	0	0	0	0	0	0	0	0	1	0	1	1	.429
Feb 26	SOUTHERN	*of	4	1	0	0	0	0	0	1	0	0	0	0	Q	0	2	0	0	Ō	.333
Feb 27	SOUTHERN	*of	2	1	1	1	Q	0	Q	0	0	0	2	0	1	0	0	0	0	Ŏ	.350
Feb 28	SOUTHERN	*of	3	3	2	2	1	Q	1	2	0	0	0	0	0	Q	Ų	5	Ō	Ũ	.391
Mar 02	at Louisiana-Lafay	*of	3	0	0	1	0	Q	Q	1	0	0	0	0	0	Q	1	3	0	Q	.346
Mar 05	MCNEESE	*of	4	2	1	2	0	0	1	1	0	0	0	0	0	Q	2	0	Ō	Q	.333
Mar 06	MCNEESE STATE	*of	3	1	0	0	0	0	Q	1	0	0	0	0	0	Q	1	0	0	Q	.303
Mar 07	MCNEESE STATE	*of	2	1	0	0	0	0	0	2	0	0	0	0	0	Q	1	0	Ŭ.	Q	.286
Mar 09	at ULM Warhawks	*of	4	1_	0	1_	0	0	0	1_	0	0	0	0	<u> 0</u>	<u>Ú</u>	1_		<u>Ų</u>	Ų	.256
Totals		11gs	39	12	10	12	1	1	3	9	0	0	2	0	1	1	13	12	1	1	.256

On base pct. .412 • Slugging pct. .564

#14 Casey Ouellette - 4 appearances (All games)

Date	Opponent	GS	IP	Н	R	ER	ВВ	SO	2B	3 B	HR	WP	BK HB	P IBI	3 Score	W-L	Sv	ERA	ΝP
Feb 22	at LSU		0.2	0	1	1	1	1	0	0	0	2	0) (7-16	0-0	Q	13.50	18
Feb 27	SOUTHERN		2.2	2	0	0	0	5	0	0	0	1	0) (5-1	0-0	1	2.70	37
Mar 02	at Louisiana-Lafay		0.1	0	1	1	1	0	0	0	0	Q	0) (2-7	0-0	1	4.91	8
Mar 06	MCNEESE STATE		0.2	0	0	0	0	0	0	0	0	1_	0) (<u>) 4-3</u>	0-0	2	4.15	6
Totals		0	4.1	2	2	2	2	6	0	0	0	4	0	0 (18-27	0-0	2	4.15	-

#15 Shemar Page - 4 games (All games)

Date Opponent	Pos	ΑB	R	Н	RBI	2B	3 B	HR	ВВ	SB	CSF	IBP S	٩C	SFC	DP	Ķ	ΡQ	Ą	Ē	Avg
Feb 21 vs Air For	ce ph/d	1	0	0	1	0	0	0	0	0	0	0	0	1	Ō	0	Q	Q	0	.000
	na-Lafay ph	1	0	0	0	0	0	0	0	0	0	0	0	0	0	0	0	Q	0	.000
Mar 06 MCNEES	ESTATE ph	1	0	0	0	0	0	0	0	0	0	0	0	0	Q	Q	0	Ō	0	.000
Mar 07 MCNEES	ESTATE ph	1	0	0	0	0	0	0	0	0	0	0	0	0	0	1_	0	0	0	.000
Totals	0gs	4	0	0	1	0	0	0	0	0	0	0	0	1	0	1	0	0	0	.000

On base pct. .000 • Slugging pct. .000

#3 Alex Ray - 11 games (All games)

Date	Opponent	Pos	AB	R	Н	RBI	2B	3 B	НŖ	ВB	SB	CŞ I	IBP S	ΑÇ	SF G	DΡ	Ķ	PO	Ą	Ē	Avg
Feb 21	vs Air Force	*ss	2	1	1	0	0	0	0	2	0	0	0	0	0	0	1	Q	1	Q	.500
Feb 22	at LSU	*ss	3	0	0	0	0	0	0	0	0	0	0	0	0	0	3	0	4	2	.200
Feb 23	at Louisiana-Lafay	pr	0	0	0	0	0	0	0	0	0	0	0	0	0	0	0	0	0	0	.200
Feb 26	SOUTHERN	SS	1	0	1	0	0	0	0	0	0	0	0	0	0	0	0	0	2	0	.333
Feb 27	SOUTHERN	*ss	ż	Õ	Ò	Õ	Õ	Ŏ	0	2	0	0	0	0	0	0	0	3	3	0	.250
Feb 28	SOUTHERN	*\$\$	4	Ŏ	Ĭ	Ĭ	Ŏ	Õ	Ö	0	Ō	Õ	0	0	0	0	2	3	7	1	.250
Mar 02	at Louisiana-Lafay	*88	3	Ŏ	ż	Ó	ŏ	Ŏ	Ŏ	Ŏ	Õ	Ŏ	Õ	Õ	Ŏ	Õ	1	0	1	0	.333
Mar 05	MCNEESE	*88	Ã	ĭ	3	ž	ĭ	ñ	Ŏ	ŏ	Ŏ	Ŏ	Ŏ	Õ	Ŏ	Õ	1	1	3	Ō	.421
	MCNEESE STATE	*88	7	'n	1	ñ	'n	ň	ň	ň	ň	ň	ň	ň	ň	ň	1	ż	ž	Õ	.391
			7	1	- 1	Ŏ	ň	ň	ň	ŏ	ň	ň	ň	ň	ň	ň	ာ်	1	1	ň	.385
Mar 07	MCNEESE STATE	*SS	Ş	1	-	Ŏ	Ŏ	0	Ŏ	Ŏ	Ň	Ŏ	0	1	Ŏ	ň	2	- 1	<u> </u>	Ŏ	.367
<u>Mar 09</u>	at ULM Warhawks	<u>*ss</u>	4		44	<u> </u>	Ų.	Ň	<u>V</u>	Ų	<u> </u>	<u> </u>	- Ň	1	0	<u> </u>	12	11	20	- 2	267
Totals		9gs	30	4	11	3	1	U	U	4	U	U	U	ı	U	U	13	11	29	J	.367

On base pct. .441 • Slugging pct. .400

#19 Jackson Slaughter - 2 games (All games)

Date Opponent	Pos	AΒ	R	Н	RBI	2B	3B	HR	BB	SB	CS H	BP SAC	SF (3DP	K ∩	PO 1	A	E	Avg .000
Feb 21 vs Air Force Feb 28 SOUTHERN	C	0	0	0	0	0	0	0	0	0	0	0 0	0	Ö	0	1	0	Ö	.000
Totals	0gs	Ŏ	Ö	Ŏ	Ö	Ö	Ŏ	Ö	Ö	Ō	Ö	0 0	0	0	0	5	0	0	.000

On base pct. .000 • Slugging pct. .000

The Automated ScoreBook Individual Game-by-Game for Louisiana Tech (as of Mar 10, 2021)

#38 Landon Tomkins - 3 games (All games)

Date Opponent	Pos	AB	R	H I	RBI	2B	3B	HR	ВВ	SB	CSF	IBP S	AC	SFG	DP	Κ	PΟ	Α	Ε	Avg
Feb 23 at Louisiana-Lafay	р	0	0	0	0	0	0	0	0	0	0	0	0	0	0	0	0	1	0	.00Ō
Mar 02 at Louisiana-Lafay	Ď	Ŏ	Ō	Ŏ	Ó	0	0	Ó	Ó	0	0	0	0	0	0	0	0	1	0	.000
Mar 05 MCNEESE	Ď	Ŏ	Ŏ	Ŏ	Ó	0	Ó	0	Ó	0	0	0	0	0	0	0	0	1	0	.000
Totals	0as	Ö	Ö	Ō	0	0	0	0	0	0	0	0	0	0	0	0	0	3	0	.000

On base pct. .000 • Slugging pct. .000

#38 Landon Tomkins - 4 appearances (All games)

Date	Opponent	GS	IP	Н	R	ER	ВВ	so	2B	3B	HR	WP	BKH	ΙBΡ	IB B	Score	W-L	Sv	ERA	NΡ
Feb 21	vs Air Force		1.0	0	0	0	0	1	0	0	0	0	0	0	0	18-1	0-0	0	0.00	9
Feb 23	at Louisiana-Lafay		1.0	1	0	0	0	0	0	0	0	0	0	0	0	0-2	0-0	0	0.00	11
Mar 02	at Louisiana-Lafay		3.0	2	0	0	0	4	2	0	0	0	0	0	0	2-7	0-0	0	0.00	49
Mar 05	MCNEESE		3.0	1	0	0	1	3	0	0	0	1	0	0	0	11-0	0-0	1	0.00	54
Totals	0	0	8.0	4	0	0	1	8	2	0	0	1	0	0	0	31-10	0-0	1	0.00	-

#18 Bryce Wallace - 4 games (All games)

Date	Opponent	Pos	AB	R	Н	RBI	2B	3B	HR	ВВ	SB	CSF	IBP S	AC	SFG	DP	K	PΟ	Α	Ē	Avg
Feb 21	vs Air Force	1b	2	0	0	0	0	0	0	0	0	0	0	0	0	0	1	1	0	0	.000
Feb 23	at Louisiana-Lafay	1b	0	0	0	0	0	0	0	0	0	0	0	0	0	0	0	1	1	0	.000
Feb 27	SOUTHERN	1b	0	0	0	0	0	0	0	0	0	0	0	0	0	0	0	1	0	0	.000
Mar 07	MCNEESE STATE	1 b	1	0	0	0	0	0	0	0	0	0	0	0	0	0	0	2	0_	0	.000
Totals		0gs	3	0	0	0	0	0	0	0	0	0	0	0	0	0	1	5	1	0	.000

On base pct. .000 • Slugging pct. .000

#9 Hunter Wells - 11 games (All games)

Date Feb 21	Opponent vs Air Force	Pos *3b	AB 3	R 1	H 1	RBI 0	2B 0	3B 0	HR 0	BB 2	SB 0	CS I	HBP S	A C	SF G	DP 0	K	P0 1	A 0	E	Avg .333
Feb 22	at LSU	*3b	4	2	2	1	Ŏ	Ŏ	1	1	Ŏ	Ŏ	Ŏ	Ŏ	Ŏ	Ŏ	1	Ų	5	Ų	.429
Feb 23	at Louisiana-Lafay	*3b	4	Ų	Ų	Ų	Ŏ	Ų	Ŏ	Ũ	Ŏ	Ŏ	Ŏ	Ŏ	Ŏ	Ŏ	ı	2	ļ	ı	.273
Feb 26	SOUTHERN	*2b/3	3	1	1	1	Ũ	1	Ŏ	2	Ŏ	Ŭ	Ŏ	Ŏ	Ŏ	Ŏ	Ŏ	3	Ŏ	Ų	.286
Feb 27	SOUTHERN	*3b	5	Ò	1	1	0	Ũ	Ũ	Ų	Ũ	Ü	Ŭ	Ŏ	Ŏ	Ŏ	Ŏ	Ŏ	3	1	.263
Feb 28	SOUTHERN	*3b	4	1	Q	0	Q	Q	0	1	0	Q	Ü	Ũ	Ũ	Ũ	Ų	Ų	Ū	Ŏ	.217
Mar 02	at Louisiana-Lafay	*3b	3	Q	0	0	Q	0	0	2	0	0	Ü	Q	Q	0	1	1	(Ŏ	.192
Mar 05	MCNEESE	*3b	4	1	0	0	0	Q	Q	1	Q	0	Q	0	0	0	1	1	1	Ų	.167
Mar 06	MCNEESE STATE	*3b	4	1	3	1	1	0	1	Q	Q	0	0	0	0	0	0	Q	2	1	.235
Mar 07	MCNEESE STATE	*3b	6	4	5	3	1	0	1	0	1	0	0	0	0	0	Q	Q	0	Q	.325
Mar 09	at ULM Warhawks	*3b	5	1	2	1	0	0	0	0	0	0	0	0	0	0	<u>3</u>	1_	2		<u>.333</u>
Totals		11gs	45	12	15	8	2	1	3	9	1	0	0	0	0	0	7	9	21	4	.333

On base pct. .444 • Slugging pct. .622

#25 Jarret Whorff - 3 games (All games)

Date Feb 23 Feb 28 Mar 07	Opponent at Louisiana-Lafay SOUTHERN MCNEESE STATE	Pos *p *p *p	AB 0 0	R 0 0	H 0 0	RBI 0 0	2B 0 0	3B 0 0	HR 0 0	BB 0 0	SB 0 0	0 0 0	1 BP SA 0 0 0	c 0 0	SF G 0 0	DP 0 0	K 0 0	PO 0 0 1	A 1 1	0 0 0	Avg .000 .000
Totals	WONLEGE OTHER	3gs	Ŏ	Ŏ	Ŏ	Ō	Ö	Ö	Ō	0	0	0	0	0	0	0	0	1	3	0	.000

On base pct. .000 • Slugging pct. .000

#25 Jarret Whorff - 3 appearances (All games)

Date	Opponent	GS	IP	Н	R	ER	ВВ	so	2B	3B	HR	WΡ	BK HBI	IBB	Score	W-L	Sv	ERA	ΝP
Feb 23	at Louisiana-Lafay	*	5.1	4	1	0	1	4	0	0	0	0	0 .	1 0	0-2	0-1	0	0.00	82
Feb 28	SOUTHERN	*	5.0	7	4	4	3	4	1	0	1	1	0 (0 (12-4	1-1	0	3.48	89
Mar 07	MCNEESE STATE	*	6.0	7	1	1	0	5	3	0	0	1_	0 '	1 0	14-4	2-1	0	2.76	<u>93</u>
Totals		3	16.1	18	6	5	4	13	4	0	1	2	0 2	2 0	26-10	2-1	0	2.76	-

The Automated ScoreBook Individual Game-by-Game for Louisiana Tech (as of Mar 10, 2021)

#8 Taylor Young - 11 games (All games)

Date	Opponent	Pos	ΑB	R	Н	RBI	2B	3B	HR	ВВ	SB	CSI	HBP S	ΑC	SF G	DΡ	Ķ	ΡŌ	A	Ē	Avg
Feb 21	vs Air Force	*2b	5	4	3	4	0	0	2	2	0	0	0	0	0	0	1	1	1	0	.600
Feb 22	at LSU	*2b	5	1	2	1	0	0	1	0	0	0	0	0	0	0	1	4	4	Õ	.500
Feb 23	at Louisiana-Lafay	*2b	4	0	0	0	0	0	0	0	Q	0	0	0	0	0	4	1	2	Ũ	.357
Feb 26	SOUTHERN	*ss/2b	4	3	1	0	0	0	0	1	1	0	0	Q	0	0	0	4	3	Q	.333
Feb 27	SOUTHERN	*2b	5	1	1	0	0	0	0	0	0	0	0	0	Q	0	0	1	2	Ũ	.304
Feb 28	SOUTHERN	*2b	5	2	3	0	1	0	0	0	2	0	0	0	Q	0	0	2	4	0	.357
Mar 02	at Louisiana-Lafay	*2b	4	1	0	0	0	0	0	1	Q	0	0	0	0	0	2	2	1	0	.312
Mar 05	MCNEESE	*2b	3	0	1	2	0	0	0	0	0	0	Q	Q	2	0	Q	1	6	0	.314
Mar 06	MCNEESE STATE	*2b	3	1	1	1	0	0	1	0	0	Q	1	Q	Q	0	1	3	2	0	.316
Mar 07	MCNEESE STATE	*2b	5	2	3	2	0	0	0	0	0	1	0	0	1	0	2	1	Q	0	.349
Mar 09	at ULM Warhawks	*2b	4	1_	1_	0	0	0	0	1_	0	0	0	0	0	0	<u> 0</u>	2	1_	<u>0</u>	.340
Totals		11gs	47	16	16	10	1	0	4	5	3	1	1	0	3	0	11	22	26	0	.340

On base pct. .393 • Slugging pct. .617

#29 • BRYSON BALES R-Fr. • LHP • L/L • 6-2 • 175 Round Rock, Texas Cedar Ridge High School

#2 • PARKER BATES Sr. • OF • L/R • 6-1 • 205 Tyler, Texas Tyler Legacy High School





- · Redshirted while returning from Tommy John surgery
- Named to the C-USA Commissioner's Honor Roll

HIGH SCHOOL

- Earned 2nd Team All-Region honors from Perfect Game
- Ranked 11th best LHP in Texas by Perfect Game
- Two-time Perfect Game Underclass All-American
- Battled injuries as a senior and was forced to sit out his senior season
- Coached by Daryl Reeves.

- **PERSONAL** Born August 9, 2001 in Austin, Texas
- Parents are Tabatha and Jeremy Bales
- · Has one sibling: Brianna



- Earned Collegiate Baseball Third Team All American Honors after powering a potent group of Bulldog hitters in a COVID-19-shortened season
 Led Conference USA in hits (27), RBI (28), home runs (8), and slugging percentage (.891)
- Also led the team in batting average (.422), OBP (.531), OPS (1.422), and total bases (57)
- Started all 17 games of the season
- Named Louisiana Player of the Month for February after slashing .378/.510/.784 (BA/ OBP/SLG) with 4 dingers, 14 hits, and 15 RBI while the Bulldogs went 8-3
- Went 5-for-9 with 6 RBI in the season opening series against ULL and Southeastern Louisiana (2/15-16)
- Tied a school record with 6 runs scored in a 4-for-4 day against Maine (3/1)
- · Finished the season with a 4-for-5, 3 run, 4 RBI performance against Southeastern
- Named to the C-USA Commissioner's Honor Roll.

- Named Second Team All-Conference USA and Preseason All-Conference
- Led the team in the RBI department for the second straight season (49) His 49 RBI were 10th most in C-USA
- · Started all 58 games in center field
- Made just one error in in 147 chances in center (.993 fielding %)
- · Led the team with 12 multi-RBI games (five 2 RBI, three 3 RBI, four 4 RBI)
- Owned the team's longest hitting streak at 17 games
- Third on the team in multi-hit games with 17
- · Led the team in home runs with 8
- Led all of C-USA with 7 sac flies
- Tied his season high with 4 RBI on the strength of two home runs vs. McNeese on April
- · Walked a season best three times and scored a season high four runs vs. Marshall on April 19

2018

- Named Second Team All-Conference USA and Second Team All-Louisiana
- · Led the team with 50 RBI and 18 doubles
- · Started all 59 games in center field
- Made just one error in 139 chances in center (.993 fielding %)
- Was second on the team with 15 stolen bases (15-for-22)
- Drew 33 walks (third-most on team) while recording an OBP of .425
- Went 66-for-213 at the plate (.310) with a team-high 23 extra-base hits
- Led the team with 13 multiple-RBI games
- Named C-USA Co-Hitter of the Week on May 14 after driving in seven runs in Tech's series win over No. 9 Southern Miss

- Saw action in 30 games and notched 10 hits in 56 at-bats
- Drew 16 walks, resulting in a season on-base percentage of .378
 Did not make an error in 30 games played in the outfield
- Went 2-for-3 with an RBI and a walk against Charlotte on March 24
- · Launched a three-run home run in his first-career game against Arkansas Pine-Bluff on February 17

#33 • BEAU BILLINGS Jr. • RHP • L/R • 6-4 • 225 Houston, Texas Cypress Falls High School

#44 • BEN BRANTLEY So. • INF • L/R • 6-4 • 205 Hernando, Miss. **Herando High School**





2020

- Emerged as a key bullpen arm in a COVID-19 shortened season
- Made 8 appearances out of the 'pen with a 1.17 ERA in 7.2 innings
- Struck out 7 batters while walking 3
- Earned his first career save by tossing a scoreless ninth inning against Southeastern Louisiana on Opening Day
- Struck out two of the three batters he faced in scoreless innings against Maine (2/29) and Southeastern Louisiana (3/10)

2019

- Made 14 appearances out of the bullpen as a true freshman
- Tossed 15.1 innings with a 4.70 ERA and a record of 2-0
- Threw a season-high 2.2 scoreless innings while allowing just one hit and striking out two vs. Northwestern State on March 5
- · Picked up his first win in his first collegiate appearance after throwing 2.1 innings of scoreless relief vs. Troy on Feb. 24.

HIGH SCHOOL

- Graduated from Cypress Falls High School in Houston, Texas, in 2018
- Lettered in both baseball (three years) and football (two years)
- 2018 Perfect Game Texas Region Honorable Mention
- 2017 Perfect Game Underclass Honorable Mention
- Named All-District Utility (1st Team; pitcher, catcher, first and third base) as a junior and senior... Cy Falls Offensive & Defensive MVP as a junior and senior
- THSCA All-Star (Greater Houston Area)
- Posted a 1.92 ERA 10th in CFISD, 4-3 record as a senior
- As a junior, posted a 1.31 ERA (11th in CFISD) with a 3-4 record
- 2017 THSCA Team Texas Sunbelt National Tournament Runner-Up
 Coached by Christopher Laird and Kyle Wade

PERSONAL

- Beau Alexander Billings
- Born on July 7, 1999, in Houston, Texas
- Son of Fred and Barbie Billings
- Has five siblings: Fred, Blake, Brittney, Brooks and Ben
- His brother, Brooks, was a four-year starter in football and a three-year right-handed relief pitcher at Hendrix College, and is a current assistant football coach at Hendrix in Conway, Ark.

- Saw time in 14 games during a COVID-19 shortened freshman campaign
- Started 9 games while slashing .150/.292/.300
- Went 2-for-3 with a pair of runs in a 7-4 win over McNeese (2/18)
- · Hit home runs in back-to-back wins over Maine (2/29-3/1), including a scoreboardclearing grand slam
- Finished the season with a .978 fielding percentage and 86 putouts
- Named to the C-USA Commissioner's Honor Roll

HIGH SCHOOL

- Graduated from Hernando High School in 2019
- Won an 18U Perfect Game Wood Bat Championship with Team Georgia in 2019
- Earned All-State honors as a junior and senior
- · Member of the All-District team all four years of high school
- Member of the Clarion-Ledger Dandy Dozen
- Batted .411 with 22 home runs in high school
- · Coached by David Lara

- Son of Robin and Steve Brantley
- · Has one brother: Jordan
- · Born on September 4, 2000 in New Orleans, La.

#21 • JOSEPH CARBONE R-Fr.. • LHP • L/L • 6-1 • 175 Cypress, Texas **Cypress Christian High School**

#11 • JORGE CORONA So. • C/OF • R/R • 6-2 • 190 Miami, Fla. Miami Killian High School



2020

Redshirted

HIGH SCHOOL

- Earned a win for Cypress Christian HS in the state championship game
 Member of the 2018 All-State Tournament team
 First Team All-State and All-State Academic honoree as a junior and senior
- 2018 Honorable Mention Perfect Game Preseason Underclass All-American
 Member of the 2017 BCS All-Tournament Team
- Named to the 2017 WWBA All-Tournament Team
- Coached by David Swan

PERSONAL

- Son of Joe and Mouricia Carbone
- Born April 4, 2001 in Houston, Texas



- Played in 15 games and started 13 as the Bulldogs primary catcher in 2020
- Batted .321 with an .868 OPS
 Finished the year with 17 hits, including 5 for extra bases
- Went 2-for-3 with 2 RBI and 2 stolen bases in a 10-0 win over ULL (2/16)
- Had another multi-hit performance just two days later when he went 2-for-5 with a pair of doubles in a 7-4 triumph over McNeese (2/18)
- Kickstarted a late rally with his first career home run in the 10th inning of an 8-3 win over Sam Houston State (3/3)
- Finished the year with a 5 game hitting streak
- Named to the C-USA Commissioner's Honor Roll

HIGH SCHOOL

- Picked in the 39th round of the MLB Draft by the Kansas City Royals
- Named the District Player of the Year and Hitter of the Year as a senior
- Earned HSBN First Team All-American (Miami Dade) honors as a senior
- Batted .461 with a .552 OBP and hit 22 doubles during his time at Miami Killian
- Coached by Hernan Adames

- Son of Jorge and Maria
- Has two siblings: Eli and Drowdy
- · Born September 12, 2000 in Miami, Florida



#26 • KYLE CRIGGER Sr. • INF/RHP • R/R • 6-2 • 180 Corinth, Miss. Itawamba CC

#20 • NICK ELLIS Jr. • LHP • L/L • 5-10 • 170 Keller, Texas Odessa College





2020

- Emerged as one of Tech's top bullpen arms in four appearances as a junior
- Was limited by nagging injuries for two weeks of the season Posted a 1.59 ERA with a 1-1 record
- Earned the save with three shutout innings against ULL on Opening Day (2/15) Struck out 7 of the first 10 hitters he faced (2/15-2/22)
- Finished the season with a 19.05 K/9 after punching out 12 batters in 5.2 innings
- Picked up his first win after tossing two scoreless innings against Southeastern Louisiana in Tech's final game of the season

HIGH SCHOOL

- Named the MHSAA 4A Player of the Year as a senior in high school
 Hit .374 with 30 extra base hits and 46 RBI at Corinth HS
- Went 17-9 with a 1.67 ERA in 183.2 innings during his high school career
- Hit .319 with 33 extra base hits and 62 RBI at Itawamba CC
- Earned 2nd Team All-State honors as a sophomore
- Won the 2019 MACJC Championship with Itawamba Coached by Rob Scarborough (HS) and Rick Collier (CC)

PERSONAL

- · Has one sibling: Will
- Born June 6, 1999 in Germantown, Tennessee
- · Son of Chris and Tina Crigger

PRIOR TO LA TECH:

- Notched a 4-0 record with a 2.49 ERA in 21.2 innings as a sophomore at Odessa College Struck out 33 batters and allowed just five walks during the 2020 season
- Helped lead Odessa College to a 21-2 record and a No. 6 overall ranking in a shortened 2020 season
- Averaged 17.31 strikeouts per nine innings in 13 innings pitched at home during his sophomore year.

HIGH SCHOOL

- Lettered three times in baseball at Keller Central High School
- Rated the No. 29 LHP in Texas in the 2017 class by Perfect Game
- · Coached by Kyle Watson.

- Born July 1, 1999 in Arlington, Texas
- Parents are Jonathan Ellis and Hermira Perez-Ellis
- · Has two younger siblings, Josh (18) and Bella (14)
- Favorite athlete is Mark Teixeira ... Has met Hershell Walker.

#37 • BRYCE FAGAN R-Sr. • RHP • R/R • 6-4 • 210 Petal, Miss. Jones County JC

#47 • JONATHAN FINCHER
R-Jr. • LHP • L/L • 6-3 • 240
Shreveport, La.
C.E. Byrd High School





2020

- Allowed no runs across 4.2 innings of work as a redshirt senior
- Appeared in 3 games, striking out 6 batters while walking 2 and allowing just 2 hits
- Helped complete a shutout against Maine with a pair of strikeouts in one inning
- Tossed 3 scoreless innings with 3 strikeouts in Tech's season finale against Southeastern Louisiana
- Named to the C-USA Commissioner's Honor Roll.

2019

- Made 14 appearances (13 relief, 1 start) in his first season at Tech
- Tossed 17.1 innings, while holding opponents to just a .197 batting average against
 Made his only start of the year on March 5 vs. Northwestern State threw 4.0 innings
- Made his only start of the year on March 5 vs. Northwestern State threw 4.0 innings while striking out two and allowed three runs on one hit
- •Threw 2.2 innings of scoreless relief vs. Southern Miss on March 16, scattering just three hits

2016-18

- Played two seasons, and redshirted his freshman year at Jones County JC
- As a redshirt freshman, he was 1-0 with a 3.38 ERÁ with 22 strikeouts in 18.2 innings pitched
- Member of JCJC's 2016 National Championship team that went 54-9

HIGH SCHOOL

- Graduated from Petal High School in 2015
- Earned two letters in baseball for Petal High School
- Named offensive MVP
- Hit .330, while posting a 2.25 ERA on the mound
- Coached by Larry Watkins, Shane Kelly, Tyler Watkins and Jeff Farris

PERSONAL

- Full name is Bryce Reid Fagan
- Born on April 19, 1997, in Petal, Miss.
- Son of Stephen and Tracy Fagan
- · Has one brother: Kyle
- Uncle, Nathan Dillón, played collegiate baseball for Jones County JC and Southern Miss in the early 2000's

2020

- Moved to the starting rotation and posted a 2.66 ERA over four starts in his redshirt sophomore season
- Went 2-2 while striking out 26 batters over 23.2 innings of work
- Held opposing hitters to a .174 batting average
- · Led all Tech starters in ERA, strikeouts, and BAA
- •Struck out 10 batters in back-to-back outings against Troy (2/21) and Maine (2/28)
- Named to the C-USA Commissioner's Honor Roll and earned the C-USA Academic Medal

2019

- Member of the Conference USA All-Freshman Team
- Tossed 32.1 innings in 27 appearences out of the bullpen
- His 2.78 ERA was second-best on the team
- Struck out 14.1 batters per nine innings, which led the team
- Finished the year with a 3.92 strikeout-to-walk ratio
- Earned three saves

2018

Redshirted

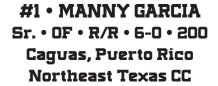
HIGH SCHOOL

- Graduated from C.E. Byrd High School in 2017
- Lettered for four years in baseball and three in football
- · Racked up 297 strikeouts (school record) for his career
- •Twice named to the LHSAA all-District team
- First-team all-Shreveport pitcher in 2016
- Over the past two season's Fincher has tossed 114 innings, racking up 155 strikeouts a 1.25 WHIP and a 2.68 ERA
- During his junior season set the C.E. Byrd school record for strikeouts in a season with 88 and will enter his senior season just 38 strikeouts shy of the school record for career strikeouts (192)
- In 2016 he helped lead C.E. Byrd to 5A-State runner up
- Member of the National Honor Society and Key Club
- · Coached by Greg Williams and Ford Pemberton

- Full name is Jonathan Key Fincher
- Son of Key and Amy Fincher
- Has two siblings: Garrett and Kathryn
- · Born on November 17, 1998 in Shreveport, La.



#13 • TYLER FOLLIS Sr. • RHP • R/R • 6-4 • 190 Sulphur Springs, Texas **Sulphur Springs High School**







2020

- Moved to the weekend rotation as Tech's Saturday starter tossed 19.0 innings with a 3.79 FRA
- Finished the season with a 0-0 record despite having 4 starts
- Struck out 20 batters over 19 innings for a K/9 of 9.47
- Tossed 5.0 scoreless innings with 6 strikeouts in an Opening Day win over Southeastern Louisiana
- · Named to the C-USA Commissioner's Honor Roll

2019

- Went 2-2 with a 3.94 ERA in 27 appearances (2 starts)
- Struck out 45 batters and walked 18 in 45.2 innings pitched
- Struck out a career-best 9 hitters in 5.2 shutout innings against Southeastern
- Provided four scoreless innings in a loser-out C-USA Tournament game against Marshall

2018

- Went 5-2 with a 2.53 ERA in 19 appearances (four starts)
- Struck out 46 and walked 19 in 42.2 innings pitched
- Allowed just three of his 12 inherited runners to score
- Tossed seven innings of one-run baseball against ULM on March 21, allowing just one unearned run on no hits
- Racked up a career-high eight strikeouts in six shutout innings vs. Grambling on

2017

- Posted a 5.65 ERA in 14.1 innings of relief across six appearances
- · Struck out 10 and walked five in those appearances
- •Threw 2.0 innings of scoreless relief while striking out three in Tech's April 21st contest against UAB

HIGH SCHOOL

- Graduated from Sulphur Springs High School in 2016
- In his time with Sulphur Springs, Follis registered a 35-7 record to go along with a 1.29 ERA and 330 strikeouts
- Was 13-3 on the mound as a junior, including throwing a no-hitter in the playoffs
- Posted a 1.37 ERA and struck out 97 batters he faced in 98 innings pitched as a junior • Named 2014 District 15-5A Sophomore of the Year and All-East Texas
- Also earned 2015 District 15-5A Pitcher of the Year honors
- Coached by Jerrod Hammack

PERSONAL

- Born on August 5, 1998 to Chris Follis and Holly Bogue in Sulphur Springs, Texas
- · Has one sibling, Ashton Teafatiller

2020

- Played in 14 games (10 starts) in left field and at first base as a senior
- Slashed .189/.302/.270 with 3 doubles
- Went 1-for-1 in stolen bases
- Heated up at the end of the season with a four-game hitting streak to close the year
- Drove in 2 runs in a 1-for-4 day to help clinch a sweep over Maine (3/1)
- Went 2-for-4 with an RBI in the series opener against Wichita State (3/6)

2019

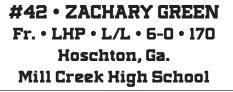
- Appeared in 35 games (25 starts) as a junior
 Batted .198 with a .289 OPB and .416 slugging percentage
- Hit 6 home runs, including two in a 14-6 loss to Old Dominion
- Drove in 16 runs with four coming in his two-home game at ODU
- · Stole one base on his only attempt
- Went 2-for-3 with a home run and 4 RBI in a 21-1 win over Mississippi Valley State on March 19

PRIOR TO LA TECH

- Played past two seasons at Northeast Texas CC
- Led NTCC with a .389 average as a sophomore, collecting 74 hits, 16 doubles, 14 home runs and 56 RBI, while swiping 11 bases
- Named to the 2018 Region 14 All-Region Team .. Paced NTCC to a 35-22 record in 2017-
- · Played both baseball and volleyball in high school
- Took MFP Puerto Rico 18U to the AABC Connie Mack World Series

- · Emmanuell Enrique Garica Ayala
- · Born on December 5, 1997, in Caguas Puerto Rico
- Son of Milagros Ayala and Benjamin Garcia
- Has four siblings: John Fitzgérald Garcia, Hector Gonzalez, Davianna Medina and Benjamin Garcia

#4 • CADE GIBSON R-Sr. • LHP • L/L • 6-2 • 195 Ruston, La. LSU-Shreveport







• Did not play as he worked his way back from injury

2019

Redshirted

2017-18


- 2017 RRAC All-Tournament Team Selection (SP)
- Appeared in 24 games for the Pilots, going was 7-8 with a 7.06 ERA
- Logged 65.0 innings with 62 strike outs
- Logged 8.1 innings against Jarvis Christian to get the win and get the Pilots to the Championship Game
- Played in 33 games and started 16 in the field
- Hit .341 with seven doubles and nine runs batted in
- Went 4-for-5 against Jarvis with three doubles and four RBIs in the 2017 RRAC Tournament.

HIGH SCHOOL

- · Lettered three seasons for Coaches Toby White, Dan Bressett, and Shawn Talley of the Ruston Bearcats
- · Back-to-back All-District selection
- Honorable Mention All-State selection
- · All-Area Pitcher of the Year.

PERSONAL

- Born Caden Michael Gibson on February 18, 1998, in Ruston, La.
- · Son of Jenni and George Smith and Mike Gibson
- Has two brothers, Brian (43) and David (39 and one sister, Mary Kay (36)



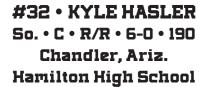
HIGH SCHOOL

- Earned 1st Team All-Region honors
- Named the 2018 Wilson Premier Most Valuable Player
 Held a 0.82 ERA with a 4-0 record during a shortened 2020 season
- Member of the 2018 Mill Creek High School team that finished as the state runner-up in the 7A playoffs
- Four-year academic scholar
- · Lettered three years in baseball and one year in football
- Coached by Doug Jones, Bill Petty and Paul Pierce

- · Born June on March 16, 2002 in Hoschton, Georgia
- Parents are Brad and Patricia Green
- Has one older brother, Phllip (21)
- Brother is a member of the bass fishing team at Georgia College
- Favorite athlete is pitcher Trevor Bauer
- Has met former Atlanta Braves' star Chipper Jones



#6 • KYLE GRIFFEN Sr. • LHP • L/L • 5-10 • 165 Sulphur, La. Sulphur High School







2020

- · Had a very Kyle Griffen year as a senior, tossing 20.1 innings in a variety of roles over eight games (one start)
- Finished the year with a 3.10 ERA and 1-1 record
- Tossed three scoreless innings of relief in a shutout win over Southeastern La. on Opening Day (2/15)
- Followed that performance by earning a save over 4.1 innings against McNeese (2/18)
- Got the start against Sam Houston State and tossed 6.1 innings of three-run ball with six punch outs
- Named to the C-USA Commissioner's Honor Roll

2019

- Set a LA Tech record with 34 appearances on the year as the Bulldogs' Iron Man and Swiss-Army Knife
- Earned a 7-4 record with a 4.19 ERA
- Struck out 36 and walked 20 in 58 innings of work
- Threw 6 shutout innings in a midweek win over Sam Houston State
- Tossed 6 innings of one-run ball in an early season win over Little Rock.

2018

- Posted a 2-1 record and a 2.75 ERA with one save over 18 appearances in relief
- Sruck out 31 and walked 16 across 36.0 innings pitched
- Did not allow a run across his first nine appearances of the season (17.1 IP)
- Went 6.2 innings in relief on the road at UAB on March 25, allowing no runs, while scattering two hits, striking out five and walking none
- Struck out five in 3.0 innings of scoreless relief, while picking up his first save of the year against Rice on March 17

2017

- Earned a 5-2 record while making appearances in 11 games
- · Started three games while posting an ERA of 4.04
- Struck out 27 batters while walking just eight
- Allowed one or fewer runs in seven of his 11 appearances
- From April 18-May 12, he made seven appearances, earning a 4-0 record during that span

HIGH SCHOOL

- Graduated from Sulphur High School in 2016
- 2016 all-Southwest LA, 2015 Preseason Louisville Slugger all-American
- 2015 and 2016 all-State
- Totaled a 15-4 record in high school with a 1.15 ERA and 116 strikeout · Batted .300 for his career
- Posted a 10-0 record on the mound with a 1.50 ERA and 54 strikeouts as a junior • Hit .273 with eight RBI's, 23 runs and 12 stolen bases as an outfielder for the Tors
- Named All-District 3-5A, All-Southwest Louisiana and Louisiana Baseball Coaches Association Class 5A All-State
- Helped lead Sulphur to the Class 5A semifinals and a 35-win season as a junior in
- Their 26-3 regular season record that season set a school record

PERSONAL

- Born on August 11, 1997 to Lisa and Tim Griffen in Lake Charles, La.
- Has one brother, Gage

2020

- Started six games at catcher and DH as a freshman
- Named one of D1Baseball's top-50 freshman hitters in the nation
- Slugged .609 with all five of hits hits going for extra bases (three doubles, two home runs)
- Hit a home run for his first collegiate hit in a 2-for-5, four-RBI day at Troy (2/23)
- Went 2-for-4 with a pair of doubles against Maine (2/29)
- Caught one of five runner stealing and finished the season with a perfect 1.000 fielding
- Named to the C-USA Commissioner's Honor Roll

HIGH SCHOOL

- Two-time state champion with Hamilton HS
- Earned 2nd Team All-Region and 2nd Team All-District selections as a senior
- Hit .343 with a .409 OBP and 41 RBI during his high school career
- Older brother, Kent, pitched at LA Tech for two seasons (2017-18) and was a two-time All-Conference USA Honoree

- · Born July 11, 2000 to Kim and Brenda Hasler
- · Has three siblings: Kent, Kristina, and Karolyn

#31 • CADE HODGES Jr. • RHP • R/R • 6-1 • 215 Brookhaven, Miss. **Pearl River CC**

#16 • RYAN JENNINGS R-Jr. • RHP • R/R • 6-0 • 180 New Braunfels, Texas Wharton JC





PRIOR TO LA TECH

- Posted a 1.04 ERA and a 4-0 record as a sophomore at Pearl River Community College
 Struck out 24 batters and allowed just two walks in 17.1 innings pitched during the 2020 season
- Named a JBB 1st Team All-American in 2020

HIGH SCHOOL

- Named 1st Team All-State as a senior at Loyd Star Attendance Center
- Tabbed the 2A All-State Player of the Year as a sophomore and as a junior
- Helped Loyd Star Attendance Center win the 2017 2A state title
- Finished his high school career with a 25-5 record, 1.26 ERA and 214 strikeouts in
- · Lettered all four years in baseball and basketball
- Coached by Jared Britt and Jonathan Breakfield

PERSONAL

- Born on Aug. 6, 1999 in Lawrenceville, Georgia
- Parents are Brad and Sherri Hodges
- Has one younger sibling, Wyatt (18)
- · Favorite athlete is Mike Trout
- Has met former Red Sox star David Ortiz



- Redshirted due to a preseason injury
- Named to the C-USA Commissioner's Honor Roll

WHARTON JC

- Two-time all-conference pitcher
 Went 4-3 with a 3.76 ERA in 64.2 innings as a sophomore
 Coached by Keith Case, Tony Porras, and John Lannon.

HIGH SCHOOL

- All-State pitcher as a senior at Smithson Valley HS
- Two-time Academic All-District selection
- All-District choice as a senior utility
 Pitched in the NBC World Series and allowed just 1 run in 12 innings
- Coached by Chad Koehl

- Born on June 6, 1998, in Evergreen, Colo.
- · Son of Heather and Nick Kapande
- · Has a brother: Troy



#39 • MASON KELLEY Fr. • RHP • R/R • 6-1 • 200 **Bullard**, Texas **Bullard High School**

#34 • TANNER KNIGHT Jr. • RHP • R/R • 6-3 • 190 Eupora, Miss. East Central CC





- Named 1st Team All-District and 1st Team All-County as a junior at Bullard High School
- Named 2nd Team All-District as a sophomore
- Threw back-to-back no-hitters during his junior season Pitched in the TAPPS Division II State Championship as a sophomore
- Lettered all four years in baseball and three years in football
- Coached by Brock Lemire

PERSONAL

- Born September 23, 2001 in Tyler, Texas
- Parents are Kyle and Maggie Kelley
- Has one older sibling, Kirsten (24)
- Favorite athlete is Phillip Rivers
- Has met Peyton Manning



PRIOR TO LA TECH

- Posted a 3.01 ERA in 89.2 innings pitched in two years at East Central Community College
- Struck out 79 batters and notched five complete games as an underclassman
- Went 4-0 with a 2.82 ERA during a shortened 2020 season

- **HIGH SCHOOL** Named All-District three times
- Tabbed All-District Pitcher of the Year three times
- Named All-District Player of the Year in 2018 at Eupora High School
- Earned 1st Team All-State honors as a junior and as a senior
- Lettered all four years in baseball and football
- Coached by Clayton Dodd and Josh Glasner

- Born Feb. 10, 1999 in Starkville, Mississippi
- Parents are Matt and Laci Knight
- Has one younger sibling, Parker (18)
- Favorite athlete is Drew Brees
- Has met Chicago White Sox shortstop Tim Anderson

#45 • WESLEY KREGER Fr. • RHP • R/R • 6-8 • 230 Georgetown, Texas Georgetown High School

#28 • EVAN LEWIS Fr. • RHP • R/R • 6-2 • 185 Severna Park, Md. Severna Park High School





- Ranked No. 59 overall (No. 28 RHP) in Texas by Perfect Game
- Named a 2020 Preseason 2nd Team All-American
 Finished as the state runner-up in 2019 as a member of Georgetown High School
- Coached by Dustin Brinley and Sean Gallagher

PERSONAL

- BORN AUG. 20, 2002 IN AUSTIN, TEXAS
- Born Aug. 20, 2002 in Austin, Texas
- Has one sibling, Charles
- Father played baseball at Texas State in 1988
- Favorite athlete is Mets' pitcher Jacob deGrom
- · Has met Joe Rogan



HIGH SCHOOL

- Named MSABC (Maryland State Association of Baseball Coaches) and PBR (Prep Baseball Report) 1st Team All-State
 Tabbed 1st Team All-Anne Arundel County twice
- Ranked No. 15 overall (No. 4 RHP) in Maryland by Perfect Game
- Tossed two no-hitters and six shutouts at Severna Park High School
- Batted .355 over his high school career
- · Lettered four years in baseball and two years in football
- Coached by Eric Milton

- BORN ON JAN. 25, 2002 IN PORT JEFFERSON, NEW YORK
- Parents are Marty and Ellen Lewis
- Has two younger siblings, Sam (16) and Lydia (17)
- Father wrestled at Salisbury University from 1987-1991
- Favorite athlete is Ray Lewis
- · Has met Johnny Bench

#36 • GREG MARTINEZ So. • RHP • R/R • 6-3 • 205 Southwest Ranches, Fla. Wharton JC

#12 • PHILIP MATULIA Jr. • OF/RHP • L/R • 6-2 • 205 Houston, Texas St. Thomas High School





- Appeared in 6 games with 2 starts in his debut season
 Posted a 3.09 ERA and 1-1 record over 11.2 innings
 Punched out 13 batters (10.02 K/9) while walking 5 (3.86 BB/9)
- Earned the win in his Bulldog debut after tossing 4.2 innings and allowing 2 earned runs against McNeese (2/18)
- Punched out 5 batters over 3.1 scoreless innings to keep Tech in the game and nearly set up historic comeback against Wichita State (3/8)

HIGH SCHOOL

- Finished his senior year at Archbishop McCarthy HS with a 2.55 ERA and 3.05 K-to-BB ratio in 49.1 innings
- Earned Sun-Sentinal All-County honors as a senior
- Named to the Broward County All-Star team as a senior
- Member of the 2019 Perfect Game Preseason All-Region team
- Member of the 2018 and 2019 Perfect Game WWBA World Championship All-Tournament teams
- · Coached by Aaron Vorachek

PERSONAL

- Born June 8, 2001 in Miami, Fla.
- Parents are Alex and Deborah Martinez
- Has two siblings: Timothy and Jason



- Played in 10 gamed with 5 starts after returning from offseason surgery Slashed .158/.273/.263 while playing designated hitter
- Drove in 5 runs and finished the year with 3 hits (2 XBH)
- Totaled up 4 RBI in two games to help the Bulldogs to a four-game sweep of Maine (2/28-3/1)
- Named to the C-USA Commissioner's Honor Roll

2019

- Played in 26 games with 15 starts as a true freshman
- Batted .214 with a .393 on-base percentage
 Walked 9 times in 55 plate appearances (16.3 BB%)
- Finished the year with no passed balls
- Went 2-4 with a home run and 4 RBI in a Middle Tennessee
- Went 2-4 with an RBI in a comeback 7-6 win over UAB

HIGH SCHOOL

- Graduated from St. Thomas High School in 2018
- · Earned First Team All-State (twice) and All-Houston honors
- As a senior, hit .398 with 47 hits, five doubles, two triples, nine home runs and 46 RBI
- As a junior, helped lead St. Thomas to a 30-5 record and a state championship title
- Lettered in baseball all four years
- 2018 Rawlings Perfect Gamé Honorable Mention (All-American, Texas All-Region First
- Coached by Ryan Lousteau, Sean O'Neill, Clayton Vanderlaan and Austin Carden

- Born on February 5, 2000, in Columbia, Md.
- Son of Melinda and Marty Matulia
- · Has two brothers: Mitchell and Joseph
- Cousins Matt and John Matulia played in the Cubs and Rays organizations, respectively • His father (Radford), brother Mitchell (UTSA) and uncle (Georgia Tech and The Citadel)
- all played baseball collegiately

#5 • COLE McCONNELL So. • OF • L/L • 6-1 • 200 Beaumont, Texas **West Brook High School**

#10 • LOGAN McLEOD So. • INF • R/R • 5-10 • 185 Sour Lake, Texas Hardin-Jefferson High School





- Played in 13 games with 11 starts as a freshman, primarily in left field
 Slashed .219/444/.250 with 3 stolen bases in 5 attempts
- Had a perfect 1.000 fielding percentage in left
- Opened his Louisiana Tech career with a five-game hitting streak
- Went 2-for-3 with a double in a season-opening win over ULL (2/15)

HIGH SCHOOL

- Earned All-State recognition as a senior at West Brook HS
- Member of the All-District 1st Team as a sophomore, junior, and senior
- Named a Perfect Game Preseason Underclass All-American as a sophomore and
- Batted .471 as a senior in high school
- Coached by Jacob Walton

PERSONAL

- Born on September 5, 2000 in Beaumont, Texas
- Parents are Coby and Christine McConnell



- Saw the field in seven games as a freshman (one start), primarily at shortstop
- Scored five runs in 13 plate appearances
- Went 1-for-2 with a run scored in his lone start of the year Troy (2/22)

HIGH SCHOOL

- Member of the Beaumont Enterprise's Super Gold 2nd Team
 Hit .356 with a .482 OBP during his high school career
- Hit .440 as a junior, the second-best batting average in school history
- · His 85 career hits rank third in Hardin-Jefferson HS history
- Coached by Ed Trotter

- Son of Roy and Stephanie
- Has two siblings: Landon and Luke
- Born November 22, 2000 in Beaumont, Texas



#17 • CJ McWILLIAMS Fr. • INF/OF • R/R • 5-9 • 165 Haughton, La. **Haughton High School**

#7 • ADARIUS MYERS R-So. • OF • R/R • 5-10 • 185 Seminary, Miss. Seminary High School



HIGH SCHOOL

- Graduated from Haughton High School in 2020.
- Rated as a 3-Star wide receiver by 247sports.com.
 Lettered in both baseball and football in high school.
- · Coached by Glenn Maynor in baseball.
- · Coached by Damon Schmidt in football.

PERSONAL

Christian James McWilliams ... Also plays wide receiver for the Louisiana Tech football team ... Nickname is "CJ" ... Born Jan. 25, 2001.



2020

- Played in 14 games (nine starts) in left field and at designated hitter as a redshirt freshman
- Slashed .172/.294/.310 (BA/OBP/SLG)
- Three of his five hits on the year went for extra bases (two doubles, one triple)
- Broke a 0-0 tie in the eighth inning with his first collegiate hit against Southeastern Louisiana (2/15)
- Blasted a double and triple the following day in a win over ULL (2/16)
- Named to the C-USA Commissioner's Honor Roll and earned the C-USA Commissioner's Academic Medal

2019

Redshirted

HIGH SCHOOL

- Back-to-back Mississippi 3A Player of the Year
- Earned First Team all-district honors from 2015-18
- · First Team all-state as a junior and senior
- · Hit .467 with 11 doubles, nine home runs, while stealing 23 bases as a senior at Seminary
- As a junior he hit .472 on 51 base knocks and scored 39 runs, propelling Seminary to State Champion Runner-Up honors
- Posted a career average of .463 and a career OBP of .523 while at Seminary

- Full name is Adarius Chandler Myers
- · Born on November 13, 1999 in Hattiesburg, Miss.
- Parents are Vic and LaShona Myers
- Father, Vic, played baseball at William Carey
- · Mother, LaShona, played basketball at Jones County JC

#30 • STEELE NETTERVILLE Sr. • OF • R/R • 6-2 • 230 Shreveport, La. C.E. Byrd High School

#14 • CASEY OULLETTE So. • RHP/INF • R/R • 6-2 • 170 P ugerville, Texas **Hendrickson HS**





2020

- Started 16 games in right field as a junior
 Batted .407 and slugged .797 with a .500 OBP
 Finished second in Conference USA in home runs (six), RBI (22), and slugging percentage (.797)
- Won C-USA Player of the Week after hitting .556 with four home runs, two doubles and 14 RBI against Maine (2/28-3/1)
- · Closed the year on an 11-game hitting streak with eight multi-hit games
- Went 4-for-6 with with two doubles and two RBI in an extra-inning win at Sam Houston State (3/3)
- · Closed the season with a two home run, six RBI game against Southeastern Louisiana (3/10)
- Named to the C-USA Commissioner's Honor Roll and earned the C-USA Commissioner's Academic Medal

2019

- · Batted .254 with an .811 OPS in 54 games (all starts) as a junior
- · Led the Bulldogs with 26 extra base hits
- Tied for second on the team with seven home runs
- · Slugged .462, the third-best mark on the team
- His 39 RBI were third-most on the team
- · Split time between designated hitter and left field
- Went 2-for-4 with two home runs in a 10-4 win over McNeese

2018

- Made 27 starts, and saw action in 40 games as a freshman primarily as a DH
- Recognized on the C-USA Commissioner's Honor Roll and earned the C-USA Commissioner's Academic Medal
- Named to the Conference USA All-Freshman Team
- Hit .324 with six home runs and 26 RBI
- Led the team with a .590 slugging percentage
 In C-USA play, he hit .397 with 18 RBI, while slugging .746
 In a nine-game stretch from May 4-18, he had 17 RBI

- Boasted the second-longest hitting streak on the team at 13 games
 On May 17 against Old Dominion, he went 3-for-4, scored three runs, drove in a career-high four and came a triple shy of hitting for the cycle
 The next day, he notched a career-high four hits on a 4-for-5 effort at the plate

HIGH SCHOOL

- Graduated from C.E. Byrd High School in 2017Lettered in football and baseball

- Named first team all-city and first team all-state
 Registered a .419 batting average this past season
 Finished as the program's all-tine leader in singles and doubles
 Was an officer in Key Club and a National Honor Student

- Led C.E. Byrd to a state-runner up finish in 2016
 Coached by Greg Williams, Ford Pemberton and Austin Alexander

PERSONAL

- Full name is Steele Spinks Netterville
- Son of Kevin and Teri Netterville
- Has two siblings: Summer and Slade
- Born on August 17, 1998 in Shreveport, La.
- · Grandfather is the legendary late Tech wide receiver Tommy Spinks, who was inducted into the Tech Athletics Hall of Fame in 1988

- Earned a spot at the back-end of the bullpen and appeared in 6 games as a freshman Went 1-1 with a 2.00 ERA over nine innings of work
- Allowed opponents to hit a miniscule .036 against him
- Did not allow a hit or run over his first four appearances and 7.1 innings
- Picked up his first collegiate win after holding Sam Houston State (3/3) scoreless for 2.2 innings to send the game to extras

HIGH SCHOOL

- Three-time All-District honoree Once each at utility, shortstop, and pitcher
 Tossed 54.2 innings with a 2.69 ERA as a senior at Hendrickson HS
 Batted .339 with a .402 OBP and 29 RBI as a senior at Hendrickson HS

- · All-Central Texas selection as a senior
- Coached by Douglas Pearce

- · Parents are Melanie and Ryan Ouellette
- · Born October 6, 2000 in West Palm Beach, Fla.



#15 • SHEMAR PAGE Sr. • RHP/INF • L/R • 6-3 • 220 Laurel, Miss. **Pearl River CC**

#48 • JACK PAYNE So. • RHP •R/R • 6-4 • 215 San Antonio, Texas **Clark High School**





- Played in 13 games (four starts) as a first baseman, designated hitter and relief pitcher as a junior
- Went 1-0 with a 6.52 ERA over 9.2 innings on the mound
- Struck out 14 batters for a team-high 13.03 K/9
- Tossed 3.0 scoreless innings across 2 appearances to close the season
- At the plate, slashed .143/.368/.143 in 19 plate appearances
- Went 1-for-2 with a walk and a run in a 10-0 victory over ULL (2/16)
- Named to the C-USA Commissioner's Honor Roll

BEFORE LA TECH

- D.M. Howie All-Star Game Selection as a senior at Raleigh HS
- Posted a 2.76 ERA over 166 innings while racking up 10.9 strikeouts-per-nine innings during his time with Pearl River CC
- Earned a spot on JuCo Team USA
- · Led Pearl River to an MACJC Championship as a freshman and a Region 23 Championship as a sophomore
- · Coached by Matt Hardin and Justin Schoop at Raleigh HS and Michael Avalon, Anthony Izzio, Drew LaBounty, and Rhyne Hughes (Pearl River CC)

PERSONAL

- · Born May 25, 1999 in Laurel, Miss.
- · Son of the late Sherman Page and Makitha Keyes
- · Has two siblings: Shermain and Shatara



- Appeared in four games out of the bullpen as a freshman
- Did not allow a run over 3.1 innings of work
- Tossed scoreless innings on back-to-back days against Maine (2/29-3/1)
- Closed the season by blanking Southeastern Louisiana over 1.1 innings

HIGH SCHOOL

- Two-time All-District honoree while at Clark HS
- Went 3-1 with a 1.99 ERA as a senior in one of the toughest districts in Texas
- Tossed 21.2 innings without allowing an extra base hit during his senior season
- Earned a Perfect Game All-Region Honorable Mention selection
- Coached by Aldo Velazquez

- Born October 26, 2000 in Merriam, Kan.
- · Parents are Michael and Leslie Payne
- · Has one brother: Hal

#3 • ALEX RAY SR. • INF • R/R • 5-10 • 170 Apopka, Fla. Tallahassee CC

#19 • JACKSON SLAUGHTER R-Fr. • C • R/R • 6-0 • 190 El Dorado Hills, Calif. Oak Ridge High School





2020

- Started 16 games at shortstop as a junior
 Batted .380 (3rd on the team) with a .396 OBP and .500 SLG
- Fifth on the team in runs scored with 14 and in hits with 19
- Stole two bases in three attempts
 Scored both Bulldog runs in a 2-1 Opening Day win over ULL (2/15)
 Went 3-for-4 with two runs scored in a 9-0 Sunday win over Troy (2/23)
- Had two hits and scored a run in a 10-inning win over Sam Houston State (3/3)

BEFORE LA TECH/HIGH SCHOOL

- Honorable Mention Preseason Underclass All-American as a sophomore and junior in high school
- Preseason 2nd Team All-Region as a senior in high schoo
- Transferred to Tallahassee CC after playing at FAU for one season
- Earned Academic All-District honors as a sophomore at Tallahassee CC
- Batted .279 with an .385 OBP and 25 RBI as a sophomore at Tallahassee CC
- · Coached by Mike McLeod at Tallahassee

PERSONAL

- Born July 23, 1998 in Calif.
- Parents are John and Tomoko Ray
- · Has two siblings: Andrew and Austin

2020

- Redshirted
- Named to the C-USA Commissioner's Honor Roll

HIGH SCHOOL

- Earned All-Conference honors as a junior before battling through injuries as a senior
- Finished all three of his high school seasons with a batting average over .300
 Closed his high school career with more walks (21) than strikeouts (20)
- Coached by Todd Melton

- Born September 22, 2000 in Shreveport, La.
- · Son of Bobby and Kristen Slaughter
- · Has one sibling: Sydney
- · Grandfather, father, mother, and uncle are all LA Tech alums
- Grandfather (Mickey Slaughter) and Father (Bobby Slaughter) are LA Tech Legends from their time on the football field
- · Cousin (Jake Slaughter) is playing professional baseball in the Chicago Cubs system



#38 • LANDON TOMKINS Jr. • RHP • R/R • 6-3 • 200 Brandon, Miss. **Hinds CC**

#40 • SETH TRAWEEK So. • RHP • R/R • 6-5 • 210 West Monroe, La. **Ovachita Christian School**





- Finished with a 1.71 ERA and 21 strikeouts in 21 innings pitched at Hinds Community College
- Led Hinds with 18 appearances out of the bullpen as a freshman in 2019
- Helped Hinds reach No. 3 in the NJCAA rankings in 2020

HIGH SCHOOL

- Tabbed a Preseason Under Armour All-American as a junior
- Named All-District as a junior at Northwest Rankin High School
- Earned the closer award as a junior and as a senior
- Lettered two years in baseball
- Coached by Jeff McClaskey, Thad Bennett and Nathan Purvis

PERSONAL

- Born June 23, 2000 in Brandon, Mississippi
- Parents are Larry and Tracy Tomkins
- · Has one younger sibling, Ansley Tomkins (15)



- Appeared in five games with one start as a true freshman
 Went 1-0 with a 3.37 ERA over 10.2 innings
 Tallied nine strikeouts with four walks while allowing opponents to hit .279
- Recorded his first strikeout in a 0.2 inning appearance at Troy (2/22)
- Earned his first win with six shutout innings against Maine (2/29)
- Named to the C-USA Commissioner's Honor Roll

HIGH SCHOOL

- Earned 2nd Team All-State and 1st Team All-District selections as a sophomore before an injury kept him out for parts of his junior and senior seasons
- · Tossed the first of two high school no-hitters in his first varsity start with Ouachita Christian
- · Named a Prep Baseball Report Player of the Week as a junior after striking out 17 batters in eight innings of work
- Coached by John Parker

- · Born October 27, 1999 in West Monroe, La.
- Son of Jamie and Twila Traweek
- · Has one brother: Ryan

#18 • BRYCE WALLACE R-So. • OF • L/L • 6-2 • 185 Bastrop, La. **Ovachita Christian School**

#9 • HUNTER WELLS R-Sr. • INF • S/R • 5-10 • 185 Katy, Texas Tyler JC





- Played in seven games (one start) at first base and designated hitter as a sophomore
- · Slashed .417/.500/.583 over 14 plate appearances
- Scored four times and went-3-for-4 in a win over Maine (2/29)
- In total hit, .714 with five runs, two doubles, and one RBI against the Black Bears
- Named to the C-USA Commissioner's Honor Roll
- · Also a three-year starter in football as a wide receiver/defensive back, earning Class 1A All-State honors as a senior

2019

Redshirted

HIGH SCHOOL

- Graduated from Ouachita Christian School in 2018
 Named 2018 All-NELA Player of the Year
 Earned Class 2A All-State accolades as a junior

- Paced OCS to a state runner-up finish as a junior in 2017
- Member of the Eagles' 2015 state championship baseball team
- · Also a three-year starter in football as a wide receiver/defensive back, earning Class 1A All-State honors as a senior



2020

- Started all 17 games at third base as a redshirt senior
 Batted .324 with a .417 OBP and .465 SLG
- \cdot Had the second-highest BB% on the team after walking in 14.4% of his plate appearances
- Went 3-for-4 with a run and two RBI in an early season win over McNeese (2/18)
- Drove in two runs and finished with a double and triple in a 3-for-5 day at Troy (2/23)
- · Had a stretch of four straight multi-hit games in wins over Maine and Sam Houston State
- Closed the year with a 2-for-4 performance and a dinger against Southeastern Louisana (3/10)
- · Named to the C-USA Commissioner's Honor Roll

- Started 52 of the Bulldogs' games as a redshirt junior
- · Batted .294 with an OPS of .803 as Tech's leadoff hitter
- Led the Bulldogs with four triples
- Had the second lowest strikeout-rate on the team (11.4 K%)
- Posted a 3-for-3 day with four runs in the second game of the season, a 15-11 win over Southeastern Louisiana
- Went 4-for-5 and scored three runs in May 7 blowout win over 15th-ranked LSU

2018

- Named First Team All-Conference USA and Honorable Mention All-Louisiana
- · Started all 59 games
- Led the team and ranked fourth in C-USA with a .357 batting average
- Set a new single-season program record with 91 hits
- Hit for the first cycle in program history against UTSA on April 8
- · Led the team with 30 multiple-hit games
- · Ranked second on the team with 11 multiple-RBI contests
- · Second on the team with 117 total bases
- · His 91 hits were most in C-USA
- In conference games, he also ranked first in hits with 52, while batting .391
- Finished the year on a 10-game hitting streak
- · Hit .495 as the leadoff hitter

2016 (TYLER JC)

- Helped lead Tyler Junior College to an NJCAA National Championship in 2016
- · Led the team with 218 at-bats, posting a .350 batting average and an on-base percentage of .406
- Drive in 50 runs while walking 22 times
- Stole 30 bases
- Hit 15 doubles and three triples

HIGH SCHOOL

- Graduated from Cinco Ranch High School in 2015
- · Lettered in both baseball and basketball
- Named all-district in three separate seasons
- Coached by Brett Wallace

- · Son of David and Margarita Wells
- · Has two siblings: Britny and Samantha
- Born on October 10, 1996 in Cheney, Kan.



#25 • JARRET WHORFF Sr. • RHP • R/R • 6-3 • 195 Winnsboro, Texas Panola College

#8 • TAYLOR YOUNG Sr. • INF • R/R • 5-9 • 170 West Monroe, La. **West Monroe High School**



2020

- Appeared in 4 games as the Bulldogs Sunday starter
 Posted a 3-0 record with a 3.47 ERA over 23.1 innings
 Named Conference USA Pitcher of the Week after tossing 6.1 innings while allowing just 1 hit and striking out 7 at ULL (2/16)
- Pitched a complete game shutout in Tech's 9-0 win over Troy (2/23)

PANOLA COLLEGE

- Tossed 148 innings with a 3.95 ERA while with the Ponies
- Went 8-1 with a 2.80 ERA as a sophomore
- Two-time All-Conference selection
- Coached by Todd Shelton

HIGH SCHOOL

- Went 10-0 with a 1.17 ERA and 92 strikeouts in district games with Winnsboro HS
- Named to the 2016 All-District team as an infielder
- Earned 2017 District MVP honors as a senior
- Member of the 2017 3A State All-Star Team
- Coached by Kinney LaPrade

PERSONAL

- Born October 2, 1998 in Dallas, Texas
- Parents are John and Lori Whorff
- · Has one sibling: Connor



- Started all 17 games as the Bulldogs' second baseman Slashed .309/.420/.588 while stealing a pair of bases
- Blasted five home runs, which ranked third on the team and in the conference
- Drove in 15 runs while crossing home a team-high 21 times
- Tied the school record for runs scored in a game with six in a 26-3 win over Maine (3/1)
- Went 3-for-4 go-ahead two-run home run at Wichita State (3/8)

- Started all 58 games as the Bulldogs' shortstop
- Batted .316 with a .443 on-base percentage
- Led the team with 41 walks and was one of two LA Tech starters to walk more than he struck out
- Second on the team with 67 hits, 46 runs, and an .839 OPS
- · Had the fourth-best batting average (.380) and on-base percentage (.489) during conference play
- Finished fourth in the conference in assists (153)

- Named to the 2018 Conference USA All-Freshman Team
- Saw action in 48 games (44 starts)
- Led the team and ranked fourth in C-USA with 43 walks drawn
- Posted an OBP of .479, which led the team and ranked third among league leaders
- Averaged 0.90 walks per game (2nd best in C-USA)
- In league play, reached base at a .504 clip and drew a team-high 27 walks (third-most in the league)
- 14 of his 23 RBI came against conference foes
- · Was 10-for-14 on stolen-base attempts

HIGH SCHOOL

- Graduated from West Monroe High School in 2017
- · Lettered in baseball and football
- Named MVP as a senior in 2017
- Has posted a batting average of .416 and a .595 batting average in district play 2016 District 2-5A Player of the Year Three-time all-district selection

- 2016 Perfect Game All-American/All-Region Honorable Mention
- Named to three separate Perfect Game all-tournament teams
- Coached by Wade Simoneaux, Joey Adams and Ron McBeth

- Full name is Taylor Duane YoungSon of Stacy Young and Keri Gross
- Has three siblings: Tanner, Bax and Garrett
- · Born on August 6, 1998 in West Monroe, La.