

Baseball Contact: Justine Ertl • O: 270-809-7044 • C: 262-825-6326 • Email: jertl@murraystate.edu Murray State Media Relations, 217 Stewart Stadium, Murray, Ky. 42071 • www.GoRacers.com

2021 SCHEDULE

FEBRUARY

22	at Lipscomb	L, 4-2
22	at Lipscomb	L, 8-2
24	at Middle Tennessee	W 12-7
26	Purdue Ft Wayne	_ L 10-6
26	Purdue Ft Wayne	W 9-5
27	Purdue Ft Wayne	W 5-4

Purdue Ft Wayne

MARCH

27

MAKCH		
2	Arkansas State	_W 9-6
5	at Arkansas	_3 p.m.
6	at Arkansas	_2 p.m.
7	at Arkansas	_1 p.m.
9	at Louisville	_3 p.m.
12	at Eastern Illinois*	_3 p.m.
13	at Eastern Illinois*(DH) 11	:30 a.m.
16	at Kentucky	_4 p.m.
19	Jacksonville State*	
20	Jacksonville State*(DH)	12 p.m.
23	Arkansas State	3 p.m.
26	at Memphis	_6 p.m.
27	at Memphis	_2 p.m.
28	at Memphis	

APRIL

1	at Tennessee Tech*	_6 p.m.
2	at Tennessee Tech*(DH)_	_1 p.m.
6	Bellarmine	4 p.m.
9	Southeast Missouri*	5 p.m.
10	Southeast Missouri*(DH	l)2 p.m.
13	Kentucky State	4 p.m.
17	at Belmont*(DH)	_1 p.m.
18	at Belmont*	_1 p.m.
21	at Bellarmine	_3 p.m.
23	Eastern Kentucky*	5 p.m.
24	Eastern Kentucky*(DH)	2 p.m.
30	at Morehead State*(DH)	_1 p.m.

MAY

1	at Morehead State*	_1 p.m.
2	at Morehead State	_1 p.m.
4	Belmont	5 p.m.
7	UT Martin*	TBA
8	UT Martin*(DH)	TBA
11	Southern Illinois	5 p.m.
14	SIU Edwardsville*	_6 p.m.
15	SIU Edwardsville*(DH)	_1 p.m.
18	Middle Tennessee	5 p.m.
20	Austin Peay*	5 p.m.
21	Austin Peay*	2 p.m.

Home games in **Bold** played at Reagan Field * designates Ohio Valley Conference games

GAME 9-11



W 3-2

Murray State at Arkansas Mar. 5-7, 2021 - Baum-Walker Stadium



First Pitch: Friday: 3 p.m.; Saturday: 2 p.m.; Sunday: 1 p.m.

Series History: 0-2

Last Meeting: Arkansas Won, 3-2, May 2, 1986 in

Fayetteville, Arkansas

Stadium: George Cole Field (Capacity: 10,737) **Dimensions:** 320 (LL), 375 (LC), 400 (CF), 365 (RC),

312 (RL)

Live Stats: goracers.com **Live Video:** goracers.com

MURRAY STATE RACERS

2021 Overall Record: 4-3 Conference Record: 0-0 (OVC) Last 5/Last 10: 4-1/5-3 Streak: W4 Website: www.goracers.com Head Coach: Dan Skirka, 3rd year Career Record: 34-37 Record at MSU: Same

ARKANSAS RAZORBACKS

2021 Overall Record: 7-0 Conference Record: 0-0 (SEC) Last 5/Last 10: 5-0/7-0 Streak: W7 Website: www.arksansasrazorback:

Website: www.arksansasrazorbacks.com Head Coach: Dave Van Horn, 19th year Career Record: 1285-629

Record at Arkansas: 700-389 (18 years)

FIRST PITCH

The Racers travel to Fayetteville to face the No. 1 team in the country, Arkansas. Murray State is coming off a five-game home stand, winning four of five, including a walk-off win against Purdue Fort Wayne, 5-4, on Saturday, Feb. 27.

INSIDE THE MATCHUP

This is Racers' first meeting with the Razorbacks since 1986 when the two teams met in Fayetteville, Arkansas. The Hogs won both contests, 9-3 and 3-2. Murray State and Arkansas will play a three-game series from March 5-7.

MURRAY STATE PROJECTED LINEUP 19 - Jake Slunder .241-0-2 8 - Brock Anderson .214-2-4 10 - Ryan Perkins .226-1-4 12 - Jordan Cozart 5 - David Hudleson .387-3-8 .286-0-5 11 - Bryson Bloomer 13 - Trey Woosley .214-1-7 .267-0-3 25 - Tanner Booth 7 - Brennan McCullough .263-1-1 .286-0-6 2021 Statistics

PROBABLE STARTING PITCHERS

FRIDAY, MAR. 5
Pitcher W-L ERA K/BB
Shane Burns 0-1 6.23 4/5

SATURDAY, MAR. 6
Pitcher W-L ERA K/BB
Sam Gardner 0-1 12.00 5/3

SUNDAY, MAR. 7
Pitcher W-L ERA K/BB
JackWenninger 1-0 0.00 7/0



QUICK FACTS

GENERAL	
Name of School	_ Murray State University
City/Zip	Murray, Ky. 42071
Founded	1922
Enrollment	9,466
Nickname	Racers
School Colors	Navy and Gold
Conference	Ohio Valley
President	Dr. Bob Jackson
Director of Athletics	Kevin Saal

HISTORY

First Year of Baseball	1924
Overall All-Time Record	1,458-1,378-18 (.510)
No. Years in CWS	None
Years in NCAA Regional	3
Years	1975, 1979, 2003
Last Postseason Opponent	Southern Miss
Result	L, 0-18

STADIUM FACTS

Home Field	Reagan Field
Capacity	550
Field Dimensions	330-LF, 400-CF, 330-RF
Fence Height	10 feet (25 feet in center)
Playing Surface	Natural Grass

COACHING STAFF

Head Coach	Dan Skirka
Record at MSU (Years)	34-37 (3rd)
Overall Record (Years)	34-37 (3rd)
Skirka's Office Phone	270-809-4892
Office Fax	270-809-6812
Best Time to Call	Mornings
Assistant Coaches	Tanner Gordon
	Charles Bradley
	Seth McLemore

TEAM INFORMATION

2020 Overall Record	10-7
OVC Record (Finish)	2-1 (NA)
Home Record (OVC)	7-0 (11-4)
Road Record (OVC)	3-7 (5-10)
Neutral Record	0-0
Letterwinners Returning/Lost	22/12
Position Starters Returning/Lost	9/0
Pitchers Returning/Lost	8/6
Newcomers	15

MEDIA RELATIONS

Media Relations Assistant	Justine Ertl
Office Phone	270-809-7044
Cell Phone	262-825-6326
Email	jertl@murraystate.edu
Fax	270-809-6814
Press Box Phone	

GAME NOTES

We're Going Streaking

Murray State is on a four-game win streak. This is their longest since they swept Saint Peter's from Feb. 21-23, taking all four games of the series. Six Racers currently hold multigame hitting streaks. Jake Slunder leads with a five-game hit streak while Trey Woosley, Brennan McCullough and Jordan Cozart follow close behind with four games. Slunder is also the only Racer to reach base safely in every game played.

Opening Week Sluggers

Brock Anderson cracked two home runs on Opening Day against Lipscomb. The dingers accounted for the Racers first four RBIs of the season. Five total Racers popped long balls in the first week of the 2021 season. Cozart leads the team with three homers.

Coming From Behind

The opposing team has scored first in six of Murray State's eight games. The Racers have three come back victories on the season, including one walk-off win, 5-4 against Purdue Fort Wayne.

Home Field Advantage

The Racers went undefeated (7-0) at Johnny Reagan Field in 2020. So far this season, Murray State has won four of five home contests, only dropping the homeopener to Purdue Fort Wayne, 10-6.

OVC Honors

Preseason Third Team All-American pick Jordan Cozart is off to a fast start in 2021. Cozart went 11-for-27 with seven runs, four doubles, two home runs, five RBI, .778 slg %, and a .448 OB% en route to being named the OVC Player of the Week .

Ranked Opponents

The Racers will face two ranked teams this season. Arkansas is ranked No. 1 in this week's poll by D1Baseball, Collegiate Baseball, Baseball America. Arkansas is ranked first for the first time in the history of the Baseball America rankings, which dates to 1981. Following the series in Fayetteville, the Racers travel to No.5 Louisvile to face the Cardinals.

PLAYERS TO WATCH





	MURRAY STATE WEEKLY SCHEDULE								
FRIDAY - 5	SATURDAY - 6	SUNDAY - 7	MONDAY - 8	TUESDAY - 9	WEDNESDAY - 10	THURSDAY - 11			
at Arkansas 3 p.m. Fayetteville, Ark.	at Arkansas 2 p.m. Fayetteville, Ark.	at Arkansas 1 p.m. Fayetteville, Ark.		at Louisville 3 p.m. Louisville, Ky.					



MURRAY STATE STARTING LINEUP BY POSITION											
Date	Орр.	P	С	1B	2B	SS	3B	LF	CF	RF	DH
2/22	Lipscomb	Burns	Booth	Woosley	Cozart	Holly	Bloomer	Perkins	Slunder	Anderson	McCullough
2/22	Lipscomb	Pennington	Crump	Schad	Cozart	Hudleson	Bloomer	Perkins	Slunder	Anderson	Gardner
2/24	Middle Tennessee	Naranjo	Crump	Schad	Cozart	Holly	Bloomer	Perkins	Slunder	Anderson	McCullough
2/26	Purdue Fort Wayne	Gardner	Crump	Schad	Cozart	Holly	Bloomer	Perkins	Slunder	Anderson	Booth
2/26	Purdue Fort Wayne	Wenninger	Booth	Pennington	Cozart	Hudleson	Bloomer	Perkins	McCullough	Anderson	Woosley
2/27	Purdue Fort Wayne	Burns	Crump	Schad	Holly	Hudleson	Cozart	Perkins	Slunder	Anderson	Booth
2/27	Purdue Fort Wayne	Fender	Booth	Woosley	Holly	Hudleson	Cozart	Perkins	Slunder	Anderson	McCullough
3/2	Arkansas State	Vernon	Booth	Woosley	Cozart	Hudleson	Bloomer	Perkins	Slunder	Anderson	McCullough

Scouting Arkansas

Arkansas is the consensus top-ranked team in the nation, earning the No.1 nod from Baseball America, D1Baseball, Collegiate Baseball Newspaper and the National Collegiate Baseball Writers Association (NCBWA)

The Hogs are off to a 7-0 start in 2021, starting the week with a 4-1 win against then No. 10 TCU before returning home to sweep Southeast Missouri State in a four-game set.

opponents so far in the 2021 campaign, also defeating then-No.3 Texas Tech and then-No. 9 Texas.

Casey Opitz is hitting .381 with eight hits, six runs scored, three doubles and one RBI followed by Jalen Battles at .379 with 11 hits, four doubles, five runs scored and eight RBIs.

On the mound, Peyton Pallette has logged 9.1 innings, allowing four hits, no runs and a record of 1-0 while striking out 16.

2021 Statistical	Leaders	
Average	_Matt Goodheart	.500
Hits	_Jalen Battles	11
Runs	_Brady Slavens	9
Doubles	_Jalen Battles	4
Triples	_Slavens; Franklin	1
Home Runs	_Slavens; Franklin	3
RBIs	_Slavens; Battles	8
Stolen Bases	_Robert Moore	3
ERA	_Peyton Pallette	0.00
Wins	_7 players tied	1
Innings	_Peyton Pallette	9.1
Strikeouts	_Peyton Pallette	16
Saves	_Kopps; Bolden	1

Arkansas has knocked off three top-10



	MURRAY STATE STARTING LINEUP BY BATTING ORDER										
Date	Орр.	Leadoff	Second	Third	Cleanup	Fifth	Sixth	Seventh	Eighth	Ninth	
2/22	Lipscomb	Slunder	Bloomer	Perkins	Cozart	Anderson	McCullough	Woosley	Booth	Holly	
2/22	Lipscomb	Slunder	Bloomer	Perkins	Cozart	Anderson	Gardner	Schad	Crump	Hudleson	
2/24	Middle Tennessee	Slunder	Bloomer	Perkins	Cozart	Anderson	McCullough	Schad	Crump	Holly	
2/26	Purdue Fort Wayne	Slunder	Bloomer	Perkins	Cozart	Anderson	Booth	Schad	Crump	Holly	
2/26	Purdue Fort Wayne	McCullough	Bloomer	Perkins	Cozart	Anderson	Booth	Pennington	Woosley	Hudleson	
2/27	Purdue Fort Wayne	Slunder	Perkins	Cozart	Anderson	Booth	Crump	Holly	Schad	Hudleson	
2/27	Purdue Fort Wayne	Slunder	Perkins	Cozart	Anderson	Woosley	Booth	McCullough	Hudleson	Holly	
3/2	Arkansas State	Slunder	Bloomer	Perkins	Cozart	Anderson	Booth	Woosley	McCullough	Hudleson	



	MURRAY STATE HOME RUNS											
No.	Player (#)	Game #	Date	Opponent	Pitcher	Runs	Outs	Count	Inning	Score	(W/L)	Final
1	Brock Anderson (1)	1	2/22	Lipscomb	Wyatt Folsom	2	0	2-2	9th	2-4	L	4-2
2	Brock Anderson (2)	2	2/22	Lipscomb	Scott Elgin	2	2	1-2	8th	2-6	L	8-2
3	Ryan Perkins (1)	3	2/24	Middle Tennessee	Jaden Hamm	2	0		6th	10-3	W	12-7
4	Bryson Bloomer (1)	4	2/26	Purdue Fort Wayne	Gerald Pintarich	1	0	0-0	7th	4-7	L	10-6
5	Tanner Booth (1)	4	2/26	Purdue Fort Wayne	Gerald Pintarich	1	0	2-2	8th	5-7	L	10-6
6	Jordan Cozart (1)	5	2/26	Purdue Fort Wayne	William Wentz	2	0	1-0	5th	6-1	W	9-5
7	Jordan Cozart (2)	6	2/27	Purdue Fort Wayne	Jacob Myer	2	1	0-0	1st	2-1	W	5-4
8	Jordan Cozart (3)	8	3/2	Arkansas State	Phillip Bryant	3	1	0-0	3rd	5-1	W	9-6



	MURRAY STATE GAME-WINNING RBI										
No.	Player (#)	Game #	Date	Opponent	Runs	Outs	Count	Inning	Final	Play	
1	Bloomer (1)	3	2/24	Middle Tennessee	2	0		6th	12-7	Single to center field	
2	Woosley (1)	5	2/26	Purdue Fort Wayne	2	2	1-2	4th	9-5	Single to left field	
3	Slunder (1)	6	2/27	Purdue Fort Wayne	1	1	0-1	9th	5-4	Single to right center	
4	Hudleson (1)	7	2/27	Purdue Fort Wayne	2	2	3-2	4th	3-2	Double to right center	
5	Hudleson (2)	8	3/2	Arkansas State	2	0	3-1	6th	9-6	Single to right center	



NCAA POLLS

Collegiate Baseball (Preseason) Rk. Team (2020 Final Record) Points 1. Florida (16-1) 498 2. Vanderbilt (13-5) 493 3. UCLA (13-2) 491 4. Texas Tech (16-3) 488 5. Mississippi (16-1) 484 Miami, Fla. (12-4) 482 6. 7. Louisiana St. (12-5) 480 UC Santa Barbara (13-2) 477 8. 9. Mississippi St. (12-4) 474 10. Arizona (10-5) 473 11. Louisville (13-4) 470 12. Georgia (14-4) 469 13. N.C. State (14-3) 465 14. Virginia (14-4) 462 15. Arizona St. (13-4) 461 16. East Carolina (13-4) 457 17. Oklahoma St. (13-5) 454 18. Michigan (8-7) 453 19. Texas Christian (11-4) 451 449 20. Texas (14-3) 447 21. South Carolina (12-4) 22. Arkansas (11-5) 445 23. Coastal Carolina (11-5) 442 24. Dallas Baptist (12-4) 438 25. Clemson (14-3) 436

Baseball America (Preseason)

29. Southern Mississippi (12-4)427

435

431

430

426

- 1. Florida (16-1)
- 2. UCLA (13-2)
- 3. Texas Tech (16-3)

26. Texas A&M (15-3)

27. Alabama (16-1)

28. Florida St. (12-5)

30. Texas St. (14-4)

- 4. Mississippi (16-1)
- 5. Virginia (14-4)
- 6. Vanderbilt (13-5)
- 7. Louisville (13-4)
- 8. Mississippi St. (12-4)
- 9. Florida St. (12-5)
- 10. Louisiana St. (12-5)
- 11. Miami, Fla. (12-4)
- 12. Texas (14-3)
- 13. Texas Christian (11-4)
- 14. Arkansas (11-5)
- 15. Arizona (10-5)
- 16. Duke (12-4)
- 17. North Carolina State (14-3)
- 18. South Carolina (12-4)
- 19. Tennessee (15-2)
- 20. Michigan (8-7)
- 21. UC Santa Barbara (13-2)
- 22. Georgia Tech (11-5)
- 23. Oklahoma (14-4)
- 24. Central Florida (15-3)
- 25. Alabama (16-1)

GAME NOTES (Continued)

Familiar Look

The Racers lineup has a familiar feel to it with MSU returning eight of its position player starters from last year.

Racer Debuts

Three juco transfers made their Murray State debuts on Opening Day against Lipscomb. Brennan McCullough started at DH in game one with Seth Gardner starting at DH in game two. Nathaniel Gorczyca pitched two innings, allowing two hits and two runs while striking out one. True freshman RHP Cade Vernon got his first collegiate start against Arkansas State, pitching 3.0 innings, only allowing two hits, one run, zero earned runs, striking out one.

Strikeout Woes

The Racers struck out a total of 21 times over the two games in Hoover, Ala. against Lipscomb and 11 more versus Middle Tennessee. On the season, Murray State has struck out 66 times at the plate.

Bats Come Alive

After being shutout at Lipscomb until the final innings, the Racers bats got off to a hot start against Middle Tennessee, putting up six runs through the first three innings. Bryson Bloomer and Ryan Perkins each tallied four hits and four RBIs with Brennan McCullough driving in two runs.

New Faces

The Racers welcome 15 new players to the team this year, including seven freshman and eight JUCO transfers.

All-American Honors

Senior Jordan Cozart was named a 2020 Collegiate Baseball News Third-Team All-American and a 2021 Collegiate Baseball News Preseason Third-Team All-American.

BrockStar

Senior Brock Anderson was a repeat selection to the preseason All-OVC team. A year ago, Anderson led the team with 8 home runs and 23 runs batted in while hitting .274.

Trio of Racers

MSU landed three on the preseason All-OVC team for the first time since 2017. Senior outfielder Brock Anderson, senior second baseman Jordan Cozart and sophomore left-hand pitcher Shane Burns.

Racers Picked Third

Murray State was picked third in the Ohio Valley Conference preseason poll as voted on by head coaches and SIDs. Belmont was selected to claim the top spot after receiving 14 first-place votes.

NCAA POLLS

	NCBV	/A	
	(Presea	son)	
Rk.	Team	Record	Prev.
1.	Florida	0-0	1
2.	UCLA	0-0	2
3.	Vanderbilt	0-0	8
4.	Texas Tech	0-0	5
5.	Ole Miss	0-0	4
6.	Louisville	0-0	6
7.	Mississippi State	0-0	12
8.	Arkansas	0-0	15
9.	Texas	0-0	29
10.		0-0	3
11.	N.C. State	0-0	11
12.	TCU	0-0	28
13.	LSU	0-0	19
14.	UC Santa Barbara	0-0	RV
15.	Virginia	0-0	RV
16.	Florida State	0-0	13
17.	Arizona	0-0	RV
	Georgia Tech	0-0	RV
19.	East Carolina	0-0	18
20.	Tennessee	0-0	23
21.	West Virginia	0-0	RV
22.	Oklahoma	0-0	10
23.	South Carolina	0-0	"
24.	Georgia	0-0	7
	Auburn	0-0	21
26.	Oklahoma State	0-0	27
	Duke	0-0	16
28.	UCF	0-0	14
29.	Arizona State	0-0	9
30.	Alabama	0-0	21

D1 Baseball (Preseason)

Rk.	Team.	Record ('20)
	Florida	16-1
	UCLA	13-2
	Texas Tech	16-3
	Vanderbilt	13-5
	Louisville	13-4
	Ole Miss	16-1
	Mississippi State	12-4
	Arkansas	12-4
	Texas	14-3
	TCU	11-4
	UC Santa Barbara	13-2
	LSU	12-5
	NC State	14-3
	West Virginia	11-5
	Georgia Tech	11-5
	Virginia	14-4
17.	Wake Forest	10-8
18.	South Carolina	12-4
19.	Tennessee	15-2
20.	Oklahoma State	13-5
21.	Miami	12-4
22.	Arizona	10-5
23.	Auburn	13-5
24.	Florida State	12-5
25.	East Carolina	13-4



GAME NOTES

Home Sweet Home

The Racers will play a total of 25 contests inside the friendly confines of Reagan Field in 2021 including closing the season at home for five of six series.

INDIVIDUAL GAME RECORDS

At-Bats _	
	9
	Travis Isaak, Mike Kozlowski, Jacob Rhodes
	vs. Central Arkansas (3/2/11)
Runs	6
	Derek Yoder at Morehead State (5/15/15)
	Zach Noonan vs. SEMO (4/10/09)
Hits	6
Zao	ch Noonan vs. North Dakota State (3/24/10)
	Elliot Frey vs. Morehead State (4/25/09)
	,
Doubles	4
_	Tyler Dixon vs. Kentucky State (3/29/16)
	Ronnie Seets vs. UT Martin (4/21/01)
Triples	2
	14x, last by Tyler Duke
	vs. Jacksonville State (3/24/19)
	vs. suchsoftville state (5/2 i/ 15)
Home Rur	ns4
rionie itai	Tyler Dixon vs. Eastern Illinois (4/2/16)
-	Tyler Lawrence at Morehead State (5/15/15)
	Tyler Lawrence at Morenead State (5/15/15)
DDI-	12
RBIs	
	Dave Winder vs. Iowa (4/6/86)
Walks	6
	Laverne Billinger vs. Union (5/13/58)
Stolen Ba	
	Doran Perdue vs. North Dakota (4/1/80
Т	EAM GAME RECORDS
At-Bats _	65
	at Alcorn State (2/20/17)
Runs	31
	vs. Eastern Illinois (4/2/16)
	vs. Lipscomb (4/15/50)
	vs. Libscollin (4/ 15/50)
	vs. Lipscomb (4/13/30)
	28
	28
	vs. Eastern Illinois (4/2/16)
	vs. Eastern Illinois (4/2/16)
	vs. Eastern Illinois (4/2/16) vs. North Dakota State (3/6/09)
	vs. Eastern Illinois (4/2/16 vs. North Dakota State (3/6/09)
	vs. Eastern Illinois (4/2/16 vs. North Dakota State (3/6/09)
Doubles _	vs. Eastern Illinois (4/2/16) vs. North Dakota State (3/6/09) vs. North Dakota State (4/10/09)
Doubles _	vs. Eastern Illinois (4/2/16, vs. North Dakota State (3/6/09, vs. SEMO (4/10/09, vs. SEMO (4/10/09,
Doubles _	vs. Eastern Illinois (4/2/16) vs. North Dakota State (3/6/09) vs. North Dakota State (4/10/09) vs. SEMO (4/10/09)
Doubles _ Triples	vs. Eastern Illinois (4/2/16) vs. North Dakota State (3/6/09) vs. North Dakota State (4/10/09) vs. SEMO (4/10/09) vs. Central Missouri State (4/12/63) vs. Middle Tennessee State (4/17/58)
Doubles _ Triples	vs. Eastern Illinois (4/2/16) vs. North Dakota State (3/6/09) vs. North Dakota State (4/10/09) vs. SEMO (4/10/09) vs. Central Missouri State (4/12/63) vs. Middle Tennessee State (4/17/58)
Doubles	vs. Eastern Illinois (4/2/16) vs. North Dakota State (3/6/09) vs. SEMO (4/10/09) vs. SEMO (4/10/09) vs. Central Missouri State (4/12/63) vs. Middle Tennessee State (4/18/57)
Doubles	vs. Eastern Illinois (4/2/16) vs. North Dakota State (3/6/09) vs. SEMO (4/10/09) vs. SEMO (4/10/09) vs. Central Missouri State (4/12/63) vs. Middle Tennessee State (4/17/58) vs. McKendree (4/18/57)
Doubles _ Triples	vs. Eastern Illinois (4/2/16) vs. North Dakota State (3/6/09) vs. North Dakota State (3/6/09) vs. SEMO (4/10/09) vs. SEMO (4/10/09) vs. Central Missouri State (4/12/63) vs. Middle Tennessee State (4/17/58 vs. McKendree (4/18/57) vs. Northern Illinois (2/28/16)
Doubles _ Triples	vs. Eastern Illinois (4/2/16) vs. North Dakota State (3/6/09) vs. North Dakota State (3/6/09) vs. SEMO (4/10/09) vs. SEMO (4/10/09) vs. Central Missouri State (4/12/63) vs. Middle Tennessee State (4/17/58) vs. McKendree (4/18/57) us. McKendree (4/18/57) at Morehead State (5/15/15)
Doubles _ Triples	vs. Eastern Illinois (4/2/16) vs. North Dakota State (3/6/09) vs. North Dakota State (3/6/09) vs. SEMO (4/10/09) vs. SEMO (4/10/09) vs. Central Missouri State (4/12/63) vs. Middle Tennessee State (4/17/58 vs. McKendree (4/18/57) vs. Northern Illinois (2/28/16) at Morehead State (5/15/15) at Eastern Illinois (3/28/15)
Doubles _ Triples	vs. Eastern Illinois (4/2/16) vs. North Dakota State (3/6/09) vs. North Dakota State (3/6/09) vs. SEMO (4/10/09) vs. SEMO (4/10/09) vs. Central Missouri State (4/12/63) vs. Middle Tennessee State (4/17/58 vs. McKendree (4/18/57) vs. Northern Illinois (2/28/16) at Morehead State (5/15/15) at Eastern Illinois (3/28/15) vs. Nebraska-Omaha (3/24/83)
Doubles _ Triples	vs. Eastern Illinois (4/2/16) vs. North Dakota State (3/6/09) vs. North Dakota State (3/6/09) vs. SEMO (4/10/09) vs. SEMO (4/10/09) vs. Central Missouri State (4/12/63) vs. Middle Tennessee State (4/17/58 vs. McKendree (4/18/57) vs. Northern Illinois (2/28/16) at Morehead State (5/15/15) at Eastern Illinois (3/28/15) vs. Nebraska-Omaha (3/24/83)
Doubles _ Triples	vs. Eastern Illinois (4/2/16) vs. North Dakota State (3/6/09) vs. North Dakota State (3/6/09) vs. SEMO (4/10/09) vs. SEMO (4/10/09) vs. Central Missouri State (4/12/63) vs. Middle Tennessee State (4/17/58 vs. McKendree (4/18/57) vs. Northern Illinois (2/28/16) at Morehead State (5/15/15) at Eastern Illinois (3/28/15) vs. Nebraska-Omaha (3/24/83)
Doubles _ Triples	vs. Eastern Illinois (4/2/16) vs. North Dakota State (3/6/09) vs. SEMO (4/10/09) vs. SEMO (4/10/09) vs. Central Missouri State (4/12/63) vs. Middle Tennessee State (4/17/58 vs. McKendree (4/18/57) s. McKendree (4/18/57) at Morehead State (5/15/15) at Eastern Illinois (3/28/15) vs. Nebraska-Omaha (3/24/83) vs. North Dakota (3/31/81)
Doubles _ Triples Home Rur	vs. Eastern Illinois (4/2/16) vs. North Dakota State (3/6/09) vs. North Dakota State (3/6/09) vs. SEMO (4/10/09) vs. SEMO (4/10/09) vs. Central Missouri State (4/12/63) vs. Middle Tennessee State (4/17/58 vs. McKendree (4/18/57) vs. McKendree (4/18/57) at Morehead State (5/15/15) at Eastern Illinois (3/28/15) vs. Nebraska-Omaha (3/24/83) vs. North Dakota (3/31/81)
Doubles _ Triples Home Rur	vs. Eastern Illinois (4/2/16) vs. North Dakota State (3/6/09) vs. North Dakota State (3/6/09) vs. SEMO (4/10/09) vs. SEMO (4/10/09) vs. Central Missouri State (4/12/63) vs. Middle Tennessee State (4/17/58 vs. McKendree (4/18/57) vs. McKendree (4/18/57) at Morehead State (5/15/15) at Eastern Illinois (3/28/15) vs. Nebraska-Omaha (3/24/83) vs. North Dakota (3/31/81)
Doubles _ Triples Home Rur	vs. Eastern Illinois (4/2/16) vs. North Dakota State (3/6/09) vs. North Dakota State (3/6/09) vs. SEMO (4/10/09) vs. SEMO (4/10/09) vs. Central Missouri State (4/12/63) vs. Middle Tennessee State (4/17/58 vs. McKendree (4/18/57) s vs. Northern Illinois (2/28/16) at Morehead State (5/15/15) at Eastern Illinois (3/28/15) vs. Nebraska-Omaha (3/24/83) vs. North Dakota (3/31/81) vs. Eastern Illinois (4/2/16)
Doubles _ Triples Home Rur RBIs	vs. Eastern Illinois (4/2/16) vs. North Dakota State (3/6/09) vs. North Dakota State (3/6/09) vs. SEMO (4/10/09) vs. SEMO (4/10/09) vs. Central Missouri State (4/12/63) vs. Middle Tennessee State (4/17/58 vs. McKendree (4/18/57) s vs. Northern Illinois (2/28/16) at Morehead State (5/15/15) at Eastern Illinois (3/28/15) vs. Nebraska-Omaha (3/24/83) vs. North Dakota (3/31/81) vs. Eastern Illinois (4/2/16)
Doubles _ Triples Home Rur RBIs	vs. Eastern Illinois (4/2/16) vs. North Dakota State (3/6/09) vs. North Dakota State (3/6/09) vs. SEMO (4/10/09) vs. SEMO (4/10/09) vs. Central Missouri State (4/12/63) vs. Middle Tennessee State (4/17/58 vs. McKendree (4/18/57) s vs. Northern Illinois (2/28/16) at Morehead State (5/15/15) at Eastern Illinois (3/28/15) vs. Nebraska-Omaha (3/24/83) vs. North Dakota (3/31/81) vs. Eastern Illinois (4/2/16)
Doubles _ Triples Home Rur RBIs	vs. Eastern Illinois (4/2/16) vs. North Dakota State (3/6/09) vs. North Dakota State (3/6/09) vs. SEMO (4/10/09) vs. SEMO (4/10/09) vs. Central Missouri State (4/12/63) vs. Middle Tennessee State (4/17/58 vs. McKendree (4/18/57) s vs. Northern Illinois (2/28/16) at Morehead State (5/15/15) at Eastern Illinois (3/28/15) vs. Nebraska-Omaha (3/24/83) vs. North Dakota (3/31/81) vs. Eastern Illinois (4/2/16)
Doubles _ Triples Home Rur RBIs	vs. Eastern Illinois (4/2/16) vs. North Dakota State (3/6/09) vs. North Dakota State (3/6/09) vs. SEMO (4/10/09) vs. SEMO (4/10/09) vs. Central Missouri State (4/12/63) vs. Middle Tennessee State (4/17/58 vs. McKendree (4/18/57) s vs. Northern Illinois (2/28/16) at Morehead State (5/15/15) at Eastern Illinois (3/28/15) vs. Nebraska-Omaha (3/24/83) vs. North Dakota (3/31/81) vs. Eastern Illinois (4/2/16)



2021 TEAM GAME HIGHS

BATTING At-Bats 45 Runs Hits RBIs Doubles Triples Home Runs 2 **Total Bases** 23 Walks Strikeouts 14 Sac hits Sac flies Stolen Bases 3 Hit by Pitch **Caught Stealing Runners LOB** 9 Hit into DP 3 **PITCHING** Innings 9.0 2 Runs Allowed (least)___ Earned Runs (least)_ 2 6 Walks 13 Strikeouts Hits 15 Doubles 4 Triples 2 Home Runs 2 Wild Pitches Hit Batters 5 **FIELDING** Putouts 27 Assists 14 Errors DPs turned

_				
AI	<i>7</i> 1 F	IN C	,,,,	
AI)TE	



2021 STATISTICS



Murray State Baseball Overall Statistics for Murray State (as of Mar 03, 2021) (All games Sorted by Batting avg)



Record: 5-3 Ohio Valley: 0-0

Player	21/0	an-ac	ab	r	h	2b	26	hr	rbi	tb	slg%	bb	hn	50	qdp	ob%	c f	ch	sb-att	ро	_	e fld%
12 COZART, Jordan	.387	gp-gs 8-8	31	9	12	4	0	3	8	25	.806	2		4	<u>gup</u> 1	.424	0	0	0-0	9	a 15	1 .960
19 SLUNDER, Jake	.241	7-7	29	3	7	1	0	0	2	8	.276	3	1	10	0	.324	1	0	1-1	16	1	0 1.000
10 PERKINS, Ryan	.226	8-8	31	5	7	1	n	1	4	11	.355	2	0	10	0	.273	_	0	0-0	8	0	2 .800
11 BLOOMER, Bryson	.214	6-6	28	5	6	2	n	1	7	11	.393	1	0	7	0	.241	0	0	0-0	2	5	3 .700
8 ANDERSON, Brock	.214	8-8	28	7	6	1	1	2	4	15	.536	3	2	7	1	.333	-	0	2-2	12	2	0 1.000
	.217	0-0	20	,	U	1	_	_	7	13	.550	,	_	,	1	اددد.	U	U	2 2	12	2	0 1.000
17 PENNINGTON, Jacob	.333	2-1	3	2	1	0	0	0	1	1	.333	0	0	1	0	.333	0	0	0-0	7	4	0 1.000
4 CRUMP, Alex	.286	6-4	14	4	4	2	0	0	2	6	.429	2	1	1	0	.389		0	2-2	42	1	3 .935
7 MCCULLOUGH, Brennan	.286	5-5	14	3	4	0	0	0	6	4	.286	4	1	4	0	.450	1	0	1-3	3	0	0 1.000
5 HUDLESON, David	.286	5-5	14	0	4	1	0	0	5	5	.357	3	1	2	0	.444	0	0	0-0	7	11	1 .947
13 WOOSLEY, Trey	.267	5-4	15	5	4	1	0	0	3	5	.333	1	0	1	1	.313	0	0	1-1	28	3	1 .969
2 HOLLY, Jordan	.267	6-5	15	2	4	0	0	0	0	4	.267	4	0	4	0	.421	0	1	2-2	9	13	1 .957
25 BOOTH, Tanner	.263	6-6	19	3	5	1	0	1	1	9	.474	3	0	5	0	.364	0	0	0-0	19	4	0 1.000
24 SCHAD, Wes	.200	4-4	15	0	3	2	0	0	0	5	.333	1	0	6	0	.250	0	0	0-0	30	1	1 .969
28 GARDNER, Sam	.000	1-1	4	0	0	0	0	0	0	0	.000	0	0	3	0	.000	0	0	0-0	0	1	0 1.000
21 GARDNER, Seth	.000	2-0	1	0	0	0	0	0	0	0	.000	0	0	1	0	.000	0	0	0-0	1	0	0 1.000
18 HUTCHISON, Trey	.000	1-0	0	0	0	0	0	0	0	0	.000	0	0	0	0	.000	0	0	0-0	0	0	0 .000
33 ESTES, Parker	.000	1-0	0	0	0	0	0	0	0	0	.000	1	0	0	0	1.000	0	0	1-1	1	0	0 1.000
Totals	.257	8	261	48	67	16	1	8	43	109	.418	30	6	66	3	.343	3	1	10-12	198	70	13 .954
Opponents	.278	8	259	46	72	14	2	3	40	99	.382	27	12	60	2	.368	4	4	13-16	193	51	15 .942

LOB - Team (58), Opp (62). DPs turned - Team (4), Opp (3). Picked off - SLUNDER 1.

(All games Sorted by Earned run avg)

Player	era	w-l	арр	gs	cg	sho	sv	ip	h	r	er	bb	so	2b	3b	hr	b/avg	wp	hp	bk s	fa	sha_
30 WHALEY, Alec	1.80	1-0	4	0	0	0/0	0	10.0	10	2	2	0	9	1	0	0	.250	0	1	0	0	0
	1																					
40 VERNON, Cade	0.00	0-0	2	1	0	0/0	0	7.2	5	2	0	1	4	2	0	0	.192	0	2	1	0	0
44 WENNINGER, Jack	0.00	1-0	1	1	0	0/0	0	5.0	2	1	0	0	7	0	0	0	.118	1	1	0	1	0
45 HOLDEN, Connor	0.00	0-0	3	0	0	0/0	2	3.0	1	0	0	0	2	0	0	0	.100	0	1	0	0	0
26 JONES, Jake	3.00	1-0	3	0	0	0/0	0	6.0	8	4	2	4	7	2	1	0	.320	1	1	0	0	1
17 PENNINGTON, Jacob	3.12	1-1	2	1	0	0/0	0	8.2	4	5	3	1	5	1	0	0	.133	0	1	0	0	1
22 BURNS, Shane	6.23	0-1	2	2	0	0/0	0	8.2	12	6	6	5	4	1	1	0	.387	0	1	0	1	1
31 NARANJO, Jordyn	6.23	1-0	2	1	0	0/0	0	4.1	7	3	3	3	7	0	0	2	.350	0	0	0	0	0
38 GORCZYCA, Nathaniel	9.00	0-0	2	0	0	0/0	0	4.0	5	5	4	2	3	3	0	0	.278	0	3	0	0	0
37 POIRY, Carter	10.80	0-0	2	0	0	0/0	0	1.2	4	3	2	2	2	0	0	0	.400	0	0	0	1	0
28 GARDNER, Sam	12.00	0-1	1	1	0	0/0	0	3.0	5	4	4	3	5	1	0	0	.417	2	0	0	1	0
41 FENDER, Ryan	16.88	0-0	2	1	0	0/0	0	2.2	2	5	5	5	3	1	0	0	.222	1	1	0	0	1
32 WEIHE, Adam	36.00	0-0	1	0	0	0/0	0	1.0	3	4	4	1	1	0	0	1	.500	0	0	0	0	0
20 KUJAWA, Quinton	54.00	0-0	1	0	0	0/0	0	0.1	4	2	2	0	1	2	0	0	.800	0	0	0	0	0
Totals	5.05	5-3	8	8	0	0/0	2	66.0	72	46	37	27	60	14	2	3	.278	5	12	1	4	4
Opponents	5.74	3-5	8	8	0	0/0	3	64.1	67	48	41	30	66	16	1	8	.257	5	6	2	3	1

PB - Team (2), CRUMP 2, Opp (3). Pickoffs - Team (1), GARDNER, Sa 1, Opp (1). SBA/ATT - CRUMP (10-11), BOOTH (3-5), NARANJO



				MUKKA	YSIAIE	2021 RO	STEK
#	Name	Pos	B/T	Ht	Wt	Class	Hometown /Previous School
1							Germantown, Tenn. / Houston HS
2							Johnson City, Tenn. / Walters State CC
3							White House, Tenn. / White House HS
4							Grand Rapids, Mich. / Kellogg CC
5							Henderson, Nev. / College of Southern Idaho
6	Cade Killingsworth	RHP	R/R	6'2"	205	Jr	Summit, Miss. / Jones County CC
7	Brennan McCullough	OF	R/R	6'1"	200	Jr	Oxford, Ala. / Wallace State-Hanceville CC
8							Huntsville, Ala. / Walters State CC
10							St. Charles, Mo. / Francis Howell HS
11							Lexington, Ky. / Lincoln Trail CC
12							Evansville, Ind. / Olney Central CC
13							Hardinsburg, Ky. / Frontier CC
14							Martin, Tenn. / Itawamba CC
15							Danville, Ky. / Danville HS
16							Wheaton, Ill. / Wheaton North HS
17							Murfreesboro, Tenn. / University of Tennessee
18							Morganfield, Ky. / Union County HS
19							Cabot, Ark. / Cabot HS
20							Mt. Vernon, Ill. / Lewis and Clark CC
21							Shelbyville, Tenn. / Walters State CC
22							Princeton, Ky. / Caldwell County HS
24							St. Charles, Mo. / Westminster Christian Acad.
25							Southaven, Miss. / Northwest Mississippi CC
26							Oak Forest, Ill. / Oak Forest HS
28							Shelbyville, Tenn. / Unviersity of Alabama
29	Colin Price						
30							O'Fallon, Mo. / Christian Brothers HS
31							Clinton, Ky. / Graves County HS
32							Louisville, Ky. / Atherton HS
33							Elizabethtown, Ky. / North Hardin HS
35	Jonah Brannon	C	R/R	6'3"	180	R-Jr	Puryear, Tenn. / Calloway County HS
37	Carter Poiry	RHP	R/R	6'3"	215	Sr	Fishers, Ind. / Lincoln Trail CC
38							Omaha, Neb. / Des Moines Area CC
40							Bowling Green, Ky. / South Warren HS
41							Crown Point, Ind. / Crown Point HS
42							Morris, Ala. / Wallace State-Hanceville CC
43	Luke Price	1B/OF	l/L	6'5"	240	R-So	Louisville, Ky / Heartland CC
44							Cary, Ill. / Cary-Grove HS
45	Connor Holden	RHP	R/R	6'5	240	Sr	Louisville, Ky. / St. Xavier HS

Head Coach: #9 Dan Skirka (Grand Valley State, '07) 3rd Season
Assistant Coach: #27 Tanner Gordon (Southern New Hampshire, '13) 3rd Season
#23 Charles Bradley (Harding, '11) 1st Season
Volunteer Assistant Coach: #34 Seth McLemore (Central Baptist, '16) 1st Season

PRONUNCIATION GUIDE	
#5 Hudleson #7 McCullough #13 Woosley #20 Kujawa #24 Schad	Mc-Cull-uh Woo-slee Key-wa-vah Shad
#31 Naranjo #32 Weihe #37 Poiry	Way-he
#38 Gorczyca	Gore-suh-kuh



2020 OHIO VALLEY CONFERENCE STANDINGS

	C	onf	ere	nce		Ove	ral	I			
Team	W	L	Т	Pct.	w	L	Т	Pct.	Home	Away	Neutral
Murray State	0	0	0	0.000	5	3	0	0.625	4-1	1-0	0-2
Belmont	0	0	0	0.000	3	2	0	0.600	3-2	0-0	0-0
Jacksonville State	0	0	0	0.000	4	3	0	0.571	4-3	0-0	0-0
Eastern Illinois	0	0	0	0.000	5	4	0	0.556	0-0	5-4	0-0
UT Martin	0	0	0	0.000	3	3	0	0.500	0-0	3-3	0-0
Tennessee Tech	0	0	0	0.000	3	4	0	0.429	1-0	1-3	1-1
SIUE	0	0	0	0.000	2	4	0	0.333	1-2	1-2	0-0
Eastern Kentucky	0	0	0	0.000	2	5	0	0.286	1-1	1-4	0-0
Morehead State	0	0	0	0.000	2	5	0	0.286	0-0	2-5	0-0
Southeast Missouri	0	0	0	0.000	2	5	0	0.286	0-0	2-5	0-0
Austin Peay	0	0	0	0.000	1	5	0	0.167	0-0	0-3	1-2

Upcoming Schedule Tuesday, March 2

Eastern Illinois at Bellarmine, 2:00 p.m. Morehead State at Louisville, 2:00 p.m. North Alabama at Tennessee Tech, 3:00 p.m. Eastern Kentucky at Kentucky, 3:00 p.m. Lipscomb at Austin Peay, 3:00 p.m. Saint Louis at SIUE, 3:00 p.m.

Murray State vs Arkansas State, 3:00 p.m.Jacksonville State at Auburn, 4:00 p.m.

Wednesday, March 3

Jacksonville State at Samford, 4:00 p.m.

Friday, March 5

Morehead State at Marshall, 12:00 p.m. Eastern Kentucky at East Tennessee, 2:00 p.m.

Murray State at Arkansas, 3:00 p.m.

Illinois State at Southeast Missouri, 3:00 p.m. UT Martin at Southern Illinois, 3:00 p.m. South Dakota State at SIUE, 3:00 p.m. Tennessee Tech at Mississippi State, 4:00 p.m. Eastern Illinois at Kansas State, 6:00 p.m. Southern Miss at Jacksonville State, 6:00 p.m. Belmont at Ole Miss, 6:30 p.m. Austin Peay at Northwestern State, 6:30 p.m.

Saturday, March 6

Eastern Kentucky at East Tennessee (2), 12:00 p.m. Illinois State at Southeast Missouri (2), 12:00 p.m. Marshall at Morehead State, 12:00 p.m. South Dakota State at SIUE, 1:00 p.m. Belmont at Ole Miss, 1:30 p.m.

Murray State at Arkansas, 2:00 p.m.

Tennessee Tech at Mississippi State, 2:00 p.m. UT Martin at Southern Illinois, 2:00 p.m. Austin Peay at Northwestern State, 2:00 p.m. Eastern Illinois at Kansas State, 4:00 p.m. Southern Miss at Jacksonville State, 6:00 p.m.

Sunday, March 7

Murray State at Arkansas, 1:00 p.m.
Eastern Illinois at Kansas State, 1:00 p.m.
Southern Miss at Jacksonville State, 1:00 p.m.
Illinois State at Southeast Missouri, 1:00 p.m.
Tennessee Tech at Mississippi State, 1:00 p.m.
UT Martin at Southern Illinois, 1:00 p.m.

Austin Peay at Northwestern State, 1:00 p.m.

Morehead State at Marshall, 12:00 p.m.

Recent Results

Monday, February 22

#21 Dallas Baptist 12, Austin Peay 2

Lipscomb 4-8, Murray State 2-2 (Hoover, Ala.)

Tuesday, February 23

#2 Louisville 6, Eastern Kentucky 2 Illinois State 6-9, SIUE 1-1 Belmont 5, North Alabama 1 Southern Illinois 10, Eastern Illinois 9 #22 Alabama 5, Jacksonville State 2

Wednesday, February 24 Murray State 12, Middle Tennessee 7

UT Martin 9, #22 Alabama 4

Thursday, February 25

#2 Arkansas 6, Southeast Missouri 5 (10)

Friday, February 26

Purdue Fort Wayne 10-5, Murray State 6-9

Ohio 6-1, Morehead State 0-3 Army 2, Austin Peay 1 (Cary, N.C.) Eastern Illinois 12-17, @Little Rock 6-1 #2 Arkansas 7, Southeast Missouri 3 Belmont 5-10, Northern Kentucky 4-11 Jacksonville State 5, Valparaiso 4 Wichita State 10, SIUE 4

Saturday, February 27

Presbyterian 12-3, @Eastern Kentucky 9-5

Murray State 5-3, Purdue Fort Wayne 4-2

Kent State 6-17, Tennessee Tech 1-5 Army 5, Austin Peay 2 (Cary, N.C.) Belmont 3-3, Creighton 2-9 Jacksonville State 10-13, Valparaiso 2-3 Little Rock 6, Eastern Illinois 5 UT Martin 21-8, @Arkansas State 5-5 SIUE 9, @Wichita State 7 #2 Arkansas 9, Southeast Missouri 3

Sunday, February 28

Kent State 8, Tennessee Tech 1 Austin Peay 12, Army 7 (Cary, N.C.) #2 Arkansas 11, Southeast Missouri 4 Wichita State 7, SIUE 5

2021 PLAYERS OF THE WEEK

February 22 Player

Austin Blazevic, SEMO

<u>Pitcher</u>

Dyland Dodd, SEMO

March 1 Player

Jordan Cozart, Murray State

Pitcher

Joshua South, Belmont



HEAD COACH



#9 Dan Skirka

Head Coach 3rd Season Grand Valley State, '07

Murray State Head Coach

- Enters his second season as head coach at Murray State in 2020
- In his first season, he led the Racers to a 24-30 overall record and 16-14 OVC record, their best record in conference play since 2010. He led MSU to a 10-7 overall record and 2-1 in OVC play before the 2020 season was canceled.
- He returns to MSU after serving as an assistant for the Racers from 2009-14 under former coach Rob McDonald.

Walters State Community College Assistant Coach

- Had four successful seasons at Walters State Community College (Morristown, Tennessee) where he was recruiting coordinator.
- Helped Walters to the National Junior College Athletics Association (NJCAA) World Series championship game in 2018 and finished with a record of 60-8.
- With Skirka on staff, the Walters State Senators enjoyed tremendous success in four seasons with an amazing record of 208-48 for a winning percentage of .812.
- In 2018, Walters produced an offense that was top-10 nationally in 13 categories which pushed the team to first in three different national polls. In 2017, the Senators were 44-12 and placed second nationally and produced a pitching staff that ranked among the top-3 in several categories in NJCAA. The 2016 team produced a record of 47-16 and the NJCAA Pitcher of the Year and 2015 saw Walters go 57-12 and place third nationally with seven NJCAA All-America selections including the NJCAA Player of the Year.
- Skirka recruited infielders Hunter Wolfe and Austin Henry who are headed to play at Texas Christian in the fall, while pitcher Hayden Lehman and catcher Luke Berryhill are each signed at South Carolina. A total of five Walters players are headed to Power-5 Conference schools in 2018 including: third baseman Duncan Pence (Tennessee) and pitcher Peyton Alford (Virginia Tech).
- Skirka was a big part of sending 36 players to NCAA D-l schools and saw another eight drafted by Major League Baseball teams.

Murray State Assistant Coach

- He served as assistant coach from 2009-14 under Coach Rob McDonald.
- Skirka was recruiting coordinator and produced eight All-Ohio Valley Conference selections including 2014 OVC Pitcher of the Year Brock Downey.
- Skirka also worked with 2010 OVC Player of the Year and Murray State 2016 Hall of Fame inductee Wes Cunningham and 2009 OVC Pitcher of the Year Daniel Calhoun.

Ouachita Baptist Assistant Coach

 He spent the 2008-09 season at Ouachita Baptist working under former Murray State player Chris Moddelmog.

The Skirka File

Family:

Married to wife Kelsey They have one son.

Education:

Graduated from Grand Valley State in 2007 with a bachelor's degree in group social studies. Received his master's in human development and leadership from Murray State in 2010.

Playing Experience:

Played his first two years at Kellogg Community College before finishing his career at Grand Valley State

Coaching Experience:

Head Coach at Murray State (2018-Present)
Assistant Coach at Walters State Community College (2014-18)
Assistant Coach at Murray State (2009-14)
Assistant Coach at Ouachita Baptist (2008-09)
Assistant Coach at Grand Rapids Community College (2007-08)

Grand Rapids Community College Assistant Coach

 His first collegiate assistant coaching position was at Grand Rapids Community College in 2007-08 where his team advanced to the NJCAA World Series.

Playing Career

- Earned Rawlings/American Baseball Coaches Association All-Region First-Team honors during his senior season at Grand Valley State.
- Hit .400 with 14 doubles, five triples, seven home runs and 43 RBIs.
- First-Team All-Great Lakes Intercollegiate Athletic Conference honors, as well as second-team all-region honors from Daktronics.
- Male Scholar Athlete of the Year in 2007.
- As a junior, Skirka hit .322 with six doubles, 28 RBIs and 56 runs scored. He was named to the North Central Region All-Tournament Team, after helping lead the Lakers to a runnerup finish.
- Began his collegiate career at Kellogg Community College, where he was named the Male Scholar-Athlete of the Year in 2005.
- In 2005, Skirka serves as a team captain, and helped the Bruins to a 30-game winning streak on the way to a conference championship.





MISCELLANEOUS STATS

Multi-Hit Games												
Player	2	3	4	5+	TOTAL							
COZART, Jordan	3	-	1	-	4							
SLUNDER, Jake	2	-	-	-	2							
HOLLY, Jordan	1	-	-	-	1							
BOOTH, Tanner	1	-	-	-	1							
CRUMP, Alex	1	-	-	-	1							
BLOOMER, Bryson	-	-	1	-	1							
PERKINS, Ryan	-	-	1	-	1							
TEAM	8	-	3	-	11							

N	lulti-R	BI Gam	es		
Player	2	3	4	5+	TOTAL
COZART, Jordan	1	2	-	-	3
MCCULLOUGH, Brennan	2	-	-	-	2
HUDLESON, David	2	-	-	-	2
BLOOMER, Bryson	1	-	1	-	2
ANDERSON, Brock	2	-	-	-	2
PERKINS, Ryan	-	-	1	-	1
WOOSLEY, Trey	1	-	-	-	1
TEAM	9	2	2	-	13

Hitting Streaks Player Longest Current SLUNDER, Jake WOOSLEY, Trey 4 MCCULLOUGH, Brennan 4 4 COZART, Jordan 4 4 HOLLY, Jordan 3 ANDERSON, Brock 3 BLOOMER, Bryson CRUMP, Alex 3 BOOTH, Tanner 2 SCHAD, Wes 2 HUDLESON, David PENNINGTON, Jacob 1 1 PERKINS, Ryan

Reached Base Streaks Player Longest Current SLUNDER, Jake 7 7 ANDERSON, Brock 6 1 HOLLY, Jordan 5 5 COZART, Jordan 5 5 HUDLESON, David 5 5 MCCULLOUGH, Brennan 5 5 SCHAD, Wes 4 4 WOOSLEY, Trey 4 4 BLOOMER, Bryson 4 CRUMP, Alex BOOTH, Tanner PERKINS, Ryan 2 PENNINGTON, Jacob 1 ESTES, Parker

when trailing After	
Six innings	0-2
Seven innings	
Eight innings	
When Tied After	
Six innings	
Seven innings	
Eight innings	
Extra-inning games	
Shutouts	
One-run games	
One-run games Games decided by two runs or less	2-0
Games decided by two runs or less	2-0 0-1
Games decided by two runs or less Games decided by five runs or more	2-0 0-1 1-1
Games decided by two runs or less Games decided by five runs or more Scoring first	2-0 — 0-1 — 1-1 — 1-0
Games decided by two runs or less Games decided by five runs or more Scoring first Scoring in first inning	2-0 0-1 1-1 1-0 1-0
Games decided by two runs or less Games decided by five runs or more Scoring first Scoring in first inning Scoring six runs or more	2-0 0-1 1-1 1-0 1-0 1-0
Games decided by two runs or less Games decided by five runs or more Scoring first Scoring in first inning	2-0 0-1 1-1 1-0 1-0 1-0 0-2

Murray State's Record When...

February March April	
April	1-0
· · · · · · · · · · · · · · · · · · ·	
May	
Sunday	1-0
Monday	
Tuesday	
Wednesday	
Thursday	
Friday	
Saturday	



2021 RACERS



#1 Ríley Hawthorne

6-0 · 170 · FR · R/L Outfielder Germantown, Tenn. (Houston HS)

Season High		Career High
	Hits	
	Runs	
	RBI	
	Home Runs	
	Walks	
	Stolen Bases	
	Total Bases	

CAREER STATS

Avg GP-GS AB R H 2B 3B HR RBI TB SLG% BB HBP SO GDP OB% SF SH SB-Att. PO A E FId9

2021... TOTAL

Year



#2 Jordan Holly

5-9 · 160 · R-Sr. · R/R Infielder Johnson City, Tenn. (Walters State CC)

2020

Played in 12 games, making 10 starts
Hit .353 with four doubles, 10 RBI, and six runs scored
Went 2-for-4 with four RBI in win over St. Peter's
Delivered a walk-off single against Bowling Green
Arthur Ashe Jr. Sports Scholar Winner for Baseball
One of 10 Arthur Ashe Jr. Sports Scholar Semifinalists
The season was cut short to only 17 games because of the Covid-19 pandemic.

Before MSU

Played one season at Walters State Community College Hit .282 with nine RBI for the Senators NJCAA All-Academic First Team NJCAA World Series Runner-Up 3x All-Conference Selection at Science Hill High School

Season High		Career High
	Hits	3, Missouri State (4/3/19)
	Runs	
		4, 2x, MR vs Saint Peter's (2/21/20)
	Home Runs	1, 2x, MR vs. Missouri State (4/3/19)
		8, Missouri State (4/3/19)

2019

Played in all 54 games, making 51 starts at second base

Finished the year with a .254 average, seven doubles, a triple, and two home runs Second on the team with 14 stolen bases

Drove in 23 runs while scoring 24 runs

Went 2-4 with a home run and two runs scored in win at Austin Peay on March 27 Went 3-4 with a home run, triple, four RBI, and two runs scored against Missouri State

Stole two bases in the season opener against Oral Roberts as well as in win at Memphis

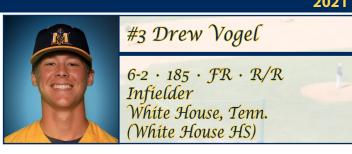
Personal

Born Jordan Holly on August 13, 1998 Son of Peggy Holly Majoring in finance

									CA	RE	ER	ST	ATS										
Year	Avg	GP-GS	AB	R	Н	2B	3B	HR	RBI	TB	SLG%	BB	HBP	SO	GDP	OB%	SF	SH	SB-Att.	PO	Α	Е	Fld%
2019	.253	54-51	170	24	43	7	1	2	23	58	.341	11	2	27	4	.301	3	5	14-17	100	120	9	.961
2020	.353	12-10	34	6	12	4	0	0	10	16	.471	5	0	5	0	.425	1	1	0-0	11	8	1	.950
2021	.267	6-5	15	2	4	0	0	0	0	4	.267	4	0	4	0	.421	0	1	2-2	9	13	1	.957
TOTAL	.270	66	61	204	30	55	11	1	2	33	.363	16	2	32	4	.323	4	6	14	111	128	10	.960



2021 RACERS



Season High	Career High
	Hits
	Runs
	RBI
	Home Runs
	Malle
	Stelen Pages
	Total Rases
	Total Suscession

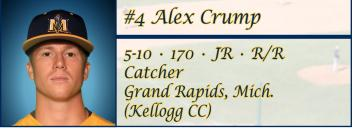
Before MSU Played for White House High School in White House, Tenn.

Personal

Year

Born Andrew Vogel on May 28, 2002 Son of Lisa Vogel Has one sister, Alivia (19) Majoring in Business and Finance

CAREER STATS H 2B 3B HR RBI TB SLG% BB HBP SO GDP OB% SF SH SB-Att. PO 2021... **TOTAL**



2, Bowling Green (3/1/20)

Born Alexander Crump on May 3, 1999 in Grand Rapids, Michigan

Son of Jackie and Darren Crump

Has a younger brother, Dylan Majoring in Criminal Justice

Played in 10 games, starting five behind the plate, while also appearing at second base Hit .286 with two doubles and nine runs scored Drove in first career run in win over St. Peter's

Scored three runs in win at Austin Peay.

The season was cut short to only 17 games because of the Covid-19 pandemic.

Before MSU

Earned All-Conference honors as a sophomore after hitting .348 with 19 extra-base hits and 52 RBI.

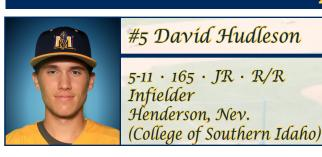
Named to the All-Regional Tournament Team

Hit .320 with five home runs and 94 runs batted in in two seasons at Kellogg CC At Northview High School, Crump was three-time all-conference, two-time all-district, and one-time all-region.

CAREER STATS																							
Year	Avg	GP-GS	AB	R	Н	2B	3B	HR	RBI	TB	SLG%	BB	HBP	SO	GDP	OB%	SF	SH	SB-Att.	PO	Α	E	Fld%
2020	.286	10-5	21	9	6	2	0	0	1	8	.381	4	2	1	0	.444	0	1	0-0	44	5	0	1.000
2021	.286	6-4	14	4	4	2	0	0	2	6	.429	2	1	1	0	.389	1	0	2-2	42	1	3	.935
TOTAL	.286	10-5	21	9	6	2	0	0	1	8	.381	4	2	1	0	.444	0	1	0-0	44	5	0	1.000



2021 RACERS



2020

Played in 11 games, making 10 starts at shortstop Hit .161 with three RBI and five runs scored. The season was cut short to only 17 games because of the Covid-19 pandemic.

Before MSU

Played two seasons at the College of Southern Idaho

Hit .294 with two home runs, nine doubles, three triples, 29 RBI and 41 runs scored as a sophomore

Hit .317 with nine double, 22 RBI and 51 runs scored as a freshman

2x 1st-team All-Conference selection

Came in third place in the JUCO World Series

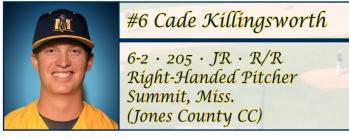
2016 Nevada State Champion at Basic High School

Season High		Career High 1, 5 times
	Hits	1, 5 times
	Runs	
	RBI	, MR vs Austin Peav (3/7/20)
	Walks	1, 4 times
	Stolen Bases	
	Total Bases	1 5 times

Personal

Born David Hudleson on March 16, 2019 in Henderson, Nevada Son of Scott and Lori Hudleson Has an older brother, Christian Majoring in Integrated Studies - Commerce and Leadership

								(CAF	RE	ER S	STA	TS										
Year	Avg	GP-GS	AB	R	Н	2B	3B	HR	RBI	ТВ	SLG%	ВВ	HBP	S0	GDP	OB%	SF	SH	SB-Att.	PO	Α	Ε	Fld%
2020	.161	11-10	31	5	5	0	0	0	3	5	.161	4	0	6	1	.257	0	1	0-0	11	13	4	.857
2021	.286	5-5	14	0	4	1	0	0	5	5	.357	3	1	2	0	.444	0	0	0-0	7	11	1	.947
TOTAL	.161	11-10	31	5	5	0	0	0	3	5	.161	4	0	6	1	.257	0	1	0-0	11	13	4	.857



Season High	Career High
IP	Start)
IP (Relief)
Stri	reouts
ER A	llowed
Runs	Allowed
	alks
Hits	Allowed

Before MSU

Played two seasons for Jones County CC in Ellisville, Miss. Head Coach at North Pike High School in Summit, Miss. was George Lott All-state nominee freshman year All-state sophomore-senior year 5A/6A all star game senior year .426 batting average senior year 5-2 record with a 2.18 and 43 Strikeouts in 35.1 innings

Personal

Born on February 11, 2000 in Covington, Louisiana Son of Danelle and Ernie Killingsworth Has three brothers, Nate Stafford (25), Matt Stafford (38), and Ricky Killingsworth (41) and one sister, Erin Galloway (39) Majoring in Integrated Studies

CAREER STATS Year ERA W-L App GS CG SHO SV IP H R ER BB K 2B 3B HR BF Bavg WP HBP BK SFA SHA 2021....



2021 RACERS



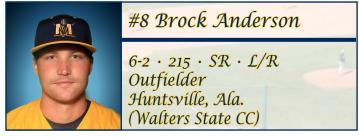
Season High **Career High** .Home Runs **Stolen Bases** .Total Bases.

Played two seasons for Wallace State Community College in Hanceville, Ala. Hit .330 as a freshman and .365 as a sophomore at Wallace State CC Played for Oxford High School in Oxford, Ala. 2017 Calhoun County Tournament MVP Three-time All-County selection

Personal

Born Brennan McCullough June 2, 1999 Son of Leigh Ann and Keith McCullough Has one sister, Emma (18) Majoring in Finance

									CAF	REI	ER S	TA	TS										
Year	Avg	GP-GS	AB	R	н	2B	3B	HR	RBI	ТВ	SLG%	ВВ	HBP	S0	GDP	OB%	SF	SH	SB-Att.	PO	Α	Ε	Fld%
2021	.286	5-5	14	3	4	0	0	0	6	4	.286	4	1	4	0	.450	1	0	1-3	3	0	0	1.000
TOTAL	.286	5-5	14	3	4	0	0	0	6	4	.286	4	1	4	0	.450	1	0	1-3	3	0	0	1.000



Played in all 17 games, starting 16 of them in the outfield Ranked third in the country with eight home runs 11th in the country with 23 RBI 16th in the country with 46 total bases

Had two home runs and nine RBI in win over Bowling Green

Went 3-for-4 with two home runs, four RBI, and four runs scored in win over St. Peter's Had multi-home run games against Austin Peay and Eastern Illinois Preseason All-OVC as voted by Coaches and SIDs

Perfect Game Preseason All-OVC

The season was cut short to only 17 games because of the Covid-19 pandemic.

Before MSU

Played two seasons at Walters State CC where he was recruited by current Racer head coach Dan Skirka

Season High Career High
9, Bowling Green (3/1/20)
Home Runs2, 2x, MR vs. Eastern Illinois (3/17/19)

Played in 51 games, starting all of them

All-OVC Second Team

Led the team in hits (59), triples (4), home runs (13), RBI (44), runs scored (47), slugging percentage (.574), and total bases (117)

Hit .319 in OVC play with nine home runs, most among OVC outfielders

Had a career-high four hits at Belmont

Drove in a career-high four runs against Eastern Illinois

Led the Racer outfield with five assists

Stole eight bases, sixth most on the team

Personal

Majoring in physics

									CA	RE	EER	ST	ATS	5									
Year	Avg	GP-GS	AB	R	Н	2B	3B	HR	RBI	ТВ	SLG%	ВВ	НВР	S0	GDP	OB%	SF	SH	SB-Att.	PO	Α	Ε	Fld%
2019	.289	51	51	204	47	59	11	4	13	44	.574	20	1	70	0	.351	3	0	8	125	5	4	.970
2020	.274	17	16	62	17	17	3	1	8	23	.742	6	2	15	1	.342	3	0	2	26	0	2	.929
2021	.214	8-8	28	7	6	1	1	2	4	15	.536	3	2	7	1	.333	0	0	2-2	12	2	0	1.000
Total	.286	68	67	266	64	76	14	5	21	67	.613	26	3	85	1	.349	6	0	10	151	5	6	.963



2021 RACERS



#10 Ryan Perkins

6-2 · 230 · SR · L/R Outfielder Saint Charles, Mo. (Francis Howell HS)

2020

Played in all 17 games, starting 17 of them

Hit .303 with 1 home run, three doubles, and 21 RBIs

Went 2-4 with a double, a triple, two RBIs and one run scored vs St. Peter's on Feb. 21 Went 2-3 with one home run, two RBI, and two runs scored vs St. Peter on Feb. 22 Had two RBIs and two runs scored at Kentucky on Mar. 4

The season was cut short to only 17 games because of the Covid-19 pandemic.

2018

Started all 55 games he played in

Hit .253 with six home runs, eight doubles, 27 RBI and 42 runs scored Had an on-base percentage of .410 $\,$

Went 3-5 with two doubles, a triple, three RBI and two runs scored in win over UT Martin

Went 2-2 with two RBI and three runs scored in win over Belmont

Went 2-2 with four runs scored and three stolen bases in win over Western Carolina

Before MSU

Was the seventh-ranked prospect in the state of Missouri according to PBR

Two-time First Team All-State and All-Metro selection at Francis Howell where he won Born November 29, 1997 two state titles

Son of Tracey and Tony P

Twice selected to the Louisville Slugger High School All-American Team, being named Getting Master's degree in Communications second team his junior season and first team following his senior year

Has three brothers, Zac, Nic and Justin

Was also an all-state football player at Francis Howell

Season High	Career High
	4, at Southern Illinois (3/22/17)
	Home Runs
	Stolen Bases 3, Western Illinois (2/25/18)
	Total Bases8, 2x, MR at Belmont (4/18/19)

2019

Played in all 54 games, making 53 starts at first base and the outfield Hit .262 with 10 home runs, 12 doubles, and 37 RBI, all second most on the team Committed just six errors in 326 chances in the field for a .982 fielding percentage Went 2-3 with a home run and four RBI in win at Austin Peay on March 27 Went 2-4 with a home run, double, and four RBI against Evansville on April 16 Hit two home runs against Belmont on April 18

Went 3-5 with a double and an RBI against UT Martin in OVC Tournament Stole eight bases in 12 attempts.

2017

Named Freshman All-American by the Collegiate Baseball News

OVC All-Freshman Team honoree

Hit .279 in 57 games

Third on the team with 12 home runs

Scored 41 runs and had 22 extra-base hits and drove in 44 RBIs

Had 16 multi-hit games and was second on the team with 11 games with multiple RBI

Personal

on Born November 29, 1997 Son of Tracey and Tony Perkins d Getting Master's degree in Communication Has three brothers, Zac, Nic and Justin

								(CAI	REE	ER S	ST.	TS										
Year	Avg	GP-GS	AB	R	Н	2B	3B	HR	RBI	TB	SLG%	ВВ	HBP	S0	GDP	OB%	SF	SH	SB-Att.	PO	Α	Ε	Fld%
2017	.279	57	49	204	41	57	10	0	12	44	.505	16	7	57	2	.348	3	6	7	116	6	3	.976
2018	.253	55	55	178	42	45	8	1	6	27	.410	36	13	56	1	.410	2	5	6	99	8	4	.964
2019	.262	54	53	206	44	54	12	1	10	37	.476	29	5	62	2	.362	3	0	8	305	15	6	.982
2020	.303	17	17	66	17	20	3	1	6	21	.652	6	1	16	0	.370	0	0	2	27	1	0	1.000
2021	.226	8-8	31	5	7	1	0	1	4	11	.355	2	0	10	0	.273	0	0	0-0	8	0	2	.800
Total	.269	183	174	654	144	176	33	3	34	129	.485	87	26	191	5	.373	8	11	23	547	30	13	.978



2020

Played in 16 games, starting 14
Led the team with a .429 batting average
Had a hit in 12 straight at-bats, two shy of NCAA record
Ended the season on a 12-game hitting streak
Went 4-for-4 with his first career home run in win at Austin Peay.
The season was cut short to only 17 games because of the Covid-19 pandemic

Season High		Career High
	Hits	4, vs Austin Peay (3/6/20)
	Runs	
	RBI	
	Home Runs	1, vs Austin Peay (3/6/20)
	Walks	2, vs Austin Peay (3/6/20)
		8, vs Austin Peay (3/6/20)

Before MSU

Played two seasons at Lincoln Trail College Hit. 355 in 33 games in 2019

Personal

Born Bryson Bloomer on March 9, 1999 in Lexington, Kentucky Son of Todd and Barb Bloomer Has on brother, Jordan, and one sister, Austen Majoring in Physics

								(CAF	REI	ER S	STA	TS										
Year	Avg	GP-GS	AB	R	Н	2B	3B	HR	RBI	TB	SLG%	BB	HBP	50	GDP	OB%	SF	SH	SB-Att.	PO	Α	Ε	Fld%
2020	.429	16-14	56	13	24	4	0	1	10	31	.554	4	1	4	0	.468	1	0	1-2	8	22	3	.909
2021	.214	6-6	28	5	6	2	0	1	7	11	.393	1	0	7	0	.241	0	0	0-0	2	5	3	.700
TOTAL	.429	16-14	56	13	24	4	0	1	10	31	.554	4	1	4	0	.468	1	0	1-2	8	22	3	.909



2021 RACERS



#12 Jordan Cozart

5-11 · 170 · SR · R/R Infielder/Pitcher Evansville, Ind. (Olney Central College)

2020

Collegiate Baseball News 3rd-Team All-American
Named Top 30 Second Baseman in the country by D1Baseball
Named Top 50 Senior Hitter in the nation by D1Baseball
Collegiate Baseball Player of the Week (w/e March 8)
OVC Player of the Week (w/e March 8)
Hit .417 with five home runs, five doubles, and 19 RBI
Led the Racers with 25 hits, 18 runs scored, and a .750 slugging percentage
Nominated for Golden Spikes Performance of the Week after going 5-for-6 with three home runs, nine RBI, and four runs scored at Austin Peay
Perfect Game Preseason All-OVC

Before MSU

Played two years at Olney Central College in Olney, Illinois GRAC First Team Region 24 All-Regional Team selection Hit .390 with 32 RBI, 33 runs scored, and five stolen bases in 2018 Team captain as a senior at Evansville Central HS 2X Academic All-City selection 2X First-Team All-Conference

Season High		Career High
	Hits	5, at Austin Peay (3/8/20)
	Runs	4, at Austin Peay (3/8/20)
	RBI	9, at Austin Peay (3/8/20)
	Home Runs	
		2, 2x, MR at Southern Illinois (2/25/20)
	Stolen Bases	
	Total Bases	14, at Austin Peay (3/8/20)

2010

Played in 39 games in the field, making 34 starts in the infield Appeared in eight games on the mound, making two starts Led the team with a .324 batting average

Third on the team with 34 RBI and fourth with six home runs Second on the team with a .561 slugging percentage

Went 4-5 with a walk and four RBI against Tennessee Tech on April 6

Went 2-4 with a home run and a season-high five RBI at Belmont on April 19

Hit a go-ahead grand slam in the eighth inning against UT Martin on May 12, the Racers' only grand slam of the season

Had the Racers' longest hitting streak of the season at 13 games

Had 14 multi-hit games, two off the team lead, despite not starting in 20 games Struck out five batters in 3.1 scoreless innings in win over Illinois State on March 1

Personal

Born Jordan Matthew Cozart on September 3, 1997 in Evansville, Indiana Son of Dennis and Caren Cozart

Has an older brother, Daniel ('11, '12) and older sister, Carrie Cousin, Dylan Meyer, played golf at Illinois and is now on the PGA Tour Majoring in Computer Science

								(CAI	REE	ER S	STA	TS										
Year	Avg	GP-GS	AB	R	Н	2B	3B	HR	RBI	TB	SLG%	BB	HBP	SO	GDP	OB%	SF	SH	SB-Att.	PO	Α	Е	Fld%
2019	.324	47	36	139	26	45	13	1	6	34	.561	8	1	39	0	.365	0	4	0	31	53	14	.857
2020	.417	16	16	60	18	25	5	0	5	19	.750	9	0	8	2	.486	1	0	0	25	32	1	.983
2021	.387	8-8	31	9	12	4	0	3	8	25	.806	2	0	4	1	.424	0	0	0-0	9	15	1	.960
Total	.352	63	52	199	44	70	18	1	11	53	.618	17	1	47	2	.404	1	4	0	56	85	15	.904
Year	ERA	W-L	Арр	GS	CG	SHO	SV	IP	Н	R	ER	ВВ	К	2B	3B	HR	BF	Bavg	WP	HBP	ВК	SFA	SHA
2019	8.79	0-3	8	2	0	0/1	0	14.1	27	15	14	9	13	5	0	2	80	.386	4	0	0	0	1
2020																							
TOTAL	8.79	0-3	8	2	0	0/1	0	14.1	27	15	14	9	13	5	0	2	80	.386	4	0	0	0	1



2016 Honorable Mention All-State

#13 Trey Woosley

6-1·230·JR·L/L Fírst Baseman Hardinsburg, Ky. (Frontier CC)

2020

In his first season with the Racers, made 12 starts at first base for the Racers. Batted .229 (11-48) with three doubles and one home run. Cracked his first homer as a Racer (March 8) at Austin Peay.

The season was cut short to only 17 games because of the Covid-19 pandemic.

Personal

Born Trey Woosley on February 19, 1998 in Hardinsburg, Kentucky Son of Willy and Carrie Woosley Has one younger sister, Taylor Majoring in Commerce and Leadership

Season High		Career High
	Hits	.2, 3x, MR vs Bowling Green (2/28/20)
	Runs	2, Saint Peter's (2/22/20)
	RBI	1, 4 times
	Home Runs	1, at Austin Peay (3/8/20)
	Walks	1, at Kentucky (3/4/20)
	Stolen Bases	, , , , , , , , , , , , , , , , , , , ,
	Total Bases	4, at Austin Peay (3/8/20)

Before MSU

Played three seasons at Frontier Community College

Hit .313 with 27 doubles, five triples, and 10 home runs in 96 games played Scored 76 runs and drove in 83 RBI

Stole 28 bases and caught just three times

Led Frontier to the first postseason appearance in program history

3x All-District and 2x All-Region selection at Breckinridge County High School 2016 3rd Region MVP

									CA	КL	ER S	7 I <i>I</i>	415										
Year	Avg	GP-GS	AB	R	Н	2B	3B	HR	RBI	TB	SLG%	BB	HBP	SO	GDP	OB%	SF	SH	SB-Att.	PO	Α	Ε	Fld%
2020	.229	14-12	48	8	11	3	0	1	6	17	.354	3	0	3	0	.275	0	0	0-0	72	7	2	.975
2021	.267	5-4	15	5	4	1	0	0	3	5	.333	1	0	1	1	.313	0	0	1-1	28	3	1	.969
TOTAL	.229	14-12	48	8	11	3	0	1	6	17	.354	3	0	3	0	.275	0	0	0-0	72	7	2	.975



2021 RACERS



#14 Malik Pogue

 $6-4 \cdot 200 \cdot SO \cdot R/R$ Right-Handed Pitcher Martín, Tenn. (Itawamba CC)

Season High	Career High
	Hits
	Runs
	RBI
	Home Runs
	Walks
	itolen Bases
	Total Bases

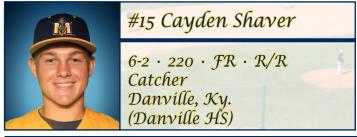
GAME-BY-GAME

Played one season for Itawamba Community College in Fulton, Miss. Played for Westview High School in Martin, Tenn. Named to the All-District team and the All-Tournament team Co-pitcher of the year, MVP of the season Also played basketball

Personal

Born Lavonte Malik Pogue on May 17, 2001 Son of Linda Pogue and Kelly Jenkins Majoring in Communication and Public Health

Year GP-GS 2B 3B HR RBI TB SLG% BB HBP SO GDP OB% SF SH SB-Att. PO 2021.... TOTAL...



Season High (Career High
Hits	
Runs	
RBI	
Home Runs	
Walks	
Stolen Bases	
Total Bases	

GAME-BY-GAME

Was a redshirt and did not appear in any games.

Before MSU

Two-Year Team Captain All-Area Co-Player of the Year as a senior Second Team All-State District All-Tournament Team Hit .350 with 10 home runs, 36 RBI, and 45 walks Danville HS Walk Leader

All-Area Pitcher of the Year as a junior after going 10-0 with 106 strikeouts

Born Cayden Riley Shaver on September 21, 2000 in DeLand, Florida Son of Jeffrey Shaver and Amanda Gatson Uncle, Frank Davis, played baseball at Mississippi State in the 80s with future Major

Leaguers Will Clark, Rafael Palmeiro, Bobby Thigpen, and Jeff Brantley

CAREER STATS

H 2B 3B HR RBI TB SLG% BB HBP SO GDP OB% SF SH SB-Att. PO Fld% Year Avg GP-GS AB R 2020...

2021...

TOTAL...



2021 RACERS



#16 Jake Lynch

6-1 · 200 · R-FR· L/L Left-Handed Pitcher Wheaton, Ill. (Wheaton North HS)

Season High	Career High
	Hits
	Runs
	RBI
-	lome Runs
	Walks
Si	tolen Bases
	otal Bases

GAME-BY-GAME

CAREER STATS

Year ERA W-L App GS CG SHO SV IP H R ER BB K 2B 3B HR BF Bavg WP HBP BK SFA SHA

2021.... TOTAL...



#17 Jacob Pennington

6-3 · 200 · R-SO L/R Infielder/RHP Murfreesboro, Tenn. (Oakland HS)

Season High		Career High
	Hits	1, vs Bowling Green (3/1/20)
	Runs	2, vs Bowling Green (3/1/20)
	RBI	1, vs Bowling Green (3/1/20)
	Home Runs	, , , , , , , , , , , , , , , , , , , ,
	Walks	1, 2x, MR vs Bowling Green (3/1/20)
	Stolen Bases	0
	Total Bases	2, vs Bowling Green (3/1/20)

GAME-BY-GAME

2020

Named a Freshman All-American by Collegiate Baseball News
Pitched in four games in relief, striking out 12 in 13.0 innings pitched
Allowed just one earned run for a 0.69 ERA
Struck out five in four innings at Western Kentucky
Struck out five in five innings at North Alabama

At the plate meanded true hits in three at hete

At the plate, recorded two hits in three at-bats

Walked three times for an .833 on-base percentage

Had a double with an RBI and two runs scored in win over Bowling Green. The season was cut short to only 17 games because of the Covid-19 pandemic.

2019Redshirted after transferring from Tennessee

Before MSU

Two-time team captain

Daily News Journal Most Valuable Player as a senior

2x 7-AAA All District Selection; 2x 7-AAA All-Region Selection

7-AAA Co-Pitcher of the Year, going 5-1 with 60 strikeouts and a 0.93 ERA as a senior 2018 DNJ All-Area Utility Player

7-AAA Senior All-Star Classic starting shortstop

Transferred from the University of Tennessee after one semester

Drove in a run and was the winning pitcher of game one of the Orange and White World Series

Personal

Born Jacob Paul Pennington in on October 8, 1999 in Dallas, Texas Son of Paul and Kim Pennington; Has a younger brother, Jeremy Majoring in Middle School Education

								C	AF	REI	ER S	TA	TS										
Year	Avg	GP-GS	AB	R	н	2B	3B	HR	RBI	ТВ	SLG%	ВВ	НВР	S0	GDP	OB%	SF	SH	SB-Att.	PO	Α	Ε	Fld%
2020	.667	9	0	3	4	2	1	0	0	1	1.000	3	0	1	0	.833	0	0	0	2	1	1	.750
2021	.333	2-1	3	2	1	0	0	0	1	1	.333	0	0	1	0	.333	0	0	0-0	7	4	0	1.000
Total	.667	9	0	3	4	2	1	0	0	1	1.000	3	0	1	0	.833	0	0	0	2	1	1	.750
Year	ERA	W-L	Арр	GS	CG	SHO	SV	ΙP	Н	R	ER	ВЕ	К	28	3 B	HR	BF	Bav	g WP	НВР	ВК	SFA	SHA
2020	0.69	1-0	4	0	0	0	0	13.0	7	4	1	6	12	3	0	0	55	.152	2 2	2	0	0	1
2021	3.12	! 1-1	2-1	0	0	0	0	8.2	4	5	3	1	5	1	0	0	30	.133	3 0	1	0	0	1
Total	0.69	1-0	4	0	0	0	0	13	7	4	1	6	12	3	0	0	55	.152	2 2	2	0	0	1



2021 RACERS



#18 Trey Hutchison

5-11 · 155 · R-FR · R/R Outfielder Morganfield, Ky. (Union County HS)

Season High		Career High
	Hits	
	Runs	1, vs Bowling Green (3/1/20) 1, vs Bowling Green (3/1/20)
	RBI	3
	Home Runs	
	Walks	
	Stolen Bases	
	Total Bases	

GAME-BY-GAME

2020

Played in three games

Had a hit in his only at-bat of the season against Bowling Green and scored a run. The season was cut short to only 17 games because of the Covid-19 pandemic.

2019

Redshirted

Personal

Born James D. Hutchinson III on November 22, 1998 in Morganfield, Kentucky Son of Jim and Amy Hutchison

Has three sisters, Kristin, Alex, and Lauren

Majoring in Engineering Physics

Graduated sixth in his class at Union County High School

Before MSU

2018 Second Team All-State selection

2018 2nd Region Player of the Year

2016-2018 2nd Region All Region Team

2016-2018 6th District All District Team

2016-17 KHSBCA All Star Selection

2017 & 2018 MVP for Union County High School

2016 & 2017 Offensive MVP for Union County High School

Holds Union County High School records for most hits in a game (5), batting average (.414), at bats (490), runs scored(152), hits (203), triples (8), hit by pitch (43) and stolen bases (102)

Also played four years of football and was honorable mention all-state at defensive back

								(CAI	RE	ER S	STA	TS										
Year	Avg	GP-GS	AB	R	Н	2B	3B	HR	RBI	TB	SLG%	BB	HBP	S0	GDP	OB%	SF	SH	SB-Att.	PO	Α	Ε	Fld%
2020																							
2021	.000	1-0	0	0	0	0	0	0	0	0	.000	0	0	0	0	.000	0	0	0-0	0	0	0	.000
TOTAL	.000	1-0	0	0	0	0	0	0	0	0	.000	0	0	0	0	.000	0	0	0-0	0	0	0	.000



#19 Jake Slunder

6-1 · 180 · R-SR · R/R Outfielder Cabot, Ark. (Cabot HS)

Season High		Career High
	Hits	4, at Western Kentucky (2/27/19)
	Runs	
	RBI	
	Home Runs	1, 2x, MR at Austin Peay (3/6/20)
		x, MR vs. Jacksonville St. (3/23/19)
	Stolen Bases	
	Total Bases 4, 3	3x, MR vs. Eastern Illinois (3/17/19)

GAME-BY-GAME

Saw action in 16 games as the regular center fielder with a .294 batting average (20-68). Only Racer to start all 54 games. Had eight extra base hits, including his first MSU home run (March 6) at home against Hit .263 and was second on the team with 55 hits and third with 42 runs scored

Drove in a career-high seven runs in the opening weekend of OVC play against at Austin Peav.

2018

Appeared in 29 games, making five starts Had nine RBI and 15 runs scored Had three RBI and two runs scored in win over Fort Wayne

Went 2-4 with a RBI in win over Belmont

Before MSU

Was a three-year letterwinner with Cabot High School and helped lead them to a state semifinal appearance in 2014

Was named Second Team All-State last season and was also an all-conference honoree while being named Most Outstanding Outfielder in the league

Led the team with nine hit-by-pitches

Stole nine bases, tied for fourth-most on the team

Had a .973 fielding percentage in 113 chances in the outfield

Went 4-4 with an RBI and a run scored against Western Kentucky on February 27

Went 3-4 with a double and four runs scored in win over Eastern Illinois on March 17

Went 3-4 with three runs scored at Belmont on April 19

2017

Redshirted

Personal

Born May 2, 1998

Son of Scott and Robin Slunder

Majoring in Fisheries/Aquatic Biology Has two brothers, Zach and Ryan

									-	CAI	RE	ER S	STA	ATS										
Γ	Year	Avg	GP-GS	AB	R	Н	2B	3B	HR	RBI	ТВ	SLG%	BB	HBP	SO	GDP	OB%	SF	SH	SB-Att.	P0	Α	Е	Fld%
	2018	.161	29	5	31	15	5	0	0	0	9	.161	5	1	13	0	.289	1	0	5	13	0	2	.867
	2019	.263	54	54	209	42	55	2	1	0	15	.282	20	9	56	2	.347	4	1	9	106	4	3	.973
	2020	.294	16	16	68	15	20	5	1	2	13	.485	1	1	12	1	.310	1	0	5	53	1	1	.982
	2021	.241	7-7	29	3	7	1	0	0	2	8	.276	3	1	10	0	.324	1	0	1-1	16	1	0	1.000
	Total	.260	99	75	308	72	80	7	2	2	37	.315	26	11	81	3	.333	6	1	19	172	5	6	.967



2021 RACERS



#20 Quinton Kujawa

6-3 · 220 · JR · R/R Outfield/First Base Acworth, Ga. (Georgia Higlands CC)

Season High		Career High
	Hits	
	Runs	
	DRI	
	Home Runs	
	Stolen Bases	
	Total Bases	

GAME-BY-GAME

Before MSU

Played two years for Lewis and Clark Community College in Godfrey, Ill. Graduated in 2019 with an Associates in Science

Earned 2018 All MWAC 2nd team, 2018 All-Region 24, 2019 All MWAC 1st, 2019 All-Region 24

Played for Mount Vernon Township High School in Mount Vernon, Ill.

2017 IBCA All-State 2017, South Seven Co-MVP 2017, South Seven Pitcher of the Year 2017, Southern Illinoisan All-South

Holds School single season ERA record 0.76 ERA

Also was a four year letterwinner in basketball

Was also a member of the National Honor Society, Skills USA, FBLA and Youth and Government

Personal

Born September 4, 1998 in St. Louis, Mo.

Son of Craig and Julie Kujawa

Majoring in Finance

Has one brother, Calan (16) and two sisters, Keatyn Kujawa Schefelker (27) and Kelby Kujawa (25)

									CA	RE	ER	STA	TS										
Year	ERA	W-L	Арр	GS	CG	SHO	SV	IP	Н	R	ER	ВВ	K	2B	3B	HR	BF	Bavg	WP	HBP	ВК	SFA	SHA
2021	54.00	0-0	1-0	0	0	0	0	0.1	4	2	2	0	1	2	0	0	5	.800	0	0	0	0	0
TOTAL	54.00	0-0	1-0	0	0	0	0	0.1	4	2	2	0	1	2	0	0	5	.800	0	0	0	0	0



GAME-BY-GAME

Before MSU

Played at Walters State CC

Personal

Has one brother, Sam, also plays on the Murray State baseball team

								C	AR	EE	RS	TΑ	TS										
Year	Avg	GP-GS	AB	R	Н	2B	3B	HR	RBI	TB	SLG%	ВВ	HBP	S0	GDP	OB%	SF	SH	SB-Att.	PO	Α	Е	Fld%
2021	.000	1-1	4	0	0	0	0	0	0	0	.000	0	0	3	0	.000	0	0	0-0	0	0	0	.00
TOTAL	.000	1-1	4	0	0	0	0	0	0	0	.000	0	0	3	0	.000	0	0	0-0	0	0	0	.00



2021 RACERS



#22 Shane Burns

5-10 · 205 · SO · L/L Left-Handed Pitcher Princton, Ky. (Caldwell County HS)

Season High Career High

GAME-BY-GAME

2020

Went 1-2 with a 2.60 ERA (10th best in the OVC) in four starts on the mound Led the Racers with 24 strikeouts in 17.1 innings pitched Opponents hit just .190 against him, fifth best in the OVC Perfect Game Preseason All-OVC.

The season was cut short to only 17 games because of the Covid-19 pandemic.

2019

Named to the All-OVC Freshman Team

Appeared in 13 games, making 12 starts on the mound, finishing the season with a 3-3 record

Struck out 60 batters in 65.2 innings pitched

Opponents hit just .224 against him, second best in the OVC

Led the team with a K/BB ratio of 2.22

Pitched a season-high 7.2 innings with seven strikeouts against SEMO, earning the win

								(CAI	REE	ER S	STA	TS									
Year	ERA	W-L	Арр	GS	CG	SH0	SV	IP	Н	R	ER	BB	К	2B	3B	HR	BF Bavg	WP	HBP	ВК	SFA	SHA
2019	3.84	3-3	13	12	0	0	0	65.2	55	35	28	27	60	9	3	7	284 .224	2	4	0	4	3
2020	2.60	1-2	4	4	0	0	0	17.1	12	8	5	13	24	3	0	0	81 .190	2	4	0	0	1
2021	6.23	0-1	2-2	0	0	0	0	8.2	12	6	6	5	4	1	1	0	31 .387	0	1	0	1	1
Total	3.58	4-5	17	16	0	0	0	83	67	43	33	40	84	12	3	7	365 .217	4	8	0	4	4



#24 Wes Schad

6-4 · 215 · R-JR · R/R Infielder Saint Charles, Mo. (Westminster Christian)

Season High Career High	,
)
)
)
)
)
)
9, at Tennessee Tech (4/16/19))

GAME-BY-GAME

2020

Saw action in 10 games with a batting average of .344 (11-32) with a pair of extra base hits.

Had a 3-4 day at the plate against Saint Peter's.

2019

Played in 48 games, making 46 starts at DH and the corner infield spots Hit .216 with five home runs and 28 runs batted in

Hit a three-run home run in first at-bat of career at Oral Roberts on Opening Day

Went 3-5 with two home runs, five RBI, and three runs scored in win at Tennessee Tech on April 6

2018 Redshirted

Before MSU

Second Team All-State selection

Led the Wildcats to a third-place finish at the state tournament

Hit .403 with 12 doubles his junior year

2016 Perfect Game Underclass All-American

Personal

Born July 16, 1999

Son of Mark and Karen

Majoring in Management/Entrepreneurship

Has two sisters, Keirsten and Emily

								(CAI	RE	ER S	ST/	TS										
Year	Avg	GP-GS	AB	R	Н	2B	3B	HR	RBI	TB	SLG%	ВВ	HBP	SO	GDF	OB%	SF	SH	SB-Att.	PO	Α	Ε	Fld%
2019	.216	48	46	162	30	35	9	0	5	28	.364	23	4	66	2	.326	1	0	1	127	20	15	.907
2020	.344	10	7	32	7	11	1	1	0	3	.438	0	0	8	0	.333	1	0	0	18	1	0	1.000
2021	.200	4-4	15	0	3	2	0	0	0	5	.333	1	0	6	0	.250	0	0	0-0	30	1	1	.969
Total	.237	58	53	194	37	46	10	1	5	31	.376	23	4	74	2	.327	2	0	1	145	21	15	.917



2021 RACERS



#25 Tanner Booth

6-0 · 205 · JR · R/R Catcher Southaven, Míss. (Northwest Míssíssíppí CC)

Season High		Career High
_	Hits	2, vs Saint Peter's (2/21/20)
	Runs	2, vs Saint Peter's (2/21/20)
	RBI	
	Home Runs	
	Walks	2, vs Saint Peter's (2/21/20)
	Stolen Bases	
	Total Bases	2, vs Saint Peter's (2/21/20)

GAME-BY-GAME

2020

Played in eight games, starting seven behind the plate Hit .240 with two RBI and five runs scored

Reached base four times with two hits and two runs scored in win over St. Peter's.

Before MSU

Two-year starter at Northwest Community College
Hit .270 with six home runs
Threw out 17 baserunners on 34 attempts
Named First-Team All-District and to The Commercial Appeal's Spring 2017
All-Metro Team
2013 Mississippi State Class 4A State Champion
Also played football in high school

Personal

Born William Tanner Booth on January 5, 1999 in Memphis, Tennessee Son of Lisa and Jerry Booth Intends on majoring in Agricultural Science

								(CA	RE	ER S	STA	ATS										
Year	Avg	GP-GS	AB	R	Н	2B	3B	HR	RBI	ТВ	SLG%	ВВ	НВР	S0	GDF	OB%	SF	SH	SB-Att.	PO	Α	Ε	Fld%
2020	.240	8	7	25	5	6	1	0	0	2	.280	4	0	10	1	.345	0	0	0	59	8	0	1.000
2021	.263	6-6	19	3	5	1	0	1	1	9	.474	3	0	5	0	.364	0	0	0-0	19	4	0	1.000
Total	.240	8	7	25	5	6	1	0	0	2	.280	4	0	10	1	.345	0	0	0	59	8	0	1.000



#26 Jake Jones

6-3 · 200 · JR · R/R Ríght-Handed Pítcher Oak Forest, Ill. (Oak Forest HS)

Season High		Career High
	IP (Start)	5.0, Austin Peay (3/11/19)
	IP (Relief)	5.0, Miami (OH) (2/25/19)
	Strikeouts	
		6, at Austin Peay (3/18/18)
		7, at Austin Peay (3/18/18)

GAME-BY-GAME

2020

Appeared in five games on the mound, all in relief Had a 7.27 ERA and struck out 12 in 8.2 innings pitched Struck out four in two scoreless innings at Austin Peay.

The season was cut short to only 17 games because of the Covid-19 pandemic

2019

Pitched in 16 games for the Racers, making seven starts, finishing with a 1-2 record and one save

Led the team with a 3.46 ERA

Struck out 27 batters in 39.0 innings pitched

Had a 3.16 ERA in 12 appearances in OVC play

Held opposing batters to a .240 average

Pitched five scoreless innings with four strikeouts in shutout win over Austin Peay on March 11

2018

Made 15 appearances on the mound, including two starts

Struck out 24 in 34.2 innings pitched

Struck out six batters in four innings in win over SIU Edwardsville Earned first-career win by allowing just one run in 4.2 innings against Fort Wayne

Before MSU

Two-time all-conference selection for Oak Forest High School Recorded an 8-0 record with an ERA of 0.81 his junior season Also played basketball in high school

Personal

Born October 1, 1998 Son of Cindy and Dan Jones

								(CAI	REE	ER S	STA	TS									
Year	ERA	W-L	Арр	GS	CG	SHO	SV	IP	Н	R	ER	BB	К	2B	3B	HR	BF Bavg	WP	HBP	ВК	SFA	SHA
2018	6.23	1-1	15	2	0	0	1	34.2	47	26	24	15	24	8	1	3	162 .343	6	5	1	2	3
2019	3.46	1-2	16	7	0	0	1	39.0	35	16	15	20	27	7	0	2	172 .240	9	4	2	1	1
2020	7.27	1-2	5	0	0	0	0	8.2	10	7	7	4	12	2	0	2	42 .294	3	1	0	2	1
2021	3.00	1-0	3-0	0	0	0	0	6.0	8	4	2	4	7	2	1	0	25 .320	1	1	0	0	1
Total	5.03	3-5	36	9	0	0	2	82.1	92	49	46	39	63	17	1	7	376 .290	18	10	3	5	5



2021 RACERS



#28 Sam Gardner

 $6-1 \cdot 205 \cdot GR \cdot R/R$ Right-Handed Pitcher Shelbyville, Tenn. (University of Alabama)

Season High		Career High
	IP (Start)	6.0, at Austin Peay (3/8/20)
	in to it it	
	Strikeouts	
	ER Allowed	
	Runs Allowed	
	Walks	2, 2x , MR at Austin Peay (3/8/20)
		x, MR vs. Jacksonville St. (3/24/19)

GAME-BY-GAME

2020

Made four starts on the mound, going 3-0 with a 1.47 ERA Struck out 18 against just four walks in 18.1 innings pitched Pitched five scoreless innings with five strikeouts against St. Peter's Pitched five scoreless innings with four strikeouts against Bowling Green Struck out a season-high nine batters while allowing one run in 6.0 innings at Austin Peay.

Personal

Born Samuel Brooks Gardner on January 4, 1997 in Murfreesboro, Tennessee Son of Rob and Michelle Gardner

Has one younger brother, Seth, also plays on Murray State's baseball team

Dad played basketball at Belmont; Grandfather played basketball at Middle Tennessee Uncle played basketball at Cleveland State

Earned his Bachelor's in Business Marketing at Alabama

Working towards his Master's in Business Administration

D C	MACTI

Played one season at the University of Alabama

Made 18 appearances in his first season with the Tide, making seven starts, and finishing 3-2 on the year

Struck out 40 across his 46.2 innings of work

Appeared out of the bullpen in seven SEC games, finishing 1-0 with 11 strikeouts against league competition

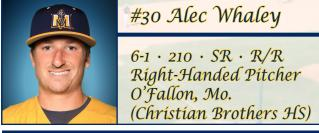
Academic All-SEC in 2018

Put together a productive two seasons at Walters State Community College in Morristown, Tenn.

Posted a 9-0 record with a 2.00 ERA while collecting 72 strikeouts in 45 innings of work as a sophomore

Earned First Team All-TCCAA honors after his second season in Morristown Middle Tennessee Class AA Player of the Year at Cascade High School

								(CAF	REI	ER S	STA	TS										
Year	ERA	W-L	Арр	GS	CG	SHO	SV	ΙP	Н	R	ER	BB	К	2B	3B	HR	BF	Bavg	WP	HBP	ВК	SFA	SHA
2020	1.47	3-0	4	4	0	0	0	18.1	16	6	3	4	18	5	0	0	77	.222	1	1	0	0	0
2021	12.00	0-1	1-1	0	0/0	0	3.0	5	4	4	3	5	1	0	0	12	.417	2	0	0	1	0	
Total	1.47	3-0	4	4	0	0	0	18.1	16	6	3	4	18	5	0	0	77	.222	1	1	0	0	0



Season High		Career High
	IP (Start)	5.2, at Alcorn State (2/20/17)
	IP (Relief)	5.0, Miami (OH) (2/25/19)
	Strikeouts	7, at Southeast Missouri (4/21/18)
	Runs Allowed	
	Walks	4. vs Belmont (4/29/18)
	Hits Allowed	,

GAME-BY-GAME

Coming back after an injury that cost him most of the 2019 season, he appeared in two Made a team-best 26 appearances out of the bullpen games with 1.2 innings of work where he struck out two batters.

Pitched in four games for the Racers before missing the rest of season to injury Struck out five batters in 6.2 innings pitched

2018

Pitched in a team-high 24 games, all in relief Struck out 33 batters in 48.2 innings pitched Led the team with two saves

Struck out seven in 5.1 scoreless innings against Southeast Missouri Pitched 4.2 innings while striking out four to earn the win at Kansas

Second on the team with a 4.73 ERA

Pitched 32.1 innings

Recorded one win and two saves on the year

Picked up the win at Alcorn State (2/20) after pitching a career-high 5.2 innings Had saves against Evansville (4/26) and Morehead State (5/14)

Before MSU

Was the 15th-ranked prospect by PBR in the state of Missouri Helped lead the Christian Brothers to a 2015 state championship Was a three-year letterwinner at Christian Brothers

Was also a member of the football team

Personal

Born March 11, 1998 Son of Todd and Patti Whaley

								(CAI	REE	ER S	STA	TS									
Year	ERA	W-L	Арр	GS	CG	SHO	SV	IP	Н	R	ER	BB	К	2B	3B	HR	BF Bavg	WP	HBP	ВК	SFA	SHA
2017	4.73	1-1	26	0	0	0	2	32.1	36	22	17	17	17	8	0	4	151 .286	3	5	0	0	3
2018	6.66	4-2	24	0	0	0	2	48.2	67	44	36	25	33	12	3	2	243 .324	4	3	1	3	5
2019	8.10	0-0	4	0	0	0	0	6.2	13	9	6	1	5	2	0	1	37 .394	3	1	0	1	1
2020	16.20	0-0	2	0	0	0	0	1.2	1	3	3	3	2	0	0	0	10 .143	0	0	0	0	0
2021	1.80	1-0	4-0	0	0	0	0	10.0	10	2	2	0	9	1	0	0	40 .250	0	1	0	0	0
Total	6.25	5-3	56	0	0	0	4	89.1	117	78	62	46	57	22	3	7	441 .314	10	9	1	4	9



2021 RACERS



#31 Jordyn Naranjo

6-2 · 210 · SO · L/L Left-Handed Pitcher Clinton, Ky. (Graves County HS)

Season High		Career High
	IP (Start)	
	IP (Relief)	1.0, vs Saint Peter's (2/21/20)
	Strikeouts	
	ER Allowed	
	Runs Allowed	
	Walks	
	Hits Allowed	

GAME-BY-GAME

2020

Pitched in one game, throwing a scoreless inning with a strikeout against St. Peter's.

Before MSU

Played at Graves County High School

28 career wins and 289 career strikeouts

4x District Champion

2x All-State Selection

3x All-Purchase/All-Region Selection

3x All-District Selection

4x Academic All-State

Also hit while in high school, accumulating 135 hits, 106 RBI, 104 runs scored, and five home runs

Played basketball as well at Graves, scoring over 1,900 points and was a multi-time All-Region/All-Region selection

Personal

Born Jordyn Naranjo on February 12, 2001 in Clinton, Kentucky Son of Marc and Tricia Naranjo Has a younger brother, Micah, and younger sister, Brooklyn

Valedictorian in high school

Majoring in Chemistry/Pre-Medical

								(CAI	REE	ER S	STA	TS										
Year	ERA	W-L	Арр	GS	CG	SHO	SV	ΙP	Н	R	ER	BB	К	2B	3B	HR	BF	Bavg	WP	HBP	BK	SFA	SHA
2020	0.00	0-0	1	0	0	0	0	1.0	0	0	0	1	1	0	0	0	4	.000	0	0	0	0	0
2021	6.23	1-0	2-1	0	0/0	0	4.1	7	3	3	3	7	0	0	2	20	.350	0	0	0	0	0	
Total	0.00	0-0	1	0	0	0	0	1	0	0	0	1	1	0	0	0	4	.000	0	0	0	0	0

#32 Adam Weihe 6-4 · 240 · FR · R/R Right-Handed Pitcher Nicholasville, Ky. (Lincoln Trail CC)

Season High		Career High
	IP (Start)	
	IP (Relief)	
	ER Allowed	
	Runs Allowed	
	Walks	
	Hits Allowed	

GAME-BY-GAME

Before MSU

Played for Atherton High School in Louisville, Ky.

Personal

Born Adam Weihe on July 22, 2002 Son of Gary Weihe

Has one sister, Allison (21)

Majoring in Electromechanical Engineering Technology

CAREER STATS																							
Year	ERA	W-L	Арр	GS	CG	SH0	SV	ΙP	Н	R	ER	BB	К	2B	3B	HR	BF	Bavg	WP	HBP	ВК	SFA	SHA
2021	36.00	0-0	1-0	0	0	0	0	1.0	3	4	4	1	1	0	0	1	6	.500	0	0	0	0	0
TOTAL	36.00	0-0	1-0	0	0	0	0	1.0	3	4	4	1	1	0	0	1	6	.500	0	0	0	0	0



2021 RACERS



#33 Parker Estes

6-1 · 205 · FR · R/R
Infielder
Elizabethtown, Ky.
(North Hardin HS)

Season High	Career High
Hi	
Ru	S
R	
Home	Runs
Wa	(5
	ases
Total I	

GAME-BY-GAME

Before MSU

Played for North Hardin High School in Elizabethtown, Ky. 2019 Perfect Game Preseason All American #32 ranked player in KY class of 2020 (#1 3B)
All district team in 2016, 2017, 2018, 2019
All region team in 2016, 2018, 2019
Junior Co-Player of the year in 2019
Academic all state in 2017, 2018, 2019
KHSBCA Preseason all state team in 2019
2019 KHSBCA all star selection 2019

#2 in the state in homeruns in 2019 with 12 HRS

High School Career Stats; .374; 159 Hits; 16 HR's; 35 2Bs; 125 RBI's; 101 Walks; 103

Runs scored

Also played basketball for three years and football for one

Named All-District in 2017 in basketball

Personal

Born on March 5, 2002 in Murray, Kentucky Son of Dana and Kevin Estes Has one sister, Baylee (21) Four-year Honor Roll student at North Hardin High School Majoring in OSHA

								(CAF	REE	ER S	TA	TS										
Year	Avg	GP-GS	AB	R	Н	2B	3B	HR	RBI	TB	SLG%	BB	HBP	SO	GDP	OB%	SF	SH	SB-Att.	PO	Α	Ε	Fld%
2021	.000	1-0	0	0	0	0	0	0	0	0	.000	1	0	0	0	1.000	0	0	1-1	1	0	0	1.000
TOTAL	.000	1-0	0	0	0	0	0	0	0	0	.000	1	0	0	0	1.000	0	0	1-1	1	0	0	1.000



Season High Career High
Stolen Bases
4, at SIU Edwardsville (5/18/19)

GAME-BY-GAME

2020

Played in three games behind the plate.

The season was cut short to only 17 games because of the Covid-19 pandemic.

2019

Played in 15 games, starting six of them. Hit .154 with three RBI.

Hit his first career home run at SIUE on May 18 .

Threw out three of five attempted base stealers.

2018

Redshirted.

Before MSU

Was a four-year letterman at Calloway County.

Batted .347 his senior season.

Two-time all-district selection.

Led the Lakers to two district titles.

Helped lead his squad to the regional tournament.

Personal

Born July 18, 1999.

Son of Tony and Lisa Brannon.

Has one brother, Caleb.

Majoring in Agribusiness.

								(CAF	REE	ER S	TA	TS										
Year	Avg	GP-GS	AB	R	Н	2B	3B	HR	RBI	ТВ	SLG%	ВВ	HBP	SO	GDP	OB%	SF	SH	SB-Att.	PO	Α	Ε	Fld%
2019	.154	15	6	13	1	2	0	0	1	3	.385	2	0	8	0	.267	0	3	0	48	3	0	1.000
2020 2021	.000	3	0	1	0	0	0	0	0	0	.000	0	0	0	0	.000	0	0	0	6	1	0	1.000
Total	.143	18	6	14	1	2	0	0	1	3	.357	2	0	8	0	.250	0	3	0	54	4	0	1.000



2021 RACERS



#37 Carter Poiry

6-3 · 210 · JR · R/R Ríght-Handed Pítcher Fishers, Ind. (Líncoln Traíl CC)

Career Hi	gh
IP (Start)	
	20)
2, vs Saint Peter's (2/22/	20)
3, 3x, MR vs. Evansville (4/16/	19)
	19)
3, 3x, MR vs Bowling Green (3/1/	20)
	19)
	Career Hig

GAME-BY-GAME

2020

Appeared in four games with four innings pitched with an ERA of 6.75. The season was cut short to only 17 games because of the Covid-19 pandemic.

Before MSU

Went 3-2 with 32 strikeouts in 31 innings pitched at Lincoln Trail College in 2019 Pitched in two games at Western Illinois in 2018

Posted a career 2.35 ERA and batted .295 in high school.

Earned Honorable Mention All-America Jr/Sr honors by Perfect Game, and was ranked

No. 44 in the 2016 class by Prep Baseball Report.

Also played football and basketball at Hamilton Southeastern High School

Personal

Born Carter Poiry on August 24, 1997 in Orlando, Florida Son of Randy and Rhonda Poiry Has two older sisters, Harper and Taylor Has a younger brother, Rutger Plans on majoring in TV Production

									CA	RE	ER	ST	ATS	5									
Year	ERA	W-L	Арр	GS	CG	SHO	SV	IP	Н	R	ER	ВВ	К	2B	3B	HR	BF	Bavg	WP	НВР	ВК	SFA	SHA
2020	6.75	0-0	4	0	0	0	0	4.0	1	3	3	3	3	0	0	0	16	.077	2	0	0	0	0
2021	10.80	0-0	2-0	0	0	0	0	1.2	4	3	2	2	2	0	0	0	10	.400	0	0	0	1	0
Total	6.75	0-0	4	0	0	0	0	4	1	3	3	3	3	0	0	0	16	.077	2	0	0	0	0



#38 Nathaniel Gorczyca

6-6 · 230 · JR · R/R Right-Handed Pitcher Omaha, Neb. (Des Moines Area CC)

Season High		Career High
	IP (Start)	
	IP (Relief)	
	Strikeouts	
	ER Allowed	
	Runs Allowed	
	Walks	
	Hits Allowed	

GAME-BY-GAME

Before MSU

Played for Omaha Roncalli Catholic High School in Omaha, Neb. 2017 American Legion Class B Nebraska State Champion

Threw a No-Hitter in second round of tournament

2018 Nebraska Class B State Champion

Played two seasons for Des Moines Area Community College in Boone, Iowa 2019 Iowa Community College Athletic Conference Regular Season Champion

2019 Spring First-team Academic All-Region

2020 Spring First-team Academic All-Region

Also played basketball and qualified for the 2018 Nebraska State Tournament

Personal

Born Nathaniel Gorczyca on March 20, 2000 Son of Jeff and Kathy Gorczyca Has one brother, Nolan (17) and one sister, Josie (13) Brother Nolan committed to play football for the University of Buffalo Member of the National Honor Society Majoring in Exercise Science

									CA	RE	ER	STA	ATS	5									
Year	ERA	W-L	Арр	GS	CG	SHO	SV	IP	Н	R	ER	ВВ	K	2B	3B	HR	BF	Bavg	WP	HBP	ВК	SFA	SHA
2021	9.00	0-0	2-0	0	0	0	0	4.0	5	5	4	2	3	3	0	0	18	.278	0	3	0	0	0
TOTAL	9.00	0-0	2-0	0	0/0	0	4.0	5	5	4	2	3	3	0	0	18	.278	0	3	0	0	0	



2021 RACERS



#40 Cade Vernon

6-3 · 200 · FR · R/R Right-Handed Pitcher Bowling Green, Ky. (South Warren HS)

Season High		Career High
_	IP (Start)	
	IP (Relief)	
	Strikeouts	
	ER Allowed	
	Runs Allowed	
	Walks	
	Hits Allowed	

GAME-BY-GAME

Before MSU

Played for South Warren High School in Bowling Green, Ky. All Academic Award all four years in high school Winner of Region 4 baseball in 2019

Personal

Born January 17, 2002 in Bowling Green, Ky. Son of Chasity and Doug Vernon Majoring in Economics Has one brother, Damen (16) Cousin, Macey Turley plays on Racers women's basketball team

								(CAI	REI	ER S	STA	TS										
Year	ERA	W-L	Арр	GS	CG	SH0	SV	IP	Н	R	ER	BB	K	2B	3B	HR	BF	Bavg	WP	HBP	ВК	SFA	SHA
2021	0.00	0-0	2-1	0	0	0	0	7.2	5	2	0	1	4	2	0	0	26	.192	0	2	1	0	0
TOTAL	0.00	0-0	2-1	0	0	0	0	7.2	5	2	0	1	4	2	0	0	26	.192	0	2	1	0	0



#41 Ryan Fender

6-3 · 200 · SO · R/R Right-Handed Pitcher Crown Point, Ind. (Crown Point HS)

Season High		Career High
	IP (Start)	
	IP (Relief)	
		4, vs Saint Peter's (2/22/20)
		,
		4, vs Saint Peter's (2/22/20)
	THE ANOTES AND	

GAME-BY-GAME

2020

Appeared in five games, making one start on the mound
Struck out nine in 7.0 innings pitched
Opposing batters hit just .200 in 25 at-bats
Stranded two runners in a scoreless inning against Kentucky.

The season was cut short to only 17 games because of the Covid-19 pandemic.

Before MSU

Played Crown Point High School under head coach Steve Strayer 2019 Indiana PBR and IHSBCA All-State Pitcher 2019 IHSBCA North/South All-Star

2019 Duneland Athletic Conference MVP and All-Conference Team

2019 All-Area 1st Team both NWI Times and Post Tribune Sports

Ranked in the top 250 overall players nationally by PBR, Top 90 RHP Nationally and 4th overall in Indiana

Went 14-4 in his career with a 1.02 ERA and 203 strikeouts, including a 0.61 ERA and 126 strikeouts as a senior

Personal

Born Ryan Matthew Fender on March 29, 2001 in Crown Point, Indiana

Son of Paula and Mike Fender

Has one older sister, Emily

2019 IHSBCA Academic All-State Recipient

4x Scholar Athlete

Majoring in Construction Management and Architecture

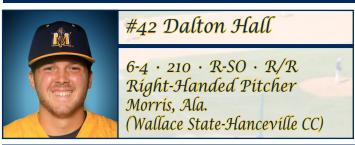
2019 Conference Champions, Sectional Champions, Ranked #1 in the State for 4 weeks by PBR, IHSBCA

2017 Conference Champions

								(CAI	REI	ER S	STA	TS										
Year	ERA	W-L	Арр	GS	CG	SHO	SV	IP	Н	R	ER	ВВ	К	2B	3B	HR	BF	Bavg	WP	НВР	ВК	SFA	SHA
2020	7.71	0-0	5	1	0	0/0	0	7.0	5	6	6	5	9	3	0	1	25	.200	2	2	0	0	0
2021	16.88	0-0	2-1	0	0	0	0	2.2	2	5	5	5	3	1	0	0	9	.222	1	1	0	0	1
TOTAL	7.71	0-0	5	1	0	0/0	0	7.0	5	6	6	5	9	3	0	1	25	.200	2	2	0	0	0



2021 RACERS



Season High	Career High
	IP (Start)
	IP (Relief)
	Strikeouts
	ER Allowed
	Runs Allowed
	Walks
	Hits Allowed

GAME-BY-GAME

CAREER STATS

Year ERA W-L App GS CG SHO SV IP H R ER BB K 2B 3B HR BF Bavg WP HBP BK SFA SHA 2021....
TOTAL...



Season High Career High
Rins
RB
Home Runs
Walks
Stolen Bases
Total Bases

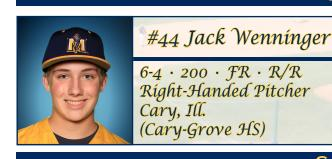
GAME-BY-GAME

CAREER STATS

Year Avg GP-GS AB R H 2B 3B HR RBI TB SLG% BB HBP SO GDP OB% SF SH SB-Att. PO A E FId% 2021....
TOTAL...



2021 RACERS



Season High	Career High
	IP (Start)
	IP (Relief)
	ER Allowed
	Runs Allowed
	Walks
	Hits Allowed

GAME-BY-GAME

Before MSU

Played for Cary-Grove High School in Cary, Ill. Fox Valley Conference All-Conference Team Illinois All-State Academic Team

Persona

Born Jonathan Andrew WenningerJr. on March 14, 2002 Son of Jon and Cathy Wenninger Majoring in Computer Science

								(CAI	REI	ER S	STA	TS										
Year	ERA	W-L	Арр	GS	CG	SHO	SV	ΙP	н	R	ER	ВВ	К	2B	3B	HR	BF	Bavg	WP	НВР	ВК	SFA	SHA
2021	0.00	1-0	1-1	0	0	0	0	5.0	2	1	0	0	7	0	0	0	17	.118	1	1	0	1	0
TOTAL	0.00	1-0	1-1	0	0	0	0	5.0	2	1	0	0	7	0	0	0	17	.118	1	1	0	1	0



Season High Career High

Runs Allowed

GAME-BY-GAME

2020

Made five relief appearances, pitching 7.2 innings Led Racer relievers with 13 strikeouts against no walks Allowed just one run for a 1.17 ERA

Struck out seven batters in three innings against St. Peter's

Earned first-career save against Austin Peay, throwing 2.1 scoreless innings with four strikeouts.

The season was cut short to only 17 games because of the Covid-19 pandemic.

2019

Appeared in 24 games on the mound, all in relief, the most on the team Finished the season with a 2-0 record while striking out 21 batters in 27.1 innings pitched

Had 15 appearances where he did not allow an earned run Struck out three batters at Evansville in 2.1 innings, earning the win Allowed just one hit in three innings pitched in series at Morehead State

2018

Pitched in 17 games for the Racers

Struck out 23 batters in 22.1 innings pitched

Struck out four batters in two hitless innings against UT Martin to earn his first career win Struck out two in win over Eastern Illinois in the OVC Tournament

Before MSU

Had a career record of 16-3 at St. Xavier

Threw a complete game, three-hit shutout in the Kentucky State Championship Game his junior season

Kentucky All-State All-Tournament Team selection

Two-time all-district and all-conference honoree

Won Most Outstanding Pitcher following his sophomore season

Personal

Born June 25, 1998

Son of Jack and Sue Holden; has one sister, KJ Majoring in Engineering Physics

CAREER STATS																						
Year	ERA	W-L	Арр	GS	CG	SH0	SV	IP	Н	R	ER	BB	K	2B	3B	HR	BF Bavg	WP	HBP	BK	SFA	SHA
2018	6.45	1-0	17	0	0	0	0	22.1	36	19	16	6	23	8	1	2	112 .364	2	4	1	2	1
2019	6.26	2-0	24	0	0	0	0	27.1	32	26	19	19	21	5	0	2	138 .286	7	5	0	1	1
2020	1.17	0-0	5	0	0	0	1	7.2	4	1	1	0	13	0	0	0	28 .143	1	0	0	0	0
2021	0.00	0-0	3-0	0	0	0	2	3.0	1	0	0	0	2	0	0	0	10 .100	0	1	0	0	0
Total	5.65	3-0	46	0	0	0	1	57.1	72	46	36	25	57	13	1	4	278 .301	10	9	1	3	2