20 OLE MISS BASEBALL 21 GAME NOTES

OleMissSports.com • OleMissStats.com • OleMissGameday.com • @OleMissBSB • @CoachMikeBianco Media Contact: Alex Sims • apsims@olemiss.edu

GAMES 30-32 ARKANSAS





#3 Ole Miss **REBELS**

(23-6, 7-2 SEC West)

Head Coach: Mike Bianco At Ole Miss: 790-446-1 (21st) Career: 890-517-1 (24th)

#1 Arkansas RAZORBACKS

(24-4, 7-2 SEC West)

Head Coach: Dave Van Horn At Arkansas: 724-393 (19th) Career: 1,309-633 (33rd)

SERIES INFO

Dates: Apr. 9-11

First Pitch: 6 p.m. | 4 p.m. | 1:30 p.m. Location: Oxford, Miss.

Venue: Oxford-University Stadium/Swayze Field Dimensions: LF-330, CF-390, RF-330 (11,477)

TV: SEC Network (Fri.) | SEC Network+ (Sat./Sun.)

Play by Play: Clay Matvick (Fri.)

Analyst: Ben McDonald (Fri.)

Play by Play: Richard Cross (Sat./Sun.)

Analyst: Matt McLaughlin (Sat./Sun.)

Radio: Ole Miss Radio Network/TuneIn App Play by Play: David Kellum Analyst: Brad Henderson

Series History: Arkansas leads 51-48

Last Meeting: June 8-10, 2019 (Fayetteville)

Results: L, 2-11 | W, 13-5 | L, 1-14

Last in Oxford: Mar. 29-31, 2018

Results: L, 4-6 | W, 5-4 | W, 11-10

LEADING OFF

- Ole Miss enters the weekend at 23-6 after sweeping two midweek games against North Alabama and Alcorn State by a combined score of 28-7. The Rebels will look to get back on track in SEC play after sustaining their first conference series defeat of the season at Florida last weekend.
- The Rebels and Razorbacks will play for the outright lead in the SEC Western Division. The two are currently tied atop the league, each at 7-2 in conference play.
- Ole Miss and Arkansas have met 99 times with the Razorbacks holding a 51-48 all-time lead. The Rebels and Hogs split eight meetings in 2019— a series win for Ole Miss in Fayetteville, a split of two games at the SEC Tournament in Hoover and an Arkansas series win at the Fayetteville Super Regional.
- Ole Miss will be without its top hitter, Tim Elko, for the foreseeable future. The day before he was awarded NCBWA Hitter of the Month for March, Elko sustained a torn ACL in Monday's win over UNA.
- Ole Miss will be without its top hitter, Tim Elko, for the foreseeable future. The day before he was awarded NCBWA Hitter of the Month for March, Elko sustained a torn ACL in Monday's win over UNA.
- After plating 28 runs in the midweek, Ole Miss is No. 7 nationally and second in the SEC in runs scored with 220 on the season. The Rebels average 7.6 runs scored per game, good for third in the conference.
- Gunnar Hoglund is No. 2 in the nation with 72 strikeouts on the season.

PROJECTED STARTING LINEUP

POSITION PLAYERS

Pos.	No.	Name	Yr.	B/T	GP-GS	Avg.	R	Н	2B	3B	HR	RBI	Of Note:
С	13	Hayden Dunhurst	So.	L/R	28-28	.299	26	26	3	1	4	20	3rd in SEC, 10th nationally with 24 walks
1B	19	Cael Baker	*Sr.	R/R	15-12	.195	8	8	2	0	1	13	Missed three weeks (fractured hamate bone)
2B	1	Peyton Chatagnier	So.	R/R	18-18	.313	15	21	6	0	1	30	Has a hit in 13 of his 18 GP this season
3B	8	Justin Bench	Jr.	R/R	29-29	.303	27	33	3	2	2	17	Leads the SEC, 9th nationally in HBP
SS	7	Jacob Gonzalez	Fr.	L/R	29-29	.310	27	35	4	1	4	22	Last 4 GP: 9-for-18, 6 R, 6 RBI, 2B, HR
LF	35	Kevin Graham	Jr.	L/R	29-29	.355	27	39	7	0	5	26	Has reached base in 22 straight games
CF	16	TJ McCants	Fr.	L/R	22-18	.339	17	21	5	1	2	12	Last 7 GP: 11-for-23, 9 R, 5 RBI, 2 2B, 3B, HR
RF	9	Hayden Leatherwood	d *Sr.	L/R	28-27	.229	13	19	5	0	1	14	Has four multi-RBI games this season
DH	33	Ben Van Cleve	*Sr.	R/R	20-17	.232	7	13	3	0	0	8	Two-RBI single Tue, vs. Alcorn State

ON THE MOUND

Pos.	No.	Name	Yr. /	\pp-GS	W-L	ERA	IP	Н	ER	BB	SO_	Avg.	Of Note:
RHP	17	Gunnar Hoglund	Jr.	7-7	3-1	2.47	43.2	31	12	11	70	.194	No. 2 in the nation in strikeouts
LHP	26	Doug Nikhazy	Jr.	5-5	2-1	2.25	24.0	11	6	12	40	.133	Last 2 GS: 11.0 IP, 3 H, 0 ER, 5 BB, 18 K
RHP	2	Derek Diamond	So.	7-7	3-3	4.89	35.0	37	19	11	37	.276	Last home SEC GS: 6.0 IP, 4 H, 0 R, 1 BB, 6 K

2021 SCHEDULE

20		ILDULL	
DAY	DATE	OPPONENT	RESULT/TIME
Sat.	Feb. 20	vs. #10 TCU#	W, 7-3
Sun.	Feb. 21	vs. #3 Texas Tech#	W, 5-4
Mon.	Feb. 22	vs. #9 Texas#	
			W, 8-1
Wed.	Feb. 24	ARKANSAS STATE	W, 12-1
Fri.	Feb. 26	UCF	L, 2-3
Sat.	Feb. 27	UCF	W, 6-5
Sat.	Feb. 27	UCF	L, 2-7
Tue.	Mar. 2	MEMPHIS	W, 16-4
Wed.	Mar. 3	JACKSON STATE	W, 12-1 (7)
Fri.	Mar. 5	BELMONT	W, 12-4
Sat.	Mar. 6	BELMONT	W, 4-3
Sun.	Mar. 7	BELMONT	W, 8-7
Tue.	Mar. 9	ALCORN STATE	W, 11-1 (8)
Fri.	Mar. 12	ULM	W, 10-1
Sat.	Mar. 13	ULM	W, 6-5
Sun.	Mar. 14	ULM	L, 3-8
Tue.	Mar. 16	at Louisiana Tech	L, 1-13
Wed.			
	Mar. 17	at Louisiana Tech	Canceled
Fri.	Mar. 19	AUBURN*	W, 1-0
Sat.	Mar. 20	AUBURN*	W, 6-5
Sun.	Mar. 21	AUBURN*	W, 19-11
Tue.	Mar. 23	CENTRAL ARKANSAS	W, 5-2
Thu.	Mar. 25	at #23 Alabama*	W, 9-6
Fri.	Mar. 26	at #23 Alabama*	W, 2-0
Sat.	Mar. 27	at #23 Alabama*	W, 11-6
Thu.	Apr. 1	at #15 Florida*	L, 1-4
Fri.	Apr. 2	at #15 Florida*	W, 8-2
Sat.	Apr. 3	at #15 Florida*	L, 5-6
	•		
Mon.	Apr. 5	NORTH ALABAMA	W, 20-6 (7)
Tue.	Apr. 6	ALCORN STATE	W, 8-1
Fri.	Apr. 9	ARKANSAS*	6 p.m.
Sat.	Apr. 10	ARKANSAS*	4 p.m.
Sun.	Apr. 11	ARKANSAS*	1:30 p.m.
Tue.	Apr. 13	AUSTIN PEAY	6:30 p.m.
Fri.	Apr. 16	at Mississippi State*	6 p.m.
Sat.	Apr. 17	at Mississippi State*	2 p.m.
Sun.	Apr. 18	at Mississippi State*	1 p.m.
Tue.	Apr. 20	LITTLE ROCK	6:30 p.m.
Thu.	Apr. 22	LSU*	7 p.m.
Fri.	Apr. 23	LSU*	6:30 p.m.
Sat.	Apr. 24	LSU*	Noon
Fri.	Apr. 30	SOUTH CAROLINA*	6:30 p.m.
Sat.	May 1	SOUTH CAROLINA*	6 p.m.
Sun.	-	SOUTH CAROLINA*	•
	May 2		Noon
Tue.	May 4	ARKANSAS STATE	6:30 p.m.
Fri.	May 7	at Texas A&M*	6:30 p.m.
Sat.	May 8	at Texas A&M*	11 a.m.
Sun.	May 9	at Texas A&M*	2 p.m.
Tue.	May 11	LITTLE ROCK	6:30 p.m.
Fri.	May 14	VANDERBILT*	6 p.m.
Sat.	May 15	VANDERBILT*	4 p.m.
Sun.	May 16	VANDERBILT*	1:30 p.m.
Tue.	May 18	UT MARTIN	6:30 p.m.
Thu.	May 20	at Georgia*	6 p.m.
Fri.		•	· ·
	May 21	at Georgia*	6 p.m.
Sat.	May 22	at Georgia*	1 p.m.
	May 25-30	SEC Tournament	TBD
	June 4-7	NCAA Regionals	TBD
	June 11-14	NCAA Super Regionals	TBD
	June 19-30	College World Series	TBD
# - State	e Farm College Ba	seball Showdown (Globe Life F	ield - Arlington, Texas)

- State Farm College Baseball Showdown (Globe Life Field - Arlington, Texas)

- Southeastern Conference game

HOME GAMES INDICATED IN BOLD AND CAPS

MEDIA INFO

CREDENTIALS

Due to social distancing guidelines, press box capacity is limited. Due to capacity restrictions, there will be no season-long credentials. Requests for credentials must be sent to Alex Sims (apsims@olemiss.edu) at least 24 hours prior to each game. Please only submit credential requests for games you are sure to attend. Priority will be given to media outlets and members who regularly cover Ole Miss basehall.

PARKING

Media parking will once again be in Lot A, adjacent to the Main Athletics Building off of Gertrude Ford Blvd. When you are approved for single-game credentials, you will also be added to the pass list for Lot A.

CREDENTIAL PICK-UP/STADIUM ENTRANCE

Credentials can be picked up on gameday at the Oxford-University Stadium will call window to the left of the main gate. Gates open one hour prior to first pitch for midweek games and two hours prior to weekend games, including Thursday games of weekend series. Outside of ADA considerations, media members are not permitted to utilize the elevator or enter the Diamond Club area. Media members can access the press box using the stairs between Section M and N.

FACE COVERINGS

Social distancing guidelines apply. Face coverings are required at all times unless actively eating or drinking.

GAME MATERIALS/MEDIA HUB

Per SEC guidelines, all materials, other than scorecards, will be distributed digitally. Scorecards will be available in the press box on gameday. All other materials (game notes, statistics, rosters, pregame lineups, postgame box scores, etc.) will not be printed and will be uploaded at OleMissSports.com/media. The login credentials for the media hub will be distributed to credentialed media only. To request login credentials, contact Alex Sims (apsims@olemiss.edu).

FTP

Ole Miss offers free FTP downloads of game highlights and interviews with coaches and players for television stations to use during regularly scheduled news/sportscasts. To access the Ole Miss FTP site, please contact Seth Austin at 662-915-2954 or saaustin@ olemiss.edu. Press conferences, media opportunities, practices and any form of competition may not be broadcast live without prior consent of the athletics department. Content attained via FTP should be credited to Ole Miss Sports Productions.

POSTGAME MEDIA

In accordance with SEC guidelines, all postgame media interviews will be conducted virtually. Links to the postgame Zoom press conference with head coach Mike Bianco and select student-athletes will be posted on the Ole Miss baseball media hub. If available, visiting team postgame media links will also be posted on the media hub.

PHOTOGRAPHY/VIDEOGRAPHY

Due to social distancing guidelines, there will be a six-foot buffer zone, starting from where the Swayze Field grass meets the warning track. There is also a six-foot buffer zone around each dugout. In accordance with these buffer zones, photographers and videographers will be permitted to shoot from the grandstands only. All photographers and videographers shall maintain a physical distance and wear a face covering at all times. To prevent congestion in the stands, distribution of photo and video credentials will be limited outside of institutional media. Pool photography will be provided for at least one game of each SEC series.

FAN INFO

GENERAL GAMEDAY INFORMATION

Full season ticket orders are being filled for all fans that renewed prior to the February 1 deadline. No new season ticket orders are being accepted at this time. Single-game tickets will not be available this weekend, but there will be opportunities over the course of the season and increasing each game.

Season ticket holders will receive an email regarding seat and parking locations. Left field will return to previous operations with fans bringing their own chairs and BBQ areas reopened.

Season ticket holders that are unable to make the Belmont or future series are reminded to transfer their tickets to a friend or utilize the Rebel Ticket Exchange Group on Facebook.

The student ticket number is doubling, and the allotment is also expected to grow over the course of the season. Tickets will continue to go on sale the Monday of each game week at 8 a.m. Portable chairs will be provided in right field, and no tents or personal chairs are allowed.

Fans are required to wear a face covering upon entry into the facility, while in transit around the stadium and may only remove them when at their seat. Other existing safety measures include hand sanitizer stations, touchless transactions, mobile tickets, grab-and-go concessions options, frequent disinfecting the facility and more. In addition, no fan should enter a venue if they display any COVID-19 symptoms.

 $Complete\ game day\ information\ will\ be\ available\ at\ www. Ole Miss Game day. com/Baseball.$

QUICK FACTS

 N	76		61	τ	7
	 113	w			

Name	University of Mississippi (Ole Miss)
Location	Oxford, Miss.
Founded	Nov. 6, 1848
Enrollment	21,676
Nickname	Rebels
Colors	Cardinal Red & Navy Blue
Conference	Southeastern (West)
Chancellor	Dr. Glenn Boyce
Vice Chancellor for Inte	ercollegiate Athletics Keith Carter
Faculty Athletics Re	epresentativeRon Rychlak

STADIUM INFO

Home Stadium	O-U Stadium/Swayze Field
Capacity	11,477
Dimensions	LF-330. CF-390. RF-330

COACHING/SUPPORT STAFF

Head Coach	Mike Bianco
Alma Mater	LSU, 1989
Record at Ole Miss	790-446-1
Year at Ole Miss	21st
Overall Record (23 Ye	ears)890-517-1
Assistant Coach	Carl Lafferty
Alma Mater	Ole Miss, 2004
Year at Ole Miss	15th
Assistant Coach	Mike Clement
Alma Mater	Morningside College, 2002
Year at Ole Miss	7th
Volunteer Assistant Coach.	Chris Cleary
Alma Mater	Menlo, 2012
Year at Ole Miss	3rd

PROGRAM HISTORY

First Year of Baseball	1893
All-Time Record (119 Seasons)2263-	1617-20 (.580)
All-Time SEC Record 857	7-961-2 (.471)
SEC Championships	25
NCAA Tournament Appearances	
NCAA Tournament Record	. 58-50 (.537)
NCAA Regional Championships	10
NCAA Super Regional Appearances	
College World Series Appearance	5

TEAM INFORMATION

2019 Overall Record	16-1 (.941)
2019 SEC Record (Finish)	0-0 (N/A)
2019 NCAA Postseason	N/A
Letterwinners Returning/Lost	28/3
Position Starters Returning/Lost	7/2
Pitchers Returning/Lost	8/1
Newcomers	13

COMMUNICATIONS

Baseball Contact	Alex Sims
Email	apsims@olemiss.edu
Phone	662-816-9610
Secondary Contact	Davis McCool
Email	.dcmccool@go.olemiss.edu

ON THE WEB

Baseball Twitter	@OleMissBSB
Baseball Instagram	@OleMissBSB
Baseball Facebook	OleMissBaseball
Athletics Website	OleMissSports.com
Gameday Fan Info	OleMissGameday.com

2021 ROSTER

NUMERICAL

NO.	NAME	POS.	B/T	HT./WT.	YREXP.	HOMETOWN/PREVIOUS SCHOOL
1	Peyton Chatagnier	IF/OF	R/R	5-10/175	So1L	Cypress, Texas/Cy-Fair
2	Derek Diamond	RHP/IF	R/R	6-2/200	So1L	Ramona, Calif./Ramona
3	Hudson Sapp	OF	L/L	5-10/190	FrHS	Dawsonville, Ga./Dawson County
4	Knox Loposer	С	R/R	5-10/195	Jr2L	Madison, Miss./Jackson Prep
6	Cade Sammons	OF	L/L	5-10/175	So1L	Jackson, Tenn./University School of Jackson
7	Jacob Gonzalez	IF	L/R	6-2/200	FrHS	Glendora, Calif./Glendora
8	Justin Bench	IF/OF	R/R	6-0/185	Jr2L	Redington Beach, Fla./ Calvary Christian
9	Hayden Leatherwood	OF	L/R	6-1/200	*Sr1L	Collierville, Tenn./Northwest Mississippi CC
10	John Rhys Plumlee	OF	R/R	6-0/200	So1L	Hattiesburg, Miss./Oak Grove
12	Greer Holston	RHP	R/R	6-4/215	Sr4L	Long Beach, Miss./IMG Academy
13	Hayden Dunhurst	С	L/R	5-11/220	So1L	Carriere, Miss./Pearl River Central
14	Trey LaFleur	IF/OF	L/L	6-3/190	So1L	Pensacola, Fla./J.M. Tate
16	TJ McCants	IF	L/R	6-3/190	FrHS	Cantonment, Fla./Pensacola Catholic
17	Gunnar Hoglund	RHP/IF	L/R	6-4/220	Jr2L	Hudson, Fla./Dayspring Academy
18	Mitch Murrell	RHP	R/R	6-4/210	So1L	Ocean Springs, Miss./Ocean Springs
19	Cael Baker	IF/C	R/R	6-0/250	*Sr1L	Gahanna, Ohio/Wabash Valley College
20	Calvin Harris	С	L/R	6-0/205	FrHS	Peosta, Iowa/Western Dubuque
21	Drew McDaniel	RHP	R/R	6-2/185	So1L	Lafayette, La./Saint Thomas More
22	Max Cioffi	RHP	R/R	6-4/220	*Sr3L	Chicago, III./Saint Patrick
23	Josh Mallitz	RHP	R/R	6-3/195	FrHS	Tampa, Fla./Tampa Jesuit
24	Jackson Kimbrell	LHP	R/L	6-1/195	So1L	Birmingham, Ala./Oak Mountain
25	Tim Elko	IF/OF	R/R	6-4/240	*Sr3L	Lutz, Fla./Hillsborough
26	Doug Nikhazy	LHP/OF	L/L	6-0/205	Jr2L	Windermere, Fla./West Orange
27	Taylor Broadway	RHP	R/R	5-11/205	Sr2L	Cypress, Texas/Tyler JC
28	Austin Miller	RHP	R/R	6-7/215	Sr3L	North Liberty, Iowa/Kirkwood CC
29	Braden Forsyth	RHP	R/R	6-3/215	Jr1L	Coldwater, Miss./Meridian CC
32	Kemp Alderman	UT/P	R/R	6-3/265	FrHS	Decatur, Miss./Newton County Academy
33	Ben Van Cleve	IF	R/R	6-3/265	*Sr1L	Indianola, Miss./Northwest Mississippi CC
34	Tyler Myers	RHP	R/R	6-1/180	Sr1L	Houston, Texas/Paris JC
35	Kevin Graham	IF/OF	L/R	6-0/195	Jr2L	O'Fallon, Mo./Westminster Christian
37	Brandon Johnson	RHP	R/R	6-0/195	JrJC	Cottondale, Ala./Columbia State CC
38	Logan Savell	RHP	R/R	6-4/185	R-So1L	Madison, Miss./Madison Central
39	Jack Dougherty	RHP	R/R	6-4/215	FrHS	Collierville, Tenn./Collierville
40	Garrett Wood	IF	S/R	5-11/175	JrJC	Claremore, Okla./Johnson County CC
43	Cole Baker	RHP	R/R	6-2/195	So1L	Hoover, Ala./Hoover
44	Luke Baker	LHP	L/L	6-5/215	FrHS	Gainesville, Fla./F.W. Buchholz
45	Jacob Payne	RHP	R/R	6-3/215	FrHS	Madison, Miss./Madison Central
47	Luke Lyon	RHP	R/R	6-2/220	FrHS	Hattiesburg, Miss./Oak Grove
48	Jerrion Ealy	OF	R/R	5-8/190	So1L	Walnut Grove, Miss./Jackson Prep
49	Cody Adcock	RHP	R/R	6-3/205	FrHS	Texarkana, Ark./Arkansas
55	Wes Burton	RHP	R/R	6-8/235	So1L	Santa Monica, Calif./Windward School
*Sr.	- Senior has an additior	nal year of o	eligibility	due to COVID	-19 pandemic	

COACHING AND SUPPORT STAFF

NAME	POSITION	AT OLE MISS	ALMA MATER (YEAR)
Mike Bianco	Head Coach	21st Season	LSU (1989)
Carl Lafferty	Assistant Coach	15th Season	Ole Miss (2004)
Mike Clement	Assistant Coach	7th Season	Morningside (2002)
Chris Cleary	Volunteer Assistant Coach	3rd Season	Menlo (2012)
Sam Slavik	Director of Operations (External Affairs)	1st Season	Cincinnati (2011)
Chris Goudoras	Director of Operations (Internal Affairs)	4th Season	Bentley (2015)
Josh Porter	Senior Athletic Trainer	9th Season	UNCG (2007)
Zach Boone	Strength and Conditioning	4th Season	West Virginia (2011)
	Carl Lafferty Mike Clement Chris Cleary Sam Slavik Chris Goudoras Josh Porter	Mike Bianco Head Coach Carl Lafferty Assistant Coach Mike Clement Assistant Coach Chris Cleary Volunteer Assistant Coach Sam Slavik Director of Operations (External Affairs) Chris Goudoras Director of Operations (Internal Affairs) Josh Porter Senior Athletic Trainer	Mike BiancoHead Coach21st SeasonCarl LaffertyAssistant Coach15th SeasonMike ClementAssistant Coach7th SeasonChris ClearyVolunteer Assistant Coach3rd SeasonSam SlavikDirector of Operations (External Affairs)1st SeasonChris GoudorasDirector of Operations (Internal Affairs)4th SeasonJosh PorterSenior Athletic Trainer9th Season

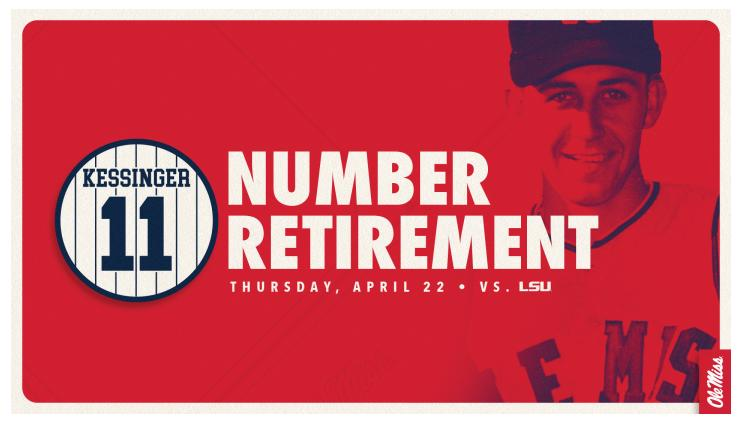
NO.	NAME	MAJOR
49	Adcock, Cody	Criminal Justice
32	Alderman, Kemp	Freshman Studies
19	Baker, Cael	Multi-Disciplinary Studies
43	Baker, Cole	General Business
44	Baker, Luke	Multi-Disciplinary Studies
8	Bench, Justin	Finance
27	Broadway, Taylor	Multi-Disciplinary Studies
55	Burton, Wes	Marketing
1	Chatagnier, Peyton	Journalism
22	Cioffi, Max	Multi-Disciplinary Studies
2	Diamond, Derek	Exercise Science
39	Dougherty, Jack	General Business
13	Dunhurst, Hayden	Sport and Recreation Admin.
48	Ealy, Jerrion	General Business
25	Elko, Tim	Exercise Science
29	Forsyth, Braden	Multi-Disciplinary Studies
7	Gonzalez, Jacob	Civil Engineering
35	Graham, Kevin	Finance
20	Harris, Calvin	General Business
17	Hoglund, Gunnar	Multi-Disciplinary Studies
12	Holston, Greer	General Business
37	Johnson, Brandon	Mechanical Engineering
24	Kimbrell, Jackson	Accountancy
14	LaFleur, Trey	General Business
9	Leatherwood, Hayden	Multi-Disciplinary Studies
4	Loposer, Knox	Sport and Recreation Admin.
47	Lyon, Luke	Civil Engineering
23	Mallitz, Josh	Freshman Studies
16	McCants, TJ	Freshman Studies
21	McDaniel, Drew	Exercise Science
28	Miller, Austin	Multi-Disciplinary Studies
18	Murrell, Mitch	General Business
34	Myers, Tyler	Exercise Science
26	Nikhazy, Doug	Political Science
45	Payne, Jacob	Sport and Recreation Admin.
10	Plumlee, John Rhys	Engineering
6	Sammons, Cade	Exercise Science
3	Sapp, Hudson	Sport and Recreation Admin.
38	Savell, Logan	Multi-Disciplinary Studies
33	Van Cleve, Ben	Sport and Recreation Admin.
40	Wood, Garrett	Multi-Disciplinary Studies

PRONUNCIATION GUIDE

Mike Bianco	Bee-AIN-co
Mike Clement	CLEM-int
Peyton Chatagnier	SHOT-ahn-yay
Max Cioffi	CHO-fee
Jerrion Ealy	JARE-ee-in
Gunnar Hoglund	HO-glund
Knox Loposer	Luh-POSS-er
Doug Nikhazy	Nick-HAY-zee
John Rhys Plumlee	John Rice
Logan Savell	Suh-VELL

ROSTER NOTES

Due to the spread of COVID-19, the 2020 baseball season was cut short. The NCAA will allow all participating student-athletes are able to retain their year of eligibility. Per SEC guidelines, the experience level of participating players has been advanced to mirror academic progress. Seniors listed with an asterisk still have one year of eligibility remaining should they choose to exercise that option.



HONORING A REBEL LEGEND

Ole Miss legend and Major League Baseball All-Star Don Kessinger will have his jersey number retired on Thursday, April 22, as the third-ranked Rebels open a three-game series against LSU at Swayze Field.

Kessinger's No. 11—the number he wore as he earned six All-Star and two Gold Glove selections as the shortstop for the Chicago Cubs—will be displayed on the outfield wall at Oxford-University Stadium. He will join Jake Gibbs as the only two Rebel baseball players to have their numbers retired.

"Few individuals have represented Ole Miss with more grace and prestige than Don Kessinger," said Vice Chancellor for Intercollegiate Athletics Keith Carter. "He competed at the highest level of the sport of baseball and set a standard for future Rebels. As a student-athlete, he was a rare two-sport All-American, and as a coach, he provided leadership and personal guidance to countless young men. We are honored to celebrate his lifetime of success, his contributions to Ole Miss and the person that he is by placing his jersey number in its rightful place alongside Jake Gibbs in Swayze Field."

"I'm excited this honor is being bestowed upon Don Kessinger," said head baseball coach Mike Bianco. "As many people know, this will only be the second number in Ole Miss baseball history to be retired. Don is arguably the greatest player who has ever put on the uniform here. He's had a sensational career, not only as a Rebel, but in his long, illustrious career in Major League Baseball as a member of the Chicago Cubs. I've always appreciated Don and what he has meant not only to Ole Miss, but to me personally. He's been a great ambassador to Ole Miss baseball and pillar in our community."

Kessinger excelled in both basketball and baseball for the Rebels from 1962-64, earning All-SEC and All-America honors in both sports. In basketball, he averaged 22.2 points per game to rank fourth in Ole Miss history as well as 11th with 1,553 career points. On the diamond, Kessinger's feats were equally impressive. His .400 career batting average still remains No. 1 in the Ole Miss record book, an effort which is also sixth on the SEC career chart. Kessinger's best year at the plate came in 1964 when he led the SEC by hitting .436, a performance

which remains as the best single-season effort in Rebel baseball history. His nine career triples and 44 career steals place him 10th on each Ole Miss all-time list.

"I am thrilled, honored, overwhelmed and humbled by this gesture," Kessinger said. "I will be forever grateful that my number will be hung next to the great Jake Gibbs in the outfield. I am also so privileged that I have had the honor of representing Ole Miss through the years in two sports. My teammates, coaches and those Ole Miss fans who have encouraged my career will never be forgotten. I have also been blessed by the amazing young men I got to coach at Ole Miss. They taught me so much. I could not be where I find myself today without the support of all. And to my family, I am thankful for your constant love, support and encouragement through my athletic career. But most of all, I am grateful to my Heavenly Father for gifting to me the skills, the health and the ultimate successes I have had. I pray that I have honored Him above all."

Following a successful collegiate career, Kessinger moved on to Major League Baseball where he put together an impressive 16-year career. He started with the Chicago Cubs in 1964 and played at Wrigley Field until 1975. During that time as the Cubs' starting shortstop, Kessinger played in six All-Star Games, earned two Gold Glove Awards and set a then-Major League record for consecutive errorless games at shortstop with 54 in 1969. In his last season in MLB, 1979, Kessinger served as a player-manager for the White Sox.

Named an SEC Legend, as well as a member of the Chicago Cubs, Ole Miss Sports, Mississippi, Arkansas, Chicago and National High School Halls of Fame, Kessinger kept close to baseball following his MLB career. In 1991, he returned to his alma mater to become head coach of the Rebels, taking over for the legendary Gibbs. Kessinger won 185 games over six seasons, and in 1995, he led Ole Miss to its first-ever 40-win season, as well as its first NCAA Regional berth since 1977.

Kessinger's sons, Keith and Kevin, both followed in his footsteps and had outstanding Rebel careers before moving on to professional baseball. The Kessinger legacy continued when Don's grandson, Grae Kessinger, became the second All-American shortstop in the family, earning first-team honors in 2019.

2020 NATIONAL COACH OF THE YEAR

Mike Bianco led Ole Miss to a 16-1 record before the arrival of COVID-19 brought a swift end to the 2020 season. The Rebels, ranked third nationally, were on a 16-game win streak and were tied for college baseball's best record. For his efforts Bianco was named National Coach of the year by Collegiate Baseball.

THE DEAN OF THE SEC

Bianco is in his 21st season as the head coach of the Ole Miss Rebels, making him the longest-tenured among SEC baseball, football and men's basketball coaches. He is the winningest active coach in the conference.

OXFORD'S WINS LEADER

Bianco became the all-time wins leader at Ole Miss on March 9, 2013, with a non-conference win over Lipscomb to surpass Rebel legend Jake Gibbs with his 486th win as the skipper in Oxford. On March 6, 2016, he won his 600th game to become just the ninth coach in SEC history to record at least 600 wins. On May 11, 2018, Bianco became



just the fifth coach in history to record 700 wins with an SEC school, as well as earning his 800th career win with a victory over

SWAYZE 500

Bianco chalked up his 500th career home victory when Ole Miss beat Belmont 4-3 on Saturday, March 6, 2021, at Swayze Field. The Rebel win came courtesy of Kevin Graham as his go-ahead home run in the eighth inning broke a 3-3 tie that stood since the third. Taylor Broadway earned the win, closing it out with two scoreless, hitless innings.

BRONZE IN BIRMINGHAM

On Friday, April 26, 2019, Ole Miss rolled to a 13-3 victory over Texas A&M, giving Bianco his 739th win as the head coach in Oxford, moving him to third all-time in SEC history ahead of South Carolina's Ray Tanner. Earlier that month, Bianco's Rebels turned in a dominant 12-4 victory over Florida (April 5), giving him his 300th career win in SEC play.

PRO PIPELINE

Bianco has coached 21 future MLB Rebels in his 20 seasons and has seen 116 of his players selected in the Major League Baseball draft. A total of 10 Rebels have been selected in the last two MLB drafts, including third-round pick Anthony Servideo (Baltimore Orioles) and fourth-round pick Tyler Keenan (Seattle Mariners) in 2020's shortened draft.

PLAYING IN JUNE

Bianco has coached Ole Miss to the postseason in 16 of his 19 full seasons. That puts Ole Miss third in the SEC in NCAA Tournament appearances during his tenure. The Rebels have hosted an NCAA Regional in three of the last four full seasons, one of just four SEC teams and 10 teams nationally to do so.

CONSISTENT WINNERS

Ole Miss is one of just five programs in the nation with 22 straight 30-win seasons, excluding last year's shortened campaign. The Rebels are one of just two SEC teams with back-to-back 40-win seasons and were well on their way to a third at 16-1 when the 2020 season was cut short.

BEATING THE BEST

Under Bianco, Ole Miss has won two SEC Tournament titles—most recently in 2018. The Rebels were just three outs away from back-to-back titles in 2019 but fell in a championship game thriller to eventual national champion Vanderbilt. Ole Miss has also won three SEC Western Division titles—most recently in 2018 and one outright SEC regular-season crown (2009).

SEC PEDIGREE

Bianco's winning ways can be traced back to his playing days. After spending two seasons at Indian River (Fla.) Community College, he played two seasons for Skip Bertman at perennial national-power LSU in 1988 and 1989. He was the starting catcher and team captain for the Tigers' 1989 team that finished third at the College World Series in Omaha, Nebraska. He homered in LSU's 6-3 win over Miami (Fla.) in the 1989 CWS to help advance the Tigers to the semifinals. Bianco was inducted into the Indian River Community College Hall of Fame in 2003. He was also named to the All-Alex Box Omaha Era Team by LSU in 2008. In 2010, Bianco was inducted into the Seminole High School Hall of Fame.

PERSONAL BACKGROUND

Bianco, 53, was born May 3, 1967, and is a native of Seminole, Florida. He is married to the former Camille Marquette, and the couple has five children: sons, Michael, Benjamin, Andrew and Samuel, and one daughter, Catherine. Ben is a senior on the baseball team at Louisville, Drew is a junior on the LSU baseball team and Sam is a freshman for the Louisiana baseball team. The athleticism doesn't stop there—Catherine was named All-State in volleyball for Oxford high this season.

RECORD BREAKDOWN

OVERALL (24TH SEASON)
AT OLE MISS (21ST SEASON)

890-517-1 (.633) 790-446-1 (.639)

YEAR-BY-YEAR RECORDS

Year	School	W-L	Conf.	NCAA
1998	McNeese State	30-26		
1999	McNeese State	31-25		
2000	McNeese State	39-20		Regional
2001	Ole Miss	39-23-1	17-13	Regional
2002	Ole Miss	37-19	14-16	
2003	Ole Miss	35-27	17-13	Regional
2004	Ole Miss	39-21	18-12	Regional
2005	Ole Miss	48-20	18-12	Super Regional
2006	Ole Miss	44-22	17-13	Super Regional
2007	Ole Miss	40-25	16-14	Super Regional
2008	Ole Miss	39-26	15-15	Regional
2009	Ole Miss	44-20	20-10	Super Regional
2010	Ole Miss	39-24	16-14	Regional
2011	Ole Miss	30-25	13-17	
2012	Ole Miss	37-26	14-16	Regional
2013	Ole Miss	38-24	15-15	Regional
2014	Ole Miss	48-21	19-11	CWS
2015	Ole Miss	30-28	15-14	Regional
2016	Ole Miss	43-19	18-12	Regional
2017	Ole Miss	32-25	14-16	
2018	Ole Miss	48-17	18-12	Regional
2019	Ole Miss	41-27	16-14	Super Regional
2020	Ole Miss	16-1	0-0	N/A
2021	Ole Miss	23-6	7-2	
Total	23 Seasons	890-517-1	317-261	

BIANCO VS. 2021 OPPONENTS

Team	.Wins	Losses	Ties	Percentage
Alabama				
Alcorn State	.3	. 0	0	1.000
Arkansas	.38	. 31	0	551
Arkansas State	.29	. 11	0	
Auburn	.37	. 27	0	578
Austin Peay	.11	. 0	0	1.000
Belmont	.5	. 0	0	1.000
Central Arkansas	.6	. 1	0	
Florida	.28	. 22	0	560
Georgia	.26	. 18	0	590
Jackson State	.7	. 0	0	1.000
Little Rock	.13	. 2	0	
Louisiana Tech	.11	. 3	0	786
LSU	.32	. 37	0	464
Memphis	.29	. 11	0	
Mississippi State	.37	. 43	0	463
North Alabama	.1	. 1	0	500
South Carolina	.18	. 24	0	429
TCU	.8	.7	0	533
Texas	.3	. 3	0	500
Texas A&M	.15	. 9	0	609
Texas Tech	.2	. 1	0	667
UCF	.5	. 4	0	556
ULM	.20	.7	0	741
UT Martin	.9	. 0	0	1.000
Vanderbilt	.27	. 23	0	540

RECORD BREAKDOWN

Category	Record (Pct)
Home	
Road.	
Neutral	
vs. SEC Teams.	
vs. SEC West	
vs. SEC East	
In SEC Games	
SEC Tournament	
NCAA Regionals	
NCAA Super Regionals	
NCAA College World Series	
Non-Conference Foes	
In February	137-33 (.806)
In March	.268-121-1 (.674)
In April	211-135 (.610)
In May	142-126 (.525)
In June	29-26 (.527)
One Run Games	172-129 (.558)
Two Run Games	
Extra-Inning Games	

TEAM NOTES

REBS VS. HOGS

Ole Miss and Arkansas have met 99 times with the Razorbacks holding a 51-48 all-time lead. The Rebels and Hogs split eight meetings in 2019— a series win for Ole Miss in Fayetteville, a split of two games at the SEC Tournament in Hoover and an Arkansas series win at the Fayetteville Super Regional. The three Super Regional games were all decided by eight or more runs—before that, seven of the previous eight meetings had been decided by two runs or fewer.

BIANCO V. VAN HORN

Mike Bianco and Dave Van Horn have faced one another as head coaches 64 times, with Bianco holding a 38-26 advantage in the all-time series. This weekend, the two will pass legendary LSU and Mississippi State coaches Skip Bertman and Ron Polk, who faced one another 66 times between 1984-2001, for the most meetings between two SEC head coaches. That includes nine contests in the SEC tournament, one non-conference meeting at the Dairy Queen Classic in Minneapolis in 2007 and a three-game series in 2019 for the Fayetteville Super Regional. The two also crossed paths five times between 1995-97 while Van Horn was the head coach at Northwestern State and Bianco an assistant at LSU. LSU won three of those five meetings.

FIRST SEC SETBACK

Ole Miss outscored Florida 14-12 over the weekend in its first ever trip to Florida Ballpark, but the Rebels left Gainesville with their first SEC series loss of the season. The Gators scored late to win a 4-1 pitchers' duel in Game 1. The following night, the Rebels answered back with six runs in the final two innings of an 8-2 victory to even the series at two. It appeared more late-game magic was on the way in Game 3 when brought the game to within one with a two-run seventh inning, but the home team held off a late rally of a 6-5 final.

HISTORIC SEC START

Ole Miss started SEC play at 6-0 for the first time since the 1964 team started 11-0 in league play en route to a College World Series appearance. Ole Miss swept both Alabama and Auburn to start SEC play, the first time since 2001 that the Rebels swept both Alabama schools in the same season. It's also the first time Ole Miss swept consecutive SEC series since going 6-0 against Alabama and Tennessee in 2013. This was Ole Miss' first SEC road sweep since taking three from No. 17 Kentucky in 2014. Mike Bianco's Rebels are the first team to start SEC play at 6-0 since South Carolina in 2016 and the only SEC West team to start 6-0 since he came to Oxford in 2001

WEST AND HIGHLY FAVORED

Ole Miss was picked to win the SEC Western Division by the conference coaches, garnering seven of the division's 14 first-place votes. This marked the first time since 2008 that the Rebels were picked to win the SEC West. Ole Miss was projected to finish sixth in the division last season. After three weeks of SEC play, the Rebels are tied for first in the division at 7-2.

ONE-RUN MAGIC

Ole Miss is 7-2 on the season in one-run games. Ole Miss has won nine straight 1-0 games. The last time Mike Bianco's squad lost a 1-0 contest was Feb. 24, 2007, against Wright State, a game that was shortened to five innings due to weather. Ole Miss also has 10 come-from-behind wins.

FIRST NO. 1 RANKING

Baseball America, D1Baseball, Perfect Game and NCBWA made Ole Miss the consensus No. 1 team in the nation after Week 1, the first No. 1 ranking in program history. The Rebels hold a high ranking of No. 3 despite its first SEC series loss last weekend.

RECORD-SETTING STREAK

Ole Miss opened the 2020 season with a defeat at home to No. 1 Louisville, led by eventual first round

SWAYZE SUPERLATIVES

Category	Overall	SEC
In February	5-2	0-0
In March	15-2	6-0
In April	3-2	1-2
In May	0-0	0-0
In June	0-0	0-0
Monday	2-0	0-0
Tuesday	4-1	0-0
Wednesday	2-0	0-0
Thursday	0-1	0-1
Friday	6-1	4-0
Saturday	6-1 3-2	2-1 1-0
Sunday	5-2	1-0
Come-from-behind wins	11	2
In red jerseys	6-1	3-0
In navy jerseys	8-1	2-1
In powder blue jerseys	4-3	2-1
In gray jerseys	0-1	0-0
In pinstripe jerseys	5-0	0-0

AWARDS TRACKER

PRESEASON ALL-AMERICAN/ALL-SEC

Gunnar Hoglund (4)
Baseball America, Collegiate Baseball, D1Baseball, NCBWA
Doug Nikhazy (2)
Collegiate Baseball, Perfect Game
Tim Elko (1)
NCBWA, All-SEC Second Team
Hayden Dunhurst
All-SEC Second Team

<u>IN-SEASON AWARDS</u>

Peyton Chatagnier (SEC Player of the Week - Week 1)
Tim Elko (SEC Player of the Week - Week 3)
Tim Elko (Collegiate Baseball National POTW - Week 3)
Tim Elko (Bragan Slugger of the Week - Week 3)
TJ McCants (SEC Freshman of the Week - Week 6)
Tim Elko (NCBWA Hitter of the Month - March)

WATCH LISTS

Taylor Broadway (Stopper of the Year) Gunnar Hoglund (Golden Spikes) Doug Nikhazy (Golden Spikes) Tim Elko (Senior CLASS Award)

REVIEW TRACKER

GRAND TOTAL

Total Reviews: 28 Call Stands: 21 Call Overturned: 7

<u>IN SEC PLAY</u>

Total Reviews: 6 Call Stands: 4 Call Overturned: 2

AT SWAYZE

Total Reviews: 27 Call Stands: 20 Call Overturned: 7

MLB Draft pick Reid Detmers. Starting the next day, Ole Miss went on the greatest tear in program history, reeling off 20 straight victories before finally snapping the spell on Feb. 26, 2021, with a 3-2 loss to UCF. The streak spanned 378 days. The Rebels finished tied for the fifth-most consecutive wins in SEC history (Record: 24 - Texas A&M, 2015) and the longest win streak in the conference since Mizzou won 20 straight in 2017.

OBABLE STARTERS

FRIDAY



RHP Gunnar Hoglund Jr. | Hudson, Fla. 3-1, 2,47 ERA, 70 K, 11 BB



LHP Patrick Wicklander Jr. | San Jose, Calif. 1-1, 2.13 ERA, 25 K, 9 BB



LHP Doug Nikhazy Jr. | Windermere, Fla. 2-1, 2.25 ERA, 40 K, 12 BB





SUNDAY

RHP Derek Diamond So. | Ramona, Calif. 3-3, 4.89 ERA, 37 K, 11 BB



LHP Lael Lockheart Gr. | Friendswood, Texas 1-1, 3.41 ERA, 34 K, 13 BB



Hoalund Notes

- Making 28th career start, 29th career appearance
- · Making fifth career series-opening start
- No. 2 in the nation in strikeouts with 70, 4th in SEC in K/9 with 14.4, 6th in SEC in K/BB ratio at 6.36.
- At home: 4 GS, 3-0, 26.1 IP, 18 H, 5 R, 4 BB, 44 K
- Ole Miss all-time when Hoglund pitches: 22-6
- Career-high 14 K's vs. ULM (3/12), most for any Ole Miss pitcher since Drew Pomeranz in 2010
- Golden Spikes Award Watch List
- Consensus 2021 Preseason All-American
- No. 8 in D1Baseball starting pitcher power rankings
- Among returning SEC pitchers, Hoglund is top five in strikeouts, K/BB ratio, K/9 IP, BB/9 IP and ERA.
- May 2020 graduate (Multi-disciplinary studies)
- 2018 MLB Draft Pick (1st Round Pittsburgh Pirates)

SATURDAY



RHP Payton Pallette So. | Benton, Ark. 1-1, 3.25 ERA, 39 K, 12 BB

Nikhazv Notes

- Making 24th career start, 30th career appearance
- Since return from injury (strained pec): 2 GS, 11.0 IP, 3 H, 1 R, 0 ER, 5 BB, 18 K in two Rebel wins
- Golden Spikes Award Watch List
- 2021 Preseason All-American (PG, CB)
- No. 17 in D1Baseball starting pitcher power rankings
- Went 5.0 IP or more in all four starts in 2020
- Started combined no-hitter vs. Xavier, nine strikeouts in 6.0 IP of work w/o allowing a hit
- Set Ole Miss freshman record with 86 strikeouts, previously held by Jeff Calhoun and Drew Pomeranz.
- Threw 89.2 innings in 2019, finishing with 9-3 record 2018 Perfect Game All-American Classic and 3.31 ERA, the best among Rebel starters.
- 2019 USA Baseball Collegiate National Team
- 2019 Freshman All-American (Perfect Game, CB News)

Diamond Notes

- Making 12th career start, 12th career appearance
- First two SEC starts: 12.0 IP, 10 H, 3 R, 4 BB, 12 K
- Last SEC home start: 6.0 IP, 4 H, 0 R, 1 BB, 6 K vs. Aub.
- Has only thrown fewer than 5.0 IP in 3 career starts
- Vs. UCF: 5.2 IP, 9 K, 0 BB, 4 R
- Set career highs in IP. strikeouts vs. Texas
- Started career with six straight starts of 5.0+ IP
- Career high six K's, zero walks vs. Xavier
- 2019 MLB Draft Pick (Round 40 Arizona)
- 2019 Omaha Challenge Individual Champion
- 2018 Under Armour All-American
- 2018 PG National Showcase Top Prospect Team
- 2019 PG All-California First Team
- No. 37 prospect in Perfect Game Top 100



RHP Austin Miller

Sr. | North Liberty, Iowa 0-0, 3.38 ERA, 10 K, 4 BB, 13.1 IP

- Seven scoreless appearances this season
- Tied for 3rd on team with 10 appearances • Has 52 career appearances with one run or fewer allowed
- Led all relievers with 19 K in 2020
- '20: Tied for team lead with seven appearances
- Most appearances (61) on Ole Miss roster
- Program-record 32 appearances in 2019; Third on team with 61 K

RHP Taylor Broadway

Sr. | Cypress, Texas 3-0, 2.16 ERA, 27 K, 3 BB, 16.2 IP, 7 SV

- 1st in SEC, 3rd nationally in saves (7)
- Ole Miss: 10-1 in 2021 when Broadway pitches
- Vs. SEC: 5 APP, 5 SV, 5.2 IP, 2 H, 0 BB, 11 K
- Nine scoreless outings in 2021
- NCBWA Stopper of the Year Watch List
- 2020: Tied for team lead in appearances (7)
- 2019: Team high K/BB ratio of 7.0



RHP Josh Mallitz

Fr. | Tampa, Fla. 3-1, 3.60 ERA, 24 K, 4 BB, 20.0 IP

- Tied for team lead with 11 appearances
- Nine appearances with 1 ER or fewer allowed
- Set career-highs w/ 4.0 IP, 6 Ks (0 R allowed) in first career start vs. Alcorn State
- Pitched one scoreless inning vs. JSU (3/4), 0.2 vs. Belmont
- Made debut Monday (2/22) vs. Texas, worked one scoreless inning
- No. 84 prospect, No. 22 RHP out of Florida



RHP Max Cioffi

*Sr. | Chicago, III. 0-0, 6.75 ERA, 4 K, 4 BB, 2.2 IP

- Probable (knee)
- Worked 1.2 IP Sunday vs. TTU, 3 K's
- · Allowed just one unearned run last season
- 12 K, 0 BB in six app. in 2020
- '20: Ended Louisville series with strike-'em-out,

throw-'em-out double play

• 11 outings with 1 R or fewer allowed in 2019



LHP Jackson Kimbrell

So. | Birmingham, Ala. 3-0, 2.35 ERA, 22 K, 9 BB, 15.1 IP

- T-2nd most on team w/ 8 relief appearances
- Earned victory Saturday vs. TCU as first in relief
- 3-0 start to career
- Closed out no-hitter against Xavier in 2020 while making collegiate debut
- Kimbrell and McDaniel are only two Rebels to take part in a no-hitter in their debut outing



RHP Drew McDaniel

So. | Lafayette, La. 4-0, 2.37 ERA, 37 K, 6 BB, 30.1 IP

- · Can work long relief outings
- 8th in SEC in K/BB Ratio (6.17)
- . Leads team with four wins: 3rd on team with 30.1 IP: T-3rd on team in strikeouts
- · Started two Saturdays in Nikhazy's absence
- Last 4 APP: 10.1 IP, 8 H, 3 R, 2 BB, 12 K
- First SEC start vs. Auburn: W, 5.2 IP, 2 R, 6 H, 0 BB, 7 Ks
- Earned first career victory vs. Ark St, set career-high w/ 8 Ks



RHP Tyler Myers

Sr. | Houston, Texas 2-0, 4.63 ERA, 13 K, 1 BB, 11.2 IP

- 13 to 1 K/BB ratio
- Made first career start vs. JSU (3/3), earned W
- Debuted 2/24 vs. Ark St for first appearance in almost two years; struck out 3 in 1 IP
- Missed 2020 season (Tommy John surgery)
- 2019: Posted team's second-best ERA in conference play (3.44) • All-Conference pitcher at Paris JC; NJCAA Texas / New Mexico All-Star; 39.2 IP in 2018 w/ 2.49 ERA



RHP Wes Burton

So. | Santa Monica, Calif. 0-0, 1.42 ERA, 12 K, 4 BB, 6.1 IP

- Lowest ERA among pitchers w/ 3+ relief
- appearances • Scoreless outing vs. Aub (3/21), 2 K's
- One of seven Rebel pitchers with a sub-2.00 FRA in 2020
- . Turned in an extended outing in a close ballgame in '20 vs. UL; was instrumental in win • 2019 California First Team All-Region as high school senior



RHP Braden Forsyth

Jr. | Coldwater, Miss. 0-0, 1 SV, 5.68 ERA, 8 K, 5 BB, 6.1 IP

- Seven relief appearances
- Earned save on Sunday vs. TTU to close out 9th
- No. 8 nationally, 1st in SEC w/ five saves in 2020
- '20: Week 3 SEC Co-Pitcher of the Week
- · Attended Meridian CC for one year
- Finished his only year in junior college with a 5-1 record, 2.58 ERA and 79 K's



PITCHING NOTES

WELCOME TO THE GUN SHOW

Gunnar Hoglund has made four consecutive starts in series openers, his first in the lead role of the Rebel rotation. Over those four starts, the junior out of Hudson, Florida, has gone 26.0 innings with five runs (four earned) allowed on 15 hits and six walks with 42 strikeouts. Hoglund is No. 2 in the nation with 70

strikeouts on the season, just one behind the national leader, Vanderbilt's Jack Leiter (71). Hoglund's 14 strikeouts against ULM were two shy of the program record and the most by a Rebel since Drew Pomeranz struck out 15 in 2010. Ole Miss is 22-6 in games where Hoglund pitches, including wins in 10 of his last 11 starts. Hoglund has struck out 10 or more in five of his seven starts this season.

GUNNA	R HOGLL	JND	
Category	NCAA Rank	SEC Rank	Total
Strikeouts	2	2	70
K/9 IP	14	4	14.43
K/BB Ratio	66	6	6.36
WHIP	77	9	0.96

STRIKES AT SWAYZE

Ole Miss is third in the SEC and No. 3 in the nation in strikeouts per nine innings, averaging 12.2 Ks per game. The Rebels have struck out at least 10 batters in 21 of 29 games this season. Ole Miss also ranks in the top 50 nationally in strikeout-to-walk ratio, WHIP, walks per nine innings, ERA, shutouts and hits per nine innings. The Rebels struck out 16 Texas Tech batters on Feb. 21, their most against a ranked team since fanning 16 against No. 23 UNCW in 2017. The Rebels struck out 42 batters over opening week-

PITCHING RANKINGS

Category	NCAA Rank	SEC Rank	<u>Total</u>
K/9 inn.	3	3	12.2
K/BB ratio	6	2	3.90
Win Pct.	9	4	.793
WHIP	17	5	1.21
BB/9 IP	21	3	3.13
ERA	25	6	3.45
H/9 IP	43	7	7.72
Shutouts	48	8	2

end in Texas. Ole Miss' 18 strikeouts against Arkansas State were its most since Game 2 against Xavier last season. The Rebels matched that season-best mark in an April 3 win at Florida.

DOUG DAY

Doug Nikhazy has come back strong after missing two starts with a strained pectoral muscle. In his two recent starts at Alabama and Florida, Nikhazy went 11.0 innings with just one unearned run allowed on three hits and five walks with 18 strikeouts. Nikhazy's 11 strikeouts at Florida were a season-high and tied his career-best in SEC play. In two previous starts before injury, Nikhazy notched a 2.39 ERA over 11.1 innings with three runs allowed on five hits with 19 strikeouts and three walks.

BROADWAY IS CLOSED

Taylor Broadway has been a dominant force at the back end of the Rebel bullpen in 2021, ranking third in the nation and first in the SEC in saves with seven. Ole Miss is 10-1 this season when Broadway pitches, including nine scoreless outings. In five SEC appearances, Broadway tallied five saves with no runs allowed on two hits and no walks, striking out 11 over 5.2 innings.

MILLER TIME

Austin Miller has continued to be one of Ole Miss' most reliable arms out of the bullpen. The senior out of North Liberty, lowa, is the career active leader in appearances with 61. Over his career, Miller has allowed one run or fewer in 52 appearances. Eight of those appearances have come this season, including seven scoreless outings.

GOLDEN ARMS

Doug Nikhazy and Gunnar Hoglund are expected to form one of college baseball's best one-two punches at the top of the rotation. Both are Preseason All-Americans and both were named to the Golden Spikes Award Watch List. They are also one of just three duos in the nation to represent the same team in the top 25 of the D1Baseball starting pitcher power rankings.

BULLPEN



RHP Mitch Murrell

Fr. | Ocean Springs, Miss. 0-0, 1.69 ERA, 6 K, 2 BB, 5.1 IP

- Tue vs. UCA: 1.1 IP. 0 H. 0 R. 0 BB. 1 K
- One of three Rebel pitchers with a sub-2.00 ERA
- 2019 Mississippi 5A/6A All-State
- Career ERA of 1.96 with 149 K's in 100 IP at Ocean Springs High School
- Threw almost 50.0 innings as a senior with 88 K's and 0.71 ERA



RHP Cody Adcock

Fr. | Texarkana, Ark. 0-0, 2.45 ERA, 10 K, 5 BB, 7.1 IP

- Six relief appearances
- Five appearances with 0 ER allowed
- Scoreless outing in 2.0 IP vs. Belmont (3/5)
 Debuted 2/24 vs. Ark St and struck out the side in only inning
- No. 11 prospect, No. 3 pitcher out of Arkansas
- Finished high school career with 8-4 record, 1.57 ERA in 34 appearances.



RHP Brandon Johnson

Jr. | Cottondale, Ala. 0-0, 3,00 ERA, 8 K, 3 BB, 6,0 IP

- · Six relief appearances, just three runs allowed
- Made debut at College Baseball Showdown; 3
- K's and 0 BB's
- Posted combined 8-0 record at CC

PITCHING COACHES







Bullpen

JECTED STARTING LIN



C Hayden Dunhurst

So. | Carriere, Miss. .299 BA, 26 R, 3 2B, 4 HR, 20 RBI

- Leads team in BB (24), OBP (.466)
- 10th nationally, 4th in SEC in walks drawn • Hitting .345 w/ RISP; .320 vs. LHP
- Hit walk-off single Sunday vs. Belmont (3/7)
- 2021 Preseason All-SEC Second Team
- 2020 Freshman All-American
- No. 8 in D1Baseball catcher power rankings
- 2019 MLB Draft Pick Round 37 (Rockies)



1B Cael Baker

Sr. | Gahanna, Ohio .195 BA, 8 R, 8 H, 2 2B, 1 HR, 11 RBI

- · Returned Tue. vs. North Alabama after missing three weeks (fractured hamate bone)
- Made debut vs. Ark St, hit 1st HR
- Tied for second on team with 4 HR in 2020
- SEC Co-Player of the Week; Golden Spikes POTW in 2020 Week 1 (.413 BA, 1.000 SLG, 2 R, 5 H, 2B, 2 HR, 5 RBI)
- 2019 NJCAA Player of the Year, JUCO Triple Crown Winner
- Hit .506 with 101 RBI, 25 HR, 80 R, .596 OBP, 1.051 SLG last season



2B Peyton Chatagnier

So. | Cypress, Texas .313 BA, 15 R, 6 2B, 1 HR, 11 RBI

- Hit game-tying HR in 9th inn. G1 vs. Alabama
- 5 hits, 2 runs, 2 RBI, 1 HR in Alabama series
- Week 1 SEC Co-Player of Week
- · Led Rebels with .455 BA, 4 2B in Texas tourney
- 2020 Freshman All-American (Collegiate Baseball)
- 2020 SEC Fab Freshman; No. 5 in 2B power rankings (D1Baseball)
- Second on team in runs scored and 2Bs in 2020
- Led all Rebel freshmen with .311 batting average in 2020



3B Justin Bench

Jr. | Redington Beach, Fla. .303 BA, 27 R, 3 2B, 2 HR, 17 RBI

- · Five multi-hit performances in last nine games
- 9th in country, 1st in SEC with 11 HBP
- · Leads team with two triples
- Starts this season: 15 in CF, 12 at 3B, two at 2B
- Tied for team lead with 11 multi-hit games
- Hit first career homer vs. Princeton in 2020
- Appeared in 14 games as a freshman, starting 3 at second base
- Missed two months with a fractured hand in 2019



SS Jacob Gonzalez

Fr. | Glendora, Calif. .310, 27 R, 4 2B, 1 3B, 4 HR, 17 RBI

- Last 6 GP: 11-for-21, 7 R, 6 RBI, 2 2B, HR
- This week: 5-for-8, 5 R, RBI, 2B
- · Led Rebels in RBI, second in BA in College Baseball Showdown
- · Led team in hitting during fall season
- · Also played quarterback at Glendora High, racking up more than 4,000 career passing yards
- Father was a pitcher and played minor league baseball (1994-96)



LF Kevin Graham

Jr. | O'Fallon, Mo. .355 BA, 27 R, 7 2B, 5 HR, 26 RBI

- · Has reached base in 22 straight games
- Sixth in SEC, 30th nationally in hits (39)
- Series vs. ULM: .727 BA, 5 R, 8 H, 2 HR
- Hitting .419 vs. LHP; .426 with two outs
- · Leads team, 13th in SEC with .355 batting average
- · Hit first two HRs of season during Belmont series
- Recorded hit or run in every game at State Farm Showdown
- 2019 Freshman All-American (Collegiate BB)



CF TJ McCants

Fr. | Cantonment, Fla. .339 BA, 17 R, 5 2B, 2 HR, 12 RBI

- 2nd on team in OBP (.447); 3rd in BA (.339)
- Week 6 SEC Freshman of the Week
- Last 7 GP: 11-for-23, 9 R, 5 RBI, 2 2B, 3B, HR
- Alabama series: .364 BA, 5 R, 4 H, 1 2B, 1 HR
- No. 30 prospect, No. 7 SS out of Florida
- Played in 2019 Perfect Game National Showcase; Underclass AA
- Is cousins with former NFL and Alabama running back Trent Richardson, as well as former New England Patriots DB Damarius Travis



RF Hayden Leatherwood

*Sr. | Collierville, Tenn. .229 BA, 13 R, 5 2B, 1 HR, 14 RBI

- 1 double, 2 RBI in Auburn series
- Drove in game-deciding run vs. Texas Tech
- Second-highest batting average among returners
- · Has started every game in right field
- · Hit go-ahead HR to beat USM in 7th inning in pinch hit role (2nd in two games)
- · Played two seasons and served as team captain at Northwest Mississippi Community College; 2018 First Team All-MACJC



DH/IF Ben Van Cleve

*Sr. | Indianola, Miss. .232 BA, 7 R, 3 2B, 0 HR, 8 RBI

- · Appeared in 20 games, 17 starts
- Three doubles on the season
- Batted .429 in ULM series w/ two starts
- Highest batting average in '20 among returners
- Triple Crown winner in 2019 (leading team in BA, HR, and RBI) at Northwest MS CC
- 2019 NJCAA Second Team All-American; First Team All-MACJC
- In 2019, hit .375 with 13 doubles, 14 HR, 47 RBI, and .719 SLG

RESERVES



OF John Rhys Plumlee So. | Hattiesburg, Miss. .261 BA, 10 R, 1 2B, 1 HR, 5 RBI

- 2nd on team with four stolen bases
- 4th on team with .438 OBP
- · Five runs scored in last four games played
- · Alabama series: 2 games, 1 GS, 2 R, 1 2B, 2 RBI
- · First career HR vs. Ark St
- No. 11 prospect, No. 4 outfielder in Mississippi
- Freshman All-American quarterback on the Ole Miss football team; Set Rebel freshman records for rushing yards and TDs; Set Ole Miss single-



DH Calvin Harris

Fr. | Peosta, Iowa .188 BA, 3 R, 2 2B, 1 HR, 9 RBI

- Hit GW HR (1st of career) Friday (3/19) vs. Aub
- Career high 3 RBI (3/20) vs. Auburn
- Missed fall season (Tommy John) but returned and hit during spring preseason; Not expected to

play defensively this season

- · No. 2 prospect and top catcher out of Iowa
- Top 100 overall prospect and No. 9 C in the nation
- 2018-19 Iowa Baseball Gatorade Player of the Year



LF Cade Sammons

So. | Jackson, Tenn. .091 BA, 3 R, 0 2B, 0 HR, 1 RBI

- Appeared in 23 games this season, used primarily as outfield defensive sub
- No. 28 prospect, No. 6 OF in Tennessee
- · Speedy and rangey outfielder; very skilled defen-

sively; Will split time starting in center field

- 2018 All-State baseball player (Tenn. Sports Writers Association)
- · Finished fourth on the team in offseason batting average with a .319 mark; Stole 17 bases through the fall and spring, leading the team



IF Garrett Wood

Jr. | Clarmore, Okla. .000 BA, 4 R, 0 2B, 0 HR, 0 RBI

- Appeared in 15 games, two starts at 2B
- Scored run in debut vs. Texas (2/22)
- · Played two seasons at Johnson County CC
- NJCAA Second Team All-Academic
- Hit .322 as a freshman with seven doubles, three triples, one HR, 44 runs scored and 26 RBI
- Hit .339 during shortened sophomore season (23 games) with five doubles, 22 runs scored, 10 RBI and no errors in 37 fielding chances.



C Knox Loposer

Jr. | Madison, Miss. .222 BA, 4 R, 1 2B, 0 HR, 4 RBI

- Six starts, 13 GP on the season • Vs. North Alabama: 3-for-5, 2 R, 3 RBI, 2B, 3B
- Appeared in 10 of 17 games last season
- One of seven returning Rebels w/ multiple HR • First hit of '20 season was HR vs. Alcorn State
- · Will share time in starting catcher role
- Appeared in 29 games, starting in 12 (10 at DH, two at catcher) in 2019: Recorded 47 at bats as a freshman



1B Trey LaFleur

So. | Pensacola, Fla.

.167 BA, 2 R, 1 2B, 2 HR, 2 RBI

- Missed three weeks (mono)
- Recorded first career hit 2/20 vs. TCU • Started at 1B all three games at College Baseball
- Showdown • First career HR vs. Texas (2/22)
- · Appeared in 11 games last season
- 2019 MLB Draft Pick Round 21 (Dodgers)
- · No. 217 overall prospect in the nation

OFFENSIVE NOTES

ELKO OUT

The NCBWA named Tim Elko the National Hitter of the Month of March on Tuesday. Unfortunately, the night before, Elko suffered a torn ACL while avoiding a diving North Alabama first baseman. Ole Miss will continue to monitor the senior captain in the coming weeks. At the time of his injury, Elko led the SEC and was sixth nationally with 36 RBI and was ranked in the top 10 in the SEC in more than half a

TIM ELKO

	•		
Category	NCAA Rank	SEC Rank	Total
RBI	6	1	36
Home Runs	14	3	9
Total Bases	24	5	70
RBI/Game	28	3	1.29
Hits	60	10	36
Runs	61	8	27
Slugging Pct.	93	6	.660

dozen offensive statistical categories. The Preseason All-American and All-SEC third baseman hit .354 with four doubles and three home runs in 2020. After a slow start, the Rebel captain exploded in Week 3 for five home runs as part of a 10-for-17 week three, earning SEC and National Player of the Week. Elko began the season at third base but moved to first base due to injuries at the position for the Rebels. Elko is a candidate for the Senior CLASS Award.

REBS ARE RUNNIN'

Ole Miss has been one of the nation's's top offenses this season, ranking 7th in the nation in runs scored going into the weekend. The Rebels rank in the top 50 nationally in runs scored, walks, hits, sacrifice flies, runs per game, home runs, on-base pct., hit by pitch, doubles and batting avg.

KG THE CATALYST

It has been an outstanding junior campaign thus far for Kevin Graham, who ranks sixth in the SEC and 30th nationally with 39 hits coming into the weekend. Graham has reached base in 22 straight games and ranks 13th in the conference and first on the team with a .355 batting average. Primarily a pull, left-handed power hitter early in his Rebel career, Graham has expanded his offensive profile, including a .419 batting average against left-handed pitching.

THE KIDS ARE ALRIGHT

True freshmen Jacob Gonzalez and TJ McCants, filling the starting shortstop and center field spots for Ole Miss, have hit their stride as the Rebels have waded deeper into SEC play. Over his last seven games, McCants is 11-for-23 with nine runs scored, five RBI, two doubles, a triple and a home run. In his last six games, Gonzalez is 11-for-21 with seven runs scored, six RBI, two doubles and a home run.

LINEUP SHIFTS

Both Cael Baker (fractured hamate bone) and Trey LaFleur (mono) returned to action this week after missing the last three weeks. Their absence moved Tim Elko across the diamond from third base to first base and Justin Bench in from center field to third base. With Elko now out due to a torn ACL, Baker and LaFleur will likely share first base duties with Bench remaining at third.

CATCHER U

After a sensational freshman season, catcher Hayden Dunhurst has shown early in 2021 that he's ready to further etch his name among the long line of phenomenal catchers in Oxford. The Preseason All-SEC catcher leads the team with a .466 on-base percentage. Dunhurst is 10th nationally and fourth in the SEC with 24 walks drawn. The left-handed-hitting former Freshman All-America selection is hitting .320 against left-handed pitchers, as well as .345 with runners in scoring position.

HITTING COACHES





MIKE CLEMENT

3rd Base Coach/Infielders

CHRIS CLEARY

1st Base Coach/Outfielders

HITTING RANKINGS NCAA Rank SEC Rank Total Category Runs 7 2 220 Walks 10 4 148 Hits 14 5 274 Sac Flies 18 6 15 21 3 Scoring 7.6 Home Runs 22 9 33 2 On-Base Pct. 30 .396 Hit by Pitch 39 2 38 Sluggin Pct. 8 41 .453 Doubles 5 44 50 Batting Avg. 5 .285 46

SIDE-BY-SIDE OLE MISS CATEGORY .285......Batting Average278 961......At Bats927 274......Hits......258 33 Home Runs 50 148......155 210......Strikeouts......251 3.45......Team ERA.....3.78 ..Walks......113Strikeouts271 .228...... Batting Average Against......214 27Errors20

REBELS IN THE RANKINGS

	Pre.	W1	W2	W3	W4	W5	W6	W7	W8	W9	W10	W11	W12	W13	W14	W15	Final
Baseball America	4	1	5	4	4	4	3	3	-	-	-	-	-	-	-	-	-
Collegiate Baseball	5	4	6	4	4	3	2	8	-	-	-	-	-	-	-	-	-
D1Baseball	6	1	4	4	4	4	3	3	-	-	-	-	-	-	-	-	-
Perfect Game	5	1	4	3	5	4	3	11	-	-	-	-	-	-	-	-	-
NCBWA	5	1	7	3	5	5	3	5	-	-	-	-	-	-	-	-	-
USA Today/Coaches	5	5	4	3	4	3	3	3	-	-	-	-	-	-	-	-	-

THE LAST TIME OLE MISS...

Shut out an Opponent	March 26, 2021 at No. 22 Alahama (W. 2.0)
Completed a three game sweep	March 26, 2021 at No. 23 Alabama (W, 2-0)March 26-27 at No. 23 Alabama (W, 9-6, 2-0, 11-6)
Swort a Parked Opponent	March 20-27 at No. 23 Alabama (W, 9-6, 2-0, 11-6)
Secred 15± Pune	
Scored 9 runs in one inning	Apr. 5, 2021 vs. North Alabama (2nd inning, 9 runs, W, 20-6)
Scored 10 runs in one inning	
Had 20+ Hits	June 2, 2019 vs. Jacksonville State (W, 19-4, 20 hits)
Hit 2+ home runs in one inning	Mar. 23, 2021 vs. Central Arkansas
Defeated a No. 1 ranked team	February 16, 2020 vs. #1 Louisville (W, 7-6)
Defeated a Top 5 ranked team	February 21, 2021 vs. #3 Texas Tech (W, 5-4)
Defeated a Top 10 ranked team	February 21, 2021 vs. #9 Texas (W, 8-1)
Won a series over a Top 5 ranked team	Feb. 14-16, 2020 vs. #1 Louisville
Won a series over Top 10 ranked team	Feb. 14-16, 2020 vs. #1 Louisville
Every starter recorded at least one hit, one f	RBI and one run
Had a walk-off victory	
Rallied from a 5-run deficit	April 6, 2019 vs. No. 16 Florida (Trailed 8-0, Won 12-10)
,	,

THE LAST TIME A REBEL...

Hit two home runs in a game	
Hit a lead-off home run to begin the game	lustin Bench Mar 7 2021 vs. Belmont
Hit a pinch-hit home run	
Reliever recorded at least 10 strikeouts in one game	
Had five hits in a game	Grae Kessinger, April 6, 2019 vs. No. 16 Florida
Had six hits in a game	Tommy Nichols, April 5, 1967 vs. Delta State
Had six RBI in a game	Thomas Dillard, June 2, 2019 vs. Jacksonville State (7)
Had eight RBI in a game	Thomas Dillard, February 23, 2019 at Tulane (8)
Had 10 RBI in a game	Charlie Conerly, April 28, 1947 vs. Millsaps
Hit back-to-back HRsTim Elko a	
Had a walk-off hit/plate appearance	
Hit a walk-off HR	
Struck out 10 hitters in a game	
Struck out 10 hitters in his debut	Will Ethridge, Feb. 21, 2017 vs. Arkansas State
Threw a perfect game	
Threw a no-hitterDoug Nikhazy, Drew McDanie	
Threw a one-hitter	
Threw a two-hitterGunnar Hoglund, Aus	tin Miller and Cole Baker, Feb. 22, 2020 vs. Xavier (W, 9-0)

INDIVIDUAL STAT RANKINGS (TOP 50)

Rebel	Category	NCAA Rank	SEC Rank	Total
	Strikeouts			
Taylor Broadway	Saves	3	1	7
Tim Elko	RBI	6	1	36
Justin Bench	Hit by Pitch	9	1	11
Hayden Dunhurst	Walks	10	3	24
Tim Elko	Home Runs	14	3	9
Gunnar Hoglund	K/9 inn	14	4	14.43
	Total Bases			
Tim Elko	RBI/Game	28	3	1.29
Kevin Graham	Hits	30	6	39
Drew McDaniel	Wins	34	6	4
Kevin Graham	Sacrifice Flies	48	8	3

ACROSS THE SEC

SEC STANDINGS

	(Eastern)														
School	SEC	Pct.	Overall	Pct.	Last 10	Strk									
Vanderbilt	8-2	.800	24-4	.857	9-1	L1									
Tennessee	7-2	.778	25-5	.833	9-1	W3									
South Carolina	6-3	.667	19-8	.704	8-2	L1									
Florida	5-4	.556	20-9	.690	6-4	W3									
Kentucky	5-4	.556	19-7	.731	6-4	W4									
Georgia	4-6	.400	19-10	.655	5-5	W1									
Missouri	3-6	.333	10-17	.370	3-7	W2									
		(Wes	tern)												
School	SEC	Pct.	Overall	Pct.	Last 10	Strk									
Ole Miss	7-2	.778	23-6	.793	8-2	W2									
Arkansas	7-2	.778	24-4	.857	9-1	W4									
Mississippi State	5-4	.556	21-7	.750	6-4	W4									
Texas A&M	3-6	.333	19-12	.613	4-6	L3									

PLAYER OF THE WEEK

.111 12-13 .480 .111 18-11 .621

.222

16-12 .571 12-13 .480

L3 L2

1-9

2-8 3-7

Week 1	Peyton Chatagnier, Ole Miss // Wes Clarke, US
Week 2	Wes Clarke, USC // Dominic Keegan, Vanderbilt
Week 3	Tim Elko, Ole Miss
Week 4	Cade Doughty, LSU
Week 5	Casey Opitz, Arkansas // Jud Fabian, Florida
Week 6	Matt Goodheart, Arkansas

Jayson Gonzalez, Vanderbilt Week 8 Week 9 Week 10

2-7 1-8

1-8

Week 11 Week 12 Week 13 Week 14

Week 11 Week 12 Week 13 Week 14

Week 13 Week 14

Week 10 Week 11 Week 12 Week 13 Week 14

Alabama

Auburn LSU

PITCHER OF THE WEEK

Week 1	Landon Sims, MSU // Caleb Bolden, Arkansas
Week 2	Trace Bright, Auburn
Week 3	Bryce Miller, Texas A&M
Week 4	Kumar Rocker, Vanderbilt
Week 5	Jack Leiter, Vanderbilt
Week 6	Jack Leiter, Vanderbilt // Sean Hunley, Tennessee
Week 7	Christian MacLeod, MSU
Week 8	
Week 9	
Week 10	

FRESHMAN OF THE WEEK

Week 1	Dylan Crews, LSU
Week 2	Will Sanders, South Carolina
Week 3	Jackson Fristoe, Mississippi State
Week 4	Corey Collins, Georgia // Jordan Thompson, LSU
Week 5	Blade Tidwell, Tennessee
Week 6	TJ McCants, Ole Miss
Week 7	Will Sanders, South Carolina // Jordan Carrion, Florida
Week 8	
Week 9	
Week 10	
Week 11	
Week 12	

NEWCOMER OF THE WEEK

Week 5 Week 6	Cole Stupp, Kentucky Colin Burgess, South Carolina
Week 7	Carter Young, Vanderbilt
Week 8	•
Week 9	



2021 OLE MISS BASEBALL Overall Statistics for Ole Miss (as of Apr 06, 2021) (All games Sorted by Batting avg)



Record: 23-6 Home: 16-3 Away: 4-3 Neutral: 3-0 SEC: 7-2

Player	avg gp-gs	ab	r I	1 2	b 3b	hr	rbi	tb	slg%	bb	hp	so	gdp	ob%	sf	sh	sb-att	ро	а	e fld%
35 Kevin Graham	.355 29-29	110	27 39)	7 (5	26	61	.555	12	2	15	1	.417	3	0	1-1	58	2	1 .984
25 Tim Elko	.340 28-28	106	27 36	5	7 (9	36	70	.660	16	4	27	2	.444	0	0	0-0	67	17	4 .955
16 TJ McCants	.339 22-18	62	17 2	L !	5 1	. 2	12	34	.548	12	1	17	1	.447	1	0	3-3	35	8	0 1.000
1 Peyton Chatagnier	.313 18-18	67	15 2	L (6 (1	11	30	.448	11	1	19	1	.413	1	1	0-1	24	33	0 1.000
7 Jacob Gonzalez	.310 29-29	113	27 3	5 4	4 1	. 4	22	53	.469	14	2	13	0	.392	1	1	1-4	25	66	8 .919
8 Justin Bench	.303 29-29	109	27 33	3 :	3 2	2	17	46	.422	11	11	10	5	.417	1	0	7-9	37	18	2 .965
13 Hayden Dunhurst	.299 28-28	87	26 26	5 .	3 1	. 4	20	43	.494	24	5	14	1	.466	2	0	3-4	263	21	1 .996
33 Ben Van Cleve	.232 20-17	56	7 13	3 :	3 (0	8	16	.286	4	3	12	1	.313	1	0	0-0	0	0	0 .000
9 Hayden Leatherwood	.229 28-27	83	13 19) !	5 (1	14	27	.325	10	0	19	2	.309	1	0	0-1	33	2	0 1.000
19 Cael Baker	.195 15-12	41	8 8	3 :	2 (1	11	13	.317	9	3	20	1	.377	0	0	0-1	64	5	2 .972
10 John Rhys Plumlee	.261 19-6	23	10	5	1 (1	5	10	.435	6	2	9	1	.438	1	0	4-4	17	0	0 1.000
4 Knox Loposer	.222 13-6	27	4 (5	1 1	. 0	4	9	.333	5	2	12	1	.371	1	0	0-0	76	4	1 .988
20 Calvin Harris	.188 18-6	32	3 (5 :	2 (1	9	11	.344	3	0	6	1	.243	2	0	1-1	0	0	0 .000
14 Trey LaFleur	.167 13-6	24	2 4	1	1 (2	2	11	.458	2	0	13	1	.231	0	0	1-2	35	1	1 .973
6 Cade Sammons	.091 23-0	11	3 :	L (0 (0	1	1	.091	3	2	3	0	.375	0	0	1-1	7	0	0 1.000
40 Garrett Wood	.000 15-2	10	4 () (0 (0	0	0	.000	6	0	1	1	.375	0	0	0-0	6	8	0 1.000
Totals	.285 29	961 2	220 27	1 5	0 6	33	198	435	.453	148	38	210	20	.396	15	2	22-32	759	200	27 .973
Opponents	.228 29	952	120 21	7 4	1 6	25	108	345	.362	88	18	343	8	.302	10	10	24-33	723	234	30 .970

LOB - Team (221), Opp (200). DPs turned - Team (10), Opp (28). CI - Team (1), K. Loposer 1.

(All games Sorted by Earned run avg)

Player	era	w-l	app gs	cg	sho	sv	ip	h	r	er	bb	so	2b	3b	hr l	b/avg	wp	hp	bk s	sfa s	sha
12 Greer Holston	0.00	0-0	2 0	0	0/0	0	3.1	1	0	0	0	4	0	1	0	.100	0	2	0	0	0
55 Wes Burton	1.42	0-0	8 0	0	0/0	0	6.1	3	1	1	4	12	0	0	0	.136	0	0	0	0	0
18 Mitch Murrell	1.69	0-0	4 0	0	0/0	0	5.1	2	1	1	2	6	0	0	0	.105	2	0	0	0	0
27 Taylor Broadway	2.16	3-0	11 0	0	0/2	7	16.2	11	5	4	3	27	2	0	0	.193	0	1	0	0	2
26 Doug Nikhazy	2.25	2-1	5 5	0	0/1	0	24.0	11	7	6	12	40	3	0	3	.133	0	1	0	0	0
24 Jackson Kimbrell	2.35	3-0	10 0	0	0/0	0	15.1	10	4	4	9	22	2	0	0	.189	6	0	0	0	0
21 Drew McDaniel	2.37	4-0	9 5	0	0/1	0	30.1	26	12	8	6	37	3	2	3	.224	1	2	1	0	1
49 Cody Adcock	2.45	0-0	6 0	0	0/0	0	7.1	10	6	2	5	10	2	0	1	.323	0	0	0	0	1
17 Gunnar Hoglund	2.47	3-1	7 7	0	0/1	0	43.2	31	13	12	11	70	5	0	6	.194	2	2	0	1	1
37 Brandon Johnson	3.00	0-0	6 0	0	0/0	0	6.0	6	3	2	3	8	2	0	0	.250	0	2	0	0	0
28 Austin Miller	3.38	0-0	10 0	0	0/0	0	13.1	10	5	5	4	10	2	0	3	.217	1	0	0	0	0
23 Josh Mallitz	3.60	3-1	11 4	0	0/0	0	20.0	22	11	8	4	24	6	0	1	.265	2	0	0	2	1
34 Tyler Myers	4.63	2-0	7 1	0	0/0	0	11.2	11	6	6	1	13	3	1	1	.244	1	0	0	1	0
2 Derek Diamond	4.89	3-3	7 7	0	0/0	0	35.0	37	21	19	11	37	6	2	4	.276	3	4	0	6	4
29 Braden Forsyth	5.68	0-0	7 0	0	0/0	1	6.1	4	4	4	5	8	0	0	1	.182	0	3	0	0	0
22 Max Cioffi	6.75	0-0	2 0	0	0/0	0	2.2	4	2	2	4	4	2	0	0	.364	0	0	0	0	0
43 Cole Baker	9.00	0-0	2 0	0	0/0	0	2.0	1	3	2	3	4	0	0	0	.143	2	0	0	0	0
44 Luke Baker	24.00	0-0	5 0	0	0/0	0	3.0	11	11	8	1	6	3	0	1	.524	1	1	0	0	0
38 Logan Savell	40.50	0-0	2 0	0	0/0	0	0.2	6	5	3	0	1	0	0	1	.750	0	0	0	0	0
Totals	3.45	23-6	29 29	0	2/2	8	253.0	217	120	97	88	343	41	6	25	.228	21	18	1	10	10
Opponents	7.32	6-23	29 29	0	0/0	3	241.0	274	220	196	148	210	50	6	33	.285	54	38	5	15	2

PB - Team (4), H. Dunhurst 3, K. Loposer 1, Opp (8). Pickoffs - Team (6), H. Dunhurst 3, G. Hoglund 1, T. Broadway 1, B. Forsyth 1, Opp (1).



2021 OLE MISS BASEBALL Game Results for Ole Miss (as of Apr 06, 2021) (All games)



Date	Opponent		Score	Inns	Overall	SEC	Pitcher of record	Attend	Time
Feb 20, 2021	vs #10 TCU	W	7-3	9	1-0-0	0-0-0	J. Kimbrell (W 1-0)	16908	3:53
Feb 21, 2021	vs #3 Texas Tech	W	5-4	9	2-0-0	0-0-0	G. Hoglund (W 1-0)	17587	3:44
Feb 22, 2021	vs #9 Texas	W	8-1	9	3-0-0	0-0-0	D. Diamond (W 1-0)	13659	3:07
Feb 24, 2021	ARKANSAS STATE	W	12-1	9	4-0-0	0-0-0	D. McDaniel (W 1-0)	2635	2:56
Feb 26, 2021	UCF	L	2-3	9	4-1-0	0-0-0	D. Nikhazy (L 0-1)	2656	2:50
Feb 27, 2021	UCF-1	W	6-5	9	5-1-0	0-0-0	J. Kimbrell (W 2-0)	2744	3:26
Feb 27, 2021	UCF-2	L	2-7	9	5-2-0	0-0-0	D. Diamond (L 1-1)	2744	3:19
Mar 02, 2021	MEMPHIS	W	16-4	9	6-2-0	0-0-0	D. McDaniel (W 2-0)	2721	3:21
Mar 03, 2021	JACKSON STATE	W	12-1	7	7-2-0	0-0-0	T. Myers (W 1-0)	3433	2:25
Mar 05, 2021	BELMONT	W	12-4	9	8-2-0	0-0-0	D. Nikhazy (W 1-1)	5769	3:45
Mar 06, 2021	BELMONT	W	4-3	9	9-2-0	0-0-0	T. Broadway (W 1-0)	5847	3:01
Mar 07, 2021	BELMONT	W	8-7	9	10-2-0	0-0-0	T. Broadway (W 2-0)	5773	3:30
Mar 09, 2021	ALCORN STATE	W	11-1	8	11-2-0	0-0-0	J. Mallitz (W 1-0)	5790	2:38
Mar 12, 2021	ULM	W	10-1	9	12-2-0	0-0-0	G. Hoglund (W 2-0)	6217	3:15
Mar 13, 2021	ULM	W	6-5	9	13-2-0	0-0-0	T. Broadway (W 3-0)	6577	3:21
Mar 14, 2021	ULM	L	3-8	9	13-3-0	0-0-0	D. Diamond (L 1-2)	6266	3:30
Mar 16, 2021	at Louisiana Tech	L	1-13	9	13-4-0	0-0-0	J. Mallitz (L 1-1)	1000	3:09
* Mar 19, 2021	AUBURN	W	1-0	9	14-4-0	1-0-0	G. Hoglund (W 3-0)	9358	2:12
* Mar 20, 2021	AUBURN	W	6-5	9	15-4-0	2-0-0	D. McDaniel (W 3-0)	10304	3:36
* Mar 21, 2021	AUBURN	W	19-11	9	16-4-0	3-0-0	D. Diamond (W 2-2)	8725	3:50
Mar 23, 2021	CENTRAL ARKANSAS	W	5-2	9	17-4-0	3-0-0	J. Mallitz (W 2-1)	6847	2:41
* Mar 26, 2021	at #23 Alabama-1	W	9-6	9	18-4-0	4-0-0	T. Myers (W 2-0)	-	2:54
* Mar 26, 2021	at #23 Alabama-2	W	2-0	9	19-4-0	5-0-0	D. Nikhazy (W 2-1)	1764	2:36
* Mar 27, 2021	at #23 Alabama	W	11-6	9	20-4-0	6-0-0	D. Diamond (W 3-2)	1764	3:28
* Apr 01, 2021	at #15 Florida	L	1-4	9	20-5-0	6-1-0	G. Hoglund (L 3-1)	2335	2:46
* Apr 02, 2021	at #15 Florida	W	8-2	9	21-5-0	7-1-0	D. McDaniel (W 4-0)	2009	3:00
* Apr 03, 2021	at #15 Florida	L	5-6	9	21-6-0	7-2-0	D. Diamond (L 3-3)	2894	3:21
Apr 05, 2021	NORTH ALABAMA	W	20-6	7	22-6-0	7-2-0	J. Mallitz (W 3-1)	6882	2:56
Apr 06, 2021	ALCORN STATE	W	8-1	9	23-6-0	7-2-0	J. Kimbrell (W 3-0)	6889	2:58

⁽⁾ extra inning game

2021 OLE MISS BASEBALL Team Game-by-Game for Ole Miss (as of Apr 06, 2021) Batting (All games)

Date	Opponent	ab	r	h	rbi	2b	3b	hr	tb	bb	ibb	sb	cs	hbp	sac	sf	gdp	k	ро	а	е	lob	avg
Feb 20	vs TCU	34	7	9	6	2	0	0	11	3	0	0	1	1	0	0	2	13	27	8	0	4	.265
Feb 21	vs Texas Tech	30	5	5	4	0	0	1	8	4	0	1	0	1	0	0	0	9	27	5	1	6	.219
Feb 22	vs Texas	32	8	9	8	4	1	1	18	4	0	2	2	3	0	2	0	9	27	6	0	6	.240
Feb 24	ARKANSAS STATE	35	12	11	10	1	0	2	18	7	0	0	0	2	0	1	2	7	27	4	0	9	.260
Feb 26	UCF	33	2	7	2	1	0	1	11	1	0	1	0	1	0	0	1	7	27	7	1	6	.250
Feb 27	UCF	36	6	10	6	3	0	2	19	3	0	1	0	1	0	0	0	9	27	11	1	8	.255
Feb 27	UCF	33	2	7	1	0	0	1	10	2	0	0	0	0	0	0	2	13	27	6	0	6	.249
Mar 02	MEMPHIS	35	16	11	15	2	1	1	18	14	0	1	0	0	0	1	1	7	27	6	3	10	.257
Mar 03	JACKSON STATE	24	12	7	11	1	0	1	11	10	0	1	0	2	0	1	0	4	21	6	1	7	.260
Mar 05	BELMONT	35	12	11	11	2	0	1	16	10	0	0	0	2	0	2	0	7	27	3	2	13	.266
Mar 06	BELMONT	33	4	9	4	1	0	1	13	2	0	1	1	1	0	0	0	3	27	7	1	8	.267
Mar 07	BELMONT	30	8	7	8	1	0	4	20	6	1	0	0	2	0	1	0	3	27	12	0	6	.264
Mar 09	ALCORN STATE	27	11	8	9	1	0	0	9	10	0	2	1	4	1	2	0	6	24	6	1	10	.266
Mar 12	ULM	36	10	16	10	3	0	3	28	4	0	1	0	1	0	0	2	10	27	7	1	7	.280
Mar 13	ULM	37	6	11	6	2	0	1	16	3	0	1	0	1	0	0	0	9	27	10	3	10	.282
Mar 14	ULM	34	3	10	3	1	0	2	17	3	0	0	2	1	0	0	1	4	27	11	2	8	.282
Mar 16	at Louisiana Tech	33	1	6	1	2	0	0	8	3	0	0	0	1	0	0	0	6	24	8	3	9	.276
*Mar 19	AUBURN	28	1	5	1	1	0	1	9	1	0	0	0	0	0	0	1	4	27	4	0	4	.272
*Mar 20	AUBURN	33	6	10	5	3	0	0	13	8	1	1	0	1	0	1	0	10	27	4	0	13	.273
*Mar 21	AUBURN	39	19	16	18	4	0	1	23	11	0	0	0	1	0	0	1	6	27	6	1	8	.282
Mar 23	CENTRAL ARKANSAS	31	5	8	5	0	0	3	17	2	0	0	0	0	0	0	1	10	27	7	2	4	.281
*Mar 26	at Alabama	38	9	12	9	2	0	2	20	6	0	0	0	2	0	0	0	5	27	4	0	10	.282
*Mar 26	at Alabama	31	2	6	2	1	0	1	10	2	0	1	0	0	1	0	2	8	27	7	0	5	.279
*Mar 27	at Alabama	36	11	13	10	4	0	1	20	6	0	0	0	5	0	1	1	7	27	6	0	10	.282
*Apr 01	at Florida	29	1	4	1	0	0	0	4	2	0	1	0	0	0	1	0	10	24	14	2	4	.277
*Apr 02	at Florida	36	8	11	8	3	0	1	17	3	0	3	1	0	0	0	1	11	27	6	1	4	.279
*Apr 03	at Florida	37	5	11	4	0	1	0	13	2	0	0	1	3	0	0	0	3	24	8	0	10	.279
Apr 05	NORTH ALABAMA	34	20	15	14	4	3	1	28	8	0	1	0	1	0	1	0	6	21	5	1	6	.285
Apr 06	ALCORN STATE	32	8	9	6	1	0	0	10	8	0	3	1	1	0	1	2	4	27	6	0	10	.285
Totals		961	220	274	198	50	6	33	435	148	2	22	10	38	2	15	20	210	759	200	27	221	.285

2021 OLE MISS BASEBALL Team Game-by-Game for Ole Miss (as of Apr 06, 2021) Pitching (All games)

Date	Opponent	ip	h	r	er	bb	so	2b	3b	hr	wp	bk	hbp	dp	ibb	score	w-l	sv	era
Feb 20	vs TCU	9.0	8	3	3	6	13	2	0	0	1	0	0	0	0	7-3	1-0	1	3.00
Feb 21	vs Texas Tech	9.0	6	4	4	8	16	2	0	2	0	0	0	0	0	5-4	2-0	2	3.50
Feb 22	vs Texas	9.0	5	1	1	1	13	2	0	1	0	0	1	0	0	8-1	3-0	2	2.67
Feb 24	ARKANSAS STATE	9.0	3	1	1	2	18	2	0	1	0	0	0	1	0	12-1	4-0	2	2.25
Feb 26	UCF	9.0	6	3	2	3	10	1	0	2	0	0	1	0	0	2-3	4-1	2	2.20
Feb 27	UCF	9.0	10	5	4	3	13	1	0	1	0	0	1	1	0	6-5	5-1	2	2.50
Feb 27	UCF	9.0	12	7	7	3	15	4	0	1	0	0	3	0	0	2-7	5-2	2	3.14
Mar 02	MEMPHIS	9.0	4	4	1	2	12	0	0	0	0	0	1	1	0	16-4	6-2	2	2.88
Mar 03	JACKSON STATE	7.0	5	1	0	0	13	0	0	0	1	0	0	0	0	12-1	7-2	2	2.62
Mar 05	BELMONT	9.0	6	4	3	7	14	1	0	1	2	0	0	0	0	12-4	8-2	2	2.66
Mar 06	BELMONT	9.0	5	3	3	6	12	0	0	1	0	0	0	0	0	4-3	9-2	2	2.69
Mar 07	BELMONT	9.0	9	7	7	5	6	1	1	0	1	0	3	0	1	8-7	10-2	2	3.06
Mar 09	ALCORN STATE	8.0	6	1	1	1	14	1	0	1	0	0	0	0	0	11-1	11-2	2	2.92
Mar 12	ULM	9.0	4	1	1	2	16	1	1	0	1	0	3	0	0	10-1	12-2	2	2.78
Mar 13	ULM	9.0	8	5	4	1	8	0	1	0	0	0	0	1	0	6-5	13-2	2	2.86
Mar 14	ULM	9.0	9	8	6	6	7	2	0	0	3	0	0	0	0	3-8	13-3	2	3.06
Mar 16	at Louisiana Tech	8.0	14	13	9	5	9	7	0	0	0	0	1	2	0	1-13	13-4	2	3.44
*Mar 19	AUBURN	9.0	5	0	0	1	14	1	0	0	1	0	0	0	0	1-0	14-4	3	3.25
*Mar 20	AUBURN	9.0	11	5	5	1	12	1	0	3	1	0	1	0	0	6-5	15-4	4	3.34
*Mar 21	AUBURN	9.0	15	11	6	3	10	2	0	1	0	0	1	1	0	19-11	16-4	4	3.48
Mar 23	CENTRAL ARKANSAS	9.0	5	2	1	1	10	0	0	0	3	0	1	0	0	5-2	17-4	5	3.36
*Mar 26	at Alabama	9.0	10	6	6	1	15	1	0	4	0	0	1	0	0	9-6	18-4	6	3.48
*Mar 26	at Alabama	9.0	5	0	0	2	12	3	0	0	1	0	0	1	0	2-0	19-4	7	3.33
*Mar 27	at Alabama	9.0	10	6	6	3	8	1	0	2	1	0	0	0	0	11-6	20-4	7	3.44
*Apr 01	at Florida	8.0	6	4	3	3	8	2	1	0	0	0	0	1	0	1-4	20-5	7	3.44
*Apr 02	at Florida	9.0	3	2	1	3	18	0	0	1	0	0	0	0	0	8-2	21-5	8	3.34
*Apr 03	at Florida	8.0	8	6	6	4	5	0	2	2	1	0	0	0	0	5-6	21-6	8	3.46
Apr 05	NORTH ALABAMA	7.0	12	6	5	2	8	2	0	1	4	0	0	1	0	20-6	22-6	8	3.54
Apr 06	ALCORN STATE	9.0	7	1	1	3	14	1	0	0	0	1	0	0	0	8-1	23-6	8	3.45
Totals		253.0	217	120	97	88	343	41	6	25	21	1	18	10	1	220-120	23-6	8	3.45



2021 OLE MISS BASEBALL Games Summary for Ole Miss (as of Apr 06, 2021) (All games)



Score by innings	1	2	3	4	5	6	7	8	9	Total
Ole Miss	24	38	37	19	16	30	9	23	24	220
Opponents	12	9	10	14	16	12	12	21	14	120

	F	C Non-C Hor Aw No D Nig vs Lo	when Over onferen onferen ne gam ay gam eutral s ay gam ht gam eft start	rall ice ice ies ite ies ies	23-6 7-2 16-4 16-3 4-3 3-0 14-4 9-2 5-4			After After	6 leadi traili ti 7 leadi traili ti 8 leadi traili ti	ng ed ng ng ed ng	20-1 1-5 2-0 17-0 1-6 3-0 17-0 3-6 0-0
		1-Ř 2-R 5+R	iht start un gam un gam un gam ra innin	es es es gs	18-2 7-2 1-0 12-3 0-0			2+ h	home ru ome ru	un ns	4-3 13-2 6-1
			Shutou 0-2 ru 3-5 ru	ns ns	2-0 2-4 3-2				home r 2+ H	un Rs	10-3 9-1 4-2
	Ор	 ponent	. 6-9 ru 10+ ru t 0-2 ru	ns ns	9-0 9-0 10-0				e 0 erro 1 err 2+ erro	or	10-2 9-1 4-3
			. 3-5 ru . 6-9 ru 10+ ru	ns	8-2 4-3 1-1				1 err 2+ errc	or ors	9-4 6-1 8-1
	0	pp. sco S	1st inni red in 1 cores fi cores fi	lst rst	11-1 5-3 15-2 8-4			Out-hit -hit by Hit		ent	18-3 3-3 2-0
Record Runs W-L	0 0-0	team 1 1-2	scores 2 1-2	3 0-1	4 1-0	5 2-1	6 3-0	7 1-0	8 4-0	9 1-0	10+ 9-0
Record Runs W-L	0 2-0	oppor 1 6-0	2 2 2-0	ores: 3 2-1	4 3-1	5 3-0	6 3-1	7 1-1	8 0-1	9 0-0	10+ 1-1
Record Inn. W-L	1 8-1	leadir 2 16-1	n g afte 3 17-1	r: 4 17-1	5 18-1	6 20-1	7 17-0	8 17-0			
Record Inn. W-L	1 2-3	2	3	r : 4 2-5	5 1-5	6 1-5	7 1-6	8 3-6			
Record Inn. W-L	1 1 13-2	2	fter: 3 3-2	4 4-0	5 4-0	6 2-0	7 3-0	8 0-0			
Current	winnin	a ctros	ν· 2								

Current winning streak: 2 Longest winning streak: 8 Longest losing streak: 2

Home attendance : 108177 (19 dates avg = 5693) Away attendance : 59920 (9 dates avg = 6657) Total attendance: 168097 (28 dates avg = 6003)



2021 OLE MISS BASEBALL Miscellaneous Stats for Ole Miss (as of Apr 06, 2021) (All games)




Multiple Hit Games	2	3	4	5+	Total
7 Jacob Gonzalez	8	3	-	-	11
8 Justin Bench	6	5	-	-	11
35 Kevin Graham	6	4	1	-	11
25 Tim Elko	6	2	2	-	10
16 TJ McCants	6	1	-	-	7
13 Hayden Dunhurst	6	-	-	-	6
1 Peyton Chatagnier	1	2	1	-	4
33 Ben Van Cleve	2	1	-	-	3
9 Hayden Leatherwood	1	1	-	-	2
19 Cael Baker	1	-	-	-	1
14 Trey LaFleur	1	-	-	-	1
4 Knox Loposer	-	1	-	-	1
TEAM	44	20	4	0	68
	7 Jacob Gonzalez 8 Justin Bench 35 Kevin Graham 25 Tim Elko 16 TJ McCants 13 Hayden Dunhurst 1 Peyton Chatagnier 33 Ben Van Cleve 9 Hayden Leatherwood 19 Cael Baker 14 Trey LaFleur 4 Knox Loposer	7 Jacob Gonzalez 8 8 Justin Bench 6 35 Kevin Graham 6 25 Tim Elko 6 16 TJ McCants 6 13 Hayden Dunhurst 6 1 Peyton Chatagnier 1 33 Ben Van Cleve 2 9 Hayden Leatherwood 1 19 Cael Baker 1 14 Trey LaFleur 1 4 Knox Loposer -	7 Jacob Gonzalez 8 3 8 Justin Bench 6 5 35 Kevin Graham 6 4 25 Tim Elko 6 2 16 TJ McCants 6 1 13 Hayden Dunhurst 6 - 1 Peyton Chatagnier 1 2 33 Ben Van Cleve 2 1 9 Hayden Leatherwood 1 1 19 Cael Baker 1 - 14 Trey LaFleur 1 - 4 Knox Loposer - 1	7 Jacob Gonzalez 8 3 - 8 Justin Bench 6 5 - 35 Kevin Graham 6 4 1 25 Tim Elko 6 2 2 16 TJ McCants 6 1 - 13 Hayden Dunhurst 6 - - 1 Peyton Chatagnier 1 2 1 33 Ben Van Cleve 2 1 - 9 Hayden Leatherwood 1 1 - 19 Cael Baker 1 - - 14 Trey LaFleur 1 - - 4 Knox Loposer - 1 -	7 Jacob Gonzalez 8 3 - - 8 Justin Bench 6 5 - - 35 Kevin Graham 6 4 1 - 25 Tim Elko 6 2 2 - 16 TJ McCants 6 1 - - 13 Hayden Dunhurst 6 - - - 1 Peyton Chatagnier 1 2 1 - 33 Ben Van Cleve 2 1 - - 9 Hayden Leatherwood 1 1 - - 19 Cael Baker 1 - - - 14 Trey LaFleur 1 - - - 4 Knox Loposer - 1 - -

Multiple RBI Games	2	3	4	5+	Total
25 Tim Elko	3	2	1	3	9
35 Kevin Graham	4	2	1	1	8
7 Jacob Gonzalez	4	-	2	-	6
13 Hayden Dunhurst	4	1	-	-	5
9 Hayden Leatherwood	4	-	-	-	4
1 Peyton Chatagnier	3	1	-	-	4
8 Justin Bench	3	-	-	1	4
19 Cael Baker	3	-	-	-	3
16 TJ McCants	2	1	-	-	3
33 Ben Van Cleve	3	-	-	-	3
10 John Rhys Plumlee	2	-	-	-	2
20 Calvin Harris	-	1	-	-	1
4 Knox Loposer	-	1	-	-	1
TEAM	35	9	4	5	53

Hitting Streaks	Longest	Current
13 Hayden Dunhurst	10	-
35 Kevin Graham	10	-
25 Tim Elko	9	-
8 Justin Bench	6	-
1 Peyton Chatagnier	4	-
16 TJ McCants	4	4
7 Jacob Gonzalez	4	4
9 Hayden Leatherwood	3	1
19 Cael Baker	3	1
20 Calvin Harris	2	-
4 Knox Loposer	2	-
14 Trey LaFleur	2	-
33 Ben Van Cleve	2	1
10 John Rhys Plumlee	1	1
6 Cade Sammons	1	-

Reached Base Streaks	Longest	Current
35 Kevin Graham	22	22
25 Tim Elko	17	5
13 Hayden Dunhurst	12	3
7 Jacob Gonzalez	12	4
8 Justin Bench	12	4
16 TJ McCants	8	8
1 Peyton Chatagnier	6	2
9 Hayden Leatherwood	6	2
33 Ben Van Cleve	5	2
20 Calvin Harris	4	-
10 John Rhys Plumlee	4	4
4 Knox Loposer	4	-
19 Cael Baker	3	2
14 Trey LaFleur	2	1
6 Cade Sammons	2	1
40 Garrett Wood	2	2



1 PEYTON CHATAGNIER



So. | IF/OF | Cypress, Texas | Cy-Fair HS

SEASON HIGHS

- ▶ Runs: 3, vs. North Alabama (4/5/21)
- ▶ Hits: 4, at Alabama (3/26)
- ▶ Home Runs: 1, at Alabama (3/26)
- ▶ **RBI**: 3, 2x, MR vs. TCU (2/20)
- ▶ Walks: 2, at Alabama (3/27)
- ▶ Stolen Bases: --
- ▶ Assists: 4, 2x, MR at #15 Florida (4/3)

CAREER HIGHS


- ▶ Runs: 3, 4x, MR vs. North Alabama (4/5/21)
- ▶ Hits: 4, at Alabama (3/26/21)
- ▶ Home Runs: 2, vs. Princeton (3/8/20)
- ▶ **RBI**: 3, 3x, MR vs. Texas (2/22/21)
- ▶ Walks: 3, vs. Memphis (3/3/20)
- ▶ Stolen Bases: 1, 3x, MR vs. Princeton (3/8/20)
- ▶ Assists: 4, 2x, MR at #15 Florida (4/3/21)

Date Feb 20	Opponent vs TCU	Pos *2b	AB 5	R ∩	H 2	RBI	2B	3B ∩	HR ∩	ВВ	SB	CS F	HBP SA	C	SF	GDP ∩	K 3	PO 1	A	E	Avg .400
Feb 21	vs Texas Tech	*2b	2	1	ō	Ŏ	Ó	Ŏ	Ŏ	1	Ŏ	Ö	1	Ŏ	Ŏ	Ŏ	1	2	1	Ö	.286
Feb 22	vs Texas	*2b	4	2	3	Ŏ	3	Ŏ	Ŏ	Ó	Ŏ	Ŏ	Ó	Ŏ	Ŏ	Ŏ	1	1	1	Ŏ	.455
Mar 12	ULM	*2b	4	2	3	0	0	0	0	0	0	0	0	0	0	0	0	0	0	0	.533
Mar 13	ULM	*2b	4	1	1	0	1	0	0	1	0	Ō	0	0	0	0	1	5	4	0	.474
Mar 14	ULM	*2b	4	Ŏ.	1	Õ	Ŏ.	Õ	Õ	1	Õ	1	0	Ŏ	0	Õ	Q	Q	2	Ŏ	.435
Mar 16	at Louisiana Tech	*2b	4	Ŏ	Q	Ŏ	Ŏ	Ŏ	Ŏ	Q	Ŏ	Ŭ.	Ü	Ŏ	Ŏ	Ŏ	1	4	3	Ŏ	.370
Mar 19	AUBURN	*2b	3	Ü	1	Ŏ	0	Ũ	Ũ	1	Ũ	Ü	Ü	0	Ũ	Ũ	Ü	1	2	Ũ	.367
Mar 20	AUBURN	*2b	5	Ü	1	Ŭ	Ų	Ŏ	Ŭ	Ų	Ŭ	Ü	Ü	Ŏ	Ŭ	Ũ	2	3	2	Ŭ	.343
Mar 21	AUBURN	*2b	3	4	1	2	Ţ	Ü	Ų	1	Ü	0	0	Ü	Ü	Ü	T	1	U	Ü	.342
Mar 26 Mar 26	at Alabama-1	*2b	ວ	ı	4	5	Ü	Ü	ı	ı	0	Ŭ	Ŭ	Ų	Ü	Ü	Ü	Ų	1	Ü	.395
Mar 27	at Alabama-2 at Alabama	*2b *2b	သိ	1	1	0	0	0	0	0	0	0	0	ļ	0	1	_	2	2	0	.370 .367
Apr 01	at Florida	*2b	3	\ 1	1	1	0	0	0	0	0	Ŏ	0	0	1	١	0	0	3	0	.365
Apr 02	at Florida	*2b	5	1	1	2	ñ	ň	ň	ň	ň	ñ	ň	ň	'n	ñ	4	1	1	ñ	.351
Apr 03	at Florida	*2b	5	Ó	Ó	1	ñ	ñ	ñ	ñ	ñ	ñ	ñ	ň	ñ	ñ	- 7	2	ά	ñ	.323
Apr 05	NORTH ALABAMA	*2b	2	3	ĭ	Ó	ŏ	ŏ	ŏ	ž	ŏ	ŏ	ŏ	ŏ	ŏ	Õ	1	1	2	ŏ	.328
Apr 06	ALCORN STATE	*2b	3	Ĭ	Ó	Ŏ	Ŏ	Ŏ	Ŏ	- ī	Ŏ	Ŏ	Ŏ	Ŏ	Ŏ	Ŏ	1	Ó	3	Ŏ	.313
Totals		18gs	67	15	21	11	6	0	1	11	0	1	1	1	1	1	19	24	33	Ó	.313

On base pct. .412 • Slugging pct. .448

										CI	ARE	ER S	AT	5											
Year	Avg.	GP	GS	AB	R	Н	2 B	3B	HR	RBI	ТВ	SLG%	ВВ	НВР	SO	GDP	OB %	SF	SH	SB	ATT	РО	A	Е	FLD%
2020	.311	17	15	61	23	19	4	0	4	13	35	.574	13	3	16	0	.449	1	0	3	3	23	26	5	.907
2021	.313	18	18	67	15	21	6	0	1	11	30	.448	11	1	19	1	.413	1	1	0	1	24	33	0	1.000
TOTAL	.313	35	33	128	38	40	10	0	5	24	65	.508	24	4	35	1	.430	2	1	3	4	47	59	5	.955

#RebsBSB | 19 **OLEMISSSPORTS.COM**





So. | RHP/IF | Ramona, Calif. | Ramona HS

SEASON HIGHS

- ▶ IP (Start): 6.0, 3x, MR at Alabama (3/27)
- ▶ IP (Relief): --
- **▶ Strikeouts**: 9, vs. UCF (2/27)
- ▶ ER Allowed: 5, at #15 Florida (4/3)
- ▶ Runs Allowed: 5, 2x, MR at #15 Florida (4/3)
- ▶ Walks: 3, at Alabama (3/27)
- ▶ Hits Allowed: 8, vs. UCF (2/27)

- ▶ IP (Start): 6.0, 3x, MR at Alabama (3/26/21)
- ▶ IP (Relief): --
- ▶ Strikeouts: 9, vs. UCF (2/27/21)
- ▶ ER Allowed: 5, at #15 Florida (4/3)
- ▶ Runs Allowed: 5, 2x, MR at #15 Florida (4/3)
- ▶ Walks: 3, at Alabama (3/27)
- ▶ Hits Allowed: 8, vs. UCF (2/27/21)

Date	Opponent	GS	i IP	Н	R	ER	BB	SO	2B	3B	HR	WP	BK	HBP	IBB	Score	W-L	Sv	ERA	NP
Feb 22	vs Texas	,	6.0	4	1	1	1	8	1	0	1	0	0	1	0	8-1	1-0	0	1.50	86
Feb 27	UCF-2	,	5.2	8	4	4	0	9	3	0	1	0	0	1	0	2-7	1-1	0	3.86	86
Mar 07	BELMONT	,	4.0	5	3	3	2	2	0	1	0	0	0	1	0	8-7	1-1	0	4.60	76
Mar 14	ULM	,	3.1	4	5	3	2	4	1	0	0	1	0	0	0	3-8	1-2	0	5.21	57
Mar 21	AUBURN	,	6.0	4	0	0	1	6	0	0	0	0	0	1	0	19-11	2-2	0	3.96	98
Mar 27	at Alabama	,	6.0	6	3	3	3	6	1	0	0	1	0	0	0	11-6	3-2	0	4.06	105
Apr 03	at Florida	,	4.0	6	5	5	2	2	0	1_	2	1_	0	0	0	5-6	3-3	0	4.89	82
Totals		7	35.0	37	21	19	11	37	6	2	4	3	0	4	0	56-46	3-3	0	4.89	-

										C	IRE	ER S	TATS	}											
Year	ERA	W	L	Арр	GS	CG	SHO	СВО	sv	IP	н	R	ER	ВВ	so	2B	3B	HR	BF	B/Avg	WP	НВР	BK	SFA	SHA
2020	3.48	2	0	4	4	0	0	0	0	20.2	18	9	8	4	15	1	0	5	83	.231	0	0	0	1	0
2021	4.89	3	3	7	7	0	0	0	0	35.0	37	21	19	11	37	6	2	4	159	.276	3	4	0	6	4
TOTAL	4.37	5	3	11	11	0	0	0	0	55.2	55	30	27	15	52	7	2	9	242	.259	3	4	0	7	4



4 KNOX LOPOSER



Jr. | C | Madison, Miss. | Jackson Prep

SEASON HIGHS

- ▶ Runs: 2, 2x, MR vs. North Alabama (4/5/21)
- ▶ Hits: 3, vs. North Alabama (4/5/21)
- ▶ Home Runs: --
- ▶ **RBI**: 3, vs. North Alabama (4/5/21)
- Walks: 2, vs. La Tech (3/16)
- ▶ Stolen Bases: --
- ▶ Assists: 2, vs. Jackson State (3/3)

CAREER HIGHS

- ▶ Runs: 3, vs. UAPB (3/20/19)
- ▶ Hits: 3, vs. North Alabama (4/5/21)
- ▶ Home Runs: 1, 3x, MR vs. Xavier (2/21)
- ▶ RBI: 3, 3x, MR vs. North Alabama (4/5/21)
- ▶ Walks: 3, vs. UAPB (3/20/19)
- ▶ Stolen Bases: --
- Assists: 2, vs. Jackson State (3/3/21)

Date Feb 24 Feb 26 Mar 02 Mar 03 Mar 05 Mar 09 Mar 12 Mar 16 Mar 21 Mar 23 Mar 27	Opponent ARKANSAS STATE UCF MEMPHIS JACKSON STATE BELMONT ALCORN STATE ULM at Louisiana Tech AUBURN CENTRAL ARKANSAS at Alabama	Pos *c ph c *c ph/c ph c *c ph/c c *c ph/c *c *c *c *c	AB 3 1 1 3 2 0 1 2 1 3 4 5	R 2 0 0 0 0 0 0 0 0 0 0 0 0 0 0 0 0 0 0	H 0 0 0 0 0 1 1 0 0 1 3	RBI 0 0 0 1 0 0 0 0 0	2B 0 0 0 0 0 0 0 0	3B 0 0 0 0 0 0 0	HR 0 0 0 0 0 0 0 0 0 0 0 0 0 0 0 0 0 0 0	BB 1 0 0 0 1 0 2 1 0 0 0 0	SB 0 0 0 0 0 0 0 0 0 0 0 0 0 0 0 0 0 0 0	cs 0 0 0 0 0 0 0 0 0 0 0 0 0 0 0 0 0 0 0	1 0 0 0 0 0 0 0	SAC 0 0 0 0 0 0 0 0	\$F 0 0 0 1 0 0 0 0 0 0	GDP 0 0 0 0 0 0 0	K 2 1 0 2 1 0 0 1 1 3 1	PO 18 0 2 11 3 0 2 9 2 10 8	A 0 0 1 2 0 0 1 0 0 0 0 0	E 0 0 0 1 0 0 0 0 0	Avg .000 .000 .000 .000 .000 .000 .091 .154 .143 .118
Mar 23 Mar 27 Apr 05 Apr 06 Totals			3 4 5 1 27	0 0 2 0 4	0 1 3 0	0 0 3 0 4	0 0 1 0	0 0 1 0	0 0 0 0	0 0 0 0 5	0 0 0	0 0 0 0	0 1 0 0	0 0 0 0	0 0 0 0	1 0 0 0 0	1 3 1 0	10 8 8 3 76	0 0 0 0 4	0 0 0 0	

On base pct. .371 • Slugging pct. .333

										C	ARE	ER S	ΑT	5											
Year	Avg.	GP	GS	AB	R	Н	2B	3 B	HR	RBI	ТВ	SLG%	ВВ	НВР	so	GDP	0В%	SF	SH	SB	ATT	PO	A	E	FLD%
2019	.213	29	12	47	9	10	2	0	1	9	15	.319	5	1	10	0	.302	0	0	0	0	37	3	2	.952
2020	.154	10	2	13	3	2	0	0	2	5	8	.615	2	0	5	0	.267	0	1	0	0	24	0	0	1.000
2021	.222	13	6	27	4	6	1	1	0	4	9	.333	5	2	12	1	.371	1	0	0	0	76	4	-1	.988
TOTAL	.207	52	20	87	16	18	3	1	3	18	32	.368	12	3	27	1	.320	1	1	0	0	137	7	3	.980



6 CADE SAMMONS



So. | OF | Jackson, Tenn. | University School of Jackson

SEASON HIGHS

- ▶ Runs: 1, 3x, MR at #15 Florida (4/2)
- ▶ Hits: 1, vs. Alcorn State (3/9)
- ▶ Home Runs: --
- ▶ RBI: 1, vs. Alcorn State (3/9)
- ▶ Walks: 1, 3x, MR at #15 Florida (4/2)
- ▶ Stolen Bases: 1, vs. Belmont (3/6)
- Assists: --

CAREER HIGHS

- ▶ Runs: 2, vs. Xavier (2/21)
- ▶ Hits: 1, 4x, MR vs. Alcorn State (3/9/21)
- ▶ Home Runs: --
- ▶ **RBI**: 1, 3x, MR vs. Alcorn State (3/9/21)
- ▶ Walks: 1, 4x, MR at #15 Florida (4/2/21)
- ▶ Stolen Bases: 1, 2x, MR vs. Belmont (3//6/21)
- ▶ Assists: 1, vs. Southern Miss (2/25)

Pate Feb 20 Feb 21 Feb 22 Feb 27 Mar 02 Mar 03 Mar 05 Mar 06 Mar 07 Mar 09 Mar 12 Mar 13 Mar 16	Opponent vs TCU vs Texas Tech vs Texas UCF-1 MEMPHIS JACKSON STATE BELMONT BELMONT BELMONT ALCORN STATE ULM ut M	Pos of of of ph/of ph/of ph/of pr/of of of	AB 1 0 0 1 0 1 0 1	R 0 0 0 0 0 0 0 0 0	H 0 0 0 0 0 0 0 0 0 0 0 0 0 0 0 0 0 0 0	RBI 0 0 0 0 0 0 0 0 0 0 0 0 0 0 0 0 0 0 0	2B 0 0 0 0 0 0 0 0	3B 0 0 0 0 0 0 0 0	HR 0 0 0 0 0 0 0 0 0 0 0 0 0 0 0 0 0 0 0	BB 0 0 0 0 0 1 1 0 0 0 0 0 0 0 0 0 0 0 0	SB 0 0 0 0 0 0 0 0 0 0 0 0 0 0 0 0 0 0 0	cs 0 0 0 0 0 0 0 0 0	HBP S 0 0 1 0 0 0 0 0 0 0 0 0 0 0 0 0 0	AC 00 00 00 00 00 00 00 00 00 00 00 00 00	SF 0 0 0 0 0 0 0 0 0 0 0 0 0 0 0 0 0 0 0	GDP 0 0 0 0 0 0 0	K 1 0 0 0 0 0 0 0 0 0 1 1 0 0 0 0 0 0 1	PO 1 2 0 0 0 0 1 0 1 0 1 0 0 1	A 0 0 0 0 0 0 0 0 0 0 0 0 0 0 0 0 0 0 0	E 0 0 0 0 0 0 0 0 0 0 0 0 0 0 0 0 0 0 0	Avg .000 .000 .000 .000 .000 .000 .000 .0
Mar 20 Mar 21 Mar 23 Mar 26 Mar 26 Apr 02 Apr 03 Apr 05 Apr 06 Totals	AUBURN AUBURN CENTRAL ARKANSAS at Alabama-1 at Alabama-2 at Florida at Florida NORTH ALABAMA ALCORN STATE	of ph/of of pr/of of of pr/dh of pr/of	0 1 1 0 0 0 0 0 0	0 0 0 1 0 1 0 0 0	0 0 0 0 0 0 0 0	0 0 0 0 0 0 0 0	0 0 0 0 0 0 0	0 0 0 0 0 0	0 0 0 0 0 0 0	0 0 0 0 1 0 0 0	0 0 0 0 0 0 0 0	0 0 0 0 0 0 0 0	0 1 0 0 0 0 0 0 0	0 0 0 0 0 0 0 0	0 0 0 0 0 0 0	0 0 0 0 0 0 0	0 0 1 0 0 0 0 0	1 0 0 0 0 0 0 0 0	0 0 0 0 0 0 0	0 0 0 0 0 0 0	.111 .100 .091 .091 .091 .091 .091 .091

On base pct. .375 • Slugging pct. .091

										C/	ARE	ER S	AT	5											
Year	Avg.	GP	GS	AB	R	Н	2B	3B	HR	RBI	ТВ	SLG%	ВВ	НВР	so	GDP	OB %	SF	SH	SB	ATT	PO	A	Е	FLD%
2020	.120	13	6	25	5	3	0	0	0	2	3	.120	3	1	10	0	.241	0	0	1	1	19	1	1	.952
2021	.091	23	0	11	3	1	0	0	0	1	1	.091	3	2	3	0	.375	0	0	1	1	7	0	0	1.000
TOTAL	.111	36	6	36	8	4	0	0	0	3	4	.111	6	3	13	0	.289	0	0	2	2	26	1	1	.964



7 JACOB GONZALEZ



Fr. | IF | Glendora, Calif. | Glendora

SEASON HIGHS

- ▶ Runs: 3, 3x, MR vs. North Alabama (4/5/21)
- ▶ Hits: 3, 3x, MR vs. Alcorn State (4/6/21)
- ▶ Home Runs: 1, 4x, MR at #15 Florida (4/2)
- ▶ RBI: 4, 2x, MR at #15 Florida (4/2)
- ▶ Walks: 2, 2x, MR vs. Belmont (3/5)
- ▶ Stolen Bases: 1, vs. ULM (3/13)
- Assists: 5, MR at #15 Florida (4/1)

CAREER HIGHS

- ▶ Runs: 3, 3x, MR vs. North Alabama (4/5/21)
- ▶ Hits: 3, 3x, MR vs. Alcorn State (4/6/21)
- ▶ Home Runs: 1, 4x, MR at #15 Florida (4/2)
- ▶ **RBI**: 4, 2x, MR at #15 Florida (4/2)
- ▶ Walks: 2, 2x, MR vs. Belmont (3/5)
- ► Stolen Bases: 1, vs. ULM (3/13)
- Assists: 5, MR at #15 Florida (4/1)

Date	Opponent	Pos	AB	Ŗ	H	RBI	2B	3B	HŖ	BB	SB	CŞ		AC		GDP	K	PO	Ą	E	Avg
Feb 20	vs TCU	*ss	5	Ō	1	0	0	0	Ō	0	0	1	0	0	0	0	2	2	4	0	.200
Feb 21	vs <u>T</u> exas Tech	*ss	4	1	2	2	0	0	1	0	0	Q	0	0	0	0	2	0	3	0	.333
Feb 22	vs Texas	*ss	2	2	1	2	0	1	0	2	0	0	0	0	1	0	1	1	3	0	.364
Feb 24	ARKANSAS STATE	*ss	4	1	1	0	0	0	0	1	0	0	0	0	0	0	1	0	2	0	.333
Feb 26	UCF	*ss	4	0	0	0	0	0	0	0	0	0	0	0	0	0	0	0	0	0	.263
Feb 27	UCF-1	*ss	5	0	2	0	0	0	0	0	0	0	0	0	0	0	0	1	4	0	.292
Feb 27	UCF-2	*ss	4	Ũ	1	Q	Ų	Q	Ũ	Ų	Ũ	Ũ	Ũ	Ũ	Ũ	Q	Ų	1	3	Ų	.286
Mar 02	MEMPHIS	*ss	5	3	2	2	1	Q	0	1	Q	Q	0	Ü	Q	0	1	2	3	1	.303
Mar 03	JACKSON STATE	*ss	4	1	Q	1	Ŏ	Ŏ	Ŏ	1	Ŏ	Ŏ	Ü	Ŏ	Ŏ	Ŏ	1	Q	1	1	.270
Mar 05	BELMONT	*ss	2	3	1	Ų	Ũ	Q	Ũ	2	Ũ	Ũ	Ü	Ũ	Ũ	Ŏ	Ŏ	1	Ų	Ų	.282
Mar 06	BELMONT	*ss	4	1	1	1	Ŏ	Ŏ	Ŏ	Ų	Ŏ	Ŏ	Ü	Ŏ	Ŏ	Ŏ	Ŏ	1	1	1	.279
Mar 07	BELMONT	*ss	4	Ŭ	Ų	Ŏ	Ŏ	Q	Ŏ	1	Ŏ	Ŏ	Ŏ	Ų	Ŏ	Ŏ	Ŏ	Ų	4	Ŭ	.255
Mar 09	ALCORN STATE	*ss	3	2	1	Ų	Ũ	Ŏ	Ŏ	1	Ũ	Ũ	Ũ	1	Ũ	Ü	Ŏ	1	3	Ų	.260
Mar 12	ULM	*ss	4	Ŏ	3	1	Ŏ	Q	Ŏ	Ų	Ų	Ŏ	Ŏ	Ŏ	Ŏ	Ŏ	Q	Ų	2	1	.296
Mar 13	ULM	*ss	3	Ų	1	Ų	Ũ	Ũ	Ų	1	1	Ũ	Ũ	Ũ	Ũ	Ŏ	1	1	2	1	.298
Mar 14	ULM	*ss	4	1	2	1	Ŏ	Ŭ	1	Ŏ	Ŏ	Ŏ	Ų	Ŏ	Ŏ	Ŭ	Ŏ	2	4	Ŏ	.311
Mar 16	at Louisiana Tech	*ss	2	Ŏ	Ŏ	Ŭ	Ŭ	Ŏ	Ŏ	Ŭ	Ŭ	Ŭ	1	Ŏ	Ŏ	Ŏ	Ų	Ų	4	Ŏ	.302
Mar 19	AUBURN	*ss	2	Ų	Ü	Ŭ	Ų	Ü	Ũ	Ũ	Ũ	Ũ	Ü	Ũ	Ŭ	Ŭ	1	Ţ	Ţ	Ŭ	.288
Mar 20	AUBURN	*ss	5	1	2	Ų	1	Ŏ	Ŏ	Ŭ	Ŭ	Ŭ	Ŏ	Ŭ	Ŭ	Ŏ	2	Ŭ	Ŭ	Ŏ	.296
Mar 21	AUBURN	*ss	b	4	4	4	Ŏ	Ŭ	Ų	Ŏ	Ŏ	Ŏ	Ŏ	Ŏ	Ŏ	Ŏ	Ų	2	4	Ü	.299
Mar 23	CENTRAL ARKANSAS	*SS	4	1	Ţ	2	Ũ	Ŭ	1	Ų	Ŭ	Ũ	Ü	Ŭ	Ú	Ŭ	1	Ŭ	4	2	.296
Mar 26	at Alabama-1	*ss	4	Ţ	Ŏ	Ŭ	Ŏ	Ŭ	Ŏ	1	Ŏ	Ŏ	Ŏ	Ŏ	Ŏ	Ŏ	Ŏ	Ų	Ų	Ŏ	.282
Mar 26	at Alabama-2	*ss	3	Ų	Ü	Ú	Ų	Ŭ	Ŭ	1	Ŭ	Ũ	Ü	Ŭ	Ú	Ŭ	Ŭ	Ţ	Ţ	Ü	.273
Mar 27	at Alabama	*ss	4	1	2	Ŏ	1	Ŏ	Ŏ	1	Ŭ	Ŏ	Ŭ	Ŏ	Ŏ	Ŏ	Ŏ	Ŏ	2	Ŏ	.283
Apr 01	at Florida	*ss	2	Ų	Ų	Ų	Ŏ	Ŭ	Ų	Ŏ	Ŏ	Ų	Ŏ	Ŏ	Ŏ	Ŏ	Ŏ	3	5	Ŏ	.274
Apr 02	at Florida	*ss	5	Ţ	3	4	Ŭ	Ŭ	1	Ŭ	Ŭ	Ţ	Ü	Ŭ	Ŭ	Ŏ	Ŭ	Ţ	2	Ü	.290
Apr 03	at Florida	*ss	þ	Ŏ	Ţ	1	Ŭ	Ŭ	Ŏ	Ŏ	Ŏ	Ŏ	Ų	Ŏ	Ŏ	Ŭ	Ŏ	4	3	Ų	.286
Apr 05	NORTH ALABAMA	*SS	4	3	2	Ų	Ų	Ü	Ü	Ų	Ú	Ų	Ī	Ü	Ü	0	0	1	Ī	Ţ	.294
<u>Apr 06</u>	ALCORN STATE	*SS	4 4 2	2	25	7	1	<u> </u>	<u> </u>	1 1	<u> </u>	1	<u> </u>	Ú	<u> </u>	0	42	7	- 2	<u> </u>	.310 .310
Totals		29gs	113	27	35	22	4	1	4	14	1	3	2	ı	1	0	13	25	66	8	.310

On base pct. .392 • Slugging pct. .469



8 JUSTIN BENCH



Jr. | IF/OF | Redington Beach, Fla. | Calvary Christian

SEASON HIGHS

- ▶ Runs: 3, 2x, MR vs. Auburn (3/21)
- ▶ Hits: 3, 5x, MR vs. North Alabama (4/5/21)
- ▶ Home Runs: 1, 2x, MR vs. Belmont (3/7)
- ▶ **RBI**: 5, vs. Memphis (3/2)
- ▶ Walks: 3, vs. Auburn (3/21)
- ▶ Stolen Bases: 1, 7x, MR vs. North Alabama (4/5/21)
- ▶ Assists: 4, at Alabama (3/26)

CAREER HIGHS

- ▶ Runs: 3, 3x, MR vs. Auburn (3/21/21)
- ▶ Hits: 3, 5x, MR MR vs. North Alabama (4/5/21)
- ▶ Home Runs: 1, 3x, MR vs. Belmont (3/7/21)
- ▶ **RBI**: 5, vs. Memphis (3/2/21)
- ▶ Walks: 3, vs. Auburn (3/21/21)
- ▶ Stolen Bases: 1, 10x, MR vs. North Alabama (4/5/21)
- ▶ Assists: 4, at Alabama (3/26/21)

Pate Feb 20 Feb 21 Feb 22 Feb 24 Feb 26 Feb 27 Feb 27 Mar 02 Mar 03 Mar 05 Mar 06 Mar 07 Mar 12 Mar 13 Mar 14 Mar 16 Mar 19 Mar 20 Mar 20 Mar 20 Mar 21 Mar 23 Mar 26 Mar 27 Apr 01	Opponent vs TCU vs Texas Tech vs Texas ARKANSAS STATE UCF UCF-1 UCF-2 MEMPHIS JACKSON STATE BELMONT BELMONT BELMONT ALCORN STATE ULM ULM uLM at Louisiana Tech AUBURN AUBURN AUBURN AUBURN AUBURN CENTRAL ARKANSAS at Alabama-1 at Alabama-2 at Florida	Pos *of	AB3 4 4 4 4 4 4 4 4 4 4 5 4 3 5 4 3 3 4 4 3 4 4 4 4	R10001012311121200000132100001	H0001112133300332010200003222201	RBI 0 0 2 2 2 0 1 1 1 5 0 0 0 0 1 1 0 0 0 0 0 2 0 0 0 0 0 0 0 0	2B 0 0 0 0 0 0 0 0 0 0 0 0 0 0 0 0 0 0 0	3B 0 0 0 0 0 0 0 1 0 0 0 0 0 0 0 0 0 0 0	HR 0 0 0 0 0 0 0 0 0 0 0 0 0 0 0 0 0 0 0	BB 0 0 0 0 0 0 0 0 0 0 0 0 0 0 0 0 0 0	SB 0 0 1 1 0 0 1 0 0 0 0 0 0 0 0 0 0 0 0	cs 0 0 0 0 0 0 0 0 0 0 0 0 0 0 0 0 0 0 0	HBP SA 1 0 0 1 1 0 0 0 1 1 0 0 0 1 1 0 0 0 0	\$ 000000000000000000000000000000000000	SF 0 0 0 0 0 0 0 0 0 0 0 0 0 0 0 0 0 0 0	GDP 1 0 0 0 0 0 0 0 0 0 0 0 0 0 0 0 0 0 0	K111011000001100000110000110000110000110000	PO3 1 1 1 1 4 3 2 2 2 2 3 0 0 0 1 2 3 0 0 0 4 0 0 0 0 0 1 0	A 0000003000010001000001200014121	E0000000000000000000000000000000000000	Avg .000 .000 .091 .133 .211 .217 .296 .355 .333 .297 .341 .348 .320 .321 .293 .306 .292 .275 .286 .296 .310 .318 .302
Mar 27 Apr 01 Apr 02 Apr 03 Apr 05	at Alabama	*3b	4 4 4 4 5	0 0 1 1 2	2 0 1 1 3	0 0 0	0 0 0 0 1	0 0 0 0 1	0 0 0	0 0 0	0 0 1 0 1	0 0 0	0 0 0	00000	0 0 0	0	0 2 0 0	0 1 0 0 1	1 2 1 0 1	0 1 0 0	.318
Apr 06 Totals	ALCORN STATE	*3b 29gs	4 109	<u>0</u> 27	33	<u>0</u> 17	<u>0</u> 3	<u>0</u> 2	<u>0</u> 2	11	<u>0</u> 7	2	<u>0</u> 11	0	<u>0</u> 1	<u>0</u> 5	0 10	1 37	<u>0</u> 18	<u>0</u> 2	.303

On base pct. .417 • Slugging pct. .422

										C/	ARE	ER S	TAT	5											
Year	Avg.	GP	GS	AB	R	Н	2B	3B	HR	RBI	ТВ	SLG%	ВВ	НВР	so	GDP	OB %	SF	SH	SB	ATT	РО	A	E	FLD%
2019	.200	14	3	15	3	3	0	0	0	4	3	.200	4	0	5	1	.368	0	1	0	0	12	12	1	.960
2020	.295	17	14	44	13	13	1	0	1	11	17	.386	9	5	6	1	.458	1	3	3	3	33	4	1	.974
2021	.303	29	29	109	27	33	3	2	2	17	46	.422	11	11	10	5	.417	1	0	7	9	37	18	2	.965
TOTAL	.292	60	46	168	43	49	4	2	3	32	66	.393	24	16	21	7	.424	2	4	10	12	82	34	4	.967



9 HAYDEN LEATHERWOOD @

*Sr. | OF | Collierville, Tenn. | Northwest Miss. CC

SEASON HIGHS

- ▶ Runs: 2, 2x, MR vs. ULM (3/12)
- ▶ Hits: 3, vs. Jackson State (3/3)
- ▶ Home Runs: 1, vs. UCF (2/27)
- ▶ **RBI**: 2, 4x, MR at Alabama (3/26)
- ▶ Walks: 2, 2x, MR at Alabama (3/26)
- ▶ Stolen Bases: --
- ▶ Assists: 1, 2x, MR at #15 Florida (4/2)

CAREER HIGHS

- ▶ Runs: 2, 5x, MR vs. ULM (3/12/21)
- ▶ Hits: 3, 3x, MR vs. Jackson State (3/3/21)
- ▶ Home Runs: 1, 3x, MR vs. Princeton (3/6)
- ▶ RBI: 4, vs. Xavier (2/23)
- ▶ Walks: 3, vs. Xavier (2/21)
- ▶ Stolen Bases: --
- ▶ Assists: 1, 2x, MR at #15 Florida (4/2)

Date Feb 20	Opponent vs TCU	Pos *of	AB 2	R 1	H	RBI	2B ∩	3B ∩	HR ()	BB 1	SB ∩	CS O	HBP ∩	SAC	SF ∩	GDP ()	K 2	PO ∩	A	E	Avg .000
Feb 21	vs Texas Tech	*of	2	Ó	ĭ	ĭ	Õ	ŏ	Õ	1	Õ	Õ	ŏ	ŏ	ŏ	Õ	Ō	ĭ	Ŏ	ŏ	.250
Feb 22	vs Texas	*of	2	Ŏ	Ò	Ó	Ŏ	Ŏ	Ŏ	1	Ŏ	Ĭ	Ŏ	Ŏ	Ŏ	Ŏ	ž	3	Ŏ	Ŏ	.167
Feb 24	ARKANSAS STATE	*of	4	1	1	0	0	0	0	0	0	0	0	0	0	1	0	1	0	0	.200
Feb 26	UCF	*of	4	0	1	0	0	0	0	0	0	0	0	0	0	0	0	3	0	0	.214
Feb 27	UCF-1	*of	3	1	1	2	0	0	1	0	0	0	0	Ō	0	0	1	1	1	0	.235
Feb 27	UCF-2	*of	4	Ō	0	Q	0	0	0	0	0	0	0	0	0	0	3	1	0	0	.190
Mar 02	MEMPHIS	*of	2	1	0	1	Q	0	0	2	0	0	0	0	0	0	1	Q	0	0	.174
Mar 03	JACKSON STATE	*of	4	2	3	2	1	Ŏ	Ŏ	Ŏ	Ŏ	Ŏ	Ŏ	Ŏ	Q	Ŏ	Ŏ	1	Q	Ŭ.	.259
Mar 05	BELMONT	*of	3	0	1	2	0	0	Ŭ.	Ũ	Ŭ.	Ŏ	Ũ	Ũ	1	Ŭ.	Ũ	Ų	0	Ü	.267
Mar 06	BELMONT	*of	4	Ŏ	1	Ŭ	Ŏ	Ŏ	Ŏ	Ŏ	Ŏ	Ŏ	Ŭ	Ŭ	Ŏ	Ŏ	Ŭ	1	Ŏ	Ŏ	.265
Mar 07	BELMONT	*of	3	Ü	Ü	U	Ü	Ü	Ü	Ų	Ü	Ŭ	Ü	Ü	Ü	Ü	Ü	3	Ŭ	Ŭ	.243
Mar 09 Mar 12	ALCORN STATE ULM	*of *of	S S	0	4	ı	1	0	0	1	0	0	0	0	0	0	1	ı	0	0	.275 .286
Mar 13	ULM	*of	2	6	-	1	Ų	Ů	0	1	0	ň	Ů.	0	0	0	Ų	1	Ď	Ŏ	.289
Mar 14	ULM	*of	J /	0	١	Ų	0	0	0	0	0	0	0	0	0	0	2	4	0	Ŏ	.265
Mar 16	at Louisiana Tech	*of	3	ñ	ň	ñ	ñ	ň	ň	Ŏ	ň	ň	ñ	ñ	ñ	ñ	1	1	ñ	ň	.250
Mar 19	AUBURN	*of	3	ñ	ñ	ñ	ñ	ñ	ñ	ñ	ñ	ñ	ñ	ñ	ñ	ñ	Ó	- 1	ñ	ŏ	.236
Mar 20	AUBURN	*of	4	1	1	ĭ	ĭ	ŏ	Õ	Õ	Õ	ŏ	Õ	ŏ	Õ	Õ	1	1	Õ	ŏ	.237
Mar 21	AUBURN	*of	3	1	1	1	Ó	ŏ	Ŏ	Ŏ	Ŏ	ŏ	Ŏ	Ŏ	Ŏ	Ŏ	1	Ó	Ŏ	ŏ	.242
Mar 23	CENTRAL ARKANSAS	*of	š	Ò	Ó	Ó	Ŏ	Ŏ	Ŏ	Ŏ	Ŏ	Ŏ	Ŏ	Ŏ	Ŏ	Ŏ	Ó	Ĭ	Ŏ	Ŏ	.231
Mar 26	at Alabama-1	*of	3	Ó	1	2	1	0	Ó	2	Ó	0	0	0	0	Ó	0	3	0	0	.235
Mar 26	at Alabama-2	*of	3	Ó	0	0	0	0	Ó	0	Ó	0	Ó	Ó	Ó	Ó	1	1	Ó	0	.225
Apr 01	at Florida	*of	3	1	1	0	0	0	0	0	0	0	0	0	0	0	1	0	1	0	.230
Apr 02 Apr 03	at Florida	*of	3	1	1	0	1	0	0	0	0	0	0	0	0	0	2	0	0	0	.234
Apr 03	at Florida	ph/of	1	Q	0	0	0	0	0	Q	0	0	0	0	0	0	0	Q	0	0	.231
Apr 05	NORTH ALABAMA	*of	2	1	Ō	0	0	0	0	1	0	0	0	0	0	Ō	0	1	0	0	.225
<u> Apr 06</u>	ALCORN STATE	<u>*of</u>	3	0	1_	0	0	0	0	0	0	<u> 0</u>	0	0	0	1_	0	0	0	0	.229
Totals		27gs	83	13	19	14	5	0	1	10	0	1	0	0	1	2	19	33	2	0	.229

On base pct. .309 • Slugging pct. .325

										C/	ARE	ER S	IAT	5											
Year	ear Avg. GP GS AB R H 2B 3B HR RBI TB SLG% BB HBP SO GDP OB% SF SH SB ATT PO A E															FLD%									
2020	.361	14	11	36	12	13	1	0	3	11	23	.639	8	0	10	0	.477	0	0	0	0	8	0	0	1.000
2021	.229	28	27	83	13	19	5	0	1	14	27	.325	10	0	19	2	.309	1	0	0	1	33	2	0	1.000
TOTAL	.269	42	38	119	25	32	6	0	4	25	50	.420	18	0	29	2	.362	1	0	0	1	41	2	0	1.000



10 JOHN RHYS PLUMLEE @

So. | OF | Hattiesburg, Miss. | Oak Grove HS

SEASON HIGHS

- ▶ Runs: 2, 2x, MR at Alabama (3/27)
- ▶ Hits: 1, 6x, MR vs. North Alabama (4/5/21)
- ▶ Home Runs: 1, vs. Arkansas State (2/24)
- ▶ RBI: 2, 2x, MR at Alabama (3/27)
- ▶ Walks: 1, 6x, MR vs. North Alabama (4/5/21)
- ▶ Stolen Bases: 2, vs. Alcorn State (4/6/21)
- Assists: --


CAREER HIGHS

- ▶ Runs: 2, 3x, MR at Alabama (3/27)
- ▶ Hits: 1, 7x, MR vs. North Alabama (4/5/21)
- ▶ Home Runs: 1, vs. Arkansas State (2/24/21)
- ▶ RBI: 2, 2x, MR at Alabama (3/27/21)
- ▶ Walks: 1, 6x, MR vs. North Alabama (4/5/21)
- ▶ Stolen Bases: 2, vs. Alcorn State (4/6/21)
- Assists: --

Date Feb 20 Feb 24 Feb 27 Mar 02 Mar 03 Mar 05 Mar 09 Mar 12 Mar 14 Mar 16 Mar 20 Mar 21 Mar 21 Mar 23 Mar 23 Apr 03 Apr 05 Apr 05 Totals	Opponent vs TCU ARKANSAS STATE UCF-1 MEMPHIS JACKSON STATE BELMONT ALCORN STATE ULM ULM at Louisiana Tech AUBURN AUBURN AUBURN AUBURN CENTRAL ARKANSAS at Alabama at Florida NORTH ALABAMA ALCORN STATE	Pos pr/dh of *of of ph/of ph/of *of of of/ph *of of *of of of ph/of of for ph/of	AB 11210041001302220023	R 1 1 1 0 0 0 0 0 0 0 0 0 0 0 0 0 0 0 0	HO 100000100100100100100100100100100100100	RBI 0 2 0 0 0 0 0 0 0 0 0 0 0 0 0 0 0 0 0	2B 0 0 0 0 0 0 0 0 0 0 0 0 0 0 0 0 0 0 0	3B 0 0 0 0 0 0 0 0 0 0 0 0 0 0 0 0 0 0 0	HR 0 1 0 0 0 0 0 0 0 0 0 0 0 0 0 0 0 0 0	BB 0 0 1 1 0 0 0 0 0 0 0 1 0 0 0 1 6	SB 0 0 1 1 0 0 0 0 0 0 0 0 0 0 0 0 0 0 0	cs 0 0 0 0 0 0 0 0 0 0 0 0 0 0 0 0 0 0 0	HBP 0 0 0 0 0 0 0 0 0 0 0 0 0 0 0 0 0 0 0	SAC 0 0 0 0 0 0 0 0 0 0 0 0 0 0 0 0 0 0 0	SF 0 0 0 0 0 0 0 0 0 0 0 0 0 0 0 0 0 0 0	GDP 00 00 00 00 00 00 00 00 00 00 00 00 00	100110001100020001110000	PO 0 1 0 0 0 1 1 1 1 0 0 0 2 1 1 1 5 0 4 4 0 0 0 0 1 7	A 0 0 0 0 0 0 0 0 0 0 0 0 0 0 0 0 0 0 0	E 0 0 0 0 0 0 0 0 0 0 0 0 0 0 0 0 0 0 0	Avg .000 .500 .250 .200 .200 .200 .200 .222 .200 .273 .231 .231 .286 .235 .263 .238 .261
Totals		6gs	23	10	6	5	1	0	1	6	4	0	2	0	1	1	9	17	0	0	.261

On base pct. .438 • Slugging pct. .435

										C/	ARE	ER S	IAT	5											
Year	ear Avg. GP GS AB R H 2B 3B HR RBI TB SLG% BB HBP SO GDP OB% SF SH SB ATT PO A E															FLD%									
2020	.063	13	2	16	4	1	0	0	0	1	1	.063	0	1	11	0	.111	1	0	1	1	4	0	0	1.000
2021	.261	19	6	23	10	6	1	0	1	5	10	.435	6	2	9	1	.438	1	0	4	4	17	0	0	1.000
TOTAL	.179	32	8	39	14	7	1	0	1	6	11	.282	6	3	20	1	.320	2	0	5	5	21	0	0	1.000



12 GREER HOLSTON



Sr. | RHP | Long Beach, Miss. | IMG Academy

SEASON HIGHS

▶ IP (Start):

- ▶ IP (Relief): 2.0, vs. Memphis (3/2)
- ▶ Strikeouts: 3, vs. Memphis (3/2)
- ► ER Allowed:
- ▶ Runs Allowed:
- ▶ Walks:
- ▶ Hits Allowed: 1, vs. ULM (3/12)

- ▶ IP (Start): 7.0 vs. Furman (3/12/17)
- ▶ IP (Relief): 3.2 vs. Arkansas State (5/6/17)
- ▶ Strikeouts: 7 vs. UAPB (4/17/17)
- ► ER Allowed: 7 vs. ULM (5/2/17)
- ▶ Runs Allowed: 7 vs. ULM (5/2/17)
- ▶ Walks: 3, 4x, MR at ULM (3/11/20)
- ▶ Hits Allowed: 9 vs. ULM (5/2/17)

Date Mar 02	Opponent MEMPHIS	GS	1 P 2.0	H 0	R 0	ER 0	BB ()	so 3	2B ()	3B	HR ()	WP ()	BK ()	HBP ()	IBB ()	Score 16-4	W-L 0-0	Sv O	ERA 0.00	NP 21
Mar 12	ULM		1.1	<u>ĭ</u>	Ŏ	ŏ	ŏ	<u>ĭ</u>	Ŏ	<u>ĭ</u>	Ŏ	Ŏ	Ŏ	<u>ž</u>	ŏ	10-1	0-0	Ŏ	0.00	31
Totals		0	3.1	1	0	0	0	4	0	1	0	0	0	2	0	26-5	0-0	0	0.00	-

										C/	AREI	ER S	TATS												
Year	11															SHA									
2017																5									
2018	3.27	2	1	24	0	0	0	0	0	33.0	36	17	12	9	35	10	0	2	148	.271	2	4	0	1	1
2019	0.00	0	0	1	0	0	0	0	0	1.0	0	0	0	1	1	0	0	0	5	.000	0	1	0	0	0
2020	20.25	0	0	5	1	0	0	1	0	4.0	11	10	9	8	5	0	0	0	31	.500	1	0	0	0	1
2021	0.00	0	0	2	0	0	0	0	0	3.1	1	0	0	0	4	0	1	0	12	.100	0	2	0	0	0
TOTAL	4.97	4	4	49	9	0	0	3	0	96.0	103	61	53	40	100	20	3	8	440	.278	7	16	1	5	7



13 HAYDEN DUNHURST 🐠

So. | C | Carriere, Miss. | Pearl River Central HS

SEASON HIGHS

- ▶ Runs: 3, 2x, MR vs. Alcorn State (3/9)
- ▶ Hits: 2, 7x, MR at #15 Florida (4/3)
- ▶ Home Runs: 1, 4x, MR at Alabama (3/26)
- ▶ **RBI**: 3, at Alabama (3/26)
- Walks: 4, vs. Alcorn State (3/9)
- ▶ Stolen Bases: 1, 2x, MR vs. Jackson State (3/3)
- ▶ Assists: 4, vs. UCF (2/26)

CAREER HIGHS

- ▶ Runs: 4, at ULM (3/11/20)
- ▶ Hits: 4, at ULM (3/11/20)
- ▶ Home Runs: 2, at ULM (3/11/20)
- ▶ **RBI**: 5, vs. Xavier (2/21)
- ▶ Walks: 4, vs. Alcorn State (3/9/21)
- ▶ Stolen Bases: 1, 3x, MR vs. Jackson State (3/3/21)
- ▶ Assists: 4, vs. UCF (2/26/21)

1/2	# #																				
Date	Opponent	Pos	AB	R	H	RBI	2B	3B	HŖ	BB	SB	CS	HBP S	SAÇ	SF	GDP	K	PO	Ą	Ē	Avg
Feb 20	vs TCU	*c	4	2	2	1	Ŏ	Ŏ	Õ	Q	Q	Ŏ	Ũ	Ŏ	Ŏ	Ŏ	Ŏ	13	_1_	Ŏ	.500
Feb 21	vs <u>T</u> exas Tech	*C	3	1	1	1	Ũ	Ũ	Ũ	1	1	Ũ	Ü	Ũ	Ų	0	Ũ	16	1	0	.429
Feb 22	vs Texas	*C	4	0	Q	1	0	0	0	0	0	0	0	0	1	0	0	13	0	0	.273
Feb 24	ARKANSAS STATE	*dh	4	Q	1	1	0	0	Q	0	0	0	0	0	0	0	0	.0	Q	0	.267
Feb 26	UCF	*c	4	1	2	1	0	0	1	0	0	0	0	0	0	0	0	10	4	0	.316
Feb 27	UCF-1	*c	4	1	1	Q	Q	0	Ō	Q	Q	Q	0	Ō	Q	0	1	13	1	Ō	.304
Feb 27	UCF-2	*c	3	Q	2	0	Q	0	Ō	1	0	Q	0	Q	0	Q	0	15	Q	0	.346
Mar 02	MEMPHIS	*C	3	1	1	0	0	0	0	2	0	0	0	0	0	1	0	8	1	0	.345
Mar 03	JACKSON STATE	*dh	Q	3	Q	0	Q	0	Ō	2	1	Q	1	Q	Q	0	0	0	Ō	0	.345
Mar 05	BELMONT	*C	1	2	1	2	1	0	Q	2	0	0	Q	0	1	0	0	11	0	Q	.367
Mar 06	BELMONT	*c	2	1	1	Q	0	0	Q	1	0	0	1	Q	0	0	0	12	1	Ō	.375
Mar 07	BELMONT	*C	3	1	1	1	Q	0	Ō	1	Q	Q	1	Ō	Q	0	0	.7	1	Ō	.371
Mar 09	ALCORN STATE	*C	0	3	0	0	0	0	0	4	1	0	1	0	0	0	0	15	0	0	.371
Mar 12	ULM	*c	4	1	1	2	0	0	1	0	0	0	0	0	0	0	2	13	1	Ō	.359
Mar 13	ULM	*C	5	0	1	0	0	0	0	0	0	0	0	0	0	0	1	8	2	0	.341
Mar 14	ULM	*c	4	0	0	0	0	0	0	0	0	0	0	0	0	0	1	4	2	1	.312
Mar 19	AUBURN	*c	3	0	1	0	1	0	0	0	0	0	0	0	0	0	0	15	0	0	.314
Mar 20	AUBURN	*c	3	1	1	0	0	0	0	2	0	0	0	0	0	0	1	12	0	0	.315
Mar 21	AUBURN	*c	2	2	1	1	0	0	0	2	0	0	0	0	0	0	1	8	0	0	.321
Mar 23	CENTRAL ARKANSAS	*dh	3	1	2	1	0	0	1	1	0	0	0	0	0	0	0	0	0	0	.339
Mar 26	at Alabama-1	*c	4	2	2	3	0	0	1	0	0	0	1	0	0	0	1	15	1	0	.349
Mar 26	at Alabama-2	*c	4	0	1	0	1	0	0	0	0	0	0	0	0	0	1	13	0	0	.343
Mar 27	at Alabama	*dh	3	1	0	0	0	0	0	2	0	0	0	0	0	0	0	0	0	0	.329
Apr 01	at Florida	*c	3	0	0	0	0	0	0	1	0	0	0	0	0	0	1	9	2	0	.315
Apr 02 Apr 03	at Florida	*c	4	0	0	0	0	0	0	0	0	0	0	0	0	0	1	17	1	0	.299
Apr 03	at Florida	*c	5	0	2	2	0	1	0	0	0	1	0	0	0	0	0	5	1	0	.305
Apr 05	NORTH ALABAMA	*dh	2	1	1	2	0	0	0	1	0	0	0	0	0	0	0	0	0	0	.310
Apr 06	ALCORN STATE	*c	3	1_	0	1_	0	0	0	1_	0	0	0	0	0	0	3	11_	1_	0	.299
Totals		28gs	87	26	26	20	3	1	4	24	3	1	5	0	2	1	14	263	21	1	.299
iotalo		2090	01	20	20	20	U	'	7		U		U	9	_	•		200	- 1		.200

On base pct. .466 • Slugging pct. .494

										C	ARE	ER S	TAT	5											
Year	Avg.	GP	GS	AB	R	Н	2B	3 B	HR	RBI	ТВ	SLG%	ВВ	НВР	so	GDP	OB %	SF	SH	SB	ATT	PO	A	Е	FLD%
2020	.269	17	15	52	16	14	1	0	5	15	30	.577	7	1	16	0	.355	2	0	1	1	159	7	2	.988
2021	.305	26	26	82	24	25	3	1	4	17	42	.512	22	5	11	1	.468	2	0	3	4	252	20	1	.996
TOTAL	.291	43	41	134	40	39	4	1	9	32	72	.537	29	6	27	1	.428	4	0	4	5	411	27	3	.993



14 TREY LAFLEUR



So. | IF/OF | Pensacola, Fla. | J.M. Tate HS

SEASON HIGHS

- ▶ Runs: 1, 2x, MR vs. UCF (2/27)
- ▶ Hits: 2, vs. Texas (2/22)
- ▶ Home Runs: 1, 2x, MR vs. UCF (2/27)
- ▶ RBI: 1, 2x, MR vs. UCF (2/27)
- ▶ Walks: 1, 2x, MR vs. Alcorn State (4/6/21)
- ▶ Stolen Bases: 1, vs. Texas (2/22)
- ▶ Assists: 1, vs. TCU (2/20)

CAREER HIGHS

- ▶ Runs: 1, 4x, MR vs. UCF (2/27)
- ▶ Hits: 2, vs. Texas (2/22/21)
- ▶ Home Runs: 1, 2x, MR vs. UCF (2/27)
- ▶ RBI: 1, 3x, MR vs. UCF (2/27)
- ▶ Walks: 1, 5x, MR vs. Alcorn State (4/6/21)
- ▶ Stolen Bases: 1, vs. Texas (2/22/21)
- ▶ Assists: 1, 2x, MR vs. TCU (2/20/21)

Pate Feb 20 Feb 21 Feb 22 Feb 26 Feb 27 Feb 27 Mar 05 Mar 06 Mar 12 Mar 14 Mar 16 Apr 05	Opponent vs TCU vs Texas Tech vs Texas UCF UCF-1 UCF-2 BELMONT BELMONT ULM ULM at Louisiana Tech NORTH ALABAMA	Pos *1b *1b *1b pr 1b *1b *1b *1b ph/of 1b ph/of 1b ph	AB 4 3 4 0 1 2 4 3 1 0 1 1 1	R 0 0 1 0 1 0 0 0 0 0 0 0 0 0 0 0 0 0 0	H10201000000000000000000000000000000000	RBI 0 0 1 0 0 0 0 0 0 0 0 0 0 0 0 0 0 0 0	2B 0 0 1 0 0 0 0 0 0 0	3B 0 0 0 0 0 0 0 0	HR 0 0 1 0 0 0 0 0 0 0 0 0 0 0 0 0 0 0 0	BB 0 0 0 0 0 0 0 0 0 0 0 0 0	SB 0 0 1 0 0 0 0 0 0 0 0 0 0 0 0 0 0 0 0	cs 0 0 1 0 0 0 0 0 0	HBP 5	6AC 0 0 0 0 0 0 0 0 0	SF 0 0 0 0 0 0 0 0 0 0 0	GDP 1 0 0 0 0 0 0 0	K 2 2 1 0 0 2 3 1 0 0 1 1 1	PO 4 6 0 2 4 5 5 0 1 0 2 0	A 1 0 0 0 0 0 0 0 0 0 0 0 0 0 0 0 0 0 0	E 0 0 0 0 0 0 0 0 0 0 0 0 0 0 0 0 0 0 0	Avg 250 .143 .273 .273 .333 .286 .222 .190 .182 .174 .167
Apr 05 <u>Apr 06</u> Totals	NORTH ALABAMA ALCORN STATE	pr/1b ph 6gs	1 0 24	0 0 2	0 0 4	0 0 2	0 0 1	0 0 0	0 0 2	0 1 2	0 0 1	0 0 1	0 0 0	0 0 0	0 0 0	0 0 1	1 0 13	2 0 35	0 0 1	0 0 1	.167 .167 .167

On base pct. .231 • Slugging pct. .458

									C.	ARE	ER S	Al												
Avg.	GP	GS	AB	R	Н	2B	3B	HR	RBI	ТВ	SLG%	ВВ	НВР	so	GDP	OB %	SF	SH	SB	ATT	PO	A	Е	FLD%
.000	11	2	8	2	0	0	0	0	1	0	.000	3	0	6	0	.273	0	0	0	0	25	1	1	.963
.167	13	6	24	2	4	1	0	2	2	11	.458	2	0	13	1	.231	0	0	1	2	35	1	1	.973
.125	24	8	32	4	4	1	0	2	3	11	.344	5	0	19	1	.243	0	0	1	2	60	2	2	.969
	.000		.000 11 2 .167 13 6	.000 11 2 8 .167 13 6 24	.000 11 2 8 2 .167 13 6 24 2	.000 11 2 8 2 0 .167 13 6 24 2 4	.000 11 2 8 2 0 0 .167 13 6 24 2 4 1	.000 11 2 8 2 0 0 0 .167 13 6 24 2 4 1 0	.000 11 2 8 2 0 0 0 0 .167 13 6 24 2 4 1 0 2	Avg. GP GS AB R H 2B 3B HR RBI .000 11 2 8 2 0 0 0 0 1 .167 13 6 24 2 4 1 0 2 2	Avg. GP GS AB R H 2B 3B HR RBI TB .000 11 2 8 2 0 0 0 0 1 0 .167 13 6 24 2 4 1 0 2 2 11	Avg. GP GS AB R H 2B 3B HR RBI TB SLG% .000 11 2 8 2 0 0 0 1 0 .000 .167 13 6 24 2 4 1 0 2 2 11 .458	Avg. GP GS AB R H 2B 3B HR RBI TB SLG% BB .000 11 2 8 2 0 0 0 1 0 .000 3 .167 13 6 24 2 4 1 0 2 2 11 .458 2	.000 11 2 8 2 0 0 0 0 1 0 .000 3 0 .167 13 6 24 2 4 1 0 2 2 11 .458 2 0	Avg. GP GS AB R H 2B 3B HR RBI TB SLG% BB HBP SO .000 11 2 8 2 0 0 0 1 0 .000 3 0 6 .167 13 6 24 2 4 1 0 2 2 11 .458 2 0 13	Avg. GP GS AB R H 2B 3B HR RBI TB SLG% BB HBP SO GDP .000 11 2 8 2 0 0 0 1 0 .000 3 0 6 0 .167 13 6 24 2 4 1 0 2 2 11 .458 2 0 13 1	Avg. GP GS AB R H 2B 3B HR RBI TB SLG% BB HBP SO GDP DB% .000 11 2 8 2 0 0 0 1 0 .000 3 0 6 0 .273 .167 13 6 24 2 4 1 0 2 2 11 .458 2 0 13 1 .231	Avg. GP GS AB R H 2B 3B HR RBI TB SLG% BB HBP SO GDP OB% SF .000 11 2 8 2 0 0 0 1 0 .000 3 0 6 0 .273 0 .167 13 6 24 2 4 1 0 2 2 11 .458 2 0 13 1 .231 0	Avg. GP GS AB R H 2B 3B HR RBI TB SLG% BB HBP SO GDP OB% SF SH .000 11 2 8 2 0 0 0 1 0 .000 3 0 6 0 .273 0 0 .167 13 6 24 2 4 1 0 2 2 11 .458 2 0 13 1 .231 0 0	Avg. GP GS AB R H 2B 3B HR RBI TB SLG% BB HBP SO GDP 0B% SF SH SB .000 11 2 8 2 0 0 0 1 0 .000 3 0 6 0 .273 0 0 0 .167 13 6 24 2 4 1 0 2 2 11 .458 2 0 13 1 .231 0 0 1	Avg. GP GS AB R H 2B 3B HR RBI TB SLG% BB HBP SO GDP 0B% SF SH SB ATT .000 11 2 8 2 0 0 0 1 0 .000 3 0 6 0 .273 0 0 0 0 .167 13 6 24 2 4 1 0 2 2 11 .458 2 0 13 1 .231 0 0 1 2	Avg. GP GS AB R H 2B 3B HR RBI TB SLG% BB HBP GD GDP OB% SF SH SB ATT PO .000 11 2 8 2 0 0 0 1 0 .000 3 0 6 0 .273 0 0 0 0 25 .167 13 6 24 2 4 1 0 2 2 11 .458 2 0 1 0 0 0 0 0 1 .458 2 0 1 0	Avg. GP GS AB R H 2B 3B HR RBI TB SLG% BB HBP GD GBP OBM FF SB ATT PO A .000 11 2 8 2 0 0 0 1 0 .000 3 0 6 0 .273 0 0 0 25 1 .167 13 6 24 2 4 1 0 2 2 11 .458 2 0 1 2 35 1	Avg. GP GS AB R H 2B 3B HR RBI TB SLG% BB HBP SO GDP 0B% SF SH SB ATT PO A E .000 11 2 8 2 0 0 0 1 0 .000 3 0 6 0 .273 0 0 0 25 1 1 .167 13 6 24 2 4 1 0 2 2 11 .458 2 0 13 1 .231 0 0 1 2 35 1 1 1



16 TJ MCCANTS



Fr. | IF | Cantonment, Fla. | Pensacola Catholic

SEASON HIGHS

- ▶ Runs: 3, 2x, MR vs. North Alabama (4/5/21)
- ▶ Hits: 3, MR vs. Alcorn State (4/6/21)
- ▶ Home Runs: 1, 2x, MR at Alabama (3/26)
- ▶ **RBI**: 3, vs. Auburn (3/21)
- ▶ Walks: 2, 2x, MR vs. Auburn (3/21)
- ▶ Stolen Bases: 1, vs. Auburn (3/20)
- Assists: 2, 2x, MR vs. Central Arkansas (3/23)

CAREER HIGHS

- ▶ Runs: 3, 2x, MR vs. North Alabama (4/5/21)
- ▶ Hits: 3, MR vs. Alcorn State (4/6/21)
- ▶ Home Runs: 1, 2x, MR at Alabama (3/26)
- ▶ **RBI**: 3, vs. Auburn (3/21)
- ▶ Walks: 2, 2x, MR vs. Auburn (3/21)
- ▶ Stolen Bases: 1, vs. Auburn (3/20)
- Assists: 2, 2x, MR vs. Central Arkansas (3/23)

Date Feb 24 Feb 26 Feb 27 Feb 27 Mar 02 Mar 05 Mar 06 Mar 07 Mar 13 Mar 16 Mar 20 Mar 21 Mar 23 Mar 26 Mar 27 Apr 01 Apr 02 Apr 03 Apr 05	Opponent ARKANSAS STATE UCF UCF-1 UCF-2 MEMPHIS JACKSON STATE BELMONT BELMONT BELMONT ULM at Louisiana Tech AUBURN AUBURN CENTRAL ARKANSAS at Alabama-1 at Alabama-2 at Florida at Florida AT Florida NORTH AL ABAMA	*2b	AB5013323413233333352334	R10003000010000201220203	H2000020111120002201112	RBI 0 0 0 0 0 2 0 1 1 1 1 0 0 0 0 0 2	2B 1 0 0 0 0 0 0 0 0 0 0 0 0 0 0 0 0 0 0	3B 00 00 00 00 00 00 00 00 00 00 00 00 00	HR 000000000000000000000000000000000000	BB 0 0 0 0 1 2 1 0 0 1 1 1 1 1 0 0 1 1 1 1	SB 0 0 0 0 0 0 0 0 0 0 0 0 0 0 0 0 0 0 0	cs 000000000000000000000000000000000000	HBP 8	6AC 0 0 0 0 0 0 0 0 0 0 0 0 0 0 0 0 0 0 0	\$F000000000000000000000000000000000000	GDP 0 0 0 1 0 0 0 0 0 0 0 0 0 0 0 0 0 0 0	K1001111000002001112100311110	PO 2 1 0 0 0 1 1 0 0 0 6 3 2 2 3 1 0 5 5	A 1 0 0 2 1 1 1 0 0 0 0 0 0 0 0 0 0 0 0 0	E0000000000000000000000000000000000000	Avg .400 .400 .333 .222 .338 .286 .294 .259 .267 .303 .278 .256 .286 .298 .286 .288 .286 .291 .305
Apr 03 Apr 05 Apr 06 Totals		*of *of *of 18gs	3 4 3 62	0 3 0 17	1 2 3 21	0 2 1 12	0 1 0 5	0 1 0	0 0 0	1 0 0 12	0 0 0 3	0	0 0	0 0 0	0 0 1	0 0 0	1 0 0	5 5 2 35	0 0 0 0	0 0	

On base pct. .447 • Slugging pct. .548



17 GUNNAR HOGLUND



Jr. | RHP/IF | Hudson, Fla. | Dayspring Christian

SEASON HIGHS

- ▶ IP (Start): 8.0, vs. Auburn (3/21)
- ▶ IP (Relief): --
- ▶ Strikeouts: 14, vs. ULM (3/12)
- ► ER Allowed: 3, 3x, MR at Alabama (3/26)
- ▶ Runs Allowed: 3, 3x, MR at Alabama (3/26)
- ▶ Walks: 3, 2x, MR at #15 Florida (4/1)
- ▶ Hits Allowed: 6, 2x, MR at Alabama (3/26)

- ▶ IP (Start): 8.0, vs. Auburn (3/21/21)
- ▶ IP (Relief): 1.2 vs. Southern Miss (4/9/19)
- ▶ Strikeouts: 14, vs. ULM (3/12/21)
- ▶ ER Allowed: 6 at Arkansas (6/10/19)
- ▶ Runs Allowed: 6 at Arkansas (6/10/19)
- ▶ Walks: 3, 2x, MR at #15 Florida (4/1)
- ▶ Hits Allowed: 9 at LSU (5/5/19)

Date	Opponent	GS	IP	Н	R	ER	BB	SO	2B	3B	HR	WP	BK	HBP	IBB	Score	W-L	Sv	ERA	NP
Feb 21	vs Texas Tech	*	5.1	3	3	3	3	11	0	0	2	0	0	0	0	5-4	1-0	0	5.06	95
Feb 27	UCF-1	*	7.0	6	2	2	0	10	1	0	0	0	0	1	0	6-5	1-0	0		104
Mar 06	BELMONT	*	5.1	5	3	3	2	7	0	0	1	0	0	0	0	4-3	1-0	0	4.08	96
Mar 12	ULM	*	6.0	2	0	0	1	14	1	0	0	1	0	0	0	10-1	2-0	0	3.04	89
Mar 19	AUBURN	*	8.0	5	0	0	1	13	1	0	0	1	0	0	0	1-0	3-0	0	2.27	117
Mar 26	at Alabama-1	*	6.0	6	3	3	1	10	0	0	3	0	0	1	0	9-6	3-0	0	2.63	95
Apr 01	at Florida	*	6.0	4	2	1_	3_	5	2	0	0	0	0	0	0	1-4	3-1	0	2.47	<u>95</u>
Totals		7	43.2	31	13	12	11	70	5	0	6	2	0	2	0	36-23	3-1	0	2.47	-

										CI	ARE	ER S	TATS												
Year	ERA	W	L	Арр	GS	CG	SHO	СВО	sv	IP	Н	R	ER	ВВ	SO	2B	3B	HR	BF	B/Avg	WP	НВР	BK	SFA	SHA
2019	5.29	3	3	17	16	0	0	0	0	68.0	77	45	40	14	53	14	1	7	299	.282	2	7	0	3	2
2020	1.16	3	0	4	4	0	0	1	0	23.1	18	5	3	4	37	5	1	0	94	.205	2	1	0	0	1
2021	2.47	3	1	7	7	0	0	1	0	43.2	31	13	12	11	70	5	0	6	175	.194	2	2	0	1	1
TOTAL	3.67	9	4	28	27	0	0	2	0	135.0	126	63	55	29	160	24	2	13	568	.242	6	10	0	4	4



18 MITCH MURRELL



So. | RHP | Ocean Springs, Miss. | Ocean Springs HS

SEASON HIGHS

- ▶ IP (Start): --
- ▶ IP (Relief): 2.0, vs. La Tech (3/16)
- ▶ Strikeouts: 2, 2x, MR vs. La Tech (3/16)
- ▶ ER Allowed: 1, vs. North Alabama (4/5/21)
- ▶ Runs Allowed: 1, vs. North Alabama (4/5/21)
- ▶ Walks: 1, 2x, MR vs. North Alabama (4/5/21)
- ▶ Hits Allowed: 1, 2x, MR vs. North Alabama (4/5/21)

- ▶ IP (Start): --
- ▶ IP (Relief): 2.0, vs. La Tech (3/16/21)
- ▶ Strikeouts: 2, 2x, MR vs. La Tech (3/16/21)
- ► ER Allowed: 1, vs. North Alabama (4/5/21)
- ▶ Runs Allowed: 1, vs. North Alabama (4/5/21)
- ▶ Walks: 1, 2x, MR vs. North Alabama (4/5/21)
- ▶ Hits Allowed: 1, 3x, MR vs. North Alabama (4/5/21)

Date	Opponent	GS	IΡ	Н	R	ER	BB	SO	2B	3B	HR	WP	BK	HBP	IBB	Score	W-L	Sv	ERA	NP
Mar 05	BËLMONT		1.0	0	0	0	1	2	0	0	0	0	0	0	0	12-4	0-0	0	0.00	23
Mar 16	at Louisiana Tech		2.0	1	0	0	0	2	0	0	0	0	0	0	0	1-13	0-0	0	0.00	24
Mar 23	CENTRAL ARKANSAS		1.1	0	0	0	0	1	0	0	0	0	0	0	0	5-2	0-0	0	0.00	18
Apr 05	NORTH ALABAMA		1.0	1	1	1	1	1	0	0	0	2	0	0	0	20-6	0-0	0	1.69	18
Totals		0	5.1	2	1	1	2	6	0	0	0	2	0	0	0	38-25	0-0	0	1.69	-

										CI	ARE	ER S	TATS	3											
Year	ERA	W	L	Арр	GS	CG	SHO	СВО	sv	IP	Н	R	ER	ВВ	SO	2B	3B	HR	BF	B/Avg	WP	НВР	BK	SFA	SHA
2020	0.00	0	0	1	0	0	0	0	0	1.0	1	0	0	0	1	0	0	0	5	.250	0	1	0	0	0
2021	1.69	0	0	4	0	0	0	0	0	5.1	2	1	1	2	6	0	0	0	21	.105	2	0	0	0	0
TOTAL	1.42	0	0	5	0	0	0	0	0	6.1	3	1	1	2	7	0	0	0	26	.130	2	1	0	0	0



19 CAEL BAKER



*Sr. | IF | Gahanna, Ohio | Wabash Valley College

SEASON HIGHS

- ▶ Runs: 2, vs. Belmont (3/5)
- ▶ Hits: 2, vs. Belmont (3/5)
- ▶ Home Runs: 1, vs. Arkansas State (2/24)
- ▶ RBI: 2, 2x, MR vs. Alcorn State (3/9)
- Walks: 2, 2x, MR vs. Belmont (3/7)
- ▶ Stolen Bases: --
- ▶ Assists: 1, 5x, MR vs. La Tech (3/16)


CAREER HIGHS

- ▶ Runs: 2, 5x, MR vs. Belmont (3/5/21)
- ▶ Hits: 4, vs. Louisville (2/15)
- ▶ Home Runs: 2, vs. Louisville (2/15)
- ▶ RBI: 4, vs. Louisville (2/15)
- ▶ Walks: 2, 3x, MR vs. Belmont (3/7/21)
- ▶ Stolen Bases: --
- Assists: 2, 2x, MR vs. High Point (2/28)

Date Feb 24	Opponent ARKANSAS STATE	Pos *1b	AB 3	R 1	Н 1	RBI 2	2B 0	3B 0	HR 1	BB 2	SB 0	cs 0	HBP 0	SAC 0	SF 0	GDP 0	K 1	PO 3	A 0	E 0	Avg .333
Feb 26	UCF	*1b	3	0	1	1	0	0	0	0	0	0	1	0	0	0	2	6	0	0	.333
Feb 27	UCF-1	*1b	3	1	1	1	1	0	0	0	0	0	0	0	0	0	2	3	1	0	.333
Feb 27	UCF-2	1b	2	0	0	0	0	0	0	0	0	0	0	0	0	0	2	3	0	0	.273
Mar 02	MEMPHIS	*1b	3	1	0	1	0	0	0	2	0	0	0	0	0	0	2	7	0	1	.214
Mar 03	JACKSON STATE	*1b	3	1	1	2	0	0	0	1	0	0	0	0	0	0	0	5	1	0	.235
Mar 05	BELMONT	*dh	4	2	2	1	0	0	0	1	0	0	0	0	0	0	1	0	0	0	.286
Mar 06	BELMONT	1b	1	0	0	0	0	0	0	0	0	0	0	0	0	0	1	2	0	0	.273
Mar 07	BELMONT	*1b	2	0	0	0	0	0	0	2	0	0	0	0	0	0	1	8	0	0	.250
Mar 09	ALCORN STATE	*1b	3	0	0	2	0	0	0	0	0	1	2	0	0	0	2	4	0	1	.222
Mar 12	ULM	*1b	4	0	1	0	1	0	0	0	0	0	0	0	0	0	3	5	1	0	.226
Mar 14	ULM	*1b	3	0	0	0	0	0	0	0	0	0	0	0	0	0	1	8	1	0	.206
Mar 16	at Louisiana Tech	*1b	2	0	0	0	0	0	0	0	0	0	0	0	0	0	1	4	1	0	.194
Apr 05	NORTH ALABAMA	dh	1	1	0	0	0	0	0	1	0	0	0	0	0	0	1	0	0	0	.189
Apr 06	ALCORN STATE	*1b	4	1	1	1	0	0	0	0	0	0	0	0	0	1	0	6	0	0	.195
Totals		12gs	41	8	8	11	2	0	1	9	0	1	3	0	0	1	20	64	5	2	.195

On base pct. .377 • Slugging pct. .317

										C	ARE	ER S	TAT	5											
Year	Avg.	GP	GS	AB	R	Н	2B	3B	HR	RBI	ТВ	SLG%	ВВ	НВР	so	GDP	OB %	SF	SH	SB	ATT	PO	A	Е	FLD%
2020	.220	16	15	50	8	11	3	0	4	15	26	.520	9	2	17	1	.349	2	0	0	0	53	10	0	1.000
2021	.195	15	12	41	8	8	2	0	1	11	13	.317	9	3	20	1	.377	0	0	0	1	64	5	2	.972
TOTAL	.209	31	27	91	16	19	5	0	5	26	39	.429	18	5	37	2	.362	2	0	0	1	117	15	2	.985



20 CALVIN HARRIS



Fr. | DH/C | Peosta, Iowa | Western Dubuque

SEASON HIGHS

- ▶ Runs: 1, 3x, MR vs. Auburn (3/21)
- ▶ Hits: 1, 6x, MR at #15 Florida (4/2)
- ▶ Home Runs: 1, vs. Auburn (3/19)
- ▶ **RBI**: 3, vs. Auburn (3/20)
- ▶ Walks: 1, 3x, MR vs. Auburn (3/21)
- ▶ Stolen Bases: 1, at #15 Florida (4/2)
- Assists:

CAREER HIGHS

- ▶ Runs: 1, 3x, MR vs. Auburn (3/21)
- ▶ Hits: 1, 6x, MR at #15 Florida (4/2)
- ▶ Home Runs: 1, vs. Auburn (3/19)
- ▶ **RBI**: 3, vs. Auburn (3/20)
- ▶ Walks: 1, 3x, MR vs. Auburn (3/21)
- ▶ Stolen Bases: 1, at #15 Florida (4/2)
- ▶ Assists

Feb 27 UCF-1 ph 1 1 1 0 <th< th=""><th>0 .286 0 .250 0 .222 0 .200 0 .143 0 .133 0 .125 0 .176 0 .211 0 .190 0 .192 0 .185 0 .194</th></th<>	0 .286 0 .250 0 .222 0 .200 0 .143 0 .133 0 .125 0 .176 0 .211 0 .190 0 .192 0 .185 0 .194
Apr 02 at Florida	

On base pct. .243 • Slugging pct. .344



21 DREW MCDANIEL



So. | RHP | Lafayette, La. | Saint Thomas More HS

SEASON HIGHS

- ▶ IP (Start): 5.2, vs. ULM (3/13)
- ▶ IP (Relief): 3.0, at Alabama (3/26)
- ▶ Strikeouts: 8, vs. Arkansas State (2/24)
- ▶ ER Allowed: 2, vs. Auburn (3/20)
- Runs Allowed: 2, vs. Auburn (3/20)
- ▶ Walks: 2, 2x, MR vs. Alcorn State (4/6)
- ▶ Hits Allowed: 6, vs. Auburn (3/20)

- ▶ IP (Start): 5.2, vs. ULM (3/13)
- ▶ IP (Relief): 3.0, at Alabama (3/26/21)
- ▶ Strikeouts: 8, vs. Arkansas State (2/24/21)
- ▶ ER Allowed: 3 vs. Princeton (3/7/20)
- ▶ Runs Allowed: 4, vs. Memphis (3/2)
- ▶ Walks: 2, 2x, MR vs. Alcorn State (4/6)
- ▶ Hits Allowed: 6, vs. Auburn (3/20/21)

Date	Opponent	GS	IP	H	R	ER	BB	so	2B	3B	HR	WP	ΒĶ	HBP	IB₿	Score	W-L	Sy	ERA	NP
Feb 20	vs TCU		1.0	2	U	U	- 1	1	U	U	U	U	U	U	U	7-3	0-0	U	0.00	21
Feb 24	ARKANSAS STATE	*	4.1	2	1	1	1	8	1	0	1	0	0	0	0	12-1	1-0	0	1.69	71
Mar 02	MEMPHIS	*	4.0	4	4	1	2	4	0	0	0	0	0	1	0	16-4	2-0	0	1.93	77
Mar 13	ULM	*	5.2	4	2	1	0	5	0	1	0	0	0	0	0	6-5	2-0	0	1.80	85
Mar 20	AUBURN	*	5.0	6	2	2	0	7	0	0	1	0	0	1	0	6-5	3-0	0	2.25	103
Mar 26	at Alabama-2		3.0	3	0	0	0	3	2	0	0	1	0	0	0	2-0	3-0	0	1.96	48
Apr 02	at Florida		1.0	1	1	1	0	2	0	0	1	0	0	0	0	8-2	4-0	0	2.25	17
Apr 03	at Florida		2.1	2	1	1	0	3	0	1	0	0	0	0	0	5-6	4-0	0	2.39	35
Apr 06	ALCORN STATE	*	4.0	2	1	1	2	4	0	0	0	0	1	0	0	8-1	4-0	0	2.37	66
Totals	_	5	30.1	26	12	8	6	37	3	2	3	1	1	2	0	70-27	4-0	0	2.37	-

										CI	ARE	ER S	TATS	5											
Year	ERA	W	L	Арр	GS	CG	SHO	СВО	SV	IP	Н	R	ER	ВВ	SO	2B	3B	HR	BF	B/Avg	WP	НВР	BK	SFA	SHA
2020	9.00	0	0	3	0	0	0	1	0	3.0	3	3	3	3	2	0	0	1	16	.300	1	3	0	0	0
2021	2.37	4	0	9	5	0	0	1	0	30.1	26	12	8	6	37	3	2	3	125	.224	1	2	1	0	1
TOTAL	2.97	4	0	12	5	0	0	2	0	33.1	29	15	11	9	39	3	2	4	141	.230	2	5	1	0	1



22 MAX CIOFFI



Sr. | RHP | Chicago, III. | Saint Patrick HS

SEASON HIGHS

- ▶ IP (Start): --
- ▶ IP (Relief): 1.2, vs. Texas Tech (2/21)
- ▶ Strikeouts: 3, vs. Texas Tech (2/21)
- ► ER Allowed: 1, 2x, MR vs. North Alabama (4/5/21)
- ▶ Runs Allowed: 1, 2x, MR vs. North Alabama (4/5/21)
- ▶ Walks: 4, vs. Texas Tech (2/21)
- ▶ Hits Allowed: 3, vs. North Alabama (4/5/21)

- ▶ IP (Start): 3.2 vs. North Alabama (4/2/19)
- ▶ IP (Relief): 3.2, 2x, MR vs. Little Rock (3/5/19)
- ▶ Strikeouts: 7 vs. Little Rock (3/5/19)
- ▶ ER Allowed: 3, 3x, MR vs. Mississippi State (5/12/19)
- ▶ Runs Allowed: 5 vs. North Alabama
- ▶ Walks: 4, vs. Texas Tech (2/21/21)
- ▶ Hits Allowed: 6 vs. North Alabama (4/2/19)

Date	Opponent	GS	IΡ	Н	R	ER	BB	SO	2B	3B	HR	WP	BK	HBP	IBB	Score	W-L	Sv	ERA	NP
Feb 21	vs Texas Tech		1.2	1	1	1	4	3	1	0	0	0	0	0	0	5-4	0-0	0	5.40	47
Apr 05	NORTH ALABAMA		1.0	3	1	1	0	1	1	0	0	0	0	0	0	20-6	0-0	0	6.75	23
Totals		0	2.2	4	2	2	4	4	2	0	0	0	0	0	0	25-10	0-0	0	6.75	

										CA	ARE	ER S	TATS												
Year	ERA	W	L	Арр	GS	CG	SHO	СВО	sv	IP	н	R	ER	ВВ	so	2B	3B	HR	BF	B/Avg	WP	НВР	BK	SFA	SHA
2018	1.96	0	0	14	0	0	0	2	0	23.0	14	5	5	9	16	4	1	1	93	.175	2	3	0	1	0
2019	4.45	2	2	16	1	0	0	0	0	30.1	31	18	15	9	38	6	0	4	130	.263	1	2	0	0	1
2020	0.00	0	0	6	0	0	0	0	1	8.0	3	1	0	0	12	1	0	0	26	.115	1	0	0	0	0
2021	5.40	0	0	1	0	0	0	0	0	1.2	1	1	1	4	3	1	0	0	9	.200	0	0	0	0	0
TOTAL	3.00	2	2	37	1	0	0	2	1	63.0	49	25	21	22	69	12	1	5	258	.214	4	5	0	1	1



23 JOSH MALLITZ



Fr. | RHP | Tampa, Fla. | Tampa Jesuit

SEASON HIGHS

- ▶ IP (Start): 4.0, 2x, MR vs. La Tech (3/16)
- ▶ IP (Relief): 1.0, 3x, MR at Alabama (3/27)
- ▶ Strikeouts: 6, vs. Alcorn State (3/9)
- ▶ ER Allowed: 3, vs. La Tech (3/16)
- ► Runs Allowed: 3, vs. La Tech (3/16)
- ▶ Walks: 2, vs. La Tech (3/16)
- ▶ Hits Allowed: 5, vs. North Alabama (4/5/21)

- ▶ IP (Start): 4.0, 2x, MR vs. La Tech (3/16)
- ▶ IP (Relief): 1.0, 3x, MR at Alabama (3/27)
- ▶ Strikeouts: 6, vs. Alcorn State (3/9)
- ▶ ER Allowed: 3, vs. La Tech (3/16)
- ▶ Runs Allowed: 3, vs. La Tech (3/16)
- ▶ Walks: 2, vs. La Tech (3/16)
- ▶ Hits Allowed: 5, vs. North Alabama (4/5/21)

Date Opponent Feb 22 vs Texas Feb 27 UCF-1 Mar 03 JACKSON STATE Mar 05 BELMONT Mar 09 ALCORN STATE Mar 16 at Louisiana Tech Mar 21 AUBURN Mar 23 CENTRAL ARKANSAS Mar 27 at Alabama Apr 01 at Florida Apr 05 NORTH ALABAMA	* * *	1.0 0.0 1.0 0.2 4.0 4.0 1.1 3.0 1.0 3.0	H 0 0 0 1 4 4 3 3 2 0 5	R 0 2 0 0 3 2 1 1 0 2	ER 0 1 0 0 3 2 0 1 0 1	BB 0 1 0 0 1 2 0 0 0 0	so 2 0 1 0 6 5 1 3 0 2 4	2B 0 0 0 0 1 4 0 0 0	3B 0 0 0 0 0 0 0	HR 0 0 0 0 0 0 0 1 0 0 0	WP 0 0 0 0 0 0 0 0 0 0 0 0 0 0 2	BK 0 0 0 0 0 0 0 0 0 0 0 0 0 0 0 0 0 0 0	HBP 0 0 0 0 0 0 0 0	1BB 0 0 0 0 0 0 0 0	Score 8-1 6-5 12-1 12-4 11-1 1-13 19-11 5-2 11-6 1-4 20-6	W-L 0-0 0-0 0-0 1-0 1-1 1-1 2-1 2-1 2-1 3-1	Sv 0 0 0 0 0 0 0 0 0 0 0 0 0 0 0 0 0 0 0	9.00 9.00 4.50 3.38 1.35 3.38 4.50 3.60 3.94 3.71 3.60	NP 13 8 6 8 58 71 21 57 22 14 59
Apr 05 NORTH ALABAMA Totals	*		<u>5</u> 22	<u>2</u> 11	<u>1</u> 8	<u>0</u>	4 24	<u>1</u>	<u>0</u>	<u>0</u> 1	<u>2</u> 2	<u>0</u>	0	0			<u>0</u>		



24 JACKSON KIMBRELL

So. | LHP | Birmingham, Ala. | Oak Mountain HS


SEASON HIGHS

- ▶ IP (Start): --
- ▶ IP (Relief): 3.0, vs. Memphis (3/2)
- ► Strikeouts: 5, vs. Memphis (3/2)
- ► ER Allowed: 2, vs. ULM (3/14)
- ▶ Runs Allowed: 2, vs. ULM (3/14)
- ▶ Walks: 2, 2x, MR vs. ULM (3/14)
- ▶ Hits Allowed: 3, vs. UCF (2/27)

- ▶ IP (Start): 5.0, at ULM (3/11/20)
- ▶ IP (Relief): 3.0, vs. Memphis (3/2/21)
- ▶ Strikeouts: 5, vs. Memphis (3/2/21)
- ▶ ER Allowed: 2, vs. ULM (3/14/21)
- ▶ Runs Allowed: 2, 2x, MR vs. ULM (3/12/21)
- ▶ Walks: 2, 3x, MR vs. ULM (3/14/21)
- ▶ Hits Allowed: 6, at ULM (3/11/20)

Pate Feb 20 Feb 24 Feb 27 Mar 02 Mar 06 Mar 14 Mar 20 Mar 23 Apr 03 Apr 06 Tatolo	Opponent vs TCU ARKANSAS STATE UCF-1 MEMPHIS BELMONT ULM AUBURN CENTRAL ARKANSAS at Florida ALCORN STATE	GS	1P 2.1 1.2 1.2 3.0 1.2 1.0 0.1 0.2 1.0	H 2 0 3 0 0 1 1 2 0 1	R 0 0 0 0 2 1 1 0	ER 0 0 0 0 0 2 1 1 0 0 0	BB 1 1 0 0 2 2 1 1 1 0	\$0 4 2 2 5 1 1 1 2 0 4	2B 0 0 0 0 0 0 1 0 0	3B 0 0 0 0 0 0	HR 0 0 0 0 0 0 0 0 0 0 0 0 0 0 0 0 0 0 0	WP 1 0 0 0 0 1 1 1 3 0 0 6	8K 0 0 0 0 0 0 0	HBP 0 0 0 0 0 0 0	1BB 0 0 0 0 0 0 0	7-3 12-1 6-5 16-4 4-3 3-8 6-5 5-2 5-6 8-1	W-L 1-0 1-0 2-0 2-0 2-0 2-0 2-0 2-0 2-0 3-0	Sv 0 0 0 0 0 0 0 0 0 0 0 0 0 0 0 0 0 0 0	0.00 0.00 0.00 0.00 0.00 1.59 2.31 2.92 2.70 2.35	NP 44 19 23 35 29 23 14 20 17 30
Totals	ALCORN STATE	0	15.1	10	4	4	9	22	2	0	0	6	0	0	0	72-38	3-0	0	2.35	<u>30</u> -

										CI	ARE	ER S	TATS	3											
Year	ERA	W	L	Арр	GS	CG	SHO	СВО	sv	IP	н	R	ER	ВВ	SO	2B	3B	HR	BF	B/Avg	WP	НВР	BK	SFA	SHA
2020	2.45	2	0	5	2	0	0	1	0	11.0	11	4	3	3	9	0	0	1	48	.244	1	0	0	0	0
2021	2.35	3	0	10	0	0	0	0	0	15.1	10	4	4	9	22	2	0	0	62	.189	6	0	0	0	0
TOTAL	2.39	5	0	15	2	0	0	1	0	26.1	21	8	7	12	31	2	0	1	110	.214	7	0	0	0	0



25 TIM ELKO



*Sr. | IF/OF | Lutz, Fla. | Hillborough HS

SEASON HIGHS

- ▶ Runs: 3, 3x, MR vs. ULM (3/13)
- ▶ Hits: 4, 2x, MR at Alabama (3/27)
- ▶ Home Runs: 2, vs. Belmont (3/7)
- ▶ RBI: 5, 3x, MR at Alabama (3/27)
- Walks: 2, 4x, MR vs. Alcorn State (3/9)
- ▶ Stolen Bases: --
- Assists: 2, 3x, MR vs. Auburn (3/21)


CAREER HIGHS

- ▶ Runs: 3, 4x, MR vs. ULM (3/13/21)
- ▶ Hits: 4, 2x, MR at Alabama (3/27)
- ▶ Home Runs: 2, vs. Belmont (3/7/21)
- ▶ **RBI**: 5, 3x, MR at Alabama (3/27/21)
- ▶ Walks: 2, 6x, MR vs. Alcorn State (3/9/21)
- Stolen Bases: 2 at Georgia State (3/14/18)
- ▶ Assists: 3 at Georgia State (3/13/18)

Pate Feb 20 Feb 21 Feb 22 Feb 24 Feb 26 Feb 27 Feb 27 Mar 02 Mar 03 Mar 05 Mar 07 Mar 09 Mar 12 Mar 12 Mar 13 Mar 14 Mar 14 Mar 19 Mar 20 Mar 21 Mar 21 Mar 20 Mar 21	Opponent vs TCU vs Texas Tech vs Texas ARKANSAS STATE UCF UCF-1 UCF-2 MEMPHIS JACKSON STATE BELMONT BELMONT BELMONT ALCORN STATE ULM ULM ULM at Louisiana Tech AUBURN AUBURN AUBURN AUBURN CENTRAL ARKANSAS at Alabama-1 at Alabama-2 at Alabama at Florida	Pos *3b	AB 4 4 4 4 2 4 4 3 3 4 4 4 4 3 3 3 4 6 4 5 4 5 4 5 4 5 4 5 4 5 4 5 4 5 4 5	R 0 1 1 1 0 0 0 0 1 2 2 0 3 3 1 3 1 0 0 1 2 1 1 0 2 0 0 0 0 0 1 2 1 1 0 2 0 0 0 0	H1010010213222221011041110411	RBI 0 0 0 0 0 1 0 2 2 2 5 0 4 3 3 5 0 2 0 0 0 3 1 1 1 0 5 0 1	2B 0 0 0 0 0 0 0 0 0 0 0 0 0 0 0 0 0 0 0	3B 0 0 0 0 0 0 0 0 0 0 0 0 0 0 0 0 0 0 0	HR 0 0 0 0 0 0 0 1 1 1 1 0 2 0 1 0 0 0 0 1 0 0 0 1 0 0 0 1 0 0 0 0	BB 0 0 0 2 0 1 1 1 2 2 2 0 1 1 0 0 0 0 0 0	SB 0 0 0 0 0 0 0 0 0 0 0 0 0 0 0 0 0 0 0	cs 000000000000000000000000000000000000	HBP SA 0 0 0 0 0 0 0 0 0 0 0 0 0 0 0 0 0 0	CO000000000000000000000000000000000000	SF (000000000000000000000000000000000000	GDP 0 0 0 0 0 0 0 0 0 0 0 0 0 0 0 0 0 0 0	K 121122000100001111001120212111	PO 1 0 1 0 0 1 0 0 1 0 1 0 1 0 1 0 1 0 1	A 0 0 0 1 1 1 1 1 1 1 0 2 1 0 0 0 2 0 0 0 0	E 0 0 0 0 0 0 0 0 0 0 0 0 0 0 0 0 0 0 0	Avg 250 125 167 143 111 136 120 172 194 250 282 310 333 347 358 333 343 343 343 341 341 341
Mar 26 Mar 27 Apr 01 Apr 02 Apr 03 Apr 05 Totals	at Alabama	*1b	5 4 4 4 3 106	2 0 0 2 0 2 7	4 1 1 3 0	5 0 1 0 1 36	1 0 0 0 0 7	0 0 0 0	1 0 0 0 0	0 0 0 1 1	0 0 0 0 0	0 0 0 0	0 0 0 0 0 0	0 0 0 0 0	0 0 0 0 0	0 0 0 0 0	1 1 2 0 1 27	5 9 6 9 1	1 1 0 0 0	0 1 0 0 0 0	.341

On base pct. .444 • Slugging pct. .660

										C	ARE	ER S	TATS	5											
Year	<u> </u>															FLD%									
2018	.216	29	11	51	10	11	3	0	1	5	17	.333	3	0	16	0	.255	1	0	2	2	16	17	2	.943
2019	.212	32	19	66	10	14	2	1	2	9	24	.364	9	1	17	1	.316	0	0	1	2	35	3	0	1.000
2020	.354	14	12	48	12	17	4	1	3	15	32	.667	2	0	13	0	.373	1	0	3	3	32	4	0	1.000
2021	.340	28	28	106	27	36	7	0	9	36	70	.660	16	4	27	2	.444	0	0	0	0	67	17	4	.955
TOTAL	.288	103	70	271	59	78	16	2	15	65	143	.528	30	5	73	3	.367	2	0	6	7	150	41	6	.970



26 DOUG NIKHAZY



Jr. | LHP/OF | Windermere, Fla. | West Orange HS

SEASON HIGHS

- ▶ IP (Start): 6.1, vs. UCF (2/26)
- ▶ IP (Relief): --
- ▶ Strikeouts: 11, at #15 Florida (4/2)
- ▶ ER Allowed: 3, vs. TCU (2/20)
- ▶ Runs Allowed: 3, vs. TCU (2/20)
- ▶ Walks: 4, vs. TCU (2/20)
- ▶ Hits Allowed: 3, 2x, MR vs. UCF (2/26)

- ▶ IP (Start): 8.0, 2x, MR vs. Clemson (6/1/19)
- ▶ IP (Relief): 1.2 vs. Long Beach State (3/2/19)
- ▶ Strikeouts: 12 vs. Princeton (3/6/20)
- ► ER Allowed: 5 at Arkansas (6/9/19)
- ▶ Runs Allowed: 5 at Arkansas (6/9/19)
- ▶ Walks: 5 at Arkansas (3/31/19)
- ▶ Hits Allowed: 10 at Arkansas (6/9/19)

Opponent	GS	IP	Н	R	ER	BB	SO	2B	3B	HR	WP	BK	HBP	IBB	Score	W-L	Sv	ERA	NP
vs TCU	*	1.2	3	3	3	4	3	2	0	0	0	0	0	0	7-3	0-0	0	16.20	55
UCF	*	6.1	3	2	2	1	9	0	0	2	0	0	1	0	2-3	0-1	0	5.62	90
BELMONT	*	5.0	2	1	1	2	10	0	0	1	Ó	0	0	0	12-4	1-1	Ó	4.15	89
at Alabama-2	*	5.0	1	0	0	2	7	1	0	0	0	0	0	0	2-0	2-1	0	3.00	78
at Florida	*	6.0	2	1	0	3	11	0	0	0	0	0	0	0	8-2	2-1	0	2.25	100
•	5	24.0	11	7	6	12	40	3	0	3	0	0	1	0	31-12	2-1	0	2.25	-
	vs TCU UCF BELMONT at Alabama-2	vs TCU * UCF * BELMONT * at Alabama-2 *	vs TCU * 1.2 UCF * 6.1 BELMONT * 5.0 at Alabama-2 * 5.0 at Florida * 6.0	vs TCU * 1.2 3 UCF * 6.1 3 BELMONT * 5.0 2 at Alabama-2 * 5.0 1 at Florida * 6.0 2	vs TCU * 1.2 3 3 UCF * 6.1 3 2 BELMONT * 5.0 2 1 at Alabama-2 * 5.0 1 0 at Florida * 6.0 2 1	vs TCU * 1.2 3 3 3 4 3 2 0 0 0 0 0 UCF * 6.1 3 2 2 1 9 0 0 2 0 0 BELMONT * 5.0 2 1 1 2 10 0 0 1 0 0 at Alabama-2 * 5.0 1 0 0 2 7 1 0 0 0 0 at Florida * 6.0 2 1 0 3 11 0 0 0 0 0	vs TCU * 1.2 3 3 3 4 3 2 0 0 0 0 0 0 UCF * 6.1 3 2 2 1 9 0 0 2 0 0 1 BELMONT * 5.0 2 1 1 2 10 0 0 1 0 0 0 at Alabama-2 * 5.0 1 0 0 2 7 1 0 0 0 0 0 at Florida * 6.0 2 1 0 3 11 0 0 0 0 0 0	vs TCU	vs TCU	vs TCU * 1.2 3 3 3 4 3 2 0 0 0 0 0 0 7-3 0-0 UCF * 6.1 3 2 2 1 9 0 0 2 0 0 1 0 2-3 0-1 BELMONT * 5.0 2 1 1 2 10 0 0 1 0 0 0 0 12-4 1-1 at Alabama-2 * 5.0 1 0 0 2 7 1 0 0 0 0 0 0 2-0 2-1 at Florida * 6.0 2 1 0 3 11 0 0 0 0 0 0 0 8-2 2-1	vs TCU * 1.2 3 3 3 4 3 2 0 0 0 0 0 0 7-3 0-0 0 UCF * 6.1 3 2 2 1 9 0 0 2 0 0 1 0 2-3 0-1 0 BELMONT * 5.0 2 1 1 2 10 0 0 1 0 0 0 0 12-4 1-1 0 at Alabama-2 * 5.0 1 0 0 2 7 1 0 0 0 0 0 0 2-0 2-1 0 at Florida * 6.0 2 1 0 3 11 0 0 0 0 0 0 0 8-2 2-1 0	vs TCU							

										CA	\RE	ER S	TATS												
Year	ERA	W	L	Арр	GS	CG	SHO	СВО	SV	IP	Н	R	ER	ВВ	SO	2B	3B	HR	BF	B/Avg	WP	НВР	BK	SFA	SHA
2019	3.31	9	3	20	14	0	0	2	1	89.2	78	34	33	33	86	16	0	10	374	.237	5	8	0	3	1
2020	2.35	3	1	4	4	0	0	2	0	23.0	9	6	6	9	31	2	0	0	85	.120	1	1	0	0	0
2021	2.25	2	1	5	5	0	0	1	0	24.0	11	7	6	12	40	3	0	3	96	.133	0	1	0	0	0
TOTAL	2.96	14	5	29	23	0	0	5	1	136.2	98	47	45	54	157	21	0	13	555	.201	6	10	0	3	1



27 TAYLOR BROADWAY

Sr. | RHP | Cypress, Texas | Tyler JC

SEASON HIGHS

▶ IP (Start): --

- ▶ IP (Relief): 4.0, vs. TCU (2/20)
- ▶ Strikeouts: 5, 2x, MR at #15 Florida (4/2)
- ▶ ER Allowed: 3, vs. ULM (3/13)
- Runs Allowed: 3, vs. ULM (3/13)
- ▶ Walks: 2, vs. Belmont (3/6)
- ▶ Hits Allowed: 4, vs. ULM (3/13)

- ▶ IP (Start): --
- ▶ IP (Relief): 4.0, vs. TCU (2/20/21)
- ▶ Strikeouts:5, 2x, MR at #15 Florida (4/2)
- ▶ ER Allowed: 3, 4x, MR vs. ULM (3/13/21)
- ▶ Runs Allowed: 3, 6x, MR vs. ULM (3/12/21)
- ▶ Walks: 2, 2x, MR vs. Belmont (3/6/21)
- ▶ Hits Allowed: 7, vs. Louisville (2/14/19)

Pate Feb 20 Feb 26 Mar 06 Mar 07 Mar 13 Mar 19 Mar 20 Mar 23 Mar 26	Opponent vs TCU UCF BELMONT BELMONT ULM AUBURN AUBURN CENTRAL ARKANSAS at Alabama-1	GS	1.0 2.0 1.0 2.0 1.0 2.0 1.0 1.0	H 1 2 0 2 4 0 1 0	R 0 1 0 1 3 0 0 0 0 0 0	ER 0 0 0 1 3 0 0 0 0 0 0	BB 0 0 2 0 1 0 0 0	\$0 5 1 4 1 2 1 1 3 2	2B 0 1 0 1 0 0 0 0	3B 0 0 0 0 0	HR 0 0 0 0 0 0 0 0 0 0 0 0 0 0 0 0 0 0 0	WP 0 0 0 0 0 0 0 0 0 0 0 0 0 0 0 0 0 0 0	8K 0 0 0 0 0 0	HBP 0 0 0 1 0 0 0	0 0 0 0 0 0 0	Score 7-3 2-3 4-3 8-7 6-5 1-0 6-5 5-2	W-L 0-0 0-0 1-0 2-0 3-0 3-0 3-0	Sv 1 1 1 1 2 3 4 5 5 6	ERA 0.00 0.00 0.00 1.12 3.60 3.27 3.00 2.77 2.63	NP 61 16 37 23 40 15 18 12
Mar 23 Mar 26 Mar 26 Apr 02 Totals		0		0 1 0 11	0 0 0 0 5	0 0 0 0	0 0 0 0	2 2 5 27	0 0 0 0	0 0 0	0 0 0 0	0 0 0 0	0 0 0	0 0 0 0	0 0 0			5 6 7 7		

										CI	IRE	ER S	TATS	5											
Year	ERA	W	L	Арр	GS	CG	SHO	СВО	sv	IP	Н	R	ER	ВВ	so	2B	3B	HR	BF	B/Avg	WP	НВР	BK	SFA	SHA
2019	6.56	1	0	15	0	0	0	1	0	23.1	32	18	17	3	23	7	1	5	104	.327	3	1	0	1	1
2020	0.56	2	0	7	0	0	0	0	0	16.0	16	3	1	3	18	3	0	0	64	.271	1	2	1	0	0
2021	2.16	3	0	11	0	0	0	2	7	16.2	11	5	4	3	27	2	0	0	63	.193	0	1	0	0	2
TOTAL	3.54	6	0	33	0	0	0	3	7	56.0	59	26	22	9	68	12	1	5	231	.276	4	4	1	1	3



28 AUSTIN MILLER



Sr. | RHP | North Liberty, Iowa | Kirkwood CC

SEASON HIGHS

- ▶ IP (Start): --
- ▶ IP (Relief): 2.0, vs. Belmont (3/7)
- ▶ Strikeouts: 3, vs. Belmont (3/7)
- ▶ ER Allowed: 2, 2x, MR at Alabama (3/27)
- ▶ Runs Allowed: 2, 2x, MR at Alabama (3/27)
- ▶ Walks: 2, vs. UCF (2/26)
- ▶ Hits Allowed: 2, 4x, MR vs. Alcorn State (4/6)

- ▶ IP (Start): --
- ▶ IP (Relief): 4.0 vs. Long Beach State (3/1/19)
- ▶ Strikeouts: 6 vs. Vanderbilt (5/26/19)
- ▶ ER Allowed: 4 at Arkansas State (5/18/18)
- ▶ Runs Allowed: 4, 2x, MR vs. Mississippi State (5/12/19)
- ► Walks: 4 vs. Vanderbilt (5/26/19)
- ▶ Hits Allowed: 4 at Arkansas (6/10/19)

Date Feb 21 Feb 26 Mar 07 Mar 13 Mar 16 Mar 20 Mar 23 Mar 27 Apr 03 Apr 06	Opponent vs Texas Tech UCF BELMONT ULM at Louisiana Tech AUBURN CENTRAL ARKANSAS at Alabama at Florida AI CORN STATE	GS	1.2 1.2 2.0 1.1 1.0 1.1 1.0 1.2 0.2	H 1 1 0 0 2 2 0 2	R 0 0 0 1 2 0 0	ER 0 0 0 1 2 0 2 0 0	BB 0 2 1 0 0 0 0	\$0 2 0 3 1 0 1 0 2 0	2B 1 0 0 0 1 0 0 0	3B 0 0 0 0 0	HR 0 0 0 0 0 2 0 1 0 0	WP 0 0 1 0 0 0 0 0 0 0 0 0 0 0 0 0 0 0 0	8K 0 0 0 0 0 0 0	HBP 0 0 0 0 0 0 0	1BB 0 0 1 0 0 0 0 0	Score 5-4 2-3 8-7 6-5 1-13 6-5 5-2 11-6 5-6 8-1	W-L 0-0 0-0 0-0 0-0 0-0 0-0 0-0 0-0	Sv 0 0 0 0 0 0	ERA 0.00 0.00 0.00 0.00 1.17 3.00 2.70 3.86 3.65 3.38	NP 30 26 29 16 15 25 7 40 14
Apr 06	ALCORN STATE		1.0	2	0	0	Ó	1	0	0	0	0	0	0	0	8-1	0-0	0	3.38	19
Totals		0	13.1	10	5	5	4	10	2	U	3	1	0	0	1	57-52	0-0	0	3.38	-

										CI	ARE	ER S	TATS												
Year	ERA	w	L	Арр	GS	CG	SHO	СВО	sv	IP	н	R	ER	ВВ	so	2B	3B	HR	BF	B/Avg	WP	НВР	BK	SFA	SHA
2018	4.02	0	0	12	0	0	0	2	0	15.2	13	8	7	3	22	3	1	2	63	.217	1	0	0	0	0
2019	3.15	5	3	32	0	0	0	1	2	54.1	40	21	19	25	62	7	1	4	228	.207	5	2	0	4	4
2020	2.08	2	0	7	0	0	0	1	0	13.0	7	3	3	5	19	1	0	3	51	.159	1	1	0	1	0
2021	3.38	0	0	10	0	0	0	0	0	13.1	10	5	5	4	10	2	0	3	50	.217	1	0	0	0	0
TOTAL	3.18	7	3	61	0	0	0	4	2	96.1	70	37	34	37	113	13	2	12	392	.204	8	3	0	5	4

#RebsBSB | 42 **OLEMISSSPORTS.COM**





Jr. | RHP | Coldwater, Miss. | Meridian CC

SEASON HIGHS

- ▶ IP (Start): --
- ▶ IP (Relief): 2.0, vs. Central Arkansas (3/23)
- ▶ Strikeouts: 3, vs. Jackson State (3/3)
- ▶ ER Allowed: 2, vs. Belmont (3/7)
- ▶ Runs Allowed: 2, vs. Belmont (3/7)
- ▶ Walks: 2, vs. UCF (2/27)
- ▶ Hits Allowed: 1, 3x, MR vs. Alcorn State (4/6)

- ▶ IP (Relief): 2.0, 2x, MR vs. Central Arkansas (3/23/21)
- ▶ Strikeouts: 3, 2x, MR vs. Jackson State (3/3/21)
- ▶ ER Allowed: 2, vs. Belmont (3/7/21)
- ▶ Runs Allowed: 2, vs. Belmont (3/7/21)
- ▶ Walks: 2, 2x, MR vs. UCF (2/27/21)
- ▶ Hits Allowed: 3 vs. Alcorn State (2/19)

Date	Opponent	GS	IP	Н	R	ER	BB	SO	2B	3B	HR	WP	BK	HBP	IBB	Score	W-L	Sv	ERA	NP
Feb 21	vs Texas Tech		0.1	0	0	0	1	0	0	0	0	0	0	0	0	5-4	0-0	1	0.00	12
Feb 27	UCF-1		0.1	1	1	1	2	1	0	0	1	0	0	0	0	6-5	0-0	1	13.50	15
Mar 03	JACKSON STATE		1.0	0	0	0	0	3	0	0	0	0	0	0	0	12-1	0-0	1	5.40	14
Mar 07	BELMONT		0.0	1	2	2	0	0	0	0	0	0	0	1	0	8-7	0-0	1	16.20	6
Mar 12	ULM		1.2	1	1	1	1	1	0	0	0	0	0	1	0	10-1	0-0	1	10.80	31
Mar 23	CENTRAL ARKANSAS		2.0	0	0	0	0	1	0	0	0	0	0	1	0	5-2	0-0	1	6.75	18
Apr 06	ALCORN STATE		1.0	1	0	0	1	2	0	0	0	0	0	0	0	8-1	0-0	1	5.68	<u> 29</u>
Totals		0	6.1	4	4	4	5	8	0	0	1	0	0	3	0	54-21	0-0	1	5.68	-

										CA	\RE	ER S	TATS	5											
Year	ERA	W	L	Арр	GS	CG	SHO	СВО	SV	IP	н	R	ER	ВВ	SO	2B	3B	HR	BF	B/Avg	WP	НВР	BK	SFA	SHA
2020	1.23	1	0	6	0	0	0	0	5	7.1	5	1	1	4	9	0	0	0	30	.192	1	0	0	0	0
2021	5.68	0	0	7	0	0	0	0	1	6.1	4	4	4	5	8	0	0	1	30	.182	0	3	0	0	0
TOTAL	3.29	1	0	13	0	0	0	0	6	13.2	9	5	5	9	17	0	0	1	60	.188	1	3	0	0	0



33 BEN VAN CLEVE



*Sr. | IF | Indianola, Miss. | Northwest Miss. CC

SEASON HIGHS

- ▶ Runs: 2, vs. Memphis (3/2)
- ▶ Hits: 3, vs. ULM (3/14)
- ▶ Home Runs: --
- ▶ RBI: 2, 3x, MR vs. Alcorn State (4/6)
- ▶ Walks: 1, 4x, MR vs. ULM (3/12)
- ▶ Stolen Bases: --
- Assists: --

CAREER HIGHS

- ▶ Runs: 2, vs. Memphis (3/2/21)
- ▶ Hits: 3, vs. ULM (3/14/21)
- ▶ Home Runs: --
- ▶ **RBI**: 2, 3x, MR vs. Alcorn State (4/6/21)
- ▶ Walks: 2, vs. Memphis (3/3/20)
- ▶ Stolen Bases: --
- Assists: --

Date Feb 20 Feb 21 Feb 22 Feb 26 Feb 27 Mar 02 Mar 05 Mar 09 Mar 10 Mar 14 Mar 14 Mar 19 Mar 20 Mar 21	Opponent vs TCU vs Texas Tech vs Texas UCF UCF-1 MEMPHIS BELMONT BELMONT BELMONT ALCORN STATE ULM ULM at Louisiana Tech AUBURN AUBURN AUBURN at Alabama-2 at Florida	Pos *dh	AB3 43333043234331233	R 1 1 1 0 1 0 0 0 0 0 0 0 0 0 0 0 0 0 0	H200110011003100200	RBI 2 0 0 0 0 0 0 0 0 1 0 0 0 0 0 0 0 0 0 0	2B 1 0 0 0 0 1 0 0 0 1 0 0 0 0 0 0 0 0 0	3B 0 0 0 0 0 0 0 0 0 0 0 0 0 0 0 0 0 0 0	HR 000000000000000000000000000000000000	BB 00 00 11 10 00 00 00 00 00 00 00 00 00	SB 000000000000000000000000000000000000	cs 0 0 0 0 0 0 0 0 0 0 0 0 0 0 0 0 0 0 0	HBP SA	c 0 0 0 0 0 0 0 0 0 0 0 0 0 0 0 0 0 0 0	SF 0 0 0 0 0 0 0 0 0 1 0 0 0 0 0 0 0 0 0	GDP 0 0 0 0 0 0 0 0 0 0 0 0 0 0 0 0	K 0 1 3 0 0 0 0 0 1 1 1 2 0 0 0 1 1 1 1 1 1 1 1	PO 0 0 0 0 0 0 0 0 0 0 0 0 0 0 0 0 0 0 0	A 0 0 0 0 0 0 0 0 0 0 0 0 0 0 0 0 0 0 0	E0000000000000000000000000000000000000	Avg .667 .286 .200 .231 .188 .211 .174 .192 .214 .194 .257 .263 .244 .238 .273 .255
Mar 21	AUBURN	ph dh/ph *dh *dh *dh <u>*dh</u> 17gs	1 2 3 3 2 4 56	0 1 0 0 0 1	0 0 0 0 1	0 0 0 0 2 8	0 0 0 0 0 0	0 0 0 0	0 0 0 0	0 0 0 0 0 0	0 0 0 0	0 0 0 0 0	0 0 0 2 1 3	0 0 0 0 0 0	0 0 0 0 0	0 0 0 0 0	0 0 1 1 0 0	0 0 0 0 0 0	0 0 0 0 0	0 0 0 0 0	.273

On base pct. .312 • Slugging pct. .286

										C/	ARE	ER S	TAT	5											
Year	Avg.	GP	GS	AB	R	Н	2B	3 B	HR	RBI	ТВ	SLG%	ВВ	НВР	so	GDP	OB %	SF	SH	SB	ATT	PO	A	E	FLD%
2020	.385	11	8	26	3	10	3	0	0	1	13	.500	6	2	4	1	.529	0	0	0	0	0	0	0	.000
2021	.232	20	17	56	7	13	3	0	0	8	16	.286	4	3	12	1	.313	1	0	0	0	0	0	0	.000
TOTAL	.280	31	25	82	10	23	6	0	0	9	29	.354	10	5	16	2	.388	1	0	0	0	0	0	0	.000

#RebsBSB | 44 **OLEMISSSPORTS.COM**





RHP | Houston, Texas | Paris JC

SEASON HIGHS

- ▶ IP (Start): 2.0, vs. Jackson State (3/3)
- ▶ IP (Relief): 2.1, at Alabama (3/26)
- ▶ Strikeouts: 3, 3x, MR at Alabama (3/26)
- ▶ ER Allowed: 3, at Alabama (3/26)
- ▶ Runs Allowed: 3, at Alabama (3/26)
- ▶ Walks: 1, vs. ULM (3/14)
- ▶ Hits Allowed: 4, at Alabama (3/26)

- ▶ IP (Start): 2.0, vs. Jackson State (3/3/21)
- ▶ IP (Relief): 5.1, vs. Florida (4/5/19)
- ▶ Strikeouts: 4, 2x, MR vs. Florida (4/5/19)
- ► ER Allowed: 5, vs. Vanderbilt (5/26/19)
- ▶ Runs Allowed: 5, vs. Vanderbilt (5/26/19)
- ▶ Walks: 1, 9x, MR vs. ULM (3/14/21)
- ▶ Hits Allowed: 5, vs. Vanderbilt (5/26/19)

Date	Opponent	GS	IP	Н	R	ER	BB	SO	2B	3B	HR	WP	BK	HBP	IBB	Score	W-L	Sv	ERA	NP
Feb 24	ARKANSAS STATE		1.0	1	0	0	0	3	1	0	0	0	0	0	0	12-1	0-0	0	0.00	13
Mar 03	JACKSON STATE	*	2.0	0	0	0	0	3	0	0	0	0	0	0	0	12-1	1-0	0	0.00	17
Mar 07	BELMONT		2.0	1	0	0	0	0	0	0	0	0	0	0	0	8-7	1-0	0	0.00	26
Mar 14	ULM		2.0	2	1	1	1	1	1	0	0	1	0	0	0	3-8	1-0	0	1.29	39
Mar 20	AUBURN		1.1	1	0	0	0	2	0	0	0	0	0	0	0	6-5	1-0	0	1.08	22
Mar 26	at Alabama-1		2.1	4	3	3	0	3	1	0	1	0	0	0	0	9-6	2-0	0	3.38	40
Apr 01	at Florida		1.0	2	2	2	0	11	0	1	0	0	0	0	0	1-4	2-0	0	4.63	<u>11</u>
Totals		1	11.2	11	6	6	1	13	3	1	1	1	0	0	0	51-32	2-0	0	4.63	-

										CI	ARE	ER S	TATS												
Year	ERA	W	L	Арр	GS	CG	SHO	СВО	SV	IP	Н	R	ER	ВВ	SO	2B	3B	HR	BF	B/Avg	WP	НВР	BK	SFA	SHA
2019	4.97	2	0	23	0	0	0	0	1	38.0	41	21	21	9	34	6	1	9	157	.291	0	1	0	3	3
2021	4.63	2	0	7	1	0	0	0	0	11.2	11	6	6	1	13	3	1	1	47	.244	1	0	0	1	0
TOTAL	4.89	4	0	30	1	0	0	0	1	49.2	52	27	27	10	47	9	2	10	204	.280	1	1	0	4	3



35 KEVIN GRAHAM



Jr. | IF/OF | O'Fallon, Mo. | Westminster Christian

SEASON HIGHS

- ▶ Runs: 3, vs. Arkansas State (2/24)
- ▶ Hits: 4, vs. ULM (3/13)
- ▶ Home Runs: 1, 4x, MR vs. ULM (3/13)
- ▶ RBI: 5, vs. North Alabama (4/5/21)
- ▶ Walks: 2, 2x, MR vs. ULM (3/14)
- ▶ Stolen Bases: 1, vs. Alcorn State (4/6/21)
- Assists: 1, 2x, MR vs. Alcorn State (3/9)

CAREER HIGHS

- ▶ Runs: 3, 2x, MR vs. Arkansas State (2/24/21)
- ▶ Hits: 4, vs. ULM (3/13/21)
- ▶ Home Runs: 1, 17x, MR vs. ULM (3/13/21)
- ▶ **RBI**: 5, vs. North Alabama (4/5/21)
- ▶ Walks: 2, 4x, MR vs. ULM (3/14/21)
- ▶ Stolen Bases: 1, 2x, MR vs. Alcorn State (4/6/21)
- ▶ **Assists**: 3, 2x, MR at LSU (5/3/19)

Date	Opponent	Pos	AB	Ŗ	H	RBI	2B	3B	HR	BB	SB	CS		SAC		GDP	K	PO	Α	E	Avg
Feb 20	vs TCU	*of	2	1	Q	0	0	0	0	2	0	0	0	0	0	0	0	Q	0	0	.000
Feb 21	vs <u>T</u> exas Tech	*of	3	Ų	1	0	0	0	0	1	0	0	0	0	0	0	0	1	0	0	.200
Feb 22	vs Texas	*of	4	1	1	2	Ŏ	Ŏ	Ŏ	Ŏ	Ŏ	Ŏ	1	Ŏ	Q	Ŏ	Ŏ	1	Ŏ	Ü	.222
Feb 24	ARKANSAS STATE	*of	4	3	3	2	Ŭ.	Q	Ŏ	Ŏ	Ŏ	Ŏ	Ŏ	Ŏ	1	Ŏ	Q	1	Ŏ	Ŭ.	.385
Feb 26	UCF	*of	4	Ũ	Ų	Ü	Ų	Ŏ	Ũ	Ŏ	Ũ	Ŏ	Ü	Ũ	Ũ	Ŏ	2	1	Ũ	Ü	.294
Feb 27	UCF-1	*of	5	Ŏ	1	Ŏ	1	Q	Ŏ	Ŏ	Ŏ	Ŏ	Ŏ	Ŏ	Ŏ	Ŏ	1	2	Ŏ	Ŭ.	.273
Feb 27	UCF-2	*of	4	Ų	Ŏ	Ŭ	Ŏ	Ŏ	Ŭ	Ų	Ŏ	Ŏ	Ŏ	Ŏ	Ŏ	Ŏ	2	1	Ŏ	Õ	.231
Mar 02	MEMPHIS	*of	4	Ţ	Ü	2	Ŭ	Ŭ	Ŭ	1	Ŭ	Ŭ	Ü	Ŏ	Ŭ	0	1	5	0	Ü	.200
Mar 03	JACKSON STATE	*of	2	2	2	3	Ŏ	Ŏ	Ŭ	Ŏ	Ŏ	Ŭ	Ŏ	Ŏ	Ŭ	Ŏ	Ų	Ŭ	Ŭ	Ŏ	.242
Mar 05	BELMONT	*of	5	4	4	Ŏ	Ŭ	Ŭ	Ų	Ŭ	Ŭ	Ŭ	Ü	Ŭ	Ŭ	Ŏ	1	2	Ŭ	Ü	.263
Mar 06	BELMONT	*of	4	1	1	3	Ŭ	Ŭ	1	Ų	Ŭ	Ú	Ü	Ŭ	Ų	Ŭ	Ŭ	3	Ų	Ŭ	.262
Mar 07	BELMONT	*of	2	Ţ	Ţ	2	Ü	Ŭ	Ţ	1	Ŭ	Ŭ	Ŭ	Ŭ	Ţ	Ŭ	Ü	3	1	Ŭ	.273
Mar 09	ALCORN STATE	*of	3	Ú	Ü	0	Ü	Ü	U	ı	Ų	Ü	Ü	Ŭ	Ü	Ü	Ų	-	ı	Ü	.255
Mar 12	ULM	*of	4	2	3	Į.	Ü	Ŭ	1	Ŭ	Ŭ	Ŭ	Ŭ	Ŭ	Ŭ	Ŭ	ı	Ĺ	Ŭ	Ŭ	.294
Mar 13	ULM	*1b	5	4	4	4	Ų	Ü	ı	Ü	Ų	Ü	Ü	Ŭ	Ü	Ü	Ü	b	Ü	Ü	.339
Mar 14	ULM	*of	4	1	ı	Ŏ	1	Ŭ	Ü	2	Ų	Ŭ	Ŭ	Ŭ	Ü	Ü	Ų	2	Ŭ	0	.345
Mar 16	at Louisiana Tech	*of/1b	4	ı	4	Ŏ	ı	Ŭ	Ü	Ü	Ų	Ú	Ŭ	Ŭ	Ü	Ü	ı	ວ	Ŭ	ļ	.355
Mar 19	AUBURN	*of	J 1	0	1	Ŭ	0	0	Ü	1	Ŭ	Ü	Ŭ	Ŭ	0	0	0	ى 1	Ŭ	Ŭ	.354
Mar 20 Mar 21	AUBURN AUBURN	*of *of	4	1	S	V	1	0	Ü	ı	Ü	Ü	Ŭ	V	0	0	1	1	Ŭ	Ŭ	.377
Mar 23	CENTRAL ARKANSAS	*of	4	Ų	4	1	Ų	0	0	0	0	0	0	0	0	Ŭ	1	5	Ŭ	Ŏ	.384 .377
Mar 26	at Alabama-1	*of	4	1	1		0	0	0	0	0	0	0	0	0	0	1	2	0	0	.366
Mar 26	at Alabama-2	*of	3	Ų	- 1	1	0	0	0	0	Ů	0	0	Ŏ	0	0	Ų	ა 1	0	Ŏ	.360
Mar 27	at Alabama	*of	5	1	١		0	0	0	0	0	0	1	0	0	0	0	6	0	0	.341
Apr 01	at Florida	*of	1	Λ.	1	ň	0	Ŏ	Ů	0	ň	Ŏ	ή.	ň	ň	0	3	1	ň	ď	.337
Apr 02	at Florida	*of	7	1	2	ň	2	ň	ň	1	ň	ň	ň	ň	ň	1	ñ	2	ň	ň	.343
Apr 03	at Florida	*of	5	1	2	ň	6	0	0	Ų	0	0	Ŏ	ň	0	Ų	0	1	ň	Ŏ	.356
Apr 05	NORTH ALABAMA	*of	3	2	2	5	1	ň	1	1	ñ	ñ	ň	0	1	Ŏ	ň	Ų	ň	0	.364
Apr 06	ALCORN STATE	*of	3	1	0	0	0	0	0	1	1	0	0	0	0	0	0	3	0	0	355
Totals	ALCONINGIAIL	29gs	110	27	39	26	7	0	5	12	+	ň	2	ñ	3	1	15	58	2	1	.3 <u>55</u> .355
iolais		2093	110	<u> </u>	00	20	- 1	U	J	12	- 1	U		U	J		10	50			.000

On base pct. .417 • Slugging pct. .555

										C	ARE	ER ST	ΑK	5											
Year	Avg.	GP	GS	AB	R	Н	2B	3B	HR	RBI	ТВ	SLG%	ВВ	НВР	so	GDP	OB %	SF	SH	SB	ATT	PO	A	Е	FLD%
2019	.250	55	38	152	28	38	7	1	10	34	77	.507	14	4	43	3	.324	3	0	0	0	141	17	3	.981
2020	.237	13	11	38	11	9	4	0	3	9	22	.579	5	1	10	0	.326	2	0	1	1	16	2	0	1.000
2021	.355	29	29	110	27	39	7	0	5	26	61	.555	12	2	15	1	.417	3	0	1	1	58	2	1	.984
TOTAL	.287	97	78	300	66	86	18	1	18	69	160	.533	31	7	68	4	.358	8	0	2	2	215	21	4	.983

#RebsBSB | 46 **OLEMISSSPORTS.COM**



Jr. | RHP | Cottondale, Ala. | Columbia State CC

SEASON HIGHS

▶ IP (Start):

▶ IP (Relief): 2.0, vs. Texas (2/22)

▶ Strikeouts: 3, vs. Texas (2/22)

▶ ER Allowed: 2, vs. La Tech (3/16)

▶ Runs Allowed: 2, vs. La Tech (3/16)

▶ Walks: 2, vs. La Tech (3/16)

▶ Hits Allowed: 2, vs. Jackson State (3/3)

CAREER HIGHS

▶ IP (Start):

▶ IP (Relief): 2.0, vs. Texas (2/22)

▶ Strikeouts: 3, vs. Texas (2/22)

▶ ER Allowed: 2, vs. La Tech (3/16)

▶ Runs Allowed: 2, vs. La Tech (3/16)

▶ Walks: 2, vs. La Tech (3/16)

▶ Hits Allowed: 2, vs. Jackson State (3/3)

Date	Opponent	GS	IP	Н	R	ER	BB	SO	2B	3B	HR	WP	BK	HBP	IBB	Score	W-L	Sv	ERA	NP
Feb 22	vs Texas		2.0	1	0	0	0	3	1	0	0	0	0	0	0	8-1	0-0	0	0.00	27
Feb 27	UCF-2		0.0	1	0	0	1	0	0	0	0	0	0	1	0	2-7	0-0	0	0.00	13
Mar 03	JACKSON STATE		1.0	2	1	0	0	2	0	0	0	0	0	0	0	12-1	0-0	0	0.00	26
Mar 09	ALCORN STATE		1.0	0	0	0	0	2	0	0	0	0	0	0	0	11-1	0-0	0	0.00	14
Mar 14	ULM		1.2	1	0	0	0	0	0	0	0	0	0	0	0	3-8	0-0	0	0.00	17
Mar 16	at Louisiana Tech		0.1	1	2	2	2	1	1	0	0	0	0	1	0	1-13	0-0	0	3.00	22
Totals		0	6.0	6	3	2	3	8	2	0	0	0	0	2	0	37-31	0-0	0	3.00	_



38 LOGAN SAVELL



So. | RHP | Madison, Miss. | Madison Central HS

SEASON HIGHS

- ▶ IP (Start): --
- ▶ IP (Relief): 0.2, vs. Auburn (3/21)
- ▶ Strikeouts: 1, vs. Auburn (3/21)
- ▶ ER Allowed: 3, vs. La Tech (3/16)
- ▶ Runs Allowed: 3, vs. La Tech (3/16)
- ▶ Walks: --
- ▶ Hits Allowed: 3, 2x, MR vs. Auburn (3/21)

- ▶ IP (Start): --
- ▶ IP (Relief): 1.0, 3x, MR at ULM (3/11/20)
- ▶ Strikeouts: 2 vs. Alcorn State (2/19)
- ► ER Allowed: 3, at La Tech (3/16/21)
- ▶ Runs Allowed: 3, 2x, MR at La Tech (3/16/21)
- ▶ Walks: 1 vs. Indiana (3/1)
- ▶ Hits Allowed: 4 at ULM (3/11/20)

Date	Opponent	GS	IΡ	Н	R	ER	BB	SO	2B	3B	HR	WP	BK	HBP	IBB	Score	W-L	Sv I	ERA	NP
Mar 16	at Louisiana Tech		0.0	3	3	3	0	0	0	0	0	0	0	0	0	1-13	0-0	0 999	9.00	15
Mar 21	AUBURN		0.2	3	2	0	0	1	0	0	1	0	0	0	0	19-11	0-0		0.50	13
Totals		0	0.2	6	5	3	0	1	0	0	1	0	0	0	0	20-24	0-0	0 40).50	

										C	ARE	ER S	TATS	5											
Year	ERA	W	L	Арр	GS	CG	SHO	СВО	sv	IP	н	R	ER	ВВ	SO	2B	3B	HR	BF	B/Avg	WP	НВР	BK	SFA	SHA
2020	10.80	0	0	5	0	0	0	1	0	3.1	5	5	4	1	4	1	0	1	17	.333	0	1	0	0	0
2021	40.50	0	0	2	0	0	0	0	0	0.2	6	5	3	0	1	0	0	1	8	.750	0	0	0	0	0
TOTAL	15.75	0	0	7	0	0	0	1	0	4.0	11	10	7	1	5	1	0	2	25	.478	0	1	0	0	0



40 GARRETT WOOD



Jr. | IF | Claremore, Okla. | Johnson County CC

SEASON HIGHS

- ▶ Runs: 1, 4x, MR vs. North Alabama (3/27)
- ▶ Hits:
- ▶ Home Runs:
- ▶ RBI:
- ▶ Walks: 1, 6x, MR vs. Alcon State (4/6)
- ▶ Stolen Bases:
- ▶ Assists: 2, vs. Belmont (3/7)

CAREER HIGHS

- ▶ Runs: 1, 4x, MR vs. North Alabama (3/27)
- Hits:
- ▶ Home Runs:
- ▶ RBI:
- ▶ Walks: 1, 6x, MR vs. Alcon State (4/6)
- ▶ Stolen Bases:
- ▶ Assists: 2, vs. Belmont (3/7)

Pate Feb 22 Feb 24 Feb 26 Mar 02 Mar 05 Mar 06 Mar 07 Mar 12 Mar 16 Mar 21 Mar 26 Mar 27 Apr 05 Apr 05 Apr 06 Totals	Opponent vs Texas ARKANSAS STATE UCF MEMPHIS BELMONT BELMONT BELMONT ULM at Louisiana Tech AUBURN at Alabama-1 at Alabama-2 at Alabama NORTH ALABAMA ALCORN STATE	Pos pr/2b ph/3b *2b 2b ph/2b 2b ph 2b/ph 2b pr/2b ph/2b 2b	AB 0 0 2 1 1 0 2 0 1 2 0 1 0	R 1 0 0 0 0 0 0 0 0 0 0 1 1 0	H 0 0 0 0 0 0 0 0 0 0 0 0 0 0 0 0 0 0 0	RBI 0 0 0 0 0 0 0 0 0 0 0 0 0 0 0 0 0 0 0	2B 0 0 0 0 0 0 0 0 0 0 0 0 0	3B 0 0 0 0 0 0 0 0 0 0 0 0 0 0	HR 00 00 00 00 00 00 00 00	BB 1 1 0 0 0 0 1 1 0 0 0 0 1 1 6	\$B 00 00 00 00 00 00 00 00 00	CS 0 0 0 0 0 0 0 0 0 0 0 0 0 0 0 0 0 0 0	HBP 00 00 00 00 00 00 00 00 00 00 00 00 00	SAC 0 0 0 0 0 0 0 0 0 0 0 0 0 0 0 0 0 0 0	SF 0 0 0 0 0 0 0 0 0 0 0 0 0 0 0	GDP 0 0 0 0 0 0 0 0 0 0 0 0 0 0 0 0 0 0 0	K 0 0 0 1 0 0 0 0 0 0 0 0	PO 0 2 0 0 0 3 0 0 1 0 0 0 0 6	A 0 0 1 0 1 2 1 0 1 0 1 0 1 0	E 0 0 0 0 0 0 0 0 0 0 0 0 0 0 0 0 0 0 0	Avg .000 .000 .000 .000 .000 .000 .000 .0
Totals		2gs	10	4	0	0	0	0	0	6	0	0	0	0	0	1	1	6	8	0	.000

On base pct. .375 • Slugging pct. .000



43 COLE BAKER



NP 20 34

0.00 9.00 9.00

So. | RHP | Hoover, Ala. | Hoover HS

SEASON HIGHS

▶ IP (Start): --

▶ IP (Relief): 1.2, vs. UCF (2/27)

▶ Strikeouts: 4, vs. UCF (2/27)

▶ ER Allowed: 2, vs. Belmont (3/5)

▶ Runs Allowed: 3, vs. Belmont (3/5)

▶ Walks: 3, vs. Belmont (3/5)

▶ Hits Allowed: 1, vs. Belmont (3/5)

CAREER HIGHS

0-0 0-0 0-0

▶ IP (Start): --

▶ IP (Relief): 1.2, vs. UCF (2/27)

▶ Strikeouts: 4, vs. UCF (2/27)

▶ ER Allowed: 2, vs. Belmont (3/5)

▶ Runs Allowed: 3, vs. Belmont (3/5)

▶ Walks: 3, vs. Belmont (3/5)

▶ Hits Allowed: 1, vs. Belmont (3/5)

Date	Opponent	GS	IP	Н	R	ER	BB	SO	2B	3B	HR	WP	BK	HBP	IBB	S
Feb 27	UCF-2		1.2	0	0	0	0	4	0	0	0	0	0	0	0	
Mar 05	BELMONT		0.1	1	3	2	3	0	0	0	0	2	0	0	0	1
Totals		0	2.0	1	3	2	3	4	0	0	0	2	0	0	0	1



44 LUKE BAKER



Fr. | LHP | Gainesville, Fla. | F.W. Buchholz

SEASON HIGHS

▶ IP (Start):

- ▶ IP (Relief): 1.0, 2x, MR vs. Jackson State (3/3)
- ▶ Strikeouts: 2, 3x, MR vs. Alcorn State (3/9)
- ▶ ER Allowed: 4, vs. Auburn (3/21)
- Runs Allowed: 7, vs. Auburn (3/21)
- ▶ Walks: 1, vs. Auburn (3/21)
- ▶ Hits Allowed: 5, vs. Auburn (3/21)

CAREER HIGHS

▶ IP (Start):

- ▶ IP (Relief): 1.0, 2x, MR vs. Jackson State (3/3)
- ▶ Strikeouts: 2, 3x, MR vs. Alcorn State (3/9)
- ▶ ER Allowed: 4, vs. Auburn (3/21)
- ▶ Runs Allowed: 7, vs. Auburn (3/21)
- ▶ Walks: 1, vs. Auburn (3/21)
- ▶ Hits Allowed: 5, vs. Auburn (3/21)

Date	Opponent	GS	IΡ	Н	R	ER	BB	SO	2B	3B	HR	WP	BK	HBP	IBB	Score	W-L	Sv	ERA	NP
Feb 21	vs Texas Tech		0.0	1	0	0	0	0	0	0	0	0	0	0	0	5-4	0-0	0	0.00	3
Feb 27	UCF-2		1.0	2	3	3	0	2	1	0	0	0	0	1	0	2-7	0-0	0	27.00	20
Mar 03	JACKSON STATE		1.0	2	0	0	0	2	0	0	0	1	0	0	0	12-1	0-0	0	13.50	27
Mar 09	ALCORN STATE		1.0	1	1	1	0	2	0	0	1	0	0	0	0	11-1	0-0	0	12.00	12
Mar 21	AUBURN		0.0	5	7	4	1	0	2	0	0	0	0	0	0	19-11	0-0	0	24.00	25
Totals		0	3.0	11	11	8	1	6	3	0	1	1	0	1	0	49-24	0-0	0	24.00	-



49 CODY ADCOCK



Fr. | RHP | Texarkana, Ark. | Arkansas HS

SEASON HIGHS

- ▶ IP (Start):
- ▶ IP (Relief): 2.0, 2x, MR vs. North Alabama (4/5/21)
- ▶ Strikeouts: 3, vs. Arkansas State (2/24)
- ▶ ER Allowed: 2 vs. North Alabama (4/5/21)
- ▶ Runs Allowed: 4, at La Tech (3/16)
- ▶ Walks: 2, vs. UCF (2/27)
- ▶ Hits Allowed: 3, 2x, MR vs. North Alabama (4/5/21)

- ▶ IP (Start):
- ▶ IP (Relief): 2.0, 2x, MR vs. North Alabama (4/5/21)
- ▶ Strikeouts: 3, vs. Arkansas State (2/24)
- ▶ ER Allowed: 2 vs. North Alabama (4/5/21)
- ▶ Runs Allowed: 4, at La Tech (3/16)
- ▶ Walks: 2, vs. UCF (2/27)
- ▶ Hits Allowed: 3, 2x, MR vs. North Alabama (4/5/21)

Date	Opponent	GS	IP	Н	R	ER	BB	SO	2B	3B	HR	WP	BK	HBP	IBB	Score	W-L	Sv	ERA	NP
Feb 24	ARKANSAS STATE		1.0	0	0	0	0	3	0	0	0	0	0	0	0	12-1	0-0	0	0.00	17
Feb 27	UCF-2		0.2	1	0	0	2	0	0	0	0	0	0	0	0	2-7	0-0	0	0.00	25
Mar 05	BELMONT		2.0	2	0	0	1	2	1	0	0	0	0	0	0	12-4	0-0	0	0.00	39
Mar 09	ALCORN STATE		1.0	1	0	0	0	2	0	0	0	0	0	0	0	11-1	0-0	0	0.00	19
Mar 16	at Louisiana Tech		0.2	3	4	0	1	1	1	0	0	0	0	0	0	1-13	0-0	0	0.00	24
Apr 05	NORTH ALABAMA		2.0	3	2	2	1	2	0	0	1	0	0	0	0	20-6	0-0	0	2.45	39
Totals		0	7.1	10	6	2	5	10	2	0	1	0	0	0	0	58-32	0-0	0	2.45	-



55 WES BURTON



So. | RHP | Santa Monica, Calif. | Windward School

SEASON HIGHS

- ▶ IP (Start): --
- ▶ IP (Relief): 1.2, vs. Arkansas State (2/25)
- Strikeouts: 3, vs. Alcorn State (4/6/21)
- ▶ ER Allowed: 1, vs. Belmont (3/7)
- ▶ Runs Allowed: 1, vs. Belmont (3/7)
- ▶ Walks: 2, vs. Belmont (3/7)
- ▶ Hits Allowed: 1, 3x, MR vs. Alcorn State (4/6)

- ▶ IP (Start): 1.2, vs. Southern Miss (2/25/20)
- ▶ IP (Relief): 2.1, vs. Louisville (2/16/20)
- ▶ Strikeouts: 3, 2x, MR vs. Alcorn State (4/6/21)
- ▶ ER Allowed: 1, 2x, MR vs. Belmont (3/7/21)
- ▶ Runs Allowed: 1, 2x, MR vs. Belmont (3/7/21)
- ▶ Walks: 2, 2x, MR vs. Belmont (3/7/21)
- ▶ Hits Allowed: 2 vs. Memphis (3/3/20)

Date	Opponent	GS	IΡ	Н	R	ER	BB	SO	2B	3B	HR	WP	BK	HBP	IBB	Score	W-L	Sv	ERA	NP
Feb 24	ARKANSAS STATE		1.0	0	0	0	0	2	0	0	0	0	0	0	0	12-1	0-0	0	0.00	11
Mar 03	JACKSON STATE		1.0	1	0	0	0	2	0	0	0	0	0	0	0	12-1	0-0	0	0.00	18
Mar 07	BELMONT		0.0	0	1	1	2	0	0	0	0	0	0	0	0	8-7	0-0	0	4.50	13
Mar 09	ALCORN STATE		1.0	0	0	0	0	2	0	0	0	0	0	0	0	11-1	0-0	0	3.00	11
Mar 14	ULM		1.0	1	0	0	1	1	0	0	0	0	0	0	0	3-8	0-0	0	2.25	23
Mar 21	AUBURN		1.0	0	0	0	1	2	0	0	0	0	0	0	0	19-11	0-0	0	1.80	20
Mar 27	at Alabama		0.1	0	0	0	0	0	0	0	0	0	0	0	0	11-6	0-0	0	1.69	8
Apr 06	ALCORN STATE		1.0	1	0	0	0	3	0	0	0	0	0	0	0	8-1	0-0	0	1.42	18
Totals		0	6.1	3	1	1	4	12	0	0	0	0	0	0	0	84-36	0-0	0	1.42	-

	CAREER STATS																								
Year	ERA	W	L	Арр	GS	CG	SHO	СВО	SV	IP	н	R	ER	ВВ	SO	2B	3B	HR	BF	B/Avg	WP	НВР	BK	SFA	SHA
2020	1.42	1	0	4	1	0	0	0	0	6.1	3	1	1	5	7	1	0	0	29	.136	0	2	0	0	0
2021	1.42	0	0	8	0	0	0	0	0	6.1	3	1	1	4	12	0	0	0	26	.136	0	0	0	0	0
TOTAL	1.42	1	0	12	1	0	0	0	0	12.2	6	2	2	9	19	1	0	0	55	.136	0	2	0	0	0

OLEMISSSPORTS.COM



1 • Peyton Chatagnier So. • IF/OF • 1L Cypress, Texas Cy-Fair HS



2 • Derek Diamond So. • RHP/IF • 1L Ramona, Calif. Ramona HS



3 • Hudson Sapp Fr. • OF • HS Dawsonville, Ga. Dawson County



4 • Knox Loposer Jr. • C • 2L Madison, Miss. Jackson Prep



6 • Cade Sammons So. • OF • 1L Jackson, Tenn. Univ. School of Jackson



7 • Jacob Gonzalez Fr. • IF • HS Glendora, Calif. Glendora



8 • Justin Bench Jr. • IF/OF • 2L Redington Beach, Fla. Calvary Christian



9 · Havden Leatherwood *Sr. • OF • 1L Collierville, Tenn. Northwest Mississippi CC



10 • John Rhys Plumlee So. • OF • 1L Hattiesburg, Miss. Oak Grove



12 • Greer Holston Sr. • RHP • 4L Long Beach, Miss. IMG Academy



13 · Hayden Dunhurst So. • C • 1L Carriere, Miss. Pearl River Central



14 • Trey LaFleur So. • OF/IF • 1L Pensacola, Fla. J.M. Tate



16 • TJ McCants Fr. • IF • HS Cantonment, Fla. Pensacola Catholic



17 • Gunnar Hoglund Jr. • RHP/IF • 2L Hudson, Fla. Dayspring Christian



18 • Mitch Murrell So. • RHP • 1L Ocean Springs, Miss. Ocean Springs



19 · Cael Baker *Sr. • IF/C • 1L Gahanna, Ohio Wabash Valley College



20 • Calvin Harris Fr. • C • HS Peosta, Iowa Western Dubuque



21 • Drew McDaniel So. • RHP • 1L Lafayette, La. Saint Thomas More



22 • Max Cioffi *Sr. • RHP • 3L Chicago, III. Saint Patrick



23 • Josh Mallitz Fr. • RHP • HS Tampa, Fla. Tampa Jesuit



24 • Jackson Kimbrell So. • LHP • 1L Birmingham, Ala. Oak Mountain



25 • Tim Flko *Sr. • IF/OF • 3L Lutz, Fla. Hillsborough



26 • Doug Nikhazy Jr. • LHP/OF • 2L Windermere, Fla. West Orange



27 • Taylor Broadway Sr. • RHP • 2L Cypress, Texas Tyler JC



28 • Austin Miller Sr. • RHP • 3L North Liberty, Iowa Kirkwood CC



29 • Braden Forsyth Jr. • RHP • 1L Coldwater, Miss. Meridian CC



32 • Kemp Alderman Fr. • UT/RHP • HS Decatur, Miss. Newton County Academy



33 • Ben Van Cleve *Sr. • IF • 1L Indianola, Miss. Northwest Mississippi CC



34 • Tyler Myers Sr. • RHP • 1L Houston, Texas Paris JC



35 • Kevin Graham Jr. • IF/OF • 2L O'Fallon, Mo. Westminster Christian



Jr. • RHP • JC Cottondale, Ala. Brookwood



38 • Logan Savell So. • RHP • 1L Madison, Miss. Madison Central HS



39 • Jack Dougherty Fr. • RHP • HS Collierville, Tenn. Collierville



40 • Garrett Wood Jr. • IF • JC Claremore, Okla. Johnson County CC



43 • Cole Baker Fr. • RHP • 1L Hoover, Ala. Hoover



44 • Luke Baker Fr. • LHP • HS Gainesville, Fla. F.W. Buchholz



45 • Jacob Payne Fr. • RHP • HS Madison, Miss. Madison Central



47 • Luke Lyon Fr. • RHP • HS Hattiesburg, Miss. Oak Grove



48 • Jerrion Ealy Fr. • OF • 1L Walnut Grove, Miss. Jackson Prep



49 • Cody Adcock Fr. • RHP • HS Texarkana, Ark. Arkansas HS



55 • Wes Burton So. • RHP • 1L Santa Monica, Calif. Windward School



5 • Mike Bianco Head Coach 21st Season



15 • Carl Lafferty Assistant Coach 15th Season



30 • Mike Clement Assistant Coach 7th Season



36 • Chris Cleary Volunteer Assistant Coach 3rd Season