

2022 AUBURN BASEBALL

AUBURN ATHLETICS COMMUNICATIONS: 392 SOUTH DONAHUE DRIVE || AUBURN, AL 36849 || AUBURNTIGERS.COM || @AUBURN_BASEBALL

20	22 SCH	EDULE	
Day	Date	Opponent	Time/Result
Fri	Feb. 18	vs. Oklahoma	L, 0-3
Sat	Feb. 19	vs. #12 Texas Tech	W, 2-1
Sun	Feb. 20	vs. Kansas State	W, 12-1
WED	FEB. 23	TROY	W, 13-1
FRI	FEB. 25	YALE	W, 9-o
SAT	FEB. 26	YALE	W, 4-3
SAT	FEB. 26	YALE	L, 4-5 (10)
TUE	MAR. 1	ALABAMA STATE	W, 13-7
WED	MAR. 2	UAB	W, 16-1
FRI	MAR. 4	RHODE ISLAND	W, 7-2
SAT	MAR. 5	RHODE ISLAND	W, 16-0
SAT	MAR. 5	RHODE ISLAND	W, 12-0
SUN	MAR. 6	RHODE ISLAND	W, 14-1
Wed	Mar. 9	vs. Tennessee Tech	W, 4-3
FRI	MAR. 11	MIDDLE TENNESSEE	L, 8-10
SAT	MAR. 12	MIDDLE TENNESSEE	W, 10-7
SUN	MAR. 13	MIDDLE TENNESSEE	L, 3-4 (8)
THU	MAR. 17	#1 OLE MISS	L, 6-13
FRI	MAR. 18	#1 OLE MISS	W, 19-5
SAT	MAR. 19	#1 OLE MISS	L, 2-15
Tue	Mar. 22	vs. South Alabama	W, 13-12
Fri	Mar. 25	at Texas A&M	W, 6-5 (10)
Sat	Mar. 26	at Texas A&M	L, 4-5 (11)
Sun	Mar. 27	at Texas A&M	W, 13-9
TUE	MAR. 29	JACKSONVILLE STATE	L, 2-5
Thu	Mar. 31	at #12 LSU	W, 6-5
Fri	Apr. 1	at #12 LSU	L, 2-9
Sat	Apr. 2	at #12 LSU	W, 6-4
Tue	Apr. 5	at UAB	W, 6-4
FRI	APR. 8	#12 VANDERBILT	W, 5-1
SAT	APR. 9	#12 VANDERBILT	L, 4-19
SUN	APR. 10	#12 VANDERBILT	W, 8-2
TUE	APR. 12	SAMFORD	W, 4-1
Thu	Apr. 14	at Miss. State	L, 6-7
Fri	Apr. 15	at Miss. State	L, 5-9
Sat	Apr. 16	at Miss. State	W, 3-2
TUE	APR. 19	ALABAMA STATE	W, 6-5 (10)
WED	APR. 20	KENNESAW STATE	W, 14-1
FRI	APR. 22	SOUTH CAROLINA	W, 6-3
SAT	APR. 23	SOUTH CAROLINA	W, 8-6
SUN	APR. 24	SOUTH CAROLINA	W, 2-0
Tue	Apr. 26	at Jacksonville State	W, 8-4
Fri	Apr. 29	at #1 Tennessee	L, 4-17
Sat	Apr. 30	at #1 Tennessee	W, 8-6
Sun FRI	Apr. 31	at #1 Tennessee	L, 3-5 6 PM
SAT	MAY 6 MAY 7	#3 ARKANSAS #3 ARKANSAS	4:30 PM
SUN	MAY 8	#3 ARKANSAS	4:30 PM 1 PM
Tue	May 10	at Troy	6 pm
FRI	MAY 13	ALABAMA	7:30 PM
SAT	MAY 14	ALABAMA	2 PM
SUN	MAY 15	ALABAMA	3 PM
Tue	May 17	at Samford	6 pm
Thu	May 19	at Kentucky	5:30 pm
Fri	May 20	at Kentucky at Kentucky	5:30 pm
Sat	May 21	at Kentucky	1 pm
	SEASON	y	· P.II
May 2		SEC Tournament	TBA
June 3		NCAA Regionals	TBA
June 1		NCAA Regionals	TBA
June 1		College World Series	TBA
juile I	, 4,	conege vvoliu Jenes	IDA

Home games in **BOLD CAPS**

All home games at Plainsman Park | All times central ^ SEC Tournament



GAMES 46-48 AUBURN, ALA. (Samford Stadium-Hitchock Field at Plainsman Park)



#18 **AUBURN** TIGERS (31-14, 12-9 SEC)

Head Coach: Butch Thompson (Birmingham-Southern, 1992)

Career Record: 249-177 (8th season) | Record at Auburn: 210-156 (7th season)



#3 ARKANSAS RAZORBACKS (34-11, 14-7 SEC)

Head Coach: Dave Van Horn (Arkansas, 1988)

Career Record: 1,104-570 (28th season) | Record at Arkansas: 784-413 (20th season)

» OUICK HITTERS

- Auburn enters the weekend tied for second in the SEC West, two games behind Arkansas, and tied for third in the league standings overall.
- The Tigers are 19-7 at home, including 6-3 in SEC play, and have won seven straight home games dating back to Apr. 10.
- The team has outscored its opponents 48-18 while hitting .310 and turning in a 1.69 ERA during the home winning streak.
- Auburn has won 16 games in which it has trailed this season.
- The Tigers are 7-6 against ranked opponents this season with all 13 games against top-12 teams.
- Arkansas represents Auburn's third opponent ranked in the top three this season.
- The all-time series between Auburn and Arkansas is tied, 48-48, with the Tigers holding a 24-18 advantage in games played at Plainsman Park.
- The Tigers are looking for the first series win against the Razorbacks since 2017.

PITCHING MATCHUP		
AUBURN	ARKANSAS	
FRI JR RHP Mason Barnett	(2-1, 4.19) vs. SR RHP Connor Noland	(5-3, 2.77)
SAT JR RHP Trace Bright	(2-4, 4.29) vs. FR LHP Hagen Smith	(6-2, 3.75)
SUN SO RHP Joseph Gonzalez	(6-1, 2.30) vs. SO RHP Jaxon Wiggins	(5-1, 5.75)

GAME INFO

Date: Friday-Sunday, May 6-8, 2022
Game Time: 7 p.m. / 4:30 p.m. / 1 p.m. CT
Site: Auburn, Ala. / Plainsman Park (4,096)
TV: SEC Network+ (Fri/Sun) / SEC Network (Sat)
Talent (Fri): Wiley Ballard (pxp), Mark Fuller (color)
Talent (Sat): Mike Morgan (pxp), Todd Walker (color)
Talent (Sun): Wiley Ballard (pxp), Gregg Olson (color)
Radio: 93.9 FM | AuburnTigers.com

Talent: Andy Burcham, Brad Law
Live Stats: StatBroadcast.com
Twitter Updates: @AuburnBaseball
Postgame Recap: AuburnTigers.com
Series History: Series tied, 48-48
Auburn: Auburn leads, 24-18
Fayetteville: Auburn trails, 19-26
Neutral: Auburn leads, 5-4

Last Meeting: Arkansas 6, Auburn 5 (4/3/21)

AUBURN 31-14, 12-9 SEC

Team Leaders

Runs: Two tied (40)
2B: Two tied (15)
HR: SR IF Sonny DiChiara (13)
RBI: SR IF Sonny DiChiara (40)
Stolen Bases: R-JR IF Blake Rambusch (13-18)

ARKANSAS 34-11, 14-7 SEC

Team Leaders

Batting Average:
Runs:
2B:
HR:
RBI:
SO IF/OF Cayden Wallace (42)
JR IF Robert Moore (13)
FR IF Robert Moore (11)
SR IF/OF Brady Slavens (43)
Stolen Bases:
SO IF/OF Cayden Wallace (10-11)

POT	POTENTIAL STARTING LINEUP											
Pos.	#	Player	AVG	AB	R	Н	2B	3B	HR	RBI	SB-SBA	BB
С	28	Nate LaRue	.235	85	13	20	4	0	4	21	2-2	9
1B	17	Sonny DiChiara	.436	133	40	58	15	0	13	40	0-0	50
2B	7	Cole Foster	.258	128	26	33	4	0	6	28	0-1	20
3B	11	Blake Rambusch	.362	185	40	67	9	1	3	32	13-18	20
SS	4	Brody Moore	.271	170	30	46	8	0	3	24	3-5	19
LF	19	Brooks Carlson	.300	110	24	33	4	0	3	19	0-0	13
CF	5	Kason Howell	.302	179	38	54	15	2	2	28	9-10	20
RF	27	Bobby Peirce	.316	79	13	25	2	3	4	16	2-3	6
DH	16	Cam Hill	.293	92	15	27	7	0	0	16	0-1	12



AUBURN'S RECORD WHEN...

AOBORN 5 RECORD WHEN		Under
	2022	Thompson
Overall	31-14	210-156
SEC	12-9	75-95
Non-Conference	19-5	123-50
Postseason	0-0	15-14
Home	19-7	140-70
Away	8-6	50-67
Neutral	4-1	18-17
Current streak	L1	<u>L1</u>
Last 5 games	3-2	3-2
Last 10 games	8-2	8-2
Situational:		
AU scores first	16-3	139-51
Opp. scores first	15-11	71-105
AU scores 4+ runs	28-8	190-71
AU scores 3 runs or less	3-6	20-85
AU leads after 7 innings	24-2	169-1 <u>6</u>
8 innings	26-2	190-14
AU trails after 7 innings	4-9	16-112
8 innings	3-10	7-122
Game tied after 7 innings	2-2	20-24
8 innings	1-1	6-14
Extra Innings	2-3	11-18
1-run games	8-4	44-43
2-run games	5-2	26-16
3-run games	3-2	23-20
Games decided by 5+ runs	12-5	96-48
vs. LH Starter	6-3	61-49
vs. RH Starter	25-11	150-106
More hits than opponent	20-4	154-29
Fewer hits than opponent	7-9	<u>36-116</u>
Hits are tied	4-1 19-5	18-12
AU has 10+ hits Opp. has 10+ hits	8-7	<u>127-61</u> 51-97
Hit a home run	19-8	136-65
Opp. hits a home run	14-12	89-101
AU quality start	6-2	67-22
Opp. quality start	1-1	26-56
AU commits no errors	14-3	91-39
Opp. commits no error	13-6	58-78
By Day: Sunday	6-2	34-28
Monday	0-0	1-2
Tuesday	6-1	43-17
Wednesday	4-0	18-6
Thursday	1-2	8-16
Friday	5-5	50-37
Saturday	8-4	53-48
Day Games (first pitch before 6 p.m.)	13-7	119-82
Night Games (first pitch after 6 p.m.)	18-7	92-74
Doubleheaders	4-2	25-15
D. Manth.		
By Month: February	5-2	45-14
March	13-6	74-41
April	13-5	51-49
May	0-1	28-42
June	0-0	10-7
By Jersey:	7.3	F7 33
White	7-3	57-33
Blue	5-3	38-32
Orange	8-3 4-2	47-32
Gray Pinstripes	7-3	24-37 34-20
Cream Throwback	0-0	8-2
CICAIII IIIIOWDUCK	0-0	0-2

UNIVERSITY INFORMATION

Location	Auburn, Ala.
Enrollment	31,526
Founded	October 1, 1856
Nickname	Tigers
Colors	Burnt Orange and Navy Blue
President	Dr. Jay Gogue
Athletics Director	Allen Greene
Conference	Southeastern (SEC West)
Stadium / Capacity	Samford Stadium-Hitchcock Field
	at Plainsman Park / 4,096
Ticket Office Phone	855-282-2010

BASEBALL COACHING / SUPPORT STAFF

Head Coach	Butch Thomp	son (Birmingham-Southern, 1992)
Record at Auburn / 9	Seasons	210-156 (.574) / 7th
Career Coaching Rec	ord / Seasons	249-177 (.585) / 8th
Assistant Coach	K	arl Nonemaker (Vanderbilt, 2002)
Assistant Coach		Gabe Gross (Auburn, 2012)
Volunteer Assistant		Tim Hudson (Auburn, 2021)
Director of Player Deve	elopment	Aaron Everett (UT Martin, 2012)
Director of Operations		Greg Drye (Southern Miss, 1998)
Athletic Trainer	Anthony Sand	ersen (South Dakota State, 2004)
Strength & Conditioning	ng Chris Joyner	(Minnesota State - Mankato, 2001)

PROGRAM HISTORY

Modern Era Program Record (sin	ıce 1949)	2,019-1,389-4 (.593)
College World Series Appearance	es / Last	5 / 2019
College World Series Record		3-10 (.231)
NCAA Regional Appearances/ La	ast	22 / 2019
NCAA Regional Record		51-45 (.531)
NCAA Super Regional Appearan	ces / Last	3 / 2019
NCAA Super Regional Record		3-5 (.375)
Last Postseason Opponent	Louisville / 20	019 College World Series
Result		Lost, 5-3

POSTSEASON HISTORY

College World Series Appearances: 5 (1967, 1976, 1994, 1997, 2019)

Super Regional Appearances: 3 (1999, 2018, 2019)

NCAA Regional Appearances: 22 (1963, 1967, 1976, 1978, 1987, 1989, 1993-95, 1997-2003, 2005, 2010, 2015, 2017, 2018, 2019)

NCAA Regional Titles: 7 (1967, 1976, 1994, 1997, 1999, 2018, 2019)

MEDIA RELATIONS

Baseball Contact: George Nunnelley, Asst. Director - Athletics Comm.

Cell: 502-609-9982

Email: gnunnelley@auburn.edu

Twitter: @gnunnelley
Associate AD: Kirk Sampson







2022 AUBURN BASEBALL ROSTER Wt. Exp. Ht. No. Name Pos. CI. B/T Hometown (Previous School) Blake Rambusch IF/OF R-Jr. R/R 5-9 JC Austin, Texas (Grayson College) 1 175 2 Iosh Hall 0F R-Jr. L/R 5-9 192 1L Birmingham, Ala. (Ole Miss) 4 IF 3L **Brody Moore** Sr. 5-11 183 Oneonta, Ala. (Oneonta) R/R 5 Kason Howell 0F Sr. R/R 6-0 180 3L Argyle, Texas (Liberty Christian) 6 C 1L Senoia, Ga. (East Coweta) Ryan Dyal R-So. L/R 5-10 197 7 IF Plano, Texas (Plano Senior) Cole Foster So. S/R 6-1 190 1L 8 **Brvson Ware** 0F 6-2 193 1L Madison, Miss. (Pearl River CC) lr. R/R 9 Cade Granzow RHP Fr. R/R 6-3 220 HS Franklin, Tenn. (Brentwood) Garrett Farquhar 11 ΙF 5-11 2L Hoover, Ala. (Shelton State CC) 5th R/R 187 Ben Schorr R-Fr. R/R Columbus, Ga. (Columbus) 13 C 6-0 185 RS 14 **Brooks Fuller** LHP Sr. L/L 6-3 210 3L Auburn, Ala. (Auburn) 16 Cam Hill IF/LHP So. L/L 6-5 214 1L Madison, Ala. (Bob Jones) Hoover, Ala. (Samford) 17 Sonny DiChiara ΙF Sr. R/R 6-1 263 TR 18 Mason Barnett RHP 6-0 218 2L Cartersville, Ga. (Cartersville) R/R lr. 19 **Brooks Carlson** ΙF Gr. R/R 5-11 192 TR Mobile, Ala. (Samford) 20 6-0 194 2L Gallatin, Tenn. (Hendersonville) Hayden Mullins LHP lr. L/L 21 Trace Bright RHP Jr. R/R 6-4 199 2L Montgomery, Ala. (Trinity Presbyterian) 22 Garrett Wade LHP 6-3 199 2L Hartselle, Ala. (Hartselle) R-Ir. L/L 6-1 23 Parker Carlson RHP R/R 170 HS Mobile, Ala. (Faith Academy) Fr. 27 Scottsdale, Ariz. (South Mountain CC) Bobby Peirce OF R-Ir. R/R 6-2 181 1L 28 Nate LaRue C/RHP Jr. R/R 6-3 217 2L Mobile, Ala. (McGill-Toolen) 29 Carson Skipper LHP L/L 6-2 211 3L Trussville, Ala. (Trussville) Sr. OF 190 HS Oak Ridge, N.J. (Pope John XXIII) 31 Mike Bello Fr. L/L 6-1 Smiths Station, Ala. (Smiths Station) 32 Carson Swilling RHP So. R/R 5-11 196 1L 34 Ben Bosse RHP Fr. 194 HS Brenham, Texas (Brenham) R/R 6-1 37 Mason Land ΙF Jr. L/R 5-10 173 JC Cantonment, Fla. (Chattahoochee Valley CC) 40 Blake Burkhalter RHP R/R 6-0 204 2L Dothan, Ala. (Northview) Jr. 200 HS Marietta, Ga. (Harrison) 41 John Armstrong RHP Fr. R/R 5-11 43 RHP 6-2 198 TR Springville, Ala. (Samford) Chase Isbell lr. R/R 44 Grant Newton RHP R-Jr. R/R 6-4 236 TR Orange County, Calif. (Santa Ana College) 45 Ioseph Gonzalez RHP So. R/R 6-4 230 1L Humacao, P.R. (Leadership Christian Academy) 46 Chase Allsup RHP Fr. R/R 6-1 220 HS Dothan, Ala. (Dothan) 47 Tommy Sheehan LHP Gr. L/L 6-0 209 TR Brielle, N.J. (Notre Dame) 50 Jake Wyandt C TR Laurel, Md. (Presbyterian) Gr. R/R 5-11 195 Galena, Mo. (Neosho County CC) 51 Luke Burk ΙF R/R 6-0 219 IC lr. JC McDonough, Ga. (Chattahoochee Valley CC) 52 Jordan Armstrong RHP R/R 6-2 184 Sr. 54 Konner Copeland LHP So. L/L 6-2 189 JC Mobile, Ala. (Pensacola State CC) 57 6-2 TR Canton, Ohio (Lipscomb) Tyler Drabick RHP Gr. R/R 193 72 IF Helena, Ala. (Helena) **Brody Moss** Fr. L/R 5-11 173 HS

COACHES & STAFF

30	Butch Thompson	Head Coach
35	Karl Nonemaker	Assistant Coach
39	Gabe Gross	Assistant Coach
15	Tim Hudson	Volunteer Assistant Coach
	Aaron Everett	Director of Player Development
	Greg Drye	Director of Operations
	Chris Joyner	Strength & Conditioning
	Anthony Sandersen	Athletic Trainer
	Jeremy Page	Athletic Trainer Intern

PRONUNCIATION GUIDE	
Ben BOSSE	BOSSY
Sonny DICHIARA	. De-SHARE-uh
Ryan DYAL	DIAL
Garrett FARQUHAR	FAR-kwar
Cade GRANZOW	Gran-Z0
KASON Howell	KAY-son
Chase ISBELL	IZ-bull
Ben SCHORR	SHORE
Jake WYANDT	Why-ANDT





BUTCH THOMPSON

HEAD COACH

THE AUBURN SKIPPER

- Eight College World Series appearances / 17 postseason appearances
- 2013 National Runner-up (Mississippi State)
- · 2001 National Champion (Birmingham-Southern)
- 2014 Baseball America/ABCA National Assistant Coach of the Year
- · 2006 FCA Coach of the Year
- Coached 18 pitchers who went on to pitch in the Major Leagues
- Recruited and coached 33 pitchers who were drafted out of college that weren't drafted out of high school

Butch Thompson enters his seventh season at the helm of the program in 2021, posting a record of 179-142 in his first six seasons. He led the program to the first College World Series appearance in 22 years in 2019 and took the Tigers to three straight regionals for the first time since 2001-03.

Butch Thompson was named Auburn's head baseball coach on October 22, 2015 and enters his seventh season with the Tigers in 2021.

Thompson, who spent three seasons as an assistant coach and recruiting coordinator at Auburn from 2006-08, returned to The Plains after seven seasons at Mississippi State as both associate head coach and pitching coach.

A native of Amory, Miss., Thompson has coached 31 Division I All-Americans and 40 all-conference performers. He has seen 18 of his former pitchers make their Major League Baseball debuts, including 12 since 2014, Thompson has also turned 33 pitchers who went undrafted out of high school into MLB draft picks.

Thompson had three pitchers drafted in the first 11 rounds in 2014 and five pitchers drafted, including three in the top 10 rounds, in 2013. He added a first-round selection in the 2016 draft, a third-round pick in Keegan Thompson in 2017 and the first No. 1 overall pick in program history in Casey Mize in 2018. With Tanner Burns also going as a supplemental first round pick in 2020, Auburn became one of four programs with a pair of pitchers drafted in the first round from 2018-20.

Along with his pitching pedigree, Thompson is also considered one of the top recruiters in the country. Since 2003, he has secured 14 recruiting classes that were ranked in the top 10 by either Baseball America or Perfect Game, including the No. 5 signing class in 2017 and a program record No. 4 class in 2018. His classes signed from 2006-08 at Auburn each ranked in the top 18 nationally, including the No. 5 class in 2008, which included All-American and SEC Player of the Year Hunter Morris.

In 29 years of coaching at the collegiate level, including 20 in the Southeastern Conference, Thompson has coached eight College World Series participants, including leading the Tigers to the program's first trip to the College World Series in 22 years in 2019. Thompson has also coached one national champion and a national runner-up, won nine conference championships and made 17 postseason appearances. He has also served as an assistant under three National Coach of the Year recipients.

Thompson was named the 2006 Fellowship of Christian Athletes SEC Coach of the Year while at Auburn and the 2014 Baseball America and American Baseball Coaches Association (ABCA) National Assistant Coach of the Year while at Mississippi State.

Thompson has returned the Tigers to prominence in five seasons on The Plains as he has guided the team to a 179-142 overall record and took the team to three straight NCAA Tournament appearances for the first time since 2001-03, including back-to-back super regionals for the first time in program history. After advancing to the College World Series in 2019 and a winner-take-all game three in the Gainesville Super Regional in 2018, the Tigers finished those respective seasons ranked as high as No. 8 and No. 9. It marked the third time in program history the team has finished back-to-back seasons in the top 10.

Entering the 2019 postseason as the No. 2 seed in the Atlanta Regional, Auburn became the only program to sweep a regional on the road in each of the last two potseasons before also becoming the first team to defeat North Carolina in a Chapel Hill Super Regional in 2019, punching its ticket to Omaha for the first time since 1997.

In seven seasons at MSU, Thompson made four NCAA regional trips, two Super Regionals, won the SEC Tournament and advanced to the College World Series finishing as NCAA runner-up in 2013. In three of his last four seasons in Starkville, the Bulldogs' staff ERA finished no higher than 3.06. Thompson's 2013 pitching staff was one of two nationally to finish in the top 15 in ERA, strikeouts per nine innings and hits allowed per nine innings.



In addition to his experience at Auburn and Mississippi State. Thompson also spent four seasons at Georgia from 2002-05, including a trip to the College World Series in 2004. While there, he guided the development of future Major Leaguers Josh Fields, Mitchell Boggs and Brooks Brown.

Thompson launched his coaching career as pitching coach and top assistant at Huntingdon College (Ala.) in 1993, before returning to his alma mater in Birmingham, where he helped lead the Panthers to back-to-back Southern States Conference Championships and in 1995 coached BSC to its first NAIA World Series berth.

Thompson left BSC briefly to serve as head coach at Jefferson State Community College in Birmingham in 1997. While at JSCC, he was honored as the Regional Tournament Coach of the Year, the ABCA Alabama Junior College Coach of the Year and the Southeast Region Coach of the Year after guiding ISCC to a 39-21 mark, the AJCAA Region 22 State Championship and a thirdplace finish in the NJCAA Division II World Series.

He returned to Birmingham-Southern as top assistant the following season, beginning a four-year run during the most successful span in BSC baseball history. The Panthers won 196 games and four TranSouth Conference Championships and made three-consecutive appearances in the NAIA World Series. BSC's 2001 team posted a school-best 55-11 mark and captured the NAIA National Championship.

In 2002, Thompson joined the SEC baseball coaching fraternity as a pitching coach and recruiting coordinator at Georgia and has been a part of the league for the past 17 seasons.

Thompson currently serves as the large-school representative for the Alabama Baseball Coaches Association and is an All-American committee member representing the South region for the ABCA.

Thompson prepped at Amory (Miss.) High School and later starred as a pitcher at Itawamba (Miss.) Community College from 1989-90. He is a member of both the ICC Athletic Hall of Fame (Class of 2014) and MACCC Hall of Fame (Class of 2021).

Thompson earned a Bachelor's Degree in History at BSC in 1992 and completed a Master's Degree in Sports Administration at UAB in 1996. He is married to the former Robin Ashe of Birmingham, Ala., and they are the parents of three daughters --- Anna, Olivia and Madelyn Gail.



• Arkansas enters the weekend with a 34-11 overall record

and 14-7 mark in SEC play, good for first in the SEC West

• The Razorbacks have won 15 of their last 17 SEC series.

• Offensively, the team is hitting .277 overall and .254 in

league play, led by Michael Turner's .323 overall average

• On the mound, the Razorbacks rank sixth in the country

and third in the league with a 3.33 ERA, including a 3.47

• Defensively, Arkansas is second in the country in fielding

• Auburn is 19-14 in league games dating back to the final

• The Tigers are 9-4 in their last 13 SEC games at Plainsman

• After going 5-16 in its first seven SEC series a season ago,

Auburn's 12-9 start to SEC play is the team's best since

• Auburn is 19-7 in home games this season, including 6-3

in league games at Plainsman Park, and has won seven

• The 19 home wins are already four more than last year.

• The Tigers are outscoring opponents 217-115 while hitting

· Auburn enters the weekend winners of 8 of its last 10

and 13 of its last 18 games dating back to the series finale

• The Tigers 13-5 record since that time is the second best

Park dating back to the series finale vs. LSU in 2021.

percentage (.985) and leads the league in double plays.

NATIONAL POLLS

BASEBALL AMERICA

May 2

- 1. Tennessee*
- 2. Oregon State
- 3. Oklahoma State
- 4. Virginia Tech
- 5. Arkansas*
- 6. Miami
- 7. Louisville 8. Notre Dame
- 9. UCLA
- 10. Stanford
- 11. Gonzaga
- 12. Virginia
- 13. Southern Miss
- 14. Texas A&M*
- 15. Florida State
- 16. TCU
- 17. Texas Tech*
- 18. Texas State
- 19. Maryland
- 20. LSÚ*
- 21. AUBURN
- 22. Georgia
- 23. Georgia Tech
- 24. Oregon
- 25. UC Santa Barbara

Π1 RΔSFRΔII

May 2

- 1. Tennessee*
- 2. Oregon State
- 3. Oklahoma State
- 4. Arkansas*
- 5. Virginia Tech
- 6. Miami
- 7. Southern Miss
- 8. UCLA
- 9. Texas Tech*
- 10. Louisville
- 11. Stanford
- 12. Gonzaga 13. Texas A&M*
- 14. Virginia
- 15. UConn
- 16. Notre Dame
- 17. Texas State
- 18 Maryland
- 19. AUBURN
- 20. LSU*
- 21. Georgia Tech
- 22. Georgia
- 23. Florida State

1. Tennessee*

5. Arkansas

6. Miami

7. UConn

9. UCLA

14. LSU*

17. Oregon

18. Virginia

20. Texas

21. TCU

19. AUBURN

22. Stanford

25. Georgia

23. UC Santa Barbara

24. Grand Canvon

2. Oregon State

3. Virginia Tech*

4. Oklahoma State

8. Southern Miss

10. Florida State

11. Louisville

12. Gonzaga

13. Notre Dame

15. Texas Tech*

16. Texas A&M*

- 24. TCU
- 25. UC Santa Barbara

PERFECT GAME

May 2

USA TODAY

May 2

- 1. Tennessee*
- 2. Oregon State
- 3. Arkansas*
- 4. Oklahoma State
- 5. Miami
- 6. Virginia Tech
- 7. Southern Miss
- 8. UCLA
- 9. Virginia
- 10. Louisville 11. Stanford
- 12. Texas Tech*
- 13. UConn
- 14. Notre Dame
- 15. Gonzaga 16. Georgia
- 17. Maryland
- 18. AUBURN
- 19. LSU*
- 20. Texas
- 21. Texas A&M*
- 22. Texas State
- 23. Vanderbilt*
- 24. Georgia Tech
- 25. Florida State

COLLEGIATE BASEBALL

May 2

- 1. Tennessee*
- 2. Arkansas*

- 5. Louisville
- 8. Virginia Tech
- 9. Miami

- 12. Stanford
- 13. Texas A&M*
- 15. Texas State
- 16. Southern Miss

- 20. Ball State
- 21. Rutgers
- 22. Maryland
- 23. LSU*
- 24. Georgia

- 3. Oregon State
- 4. Oklahoma State
- 6. UCLA
- 7. Arizona

- 10. UC Santa Barbara
- 11 IIConn

- 14. Vanderbilt*
- 17. Notre Dame
- 18. Virginia
- 19. AUBURN

- 25. Oregon

in the league, trailing Tennessee (15-3).

NEWS & NOTES

ERA in SEC games.

four series of 2021.

HOME SWEET HOME

straight games at home.

COMING IN HOT

at LSU on Apr. 2.

SCOUTING THE RAZORBACKS

and .326 clip in conference games.

SEC SUCCESS STARTED A SEASON AGO

sitting at 14-7 through 21 games in 2017.

.317 with a 3.52 ERA in 26 home games.

and second in the league standings overall.

AUBURN IN THE RANKINGS Auburn is ranked in all six major polls for the fourth straight week, checking in as high as No. 18 (Coaches Poll) and as low as No. 22 (NCBWA).

RANKED FOES

- Auburn is 7-6 against ranked opponents this season.
- All 13 games have come against opponents ranked in the top 12, and Arkansas represents the Tigers third opponent ranked in the top three at the time of competition.

ONE-RUN AFFAIRS

• After going 6-11 in one-run games last year, Auburn has already surpassed its one-run win total from a season ago, going 8-4 in one-run games this season with its most recent win coming against Alabama State on Apr. 19.

COMEBACK KIDS

- · Auburn's win in the middle game at Tennessee marked the team's 16th win in a game in which the team has trailed this season, including the fourth win when trailing or tied after eight.
- · The six-run comeback win against South Alabama on Mar. 22 was the team's largest since coming back from a seven-run deficif against Florida A&M on Feb. 22, 2017.

2. Oregon State

NCBWA

May 2

- 1. Tennessee*
- 3. Oklahoma State
- 4. Arkansas* 5. Southern Miss
- 5. Virginia Tech 7. Miami
- 8. UCLA
- 9. Texas Tech* 10. UConn
- 11. Gonzaga
- 12. Stanford
- 13. Virginia
- 14. Louisville 15. Maryland
- 16. Notre Dame
- 17. Georgia 18. Texas
- 19. LSU*
- 20. Texas State 21. Texas A&M³
- 22. AUBURN 23. Florida State
- 24. Oregon 25. UC Santa Barbara

AUBURN IN THE POLLS BA D1 CB NC PG USA

Pre. NR NR NR NR NR NR 2/21 NR NR NR NR NR NR 2/28 NR NR NR NR NR NR 3/7 NR NR NR NR NR NR 3/14 NR NR NR NR NR NR 3/21 NR NR NR NR NR NR

BA D1 CB NC PG USA 3/28 NR NR NR NR NR NR

4/4 25 NR 18 NR NR NR 4/11 17 17 14 23 19 22 4/18 23 19 21 25 25 22 4/25 21 19 17 19 19 21 5/2 21 19 19 22 19 18

AuburnBaseball AuburnTigers



BOBBY BARRELS

- Since being inserted into the starting lineup in the middle game at LSU, Bobby Peirce is second on the team with a .319 average, four home runs and 14 RBI and is tied for third with six multi-hit games.
- Peirce has hit a pair of game-winning homers the last two SEC series a solo homer in the 7th inning of the series opener against South Carolina and a three-run homer with two strikes and two outs in the 9th inning of the middle game at Tennessee.
- He has homered in back-to-back games and three times in the last seven contests.

THUNDER AND LIGHTNING

- Sonny DiChiara and Blake Rambusch have combined for 125 hits (.393 average) and 80 runs in their first 45 games at Auburn.
- The duo ranks first and fifth in the league in hitting overall (.436 and .362, respectively) and first and fourth in hitting in league play (.406 and .375, respectively).

DICHIARA STAYS DIALED IN

- A Golden Spikes Award Midseason Watch List honoree and D1 Baseball Midseason First Team All-American, DiChiara leads the country in on-base percentage average (.436) and on-base percentage (.597) and and is third in slugging (.842).
- DiChiara has reached base in all 41 games this season, totaling 114 times via a hit, walk or hit-by-pitch, and in 43 straight dating back to the end of last season.
- He has reached multiple times in 37 games this year, including 19 of 21 in SEC play and has reached at least three times on 25 occasions.

TAKE A WALK

- With 11 games remaining in the regular season, DiChiara is ninth in single-season history with 50 walks.
- Frank Thomas holds the Auburn record with 73 walks drawn in 1989.
- He leads the country in walks per game (1.22), ranks second in walks overall, and has walked 17 times, including six times intentionally, in the last 10 games.

RAMBUSCH RAKES

- Rambusch, who ranked 11th in the NJCAA with a .444 average a season ago, leads the SEC with 67 hits and is tied for the league lead with 33 hits in conference play.
- Rambusch has a hit in 37 games this season and leads the team with 21 multi-hit games.
- The redshirt junior has reached base in 101 of the last 103 games dating back to the final 13 games of his freshman season at Grayson.
- He snapped a 42-game on-base streak in Sunday's series finale in Knoxville and entered the season riding a 58-game on-base streak.

NATE THE GREAT BEHIND THE PLATE

- Junior catcher Nate LaRue has started in 18 straight SEC games behind the plate, ranking third on the team with four homers and 14 RBI in league games.
- LaRue collected three game-winning hits in four games played from Apr. 19-24.
- He also got Auburn's four-run ninth inning in the middle game at Tennessee started with a leadoff single, ultimtately going 4-for-9 with a double in the series.
- Behind the plate, LaRue has thrown out six of nine would-be base stealers.

GIVE IT TO 'EM, GONZO

- After turning in 7.0 scoreless innings vs. South Carolina on Apr. 24, Joseph Gonzalez had turned in four straight quality starts in SEC play, becoming the first Auburn pitcher to do so since Casey Mize in 2018.
- He also became the first Auburn pitcher to win four straight SEC starts since Keegan Thompson did so in 2015.
- Gonzalez ranks fith in the league with a 2.30 ERA and is ninth with a 2.65 ERA in conference play.
- The sophomore righty is 3-0 with a 1.35 ERA in five home starts this season, including 2-0 with a 0.56 ERA in home SEC games.

CLOSING TIME

- Blake Burkhalter and Carson Skipper went 2-0 with three saves and didn't allow a run with no walks and 18 strikeouts in a combined eight appearances from Apr. 19-24.
- The duo is a combined 8-2 with a 3.52 ERA and 85 strikeouts to 13 walks in 60.0 innings and 38 appearances.
- Burkhalter leads the SEC and is fourth in the NCAA with 11 saves this season, tied for the sixth most in program history.
- He became the first Auburn pitcher in program history and first pitcher from the SEC since 2017 to record three saves in a series.

NCAA ACTIVE RANKS

- DiChiara leads Auburn with 13 homers this season and is third among active players with 54 career home runs.
- Fellow Samford transfer Brooks Carlson is seventh among active players with 271 career hits. He also ranks top 10 in runs (175) and total bases (417) and is 12th in doubles (54) and 14th in RBI (163).

POSTSEASON PROJECTION

- Auburn enters the weekend No. 4 in the RPI with remaining series against No. 29, No. 49 and No. 75.
- The Tigers were projected by D1 Baseball as the No. 6 national seed in the latest postseason projections released Wednesday.
- Auburn has hosted four NCAA Regionals with its latest coming in 2010.

LIKE FATHER, LIKE SON

- Senior infielder Brody Moore is the son of former Auburn and All-SEC shortstop Brandon Moore (1991-94).
- After wearing No. 19 and playing second base/utility in his first three seasons on the Plains, Brody has a new number and position in 2022 No. 4 and shortstop just like his dad.
- Brandon hit .332 in four years and 242 games in an Auburn uniform. Brody, who collected his 100th career hit against Middle Tennessee, is a .292 hitter in parts of four seasons and 123 games, including 111 starts.

WANTED FOR ROBBERY

- Auburn has robbed a pair of two-run homers in its last weeks games, one from Mike Bello vs. South Carolina and one from Kason Howell at lacksonville State.
- Bello's robbery preserved a 2-0 lead in the series finale against the Gamecocks while Howell kept the game scoreless in the third and appeared as the No. 2 play on SportsCenter's Top 10 for his catch.

200-WIN PLATEAU

- Head coach Butch Thompson won his 200th game in an Auburn uniform in a 5-1 win in the series opener against Vanderbilt on Apr. 8.
- Thompson is Auburn's third coach to amass 200 wins, joining Baird (634) and Nix (515).

CELEBRATING SILVER

Starts

Walks

- Auburn is celebrating the 25-year anniversary of the 1997 team's run to the College World Series this season.
- The Tigers welcomed back members of the team to Plainsman Park for alumni weekend and a pregame recognition last weekend.

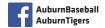
AUBURN IN THE NATIONAL AND SEC RANKINGS

(as of May 4)

TEAM	TOTAL	NCAA	SEC
Sacrifice flies Fielding percentage	26 .979	13 16	2
Shutouts	.575 4 37	18 21	3
Double plays K/9.0 IP	10.3	25	8
21 TRACE BRIGHT	TOTAL	NCAA	SEC

40 B. BURKHALTER Saves	TOTAL 11	NCAA 4	SEC 1
17 SONNY DICHIARA AVG OBP BB/game	TOTAL .436 .597 1.22	NCAA 1 1 1	SEC 1 1 1

SLG	.842	3	1
45 JOSEPH GONZALEZ			SEC
BB/9.0 IP	1.32	19	3







THE LAST TIME...

BATTING SUPERLATIVES

5 hits in a game 6 hits in a game

Reached base 6 times

4 runs in a game 5 runs in a game 6 runs in a game

10-game hitting streak 15-game hitting streak 20-game hitting streak 25-game hitting streak 30-game hitting streak

3 doubles in a game 4 doubles in a game

2 triples in a game 3 triples in a game

2 home runs in one game 3 home runs in one game

7 RBI in a game 8 RBI in a game 9 RBI in a game 10 RBI in a game

Grand slam home run

Inside-the-park home run HR to begin game Two HR in one inning HR in consecutive at-bats HR in three consecutive at-bats HR in consecutive games
HR in three consecutive games
HR in three consecutive SEC games

HR in four consecutive games
HR in four consecutive SEC games HR in five consecutive games Walk-off HR Pinch-hit HR

Pinch-hit grand slam HR in first at-bat of season HR in both games of DH

Hit for the cycle

Hit from both sides of plate in same inning Two hits in same inning

Stole home Stole two bases in a game Stole three bases in a game

Hit by a pitch 2 times in a game Hit by a pitch 3+ times in a game

Scored 20 or more runs Scored 25 or more runs Scored 30 or more runs

Scored 5 runs in an Inning Scored 6 runs in an Inning Scored 7 runs in an Inning Scored 8 runs in an Inning Scored 9 runs in an Inning Scored 10+ runs in an Inning Recorded 10+ hits in an Inning Scored in every inning

Recorded 15-19 hits Recorded 20 or more hits

Hit 3 or more home runs in an inning Hit 3 or more home runs in a game Hit 5 or more home runs in a game Hit 7 or more home runs in a game Hit back-to-back home runs Hit back-to-back-to-back home runs

Had 5 doubles Had 6 doubles Had 7 doubles Had 8 doubles Had 9+ doubles

Stole 5 bases in a game Stole 6 bases in a game Stole 7 bases in a game Stole 8 bases in a game

Walked 10+ times Did not strike out in a game Anfernee Grier at Kennesaw St. [5-for-6] (4/12/16) Tyler Johnstone vs. Elon [6-for-7, 2B, 3B] (2/25/05)

Bryson Ware vs. Alabama A&M [3-5, 3 BB] (2/24/21)

Mike Bello at Texas A&M (3/27/22) Rankin Woley vs. #18 Boston College (3/6/21) Bryson Ware vs. Alabama A&M (2/24/21)

Rankin Woley, 12 games (2/28-3/21/21) Blake Rambusch, 17 games (3/5-4/1/22) A. Grier, 22 games, (5/31/15-3/22/16) Justin Fradejas, 27 games (3/23-5/7/10) Casey Dunn, 31 games (2/22 [G1]-4/15/97)

Ryan Bliss vs. LSU (5/6/21) Ken Dempsey vs. Georgia (1971)

Jay Gonzalez vs. Alabama State (2/28/12)

Sonny DiChiara vs. #12 Vanderbilt (4/10/22) Tony Caldwell at Kentucky (4/9/11)

Brody Moore vs. Alabama A&M (2/24/21) Justin Bryant at Georgia (3/19/10) Hunter Morris at Georgia (3/21/10) Bob Berry vs. Huntington (4/15/82)

Rvan Dval vs. Rhode Island (3/6/22) Ryan Dyal vs. Rhode Island (3/5/22)
Kason Howell at Alabama (4/15/21)
Ryan Bliss vs. #11 Ole Miss (5/25/21)
Dan Glevenyak at Jacksonville State (8th) (5/7/13)
Steven Williams vs. Texas A&M (5/15/21)
Edouard Julien vs. Alabama A&M/41 UCF (2/0-22/19)
Bobby Peirce at #1 Tennessee (4/29-5/1/22)
Sonny DiChiara vs. Troy & Yale (2/23-26/22)
Trent Mummey (4/17-23/10)
Joseph Sanders (5/10-15/08)
Mike Bianucci (5/2-9/08) Mike Bianucci (5/2-9/08 Tim Lemons (4/6-10/85)
Kason Howell vs. Yale (G1 - 2/26/22) Cam Hill vs. Kentucky (3/26/21) Edouard Julien vs. BYU (G1 - 3/3/18) Steven Williams vs. Longwood (2/17/18) Dylan Ingram at #7 Mississippi St. (4/29/17)

Judd Ward [3B, 1B, HR, 2B] vs. Illinois-Chicago (G1 - 2/15/20)

Damon Haecker [5th inn.] vs. Jacksonvile St. (3/15/17 Cam Hill [2B, 1B] vs. Rhode Island [1st] (G2 - 3/5/22)

Josh Hall vs. Kansas State (2/20/22) Blake Rambusch vs. Rhode Island (G1 - 3/5/22) Anfernee Grier vs. Southern (2/26/16)

Ryan Dyal vs. UAB (3/2/22) Dan Glevenyak at Alabama (4) (4/11/14)

20 vs. Wright State (2/29/20) 25 vs. Longwood (2/17/18) 33 vs. Alabama A&M (2/24/21)

5, at Jacksonville State (5th) (4/26/22) 6, vs. Kennesaw State (3rd) (4/20/22) 7, vs. South Alabama (4th) (3/22/22) 8, at UAB (5th) (3/19/19) 9, vs. Rhode Island (1st) (G1 - 3/5/22) 14, vs. Alabama A&M (4th) (2/24/21) 11, vs. Furman (5th) (2/12/00) vs. Coppin State (3/18/14)

> 15, vs. Kennesaw State (4/20/22) 27, vs. Alabama A&M (2/24/21)

3, vs. Northeastern (6th) (G1 - 3/10/18) 3, vs. South Carolina (4/22/22) 6, vs. Texas A&M (5/15/21) 7, vs. Mississippi State (5/8/10) R. Woley & S. Williams vs. Samford (3rd) (4/20/21) R. Bliss, T. Miller & R. Woley vs. Texas A&M (1st) (5/15/21)

> **5, vs. Yale (2/25/22)** 6, vs. Jacksonville State (4/21/21) 7, vs. Chicago State (3/8/20) 8, vs. BYU (G1 - 3/3/18) 11, vs. Alabama A&M (2/24/21)

5, vs. Bethune-Cookman (5/6/14) 6, vs. #21 Tennessee (3/17/19) 7, vs. Presbyterian (5/8/12 8, vs. Alcorn State (2/22/12)

> 12, vs. #1 Ole Miss (3/18/22) vs. Belmont (3/11/12)

PITCHING SUPERLATIVES

INDIVIDUAL

Nine-inning no-hitter Casev Mize vs. Northeasterm (3/9/18) (combined)

Mike Mueller [2.0], Lee Carter [1.0],
Brandon Channell [1.0], Reid Price [1.0], Andrew Skinner [1.0], Arnold
Hughey [1.0], Ken Clayton [1.0], Cory Dueitt [0.2], Sean Jones [0.1] Nine-inning no-hitter (combined) vs. UAB (3/19/02)

Seven-inning no-hitter Jason Johnson vs. LaGrange College (4/30/91)

Nine-inning perfect game Seven-inning perfect game Eric Brandon vs. Murray State (3/2/02) Jason Johnson vs. LaGrange College (4/30/91)

Nine-inning one-hitter (individual) Nine-inning one-hitter (combined) Keegan Thompson vs. Presbyterian (3/1/14) Tanner Burns [7.0], Cody Greenhill [2.0] vs. Chicago State (3/6/20) Kevin Davis [3.2], Jacob Milliman [1.1], vs. Radford (2/22/15) Five-inning one-hitter

Nine-inning two-hitter Tanner Burns [9.0] vs. Cincinnati (3/1/19)

Complete game Joseph Gonzalez vs. #12 Vanderbilt (4/10/22) Complete game shutout Consecutive complete games Jack Owen vs. UTSA (3/9/19) K. Thompson vs. Arkansas & LSU (4/4 & 4/11/15)

10 by Tanner Burns vs. Chicago State (3/6/20) 11 by Jordan Armstrong vs. Yale (2/25/22) Struck out 10 batters Struck out 11 batters Struck out 12 batters 12 by Casey Mize at Kentucky (3/23/18) 13 by Casey Mize vs. Texas A&M (3/16/18) Struck out 13 batters Struck out 15 batters 15 by Tanner Burns vs. Cincinnati (3/1/19)

Struck out 15+ batters

15, Barnett [5], Copeland [1], Allsup [3], Swilling [6] Struck out 20+ batters

at Jacksonville State (4/26/22)
20, Fuller [4], Watson [4], Anderson [3], Greenhill [4],
Skipper [3], Wade [2] vs. #9 Arkansas (4/5/19)
es vs. Ga State, at Missouri (4/5-7/16) Struck out 15 batters consecutive games vs. La State, at Missouri (4/5-//lb)

2-o vs. South Carolina (4/24/22)

16-o / 12-o [7] vs. Rhode Island (3/5/22)

2-0 vs. UTSA / 5-0 vs. UTSA (3/6-9/19)

2-o vs. South Carolina (4/24/22) Shut out an opponent Consecutive shutouts
Three straight shutouts Shut out an SEC opponent
Shut out an SEC opponent on the road
Consecutive SEC shutouts 3-0 at Missouri (5/21/21) 5-0 and 4-0 at Miss. State (3/27-28/15) 5-0 and 4-0 at Miss. State (3/27-28/15) 3-0 vs. Oklahoma (2/18/22) vs. #24 Missouri (4/11/18) Consecutive SEC shutouts on the road Was shut out Was held to one hit

FIELDING SUPERLATIVES

2 errors in a game 3 errors in a game 4 errors in a game

Was no hit

3 double plays turned in a game 4 double plays turned in a game 5 double plays turned in a game

Triple play (Auburn)

Triple play (Opponent)

at Florida [4th] (3/15/08) Threw a runner out at HP to end game Bryson Ware at Mississippi State (4/17/22)

MISC. SUPERLATIVES

Won 10 or more consecutive games 15 (2/24-3/22/19) Won 15 or more consecutive games Won 8 or more consecutive SEC games 15 (2/24-3/22/19) 9 (4/1-21/95) Lost 5 or more consecutive games 5 (4/2-11/21)

Home winning streak Road winning streak

Season-opening winning streak **Extra-innings victory**

Swept a 3-game series Swept a road series Swept a road SEC series Swept a SEC series Swept a 4-game series Swept a doubleheader

Extra-innings loss

Allowed 3 runs or fewer in a three-game series Allowed 3 runs or fewer in a four-game series Allowed 3 runs or fewer in a SEC series Allowed 4 runs or fewer in a series Allowed 4 runs or fewer in a SEC series Allowed 3 runs or fewer in a road series Allowed 3 runs or fewer in a SEC road series

Overcome a deficit of 7+ runs

Won a 1-0 game Lost a 1-0 game Walk-off win

6-5, vs. Alabama State [10 inn] (4/19/22) 4-5, at Texas A&M [11 inn] (3/26/22)

> vs. Presbyterian (2/19-21/21) at Alabama (4/20-21/18) at Alabama (4/20-21/18) vs. South Carolina (4/22-24/22) Rhode Island (3/4-6/22) Rhode Island (3/5/22)

vs. #13 Arkansas (5/25/17)

vs. South Carolina (4/23/22)

at #1 Arkansas (4/3/21)

vs. Memphis (5/22/78)

21 (1964-66)

14 (1967/1995)

17 (2/7-3/5/97)

Jake Wyandt vs. #1 Ole Miss (3/17/22) Luke Jarvis vs. Presbyterian (3/11/17) Brett Burnham at Alabama (4/5/00)

2. vs. Chicago State (3/6-8/20) 3, vs. Rhode Island (3/4-6/22) 3, vs. Miss. State (3/27-29/15) 3, vs. UTSA (3/8-9/19) 4, vs. Georgia (4/23-25/15) 3, vs. Miss. State (3/27-29/15) 3, vs. Miss. State (3/27-29/15)

7 runs. [7-0. 12-8] vs. Florida A&M (2/22/17)

vs. Mercer (5/30/15) [NCAA Regional] vs. Ohio State (2/15/14)

vs. Alabama State [10 inn.] (4/19/22) at Mississippi State [9 inn.] (4/14/22)





Walk-off loss

HITTER PROFILES

31 • MIKE BELLO

OF

6-1 • 190 • FR • Oak Ridge, N.J. • Pope John XXIII

- Robbed a two-run HR to preserve a 2-0 lead in the 6th inning of the series finale vs. USC (4/24)
- Hit his first career homer in game two at A&M (3/26)
- Drove in the game-winning run vs. S. Alabama (3/22) Went 3-for-3 and reached base 5x in his first start

CAREER STATISTICS

3B HR RBI **YEAR AVG GP-GS AB R H 2B** 2022 .235 31-18 68 13 16 3 SB-A 0 8 1-1

SEASON HIGHS CAREER HIGHS AB: 5, two times 5, two times R: 4, two times 4, two times H: 3. vs. Ole Miss (3/18) 3, vs. Ole Miss (3/18/22) 2B: 1, three times 1, three times HR: 1, at Texas A&M (3/26) 1, at Texas A&M (3/26/22) RBI: 2, two times 2, two times

51 • LUKE BURK

ΙF

6-0 • 219 • JR • Galena, Mo. • Neosho County CC

	CAREER STATISTICS										
,	YEAR	AVG	GP-GS	AB	R	Н	2B	3B	HR	RBI	SB-A
- 2	2020*	.460	17-/	50	14	23	4	0	3	13	3-4
- 2	2021*	.270	39-/	126	31	34	6	0	5	22	0-1
- 2	2022	.125	11-0	8	1	1	0	0	0	0	0-0
	TOTAL	.315	67-0	184	46	58	10	0	8	35	3-5

SEASON HIGHS	CAREER HIGHS
AB: 2, two times	6, at Allen County (3/7/20)
R: 1, vs. UAB (3/2)	3, four times
H: 1, vs. UAB (3/2)	4, vs. Allen County (3/5/20)
2B:	2, vs. Ottawa (3/1/20)
HR:	1, eight times
RBI:	3, five times

19 • BROOKS CARLSON

5-11 • 192 • GR • Mobile, Ala. • Samford

- Matched a season high with three hits vs. USC (4/23)
- Hit a two-run HR vs. KSU (4/20)
- Hit a pinch-hit, go-ahead 2B in the 8th at MSU (4/16)
- Hit a game-tying, two-run double with two strikes and two outs in the top of the 9th at Texas A&M (3/25)
- Ranks 7th among active NCAA players in career hits

							. ,						
CAREE	CAREER STATISTICS												
YEAR	AVG	GP-GS	AB	R	Н	2B	3B	HR	RBI	SB-A			
2018*	.343	62-61	230	48	79	16	1	10	47	1-3			
2019*	.345	59-59	226	47	78	17	2	6	41	0-1			
2020*	.500	15-15	50	18	25	4	0	3	19	0-1			
2021*	.301	50-49	186	38	56	13	1	6	37	2-2			
2022	.300	33-26	110	24	33	4	0	3	19	0-0			
TOTAL	.338	219-209	802	175	271	54	4	28	163	3-7			

SEASON HIGHS	CAREER HIGHS
AB: 6, vs. Alabama St. (4/19)	6, four times
R: 3, vs. Rhode Island (3/5)	3, eight times
H: 3, two times	4, four times
2B: 1, four times	2, five times
HR: 1, three times	1, 28 times
RBI: 4, vs. Kennesaw St. (4/20)	7, at VMI (5/7/21)

17 • SONNY DICHIARA IF

6-1 • 263 • SR • Hoover, Ala. • Samford

- Tabbed First-Team Midseason All-America by D1 and named to the Golden Spikes Midseason Watch List
- Reached base multiple times in 37 of 41 games,
- including three or more times in 25 games Has reached base 114 times through 41 games Leads the NCAA in AVG (.446) and OBP (.597) and is
- 3rd in SLG (.842) Ranks 3rd among active players in career HR
- Rated by D1 Baseball as the No. 2 first baseman

CAPEED STATISTICS

CARL	N 317	11131163	,							
YEAR	AVG	GP-GS	AB	R	Н	2B	3B	HR	RBI	SB-A
2019*	.293	55-55	198	40	58	7	0	21	55	0-0
2020*	.328	15-15	61	9	20	3	0	2	21	0-0
2021*	.273	56-56	194	44	53	9	0	18	46	0-0
2022	.436	41-41	133	40	58	15	0	13	40	0-0
TOTAL	.323	167-167	586	133	189	34	0	54	162	0-0

SEASON HIGHS CAREER HIGHS AB: 5, five times 6, two times R: 3, five times 3, six times H: 4, at LSU (4/2) 4. two times

2B: 2, two times 2, two times HR: 2, vs. Vandy (4/10) 2, nine times RBI: 5, vs. Vandy (4/10) 6. at Wofford (4/26/21)

6 • RYAN DYAL

5-10 • 197 • R-SO • Senoia, Ga. • East Coweta Named a Collegiate Baseball National Player of the

Week after leading the league with 12 RBI from Mar. 1-6 Became the first AU player with multiple outfield assists in same inning since 1996

CAREER STATISTICS

YEAR	AVG	GP-GS	AB	R	Н	2B	3B	HR	RBI	SB-A
2021	.200	31-22	70	18	14	2	0	3	7	1-1
2022	.225	29-27	89	23	20	4	0	4	26	0-0
TOTAL	.214	60-49	159	41	34	6	0	7	33	1-1

SEASON HIGHS	CAREER HIGHS
AB: 5, two times	5, four times
R: 3, vs. Troy (2/23)	3, two times
H: 2, six times	2, seven times
2B: 1, four times	1, two times
HR: 1, four times	1, seven times
RBI: 4, vs. Rhode Island (3/6)	4, vs. Rhode Island (3/6/22)

11 • GARRETT FARQUHAR

5-11 • 187 • 5th • Hoover, Ala. • Shelton State

LAREER STATISTICS										
YEAR	AVG	GP-GS	AB	R	Н	2B	3B	HR	RBI	SB-A
2018*	.331	52-/	175	39	58	8	2	1	32	10-13
2019*	.363	55-/	168	54	61	11	2	2	31	14-16
2020	.263	13-10	38	15	10	2	0	0	10	1-1
2021	.375	20-5	32	8	12	4	0	0	7	1-1
2022	.217	27-11	46	12	10	1	0	2	8	0-0
AU	.276	60-26	116	35	32	7	0	2	25	2-2

TOTAL .329 167-26	459 128	151	26	4	5	88	26-31
SEASON HIGHS						C/	AREER HIGHS
AB: 6, vs. UAB (3/2)						6, vs.	UAB (3/2/22)
R: 2, three times							4, two times
H: 2, two times						3	, seven times
2B: 1, vs. UAB (3/2)							2, two times
HR: 1, two times							1, four times
RBI: 2, three times							4, two times

7 • COLE FOSTER

ΙF

6-1 • 190 • SO • Plano, Texas • Plano Senior

- Hitting .305 with 5 HR in 17 SEC games
- Went 2-for-4 with 2 R and a HR in vs. USC (4/23)
- Went 3-for-4 with a HR in game one at MSU (4/14) Returned to the lineup at A&M and went 5-for-10 with
- 2 HR in two games in his home state

CAREER STATISTICS

YEAR	AVG	GP-GS	AB	R	н	2B	3B	HR	RBI	SB-A	
2021	.292	15-4	24	5	7	3	0	0	1	0-0	
2022	.258	39-38	128	26	33	4	0	6	28	0-1	
TOTAL	.263	54-42	152	31	40	7	0	6	29	0-1	

SEASON HIGHS	LAKEER HIGHS
AB: 5, six times	5, six times
R: 3, at MSU (4/14)	3, two times
H: 3, two times	3, two times
2B: 1, four times	1, seven times
HR: 1, six times	1, six times
RBI: 4, vs. Alabama State (3/1)	4, vs. Alabama State (3/1/22)

16 • CAM HILL

IF/LHP

6-5 • 214 • SO • Madison, Ala • Bob Jones

- Went on an 8-game hitting streak from Apr. 12-29, going 11-for-27 (.407)
- Turned in his 7th multi-hit game of the season in the series opener at Tennessee (4/29)
- Drove in a pair of runs to start the five-run 6th inning in the series opener at LSU (3/31)

CAREER STATISTICS

YEAR	AVG	GP-GS	AB	R	н	2B	3B	HR	RBI	SB-A
2021	.270	35-30	111	19	30	6	1	5	22	0-0
2022	.293	31-24	92	15	27	7	0	0	16	0-1
TOTAL	.281	66-54	203	34	57	13	1	5	38	0-1

TOTAL .201 00-34 203 34	3/	13		2	30	0-1		
SEASON HIGHS	CAREER HIGHS							
AB: 5, three times	5, five times							
R: 3, vs. Alabama State (3/1)	4, at Missouri (5/20/21)							
H: 3, vs. Alabama State (3/1)		3, four times						
2B: 1, seven times		2, vs. Texas A&M (5/16/21)						
HR:	1, five times							
RBI: 2. three times	4. vs. Boston College (3/6/21)							

5 • KASON HOWELL

6-0 • 180 • SR • Argyle, Texas • Liberty Christian

- Drove in the tying run with two outs in the 9th in the middle game at Tennessee (4/30)
- Appeared on #SCTop10 as the No. 2 play for robbing a
- two-run HR in the third inning at Jax State (4/26) Tied for the team lead with seven three-plus-hit games, matching a career best in the category
- Has started in CF in 93 straight games dating back to
- last season

CAREER STATISTICS **YEAR AVG GP-GS AB** 2019 .262 63-63 225 R H 2R 3B HR RBI SR-A 2019 31 59 14-16 10 0 0 28 11-10 0-0 2021 .260 52-51 177 29 46 12 Π 8 30 8-13 .302 45-45 179 38 54 15 2022 28 9-10 279 171-169 620 106 10

TOTAL .275 171 105 020 100 175	TT 2 10 32 31 33
SEASON HIGHS	CAREER HIGHS
AB: 6, two times	6, five times
R: 3, vs. Kennesaw St. (4/20)	3, four times
H: 3, seven times	3, 12 times
2B: 2, two times	2, three times
HR: 1, two times	2, two times
RBI: 3, vs. Ole Miss (3/18)	5, at Missouri (5/20/21)

37 • MASON LAND

RBI: 1, at Texas A&M (3/27)

5-10 • 173 • IR • Cantonment, Fla. • Chatt Valley

• Made his first career start in LF vs. Jax State (3/29)

CAREER STATISTICS R 2020* .250 3-1 4 Π 0 0 7 Π 0-0 2021* 51-/ 166 58 61 .367 10 4-4 43 17-1 0 0-0

TOTAL	.351	71-2	186	62	65	10	1	7	44	4-4		
SEASO	N HIGHS	;							C/	AREER HIGHS		
AB: 3, v	s. Jax St	ate (3	/29)		5, four times							
R: 1, two	o times					4, two times						
H: 1, thr	ee time	S				4, two times						
2B:						2, vs. Snead State (5/9/21						
HR:						2, vs. Wallace-Dothan (4/29/21						

28 • NATE LARUE RHP/C

5, at Lurleen B. Wallace (4/7/21)

6-3 • 217 • JR • Mobile, Ala. • McGill-Toolen

- Has raised his average 63 points in the last 8 games. ranking 2nd on the team with a .429 AVG during span
- Started 18 straight SEC games behind the plate Is third on team with 4 HR and 14 RBI in SEC Play

LAREE	LAREER STATISTICS										
YEAR	AVG	GP-GS	AB	R	Н	2B	3B	HR	RBI	SB-A	
2020	.294	8-3	17	6	5	1	0	0	2	0-0	
2021	.219	16-10	32	8	7	2	0	2	5	0-0	
2022	.235	32-23	85	13	20	4	0	4	21	2-2	
TOTAL	239	56-36	134	27	32	7	Π	6	28	7-7	

SEASON HIGHS	CAREER HIGHS
AB: 5, two times	5, three times
R: 2, at Texas A&M (3/27)	2, four times
H: 3, at Texas A&M (3/27)	2, two times
2B: 1, four times	1, seven times
HR: 1, four times	1, six times
RBI: 5, at Texas A&M (3/27)	5, at Texas A&M (3/27/22)

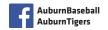
4 • BRODY MOORE

5-11 • 183 • SR • Oneonta, Ala. • Oneonta

- Went 2-for-4 with three RBI at Jax State (4/26)
- Hit his 3rd homer of the season vs. KSU (4/20)
- Hit the go-ahead, 3-run HR in the opener at LSU (3/31) Collected his 100th career hit with a RBI single in the first inning of the doubleheader vs. MTSU (3/13)

CAREE	r sta	ATISTICS	5							
YEAR	AVG	GP-GS	AB	R	Н	2B	3B	HR	RBI	SB-A
2019	.333	13-4	27	6	9	1	1	0	4	0-1
2020	.339	17-14	56	11	19	1	1	0	9	5-5
2021	.292	49-49	192	25	56	11	0	2	32	1-4
2022	.271	44-44	170	30	46	8	0	3	24	3-5
TOTAL	.292	123-111	445	72	130	21	2	5	69	9-15

SEASON HIGHS	CAREER HIGHS
AB: 6, two times	6, three times
R: 3, three times	3, four times
H: 3, vs. MTSU (3/11)	4, two times
2B: 2, vs. Rhode Island (3/5)	2, two times
HR: 1, three times	1, five times
RBI: 4, vs. MTSU (3/11)	7, vs. AAMU (2/24/21)





BB

27 • BOBBY PEIRCE

OF

ΙF

6-2 • 181 • R-JR • Scottsdale, Ariz. • S. Mountain

- Is 4th on the team with a .288 AVG in SEC play
- Hit a game-winning 3R HR in 9th at Tennessee (4/30)
- Hit a go-ahead HR in the 7th inning vs. USC (4/22)
- Matched a season and career best with three hits in game three at MSU (4/16)
- Made his 1st start at LSU on Apr. 1 and is third on the team with a .339 avg and five multi-hit games since

CAREER STATISTICS

YEAR	AVG	GP-GS	AB	R	н	2B	3B	HR	RBI	SB-A
2019*	.315	56/-	203	34	64	8	4	8	27	7-9
2020*	.273	3/-	11	3	3	1	0	0	2	0-0
2021	.200	8/2	15	3	3	1	0	0	4	0-0
2022	.316	28-18	79	13	25	2	3	4	16	2-3
AU	.298	36-20	94	16	28	3	3	4	20	2-3
TOTAL	.308	95-20	308	53	95	12	7	12	49	9-12

SEASON HIGHS	CAREER HIGHS
AB: 5, three times	5, 13 times
R: 2, vs. Alabama St. (4/19)	3, vs. Alabama A&M (2/24/21)
H: 3, two times	3, six times
2B: 1, two times	1, 12 times
HR: 1, four times	1, 12 times
RBI: 3, two times	4, vs. Paradise Valley (2/26/19)

1 • BLAKE RAMBUSCH

5-9 • 175 • R-JR • Austin, Texas • Grayson

- Matched a season high with four hits vs. USC (4/24) Leads the league in hits overall (67) and in SEC play (33)
- Has reached base in 101 of the last 103 games dating back to the final 13 games of 2019
- Rated by D1 Baseball as the No. 9 third baseman

CAREER STATISTICS

YEAR	AVG	GP-GS	AB	R	н	2B	3B	HR	RBI	SB-A	
2019*	.333	55-/	174	52	58	14	2	4	46	4-4	
2021*	.444	45-/	160	60	71	16	3	3	40	33-34	
2022	.362	45-45	185	40	67	9	1	3	32	13-18	
TOTAL	.378	145-45	519	152	196	39	6	10	118	49-55	

SEASON HIGHS	CAREER HIGHS
AB: 6, two times	7, at McLennan (3/18/21)
R: 4, vs. Kansas State (2/20)	4, four times
H: 4, two times	4, six times
2B: 2, vs. Ole Miss (3/18)	3, vs. W. OK State (3/6/21)
HR: 1, three times	1, 10 times
RBI: 4, vs. Ole Miss (3/18)	4, three times

8 • BRYSON WARE 0F

6-2 • 193 • JR • Madison, Miss. • Pearl River

- Threw out the tying run at the plate to end the game in the series finale at MSU (4/16)
- Is the first AU player with multiple 6+ RBI games in the same season since Tony Caldwell in 2011

CAREER STATISTICS

YEAR	AVG	GP-GS	AB	R	н	2B	3B	HR	RBI	SB-A	
2020*	.321	16-/	53	14	17	3	3	5	17	4-5	
2021	.254	43-37	138	36	35	6	1	6	26	4-5	
2022	.238	39-22	84	21	20	8	1	1	19	4-4	
AU	.248	82-59	222	57	55	14	2	7	45	8-9	
TOTAL	.262	98-59	275	71	72	17	5	12	62	12-14	

SEASON HIGHS	CAREER HIGHS
AB: 5, three times	5, seven times
R: 3, vs. UAB (3/2)	6, vs. AAMU (2/24/21)
H: 3, two times	3, six times
2B: 2, vs. UAB (3/2)	2, vs. UAB (3/2/22)
HR: 1, vs. Troy (2/23)	1, 12 times
RBI: 6, two times	6, two times

50 • JAKE WYANDT

5-11 • 185 • GR • Laurel, Md. • Presbyterian

- Named to the Buster Posey Award Watch List
- Is a candidate for the Senior CLASS Award

CAREER STATISTICS

YEAR	AVG	GP-GS	AB	R	Н	2B	3B	HR	RBI	SB-A
2018*	.208	30-/	53	22	11	2	0	2	14	11-14
2019*	.253	40-/	91	29	23	4	1	1	12	17-18
2020*	.133	10-7	15	0	2	0	0	0	0	0-0
2021*	.228	41-39	123	21	28	6	1	3	16	3-8
2022	.237	19-13	38	8	9	1	0	1	12	1-1
TOTAL	.228	139-59	320	80	73	13	2	7	54	32-41

SEASON HIGHS

AB: 4, two times H: 2. two times 2B: 1, vs. Tennessee Tech (3/9) HR: 1, vs. Rhode Island (3/6) 4, vs. Rhode Island (3/6/22) RBI: 4 vs. Rhode Island (3/6)

CAREER HIGHS 5, three times 3. vs. UAB (3/2/22) 3. at Auburn (2/20/21) 2, at EKU (2/27/21 - G2)

1, seven times

C

PITCHER PROFILES

46 • CHASE ALLSUP

6-1 • 220 • FR • Dothan, Ala. • Dothan

- Logged 1.1 IP in middle game at Tennessee (4/30)
- Pitched a season-high 2.2 IP w/ 3 K at Jax State (4/26)
- Bridged the gap to Skipper/Burkhalter vs. USC (4/22) Struck out a season-high five in 2.0 IP vs. Samford (4/12) Earned his first save in 2.1 IP at UAB (4/5)
- Struck out the side in his AU debut vs. K-State (2/20)

CAREER STATISTICS YEAR ERA W-L G/S IP H R ER 11 26 .206 2022 2.41 1-0 14/0 18.2 14 9 5

SEASON HIGHS CAREER HIGHS IP: 2.2, at Jax State (4/26) 2.2, at Jax State (4/26/22) H: 3, vs. MTSU (3/13) 3, vs. MTSU (3/13/22) R: 4. vs. Ole Miss (3/18) 4. vs. Ole Miss (3/18/22) **ER:** 2, vs. Ole Miss (3/18) 2, vs. Ole Miss (3/18/22) K: 5, vs. Samford (4/12) 5, vs. Samford (4/12/22) BR: 2 three times 2 three times PC: 49, vs. Ole Miss (3/18) 49, vs. Ole Miss (3/18/22)

41 • I. ARMSTRONG

RHP

5-11 • 200 • FR • Marietta, Ga. • Harrison

CAREE	AREER STATISTICS											
YEAR	ERA	W-L	G/S	IP	н	R	ER	ВВ	K	BAA		
2022	3.00	0-0	10/0	6.0	6	6	2	6	8	.273		

SEASON HIGHS	CAREER HIGHS
IP: 1.1, vs. Jax State (3/29)	1.1, vs. Jax State (3/29/22)
H: 2, vs. Ole Miss (3/17)	2, vs. Ole Miss (3/17/22)
R: 3, two times	3, two times
ER: 2, vs. Ole Miss (3/17)	2, vs. Ole Miss (3/17/22)
K: 2, two times	2, two times
BB: 2, two times	2, two times
PC : 19, vs. Ole Miss (3/18)	19, vs. Ole Miss (3/17/22)

RHP 52 • J. ARMSTRONG

6-2 • 184 • SR • McDonough, Ga. • Chatt Valley

- Struck out six of eight batters faced vs. Samford (4/12)
- Earned the win in 2.1 IP in relief at UAB (4/5) Pitched 3.0 scoreless in relief and earned the win in the series opener at A&M (3/25)

CAREER STATISTICS

YEAR	ERA	W-L G/S	IP H	R	ER	BB	K	BAA	
2019*	3.19	8-4 17/13	79.0 70	38	28	29	77	.222	
2020*	2.57	2-2 6/6	35.0 34	15	10	4	41	.245	
2021*	1.65	11-0 13/13	71.0 48	23	13	15	79	.179	
2022	5.33	3-1 12/4	25.1 31	17	15	13	38	.295	
TOTAL	2.82	25-748/36	210.1 183	93	66	61	235		

SEASON HIGHS	CAREER HIGHS
IP: 5.1, vs. Yale (2/25)	8.0, at Coastal Ala-Monroeville (5/8/21)
H: 4, five times	11, at Coastal Ala-Bay Minette (3/30/19)
R: 4, two times	6, three times
ER: 4, vs. MTSU (3/11)	5, vs. Gordon State (2/2/19)
K: 11, vs. Yale (2/25)	11, vs. Yale (2/25/22)
BB: 4, vs. Alabama St. (4/19)	4, three times
PC: 73, vs. Yale (2/25)	73, vs. Yale (2/25/22)

18 • MASON BARNETT RHP

6-0 • 218 • IR • Cartersville, Ga. • Cartersville

- Is 2-1 with a 4.40 ERA in eight starts this season
- Posted a 3.38 ERA in five relief appearances Allowed 1 R on 3 H and matched a season high with 8 K
- to 0 BB in 5.0 IP vs. KSU (4/19)
- His last appearance on the weekend came at LSU (4/1)

CAREER STATISTICS

YEAR	ERA	W-L	G/S	IP	Н	R	ER	BB	K	BAA	
2020	3.52	0-0	6/0	7.2	5	4	3	3	16	.192	
2021	5.40	2-4	16/6	40.0	39	28	24	21	43	.265	
2022	4.19	2-1	13/8	38.2	37	19	18	18	50	.253	
TOTAL	4.69	4-5	35/14	86.1	81	51	45	42	109	.254	

	101AL 4.69	4-5 35/14	86.1	81	51	45	42	109	.254	
	SEASON HIGH			CAREER HIGHS						
	IP: 5.0, three 1			7.0,	vs. Li	ttle Ro	ock (3/1	3/21)		
	H: 6, two time	25					6,	three t	imes	
	R: 5, vs. Ole M				6, at	Ole Mi	iss (3/2	0/21)		
	ER: 5, vs. Ole I	Miss (3/17)							5, two t	imes
	K: 8, two time			9, 1	vs. Li	ttle Ro	ock (3/1	3/21)		
	BB: 3, two tim		5, at Arkansas (4/3/2					3/21)		
PC: 88, vs. Tennessee Tech (3/9)						91, 1	vs. Li	ttle Ro	ock (3/1	3/21)

34 • BEN BOSSE

BAA

6-1 • 194 • FR • Brenham, Texas • Brenham

- Struck out the side in his AU debut vs. Yale (2/25)
- Has made just one appearance since Mar. 13

CAREER STATISTICS

YEAR ERA W-L G/S IP H R ER 2022 3.86 0-0 7/0 4.2 4 3 2 6 .235 2 CAREER HIGHS 1.0, three times IP: 1.0, three times

H: 2. two times 2. two times 1, three times R: 1, three times ER: 1, two times 1. two times K: 3. vs. Yale (2/25) 3. vs. Yale (2/25/22) BB: 1, two times 1, two times PC: 18, vs. Yale (2/25) 18, vs. Yale (2/25/22)

21 • TRACE BRIGHT

RHP

- 6-4 199 JR Montgomery, Ala. Trinity Is the only pitcher to start all 11 weekends this season
- Turned in three straight quality starts from 2/26-3/13
- Pitched 5.2 IP with 8 K in middle game at UT (4/30) Pitched 5.2 scoreless before 3R HR vs. SC (4/23)

Rated by D1 Baseball as the No. 95 starting pitcher

LAKEE	KOIA	113110	_3							
YEAR	ERA	W-L	G/S	ΙP	Н	R	ER	BB	K	BAA
2020	8.38	1-1	3/3	9.2	10	9	9	7	12	.278
2021	6.98	4-4	19/11	49.0	53	42	38	18	43	.276
2022	4.29	2-4	11/11	56.2	51	32	27	25	63	.239
TOTAL	5.77	7-9	33/25	115.1	114	83	74	50	118	.259
	YEAR 2020 2021 2022	YEAR ERA 2020 8.38 2021 6.98 2022 4.29	YEAR ERA W-L 2020 8.38 1-1 2021 6.98 4-4 2022 4.29 2-4	2020 8.38 1-1 3/3 2021 6.98 4-4 19/11 2022 4.29 2-4 11/11	YEAR ERA W-L G/S IP 2020 8.38 1-1 3/3 9.2 2021 6.98 4-4 19/11 49.0 2022 4.29 2-4 11/11 56.2	YEAR ERA W-L G/S IP H 2020 8.38 1-1 3/3 9.2 10 2021 6.98 4-4 19/11 49.0 53 2022 4.29 2-4 11/11 56.2 51	YEAR ERA W-L G/5 IP H R 2020 8.38 1-1 3/3 9.2 10 9 2021 6.98 4-4 19/11 49.0 53 42 2022 4.29 2-4 11/11 56.2 51 32	YEAR ERA W-L G/S IP H R ER 2020 8.38 1-1 3/3 9.2 10 9 9 2021 6.98 4-4 19/11 49.0 53 42 38 2022 4.29 2-4 11/11 56.2 51 32 27	YEAR ERA W-L G/S IP H R ER BB 2020 8.38 1-1 3/3 9.2 10 9 9 7 2021 6.98 4-4 19/11 49.0 53 42 38 78 2022 4.29 2-4 11/11 56.2 51 32 27 25	CONTROL STATE <

TOTAL 5.77	/-3 33/23	115.1 114	03	/4	50	110	.255	
SEASON HIG	HS					CAI	REER HI	GHS
IP: 6.0, three	times					6.0	D, four ti	mes
H: 7, at MSU	(4/15)				7,	at M	SU (4/15	/22)
R: 6, two tim	ies				7, at	Ole M	liss (3/21	/21)
ER: 6, vs. Va	ndy (4/9)				7, at	Ole M	liss (3/21	/21)
K: 8, three ti	mes					8	, three ti	mes
BB: 4, at LSL	J (4/1)					4, at l	LSU (4/1	/22)
PC: 108, at N	ISU (4/15)				108,	at M	SU (4/15)	/22)

40 • B. BURKHALTER RHP

6-0 • 204 • JR • Dothan, Ala. • Northview

- Went 1-0 w/ 3 saves, 12 K in 4 app from 4/19-24
- Leads the SEC and ranks 4th in NCAA with 11 saves
- Became the first pitcher in program history and first pitcher in SEC since 2017 with 3 saves in a weekend
- Earned a save or a win in 15 of his first 21 appearancecs
- Named to the NCBWA Stopper of the Year Midseason watch list and rated by D1 Baseball as the No. 27 RP

CAREE	CAREER STATISTICS												
YEAR	ERA	W-L	G/S	ΙP	Н	R	ER	BB	К	BAA			
2020	2.08	0-0	4/0	4.1	6	1	1	3	3	.462			
2021	1.71	1-0	17/0	21.0	14	5	4	16	30	.182			
2022	3.45	4-1	21/0	31.1	19	14	12	7	48	.17			
TOTAL	2.70	5-1	42/0	56.2	39	20	17	26	81	.194			

SEASON HIGHS **CAREER HIGHS** IP: 2.2, two times 2.2, two times H: 5. vs. Ole Miss (3/19) 5. vs. Ole Miss (3/19/22) R: 5, vs. Ole Miss (3/19) 5, vs. Ole Miss (3/19/22) ER: 5, vs. Ole Miss (3/19) 5, vs. Ole Miss (3/19/22) K: 5, vs. Alabama St. (4/19) 5, vs. Alabama St. (4/19/22) BB: 4. at MSU (4/14) 4. at MSU (4/14/22) PC: 50, vs. S. Alabama (3/22) 50, vs. S. Alabama (3/22/22)

23 • P. CARLSON

6-1 • 170 • FR • Mobile, Ala. • Faith Academy

RHP

- Suffered the loss in relief vs. Jax State (3/29)
- Earned his first career win and struck out four in 3.0 innings of relief vs. URI (3/6)

CAREER STATISTICS

YEAR ERA W-L G/S IP H 2022 8.59 1-1 5/0 7.1 8 R FR BB Κ ΒΔΔ 3 10 .267

SEASON HIGHS **CAREER HIGHS** IP: 3.0, vs. Rhode Island (3/6) 3.0, vs. Rhode Island (3/6/22) H: 3. vs. MTSU (3/13) 3. vs. MTSU (3/13/22) 3, vs. MTSU (3/13/22) R: 3, vs. MTSU (3/13) ER: 3, vs. MTSU (3/13) 3, vs. MTSU (3/13/22) K: 4. vs. Rhode Island (3/6) 4. vs. Rhode Island (3/6/22) BB: 2, vs. Jax State (3/29) 2, vs. Jax State (3/29/22) PC: 40, vs. Rhode Island (3/6) 40, vs. Rhode Island (3/6/22)





54 • K. COPELAND LHP

6-2 • 178 • SO • Mobile, Ala. • Pensacola State

- Recorded the final six outs and earned his first SEC win at Tennessee (4/30)
- Earned his second win in 1.1 IP at Jax State (4/26) Pitched 4.0 scoreless with 8 K and earned his first win
- in an Auburn uniform vs. KSU (4/20)

LAREER STATISTICS											
YEAR	ERA	W-L	G/S	ΙP	Н	R	ER	BB			

YEAR	ERA	W-L	G/S	ΙP	н	R	ER	BB	K	BAA	
2021*	1.74	7-1	12/8	57.0	43	14	11	16	81	.211	
2022	2.61	3-0	6/2	10.1	13	4	3	4	13	.325	
TOTAL	1.87	10-1	18/10	67.1	56	18	14	20	94		

101AL 1.07 10 110/10 07.1 30	10 14 20 54					
SEASON HIGHS	CAREER HIGHS					
IP: 4.0, vs. Kennesaw St. (4/20)	7.0, two times					
H: 5, vs. Alabama State (3/1)	11, at Chipola (3/20/21)					
R: 2, at Jax State (4/26)	4, two times					
ER: 2, at Jax State (4/26)	4, vs. Miami-Dade (5/6/21)					
K: 8, vs. Kennesaw St. (4/20)	12, at NW FL State (4/30/21)					

BB: 2. vs. Alabama State (3/1)

CAREER STATISTICS

PC: 68, vs. Kennesaw St. (4/20)

57 • TYLER DRABICK RHP

6-2 • 193 • GR • Canton, Ohio • Lipscomb

Struck out a pair in a scoreless inning vs. Ole Miss (3/18)

Farned the win and matched a career hest with five strikeouts in his Auburn debut vs. Alabama State (3/1)

CAREE	KJIA	113110	-3							
YEAR	ERA	W-L	G/S	ΙP	н	R	ER	BB	K	BAA
2018*	3.52	0-0	11/1	15.1	12	7	6	6	14	.203
2019*	3.73	1-0	14/0	31.1	20	20	13	15	29	.163
2020*	11.57	0-1	5/0	4.2	10	6	6	2	3	.435
2021*	2.81	1-0	23/0	32.0	20	11	10	13	46	.180
2022	9.00	1-0	7/0	7.0	9	9	7	5	13	.310
TOTAL	4.18	3-1	60/1	90.1	71	53	42	41	105	

SEASON HIGHS	CAREER HIGHS
IP: 2.1, vs. Alabama State (3/1)	3.2, vs. Toledo (5/3/19)
H: 5, vs. Vandy (4/9)	5, three times
R: 4, vs. Vandy (4/9)	5, at Northern Illinois (4/19/19)
ER: 4, vs. Vandy (4/9)	5, at Northern Illinois (4/19/19)
K: 5, vs. Alabama State (3/1)	5, four times
BB: 2, vs. Alabama State (3/1)	2, eight times
PC: 46. vs. Alabama State (3/1)	46, vs. Alabama State (3/1/22)

14 • BROOKS FULLER LHP

6-3 • 210 • SR • Auburn, Ala. • Auburn

CAREER STATISTICS

YEAR	ERA	W-L	G/S	IP	н	R	ER	BB	K	BAA	
2019	4.50	2-2	20/8	44.0	39	30	22	35	36	.239	
2020	2.25	1-1	3/2	8.0	11	3	2	1	7	.333	
2021	8.50	0-0	16/0	18.0	24	18	17	17	20	.316	
2022	23.14	0-0	4/0	2.1	6	6	6	4	3	.462	
TOTAL	5.85	3-3	43/10	72.1	80	57	47	57	66	.281	

SEASON HIGHS	CAREER HIGHS
IP: 1.0, two times	6.0, at Texas A&M (4/13/19)
H: 3, vs. Alabama State (3/1)	5, three times
R: 4, vs. Alabama State (3/1)	5, vs. Baylor (2/27/21)
ER: 4, vs. Alabama State (3/1)	5, vs. Baylor (2/27/21)
K: 2, vs. Troy (2/23)	6, vs. Ole Miss (4/20/19)
BB: 2, vs. Alabama State (3/1)	4, at South Carolina (3/30/19)
PC: 27. vs. Alabama State (3/1)	93. at Texas A&M (4/13/19)

45 • J. GONZALEZ RHP

6-4 • 230 • SO • Humacao, PR • Leadership CA

- Suffered his first loss in 7.1 IP at Tennessee (5/1)
- Pitched 7.0 scoreless innings and earned his fourth straight win vs. USC (4/24)
- Is the first AU pitcher since Casey Mize in 2018 with four straight quality starts in SEĆ play Is the first AU pitcher to win four straight SEC starts
- since Keegan Thompson in 2015
- Turned in Auburn's first SEC CG since 2018 and the second by an SEC pitcher vs. Vandy (4/10)

CAREER STATISTICS

YEAR	ERA	W-L	G/S	IΡ	н	R	ER	BB	K	BAA	
2021	6.17	2-3	21/5	42.1	51	30	29	10	30	.293	
2022	2.30	6-1	10/9	54.2	53	15	14	8	36	.257	
TOTAL	3 99	8-4	31/14	97 N	104	45	43	18	66	274	

EASON HIGHS	CAREER HIGHS
P: 9.0, vs. Vandy (4/10)	9.0, vs. Vandy (4/10/22)
l: 9, at LSU (4/2)	9, at LSU (4/2/22)
t: 5, at Tennessee (5/1)	9, vs. Miss. State (4/11/21)
R: 5, at Tennessee (5/1)	9, vs. Miss. State (4/11/21)
: 8, two times	8, two times
BB: 3, vs. Texas Tech (2/19)	5, at Arkansas (4/3/21)
C: 110, at MSU (4/16)	110, at MSU (4/16/22)

9 • CADE GRANZOW

RHP 6-3 • 220 • FR • Franklin, Tenn. • Brentwood

- Didn't allow a run in his first four appearances
- Matched season high with 1.2 IP vs. Vandy (4/9)

CAREER STATISTICS

2. seven times

68, vs. Kennesaw St. (4/20/22)

YEAR	ERA	W-L	G/S	ΙP	Н	R	ER	BB	K	BAA
2022	4.91	0-0	7/0	7.1	9	4	4	4	4	.333

·	
SEASON HIGHS	CAREER HIGHS
IP: 1.2, two times	1.2, two times
H: 2, three times	2, three times
R: 2, at MSU (4/15)	2, at MSU (4/15/22)
ER: 2, at MSU (4/15)	2, at MSU (4/15/22)
K: 2, vs. Rhode Island (3/5)	2, vs. Rhode Island (3/5/22)
BB: 2, at MSU (4/15)	2, at MSU (4/15/22)
PC : 30, vs. Vandy (4/9)	30, vs. Vandy (4/9/22)

43 • CHASE ISBELL

6-2 • 198 • JR • Springville, Ala. • Samford

- Has turned in three straight scoreless outings
- Pitched a scoreless inning with a K at Tennessee (4/29) Pitched a season-high 2.1 innings and struck out three in
- the middle game at AGM (3/26) Made his AU debut and threw a scoreless inning with a strikeout vs. S. Alabama (3/22)
- Coming off partial Tommy John surgery

CAPEED STATISTICS

YEAR	ERA	W-L	G/S	ΙP	Н	R	ER	BB	K	BAA	
2020*	3.38	1-0	5/0	5.1	3	4	2	7	6	.167	
2021*	2.32	4-2	26/0	31.0	19	9	8	13	44	.173	
2022	9.72	0-1	8/0	8.1	13	9	9	5	9	.342	
TOTAL	3.83	5-4	39/0	44.2	35	22	19	25	59		

SEASON HIGHS **CAREER HIGHS**

IP: 2.1, at Texas A&M (3/26)	3.0, at ETSU (5/21/21)
H: 5, vs. Vandy (4/9)	4, at Wofford (4/20/21)
R: 5, at LSU (4/1)	5, at LSU (4/1/22)
ER: 5, at LSU (4/1)	5, at LSU (4/1/22)
K: 3, at Texas A&M (3/26)	6, at ETSU (5/21/21)
BB: 2, at LSU (4/1)	2, five times
PC: 45, at Texas A&M (3/26)	57, at ETSU (5/21/21)

20 • HAYDEN MULLINS

6-0 • 194 • IR • Gallatin, Tenn. • Hendersonville

- Will miss his first SEC start this season this weekend
- Pitched a career high 5.1 inning vs. USC (4/22)
- Struck out a career high nine batters in 4.1 scoreless IP vs. Vandy (4/8)
- Earned his first career SEC win in 5.0 innings against No. 1 Ole Miss (3/18)

CAREER STATISTICS YEAR ERA W-L G/S

IP: 5.1, vs. South Carolina (4/22)						5.1,	vs. S	outh (aroli	na (4/22	/22
SEASON HIGHS									CAI	REER HI	GHS
TOTAL	3.38	5-1	23/8	53.1	37	23	20	35	72	.200	
2022	3.63	2-1	11/8	34.2	23	16	14	25	43	.197	
2021	2.38	2-0	7/0	11.1	10	4	3	4	19	.222	
2020	3.68	1-0	5/0	7.1	4	3	3	6	10	.174	

IP H R ER BB

CAREER HIGHS
5.1, vs. South Carolina (4/22/22)
4, at Texas A&M (3/25/22)
3, four times
3, three times
9, vs. Vandy (4/8/22)
6, vs. Vandy (4/8/22)
93, vs. Vandy (4/8/22)

47 • TOMMY SHEEHAN LHP

6-0 • 209 • GR • Brielle, N.J. • Notre Dame

- Pitched 2.1 scoreless IP at Tennessee (4/29)
- Pitched 2.0 scoreless and sat down all six he faced vs. KSU (4/20)

._ .. _ __ __

- Earned his first AU win in 3.2 IP vs. MTSU (3/13)
- Earned the 3.0-inning save in his first career relief appearances against URI (3/6)

CAREER STATISTICS

YEAR	ERA	W-L	L/S	IP	н	ĸ	ER	BB	K	BAA	
2018*	5.74	2-4	14/14	62.2	62	43	40	41	27	.264	
2019*	4.58	5-6	15/15	92.1	100	62	47	23	62	.268	
2020*	2.70	3-0	4/4	23.1	18	7	7	5	22	.202	
2021*	6.75	0-1	2/2	8.0	10	6	6	5	10	.303	
2022	6.43	1-0	10/3	21.0	18	16	15	16	17	.237	
TOTAL	4.99	11-11	45/37	207.12	208	134	115	90	138		

SEASON HIGHS
IP: 3.2, vs. MTSU (3/13)
H: 5, vs. Ole Miss (3/19)
R: 5, at Texas A&M (3/27)
ER: 5, at Texas A&M (3/27)
K: 5, vs. Rhode Island (3/6)
BB: 4, at Texas A&M (3/27)
PC: 52, vs. MTSU (3/13)

CAREER HIGHS

9.0, two times
13, vs. North Carolina (4/13/19)
11, vs. North Carolina (4/13/19)
8, vs. North Carolina (4/13/19)
9, at UAB (2/14/20)
6, vs. Purdue (2/24/18)
112, vs. North Carolina (4/13/19)

29 • CARSON SKIPPER

6-2 • 211 • SR • Trussville, Ala. • Hewitt-Trussville

- Went 1-0 with 6 K, 3 holds in 4 app from 4/19-24
- Earned the win in 1.1 IP in the series opener vs. USC
- Pitched a perfect 8th inning in games two & three, inducing a double play w/ the tying run on in finale Hasn't walked a batter in seven appearances dating
- back to the series opener at LSU (3/31)

CAREER STATISTICS

YEAR	ERA	W-L	G/S	IΡ	н	R	ER	BB	K	BAA
2019	7.46	3-3	17/8	35.0	45	33	29	23	38	.306
2020	1.00	0-0	7/0	9.0	5	1	1	3	12	.167
2021	4.25	2-2	19/0	29.2	29	16	14	9	37	.248
2022	3.58	4-1	17/0	37.2	34	20	15	6	37	.239
TOTAL	4.77	9-6	60/8	111.1	113	70	59	41	124	.259

SEASUN HIGHS	LAREER HIGHS
IP: 5.2, vs. MTSU (3/11)	5.2, vs. MTSU (3/11/22)
H: 6, vs. MTSU (3/11)	6, vs. MTSU (3/11/22)
R: 5, vs. Ole Miss (3/17)	5, three times
ER: 4, at Texas A&M (3/25)	5, vs. Arkansas (4/5/19
K: 4, three times	8, vs. AAMU (2/19/19
BB: 2, two times	4, at Georgia Tech (4/16/19
PC: 71, vs. MTSU (3/11)	78, vs. Arkansas (4/5/19

32 • CARSON SWILLING

5-11 • 196 • SO • Smiths Station, Ala. • Smiths

- Struck out a career high six in 2.0 IP at Jax State (4/26)
- Got a strikeout to end the 7th and earned the win in game two vs. USC (4/23)
- Turned in 1.2 scoreless innings at LSU (4/1)
- Pitched a season-high 3.1 scoreless innings and struck out four vs. Ole Miss (3/17)

CAREER STATISTICS

YEAR	ERA	W-L	G/S	IP	Н	R	ER	BB	K	BAA
2021	3.34	1-2	21/0	29.2	28	15	11	14	33	.248
2022	6.75	1-2	14/0	20.0	23	15	15	11	26	.295
TOTAL	4.71	2-4	35/0	49.2	51	30	26	25	59	.267

SEASON HIGHS

EF

K:

ы

LAJOR IIIGIIJ	CARLERINGIS
P: 3.1, vs. Ole Miss (3/17)	3.2, at Lipscomb (3/16/21)
l: 4, two times	5, at Georgia (5/1/21)
: 3, three times	3, five times
R: 3, three times	3, four times
: 6, at Jax State (4/26)	6, at Jax State (4/26/22)
B: 2, four times	3, two times
C : 58, vs. Ole Miss (3/17)	67, at Georgia (5/1/21)

CARFER HIGHS

22 • GARRETT WADE LHP

6-3 • 199 • R-JR • Hartselle, Ala. • Hartselle

· Made his first appearance since March 2020 vs. TTU

CADEED STATISTICS

YEAR	ERA	W-L	G/S	ΙP	Н	R	ER	BB	K	BAA
2019	4.86	3-0	15/7	33.1	33	23	18	27	41	.260
2020	0.00	0-0	4/0	4.0	1	0	0	4	5	.100
2022	10.80	0-0	4/0	1.2	0	2	2	3	3	.000
TOTAL	1 62	2 0	22/7	20 0	2/	25	20	2/	40	220

CAREER HIGHS
5.0, two times
6, vs. JSU (4/9/19)
5, vs. JSU (4/9/19)
5, vs. JSU (4/9/19)
8, two times
5, vs. Alabama (3/26/19)
91, at South Alabama (3/12/19)

PITCHING CAREERS

CHASE A	ו ו כווםיכ ר <i>ו</i>	ADFFD ADD	PEARANCES

2022	- FRESHMAN YEAR											
Date	Opp (Res.)	DEC	QS	ΙP	Н	R	ER	BB	50	HR	ERA	NP
2/20	vs. Kansas State (W, 12-1)	-	-	1.0	0	0	0	0	3	0	0.00	14
2/25	YALE (W, 9-0)	-	-	1.0	0	0	0	2	2	0	0.00	25
3/2	UAB (W, 16-1)	-	-	1.0	0	0	0	1	2	0	0.00	20
3/9	vs. Tennessee Tech (W, 4-3)	-	-	2.0	2	0	0	1	3	0	0.00	39
3/13	MIDDLE TENNESSEE-G1 (W, 10-	7) -	-	1.1	3	1	0	1	3	0	0.00	35
3/18	#1 OLE MISS (W, 19-5)	-	-	1.1	2	4	2	2	2	1	2.35	49
3/26	at Texas A&M (L, 4-5 [11])	-	-	0.1	0	0	0	0	0	0	2.25	1
3/27	at Texas A&M (W, 13-9)	W	-	1.0	0	1	0	1	0	0	2.00	19
4/5	at UAB (W, 6-4)	S	-	2.1	2	1	1	0	2	1	2.38	34
4/12	SAMFORD (W, 4-1)	-	-	2.0	1	0	0	0	5	0	2.03	33
4/19	ALABAMA STATE (W, 6-5 [10])	-	-	0.2	0	0	0	2	0	0	1.93	15
4/22	SOUTH CAROLINA (W, 6-3)	-	-	0.2	0	0	0	0	0	0	1.84	5
4/26	at Jax State (W, 8-4)	-	-	2.2	2	1	1	0	3	1	2.08	31
4/30	at #1 Tennessee (W, 8-6)	-	-	1.1	2	1	1	1	1	0	2.41	41

JOHN ARMSTRONG'S CAREER APPEARANCES 2022 - FRESHMAN YF△P

2022 -	FRESHMAN YEAR											
Date	Opp (Res.)	DEC	QS	ΙP	Н	R	ER	BB	50	HR	ERA	NP
2/18	vs. Oklahoma (L, 0-3)	-	-	1.0	0	0	0	0	1	0	0.00	8
2/19	vs. #12 Texas Tech (W, 2-1)	-	-	0.2	0	0	0	1	0	0	0.00	13
2/25	YALE (W, 9-0)	-	-	0.2	0	0	0	0	2	0	0.00	9
2/26	YALE-G2 (L, 4-5 [10])	-	-	0.2	1	0	0	0	1	0	0.00	12
3/1	ALABAMA STATE (W, 13-7)	-	-	0.2	1	0	0	0	2	0	0.00	16
3/9	vs. Tennessee Tech (W, 4-3)	-	-	0.1	1	0	0	0	1	0	0.00	5
3/11	MIDDLE TENNESSEE (L, 8-10)	-	-	0.1	0	3	0	2	1	0	0.00	18
3/17	#1 OLE MISS (L, 6-13)	-	-	0.0	2	3	2	2	0	0	4.15	19
3/22	vs. South Alabama (W, 13-12)	-	-	0.1	0	0	0	0	0	0	3.86	4
3/29	JAX STATE (L, 2-5)	-	-	1.1	1	0	0	1	0	0	3.00	26

JORDAN ARMSTRONG'S CAREER APPEARANCES

*-Sta	rter											
2019 -	FRESHMAN YEAR AT CHATTAHO	OCHE	EE V	ALLE	Υ							
Date	Opp (Res.)	DEC	QS	ΙP	Н	R	ER	BB	50	HR	ERA	NP
2/2	*vs. Gordon State (L, 2-6)	L	-	4.0	3	6	5	4	2	1	11.25	
2/9	*at Pensacola State (W, 9-3)	W	-	5.2	7	3	2	1	9	0	6.52	
2/15	ABRAHAM BALDWIN (W, 11-7)	-	-	2.0	2	2	2	1	2	0	6.94	
2/22	at Tallahassee (W, 6-4)	W	-	4.1	5	1	1	2	4	0	5.63	
3/5	GORDON STATE (L, 2-12)	-	-	1.0	1	0	0	0	2	0	5.29	
3/5	*at Wallace-Selma (W, 7-4)	W	Χ	7.0	4	3	3	2	5	0	4.88	
3/16	*ENTERPRISE STATE (W, 10-2)	W	-	5.0	2	1	0	1	6	0	4.03	
3/23	at Lawson State (L, 1-6)	-	-	3.0	2	1	1	0	2	0	3.94	
3/30	*at Coastal Alabama-BM (W, 9-8	3) -	-	5.0	11	3	1	2	2	0	3.65	
4/7	*at Coastal Alabama-BR (L, 2-3)	L	Χ	6.1	8	3	3	2	9	2	3.74	
4/12	*at Coastal Alabama-MO (L, 1-2)	L	Χ	6.0	2	2	1	2	7	0	3.47	
4/20	*BISHOP STATE (W, 3-2)	W	Χ	6.0	2	2	2	2	7	0	3.42	
4/27	*WALLACE-DOTHAN (W, 4-0)	W	Χ	7.0	3	0	0	3	3	0	3.03	
5/4	*LURLEEN B. WALLACE (W, 12-2) W	-	3.0	2	0	0	3	3	0	2.89	
5/10	*at Wallace State (W, 7-2)	W	Χ	6.0	5	2	2	2	7	0	2.90	
5/15	*vs. Lurleen B. Wallace (W, 9-8)	-	-	3.0	4	3	3	1	5	1	3.15	
5/27	*vs. Central Arizona (L, 2-10)	L	-	4.2	7	6	2	1	2	0	3.19	

2020	- SOPHOMORE YEAR AT CHATTAL	1000	HE \	/ALL	EΥ							
Date	Opp (Res.)	DEC	QS	ΙP	Н	R	ER	BB	SO	HR	ERA	NP
2/1	*at LaGrange (W, 11-5)	-	-	4.0	8	3	2	0	6	0	4.50	
2/8	*vs. St. Johns River State (L, 1-2)	L	-	5.0	6	2	2	1	8	0	4.00	
2/15	*SNEAD STATE (L, 1-4)	L	-	6.0	7	4	4	0	9	1	4.80	
2/22	*at Tallahassee (W, 7-1)	W	Χ	7.0	4	1	0	0	9	0	3.27	
2/29	*at Gordon State (L, 5-6)	-	-	6.0	6	5	2	3	3	0	3.21	
3/8	*COASTAL ALABAMA-BM (W, 1-0)	W	Χ	7.0	3	0	0	0	6	0	2.57	

5,0	20/15//12/12/12/13/13/14/14/14/14/	•••	,,	,	_	•	•	•	•	•	2.57	
2021 -	JUNIOR YEAR AT CHATTAHOOCH	E VAI	LLE	/								
Date	Opp (Res.)	DEC	QS	IP.	Н	R	ER	ВВ	SO	HR	ERA	NP
2/2	*GORDON STATE (W, 7-2)	-	-	1.0	0	0	0	1	2	0	0.00	
2/4	*CALHOUN (W, 10-0)	W	-	4.0	1	0	0	1	4	0	0.00	
2/19	*vs. John A. Logan (W, 8-2)	W	-	5.0	3	2	1	0	7	0	0.90	
2/25	*at Snead State (W, 13-5)	W	-	4.0	4	4	4	4	6	1	3.21	
3/6	*at Coastal Alabama-Mo (W, 1-0) W	Χ	7.0	3	0	0	1	6	0	2.14	
3/13	*at Wallace-Selma (W, 14-1)	W	-	5.0	2	1	0	2	4	0	1.73	
3/20	*COASTAL ALABAMA-BR (W, 4-1)	W	Χ	7.0	5	1	1	1	10	0	1.64	
3/27	*at Coastal Alabama-BM (L, 3-4)	-	-	5.0	6	3	2	3	3	0	1.89	
4/3	*ENTERPRISE STATE (W, 5-0)	W	Χ	7.0	4	0	0	0	8	0	1.60	
4/11	*LURLEEN B. WALLACE (W, 4-3)	W	Χ	6.0	4	3	2	0	8	0	1.76	
4/18	*vs. Bishop State (W, 10-0)	W	-	5.0	2	0	0	0	5	0	1.61	
4/29	*WALLACE-DOTHAN (W, 8-3)	W	Χ	7.0	4	3	1	1	7	0	1.57	
5/8	*at Coastal Alabama-Mo (W, 14-6)	W	-	8.0	10	6	2	1	9	0	1.65	

2022 -	SENIOR YEAR											
Date	Opp (Res.)	DEC	QS	ΙP	Н	R	ER	BB	50	HR	ERA	NP
2/18	vs. Oklahoma (L, 0-3)	-	-	4.0	1	0	0	2	5	0	0.00	64
2/25	*YALE (W, 9-0)	W	-	5.1	4	0	0	0	11	0	0.00	73
3/4	*RHODE ISLAND (W, 7-2)	-	-	3.0	4	2	2	2	3	1	1.46	70
3/11	*MIDDLE TENNESSEE (L, 8-10)	L	-	0.2	4	4	4	1	0	0	4.15	28
3/19	#1 OLE MISS (L, 2-15)	-	-	1.1	4	1	1	0	3	0	4.40	32
3/25	at Texas A&M (W. 6-5[10])	W	-	3.0	3	N	Ω	Π	4	Ω	3.63	39

3/29	*JAX STATE (L, 2-5)	-	-	3.0	3	1	1	1	2	0	3.54	41
4/5	at UAB (W,6-4)	W	-	2.1	4	2	2	1	4	1	3.97	44
4/12	SAMFORD (W, 4-1)	S	-	2.0	0	0	0	2	6	0	3.65	45
4/19	ALABAMA STATE (W, 6-5 [10])	-	-	0.1	0	4	2	4	0	0	4.32	30
4/23	SOUTH CAROLINA (W, 8-6)	-	-	0.0	1	0	0	0	0	0	4.32	5
4/29	at #1 Tennessee (L, 4-17)	-	-	0.1	3	3	3	0	0	2	5.33	18

MACONE	ARNETT'S CAI	DEED ADDE	VDVNCEC

2020 - FRESHMAN YEAR

Date	Opp (Res.)	DEC	QS	ΙP	Н	R	ER	BB	50	HR	ERA	NP
2/15	ILLINOIS-CHICAGO (W, 7-3)	-	-	1.0	4	3	3	1	2	0	27.00	32
2/19	OAKLAND (W, 17-1)	-	-	1.0	0	0	0	0	2	0	13.50	10
2/25	ALABAMA A&M (W, 10-0)	-	-	1.0	0	0	0	1	2	0	9.00	17
3/1	WRIGHT STATE (W, 6-0)	-	-	1.0	0	0	0	1	2	0	6.75	21
3/8	CHICAGO STATE (W, 9-0)	-	-	1.0	1	0	0	0	3	0	5.40	19
3/10	GEORGIA TECH (L, 2-6)	-	-	2.2	0	1	0	0	5	0	3.52	35
2021 -	SOPHOMORE YEAR											
Date	Opp (Res.)	DEC	QS	ΙP	Н	R	ER	BB	50	HR	ERA	NP
2/21	*DDECDVTEDIAN (M/ 2 1 [10])			4.0	7	0	0	2	4	0	0.00	CE

	Date	Opp (Res.)	DEC	QS	ΙP	Н	R	ER	BB	50	HR	ERA	NP
ı	2/21	*PRESBYTERIAN (W, 2-1 [10])	-	-	4.0	3	0	0	2	4	0	0.00	65
ı	2/26	vs. #25 Oklahoma (L, 3-4 [10])	-	-	1.1	2	1	1	3	1	0	1.69	42
ı	3/6	*#18 BOSTON COLLEGE (W, 16-1)	W	-	5.1	2	1	0	2	3	0	0.84	75
	3/13	*LITTLE ROCK (W, 6-0)	W	Χ	7.0	2	0	0	1	9	0	0.51	91
ı	3/20	*at #4 Ole Miss (L, 5-6)	L	-	3.0	5	6	4	2	4	0	2.18	72
	3/27	*KENTUCKY (L, 6-7)	-	-	5.1	6	5	5	0	8	2	3.46	84
ı	4/1	at #1 Arkansas (W, 2-1)	S	-	1.0	0	0	0	1	0	0	3.33	15
	4/3	at #1 Arkanass (L, 5-6 [10])	-	-	1.2	2	1	1	5	0	0	3.45	45
	4/11	#4 MISSISSIPPI STATE (L, 10-19)	-	-	2.0	4	2	2	0	1	0	3.82	33
	4/17	at Alabama (L, 9-10)	L	-	1.1	4	2	2	2	1	0	4.22	34
ı	4/21	*JAX STATE (W, 8-7 [10])	-	-	1.0	0	0	0	0	1	0	4.09	14
	4/25	#10 FLORIDA (L, 4-6)	L	-	3.0	2	1	0	0	4	0	3.75	42
	4/29	at #20 Georgia (L, 0-4)	-	-	1.0	2	2	2	1	2	1	4.14	24
ı	5/6	LSU (L, 3-8)	-	-	1.0	2	1	1	0	2	0	4.26	18
	5/15	TEXAS A&M (L, 9-11)	-	-	2.0	1	3	3	1	3	0	4.72	36
ı	5/22	at Missouri (L, 6-7)	L	-	0.0	2	3	3	1	0	0	5.40	14
۱													

2022 -	JUNIOR YEAR											
Date	Opp (Res.)	DEC	QS	ΙP	Н	R	ER	ВВ	SO	HR	ERA	NP
2/20	vs. Kansas State (W, 12-1)	-	_	1.0	0	0	0	1	0	0	0.00	13
2/23	TROY (W, 13-1)	-	-	1.0	0	0	0	0	0	0	0.00	6
2/26	YALE-G1 (W, 4-3)	-	-	1.0	1	0	0	1	0	0	0.00	20
3/2	*UAB (W, 16-1)	W	-	5.0	2	1	1	0	8	0	1.12	66
3/9	*vs. Tennessee Tech (W, 4-3)			4.2	6	3	2	2	5	0	2.13	88
3/17	*#1 OLE MISS (L, 6-13)	L	-	3.0	6	5	5	2	6	2	4.60	64
3/22	*vs. South Alabama (W, 13-12)	-	-	1.0	4	3	3	1	1	0	5.94	39
3/27	at Texas A&M (W, 13-9)	-	-	4.0	2	2	2	2	4	1	5.66	64
4/1	at #12 LSU (L, 2-9)	-	-	1.0	3	1	1	1	2	0	5.82	28
4/5	*at UAB (W, 6-4)	-	-	4.0	3	1	1	3	5	0	5.26	76
4/12	*SAMFORD (W, 4-1)	W	-	5.0	3	1	1	2	6	0	4.70	77
4/19	*ALABAMA STATE (W, 6-5 [10])	-	-	5.0	3	1	1	0	8	0	4.29	68
4/26	*at Jax State (W, 8-4)	-	-	3.0	4	1	1	2	5	1	4.19	64

BEN BOSSE'S CAREER APPEARANCES


2022 -	FRESHMAN YEAR											
Date	Opp (Res.)	DEC	QS	ΙP	Н	R	ER	BB	50	HR	ERA	NP
2/25	YALE (W, 9-0)	-	-	1.0	0	0	0	0	3	0	0.00	18
	YALE-G2 (L, 4-5 [10])			0.0		1	1	1	0	0	9.00	5
3/2	UAB (W, 16-1)	-	-	1.0	0	0	0	1	0	0	4.50	9
3/5	RHODE ISLAND-G2 (W, 16-0)	-	-	1.0	0	0	0	0	1	0	3.00	8
3/13	MIDDLE TENNESSEE-G2 (L, 3-4)	-	-	0.2	0	0	0	0	0	0	2.45	1
3/22	vs. South Alabama (W, 13-12)	-	-	0.1	2	1	1	0	1	0	4.50	13
4/20	KENNESAW STATE (W, 14-1)	-	-	0.2	2	1	0	0	1	0	3.86	17

TRACE BRIGHT'S CAREER APPEARANCES 2020 - FRESHMAN YEAR

ı	2020 -	I KLJIIIVAN TLAK											
	Date	Opp (Res.)	DEC	QS	ΙP	Н	R	ER	BB	50	HR	ERA	NP
	2/19	*OAKLAND (W, 17-1)	W	-	3.0	2	1	1	1	6	1	3.00	59
	2/26	*ALABAMA A&M (W, 12-6)	-	-	4.2	3	4	4	3	6	0	5.87	80
	3/11	*W0FF0RD (L, 3-4)	L	-	2.0	5	4	4	3	0	0	8.38	50
	2021 -	SOPHOMORE YEAR											
	Date	Opp (Res.)	DEC	QS	ΙP	Н	R	ER	BB	50	HR	ERA	NP
	2/19	PRESBYTERIAN (W, 14-3)	-	-	1.0	2	0	0	0	2	0	0.00	28
	2/23	*ALABAMA A&M (W, 18-2 [7])	W	-	4.0	2	2	1	0	7	0	1.80	55
	2/28	*vs. Texas A&M (W, 6-1)	W	Χ	6.0	3	0	0	2	1	0	0.82	86
	3/7	*#18 BOSTON COLLEGE (L, 9-11 [10)]) -	-	5.0	3	1	1	1	3	0	1.12	69
	3/14	*LITTLE ROCK (L, 6-12)	L	-	4.1	5	6	6	0	5	2	3.54	74
	3/21	*at #4 Ole Miss (L, 11-19)	L	-	1.1	4	7	7	3	2	0	6.23	53
	3/26	KENTUCKY (L, 6-8 [10])	-	-	3.0	5	4	4	2	2	2	6.93	58
	4/2	at #1 Arkansas (L, 5-6)	-	-	1.0	3	3	3	0	2	0	7.71	24
	4/3	at #1 Arkansas (L, 5-6 [10])	L	-	0.2	2	1	1	1	0	0	7.86	11
	4/10	#4 MISSISSIPPI STATE (L, 2-7)	-	-	3.1	1	1	1	1	3	1	7.28	38
	4/13	*at #20 Georgia Tech (W, 7-3)	W	-	4.0	3	2	2	1	1	1	6.95	39
	4/17	at Alabama (L, 9-10)	-	-	1.2	2	2	2	1	3	1	7.13	38
	4/20	*SAMFORD (W, 6-4)	-	-	1.0	1	2	2	1	2	1	7.43	19
	4/23	#10 FLORIDA (L, 2-4)	L	-	1.1	1	2	2	2	2	0	7.65	32
	5/1	*at #20 Georgia (W, 9-7)	W	-	2.0	2	2	2	2	2	0	7.71	42
	5/7	*LSU (L, 6-9)	-	-	1.1	2	2	1	0	0	0	7.68	20
	5/12	at Samford (L, 1-6)	-	-	0.2	1	2	2	1	1	1	7.99	22
	5/16	*TEXAS A&M (W, 5-4)	-	-	4.0	6	3	1	0	3	1	7.49	74

	_		
7	м	77	
V 1	-	M	

	2022 AUBURN BASEBA	LL G	ΑM	1E N	OTE	S						
5/22	*at Missouri (L, 6-7)	_	_	3.1	5 (0	0	2 0	6.98	40	4/30	*at NW Florida State (W, 4-0) W X 7.0 3 0 0 2 12 0 1.21
	,,,,,										5/6	*vs. Miami Dade (L, 5-9) L - 5.0 6 4 4 2 7 0 1.74
	- JUNIOR YEAR											
Date	-11.						BB S		ERA	NP 7F		- SOPHOMORE YEAR
2/20 2/26	*vs. Kansas State (W, 12-1) *YALE-G2 (L, 4-5 [10])	W		5.0 6.0	3 (2 3	5 0	0.00	75 83	3/1	Opp (Res.) DEC QS IP H R ER BB SO HR ERA NP *ALABAMA STATE (W, 13-7) - - 2.1 5 1 0 2 1 0 0.00 52
3/5	*RHODE ISLAND-G2 (W, 12-0)	W		6.0	1 (3 0	0.00	78	4/1	at #12 LSU (L, 2-9) - 0.1 0 0 0 0 0 0.00 1
3/13	*MIDDLE TENNESSEE-G2 (L, 3-4				6 3			4 0	1.17	91	4/15	at Mississippi State (L, 5-9) 0.1 0 0 0 0 1 0 0.00 3
3/19	*#1 OLE MISS (L, 2-15)	L	-	4.1	5 6		2		1.98	82	4/20	
3/26		-	-	5.0	6 2			5 0	2.23	79	4/26	
4/1 4/9	*at #12 LSU (L, 2-9) *#12 VANDERBILT (L, 4-19)	L L	-	4.1 2.1	4 3			5 1 3 2	2.70 3.83	93 69	4/30	at #1 Tennessee (W, 8-6) W - 2.0 3 1 1 0 2 1 2.61 41
4/15	*at Mississippi State (L, 5-9)	Ĺ	-		7 4			3 0	4.17	108		TYLER DRABICK'S CAREER APPEARANCES
4/23	* SOUTH CAROLINA (W, 8-6)	-	-	5.2	6 3	3	2	1 1	4.24	88	2022	- GRADUATE YEAR
4/30	at #1 Tennessee (W, 8-6)	-	-	5.2	5 4	1 3	2	3 0	4.29	95		Opp (Res.) DEC QS IP H R ER BB SO HR ERA NP
	DI AVE DUDIVILAL	EDIC					NCEC				3/1	ALABAMA STATE (W, 13-7) W - 2.1 1 1 1 2 5 0 3.86 46
วกวก	BLAKE BURKHALT - FRESHMAN YEAR	ER'S	LAI	KEEK	АРР	EAR	ANCES				3/5 3/13	RHODE ISLAND-G1 (W, 16-0) 0.1 0 0 0 1 1 0 3.38 13 MIDDLE TENNESSEE-G1 (W, 10-7) 0.1 0 0 0 0 0 3.00 3
Date		DEC	ns	ΙP	НБ	FR	BB S) HR	ERA	NP	3/18	#1 OLE MISS (W, 19-5) - 1.0 1 0 0 1 2 0 2.25 22
2/15	ILLINOIS-CHICAGO (W, 7-3)	-	-		1 (1 0	0.00	14	3/22	
2/23	UCF (L, 2-12)	-	-			1 1		0 0	4.50	20	3/29	
2/26		-			1 (2 0	2.70	23	4/9	#12 VANDERBILT (L, 4-19) 1.0 5 4 4 0 3 2 9.00 33
3/8	CHICAGO STATE (W, 9-0)	-	-	1.0	1 (0	0	0	2.08	8		BROOKS FULLER'S CAREER APPEARANCES
2021 -	- SOPHOMORE YEAR										2019 -	- FRESHMAN YEAR
		DEC	QS	IP	H F	ER	BB S	HR	ERA	NP	Date	
2/20	• • •	-	-	1.0	2 (1		0.00	25	2/16	GEORGIA SOUTHERN (L, 5-7) 1.0 1 1 1 1 0 1 9.00 21
2/24		-	-	1.0	0 0			2 0	0.00	19	2/20	
2/28 3/7	vs. Texas A&M (W, 6-1) #18 BOSTON COLLEGE (L,9-11 [10]	٠-	-	1.0 2.1	0 0			0 0	0.00	11 35	3/2 3/5	CINCINNATI (W, 9-5) 1.2 0 0 0 0 1 0 1.59 14 UT MARTIN (W, 15-9) 2.2 2 3 0 3 0 0 1.08 42
3/13	LITTLE ROCK (W, 6-0)	, -	-	2.1	2 (1 0	0.00	35 34	3/9	UTSA (W, 8-3) 1.0 0 0 0 1 0 0 0.96 17
3/16	at Lipscomb (W, 9-7)	-	-	0.2			2		1.12	25	3/16	#21 TENNESSEE (W, 5-2) W - 3.2 2 1 1 2 3 0 1.38 63
3/20	at #4 Ole Miss (L, 5-6)	-	-	1.0	0 0	0 0	2	0 0	1.00	18	3/23	at #4 Mississippi State (L, 2-15) 3.2 4 1 1 3 3 0 1.62 67
3/27	KENTUCKY (L, 6-7)	-	-	1.2	1			3 1	1.69	22	3/30	*at South Carolina (L, 0-4) L - 5.0 3 2 2 4 4 1 2.08 88
4/2	at #1 Arkansas (L, 5-6)	-	-	0.2				0	1.59	19	4/5	*#9 ARKANSAS (L, 6-9) 3.1 3 3 2 4 4 0 2.52 76
4/11 4/21	#4 MISSISSIPPI STATE (L, 10-19) JAX STATE (W, 8-7 [10])	-	-	0.1 2.0	0 (1 0	1.54 1.98	14 31	4/9 4/13	JACKSONVILLE STATE (L, 6-11) 0.0 0 1 1 2 0 0 2.88 15 *at #12 Texas A&M (W, 7-0) W X 6.0 4 0 0 3 4 0 2.32 93
5/1	at #20 Georgia (W, 9-7)	_	-		1 (1 0	1.84	21	4/20	
5/7	LSU (L, 6-9)	-	-	0.2	0 0	0	0	1 0	1.76	8	4/26	· · ·
5/12	at Samford ()	-		1.0	1			1 0	2.20	27	5/4	*ALABAMA (L, 6-7) 3.0 3 2 2 2 3 0 3.35 61
5/15	TEXAS A&M (L, 9-11)	-		0.2			-	1 0	2.12	8	5/11	#7 GEORGIA (L, 8-10) 0.2 0 0 0 1 0 3.29 4
5/18 5/22	NORTH ALABAMA (W, 14-6) at Missouri (L, 6-7)	W	-		3 (4 O 4 O	1.86 1.71	48 31	5/14 5/17	*NORTH ALABAMA (W, 8-7) 1.1 3 4 4 3 1 0 4.04 36 at #20 LSU (L, 1-5) 1.0 1 1 1 1 0 4.15 16
3/22	at Missouli (L, 0-7)	_	_	1.2	1 (, ,	U	+ 0	1.71	וכ	5/18	at #20 LSU (W, 5-4) - 0.1 0 0 0 0 0 4.12 3
2022	- JUNIOR YEAR										5/22	vs. #2 Vanderbilt (L, 1-11) 0.1 2 2 2 0 1 0 4.50 17
Date			QS				BB S		ERA	NP	5/23	vs. #17 LSU (L, 3-4) 0.0 0 0 0 0 0 4.50 2
2/19	vs. #12 Texas Tech (W, 2-1)	S	-		0 0			1 0	0.00	16	2020	CODUOMODE VEAD
2/26 3/1	YALE-G1 (W, 4-3) ALABAMA STATE (W, 13-7)	W	-	2.0 1.1	0 0			2 0	0.00 1.69	21 21	Date	<u>- SOPHOMORE YEAR</u> Opp (Res.) DEC OS IP H R ER BBSO HR ERA NP
3/4	RHODE ISLAND (W, 7-2)	S	_	2.0				4 0	1.23	26	2/16	ILLINOIS-CHICAGO (W, 14-0) 2.0 2 0 0 0 3 0 0.00 34
3/9	vs. Tennessee Tech (W, 4-3)	W	-	1.1	0 0	0	0	4 0	1.04	19	2/25	*ALABAMA A&M (W, 10-0) W - 4.0 5 0 0 0 3 0 0.00 60
3/13	MIDDLE TENNESSEE-G1 (W, 10-7	۸ .	-		0 0			2 0	0.84	34	3/10	*CEODCIA TECH (1 2 C)
3/13								0 0	0.77	21		*GEORGIA TECH (L, 2-6) L - 2.0 4 3 2 1 1 0 2.25 42
	MIDDLE TENNESSEE-G2 (L, 3-4)		-		0 (-	4 2	4 30		2024	
3/19 3/22	#1 OLE MISS (L, 2-15)	- -	-	0.2	5 5	5	0	1 3 3 n	4.38 3.60	19 50		- JUNIOR YEAR
3/22	#1 OLE MISS (L, 2-15)		-	0.2	5 5	5 5	0	3 0	3.60	19 50 14	Date	- <u>JUNIOR YEAR</u> Opp (Res.) DEC QS IP H R ER BB SO HR ERA NP
	#1 OLE MISS (L, 2-15) vs. South Alabama (W, 13-12)	- W	-	0.2 2.2 1.0	5 5	5	0 1 0			50		- <u>JUNIOR YEAR</u> <u>Opp (Res.)</u> DEC QS IP H R ER BB SO HR ERA NP PRESBYTERIAN (W, 14-3) 1.0 2 0 0 0 1 0 0.00 15
3/22 3/25 3/27 3/31	#1 OLE MISS (L, 2-15) vs. South Alabama (W, 13-12) at Texas AGM (W, 6-5 [10]) at Texas AGM (W, 13-9) at #12 LSU (W, 6-5)	- W S - S	-	0.2 2.2 1.0 1.0 1.2	5 5 1 0 2 2	5 5 1 0 0 0 1 1 1 1	0 1 0 0	3 0 3 0 2 0 2 0	3.60 3.38 3.71 3.86	50 14 23 30	Date 2/19 2/21 2/27	Opp (Res.) DEC QS IP H R ER BB SO HR ERA NP
3/22 3/25 3/27 3/31 4/2	#1 OLE MISS (L, 2-15) vs. South Alabama (W, 13-12) at Texas A&M (W, 6-5 [10]) at #12 LSU (W, 6-5) at #12 LSU (W, 6-4)	- W S - S S	-	0.2 2.2 1.0 1.0 1.2 2.2	5 5 1 0 0 0 2 2 1 1	5 5 1 0 0 0 1 1 1 1	0 1 0 0 0	3 0 3 0 2 0 2 0 3 1	3.60 3.38 3.71 3.86 3.80	50 14 23 30 36	Date 2/19 2/21 2/27 3/5	DEC OS IP H R ER BB SO HR ERA NP
3/22 3/25 3/27 3/31 4/2 4/8	#1 OLE MISS (L, 2-15) vs. South Alabama (W, 13-12) at Texas A&M (W, 6-5 [10]) at Texas A&M (W, 13-9) at #12 LSU (W, 6-5) at #12 LSU (W, 6-4) #12 VANDERBILT (W, 5-1)	- W S - S S	-	0.2 2.2 1.0 1.0 1.2 2.2 2.0	5 ! 1 0 (0 2 2 1 0 (0	5 5 1 0 0 0 1 1 1 1 1 1	0 1 0 0 0 0	3 0 3 0 2 0 2 0 3 1 4 0	3.60 3.38 3.71 3.86 3.80 3.47	50 14 23 30 36 37	Date 2/19 2/21 2/27 3/5 3/9	DEC OS IP H R ER BB SO HR ERA NP
3/22 3/25 3/27 3/31 4/2	#1 OLE MISS (L, 2-15) vs. South Alabama (W, 13-12) at Texas A&M (W, 6-5 [10]) at #12 LSU (W, 6-5) at #12 LSU (W, 6-4)	- W S - S S	-	0.2 2.2 1.0 1.0 1.2 2.2 2.0	5 5 1 0 0 0 2 2 1 1	5 5 1 0 0 0 1 1 1 1 1 1 0 0	0 1 0 0 0 0 1 4	3 0 3 0 2 0 2 0 3 1	3.60 3.38 3.71 3.86 3.80	50 14 23 30 36	Date 2/19 2/21 2/27 3/5	DEC QS IP H R ER BB SO HR ERA NP
3/22 3/25 3/27 3/31 4/2 4/8 4/14	#1 OLE MISS (L, 2-15) vs. South Alabama (W, 13-12) at Texas A&M (W, 6-5 [10]) at Texas A&M (W, 13-9) at #12 LSU (W, 6-5) at #12 LSU (W, 6-4) #12 VANDERBILT (W, 5-1) at Mississippi State (L, 6-7)	- W S - S S S L	-	0.2 2.2 1.0 1.0 1.2 2.2 2.0 1.1	5 S S S S S S S S S S S S S S S S S S S	5 5 1 0 0 0 1 1 1 1 1 1 0 0 2 1	0 1 0 0 0 0 0 1 4	3 0 3 0 2 0 2 0 3 1 4 0 2 0	3.60 3.38 3.71 3.86 3.80 3.47 3.65	50 14 23 30 36 37 42	Date 2/19 2/21 2/27 3/5 3/9 3/14	OPP (Res.) OPE OPE
3/22 3/25 3/27 3/31 4/2 4/8 4/14 4/16 4/19 4/22	#1 OLE MISS (L, 2-15) vs. South Alabama (W, 13-12) at Texas A&M (W, 6-5 [10]) at #12 LSU (W, 6-5) at #12 LSU (W, 6-4) #12 VANDERBILT (W, 5-1) at Mississippi State (L, 6-7) at Mississippi State (W, 3-2) ALABAMA STATE (W, 6-5 [10]) SOUTH CAROLINA (W, 6-3)	- W S - S S L S W S	-	0.2 2.2 1.0 1.0 1.2 2.2 2.0 1.1 1.0 2.0 1.2	5 5 5 1 0 0 0 2 1 0 0 0 1 1 0 0 0 0 0 0 0 0 0	5 5 1 0 0 1 1 1 1 1 1 0 0 2 1 0 0	0 1 0 0 0 0 0 1 4 1 0	3 0 3 0 2 0 2 0 3 1 4 0 2 0 1 0 5 0 4 0	3.60 3.38 3.71 3.86 3.80 3.47 3.65 3.51 3.25 3.07	50 14 23 30 36 37 42 12 29 27	Date 2/19 2/21 2/27 3/5 3/9 3/14 3/20 3/27 4/2	DEC OS IP H R ER BB SO HR ERA NP
3/22 3/25 3/27 3/31 4/2 4/8 4/14 4/16 4/19 4/22 4/23	#1 OLE MISS (L, 2-15) vs. South Alabama (W, 13-12) at Texas A&M (W, 6-5 [10]) at Texas A&M (W, 13-9) at #12 LSU (W, 6-5) at #12 LSU (W, 6-5) at Mississippi State (L, 6-7) at Mississippi State (W, 3-2) ALABAMA STATE (W, 6-5 [10]) SOUTH CAROLINA (W, 8-6)	- W S - S S L S W S S		0.2 2.2 1.0 1.0 1.2 2.2 2.0 1.1 1.0 2.0 1.2	5 5 5 1 0 0 0 0 2 1 0 0 0 0 0 0 0 0 0 0 0 0 0	5 5 1 0 0 0 1 1 1 1 1 1 1 1 1 1 1 0 0 0 0	0 1 0 0 0 0 0 1 4 1 0	3 0 3 0 2 0 2 0 3 1 4 0 2 0 1 0 5 0 4 0 2 0	3.60 3.38 3.71 3.86 3.80 3.47 3.65 3.51 3.25 3.07 2.97	50 14 23 30 36 37 42 12 29 27	Date 2/19 2/21 2/27 3/5 3/9 3/14 3/20 3/27 4/2 4/11	DEC OS IP H R ER BB SO HR ERA NP
3/22 3/25 3/27 3/31 4/2 4/8 4/14 4/16 4/19 4/22 4/23 4/24	#1 OLE MISS (L, 2-15) vs. South Alabama (W, 13-12) at Texas A6M (W, 6-5 [10]) at Texas A6M (W, 13-9) at #12 LSU (W, 6-5) at #12 LSU (W, 6-4) #12 VANDERBILT (W, 5-1) at Mississippi State (L, 6-7) at Mississippi State (W, 3-2) ALABAMA STATE (W, 6-5 [10]) SOUTH CAROLINA (W, 6-3) SOUTH CAROLINA (W, 8-6)	- W S - S S L S W S S S		0.2 2.2 1.0 1.2 2.2 2.0 1.1 1.0 2.0 1.2 1.0	5 5 5 1 0 0 0 0 2 1 0 0 0 0 0 1 0 0 0 1 0 0 0 1 0 0 0 0 1 0	5 5 1 0 0 0 1 1 1 1 1 1 1 1 1 1 1 1 1 1	0 1 0 0 0 0 1 4 1 0 0	3 0 3 0 2 0 2 0 3 1 4 0 2 0 1 0 5 0 4 0 2 0	3.60 3.38 3.71 3.86 3.80 3.47 3.65 3.51 3.25 3.07 2.97 2.87	50 14 23 30 36 37 42 12 29 27 12	Date 2/19 2/21 2/27 3/5 3/9 3/14 3/20 3/27 4/2 4/11 4/21	Opp (Res.) Opp (Res.) DEC QS IP H R ER BB SO HR ERA NP PRESBYTERIAN (W, 14-3) - - 1.0 2 0 0 0 1 0 0.00 15 15 15 15 15 15 15
3/22 3/25 3/27 3/31 4/2 4/8 4/14 4/16 4/19 4/22 4/23 4/24	#1 OLE MISS (L, 2-15) vs. South Alabama (W, 13-12) at Texas A&M (W, 6-5 [10]) at Texas A&M (W, 13-9) at #12 LSU (W, 6-5) at #12 LSU (W, 6-5) at Mississippi State (L, 6-7) at Mississippi State (W, 3-2) ALABAMA STATE (W, 6-5 [10]) SOUTH CAROLINA (W, 8-6)	- W S - S S L S W S S		0.2 2.2 1.0 1.2 2.2 2.0 1.1 1.0 2.0 1.2 1.0	5 5 5 1 0 0 0 0 2 1 0 0 0 0 0 1 0 0 0 1 0 0 0 1 0 0 0 0 1 0	5 5 1 0 0 0 1 1 1 1 1 1 1 1 1 1 1 0 0 0 0	0 1 0 0 0 0 1 4 1 0 0	3 0 3 0 2 0 2 0 3 1 4 0 2 0 1 0 5 0 4 0 2 0	3.60 3.38 3.71 3.86 3.80 3.47 3.65 3.51 3.25 3.07 2.97 2.87	50 14 23 30 36 37 42 12 29 27	Date 2/19 2/21 2/27 3/5 3/9 3/14 3/20 3/27 4/2 4/11	DEC OS IP H R ER BB SO HR ERA NP
3/22 3/25 3/27 3/31 4/2 4/8 4/14 4/16 4/19 4/22 4/23 4/24	#1 OLE MISS (L, 2-15) vs. South Alabama (W, 13-12) at Texas A&M (W, 6-5 [10]) at Texas A&M (W, 13-9) at #12 LSU (W, 6-5) at #12 LSU (W, 6-4) #12 VANDERBILT (W, 5-1) at Mississippi State (L, 6-7) at Mississippi State (W, 3-2) ALABAMA STATE (W, 6-5 [10]) SOUTH CAROLINA (W, 6-3) SOUTH CAROLINA (W, 2-0) at #1 Tennessee (L, 4-17)	W S - S S L S W S S S -		0.2 2.2 1.0 1.2 2.2 2.0 1.1 1.0 2.0 1.2 1.0 0.0	5 1 0 0 0 0 2 1 0 0 0 0 0 1 0 0 0 0 1 0 0 0 0	5 5 1 0 0 0 1 1 1 1 1 1 1 1 0 0 2 1 0 0 0 0 0 0 0 0	0 1 0 0 0 0 1 4 1 0 0	3 0 3 0 2 0 2 0 3 1 4 0 2 0 1 0 5 0 4 0 2 0	3.60 3.38 3.71 3.86 3.80 3.47 3.65 3.51 3.25 3.07 2.97 2.87	50 14 23 30 36 37 42 12 29 27 12	Date 2/19 2/21 2/27 3/5 3/9 3/14 3/20 3/27 4/2 4/11 4/21 5/7	DEC OS IP H R ER BB SO HR ERA NP
3/22 3/25 3/27 3/31 4/2 4/8 4/14 4/16 4/19 4/22 4/23 4/24 4/29	#1 OLE MISS (L, 2-15) vs. South Alabama (W, 13-12) at Texas A&M (W, 6-5 [10]) at Texas A&M (W, 6-5 [10]) at #12 LSU (W, 6-5) at #12 LSU (W, 6-5) at #12 VANDERBILT (W, 5-1) at Mississippi State (L, 6-7) at Mississippi State (W, 3-2) ALABAMA STATE (W, 6-5 [10]) SOUTH CAROLINA (W, 6-3) SOUTH CAROLINA (W, 8-6) SOUTH CAROLINA (W, 2-0) at #1 Tennessee (L, 4-17) PARKER CARLSO - FRESHMAN YEAR		- - - - - - - - - - -	0.2 2.2 1.0 1.2 2.2 2.0 1.1 1.0 2.0 1.2 1.0 0.0	5 ! 1 · 0 · 0 · 0 · 0 · 0 · 0 · 0 · 0 · 0 ·	5 5 5 5 1 0 0 0 0 1 1 1 1 1 1 1 1 1 1 1	0 1 0 0 0 0 1 4 1 0 0 0	3 0 3 0 2 0 2 0 3 1 4 0 2 0 1 0 5 0 4 0 2 0 1 0	3.60 3.38 3.71 3.86 3.80 3.47 3.65 3.51 3.25 3.07 2.97 2.87 3.45	50 14 23 30 36 37 42 12 29 27 12 11 12	Date 2/19 2/21 2/27 3/5 3/9 3/14 3/20 3/27 4/2 4/11 4/21 5/7 5/12 5/15 5/18	DEC QS IP H R ER BB SO HR ERA NP
3/22 3/25 3/27 3/31 4/2 4/8 4/14 4/16 4/19 4/22 4/23 4/24 4/29 2022 Date	#1 OLE MISS (L, 2-15) vs. South Alabama (W, 13-12) at Texas A6M (W, 6-5 [10]) at Texas A6M (W, 6-5) at #12 LSU (W, 6-5) at #12 LSU (W, 6-4) #12 VANDERBILT (W, 5-1) at Mississippi State (L, 6-7) at Mississippi State (W, 3-2) ALABAMA STATE (W, 6-5 [10]) SOUTH CAROLINA (W, 6-3) SOUTH CAROLINA (W, 8-6) SOUTH CAROLINA (W, 2-0) at #1 Tennessee (L, 4-17) PARKER CARLSO -FRESHMAN YEAR Opp (Res.)	W S S S S L S W S S S DDN'S (- - - - - - - - - - -	0.2 2.2 1.0 1.0 1.2 2.2 2.0 1.1 1.0 2.0 1.2 1.0 0.0 EEER J	5 ! 1	5 5 5 5 1 0 0 0 1 1 1 1 1 1 1 1 1 1 1 1	0 1 0 0 0 0 1 4 1 0 0 0	3 0 3 0 2 0 2 0 3 1 4 0 2 0 1 0 5 0 4 0 2 0 1 0	3.60 3.38 3.71 3.86 3.80 3.47 3.65 3.51 3.25 3.07 2.97 2.87 3.45	50 14 23 30 36 37 42 12 29 27 12 11 12	Date 2/19 2/21 2/27 3/5 3/9 3/14 3/20 3/27 4/2 4/11 4/21 5/7 5/12 5/15	DEC QS IP H R ER BB SO HR ERA NP
3/22 3/25 3/27 3/31 4/2 4/8 4/14 4/16 4/19 4/22 4/23 4/24 4/29 2022 Date 2/23	#1 OLE MISS (L, 2-15) vs. South Alabama (W, 13-12) at Texas A6M (W, 6-5 [10]) at Texas A6M (W, 6-5 [10]) at #12 LSU (W, 6-5) at #12 LSU (W, 6-4) #12 VANDERBILT (W, 5-1) at Mississippi State (L, 6-7) at Mississippi State (W, 3-2) ALABAMA STATE (W, 6-5 [10]) SOUTH CAROLINA (W, 6-3) SOUTH CAROLINA (W, 2-0) at #1 Tennessee (L, 4-17) PARKER CARLSO -FRESHMAN YEAR Opp (Res.) TROY (W, 13-1)		- - - - - - - - - - - - - - - - - - -	0.2 2.2 1.0 1.2 2.2 2.0 1.1 1.0 2.0 1.2 1.0 0.0	5 ! 1	5 5 5 1 0 0 0 0 1 1 1 1 1 1 1 1 1 1 1 1	0 1 0 0 0 0 1 4 1 0 0 0 0 0	3 0 3 0 2 0 2 0 3 1 4 0 2 0 1 0 5 0 4 0 2 0 1 0	3.60 3.38 3.71 3.86 3.80 3.47 3.65 3.51 3.25 3.07 2.97 2.87 3.45	50 14 23 30 36 37 42 12 29 27 12 11 12	Date 2/19 2/21 2/27 3/5 3/9 3/14 3/20 3/27 4/2 4/11 4/21 5/7 5/12 5/15 5/18	Opp (Res.) Opp (Res.) Opp (Res.) Opp (Res.) PRESBYTERIAN (W, 14-3) PRESBYTERIAN (W, 2-1 [10]) VS. Baylor (L, 6-12) #18 BOSTON COLLEGE (L, 2-8) #18 BOSTON COLLEGE (L, 2-8) #18 BOSTON COLLEGE (L, 5-6) At #4 Ole Miss (L, 5-6) At #4 Arkansas (L, 5-6) At #4 MISSISSIPPI STATE (L, 10-19) AT ARM SSISSIPPI STATE (L, 10-19) AT STATE (W, 8-7 [10]) AT SAMON AND AND AND AND AND AND AND AND AND AN
3/22 3/25 3/27 3/31 4/2 4/8 4/14 4/16 4/19 4/22 4/23 4/24 4/29 2022 Date 2/23	#1 OLE MISS (L, 2-15) vs. South Alabama (W, 13-12) at Texas A6M (W, 6-5 [10]) at Texas A6M (W, 6-5) at #12 LSU (W, 6-5) at #12 LSU (W, 6-4) #12 VANDERBILT (W, 5-1) at Mississippi State (L, 6-7) at Mississippi State (W, 3-2) ALABAMA STATE (W, 6-5 [10]) SOUTH CAROLINA (W, 6-3) SOUTH CAROLINA (W, 8-6) SOUTH CAROLINA (W, 2-0) at #1 Tennessee (L, 4-17) PARKER CARLSO -FRESHMAN YEAR Opp (Res.)	- W S - S S S L S W S S S - DN'S C	- - - - - - - - - - -	0.2 2.2 1.0 1.2 2.2 2.0 1.1 1.0 2.0 1.2 1.0 0.0 EER I	5 ! 1	5 5 5 5 1 0 0 0 0 0 0 1 1 1 1 1 1 1 1 1	0 0 1 0 0 0 0 0 1 4 1 1 0 0 0 0 0 0 0 0	3 0 3 0 2 0 2 0 3 1 4 0 2 0 1 0 5 0 4 0 2 0 1 0 0 1	3.60 3.38 3.71 3.86 3.80 3.47 3.65 3.51 3.25 3.07 2.97 2.87 3.45	50 14 23 30 36 37 42 12 29 27 12 11 12	Date 2/19 2/21 2/27 3/5 3/9 3/14 3/20 4/2 4/11 4/21 5/7 5/12 5/18 5/20	DEC QS IP H R ER BB SO HR ERA NP
3/22 3/25 3/27 3/31 4/2 4/8 4/14 4/16 4/19 4/22 4/23 4/24 4/29 2022 Date 2/23 3/6	#1 OLE MISS (L, 2-15) vs. South Alabama (W, 13-12) at Texas A&M (W, 6-5 [10]) at Texas A&M (W, 6-5 [10]) at #12 LSU (W, 6-5) at #12 LSU (W, 6-4) #12 VANDERBILT (W, 5-1) at Mississippi State (L, 6-7) at Mississippi State (W, 3-2) ALABAMA STATE (W, 6-5 [10]) SOUTH CAROLINA (W, 6-3) SOUTH CAROLINA (W, 8-6) SOUTH CAROLINA (W, 2-0) at #1 Tennessee (L, 4-17) PARKER CARLSO - FRESHMAN YEAR Opp (Res.) TROY (W, 13-1) YALE-G2 (L, 4-5 [10])			0.2 2.2 1.0 1.2 2.2 2.0 1.1 1.0 2.0 1.2 1.0 0.0 EER <i>J</i> 1.0 3.0 0.2	5 1 1 0 0 0 2 2 1 1 0 0 0 0 1 1 0 0 0 0 0	5 5 5 1 0 0 0 0 0 0 1 1 1 1 1 1 1 1 1 1	0 1 0 0 0 0 0 1 4 1 0 0 0 0 0 0 0 0 0 0	3 0 0 2 0 0 0 0 0 0 0 0 0 0 0 0 0 0 0 0	3.60 3.38 3.71 3.86 3.80 3.47 3.65 3.51 3.25 3.07 2.97 2.87 3.45	50 14 23 30 36 37 42 12 29 27 12 11 12 NP 8	Date 2/19 2/21 2/27 3/5 3/9 3/14 3/20 3/27 4/2 4/11 4/21 5/7 5/12 5/18 5/20 2022 Date	Opp (Res.) Opp (Res.) Opp (Res.) DEC QS IP H R ER BB SO HR ERA NP PRESBYTERIAN (W, 14-3) - - 1.0 2 0 0 0 1 0 0.00 15 PRESBYTERIAN (W, 2-1 [10]) - - 2.1 2 1 1 1 3 0 2.70 38 vs. Baylor (L, 6-12) - - 1.2 5 5 5 3 2 0 10.80 58 #18 BOSTON COLLEGE (L, 2-8) - - 1.2 1 3 2 1 3 1 10.80 34 at UAB (W, 6-5) - - 0.0 1 3 3 2 0 0 14.85 17 LITTLE ROCK (L, 6-12) - - 0.2 2 0 0 0 0 0 15.50 9 at #4 Ole Miss (L, 5-6) - - 2.1 1 0 0 1 2 0 8.25 36 at #1 Arkansas (L, 5-6) - - 2.1 1 0 0 1 2 0 8.25 36 at #1 Arkansas (L, 5-6) - - 0.0 0 0 0 1 1 0 0 9.64 22 LSU (L, 6-9) - - 1.0 1 0 0 0 0 0 9.42 4 at Samford (L, 1-6) - - 1.0 1 0 0 0 0 0 0 8.80 16 TEXAS AGM (L, 9-11) - - 1.0 0 0 0 1 0 0 0 0 0 NORTH ALABAMA (W, 14-6) - - 0.0 0 0 0 1 0 0 0 0 0 TROY (W, 13-1) - - 1.0 1 0 0 1 2 0 0.00 26 TROY (W, 13-1) - - 1.0 1 0 0 1 2 0 0.00 26 TEXAS AGM (L, 9-11) - - 0.00 0 0 0 0 0 0 0 TROY (W, 13-1) - - 1.0 1 0 0 1 2 0 0.00 0 TROY (W, 13-1) - - 1.0 1 0 0 1 2 0 0.00 0 TERAS AGM (L, 9-11) - - 1.0 1 0 0 0 0 0 0 TROY (W, 13-1) - - 1.0 1 0 0 1 2 0 0.00 0 TROY (W, 13-1) - - 1.0 1 0 0 1 2 0 0.00 0 TERAS AGM (L, 9-11) - - 1.0 1 0 0 0 0 0 0 TROY (W, 13-1) - - 1.0 1 0 0 1 2 0 0.00 0 TROY (W, 13-1) - - 1.0 1 0 0 1 2 0 0.00 0 TERAS AGM (L, 9-11) - - 1.0 1 0 0 0 0 0 0 TERAS AGM (L, 9-11) - - 1.0 0 0 0 0 0 0 TERAS AGM (L, 9-11) - 1 0 0 0 0 0 0 TERAS AGM (L, 9-11) - 1 0 0 0 0 0 0
3/22 3/25 3/27 3/31 4/2 4/8 4/14 4/16 4/19 4/22 4/23 4/24 4/29 2022 Date 2/23 2/26 3/6 3/13	#1 OLE MISS (L, 2-15) vs. South Alabama (W, 13-12) at Texas A&M (W, 6-5 [10]) at Texas A&M (W, 6-5) at #12 LSU (W, 6-5) at #12 LSU (W, 6-4) #12 VANDERBILT (W, 5-1) at Mississippi State (L, 6-7) at Mississippi State (W, 3-2) ALABAMA STATE (W, 6-5 [10]) SOUTH CAROLINA (W, 6-3) SOUTH CAROLINA (W, 2-0) at #1 Tennessee (L, 4-17) PARKER CARLSO - FRESHMAN YEAR Opp (Res.) TROY (W, 13-1) YALE-GZ (L, 4-5 [10]) RHODE ISLAND (W, 14-1)			0.2 2.2 1.0 1.2 2.2 2.0 1.1 1.0 2.0 1.2 1.0 0.0 EER <i>J</i> 1.0 3.0 0.2	5 1 1 0 0 0 2 2 1 1 0 0 0 0 1 1 0 0 0 0 0	5 5 5 1 0 0 0 0 0 0 1 1 1 1 1 1 1 1 1 1	0 1 0 0 0 0 0 1 1 0 0 0 0 0 0 0 0 0 0 0	3 0 0 2 0 0 0 0 0 0 0 0 0 0 0 0 0 0 0 0	3.60 3.38 3.71 3.86 3.80 3.47 3.65 3.51 3.25 3.07 2.97 2.87 3.45 ERA 0.00 4.50 3.60	50 14 23 30 36 37 42 12 29 27 12 11 12 NP 8 17 40	Date 2/19 2/21 3/5 3/9 3/14 3/20 3/27 4/2 4/11 4/21 5/7 5/12 5/15 5/18 5/20 2022 Date 2/23 3/1	OPP (Res.) OPEC OS IP H R R ER BB SO HR ERA NP PRESBYTERIAN (W, 14-3) PRESBYTERIAN (W, 2-1 [10]) VS. Baylor (L, 6-12) #18 BOSTON COLLEGE (L, 2-8) #18 BOSTON COLLEGE (L, 2-8) #18 BOSTON COLLEGE (L, 5-12) TLITTLE ROCK (L, 6-12) at #4 Ole Miss (L, 5-6) FENITUCKY (L, 4-6) AT HARISSISPIPISTATE (L, 10-19) AT HARISSISPIPISTATE (L, 10-19) AT SAMP AT SAMP AT SAMP AT SAMP AT SAMP NORTH ALABAMA (W, 14-6) TEXAS AGM (L, 9-11) NORTH ALABAMA (W, 14-6) TEXAS AGM (L, 9-11) NORTH ALABAMA (W, 14-6) TEXAS AGM (L, 9-11) PEC OS IP H R ER BB SO HR ERA NP TROY (W, 13-1) ALABAMA STATE (W, 13-7) PEC OS IP H R ER BB SO HR ERA NP TROY (W, 13-1) ALABAMA STATE (W, 13-7) PEC OS IP H R ER BB SO HR ERA NP TROY (W, 13-1) ALABAMA STATE (W, 13-7) PEC OS IP H R ER BB SO HR ERA NP TROY (W, 13-1) ALABAMA STATE (W, 13-7) PEC OS IP H R ER BB SO HR ERA NP TROY (W, 13-1) ALABAMA STATE (W, 13-7) PEC OS IP H R ERA BB SO HR ERA NP TROY (W, 13-1) ALABAMA STATE (W, 13-7) PEC OS IP H R ERA BB SO HR ERA NP TROY (W, 13-1) ALABAMA STATE (W, 13-7) PEC OS IP H R ERA BB SO D CO O O O O O O O O O O O O O O O O O
3/22 3/25 3/27 3/31 4/2 4/8 4/14 4/16 4/19 4/22 4/23 4/24 4/29 2022 Date 2/23 2/26 3/6 3/13	#1 OLE MISS (L, 2-15) vs. South Alabama (W, 13-12) at Texas A&M (W, 6-5 [10]) at Texas A&M (W, 6-6-9) at #12 LSU (W, 6-4) #12 VANDERBILT (W, 5-1) at Mississippi State (L, 6-7) at Mississippi State (W, 3-2) ALABAMA STATE (W, 6-5 [10]) SOUTH CAROLINA (W, 6-3) SOUTH CAROLINA (W, 8-6) SOUTH CAROLINA (W, 2-0) at #1 Tennessee (L, 4-17) PARKER CARLSO -FRESHMAN YEAR Opp (Res.) TROY (W, 13-1) YALE-G2 (L, 4-5 [10]) RHODE ISLAND (W, 14-1) MIDDLE TENNESSEE-G1 (W, 10-7 JAX STATE (L, 2-5)			0.2 2.2 1.0 1.2 2.2 2.0 1.1 1.0 0.0 EER <i>J</i> 1.0 1.0 0.0 0.0	5 1 1 1 1 0 0 0 2 1 1 0 0 0 0 1 1 0 0 0 0	5 5 5 5 1 0 0 0 0 1 1 1 1 1 1 1 1 1 1 1	0 1 0 0 0 0 0 1 4 1 0 0 0 0 0 0 0 0 0 0	3 0 0 2 0 0 0 0 0 0 0 0 0 0 0 0 0 0 0 0	3.60 3.38 3.71 3.86 3.80 3.47 3.65 3.51 3.25 3.07 2.97 2.87 3.45 ERA 0.00 4.50 3.60 7.94	50 14 23 30 36 37 42 12 29 27 12 11 12 NP 8 8 17 40 24	Date 2/19 2/21 2/27 3/5 3/9 3/14 3/20 4/2 4/11 4/21 5/7 5/12 5/18 5/20 2022 Date 2/23 3/1 3/22	OPEC QS IP H R ER BB SO HR ERA NP PRESBYTERIAN (W, 14-3)
3/22 3/25 3/27 3/31 4/2 4/8 4/14 4/19 4/22 4/23 4/24 4/29 2022 Date 2/23 3/6 3/13 3/29	#1 OLE MISS (L, 2-15) vs. South Alabama (W, 13-12) at Texas A&M (W, 65-101) at Texas A&M (W, 65-101) at #12 LSU (W, 6-5) at #12 LSU (W, 6-4) #12 VANDERBILT (W, 5-1) at Mississippi State (L, 6-7) at Mississippi State (W, 3-2) ALABAMA STATE (W, 6-5 [101) SOUTH CAROLINA (W, 6-3) SOUTH CAROLINA (W, 8-6) SOUTH CAROLINA (W, 2-0) at #1 Tennessee (L, 4-17) PARKER CARLSO - FRESHMAN YEAR Opp (Res.) TROY (W, 13-1) YALE-G2 (L, 4-5 [10]) RHODE ISLAND (W, 14-1) MIDDLE TENNESSEE-G1 (W, 10-7 JAX STATE (L, 2-5)	W S		0.2 2.2 1.0 1.2 2.2 2.0 1.1 1.0 0.0 EER <i>J</i> 1.0 1.0 0.0 0.0	5 1 1 1 1 1 1 1 1 1 1 1 1 1 1 1 1 1 1 1	5 5 5 5 1 0 0 0 0 1 1 1 1 1 1 1 1 1 1 1	0 1 0 0 0 0 0 1 4 1 0 0 0 0 0 0 0 0 0 0	3 0 0 2 0 0 0 0 0 0 0 0 0 0 0 0 0 0 0 0	3.60 3.38 3.71 3.86 3.80 3.47 3.65 3.51 3.25 3.07 2.97 2.87 3.45 ERA 0.00 4.50 3.60 7.94	50 14 23 30 36 37 42 12 29 27 12 11 12 NP 8 8 17 40 24	Date 2/19 2/21 2/27 3/5 3/9 3/14 3/20 4/2 4/11 4/21 5/7 5/12 5/18 5/20 2022 Date 2/23 3/1 3/22	OPP (Res.) OPEC OS IP H R R ER BB SO HR ERA NP PRESBYTERIAN (W, 14-3) PRESBYTERIAN (W, 2-1 [10]) VS. Baylor (L, 6-12) #18 BOSTON COLLEGE (L, 2-8) #18 BOSTON COLLEGE (L, 2-8) #18 BOSTON COLLEGE (L, 5-12) TLITTLE ROCK (L, 6-12) at #4 Ole Miss (L, 5-6) FENITUCKY (L, 4-6) AT HARISSISPIPISTATE (L, 10-19) AT HARISSISPIPISTATE (L, 10-19) AT SAMP AT SAMP AT SAMP AT SAMP AT SAMP NORTH ALABAMA (W, 14-6) TEXAS AGM (L, 9-11) NORTH ALABAMA (W, 14-6) TEXAS AGM (L, 9-11) NORTH ALABAMA (W, 14-6) TEXAS AGM (L, 9-11) PEC OS IP H R ER BB SO HR ERA NP TROY (W, 13-1) ALABAMA STATE (W, 13-7) PEC OS IP H R ER BB SO HR ERA NP TROY (W, 13-1) ALABAMA STATE (W, 13-7) PEC OS IP H R ER BB SO HR ERA NP TROY (W, 13-1) ALABAMA STATE (W, 13-7) PEC OS IP H R ER BB SO HR ERA NP TROY (W, 13-1) ALABAMA STATE (W, 13-7) PEC OS IP H R ER BB SO HR ERA NP TROY (W, 13-1) ALABAMA STATE (W, 13-7) PEC OS IP H R ERA BB SO HR ERA NP TROY (W, 13-1) ALABAMA STATE (W, 13-7) PEC OS IP H R ERA BB SO HR ERA NP TROY (W, 13-1) ALABAMA STATE (W, 13-7) PEC OS IP H R ERA BB SO D CO O O O O O O O O O O O O O O O O O
3/22 3/25 3/27 3/31 4/2 4/8 4/14 4/19 4/22 4/23 4/24 4/29 2022 Date 2/23 3/6 3/13 3/29	#1 OLE MISS (L, 2-15) vs. South Alabama (W, 13-12) at Texas A&M (W, 65 [10]) at Texas A&M (W, 6-5 [10]) at #12 LSU (W, 6-5) at #12 LSU (W, 6-4) #12 VANDERBILT (W, 5-1) at Mississippi State (L, 6-7) at Mississippi State (W, 3-2) ALABAMA STATE (W, 6-5 [10]) SOUTH CAROLINA (W, 6-3) SOUTH CAROLINA (W, 2-0) at #1 Tennessee (L, 4-17) PARKER CARLSO FRESHMAN YEAR Opp (Res.) TROY (W, 13-1) YALE-GZ (L, 4-5 [10]) RHODE ISLAND (W, 14-1) MIDDLE TENNESSEE-G1 (W, 10-7 JAX STATE (L, 2-5) KONNER COPELAI	W S S S S L S W S S S S C D D C C C C C C C C C C C C C		0.2 2.2 1.0 1.0 1.2 2.2 2.0 1.1 1.0 0.0 1.0 0.0 EER <i>I</i> 1.0 1.0 3.0 0.2 1.2	5 9 1 1 1 1 1 1 1 1 1 1 1 1 1 1 1 1 1 1	5 5 5 5 1 0 0 0 0 1 1 1 1 1 1 1 1 1 1 1	0 1 0 0 0 0 0 1 4 1 0 0 0 0 0 0 0 0 0 0	3 0 0 2 0 0 2 0 0 0 1 1 0 0 1 1 0 0 1 1 1 1	3.60 3.38 3.71 3.80 3.47 3.65 3.51 3.25 2.97 2.87 3.45 0.00 4.50 3.60 7.94 8.59	50 14 23 30 36 37 42 12 29 27 12 11 12 NP 8 17 40 24 34	Date 2/19 2/21 2/27 3/5 3/9 3/14 3/20 4/2 4/11 4/21 5/7 5/12 5/18 5/20 2022 Date 2/23 3/1 3/22	OPEC QS IP H R ER BB SO HR ERA NP PRESBYTERIAN (W, 14-3)
3/22 3/25 3/27 3/31 4/2 4/8 4/14 4/16 4/19 4/22 4/23 4/24 4/29 2/23 2/26 3/6 3/13 3/29	#1 OLE MISS (L, 2-15) vs. South Alabama (W, 13-12) at Texas A6M (W, 6-5 [10]) at Texas A6M (W, 6-5 [10]) at #12 LSU (W, 6-5) at #12 LSU (W, 6-5) at #12 LSU (W, 6-6) at #12 VANDERBILT (W, 5-1) at Mississippi State (L, 6-7) at Mississippi State (W, 3-2) ALABAMA STATE (W, 6-5 [10]) SOUTH CAROLINA (W, 6-3) SOUTH CAROLINA (W, 8-6) SOUTH CAROLINA (W, 2-0) at #1 Tennessee (L, 4-17) PARKER CARLSO - FRESHMAN YEAR Opp (Res.) TROY (W, 13-1) YALE-G2 (L, 4-5 [10]) RHODE ISLAND (W, 14-1) MIDDLE TENNESSEE-G1 (W, 10-7 JAX STATE (L, 2-5) KONNER COPELA - FRESHMAN YEAR AT PENSACOL Opp (Res.)	W S S S S L S W S S S S C D D C C C C C C C C C C C C C		0.2 2.2 1.0 1.0 1.2 2.2 2.0 1.1 1.0 2.0 1.2 1.0 0.0 EER <i>J</i> 1.0 0.2 1.2 1.2 1.3 0.2 1.2 1.3 1.3 1.4 1.0 1.0 1.0 1.0 1.0 1.0 1.0 1.0 1.0 1.0	5 9 1 1 1 1 1 1 1 1 1 1 1 1 1 1 1 1 1 1	5 5 5 5 1 0 0 0 0 1 1 1 1 1 1 1 1 1 1 1	0 1 1 0 0 0 0 1 1 4 1 0 0 0 0 0 0 1 1 0 0 0 0	3 0 0 2 0 0 2 0 0 0 0 1 0 0 0 1 0 0 1 0 0 1 0 0 1 0 0 1 0 0 1 0 0 0 1 0	3.60 3.38 3.71 3.86 3.80 3.47 3.65 3.51 3.25 3.07 2.97 2.87 3.45 ERA 0.00 4.50 3.60 7.94 8.59	50 14 23 30 36 37 42 12 29 27 12 11 12 NP 8 17 40 24 34	Date 2/19 2/21 3/5 3/9 3/14 3/20 3/27 4/2 4/11 4/21 5/7 5/12 5/15 5/18 5/20 2022 Date 2/23 3/1 3/22 4/20	Opp (Res.) Opp (Res.) DEC OS IP H R ER BB SO HR ERA NP PRESBYTERIAN (W, 14-3) - 1.0 2 0 0 0 0 1 0 0.00 15 PRESBYTERIAN (W, 2-1 [10]) - 2.1 2 1 1 1 3 0 2.70 38 vs. Baylor (L, 6-12) - 1.2 5 5 5 5 3 2 0 10.80 58 #18 BOSTON COLLEGE (L, 2-8) - 1.2 1 3 2 1 3 1 10.80 34 at UAB (W, 6-5) - 1.2 1 3 2 0 0 0 0 1 1.00 14.85 17 LITTLE ROCK (L, 6-12) - 0.0 1 3 3 2 0 0 14.85 17 LITTLE ROCK (L, 6-12) - 0.0 2 0 0 0 0 0 1 3.50 9 at #4 Ole Miss (L, 5-6) - 2.1 1 0 0 0 1 2 0 8.25 36 at #1 Arkansas (L, 5-6) - 2.1 1 0 0 0 1 2 0 8.25 36 at #1 Arkansas (L, 5-6) - 1.0 2 3 3 0 1 0 8.25 36 at #1 Arkansas (L, 5-6) - 1.0 2 3 3 0 1 1 9.69 18 JAX STATE (W, 8-7 [10]) - 1.0 2 3 3 0 1 1 9.69 18 JAX STATE (W, 8-7 [10]) - 1.0 2 0 0 0 0 0 0 9.42 4 at Samford (L, 1-6) - 1.0 1 0 0 0 0 0 0 9.42 4 at Samford (L, 1-6) - 1.0 1 0 0 0 0 0 0 0 8.80 6 NORTH ALABAMA (W, 14-6) - 2 0.0 0 0 0 0 1 1 0 0 8.50 30 -SENIOR YEAR Opp (Res.) DEC OS IP H R ER BB SO HR ERA NP TROY (W, 13-1) ALABAMA STATE (W, 13-7) - 0.1 3 4 4 2 0 0 27.00 27 vs. South Alabama (W, 13-12) - 0.0 0 0 0 0 0 1 0 0 40.50 13 KENNESAW STATE (W, 14-1) - 0.1 0 0 0 0 0 0 0 0 0 0.00 27.00 27 vs. South Alabama (W, 13-12) - 0.0 0 0 0 0 0 0 1 0 0 0 0 0 0 0 0 0 0 0
3/22 3/25 3/27 3/37 4/2 4/8 4/14 4/19 4/22 4/23 4/24 4/29 2022 Date 2/23 2/26 3/6 3/13 3/29 2021 Date 1/22 1/30	#1 OLE MISS (L, 2-15) vs. South Alabama (W, 13-12) at Texas A6M (W, 65-10]) at Texas A6M (W, 65-5) at #12 LSU (W, 6-5) at #12 LSU (W, 6-4) #12 VANDERBILT (W, 5-1) at Mississippi State (L, 6-7) at Mississippi State (W, 3-2) ALABAMA STATE (W, 6-5 [10]) SOUTH CAROLINA (W, 6-3) SOUTH CAROLINA (W, 2-0) at #1 Tennessee (L, 4-17) PARKER CARLSO - FRESHMAN YEAR Opp (Res.) TROY (W, 13-1) YALE-G2 (L, 4-5 [10]) RHODE ISLAND (W, 14-1) MIDDLE TENNESSEE-G1 (W, 10-7 JAX STATE (L, 2-5) KONNER COPELAI - FRESHMAN YEAR AT PENSACOL Opp (Res.) vs. Seminole State (L, 6-7) vs. Coastal Alabama - Br (W, 4-0			0.2 2.2 1.0 1.0 1.2 2.2 2.0 1.1 1.0 0.0 1.2 1.0 0.0 1.0 0.0 1.0 1.0 0.0 1.0 1.0 1.0	5 9 1 1 1 1 1 1 1 1 1 1 1 1 1 1 1 1 1 1	5 5 5 1 0 0 0 0 1 1 1 1 1 1 1 1 1 1 1 1	0 1 1 0 0 0 0 1 1 4 1 0 0 0 0 0 0 0 1 1 0 0 0 0	33 0 0 3 0 0 0 0 0 0 0 0 0 0 0 0 0 0 0	3.60 3.38 3.71 3.80 3.47 3.65 3.51 3.25 3.07 2.97 2.87 3.45 ERA 0.00 0.00 0.00	50 14 23 36 36 37 42 12 29 27 12 11 12 NP 8 17 40 24 34	Date 2/19 2/21 2/27 3/5 3/9 3/14 3/20 4/2 4/11 5/7 5/12 5/15 5/18 5/20 2022 Date 2/23 3/1 3/22 4/20	DEC QS IP H R ER BB SO HR ERA NP
3/22 3/25 3/27 3/31 4/2 4/8 4/14 4/16 4/19 4/22 4/23 4/24 4/29 2/25 3/6 3/13 3/29 2021 Date 1/22 1/30 2/8	#1 OLE MISS (L, 2-15) vs. South Alabama (W, 13-12) at Texas A&M (W, 65-10]) at Texas A&M (W, 65-5) at #12 LSU (W, 6-5) at #12 LSU (W, 6-6) at #12 VANDERBILT (W, 5-1) at Mississippi State (L, 6-7) at Mississippi State (W, 3-2) ALABAMA STATE (W, 6-5 [10]) SOUTH CAROLINA (W, 6-3) SOUTH CAROLINA (W, 8-6) SOUTH CAROLINA (W, 2-0) at #1 Tennessee (L, 4-17) PARKER CARLSO FRESHMAN YEAR Opp (Res.) TROY (W, 13-1) YALE-G2 (L, 4-5 [10]) RHODE ISLAND (W, 14-1) MIDDLE TENNESSEE-G1 (W, 10-7 JAX STATE (L, 2-5) KONNER COPELAI -FRESHMAN YEAR AT PENSACOL Opp (Res.) vs. Seminole State (L, 6-7) vs. Coastal Alabama - Br (W, 4-0 LURLEEN B. WALLACE (L, 2-3)			0.2 2.2 1.0 1.0 1.2 2.2 2.0 1.1 1.0 0.0 1.2 1.0 1.0 3.0 0.2 1.2 1.2 1.0 1.0 3.0 0.2 1.2	5 9 1 1 1 1 1 1 1 1 1 1 1 1 1 1 1 1 1 1	5 5 5 5 1 0 0 0 0 0 1 1 1 1 1 1 1 1 1 1	0	3 0 0 3 1 1 4 0 0 3 1 1 0 0 1 1 0 1 1 0 1 1 1 1 1 1 1	3.60 3.38 3.71 3.80 3.47 3.65 3.51 3.07 2.97 2.87 3.45 ERA 0.00 0.00 0.00 0.00	50 14 23 30 36 37 42 12 29 27 12 11 12 NP 8 17 40 24 34	Date 2/19 2/21 2/27 3/5 3/9 3/14 3/20 3/27 4/11 4/21 5/7 5/12 5/15 5/18 5/20 2022 Date 2/23 3/1 3/22 4/20 2021 Date 2/20	Opp (Res.) Opp (Res.) DEC OS IP H R ER BB SO HR ERA NP PRESBYTERIAN (W, 14-3) PRESBYTERIAN (W, 2-1 [10]) 2.1 2 1 1 1 3 0 2.70 38 vs. Baylor (L, 6-12) vs. Baylor (L, 6-12) 1.2 5 5 5 3 2 2 0 10.80 58 #18 BOSTON COLLEGE (L, 2-8) #18 BOSTON COLLEGE (L, 2-8) #18 BOSTON COLLEGE (L, 5-6) 1.2 1 3 2 1 3 1 10.80 34 at UAB (W, 6-5) LITTLE ROCK (L, 6-12) 0.0 1 3 3 2 0 0 14.85 17 LITTLE ROCK (L, 6-12) 0.2 2 0 0 0 0 0 13.50 9 at #4 Ole Miss (L, 5-6) 2.1 1 0 0 0 1 2 0 8.25 36 at #1 Arkansas (L, 5-6) 2.1 1 0 0 0 1 2 0 8.25 36 at #1 Arkansas (L, 5-6) 1.0 2 3 3 0 1 0 9.82 36 at #1 Arkansas (L, 5-6) 1.0 2 3 3 0 1 1 9.69 18 JAX STATE (W, 8-7 [10]) 1.0 2 3 3 1 0 1 0 9.64 22 LSU (L, 6-9) at Samford (L, 1-6) TEXAS A6M (L, 9-11) 1.0 1 0 0 0 1 0 0 0 9.42 4 at Missouri (W, 13-6) - SENIOR YEAR Opp (Res.) DEC OS IP H R ER BB SO HR ERA NP TROY (W, 13-1) KENNESAW STATE (W, 13-7) vs. South Alabama (W, 13-12) KENNESAW STATE (W, 14-1) 1.0 2 0 0 0 0 1 0 0 23.14 7 PRESBYTERIAN (W, 6-1) 1.0 2 0 0 0 0 1 0 0 0 0 0 0 0 0 0 0 0 0 0
3/22 3/25 3/27 3/31 4/2 4/8 4/14 4/16 4/19 4/22 4/23 4/24 4/29 2/23 2/26 3/6 3/13 3/29 2021 Date 1/22 1/30 2/8 2/21	#1 OLE MISS (L, 2-15) vs. South Alabama (W, 13-12) at Texas A6M (W, 6-5 [10]) at Texas A6M (W, 6-5 [10]) at #12 LSU (W, 6-5) at #12 LSU (W, 6-5) at #12 VANDERBILT (W, 5-1) at Mississippi State (L, 6-7) at Mississippi State (L, 6-7) at Mississippi State (W, 3-2) ALABAMA STATE (W, 6-5 [10]) SOUTH CAROLINA (W, 6-3) SOUTH CAROLINA (W, 8-6) SOUTH CAROLINA (W, 2-0) at #1 Tennessee (L, 4-17) PARKER CARLSO -FRESHMAN YEAR Opp (Res.) TROY (W, 13-1) YALE-G2 (L, 4-5 [10]) RHODE ISLAND (W, 14-1) MIDDLE TENNESSEE-G1 (W, 10-7 JAX STATE (L, 2-5) KONNER COPELA -FRESHMAN YEAR AT PENSACOL Opp (Res.) vs. Seminole State (L, 6-7) vs. Coastal Alabama - Br (W, 4-0 LURLEEN B. WALLACE (L, 2-3) at Delgado (L, 1-2)			0.2 2.2 1.0 1.0 1.2 2.2 2.0 1.1 1.0 2.0 1.2 1.0 0.0 EER J 1.0 0.2 1.2 1.2 1.0 0.2 1.2 1.0 0.2 1.2 1.0 0.2 1.2 1.0 0.2 1.2 1.0 0.2 1.2 1.0 0.2 1.2 1.0 0.2 1.2 1.2 1.0 0.2 1.2 1.2 1.2 1.2 1.2 1.2 1.2 1.2 1.2 1	5 9 9 1 1 1 1 1 1 1 1 1 1 1 1 1 1 1 1 1	5 5 5 1 0 0 0 0 1 1 1 1 1 1 1 1 1 1 1 1	0 1 1 0 0 0 0 1 4 4 1 0 0 0 0 0 0 1 1 0 0 0 0	3 0 0 0 0 0 0 0 0 0 0 0 0 0 0 0 0 0 0 0	3.60 3.38 3.71 3.86 3.47 3.65 3.51 3.25 2.97 2.87 3.45 0.00 0.00 0.00 0.00 0.00 0.00	50 14 23 30 36 37 42 12 29 27 12 11 12 NP 8 8 17 40 24 34	Date 2/19 2/21 3/5 3/9 3/14 3/20 3/27 4/2 4/11 4/21 5/7 5/12 5/15 5/18 5/20 2022 Date 2/23 3/1 3/22 4/20 2/24	Opp (Res.) Opp (Res.) DEC OS IP H R ER BB SO HR ERA NP PRESBYTERIAN (W, 14-3) - - 1.0 2 0 0 0 1 0 0.00 15 PRESBYTERIAN (W, 2-1 [10]) - - 2.1 2 1 1 1 3 0 2.70 38 vs. Baylor (L, 6-12) - - 1.2 5 5 5 3 2 0 10.80 58 #18 BOSTON COLLEGE (L, 2-8) - - 1.2 1 3 2 1 3 1 10.80 34 at UAB (W, 6-5) -
3/22 3/25 3/27 3/31 4/2 4/8 4/14 4/16 4/19 4/22 4/23 4/24 4/29 2/25 3/6 3/13 3/29 2021 Date 1/22 1/30 2/8	#1 OLE MISS (L, 2-15) vs. South Alabama (W, 13-12) at Texas A&M (W, 65-10]) at Texas A&M (W, 65-5) at #12 LSU (W, 6-5) at #12 LSU (W, 6-6) at #12 VANDERBILT (W, 5-1) at Mississippi State (L, 6-7) at Mississippi State (W, 3-2) ALABAMA STATE (W, 6-5 [10]) SOUTH CAROLINA (W, 6-3) SOUTH CAROLINA (W, 8-6) SOUTH CAROLINA (W, 2-0) at #1 Tennessee (L, 4-17) PARKER CARLSO FRESHMAN YEAR Opp (Res.) TROY (W, 13-1) YALE-G2 (L, 4-5 [10]) RHODE ISLAND (W, 14-1) MIDDLE TENNESSEE-G1 (W, 10-7 JAX STATE (L, 2-5) KONNER COPELAI -FRESHMAN YEAR AT PENSACOL Opp (Res.) vs. Seminole State (L, 6-7) vs. Coastal Alabama - Br (W, 4-0 LURLEEN B. WALLACE (L, 2-3)			0.2 2.2 1.0 1.0 1.2 2.2 2.0 1.1 1.0 2.0 1.2 1.0 0.0 EER J 1.0 0.2 1.2 1.2 1.0 0.2 1.2 1.0 0.2 1.2 1.0 0.2 1.2 1.0 0.2 1.2 1.0 0.2 1.2 1.0 0.2 1.2 1.0 0.2 1.2 1.2 1.0 0.2 1.2 1.2 1.2 1.2 1.2 1.2 1.2 1.2 1.2 1	5	5 5 5 1 0 0 0 0 0 0 0 0 0 0 0 0 0 0 0 0	0	3 0 0 2 0 0 0 0 1 0 1 0 1 0 1 0 1 0 1 0 1	3.60 3.38 3.71 3.80 3.47 3.65 3.51 3.07 2.97 2.87 3.45 ERA 0.00 0.00 0.00 0.00	50 14 23 30 36 37 42 12 29 27 12 11 12 NP 8 17 40 24 34	Date 2/19 2/21 3/5 3/9 3/14 3/20 3/27 4/2 4/11 4/21 5/7 5/12 5/15 5/18 5/20 2022 Date 2/23 3/1 3/22 4/20 2/24	Opp (Res.) Opp (Res.) Opp (Res.) DEC OS IP H R ER BB SO HR ERA NP PRESBYTERIAN (W, 14-3) - - 1.0 2 0 0 0 1 0 0.00 15 PRESBYTERIAN (W, 2-1 [10]) - - 2.1 2 1 1 1 3 0 2.70 38 vs. Baylor (L, 6-12) - - 1.2 5 5 5 3 2 0 10.80 58 #18 BOSTON COLLEGE (L, 2-8) - - 1.2 1 3 2 0 0 1 10 0.80 58 #18 BOSTON COLLEGE (L, 2-8) - - 1.2 1 3 2 0 0 0 14.85 17 LITTLE ROCK (L, 6-12) - - 0.0 1 3 3 2 0 0 0 14.85 17 LITTLE ROCK (L, 6-12) - - 0.2 2 0 0 0 0 0 15.50 9 at #4 Ole Miss (L, 5-6) - 2 1 1 0 0 0 0 0 15.50 9 at #4 Ole Miss (L, 5-6) -
3/22 3/25 3/27 3/31 4/2 4/8 4/14 4/16 4/19 4/22 4/23 4/24 4/29 2022 Date 2/23 2/26 3/6 3/13 3/29 2021 Date 1/22 1/30 2/8 2/21 2/21 2/21	#1 OLE MISS (L, 2-15) vs. South Alabama (W, 13-12) at Texas A6M (W, 6-5 [10]) at Texas A6M (W, 6-5) at #12 LSU (W, 6-5) at #12 LSU (W, 6-4) #12 VANDERBILT (W, 5-1) at Mississippi State (L, 6-7) at Mississippi State (W, 3-2) ALABAMA STATE (W, 6-5 [10]) SOUTH CAROLINA (W, 6-3) SOUTH CAROLINA (W, 2-0) at #1 Tennessee (L, 4-17) PARKER CARLSO -FRESHMAN YEAR Opp (Res.) TROY (W, 13-1) YALE-G2 (L, 4-5 [10]) RHODE ISLAND (W, 14-1) MIDDLE TENNESSEE-G1 (W, 10-7 JAX STATE (L, 2-5) vs. Seminole State (L, 6-7) vs. Coastal Alabama - Br (W, 4-0 LURLEEN B. WALLACE (L, 2-3) at Delgado (L, 1-2) *COASTAL ALABAMA - BM (W, 11-0) *DELGADO (W, 2-1)	W S S S S L S W S S S S W S S S S S S S S S S S		0.2 2.2 1.0 1.2 2.2 2.0 1.1 1.0 0.0 0.0 0.2 1.2 1.0 1.0 3.0 0.2 1.2 1.2 1.2 1.2 1.2 1.0 6.0 6.0	5	5 5 5 1 0 0 0 1 1 1 1 1 1 1 1 1 1 1 1 1	0 1 1 0 0 0 0 1 1 4 1 0 0 0 0 0 0 1 1 0 0 0 0	3 0 0 2 0 0 0 0 1 1 0 0 1 1 0 0 1 1 0 0 1 1 0 0 1 1 0 0 1 1 0 0 1 1 0 0 0 1 0	3.60 3.38 3.71 3.86 3.80 3.47 3.65 3.51 3.25 3.07 2.97 2.87 3.45 0.00 4.50 3.60 7.94 8.59 0.00 0.00 0.00 0.00 0.00	50 14 23 30 36 37 42 12 29 27 12 11 12 NP 8 17 40 24 34 NP 	Date 2/19 2/21 2/27 3/5 3/9 3/14 3/20 4/21 4/21 5/7 5/12 5/15 5/18 5/20 2022 Date 2/23 4/20 2021 Date 2/24 2/24	Opp (Res.) Opp (Res.) DEC OS IP H R ER BB SO HR ERA NP PRESBYTERIAN (W, 14-3) PRESBYTERIAN (W, 2-1 [10]) 2.1 2 1 1 1 3 0 2.70 38 vs. Baylor (L, 6-12) 1.2 5 5 5 3 2 2 0 10.80 58 #18 BOSTON COLLEGE (L, 2-8) 1.2 1 3 2 1 3 1 10.80 34 at UAB (W, 6-5) LITTLE ROCK (L, 6-12) 0.0 1 3 3 2 0 0 14.85 17 LITTLE ROCK (L, 6-12) 0.2 2 0 0 0 0 0 1 15.50 9 at #4 Ole Miss (L, 5-6) 2.1 1 0 0 0 1 2 0 8.25 36 at #1 Arkansas (L, 5-6) 2.1 1 0 0 0 1 2 0 8.25 36 at #1 Arkansas (L, 5-6) 0.0 0 0 0 0 1 0 0 8.25 36 at #1 Arkansas (L, 5-6) 1.0 2 3 3 0 0 0 8.25 36 at #1 Arkansas (L, 5-6) 1.0 2 3 3 0 1 1 0 0 8.25 55 #4 MISSISSIPPI STATE (L, 10-19) 1.0 2 3 3 0 1 1 0 0 8.25 BJAX STATE (W, 8-7 [10]) 1.0 1 0 0 0 0 0 0 0 9.42 4 at Samford (L, 1-6) TEXAS A6M (L, 9-11) 0.0 0 0 0 0 1 1 0 0 8.80 6 NORTH ALABAMA (W, 14-6) 0.0 0 0 0 0 1 1 0 0 0.7.79 22 at Missouri (W, 15-6) - SENIOR YEAR Opp (Res.) DEC OS IP H R R R BB SO HR ERA NP TROY (W, 13-1) 0.1 3 4 4 2 0 0 2.700 27 vs. South Alabama (W, 13-12) KENNESAW STATE (W, 14-1) 0.1 3 4 4 2 0 0 2.700 27 vs. South Alabama (W, 13-12) - FRESHMAN YEAR Opp (Res.) DEC OS IP H R R R BB SO HR ERA NP PRESBYTERIAN (W, 6-1) ALABAMA A6M (W, 33-0) 1.0 1 0 0 0 0 0 1 0 0 0 0 0 0 0 0 0 0 0
3/22 3/25 3/27 3/31 4/2 4/8 4/14 4/16 4/19 4/22 4/23 4/24 4/29 2/23 3/6 3/13 3/29 2021 Date 1/22 1/30 2/8 2/21 2/27 3/6 3/6 3/13/20 4/3	#1 OLE MISS (L, 2-15) vs. South Alabama (W, 13-12) at Texas A6M (W, 6-5 [10]) at Texas A6M (W, 6-5 [10]) at #12 LSU (W, 6-5) at #12 LSU (W, 6-5) at #12 LSU (W, 6-4) #12 VANDERBILT (W, 5-1) at Mississippi State (L, 6-7) at Mississippi State (L, 6-7) at Mississippi State (W, 3-2) ALABAMA STATE (W, 6-5 [10]) SOUTH CAROLINA (W, 6-3) SOUTH CAROLINA (W, 8-6) SOUTH CAROLINA (W, 2-0) at #1 Tennessee (L, 4-17) PARKER CARLSO -FRESHMAN YEAR Opp (Res.) TROY (W, 13-1) YALE-G2 (L, 4-5 [10]) RHODE ISLAND (W, 14-1) MIDDLE TENNESSEE-G1 (W, 10-7 JAX STATE (L, 2-5) KONNER COPELAI -FRESHMAN YEAR AT PENSACOL Opp (Res.) vs. Seminole State (L, 6-7) vs. Coastal Alabama - Br (W, 4-0 LURLEEN B. WALLACE (L, 2-3) at Delgado (L, 1-2) *COASTAL ALABAMA - BM (W, 11-0) *DELGADO (W, 2-1) *at Chipola (W, 15-5) *TALLAHASSEE (W, 9-0)	W S S S S S L S W S S S S S S S S S S S		0.2 2.2 1.0 1.2 2.2 2.0 1.1 1.0 0.0 1.2 1.0 0.0 0.0 EER A 1.0 0.2 1.2 1.2 1.0 0.2 1.2 1.0 0.2 1.2 1.0 0.0 0.0 0.0 0.0 0.0 0.0 0.0 0.0 0.0	5 9 9 1 1 1 1 1 1 1 1 1 1 1 1 1 1 1 1 1	5 5 5 1 0 0 0 1 1 1 1 1 1 1 1 1 1 1 1 1	0 1 1 0 0 0 0 1 4 4 1 0 0 0 0 0 0 0 1 1 0 0 0 0	3 0 0 3 1 1 4 0 0 3 1 1 0 0 1 1 0 1 1 0 1 1 1 1 1 1 1	3.60 3.38 3.71 3.80 3.47 3.65 3.51 3.07 2.97 2.87 3.45 0.00 3.60 7.94 8.59 ERA 0.00 0.00 0.00 0.00 0.40 0.43 1.09	50 14 23 30 36 37 42 12 29 27 12 11 12 NP 8 17 40 24 34	Date 2/19 2/21 2/27 3/5 3/9 3/14 3/20 3/27 4/1 4/21 5/7 5/12 5/15 5/18 5/20 2022 Date 2/23 3/1 3/222 4/20 2/24 2/26 3/9 3/14 3/16	Opp (Res.) Opp (Res.) Opp (Res.) DEC OS IP H R R R BB SO HR ERA NP PRESBYTERIAN (W, 14-3) PRESBYTERIAN (W, 2-1 [10]) 2.1 2 1 1 1 3 0 2.70 38 vs. Baylor (L, 6-12) 1.2 5 5 5 3 2 0 10.80 58 #18 BOSTON COLLEGE (L, 2-8) 1.2 1 3 2 1 3 1 10.80 34 at UAB (W, 6-5) LITTLE ROCK (L, 6-12) 0.0 1 3 3 2 0 0 14.85 17 LITTLE ROCK (L, 6-12) 0.1 2 0 0 0 0 0 0 1 10.00 14.85 17 LITTLE ROCK (L, 6-6) 2.1 3 0 0 0 3 3 0 0 10.24 47 KENTUCKY (L, 4-6) 2.1 1 0 0 0 1 2 0 8.25 36 at #1 Arkansas (L, 5-6) 2.1 1 0 0 0 1 2 0 8.25 36 at #1 Arkansas (L, 5-6) 1.0 2 3 3 0 0 0 8.85 36 at #1 Arkansas (L, 5-6) 1.0 2 3 3 0 0 0 8.85 36 at #1 Arkansas (L, 5-6) 1.0 2 3 3 0 0 0 8.85 36 at #1 Arkansas (L, 5-6) 1.0 1 0 0 0 0 0 0 0 9.42 4 at Samford (L, 1-6) TEXAS AGM (L, 9-11) NORTH ALABAMA (W, 14-6) 1.0 1 0 0 0 0 0 0 0 0 8.80 6 NORTH ALABAMA (W, 14-6) 2.0 1 0 0 1 1 0 0 0 8.80 6 NORTH ALABAMA (W, 14-6) 0.0 2 2 2 2 1 0 0 0 0 2.70 22 at Missouri (W, 15-6) 0.0 2 2 2 2 2 1 0 0 0 0 0 0 0 0 0 0 0 0 0
3/22 3/25 3/27 3/31 4/2 4/8 4/14 4/19 4/22 4/23 4/24 4/29 2022 Date 2/23 2/26 3/6 3/13 3/29 2/21 1/22 1/30 2/8 2/21 2/27 3/6 3/6 3/29	#1 OLE MISS (L, 2-15) vs. South Alabama (W, 13-12) at Texas A&M (W, 65-10]) at Texas A&M (W, 65-10]) at #12 LSU (W, 6-5) at #12 LSU (W, 6-6) at #12 VANDERBILT (W, 5-1) at Mississippi State (L, 6-7) at Mississippi State (W, 3-2) ALABAMA STATE (W, 6-5 [10]) SOUTH CAROLINA (W, 6-3) SOUTH CAROLINA (W, 8-6) SOUTH CAROLINA (W, 2-0) at #1 Tennessee (L, 4-17) PARKER CARLSO -FRESHMAN YEAR Opp (Res.) TROY (W, 13-1) YALE-G2 (L, 4-5 [10]) RHODE ISLAND (W, 14-1) MIDDLE TENNESSEE-G1 (W, 10-7 JAX STATE (L, 2-5) KONNER COPELA -FRESHMAN YEAR AT PENSACOL Opp (Res.) vs. Seminole State (L, 6-7) vs. Coastal Alabama - Br (W, 4-0 LURLEEN B. WALLACE (L, 2-3) at Delgado (L, 1-2) *COASTAL ALABAMA - BM (W, 11-0) *DELGADO (W, 2-1) *at Chipola (W, 15-5)	W S S S S S S S S S S S S S S S S S		0.2 2.2 1.0 1.0 1.2 2.0 1.1 1.0 0.0 1.2 1.2 1.0 1.0 1.0 1.0 1.0 1.0 1.0 1.0 1.0 1.0	5 9 9 1 1 1 1 1 1 1 1 1 1 1 1 1 1 1 1 1	5 5 5 1 0 0 0 1 1 1 1 1 1 1 1 1 1 1 1 1	0	3 0 0 2 0 0 0 0 0 0 0 0 0 0 0 0 0 0 0 0	3.60 3.38 3.71 3.80 3.47 3.65 3.51 3.25 3.07 2.97 2.87 3.45 ERA 0.00 0.00 0.00 0.00 0.00 0.00 0.40 1.38	50 14 23 36 37 42 12 29 27 12 11 12 NP 8 17 40 24 34	Date 2/19 2/21 2/27 3/5 3/9 3/14 3/20 3/27 4/2 4/11 4/21 5/7 5/12 5/15 5/18 5/20 2022 Date 2/23 3/1 3/22 4/20 2021 Date 2/23 3/1 3/22 4/20	Opp (Res.) Opp (Res.) DEC OS IP H R ER BB SO HR ERA NP PRESBYTERIAN (W, 14-3) PRESBYTERIAN (W, 2-1 [10]) 2.1 2 1 1 1 3 0 2.70 38 vs. Baylor (L, 6-12) 1.2 5 5 5 3 2 2 0 10.80 58 #18 BOSTON COLLEGE (L, 2-8) 1.2 1 3 2 1 3 1 10.80 34 at UAB (W, 6-5) LITTLE ROCK (L, 6-12) 0.0 1 3 3 2 0 0 14.85 17 LITTLE ROCK (L, 6-12) 0.2 2 0 0 0 0 0 1 15.50 9 at #4 Ole Miss (L, 5-6) 2.1 1 0 0 0 1 2 0 8.25 36 at #1 Arkansas (L, 5-6) 2.1 1 0 0 0 1 2 0 8.25 36 at #1 Arkansas (L, 5-6) 0.0 0 0 0 0 1 0 0 8.25 36 at #1 Arkansas (L, 5-6) 1.0 2 3 3 0 0 0 8.25 36 at #1 Arkansas (L, 5-6) 1.0 2 3 3 0 1 1 0 0 8.25 55 #4 MISSISSIPPI STATE (L, 10-19) 1.0 2 3 3 0 1 1 0 0 8.25 BJAX STATE (W, 8-7 [10]) 1.0 1 0 0 0 0 0 0 0 9.42 4 at Samford (L, 1-6) TEXAS A6M (L, 9-11) 0.0 0 0 0 0 1 1 0 0 8.80 6 NORTH ALABAMA (W, 14-6) 0.0 0 0 0 0 1 1 0 0 0.7.79 22 at Missouri (W, 15-6) - SENIOR YEAR Opp (Res.) DEC OS IP H R R R BB SO HR ERA NP TROY (W, 13-1) 0.1 3 4 4 2 0 0 2.700 27 vs. South Alabama (W, 13-12) KENNESAW STATE (W, 14-1) 0.1 3 4 4 2 0 0 2.700 27 vs. South Alabama (W, 13-12) - FRESHMAN YEAR Opp (Res.) DEC OS IP H R R R BB SO HR ERA NP PRESBYTERIAN (W, 6-1) ALABAMA A6M (W, 33-0) 1.0 1 0 0 0 0 0 1 0 0 0 0 0 0 0 0 0 0 0





	@AUBURNBASEBALL
4/3 *at #1 Arkansas (L, 5-6 [10]) 5.0 2 2 2 5 1 0 4.87 86	5/8 at VMI (W, 18-1) 1.0 1 0 0 0 3 0 2.88 18
4/11 *#4 MISSISSIPPI STATE (L, 10-19) L - 0.2 7 9 9 1 9 0 8.57 44	5/12 AUBURN (W, 6-1) 1.0 1 0 0 1 2 0 2.77 -
4/17 *at Alabama (L, 9-10) 1.1 4 3 3 0 0 0 9.27 29	5/15 UNC GREENSBORO (W, 8-4) 1.0 0 0 0 0 1 0 2.67 -
4/21 JAX STATE (W, 8-7 [10]) 3.1 3 0 0 0 3 0 8.06 55 4/25 #10 FLORIDA (W, 10-8 [7]) W - 2.2 3 2 2 1 0 0 7.94 43	5/21 at ETSU (W, 7-6) W - 3.0 2 0 0 1 6 0 2.40 57 5/27 vs. Mercer (W, 10-8) W - 1.0 0 0 0 2 2 0 2.32 22
4/30 at #20 Georgia (W, 10-6 [14]) 1.0 2 0 0 0 0 7.57 45	3/27 V3. Mercer (VV, 10-6)
5/1 at #20 Georgia (W, 9-7) 2.2 3 2 2 0 3 1 7.59 29	2022 - JUNIOR YEAR
5/7 LSU (L, 6-9) 3.1 3 1 1 0 4 0 7.13 51	Date Opp (Res.) DEC QS IP H R ER BB SO HR ERA NP
5/12 at Samford (L, 1-6) - 1.0 0 0 0 1 1 0 6.94 12 5/14 TEXAS A&M (W, 5-4) - 1.0 0 0 0 0 0 6.75 9	3/22 vs. South Alabama (W, 13-12) 1.0 1 0 0 0 1 0 0.00 18 3/26 at Texas A&M (L, 4-5 [11]) L - 2.1 2 1 1 0 3 0 2.70 45
5/16 TEXAS AGM (W, 8-5) W - 3.2 3 2 1 0 3 0 6.37 40	4/1 at LSU (L, 2-9) 0.2 3 5 5 2 0 0 13.50 27
5/22 at Missouri (L, 6-7) 1.0 2 0 0 0 0 6.21 14	4/5 at UAB (W, 6-4) 0.1 0 0 0 1 0 0 12.46 11
5/25 vs. #11 Ole Miss (L, 4-7) 0.1 0 0 0 0 0 6.17 3	4/9 #12 VANDERBILT (L, 4-19) 1.0 5 3 3 0 1 0 15.19 31
2022 - SOPHOMORE YEAR	4/15 at Mississippi State (L, 5-9) 1.0 1 0 0 1 2 0 12.79 21 4/22 KENNESAW STATE (W, 14-1) 1.0 0 0 0 1 1 0 11.05 15
Date Opp (Res.) DEC OS IP H R ER BB SO HR ERA NP	4/29 at #1 Tennessee (L, 4-17) - 1.0 1 0 0 0 1 0 9.72 12
2/19 *vs. #12 Texas Tech (W, 2-1) W - 5.0 3 0 0 3 5 0 0.00 81	
2/26 *YALE (W, 4-3) 3.0 7 3 3 0 2 0 3.38 47	NATE LARUE'S CAREER APPEARANCES
3/5 *RHODE ISLAND-G1 (W, 16-0) W X 6.2 5 0 0 1 8 0 1.84 89 3/13 *MIDDLE TENNESSEE-G1 (W, 10-7) 1.0 0 0 0 1 0 0 1.72 12	2021 - SOPHOMORE YEAR Date Opp (Res.) DEC QS IP H R ER BB SO HR ERA NP
3/29 JAX STATE (L, 2-5) 1.2 0 0 0 0 0 1.56 13	4/21 JAX STATE (W, 8-7 [10]) 1.0 1 1 1 0 1 1 9.00 17
4/2 *at #12 LSU (W, 6-4) W X 6.0 9 3 3 2 1 0 2.31 92	
4/10 *#12 VANDERBILT (W, 8-2) W X 9.0 8 2 1 0 8 0 1.95 104	2022 - JUNIOR YEAR
4/16 *at Mississippi State (W, 3-2) W X 8.0 7 2 2 0 6 2 2.01 110 4/24 *SOUTH CAROLINA (W, 2-0) W X 7.0 7 0 0 0 4 0 1.71 89	Date Opp (Res.) DEC QS IP H R ER BB SO HR ERA NP 2/23 TROY (W, 13-1) 1.0 2 0 0 0 1 0 0.00 17
5/1 * at #1 Tennessee (L, 3-5) L - 7.1 7 5 5 1 2 2 2.30 91	3/1 ALABAMA STATE (W, 13-7) 2.0 1 0 0 2 2 0 0.00 37
	3/9 vs. Tennessee Tech W, 4-3) 0.2 1 0 0 0 1 0 0.00 9
CADE GRANZOW'S CAREER APPEARANCES 2022 - FRESHMAN YEAR	3/13 MIDDLE TENNESSEE-G1 (W, 10-7) - - 0.0 2 1 1 0 0 0 2.45 5 3/18 #1 OLE MISS (W, 19-5) - - 1.2 1 0 0 1 0 0 1.69 25
Date Opp (Res.) DEC OS IP H R ER BB SO HR ERA NP	3/18 #1 OLE MISS (W, 19-5) 1.2 1 0 0 1 0 0 1.69 25
2/20 vs. Kansas State (W, 12-1) 1.0 1 0 0 0 1 0 0.00 16	HAYDEN MULLINS' CAREER APPEARANCES
2/26 YALE-G2 (L, 4-5 [10]) 0.2 1 0 0 1 1 0 0.00 18	2020 - FRESHMAN YEAR
3/2 UAB (W, 16-1) 1.0 1 0 0 0 0 0 0.00 9 3/5 RHODE ISLAND-G2 (W, 12-0) 1.0 0 0 0 0 2 0 0.00 14	Date Opp (Res.) DEC QS IP H R ER BB SO HR ERA NP 2/16 ILLINOIS-CHICAGO (W, 14-0) 1.0 1 0 0 0 1 0 0.00 13
3/22 vs. South Alabama (W, 13-12) 1.2 2 1 1 0 0 0 1.69 24	2/23 UCF (L, 2-12) - 1.2 2 3 3 1 4 1 10.12 38
4/9 #12 VANDERBILT (L, 4-19) 1.2 2 1 1 1 0 0 2.57 30	2/26 ALABAMA A&M (W, 12-6) W - 1.1 0 0 0 0 2 0 6.75 14
4/15 at Mississippi State (L, 5-9) 0.1 2 2 2 2 0 1 4.91 16	3/1 WRIGHT STATE (W, 6-0) 0.2 0 0 0 2 1 0 5.79 18
CAM HILL'S CAREER APPEARANCES	3/11 WOFFORD (L, 3-4) 2.2 1 0 0 3 2 0 3.68 52
2021 - FRESHMAN YEAR	2021 - SOPHOMORE YEAR
Date Opp (Res.) DEC QS IP H R ER BB SO HR ERA NP	Date Opp (Res.) DEC QS IP H R ER BB SO HR ERA NP
2/21 PRESBYTERIAN (W, 2-1 [10]) W - 1.0 0 0 0 0 2 0 0.00 12	2/20 PRESBYTERIAN (W, 6-1) W - 1.0 2 0 0 1 2 0 0.00 29
2/28 vs. Texas A&M (W, 6-1) - 1.0 1 1 1 1 2 0 4.50 29 3/7 #18 BOSTON COLLEGE (L, 9-11 [10]) - 0.2 4 5 5 0 0 0 20.25 30	2/24 ALABAMA A&M (W, 33-0) 1.0 0 0 0 0 2 0 0.00 17 2/26 vs. #25 Oklahoma (L, 3-4 [10]) 0.0 1 0 0 1 0 0 0.00 10
3/14 LITTLE ROCK (L, 6-12) 0.1 3 4 4 1 0 0 30.00 20	3/6 #18 BOSTON COLLEGE (W, 16-1) 2.0 0 0 0 1 4 0 0.00 31
3/21 at #4 Ole Miss (L, 11-19) 0.0 2 3 2 3 0 0 36.00 22	3/9 at UAB (W, 6-5) W - 4.0 2 1 0 0 8 0 0.00 56
3/27 KENTUCKY (L, 4-6) 1.0 0 0 0 1 0 27.00 10	3/14 LITTLE ROCK (L, 6-12) 3.0 3 1 1 0 3 0 0.82 34
4/13 at #20 Georgia Tech (W, 7-3) 0.1 1 1 1 2 1 0 27.00 15 4/21 AX STATE (W, 8-7 [10]) W - 1.0 0 0 0 1 0 0 21.94 9	4/11 #4 MISSISSIPPI STATE (L, 10-19) 0.1 2 2 2 1 0 0 2.38 18
5/12 at Samford (L, 1-6) 1.0 2 1 1 0 1 0 19.89 23	2022 - JUNIOR YEAR
5/18 NORTH ALABAMA (W, 14-6) 0.2 1 1 1 3 1 0 19.29 35	Date Opp (Res.) DEC QS IP H R ER BB SO HR ERA NP
2022 CODHOMODE VEAD	2/18 vs. Oklahoms (L, 0-3) L - 2.0 2 3 3 2 0 1 13.50 36
2022 - SOPHOMORE YEAR Date Opp (Res.) DEC QS IP H R ER BB SO HR ERA NP	2/23 TROY (W. 13-1)
3/5 RHODE ISLAND-G1 (W, 16-0) 1.0 0 0 0 1 0 0.00 11	3/6 *RHODE ISLAND (W, 14-1) 3.0 1 0 0 2 5 0 4.91 64
4/20 KENNESAW STATE (W, 14-1) 0.1 0 0 0 0 0 0 0.00 7	3/18 *#1 OLE MISS (W, 19-5) W - 5.0 2 1 1 4 3 0 3.65 88
4/29 at #1 Tennessee (I, 4-17) 0.2 4 4 4 1 0 2 18.00 21	3/25 *at Texas A&M (W, 6-5 [10]) 3.0 4 1 1 0 5 0 3.52 54
CHASE ISBELLS' CAREER APPEARANCES	3/31 *at LSU (W, 6-5) - 4.0 3 2 2 2 7 2 3.72 86 4/8 *#12 VANDERBILT (W, 5-1) - 4.1 1 0 0 6 9 0 3.04 93
2020 - FRESHMAN YEAR AT SAMFORD	4/14 *at Mississippi State (L, 6-7) 4.0 4 3 3 5 4 0 3.58 83
Date Opp (Res.) DEC QS IP H R ER BB SO HR ERA NP	4/22 *SOUTH CAROLINA (W, 6-3) 5.1 3 3 2 2 6 1 3.55 91
2/14 UNC ASHEVILLE (W, 15-1) 1.0 0 0 0 1 2 0 0.00 - 2/20 at Belmont (L, 4-9) 1.0 1 2 0 2 1 0 0.00 -	4/29 * at #1 Tennessee (L, 4-17) - 1.2 1 2 1 1 1 0 3.63 29
2/20 at Belmont (L, 4-9) 1.0 1 2 0 2 1 0 0.00 - 2/23 at Lipscomb (W, 7-3) 0.1 1 1 1 2 0 0 3.86 18	TOMMY SHEEHAN'S CAREER APPEARANCES
3/1 NORTHERN KENTUCKY (W, 10-5) W - 2.0 1 1 1 2 1 0 4.15 -	2018 - FRESHMAN YEAR AT NOTRE DAME
3/10 ALABAMA A&M (W, 5-1) 1.0 0 0 0 0 2 0 3.38 -	Date Opp (Res.) DEC QS IP H R ER BB SO HR ERA NP
2021 - SOPHOMORE YEAR AT SAMFORD	2/17 *at LSU (W, 10-5) W - 5.0 6 4 4 3 2 1 7.20 75 2/24 *vs.Purdue (W, 4-2) - 5.0 4 2 2 6 2 0 5.40 83
Date Opp (Res.) DEC QS IP H R ER BB SO HR ERA NP	2/24 *vs.Purdue (W, 4-2) - 5.0 4 2 2 6 2 0 5.40 83 3/3 *vs. Seton Hall (W, 9-8) - 1.1 1 4 3 4 2 0 7.15 40
2/19 UT MARTIN (W, 5-3) 2.0 0 0 0 0 1 0 0.00 -	3/10 *at Miami (L, 0-9) L X 6.0 4 2 2 2 2 1 5.71 81

3/10	ALABAMA A&M (W, 5-1)	-	-	1.0	0	0	0	0	2	0	3.38	-
2021 - SOPHOMORE YEAR AT SAMFORD												
Date	Opp (Res.)	DEC	QS	ΙP	Н	п	ER	DD	cn	HR	ERA	NP
2/19	UT MARTIN (W, 5-3)	-	<u>-</u>	2.0	0	0	0	0	1	0	0.00	INF
2/13	UT MARTIN (W, 3-3)	- S	-	2.0	0	0	0	0	5	0	0.00	_
	at Florida (L, 9-10)	L			2	1	0	2	2	-		_
2/28		S	-	1.1	-		_	_	2	0	0.00	-
3/3	JACKSONVILLE STATE (W, 10-9)	-	-	2.0	0	0	0	1	_	0	0.00	-
3/7	TOLEDO (W, 16-8)	-	-	1.0	1	1	1	0	3	0	1.08	-
3/9	at Troy (W, 6-5)	S	-	1.0	3	1	1	0	2	0	1.93	25
3/13	at Texas A&M (L, 2-5)	-	-	1.0	1	0	0	0	2	0	1.74	21
3/20	at UNC Greensboro (W, 6-1)	-	-	1.0	0	0	0	1	0	0	1.59	15
3/21	at UNC Greensboro (W, 8-3)	-	-	1.0	0	0	0	0	0	0	1.46	12
3/23	at UAB (W, 5-1)	S	-	1.0	0	0	0	0	3	0	1.35	-
3/26	ETSU (W, 7-3)	-	-	1.0	0	0	0	0	1	0	1.26	-
4/2	VMI (W, 7-6)	W	-	1.0	0	0	0	1	1	0	1.17	-
4/3	VMI (W, 7-6)	S	-	1.0	0	0	0	0	0	0	1.10	-
4/6	TROY (W, 4-3)	W	-	1.0	1	1	1	0	0	1	1.56	-
4/11	THE CITADEL (W, 8-4)	-	-	1.0	1	0	0	0	1	0	1.47	-
4/16	at Western Carolina (W, 8-5)	-	-	1.0	1	2	2	2	0	0	2.33	-
4/20	at Auburn (L, 4-6)	-	-	1.0	0	0	0	0	1	0	2.21	10
4/23	MERCER (W, 10-9)	S	-	1.0	1	0	0	0	1	0	2.11	-
4/24	MERCER (L, 4-5)	_	-	1.0	0	0	0	0	1	0	2.01	_
4/30	at Wofford (W, 9-8)	S	-	1.1	0	0	0	0	2	0	1.90	19
5/1	at Wofford (L, 4-5)	Ĺ	_	0.1	4	3	3	2	1	0	3.00	25
	_	_			•	_	-	_		-	2.23	

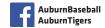
-,-:						_	_	_	_	_		
3/3	*vs. Seton Hall (W, 9-8)	-	-	1.1	1	4	3	4	2	0	7.15	40
3/10	*at Miami (L, 0-9)	L	Χ	6.0	4	2	2	2	2	1	5.71	81
3/17	*at Florida State (L, 4-6)	-	-	4.1	2	2	1	5	1	0	4.98	85
3/24	*WAKE FOREST (W, 7-6)	-	-	4.0	5	4	4	4	2	1	5.61	73
3/31	*at Duke (L, 3-6)	L	-	6.0	5	4	3	3	0	0	5.40	93
4/8	*CLEMSON (L, 3-6)	L	-	6.0	6	6	6	3	3	3	5.97	105
4/14	*at NC State (L, 2-12)	L	-	4.2	8	6	6	2	1	0	6.59	95
4/25	*VALPARAISO (W, 6-5)	W	Χ	6.0	4	1	1	3	4	1	5.96	95
5/1	*WESTERN MICHIGAN (W, 14-4)	-	-	4.0	4	1	1	1	2	0	5.68	63
5/6	*PITTSBURGH (L, 7-8)	-	-	4.0	6	4	4	2	3	0	5.91	77
5/15	*at Northwestern (W, 19-10)	-	-	4.0	3	0	0	0	3	0	5.52	48
5/19	*at Louisville (L, 7-10)	-	-	2.1	4	3	3	3	0	0	5.74	58
2019 -	SOPHOMORE YEAR AT NOTRE DA	4ME										
Date	Opp (Res.)	DEC	QS	ΙP	Н	R	ER	BB	50	HR	ERA	NP
2/15	*at Arizona State (L, 1-10)	L	-	2.2	4	5	1	3	3	0	3.38	74
2/21	*vs. Eastern Michigan (W, 11-3)	W	Χ	7.0	6	2	2	1	8	0	2.79	107
3/1	*vs. Charleston Southern (W, 7-4)	W	-	8.0	5	4	4	1	6	0	3.57	103
3/9	*at Wake Forest (W, 7-4)	-	-	5.2	8	4	3	2	4	3	3.86	101
3/15	*at Clemson (W, 9-2)	W	Χ	9.0	7	2	2	3	4	0	3.34	-
3/23	*FLORIDA STATE (L, 1-7)	L	-	6.0	7	5	5	2	4	1	3.99	105
3/29	*at Georgia Tech (W, 9-6)	W	_	5.0	9	6	5	0	6	2	4.57	99
3/23	at decigia reen (11, 5 c)			5.0		U		U	U	_	4.57	22

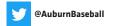




2022 AUBURN BASEBALL GAME NOTES

2022 AUBURN BASEBALL GAME NOTES	
4/5 *VIRGINIA (W, 5-2) W X 9.0 9 2 1 1 2 0 3.96 100	3/4 RHODE ISLAND (W, 7-2)
4/13 *NORTH CAROLINA (L, 6-13) L - 6.0 13 11 8 2 3 5 4.78 112	3/11 MIDDLE TENNESSEE (L, 8-10) 5.2 6 3 2 0 4 1 1.32 71
4/20 *at Piitsburgh (L, 2-4) L X 7.0 5 3 2 0 3 0 4.55 90	3/17 #1 OLE MISS (L, 6-13) - 2.2 4 5 1 0 3 1 1.65 51
4/26 *NC STATE (W, 5-4) 6.0 7 4 3 1 3 2 4.54 100	3/25 at Texas A&M (W, 6-5 [10]) 3.0 4 4 4 2 0 1 3.26 58
5/3 *LOUISVILLE (L, 0-2) L - 5.1 4 2 2 3 4 0 4.46 107	3/27 at Texas A&M (W, 13-9) - 2.0 1 0 0 0 3 0 2.95 24
5/11 *CANISIUS (W, 5-4) - X 7.2 4 2 0 1 2 0 4.06 100	3/31 at LSU (W, 6-5) W - 3.1 4 2 2 1 3 1 3.28 49
5/17 *at Boston College (L, 8-9) 5.0 9 5 5 0 4 0 4.33 97	4/2 at LSU (W, 6-4) 0.1 1 0 0 0 1 0 3.24 10
5/22 *vs. Georgia Tech (L, 6-12) L - 3.0 3 5 4 3 6 0 4.58 85	4/8 #12 VANDERBILT (W, 5-1) W - 2.2 1 1 1 0 2 0 3.25 31
2020 - JUNIOR YEAR AT NOTRE DAME	4/14 at Mississippi State (L, 6-7) 3.0 2 2 2 0 3 2 3.52 46
Date Opp (Res.) DEC QS IP H R ER BB SO HR ERA NP	4/19 ALABAMA STATE (W, 6-5 [10]) 2.0 1 0 0 0 3 0 3.31 25
2/14 *at UAB (W, 4-2) W X 7.0 1 0 0 1 9 0 0.00 89	4/22 SOUTH CAROLINA (W, 6-3) 1.1 1 0 0 0 2 0 3.18 26
2/21 *vs. Incarnate Word (W, 12-1) W X 6.0 5 1 1 0 5 0 0.69 100	4/23 SOUTH CAROLINA (W, 8-6) 1.0 0 0 0 0 0 3.09 13
2/28 *at Presbyterian (W, 13-5) W - 6.1 7 4 4 1 6 0 2.33 84	4/24 SOUTH CAROLINA (W, 2-0) 1.0 0 0 0 0 1 0 3.00 6
3/6 *at North Carolina (W, 8-5) 4.0 5 2 2 3 2 0 2.70 75	4/29 at #1 Tennessee (L, 4-17) L - 1.0 4 3 3 0 2 0 3.65 32
	5/1 at #1 Tennessee (L, 3-5) 0.2 1 0 0 0 1 0 3.58 11
2021 - SENIOR YEAR AT NOTRE DAME	
Date Opp (Res.) DEC QS IP H R ER BB SO HR ERA NP	CARSON SWILLING'S CAREER APPEARANCES
2/27 *at Wake Forest (L, 8-10) 4.0 4 1 1 3 7 0 2.25 88	2021 - FRESHMAN YEAR
3/5 *at Clemson (L, 7-13) L - 4.0 6 5 5 2 3 1 6.75 -	Date Opp (Res.) DEC QS IP H R ER BB SO HR ERA NP
	2/19 PRESBYTERIAN (W, 14-3) 1.0 0 0 0 0 1 0 0.00 11
2022 - FIFTH YEAR	2/23 ALABAMA A&M (W, 18-2 [7]) 1.0 0 0 0 0 2 0 0.00 15
Date Opp (Res.) DEC QS IP H R ER BB SO HR ERA NP	3/6 #18 BOSTON COLLEGE (W, 16-1) 1.2 1 0 0 1 1 0 0.00 40
2/18 *vs. Oklahoma (L, 0-3) 1.0 1 0 0 1 1 0 0.00 33	3/12 LITTLE ROCK (W, 7-0) 1.0 0 0 0 1 0 0.00 10
2/23 *TROY (W, 13-1) 3.0 1 1 1 3 1 0 2.25 43	3/16 at Lipscomb (W, 9-7) W - 3.2 3 1 1 0 2 1 1.08 42
3/6 RHODE ISLAND (W, 14-1) S - 3.0 0 0 0 1 5 0 1.29 47 3/13 MIDDLE TENNESSEE-G1 (W, 10-7) W - 3.2 4 2 2 2 1 1 2.53 52	3/20 at #4 Ole Miss (L, 5-6) 1.2 2 0 0 1 3 0 0.90 45
	3/27 KENTUCKY (L, 4-6) 1.0 2 1 1 1 0 0 1.64 16 4/2 at #1 Arkansas (L, 5-6) L - 0.2 0 1 1 2 0 0 2.31 14
3/19 #1 OLE MISS (L, 2-15) 2.2 5 3 3 0 3 0 4.05 40 3/27 * at Texas A&M (W, 13-9) 1.0 3 5 5 4 0 0 6.91 38	4/2 at #1 Arkalisas (L, 3-6) L - 0.2 0 1 1 2 0 0 2.31 14 4/11 #4 MISSISSIPPI STATE (L, 10-19) 2.0 2 3 3 3 1 0 3.95 40
4/9 #12 VANDERBILT (L, 4-19) 1.1 2 2 2 2 1 0 7.47 28	4/13 at #20 Georgia Tech (W, 7-3) 1.0 0 0 0 0 3 0 3.68 16
4/20 KENNESAW STATE (W, 14-1) 2.0 0 0 0 0 3 0 6.62 22	4/16 at Alabama (W, 5-4) S - 2.0 1 1 0 0 3 0 3.24 38
4/23 SOUTH CAROLINA (W, 8-6) - 1.0 2 3 2 1 2 0 7.23 24	4/10 SAMFORD (W, 5-4) 5 - 2.0 0 0 0 0 2 0 2.89 27
4/29 at #1 Tennessee (L, 4-170 - 2.1 0 0 0 2 0 0 6.43 35	4/23 #10 FLORIDA (L, 2-4) 0.2 2 0 0 0 0 2.79 10
4/25 at #11ctilic33cc (E, 4 1/0 2.1 0 0 0 2 0 0 0.45 55	4/25 #10 FLORIDA (L, 4-6) 0.2 0 0 0 0 1 0 2.70 14
CARSON SKIPPER'S CAREER APPEARANCES	4/30 at #20 Georgia (W, 10-6 [14]) 1.0 1 0 0 0 0 0 2.57 10
2019 - FRESHMAN YEAR	5/1 at #20 Georgia (W, 9-7) S - 3.1 5 3 3 1 5 0 3.33 67
Date Opp (Res.) DEC QS IP H R ER BB SO HR ERA NP	5/6 LSU (L, 3-8) 0.2 1 0 0 0 1 0 3.24 15
2/15 GEORGIA SOUTHERN (W, 11-2) 3.0 3 0 0 1 1 0 0.00 48	5/8 LSU(W, 2-1) 0.2 1 0 0 2 1 0 3.16 22
2/19 *ALABAMA A&M (W, 10-1) W - 4.0 2 1 0 0 8 0 0.00 67	5/15 TEXAS A&M (L, 9-11) L - 1.2 2 3 0 3 4 0 2.96 51
2/24 at UCF (W, 13-9) W - 2.0 3 3 3 3 1 1 3.00 58	5/20 at Missouri (W, 15-6) 1.1 4 2 2 0 1 1 3.45 23
3/2 *CINCINNATI (W, 9-5) 3.0 5 4 3 0 4 1 4.50 59	5/22 at Missouri (L, 6-7) 1.0 1 0 0 0 1 0 3.34 16
3/6 UT MARTIN (W, 2-0) 2.1 0 0 0 5 0 3.77 31	
3/9 *UTSA (W, 8-3) W - 4.2 5 0 0 0 5 0 2.84 70	2022 - SOPHOMORE YEAR
3/17 *#21 TENNESSEE (W, 5-3) 3.0 3 2 1 1 1 0 2.86 46	Date Opp (Res.) DEC QS IP H R ER BB SO HR ERA NP
3/23 *at #4 Mississippi State (L, 2-15) L - 0.2 5 5 4 2 1 0 4.37 35	2/20 vs. Kansas State (W, 12-1) 1.0 0 0 0 0 1 0 0.00 15
3/24 at #4 Mississippi State (L, 15-20) 0.1 2 3 3 1 0 1 5.48 9	2/25 YALE (W, 9-0) 1.0 0 0 0 1 1 0 0.00 13
3/30 *at South Carolina (W, 7-5) 1.0 4 3 3 2 1 0 6.38 43	2/26 YALE-G2 (L, 4-5 [10]) L - 1.0 0 1 1 2 1 0 3.00 24
4/5 #9 ARKANSAS (W, 6-3) 0.2 1 0 0 0 1 0 6.20 8	3/11 MIDDLE TENNESSEE (L, 8-10) 2.1 0 0 0 0 3 0 1.69 22
4/5 #9 ARKANSAS (L, 6-9) L - 3.0 3 5 5 3 3 2 7.16 78	3/13 MIDDLE TENNESSEE-G2 (L, 3-4) L - 0.1 2 1 1 2 0 0 3.18 21
4/9 JACKSONVILLE STATE (L, 6-11) 0.0 0 0 0 2 0 0 7.16 10	3/17 #1 OLE MISS (L, 6-13) 3.1 2 0 0 1 4 0 2.00 58
4/16 *at #16 Georgia Tech (L, 6-11) 2.1 1 1 1 4 3 0 6.82 53	3/22 vs. South Alabama (W, 13-12) 1.1 2 2 2 2 3 0 3.48 32
4/23 at Jacksonville State (W, 14-2) 1.0 0 0 0 1 0 0 6.61 17	3/26 at Texas A&M (L, 4-5 [11]) 3.0 3 2 2 1 5 1 4.05 48
4/25 at #4 Vanderbilt (L, 6-12) 1.1 3 2 2 3 1 0 6.89 43	4/1 at LSU (L, 2-9) 1.2 2 0 0 0 0 3.60 28
5/7 *UAB (L, 4-6) L - 2.1 5 4 4 0 3 0 7.46 48	4/9 #12 VANDERBILT (L, 4-19) 0.2 3 3 3 0 0 0 5.17 20
2020 CORLOMORE VEAR	4/15 at Mississippi State (L, 5-9) 1.0 4 3 3 0 0 1 6.48 21
2020 - SOPHOMORE YEAR Date Opp (Res.) DEC OS IP H R ER BBSO HR ERA NP	4/23 SOUTH CAROLINA (W, 8-6) W - 0.1 0 0 0 0 1 0 6.35 5 4/26 at Jax State (W, 8-4) - 2.0 1 0 0 2 6 0 5.68 42
	4/26 at Jax State (W, 8-4) - 2.0 1 0 0 2 6 0 5.68 42 4/29 at #1 Tennessee (L, 4-17) - 1.0 4 3 3 0 1 1 6.75 33
2/15 ILLINOIS-CHICAGO (W, 7-3) 1.0 0 0 0 0 2 0 0.00 16 2/19 OAKLAND (W, 17-1) 2.0 2 0 0 0 2 0 0.00 28	4/23 at #11etitlessee (L, 4-1/) 1.0 4 5 5 0 1 1 6./5 55
2/22 UCF (L, 3-7) - 1.1 1 0 0 0 2 0 0.00 20	GARRETT WADE'S CAREER APPEARANCES
2/25 ALABAMA A&M (W, 10-0) 1.0 0 0 0 2 0 0.00 11	2019 - FRESHMAN YEAR
2/28 WRIGHT STATE (W, 7-2) 1.0 0 0 0 1 1 0 0.00 14	Date Opp (Res.) DEC QS IP H R ER BB SO HR ERA NP
3/8 CHICAGO STATE (W, 9-0) 1.0 0 0 0 1 2 0 0.00 16	2/16 GEORGIA SOUTHERN (L, 5-7) 0.0 0 0 0 1 0 0.00 4
3/10 GEORGIA TECH (L, 2-6) - 1.2 2 1 1 1 0 1.00 37	2/20 ALABAMA A&M (W, 10-2) W - 4.0 3 0 0 1 4 0 0.00 61
-,	3/6 *UT MARTIN (W, 2-0) W - 5.0 1 0 0 2 8 0 0.00 72
2021 - JUNIOR YEAR	3/12 *at South Alabama (W, 6-3) W - 5.0 2 1 1 4 8 1 0.95 91
Date Opp (Res.) DEC QS IP H R ER BB SO HR ERA NP	3/19 *at UAB (W, 13-5) 1.2 3 4 3 4 2 0 2.30 40
2/20 PRESBYTERIAN (W, 6-1) 1.0 1 0 0 0 1 0 0.00 9	3/24 at #4 Mississippi State (L, 15-20) 0.0 1 2 2 1 0 0 3.45 8
2/24 ALABAMA A&M (W, 33-0) 1.0 1 0 0 0 0 0 0.00 8	3/26 *vs. Alabama (L, 3-6) 3.2 4 3 2 5 4 0 3.72 69
2/26 vs. #25 Oklahoma (L, 3-4 [10]) 2.0 1 0 0 1 3 0 0.00 39	4/2 *GEORGIA TECH (L, 3-9) 3.0 5 3 3 3 0 4.43 60
2/28 vs. Texas A&M (W, 6-1) 1.0 0 0 0 0 1 0 0.00 15	4/5 #9 ARKANSAS (L, 6-9) 1.0 1 0 0 1 2 0 4.24 17
3/7 #18 BOSTON COLLEGE (L, 9-11 [10]) 0.2 0 0 0 0 1 0 0.00 13	4/9 *JACKSONVILLE STATE (L, 6-11) 3.0 6 5 5 3 2 0 5.47 66
4/1 at #1 Arkansas (W, 2-1) 1.0 1 0 0 0 0 0.00 15	4/18 *#17 OLE MISS (W, 7-4) 2.2 5 4 1 1 2 0 5.28 63
4/3 at #1 Arkansas (L, 5-6 [10]) 2.0 2 2 2 1 2 0 2.08 43	4/26 at #4 Vanderbilt (L, 2-5) 0.1 0 0 0 0 0 5.22 1
4/9 #4 MISSISSIPPI STATE (L, 5-6) L - 2.0 1 1 1 1 2 0 2.53 38	4/27 at #4 Vanderbilt (L, 5-9) 1.1 2 1 1 0 1 0 5.28 19
4/15 at Alabama (L, 7-8 [10]) L - 1.0 3 1 1 0 2 0 3.09 26	5/4 ALABAMA (L, 6-7) - 1.2 0 0 0 2 3 0 5.01 31
4/17 at Alabama (L, 9-10) 0.2 4 3 3 0 1 2 5.11 18	5/7 UAB (L, 4-6) 1.0 0 0 00 0 1 0 4.86 15
4/20 SAMFORD (W, 6-4) 1.0 1 0 0 0 2 0 4.72 18	SONO CORNOLARE VEAR
4/25 #10 FLORIDA (W, 10-8 [7]) 1.2 2 2 0 0 2 0 4.20 41	2020 - SOPHOMORE YEAR
4/30 at #20 Georgia (W, 10-6 [14]) 3.0 4 1 1 0 0 1 4.00 32	Date Opp (Res.) DEC QS IP H R ER BB SO HR ERA NP 10 0 0 0 0 0 0 10
5/6 LSU (L, 3-8) 0.1 0 3 3 3 1 0 5.40 25	2/19 OAKLAND (W, 17-1) 1.0 0 0 0 2 1 0 0.00 19
5/8 LSU (W, 2-1) W - 2.1 0 0 0 1 4 0 4.79 38	2/23 UCF (L, 2-12) 1.0 1 0 0 1 2 0 0.00 14
5/14 TEXAS A6M (W, 5-4) W - 3.0 2 1 1 0 4 1 4.56 50 5/16 TEXAS A6M (W, 8-5) S - 1.1 1 0 0 0 3 0 4.32 17	2/25 ALABAMA A&M (W, 10-0) 1.0 0 0 0 0 1 0 0.00 15 2/29 WRIGHT STATE (W, 20-6) 1.0 0 0 0 1 1 0 0.00 20
	2/29 WRIGHT STATE (W, 20-6) 1.0 0 0 0 1 1 0 0.00 20
5/21 at Missouri (W, 3-0)	2022 - DEDCHIDT IIINIOD VEAD
5/21 at Missouri (W, 3-0)	2022 - REDSHIRT JUNIOR YEAR Data Onn (Pas.) DEC OS IP H P EP RR SO HP EPA NP
5/25 vs. #11 Ole Miss (L, 4-7) 3.2 3 2 2 1 6 1 4.25 68	Date Opp (Res.) DEC QS IP H R ER BB SO HR ERA NP
5/25 vs. #11 Ole Miss (L, 4-7) 3.2 3 2 2 1 6 1 4.25 68 2022 - SENIOR YEAR	Date Opp (Res.) DEC QS IP H R R BB SO HR ERA NP 2/19 vs. #12 Texas Tech (W, 2-1) - - 0.1 0 1 1 2 1 0 27.00 15
5/25 vs. #11 Ole Miss (L, 4-7) 3.2 3 2 2 1 6 1 4.25 68 2022 - SENIOR YEAR Date Opp (Res.) DEC QS IP H R ER BB SO HR ERA NP	Date Opp (Res.) DEC QS IP H R R BB SO HR ERA NP 2/19 vs. #12 Texas Tech (W, 2-1) - - - 0.1 0 1 1 2 1 0 27.00 15 2/26 YALE-G2 (L, 4-5 [10]) - - 0.1 0 1 1 1 1 0 27.00 9
5/25 vs. #11 Ole Miss (L, 4-7) 3.2 3 2 2 1 6 1 4.25 68 2022 - SENIOR YEAR	Date Opp (Res.) DEC QS IP H R R BB SO HR ERA NP 2/19 vs. #12 Texas Tech (W, 2-1) - - 0.1 0 1 1 2 1 0 27.00 15







SUPERLATIVES AND MISCELLANEOUS NOTES

STARTS BY	POSIT	ION
STARTING PITCHE	R	
Trace Bright	11	4-7
Joseph Gonzalez	9	8-1
Mason Barnett	8	7-1
Hayden Mullins	8	6-2
Jordan Armstrong	4	2-2
Tommy Sheehan	3	2-1
Konner Copeland	2	2-0
CATCHER		
Nate LaRue	20	13-7
Jake Wyandt	13	11-2
Ryan Dyal	12	7-5
куан Буаг	12	/-5
FIRST BASE	40	20.12
Sonny DiChiara	40	28-12
Cam Hill	5	3-2
SECOND BASE		
Cole Foster	38	27-11
Garrett Farquhar	6	4-2
Brooks Carlson	1	0-1
THIRD BASE		
Blake Rambusch	41	29-12
Garrett Farguhar	4	2-2
darrett i diquilai	7	2 2
SHORTSTOP	44	20.14
Brody Moore	44 1	30-14 1-0
Garrett Farquhar	'	1-0
LEFT FIELD		
Mike Bello	14	10-4
Ryan Dyal	11	8-3
Brooks Carlson	7	5-2
Bryson Ware	5	4-1
Brayton Brown	3	2-1
Josh Hall	3	2-1
Mason Land	1	0-1
Bobby Peirce	1	0-1
CENTER FIELD		
Kason Howell	45	31-14
RIGHT FIELD		
Bobby Peirce	17	12-5
Bryson Ware	17	13-4
Mike Bello	4	2-2
Blake Rambusch	4	2-2
Josh Hall	3	2-1
DESIGNATED HITT	FD	
Cam Hill	19	13-6
Brooks Carlson	18	12-6
Ryan Dyal	4	4-0
Nate LaRue	3	4-0 2-1
Sonny DiChiara	5 1	2-1 0-1
Joining Dictiliate	1	U-1

	2022 AUBURN & OPPONENT I	HIGHS
TEAM BATTING	AUBURN	OPPONENT
Runs in a game	19, vs. Ole Miss (3/18)	19, Vandy (4/9)
Runs in an inning	9, vs. Rhode Island [1st] (G2 - 3/5)	9, Vandy [4th] (4/9)
Most Hits in a game	17, UAB (3/2)	23, Vandy (4/9)
Fewest Hits in a game	3, two times	1, Rhode Island (G2 - 3/5)
Hits in an inning	7, vs. Rhode Island [1st] (G2 - 3/5)	9, Tennessee [7th] (4/29)
2B in a game	5, vs. Yale (2/25)	10, Vandy (4/9)
3B in a game	1, seven times	1, Yale (G1 - 2/26)
HR in a game	4, vs. Rhode Island (3/6)	6, Tennessee (4/29)
SB in a game	3, at Tennessee (4/30)	6, Yale (G1 - 2/26)
LOB in a game	17, two times	14, MSU (4/15)
K in a game	17, vs. K-State (2/20)	19, Yale (2/25)
BB in a game	12, two times	9, two times
TEAM PITCHING	AUBURN	OPPONENT
K in a game	19, vs. Yale (2/25)	17, K-State (2/20)
BB in a game	9, two times	12, two times
Pitchers used	9, vs. S. Alabama (3/22)	10, UAB (3/2)
Total Quality Starts	8	2
TEAM FIELDING	AUBURN	OPPONENT
Errors in a game	5, vs. Ole Miss (3/17)	5, Alabama State (3/1)
DP turned in a game	3, two times	2, five times
_		
IND. BATTING	AUBURN	OPPONENT
Hits in a game	4, three times	5, Bulger [Vandy] (4/9)
Runs in a game	4, three times	4, two times
2B in a game	2, seven times	3, Keegan {Vandy] (4/9)
3B in a game	1, seven times	1, Swank [Yale] (G1 - 2/26)
HR in a game	2, DiChiara vs. Vandy (4/10)	2, five times
RBI in a game	6, Ware, two times	6, Russell [UT] (4/29)
XBH in a game	3, two times	3, four times
SB in a game	2, Rambusch, three times	3, Swank [Yale] (G1 - 2/26)
BB in a game	4, DiChiara at MSU (4/16)	4, Sanders [MTSU] (G2 - 3/13)
HBP in a game	2, four times	2, three times
K in a game	4, three times	4, five times
Hitting Streak	17, Rambusch (3/5-4/1)	3, 24 times
Consec. G w/HR	3, DiChiara vs. Troy/Yale (2/23-25)	z, three times
IND. PITCHING	AUBURN	
K by a starter	11, Armstrong vs. Yale (2/25)	12, Johnson [MSU] (4/15)
K by a reliever	6, two times	6, three times
BB by a starter	6, Mullins vs. Vandy (4/8)	5, Picone [URI] (G1 - 3/5)
BB by a reliever	4, two times	6, Capell [Yale] (G2 - 2/26)
IP by a starter	9.0, Gonzalez vs. Vandy (4/10)	7.0, two times
IP by a reliever	5.2, Skipper vs. MTSU (3/11)	5.0, Gilreath [USC] (4/22)
MISCELLANEOUS	AUBURN	
Biggest comeback win	6, vs. S. Alabama (3/22)	
Biggest blown lead loss		
Largest margin of victor		5)
Largest martin of defea		•
Longest game, Time	4:09, vs. S. Alabama (3/22)	
Longest game, Time (9		
Shortest game, Time (9		

STARTS BY	Y ORD	ER
LEADOFF		
Blake Rambusch	45	31-14
AND SPOT Kason Howell Brody Moore	39 6	26-13 5-1
3RD SPOT Sonny DiChiara Ryan Dyal Cam Hill	39 4 2	28-11 2-2 2-0
CLEANUP		
Brooks Carlson Ryan Dyal Cam Hill Brody Moore Bobby Peirce Sonny DiChiara	20 9 8 3 3	15-5 7-2 6-2 2-1 1-2 0-2
Brody Moore Cam Hill Bryson Ware Cole Foster Nate LaRue Ryan Dyal Kason Howell Brooks Carlson Bobby Peirce	17 8 8 3 3 2 2 1	11-6 5-3 5-3 3-0 2-1 2-0 2-0 0-1 1-0
Brody Moore Bryson Ware Cole Foster Bobby Peirce Mike Bello Brooks Carlson Ryan Dyal Cam Hill Kason Howell Garrett Farquhar	8 7 6 6 5 4 4 2 2	6-2 5-2 5-1 4-2 3-2 2-2 3-1 1-1 1-1
Brody Moore Cole Foster Nate LaRue Bobby Peirce Bryson Ware Ryan Dyal Cam Hill Mike Bello Brayton Brown Brooks Carlson Garrett Farquhar Kason Howell	10 8 6 5 3 3 1 1 1	6-4 5-3 4-2 4-1 5-0 3-0 2-1 1-0 0-1 0-1 1-0
RTH SPOT Cole Foster Nate LaRue Ryan Dyal Garrett Farquhar Mike Bello Brayton Brown Cam Hill Kason Howell Bobby Peirce Bryson Ware	15 12 4 4 3 2 1 1 1	10-5 7-5 2-2 3-1 3-0 2-0 0-1 1-0 1-0 2-0
Jake Wyandt Mike Bello Cole Foster Josh Hall Garrett Farquhar Bobby Peirce Nate LaRue Ryan Dyal Mason Land	13 9 6 6 5 2 2 1	11-2 5-4 4-2 4-2 3-2 1-1 2-0 1-0



11, at Texas A&M (3/26)

12,346, at MSU (4/15)

10,515, vs. Texas Tech (2/19)

4,096, four times

Longest game, Innings

Largest crowd, Home

Largest crowd, Road

Largest crowd, Neutral



PITCHING NOTES

2022 BULLPEN BY N	UMBERS
Total App	154
Saves/Opp	14/17
IR/IRS	109/46
BA Against	.256
ERA	5.04

SAVI	ES/OPP
Chase Allsup	1/1
Jordan Armstrong	1/1
Blake Burkhalter	11/12
Parker Carlson	0/1
Hayden Mullins	0/1
Tommy Sheehan	1/1

INHERITED RUNNERS/S	CORED
Chase Allsup	13/6
John Armstrong	16/9
Jordan Armstrong	3/3
Mason Barnett	3/3
Ben Bosse	4/0
Blake Burkhalter	13/3
Konner Copeland	4/0
Tyler Drabick	6/2
Brooks Fuller	3/1
Joseph Gonzalez	2/1
Cade Granzow	6/4
Cam Hill	2/1
Chase Isbell	4/1
Nate LaRue	2/1
Tommy Sheehan	4/2
Carson Skipper	12/4
Carson Swilling	12/5

<u>1ST BATTER FACED/R</u>	ETIRED
Chase Allsup	14/7
John Armstrong	10/8
Jordan Armstrong	7/5
Mason Barnett	5/2
Ben Bosse	7/4
Blake Burkhalter	21/16
Parker Carlson	5/5
Konner Copeland	4/4
Tyler Drabick	6/3
Brooks Fuller	4/2
Joseph Gonzalez	1/1
Cade Granzow	6/4
Cam Hill	3/1
Chase Isbell	7/4
Nate LaRue	5/1
Hayden Mullins	3/1
Tommy Sheehan	6/4
Carson Skipper	17/14
Carson Swilling	14/9
Garrett Wade	4/2

RE	LIEF ERA
Joseph Gonzalez	0.00
Nate LaRue	1.69
Chase Allsup	2.41
John Armstrong	3.00
Mason Barnett	3.38
Blake Burkhalter	3.45
Carson Skipper	3.58
Ben Bosse	3.86
Cade Granzow	4.91
Tommy Sheehan	5.06
Jordan Armstrong	5.40
Konner Copeland	6.75
Carson Swilling	6.75
Hayden Mullins	8.31
Parker Carlson	8.59
Tyler Drabick	9.00
Chase Isbell	9.72
Garrett Wade	10.80
Cam Hill	18.00
Brooks Fuller	23.14

2022 Auburn Baseball
Team Game-by-Game for Auburn (as of May 01, 2022)
Pitching (All games)

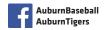
Date	Opponent	ip	h	r	er	bb	SO	2b	3b	hr	wp	bk	hbp	dp	ibb	score	w-l	SV	era
Feb 18	vs Oklahoma	8.0	4	3	3	5	7	1	0	1	1	0	3	2	0	0-3	0-1	0	3.38
Feb 19	vs Texas Tech	9.0	3	1	1	7	8	0	0	0	1	0	1	1	0	2-1	1-1	1	2.12
Feb 20	vs Kansas State	9.0	3	1	0	3	10	0	0	0	0	0	0	1	0	12-1	2-1	1	1.38
Feb 23	TROY	9.0	5	1	1	4	7	0	0	0	1	0	0	0	0	13-1	3-1	1	1.29
Feb 25	YALE	9.0	4	0	0	3	19	0	0	0	2	0	1	1	0	9-0	4-1	1	1.02
Feb 26	YALE	9.0	9	3	3	3	8	2	1	0	1	0	0	0	0	4-3	5-1	1	1.36
Feb 26	YALE	10.0	8	5	5	9	12	2	0	1	4	0	0	0	0	4-5	5-2	1	1.86
Mar 01	ALABAMA STATE	9.0	13	7	6	8	12	3	0	0	3	0	1	1	0	13-7	6-2	1	2.38
Mar 02	UAB	9.0	3	1	1	2	11	1	0	0	0	0	1	1	0	16-1	7-2	1	2.22
Mar 04	RHODE ISLAND	9.0	8	2	2	2	11	2	0	1	0	0	0	0	0	7-2	8-2	2	2.20
Mar 05	RHODE ISLAND	9.0	5	0	0	2	11	0	0	0	0	0	2	1	0	16-0	9-2	2	2.00
Mar 05	RHODE ISLAND	7.0	1	0	0	0	10	0	0	0	1	0	0	1	0	12-0	10-2	2	1.87
Mar 06	RHODE ISLAND	9.0	3	1	1	4	14	0	0	1	0	0	1	0	0	14-1	11-2	3	1.80
Mar 09	vs Tennessee Tech	9.0	10	3	2	3	14	3	0	0	1	0	1	0	0	4-3	12-2	3	1.81
Mar 11	MIDDLE TENNESS	9.0	10	10	6	3	8	3	0	1	1	0	1	0	0	8-10	12-3	3	2.10
Mar 13	MIDDLE TENNESS	9.0	12	7	6	4	8	2	0	3	1	0	1	2	0	10-7	13-3	4	2.35
Mar 13	MIDDLE TENNESS	8.0	8	4	4	5	4	3	0	0	2	0	0	3	0	3-4	13-4	4	2.46
*Mar 17	OLE MISS	9.0	14	13	.6	5	13	3	0	3	4	0	1	1	0	6-13	13-5	4	2.66
*Mar 18	OLE MISS	9.0	6	5	3	8	7	1	0	1	2	0	1	0	0	19-5	14-5	4	2.68
*Mar 19	OLE MISS	9.0	19	15	12	2	12	6	0	3	0	1	1	1	0	2-15	14-6	4	3.15
Mar 22	vs South Alabama	9.0	15	12	11	6	9	5	0	0	3	0	3	1	0	13-12	15-6	4	3.53
*Mar 25	at Texas AM	10.0	11	5	5	2	12	2	0	1	2	0	3	1	0	6-5	16-6	5	3.58
*Mar 26	at Texas AM	10.2	11	5	5	3	14	4	0	1	1	0	0	0	0	4-5	16-7	5	3.61
*Mar 27	at Texas AM	9.0	8	9	8	7	9	1	0	1	1	0	1	2	0	13-9	17-7	5	3.80
Mar 29	JACKSONVILLE ST	9.0	6	5	3	4	6	4	0	0	2	0	1	0	0	2-5	17-8	5	3.77
*Mar 31	at LSU	9.0	9	5	5	3	12	1	0	3	0	0	2	1	0	6-5	18-8	6	3.81
*Apr 01	at LSU	8.0	12	9	9	7	8	3	0	1	3	0	0	2	1	2-9	18-9	6	4.02
*Apr 02	at LSU	9.0	11	4	4	2	5	1	0	1	0	0	2	1	0	6-4	19-9	7	4.02
Apr 05	at UAB	9.0	9	4	4	5	11	0	0	2	0	0	1	0	0	6-4	20-9	8	4.02
*Apr 08	VANDERBILT	9.0	2	1	1	7	15	1	0	0	1	0	1	1	0	5-1	21-9	9	3.92
*Apr 09	VANDERBILT	9.0	23	19	19	6	8	10	0	4	0	0	1	0	1	4-19	21-10	9	4.41
*Apr 10	VANDERBILT	9.0	8	2	1	0	8	2	0	0	1	0	0	1	0	8-2	22-10	9	4.30
Apr 12	SAMFORD	9.0	4	1	1	5	17	0	0	0	2	0	1	1	0	4-1	23-10	10	4.20
*Apr 14	at Mississippi State	8.1	6	7	6	9	9	0	0	2	1	0	0	1	2	6-7	23-11	10	4.26
*Apr 15	at Mississippi State	8.0	14	9	9	5	11	3	0	2	2	0	3	0	0	5-9	23-12	10	4.41
*Apr 16	at Mississippi State	9.0	8	2	2	1	7	1	0	2	0	0	0	0	0	3-2	24-12	11	4.35
Apr 19	ALABAMA STATE	10.0	5	5	3	6	16	1	0	0	2	0	0	1	0	6-5	25-12	11	4.30
Apr 20	KENNESAW STAT	9.0	4	1	0	2	14	0	0	0	0	1	0	0	0	14-1	26-12	11	4.18
*Apr 22	SOUTH CAROLINA	9.0	4	3	2	2	12	0	0	1	0	0	2	1	0	6-3	27-12	12	4.13
*Apr 23	SOUTH CAROLINA	9.0	9	6	5	3	9	1	0	1	0	0	1	3	0	8-6	28-12	13	4.15
*Apr 24	SOUTH CAROLINA	9.0	8	0	0	0	6	0	0	0	0	0	0	2	0	2-0	29-12	14	4.05
Apr 26	at Jacksonville Stat	9.0	10	4	4	5	15	3	0	2	0	0	1	0	0	8-4	30-12	14	4.05
*Apr 29	at Tennessee	8.0	19	17	16	4	5	4	0	6	0	0	0	1	0	4-17	30-13	14	4.34
*Apr 30	at Tennessee	9.0	10	6	5	3	11	1	0	1	3	0	0	0	0	8-6	31-13	14	4.35
*May 01	at Tennessee	8.0	8	5	5	1	3	1	0	2	1	0	0	1	0	3-5	31-14	14	4.38
Totals		401.0	382	228	195	180	458	81	1	48	50	2	39	37	4	326-228	31-14	14	4.38

AUBURN STARTING PITCHER BREAKDOWN

Starter	GS	Quality Starts	Run Support	RS/ Start	Auburn Record	
Bright	11	3	39	3.3	4-7	
Gonzalez	9	5	40	4.4	8-1	
Barnett	8	0	24	3.0	7-1	
Mullins	8	0	21	2.6	6-2	
Armstrong	4	0	9	2.3	2-2	
Sheehan	3	0	7	2.3	2-1	
Copeland	2	0	15	7.5	2-0	

Auburn Ov	rerall Ran	kings	Auburn SEC-Only Rankings							
Category	Rank	No.	Category	Rank	No.					
ERA	4.38	7th	ERA	6.16	T-9th					
Орр ВА	.252	10th	Орр ВА	.296	14th					
Hits Allowed	382	12th	Hits Allowed	220	14th					
Walks	180	10th	Walks	80	6th					
Strikeouts	458	5th	Strikeouts	196	8th					

	AUBURN PITCHING BREAKDOWN																				
	W-L	ERA	IP	Н	R	ER	ВВ	K	HR	AVG		W-L	ERA	IP	Н	R	ER	ВВ	K	HR	AVG
STARTERS	13-7	3.66	194.0	181	89	79	83	210	15	.248	HOME	19-7	3.52	233.0	201	117	91	99	278	20	.232
RELIEVERS	18-7	5.04	207.0	201	139	116	97	248	33	.256	ROAD	8-6	6.31	124.0	146	91	87	57	132	27	.297
TOTALS	31-14	4.38	401.0	382	228	195	180	458	48	.252	NEUT.	4-1	3.48	44.0	35	200	17	24	48	1	.226







HITTING NOTES

202	22 N	1UL	JI-	HIT	GAMES
	2	3	4	5+	Total
Blake Rambusch	14	5	2	-	21
Sonny DiChiara	11	5	1	-	17
Kason Howell	8	7	-	-	15
Brody Moore	13	1	-	-	14
Brooks Carlson	5	2	-	-	7
Cam Hill	6	1	-	-	7
Bobby Peirce	5	2	-	-	7
Ryan Dyal	6	-	-	-	6
Bryson Ware	4	2	-	-	6
Cole Foster	4	2	-	-	6
Nate LaRue	3	1	-	-	4
Mike Bello	2	1	-	-	3
Garrett Farquhar	2	-	-	-	2
Jake Wyandt	2	-	-	-	2
Josh Hall	1	-	-	-	1

TEAM NOTES

CAREER AUBUR	N N	1UL	TI-	HIT	GAMES
	2	3	4	5+	Total
Kason Howell	34	15	-	-	49
Brody Moore	29	6	2	-	37
Blake Rambusch	14	5	2	-	21
Sonny DiChiara	11	5	1	-	17
Cam Hill	13	4	-	-	17
Bryson Ware	11	4	-	-	15
Garrett Farquhar	8	1	-	-	9
Brooks Carlson	5	2	-	-	7
Ryan Dyal	7	-	-	-	7
Cole Foster	5	2	-	-	7
Bobby Peirce	5	2	-	-	7
Josh Hall	5	1	-	-	6
Nate LaRue	4	1	-	-	5
Mike Bello	2	1	-	-	3
Jake Wyandt	2	-	-	-	2
Brayton Brown	1	-	-	-	1

202	21	<u> 1UL</u>	<u> II-</u>	RBL	<u>GAMES</u>
	2	3	4	5+	Total
Sonny DiChiara	7	2	2	1	12
Blake Rambusch	5	2	1	-	8
Ryan Dyal	3	3	1	-	7
Kason Howell	6	1	-	-	7
Cole Foster	4	1	1	-	6
Nate LaRue	5	-	-	1	6
Brooks Carlson	3	2	1	-	6
Brody Moore	1	3	1	-	5
Bryson Ware	2	-	-	2	4
Garrett Farquhar	3	-	-	-	3
Cam Hill	3	-	-	-	3
Bobby Perice	1	2	-	-	3
Jake Wyandt	1	1	1	-	3
Mike Bello	2	-	-	-	2
Brayton Brown	-	1	-	-	1
Josh Hall	1	-	-	-	1

CAREER AUBUR	NΝ	1UL	JI-	RBI	<u>GAMES</u>
	2	_3_	4	5+	Total
Kason Howell	9	7	-	1	17
Brody Moore	11	3	1	1	16
Sonny DiChiara	7	2	2	1	12
Bryson Ware	6	-	2	2	10
Ryan Dyal	5	3	1	-	9
Cam Hill	5	3	1	-	9
Blake Rambusch	5	2	1	-	8
Nate LaRue	6	-	-	1	7
Garrett Farquhar	4	1	1	-	6
Cole Foster	4	1	1	-	6
Brooks Carlson	3	2	1	-	6
Brayton Brown	2	2	-	-	4
Bobby Peirce	2	2	-	-	4
Josh Hall	2	1	-	-	3
Jake Wyandt	1	1	1	-	3
Mike Bello	2	-	-	-	2

CARI	ER AUBUI	RN STARTS
	Career	Consec.
Kason Howell	169	93
Brody Moore	111	36
Bryson Ware	59	-
Cam Hill	54	5
Ryan Dyal	49	-
Blake Rambusch	45	45
Cole Foster	42	8
Sonny DiChiara	41	29
Nate LaRue	36	7
Brooks Carlson	26	9
Garrett Farquhar	26	-
Bobby Peirce	20	4
Mike Bello	18	-
Josh Hall	16	-
Brayton Brown	14	-
Jake Wyandt	13	-
Mason Land	1	-

Auburn Ove	erall SEC I	Rankings	Auburn S	EC-Only R	ankings
Category	Rank	No.	Category	Rank	No.
Avg.	.291	3rd	Avg.	.276	5th
Hits	452	2nd	Hits	204	5th
2B	86	T-4th	2B	36	T-3rd
HR	47	12th	HR	26	8th
BB	226	3rd	BB	101	2nd

No.	Plaver (#)	2022 AUBURN HOME R Opponent (Date)			ıts İn	n. Pitcher
1	Ware (1)	Troy (2/23)	3	2	1	Fletcher (R)
2	DiChiara (1)	Troy (2/23)	2	1	2	Pettys (L)
3	DiChiara (2)	Yale (2/25)	1	1	1	Kipp (R)
4	DiChiara (3)	Yale (G1 - 2/26)	0	2	5	Walsh (R)
5	Howell (1)	Yale (G1 - 2/26)	0	0	9	Easterly (L)
5 6	Rambusch (1)	Yale (G2 - 2/26)	0	0	8	Capell (R)
5 7	Foster (1)	Alabama State (3/1)	2	1		A. Melendez (L)
, B	DiChiara (4)	Alabama State (3/1)	0	0	7	O. Melendez (L)
5 9			1	1	3	٠,
	DiChiara (5)	Rhode Island (3/4)		0	1	Twitchell (R)
10	Rambusch (2)	Rhode Island (G1 - 3/5)	0	2	4	Picone (R)
11	Dyal (1)	Rhode Island (G1 - 3/5)	1			Diaz (R)
12	Wyandt (1)	Rhode Island (3/6)	2	2	2	Levesque (L)
13	Carlson (1)	Rhode Island (3/6)	1	0	5	Brutti (R)
14	Dyal (2)	Rhode Island (3/6)	3	1	6	Morrison (R)
15	Farquhar (1)	Rhode Island (3/6)	1	2	7	Morrison (R)
16	Dyal (3)	Middle Tennessee (3/11)		1	1	Keenan (R)
17	Moore (1)	Middle Tennessee (3/11)		2	9	Wigginton (L)
18	DiChiara (6)	Ole Miss (3/17)	1	1	1	Gaddis (L)
19	Dyal (4)	Ole Miss (3/17)	0	1	6	DeLucia (R)
20	DiChiara (7)	Ole Miss (3/18)	1	2	4	Nichols (R)
21	Howell (2)	Ole Miss (3/18)	2	1	7	McDaniel (R)
22	Farquhar (2)	South Alabama (3/22)	0	1	5	Runyan (L)
23	Foster (2)	Texas A&M (3/26)	0	0	2	Dallas (R)
24	Bello (1)	Texas A&M (3/26)	0	0	2	Dallas (R)
25	LaRue (1)	Texas A&M (3/27)	1	2	2	Prager (L)
26	Foster (3)	Texas A&M (3/27)	1	2	5	Hector (R)
27	Moore (2)	LSU (3/31)	2	2	5	Money (R)
28	DiChiara (8)	LSU (4/2)	1	1	5	Fontenot (R)
29	Foster (4)	Vanderbilt (4/8)	0	0	2	McElvain (R)
30	Carlson (2)	Vanderbilt (4/8)	2	1	3	McElvain (R)
31	DiChiara (9)	Vanderbilt (4/9)	0	2	1	Holton (L)
32	LaRue (2)	Vanderbilt (4/9)	1	2	4	Holton (L)
33	DiChiara (10)	Vanderbilt (4/10)	2	1	2	Reilly (R)
34	DiChiara (11)	Vanderbilt (4/10)	0	2	6	Owen (L)
35	Peirce (1)	Samford (4/12)	0	0	8	Watkins (L)
36	LaRue (3)	Miss. State (4/14)	0	1	3	Smith (R)
37	Foster (5)	Miss. State (4/14)	0	1	8	Kohn (L)
38	Moore (3)	Kennesaw St. (4/20)	0	2	3	Stills (R)
39	Carlson (3)	Kennesaw St. (4/20)	1	2	4	Cain (R)
40	LaRue (4)	South Carolina (4/22)	1	2	2	Thomas (R)
11	Peirce (2)	South Carolina (4/22)	0	0	7	Gilreath (L)
+1 12	DiChiara (12)	South Carolina (4/22)	1	0	8	Weins (R)
+2 43	Foster (6)	South Carolina (4/23)	0	0	8	Becker (L)
+5 44	Rambusch (3)	Tennessee (4/29)	2	2	6	Mabrey (L)
44 45	DiChiara (13)	Tennessee (4/30)	1	0	5	Sewell (R)
45 46	, ,	. , ,	2	2	9	٠,
4ь 47	Peirce (3)	Tennessee (4/30)	2 N	0	5	Walsh (L)
+/	Peirce (4)	Tennessee (5/1)	U	U	5	Beam (R)

AUBURN CAREER HOME RUN BREAKDOWN											
	1R	2R	3R	GS	Career	Home	Road	Last			
Bello	1				1		1	3/26/22			
Carlson		2	1		3	3		4/20/22			
DiChiara	4	7	2		13	11	2	4/30/22			
Dyal	3	3		1	7	6	1	3/17/22			
Farquhar	1	1			2	1	1	3/22/22			
Foster	4	1	1		6	3	3	4/23/22			
Hill	2	2		1	5	5		4/25/21			
Howell	4	3	2		9	3	6	3/18/22			
LaRue	3	3			6	4	2	4/22/22			
Moore	2	1	2		5	3	2	4/20/22			
Peirce	3		1		4	2	2	5/1/22			
Rambusch	2		1		3	2	1	4/29/22			
Ware	2	4		1	7	5	2	2/23/22			
Wyandt			1		1	1		3/6/22			

AUBURN HITTING STREAKS								
Current	'22	Career						
-	6	6						
-	1	1						
4	5	5						
-	8	8						
-	4	4						
r -	6	6						
1	6	6						
2	3	4						
-	8	8						
2	9	9						
-	3	3						
3	4	4						
1	9	9						
1	1	1						
2	6	6						
h -	17	17						
-	4	6						
-	7	7						
	Current	Current '22 - 6 - 1 4 5 - 8 - 4 or - 6 1 6 2 3 - 8 2 9 - 3 3 4 1 9 1 1 2 6 h - 17						

AUBURN REA	<u>CHED B</u>	ASE S	<u>TREAKS</u>
	urrent	'22	Career
Mike Bello	-	8	8
Luke Burk	-	1	1
Brooks Carlson	4	10	10
Ryan Dyal	-	15	15
Sonny DiChiara	41	41	41
Garrett Farquhar	r -	7	7
Cole Foster	1	11	11
Josh Hall	2	3	5
Cam Hill	-	7	8
Kason Howell	2	23	23
Mason Land	-	4	4
Nate LaRue	3	4	7
Brody Moore	1	18	18
Brody Moss	1	1	1
Bobby Peirce	2	8	8
Blake Rambusch	1 -	42	42
Bryson Ware	-	8	8
Jake Wyandt	-	7	7

	BUNT HITS
Plaver	No.
Josh Hall	3
Brody Moore	
Mike Bello	1
Cole Foster	1
Blake Rambusch	1
TOTAL	8

	SAC BUNTS
Player	No.
Blake Rambusch	2
Mike Bello	1
Brayton Brown	1
Ryan Dyal	1
Cole Foster	1
Kason Howell	1
Mason Land	1
Nate LaRue	1
Brody Moore	1
Jake Wyandt	1
TOTAL	

	SAC FLIES
Player	No.
Nate LaRue	5
Blake Rambusch	4
Kason Howell	
Brody Moore	3
Sonny DiChiara	2
Ryan Dyal	2
Cóle Foster	2
Cam Hill	1
Brody Moss	1
Rohhy Peirce	
Bryson Ware	1
lake Wvandt	1
TOTAL	26

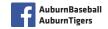
OUTFIELD ASS	ISTS
Player	No.
Bryson Ware	3
Ryan Dyal	2
Kason Howell	1
Bobby Peirce	1
TOTAL	7

	PINCH HITS
Plaver	No.
Brooks Carlson	3
Garrett Farquhar	2
Cam Hill	2
Mason Land	2
Mike Bello	1
Luke Burk	1
Brody Moss	1
TOTAL	10



AUBURN 2022 GAME-BY-GAME STARTING LINEUPS											
DATE	OPP	1	2	3	4	5	6	7	8	9	SP
2/18	vs. Oklahoma	Rambusch	Howell	Dyal	DiChiara	Moore	Ware	Hill	Foster	Farquhar	Sheehan
2/19	vs. Texas Tech	Rambusch	Moore	DiChiara	Dyal	Howell	Ware	Foster	Farquhar	Wyandt	Gonzalez
2/20	vs. Kansas State	Rambusch	Moore	DiChiara	Dyal	LaRue	Howell	Foster	Brown	Hall	Bright
2/23	Troy	Rambusch	Howell	DiChiara	Dyal	Moore	Ware	Foster	Brown	Wyandt	Sheehan
2/25	Yale	Rambusch	Moore	DiChiara	Dyal	LaRue	Ware	Foster	Howell	Hall	Armstrong
2/26	Yale - G1	Rambusch	Moore	DiChiara	Dyal	Ware	Foster	Howell	Farquhar	Wyandt	Gonzalez
2/26	Yale - G2	Rambusch	Moore	DiChiara	Dyal	LaRue	Howell	Brown	Foster	Hall	Bright
3/1	Alabama State	Rambusch	Moore	DiChiara	Dyal	Howell	Ware	Hill	Foster	Wyandt	Copeland
3/2	UAB	Rambusch	Howell	DiChiara	Hill	Foster	Farquhar	Ware	Dyal	Wyandt	Barnett
3/4	Rhode Island	Rambusch	Howell	DiChiara	Hill	Moore	Ware	Dyal	Foster	Hall	Armstrong
3/5	Rhode Island - G1	Rambusch	Howell	DiChiara	Carlson	Ware	Dyal	Moore	Foster	Wyandt	Gonzalez
3/5	Rhode Island - G2	Rambusch	Howell	DiChiara	Hill	Ware	Moore	Dyal	Foster	Wyandt	Bright
3/6	Rhode Island	Rambusch	Howell	Hill	Carlson	Moore	Dyal	Ware	Foster	Wyandt	Mullins
3/8	vs. Tennessee Tech	Rambusch	Howell	Hill	Carlson	Moore	Dyal	Ware	Foster	Wyandt	Barnett
3/11	Middle Tennessee	Rambusch	Howell	Dyal	Carlson	Ware	Hill	Moore	Foster	Hall	Armstrong
3/13	Middle Tennessee - G1	Rambusch	Howell	Dyal	Carlson	Ware	Hill	Moore	Foster	Wyandt	Gonzalez
3/13	Middle Tennessee - G2	Rambusch	Howell	Dyal	DiChiara	Ware	Moore	Farquhar	Hill	Wyandt	Bright
3/17	Ole Miss*	Rambusch	Howell	DiChiara	Carlson	Hill	Ware	Moore	Dyal	Wyandt	Barnett
3/18	Ole Miss*	Rambusch	Howell	DiChiara	Dyal	Ware	Moore	Hill	Farquhar	Bello	Mullins
3/19	Ole Miss*	Rambusch	Howell	DiChiara	Dyal	Ware	Moore	Carlson	Farquhar	Bello	Bright
3/22	vs. South Alabama	Rambusch	Howell	DiChiara	Carlson	Dyal	Moore	Ware	Bello	Farquhar	Barnett
3/25	at Texas A&M*	Rambusch	Howell	DiChiara	Carlson	Dyal	Moore	LaRue	Bello	Farquhar	Mullins
3/26	at Texas A&M*	Rambusch	Howell	DiChiara	Hill	Moore	Dyal	LaRue	Foster	Bello	Bright
3/27	at Texas A&M*	Rambusch	Howell	DiChiara	Carlson	Moore	Bello	Ware	LaRue	Foster	Sheehan
3/29	Jacksonville State	Rambusch	Howell	DiChiara	Hill	Moore	Bello	Foster	Dyal	Land	Armstrong
3/31	at LSU*	Rambusch	Howell	DiChiara	Hill	Moore	Bello	LaRue	Foster	Hall	Mullins
4/1	at LSU*	Rambusch	Howell	DiChiara	Moore	Carlson	Bello	LaRue	Foster	Peirce	Bright
4/2	at LSU*	Rambusch	Howell	DiChiara	Moore	Foster	Bello	LaRue	Dyal	Peirce	Gonzalez
4/5	at UAB	Rambusch	Howell	DiChiara	Moore	Foster	Carlson	Bello	Peirce	LaRue	Barnett
4/8	Vanderbilt*	Rambusch	Howell	DiChiara	Carlson	Moore	Foster	Peirce	LaRue	Bello	Mullins
4/9	Vanderbilt*	Rambusch	Howell	DiChiara	Carlson	Moore	Foster	Peirce	LaRue	Farquhar	Bright
4/10	Vanderbilt*	Rambusch	Howell	DiChiara	Carlson	Moore	Foster	Peirce	LaRue	Bello	Gonzalez
4/12	Samford	Rambusch	Howell	DiChiara	Hill	Moore	Foster	Peirce	Bello	Wyandt	Barnett
4/14	at Mississippi State*	Rambusch	Howell	DiChiara	Carlson	Moore	Peirce	Foster	LaRue	Bello	Mullins
4/15	at Mississippi State*	Rambusch	Howell	DiChiara	Carlson	Moore	Peirce	Foster	LaRue	Bello	Bright
4/16	at Mississippi State*	Rambusch	Howell	DiChiara	Hill	Moore	Foster	Peirce	LaRue	Bello	Gonzalez
4/19	Alabama State	Rambusch	Howell	DiChiara	Carlson	Moore	Peirce	Dyal	Ware	Farquhar	Barnett
4/20	Kennesaw State	Rambusch	Howell	DiChiara	Carlson	Hill	Peirce	Moore	Foster	Dyal	Copeland
4/22	South Carolina*	Rambusch	Howell	DiChiara	Carlson	Hill	Perice	Moore	Foster	LaRue	Mullins
4/23	South Carolina*	Rambusch	Howell	DiChiara	Carlson	Peirce	Moore	LaRue	Ware	Foster	Bright
4/24	South Carolina*	Rambusch	Howell	DiChiara	Carlson	Hill	Moore	Foster	LaRue	Bello	Gonzalez
4/26	at Jacksonville State	Rambusch	Howell	DiChiara	Carlson	Hill	Peirce	Moore	LaRue	Foster	Barnett
4/29	at Tennessee*	Rambusch	Howell	DiChiara	Peirce	Hill	Carlson	Moore	LaRue	Foster	Mullins
4/30	at Tennessee*	Rambusch	Howell	DiChiara	Peirce	Hill	Carlson	Moore	LaRue	Foster	Bright
5/1	at Tennessee*	Rambusch	Howell	DiChiara	Peirce	Hill	Carlson	Moore	LaRue	Foster	Gonzalez
5/6	Arkansas*										

^{5/6} Arkansas* 5/7 Arkansas* 5/8 Arkansas* 5/10 at Troy 5/13 Alabama*





^{5/14} Alabama*

^{5/15} Alabama* 5/15 at Samford 5/19 at Kentucky* 5/20 at Kentucky* 5/21 at Kentucky*

^{* -} SEC Game



			ΔH	RIIDN 202	4 CAME-P	Y-GAME ST	ADTEDS				
DATE	ODD	SP	C	1B	2B	RE 3B	SS	LF	CF	RF	DH
2/18	vs. Oklahoma	Sheehan	L Dyal	DiChiara	Foster	Farquhar	Moore	Ware	Howell	Rambusch	Hill
2/10	vs. Texas Tech	Gonzalez	Wyandt	DiChiara	Foster	Farquhar	Moore	Ware	Howell	Rambusch	Dyal
2/13	vs. Kansas State	Bright	Dyal	DiChiara	Foster	Rambusch	Moore	Brown	Howell	Hall	LaRue
2/23	Trov	Sheehan	Wyandt	DiChiara	Foster	Rambusch	Moore	Brown	Howell	Ware	Dyal
2/25	Yale	Armstrong	Dyal	DiChiara	Foster	Rambusch	Moore	Hall	Howell	Ware	LaRue
2/25	Yale - G1	Gonzalez	Wyandt	DiChiara	Foster	Farquhar	Moore	Ware	Howell	Rambusch	Dyal
2/26	Yale - G2	Bright	Dyal	DiChiara	Foster	Rambusch	Moore	Brown	Howell	Hall	LaRue
3/1	Alabama State	Copeland	Wyandt	DiChiara	Foster	Rambusch	Moore	Dyal	Howell	Ware	Hill
3/2	UAB	Barnett	Wyandt	DiChiara	Foster	Rambusch	Farguhar	Dyal	Howell	Ware	Hill
3/4	Rhode Island	Armstrong	Dyal	DiChiara	Foster	Rambusch	Moore	Hall	Howell	Ware	Hill
3/5	Rhode Island - G1	Gonzalez	Wyandt	DiChiara	Foster	Rambusch	Moore	Dyal	Howell	Ware	Carlson
3/5	Rhode Island - G2	Bright	Wyandt	DiChiara	Foster	Rambusch	Moore	Dyal	Howell	Ware	HIII
3/6	Rhode Island	Mullins	Wyandt	Hill	Foster	Rambusch	Moore	Dyal	Howell	Ware	Carlson
3/8	vs. Tennessee Tech	Barnett	Wyandt	Hill	Foster	Rambusch	Moore	Dyal	Howell	Ware	Carlson
3/11	Middle Tennessee	Armstrong	Dyal	Hill	Foster	Rambusch	Moore	Hall	Howell	Ware	Carlson
3/13	Middle Tennessee - G1	Gonzalez	Wyandt	Hill	Foster	Rambusch	Moore	Dyal	Howell	Ware	Carlson
3/13	Middle Tennessee - G2	Bright	Wyandt	Hill	Farguhar	Rambusch	Moore	Dyal	Howell	Ware	DiChiara
3/17	Ole Miss*	Barnett	Wyandt	DiChiara	Carlson	Rambusch	Moore	Dyal	Howell	Ware	Hill
3/18	Ole Miss*	Mullins	Dyal	DiChiara	Farguhar	Rambusch	Moore	Bello	Howell	Ware	Hill
3/19	Ole Miss*	Bright	Dyal	DiChiara	Farguhar	Rambusch	Moore	Bello	Howell	Ware	Carlson
3/12	vs. South Alabama	Barnett	Dyal	DiChiara	Farquhar	Rambusch	Moore	Bello	Howell	Ware	Carlson
3/25	at Texas A&M*	Mullins	LaRue	DiChiara	Farquhar	Rambusch	Moore	Dyal	Howell	Bello	Carlson
3/26	at Texas A&M*	Bright	LaRue	DiChiara	Foster	Rambusch	Moore	Dyal	Howell	Bello	Hill
3/27	at Texas A&M*	Sheehan	LaRue	DiChiara	Foster	Rambusch	Moore	Bello	Howell	Ware	Carlson
3/29	Jacksonville State	Armstrong	Dyal	DiChiara	Foster	Rambusch	Moore	Land	Howell	Bello	Hill
3/31	at LSU*	Mullins	LaRue	DiChiara	Foster	Rambusch	Moore	Bello	Howell	Hall	Hill
4/1	at LSU*	Bright	LaRue	DiChiara	Foster	Rambucsh	Moore	Bello	Howell	Peirce	Carlson
4/2	at LSU*	Gonzalez	LaRue	DiChiara	Foster	Rambusch	Moore	Bello	Howell	Peirce	Dyal
4/5	at UAB	Barnett	LaRue	DiChiara	Foster	Rambusch	Moore	Bello	Howell	Peirce	Carlson
4/8	Vanderbilt*	Mullins	LaRue	DiChiara	Foster	Rambusch	Moore	Bello	Howell	Peirce	Carlson
4/9	Vanderbilt*	Bright	LaRue	DiChiara	Foster	Farquhar	Moore	Peirce	Howell	Rambusch	Carlson
4/10	Vanderbilt*	Gonzalez	LaRue	DiChiara	Foster	Rambusch	Moore	Bello	Howell	Peirce	Carlson
4/12	Samford	Barnett	Wyandt	DiChiara	Foster	Rambusch	Moore	Bello	Howell	Peirce	Hill
4/14	at Mississippi State*	Mullins	LaRue	DiChiara	Foster	Rambusch	Moore	Bello	Howell	Peirce	Carlson
4/15	at Mississippi State*	Bright	LaRue	DiChiara	Foster	Rambusch	Moore	Bello	Howell	Peirce	Carlson
4/16	at Mississippi State*	Gonzalez	LaRue	DiChiara	Foster	Rambusch	Moore	Bello	Howell	Peirce	Hill
4/19	Alabama State	Barnett	Dyal	DiChiara	Farguhar	Rambusch	Moore	Ware	Howell	Peirce	Carlson
4/20	Kennesaw State	Copeland	Dyal	DiChiara	Foster	Rambusch	Moore	Carlson	Howell	Peirce	Hill
4/22	South Carolina*	Mullins	LaRue	DiChiara	Foster	Rambusch	Moore	Carlson	Howell	Peirce	Hill
4/23	South Carolina*	Bright	LaRue	DiChiara	Foster	Rambusch	Moore	Ware	Howell	Peirce	Carlson
4/24	South Carolina*	Gonzalez	LaRue	DiChiara	Foster	Rambusch	Moore	Carlson	Howell	Bello	Hill
4/26	at Jacksonville State	Barnett	LaRue	DiChiara	Foster	Rambusch	Moore	Carlson	Howell	Peirce	Hill
4/29	at Tennessee*	Mullins	LaRue	DiChiara	Foster	Rambusch	Moore	Carlson	Howell	Peirce	Hill
4/30	at Tennessee*	Bright	LaRue	DiChiara	Foster	Rambusch	Moore	Carlson	Howell	Peirce	Hill
5/1	at Tennessee*	Gonzalez	LaRue	DiChiara	Foster	Rambusch	Moore	Carlson	Howell	Peirce	Hill
5/6	Arkansas*										
5/7	Arkansas*										
5/8	Arkansas*										
F /10	-+ T										





^{5/10} at Troy 5/13 Alabama* 5/14 Alabama*

^{5/15} Alabama* 5/15 at Samford 5/19 at Kentucky* 5/20 at Kentucky* 5/21 at Kentucky*

^{* -} SEC Game



OVERALL STATS



2022 Auburn Baseball Overall Statistics for Auburn (as of May 01, 2022) (All games Sorted by Batting avg)



Record: 31-14 Home: 19-7 Away: 8-6 Neutral: 4-1 SEC: 12-9

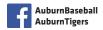
Player	avg	gp-gs	ab	r	h	2b	3b	hr	rbi	tb	slg%	bb	hp	so 9	gdp	ob%	sf	sh	sb-att	ро	а	е	fld%
17 DiChiara, Sonny	.436	41-41	133	40	58	15	0	13	40	112	.842	50	6	28	3	.597	2	0	0-0	279	16	4	.987
1 Rambusch, Blake	.362	45-45	185	40	67	9	1	3	32	87	.470	20	11	24	1	.445	4	2	13-18	27	84	5	.957
5 Howell, Kason	.302	45-45	179	38	54	15	2	2	28	79	.441	20	8	38	1	.390	3	1	9-10	110	1	2	.982
19 Carlson, Brooks	.300	33-26	110	24	33	4	0	3	19	46	.418	13	2	30	4	.384	0	0	0-0	6	0	1	.857
16 Hill, Cam	.293	31-24	92	15	27	7	0	0	16	34	.370	12	1	26	1	.377	1	0	0-1	31	1	0	1.000
4 Moore, Brody	.271	44-44	170	30	46	8	0	3	24	63	.371	19	2	27	2	.345	3	1	3-5	44	97	3	.979
7 Foster, Cole	.258	39-38	128	26	33	4	0	6	28	55	.430	20	6	33	2	.378	2	1	0-1	60	95	5	.969
8 Ware, Bryson	.238	39-22	84	21	20	8	1	1	19	33	.393	11	2	31	1	.337	1	0	4-4	42	3	0	1.000
28 LaRue, Nate	.235	32-23	85	13	20	4	0	4	21	36	.424	9	2	35	0	.307	5	1	2-2	213	18	1	.996
6 Dyal, Ryan	.225	29-27	89	23	20	4	0	4	26	36	.404	16	7	29	2	.377	2	1	0-0	135	4	2	.986
72 Moss, Brody	.333	5-0	3	0	1	0	0	0	1	1	.333	0	0	1	0	.250	1	0	0-0	0	1	0	1.000
27 Peirce, Bobby	.316	28-18	79	13	25	2	3	4	16	45	.570	6	2	20	1	.375	1	0	2-3	38	1	1	.975
2 Hall, Josh	.269	18-6	26	5	7	1	0	0	2	8	.308	5	0	10	0	.387	0	0	1-1	7	0	0	1.000
50 Wyandt, Jake	.237	20-13	38	8	9	1	0	1	12	13	.342	4	2	14	0	.333	1	1	1-1	119	11	3	.977
31 Bello, Mike	.235	31-18	68	13	16	3	0	1	8	22	.324	12	1	16	0	.358	0	1	1-1	29	0	1	.967
11 Farquhar, Garrett	.217	27-11	46	12	10	1	0	2	8	17	.370	4	3	4	1	.321	0	0	0-0	19	26	0	1.000
37 Land, Mason	.176	18-1	17	2	3	0	0	0	1	3	.176	3	1	3	0	.333	0	1	0-0	4	4	0	1.000
Brown, B.	.167	6-3	12	2	2	0	0	0	3	2	.167	2	2	7	0	.375	0	1	0-0	5	0	0	1.000
51 Burk, Luke	.125	11-0	8	1	1	0	0	0	0	1	.125	0	0	6	0	.125	0	0	0-0	18	0	0	1.000
13 Schorr, Ben	.000	2-0	1	0	0	0	0	0	0	0	.000	0	0	0	0	.000	0	0	0-0	1	0	0	1.000
Totals	.291	45	1553	326	452	86	7	47	304	693	.446	226	58	382	19	.395	26	11	36-47	1203	404	34	.979
Opponents	.252	45	1515	228	382	81	1	48	206	609	.402	180	39	458	30	.343	20	13	22-34	1157	396	39	.976

LOB - Team (392), Opp (338). DPs turned - Team (37), Opp (23). CI - Team (2), Dyal, R. 1, LaRue, N. 1, Opp (1). IBB - Team (16), DiChiara, S. 12, Dyal, R. 2, Hill, C. 1, Rambusch, B. 1, Opp (4). Picked off - Rambusch, B. 1.

(All games Sorted by Earned run avg)

Player	era	w-l	app gs	cg	sho	sv	ip	h	r	er	bb	so	2b	3b	hr	b/avg	wp	hp	bk s	fa s	sha
45 Gonzalez, Joseph	2.30	6-1	10 9	1	0/2	0	54.2	53	15	14	8	36	6	1	4	.257	3	3	0	3	2
40 Burkhalter, Blake	3.45	4-1	21 0	0	0/1	11	31.1	19	14	12	7	48	2	0	5	.171	2	3	0	1	2
29 Skipper, Carson	3.58	4-1	17 0	0	0/1	0	37.2	34	20	15	6	37	9	0	6	.239	3	2	0	2	1
20 Mullins, Hayden	3.63	2-1	11 8	0	0/0	0	34.2	23	16	14	25	43	3	0	4	.197	3	9	0	4	3
18 Barnett, Mason	4.19	2-1	13 8	0	0/0	0	38.2	37	19	18	18	50	9	0	4	.253	4	3	0	2	0
21 Bright, Trace	4.29	2-4	11 11	0	0/1	0	56.2	51	32	27	25	63	11	0	4	.239	6	2	0	1	1
28 LaRue, Nate	1.69	0-0	5 0	0	0/0	0	5.1	7	1	1	3	4	0	0	1	.318	1	0	0	0	0
46 Allsup, Chase	2.41	1-0	14 0	0	0/1	1	18.2	14	9	5	11	26	3	0	3	.206	4	4	0	3	0
54 Copeland, Konner	2.61	3-0	6 2	0	0/0	0	10.1	13	4	3	4	13	1	0	1	.325	0	0	0	0	1
41 Armstrong, John	3.00	0-0	10 0	0	0/1	0	6.0	6	6	2	6	8	1	0	0	.273	3	0	0	1	1
34 Bosse, Ben	3.86	0-0	7 0	0	0/2	0	4.2	4	3	2	2	6	0	0	0	.235	3	1	1	0	0
9 Granzow, Cade	4.91	0-0	7 0	0	0/1	0	7.1	9	4	4	4	4	2	0	1	.333	2	1	0	2	0
52 Armstrong, Jordan	5.33	3-1	12 4	0	0/1	1	25.1	31	17	15	13	38	9	0	4	.295	3	4	1	0	0
47 Sheehan, Tommy	6.43	1-0	10 3	0	0/0	1	21.0	18	16	15	16	17	5	0	1	.237	2	1	0	1	0
32 Swilling, Carson	6.75	1-2	14 0	0	0/1	0	20.0	23	15	15	11	26	7	0	3	.295	4	2	0	0	0
23 Carlson, Parker	8.59	1-1	5 0	0	0/0	0	7.1	8	7	7	3	10	1	0	3	.267	2	0	0	0	0
57 Drabick, Tyler	9.00	1-0	7 0	0	0/1	0	7.0	9	9	7	5	13	1	0	2	.310	2	2	0	0	2
43 Isbell, Chase	9.72	0-1	8 0	0	0/0	0	8.1	13	9	9	5	9	8	0	0	.342	2	1	0	0	0
22 Wade, Garrett	10.80	0-0	4 0	0	0/0	0	1.2	0	2	2	3	3	0	0	0	.000	1	0	0	0	0
16 Hill, Cam	18.00	0-0	3 0	0	0/1	0	2.0	4	4	4	1	1	0	0	2	.400	0	1	0	0	0
14 Fuller, Brooks	23.14	0-0	4 0	0	0/0	0	2.1	6	6	6	4	3	3	0	0	.462	0	0	0	0	0
Totals	4.38	31-14	45 45	1	4/4	14	401.0	382	228	195	180	458	81	1	48	.252	50	39	2	20	13
Opponents	6.65	14-31	45 45	0	1/1	3	385.2	452	326	285	226	382	86	7	47	.291	57	58	7	26	11

PB - Team (7), Dyal, R. 3, LaRue, N. 2, Wyandt, J. 2, Opp (12). Pickoffs - Team (4), Wyandt, J. 2, Mullins, H. 1, Allsup, C. 1, Opp (1). SBA/ATT - Wyandt, J. (8-12), Dyal, R. (11-12), LaRue, N. (3-9), Bright, T. (4-6), Barnett, M. (4-5), Armstrong (2-4), Skipper, C. (3-4), Allsup, C. (2-3), Swilling, C. (0-2), Mullins, H. (0-2), Gonzalez, J. (2-2), Granzow, C. (2-2), Carlson, P. (1-1), Sheehan, T. (1-1), Armstrong, J (1-1), Copeland, K. (0-1).







SEC STATS



2022 Auburn Baseball Conference statistics for Auburn (as of May 01, 2022) (SEC games only Sorted by Batting avg)



Record: 12-9 Home: 6-3 Away: 6-6 SEC: 12-9

Player	avg	gp-gs	ab	r	h	2b	3b	hr	rbi	tb	slg%	bb	hp	so	gdp	ob%	sf	sh	sb-att	ро	а	е	fld%
17 DiChiara, Sonny	.406	21-21	69	17	28	3	0	8	22	55	.797	30	1	19	3	.584	1	0	0-0	155	11	4	.976
1 Rambusch, Blake	.375	21-21	88	16	33	8	0	1	16	44	.500	10	4	12	0	.456	1	1	7-8	14	48	4	.939
7 Foster, Cole	.305	17-17	59	16	18	2	0	5	10	35	.593	8	1	17	1	.386	2	1	0-0	29	45	3	.961
27 Peirce, Bobby	.288	16-13	52	8	15	1	1	3	8	27	.519	4	0	13	1	.339	0	0	0-0	24	1	1	.962
19 Carlson, Brooks	.288	19-16	66	8	19	3	0	1	9	25	.379	8	0	16	3	.365	0	0	0-0	6	0	1	.857
5 Howell, Kason	.269	21-21	93	15	25	6	0	1	11	34	.366	7	2	23	1	.333	0	0	5-6	55	1	1	.982
31 Bello, Mike	.245	16-14	49	12	12	2	0	1	5	17	.347	7	1	12	0	.351	0	1	1-1	18	0	1	.947
4 Moore, Brody	.238	21-21	84	10	20	2	0	1	9	25	.298	7	1	13	1	.298	2	0	2-4	24	50	2	.974
28 LaRue, Nate	.230	19-18	61	9	14	4	0	4	14	30	.492	7	2	24	0	.324	1	1	1-1	158	16	1	.994
16 Hill, Cam	.214	13-10	42	4	9	3	0	0	4	12	.286	3	0	12	1	.267	0	0	0-0	0	0	0	.000
2 Hall, Josh	.333	5-1	6	2	2	0	0	0	2	2	.333	2	0	2	0	.500	0	0	0-0	4	0	0	1.000
6 Dyal, Ryan	.174	8-6	23	3	4	0	0	1	4	7	.304	5	0	9	1	.321	0	1	0-0	27	1	0	1.000
11 Farquhar, Garrett	.133	9-4	15	2	2	0	0	0	2	2	.133	1	1	2	0	.235	0	0	0-0	9	8	0	1.000
37 Land, Mason	.125	7-0	8	1	1	0	0	0	1	1	.125	0	1	2	0	.222	0	1	0-0	3	0	0	1.000
8 Ware, Bryson	.091	16-5	22	3	2	2	0	0	2	4	.182	2	0	13	1	.167	0	0	0-0	14	2	0	1.000
50 Wyandt, Jake	.000	4-1	1	0	0	0	0	0	0	0	.000	0	0	1	0	.000	0	1	0-0	10	4	2	.875
51 Burk, Luke	.000	1-0	0	0	0	0	0	0	0	0	.000	0	0	0	0	.000	0	0	0-0	1	0	0	1.000
Totals	.276	21	738	126	204	36	1	26	119	320	.434	101	14	190	13	.371	7	7	16-20	561	203	24	.970
Opponents	.296	21	744	147	220	46	0	36	134	374	.503	80	19	196	20	.372	14	6	5-16	558	191	16	.979

LOB - Team (183), Opp (156). DPs turned - Team (20), Opp (13). CI - Team (1), LaRue, N. 1. IBB - Team (10), DiChiara, S. 8, Rambusch, B. 1, Dyal, R. 1, Opp (4).

(SEC games only Sorted by Earned run avg)

Player	era	w-l	app gs	cg	sho	sv	ip	h	r	er	bb	so	2b	3b	hr b/avg	j w	рΙ	hp	bk s	sfa s	<u>sha</u>
45 Gonzalez, Joseph	2.65	4-1	5 5	1	0/1	0	37.1	38	12	11	3	21	5	0	4 .259	9	2	1	0	2	0
20 Mullins, Hayden	3.29	1-0	7 7	0	0/0	0	27.1	18	12	10	20	35	2	0	3 .196	5	3	7	0	4	2
29 Skipper, Carson	5.32	3-1	12 0	0	0/1	0	22.0	23	17	13	3	21	5	0	5 .27	L	2	2	0	1	1
21 Bright, Trace	6.42	0-4	7 7	0	0/0	0	33.2	39	28	24	17	40	9	0	4 .285	5	3	2	0	1	1
40 Burkhalter, Blake	6.60	0-1	12 0	0	0/1	8	15.0	14	12	11	6	25	1	0	5 .250)	1	1	0	1	2
28 LaRue, Nate	0.00	0-0	1 0	0	0/0	0	1.2	1	0	0	1	0	0	0	0 .167	7	1	0	0	0	0
54 Copeland, Konner	3.38	1-0	3 0	0	0/0	0	2.2	3	1	1	0	3	0	0	1 .333	3	0	0	0	0	0
46 Allsup, Chase	5.79	1-0	5 0	0	0/0	0	4.2	4	6	3	4	3	0	0	1 .235	5	1	2	0	2	0
52 Armstrong, Jordan	7.71	1-0	4 0	0	0/0	0	4.2	11	4	4	0	7	3	0	2 .478	3	1	0	1	0	0
32 Swilling, Carson	9.00	1-0	7 0	0	0/0	0	11.0	18	11	11	2	11	5	0	3 .383	3	2	2	0	0	0
18 Barnett, Mason	9.00	0-1	3 1	0	0/0	0	8.0	11	8	8	5	12	3	0	3 .333	3	3	0	0	1	0
47 Sheehan, Tommy	12.96	0-0	5 1	0	0/0	0	8.1	12	13	12	9	6	4	0	0 .364	1	0	1	0	1	0
43 Isbell, Chase	13.50	0-1	5 0	0	0/0	0	6.0	12	9	9	3	7	7	0	0 .400)	2	1	0	0	0
9 Granzow, Cade	13.50	0-0	2 0	0	0/0	0	2.0	4	3	3	3	0	2	0	1 .444	ļ	0	0	0	1	0
57 Drabick, Tyler	18.00	0-0	2 0	0	0/0	0	2.0	6	4	4	1	5	0	0	2 .500)	0	0	0	0	0
16 Hill, Cam	54.00	0-0	1 0	0	0/0	0	0.2	4	4	4	1	0	0	0	2 .667	7	0	0	0	0	0
41 Armstrong, John	99.00	0-0	1 0	0	0/0	0	0.0	2	3	2	2	0	0	0	0 1.000)	1	0	0	0	0
Totals	6.16	12-9	21 21	1	1/1	8	187.0	220	147	128	80	196	46	0	36 .29	5 :	22	19	1	14	6
Opponents	5.66	9-12	21 21	0	0/0	1	186.0	204	126	117	101	190	36	1	26 .27	5 :	20	14	2	7	7

PB - Team (5), Wyandt, J. 2, LaRue, N. 2, Dyal, R. 1, Opp (4). SBA/ATT - LaRue, N. (1-7), Dyal, R. (3-4), Wyandt, J. (1-4), Bright, T. (3-4), Swilling, C. (0-2), Skipper, C. (1-2), Mullins, H. (0-2), Armstrong (0-2), Copeland, K. (0-1), Granzow, C. (1-1), Barnett, M. (0-1), Allsup, C. (0-1).







GAME SUMMARY



2022 Auburn Baseball Games Summary for Auburn (as of May 01, 2022) (All games)



Score Auburn Oppone		ngs	1 37 30	2 38 20	3 48 12	4 33 22	5 49 24	6 36 35	7 36 43	8 35 25	9 11 14	EX 3 3		otal 326 228
	ī	Non-Co Hom Awa Nei Da Nigh vs Lei	Overa nferenc	ee ee es ee ee ee ee ee	31-14 12-9 19-1 19-1 8-6 4-1 12-8 19-6 25-1	9 5 7 6 1 8 6 3				Afte	t r 7 le t r 8 le t	eadin railin tie eadin railin tie eadin railin tie	9 9 9 9 9 9 9	22-3 4-7 5-4 24-2 4-9 2-2 26-2 3-10 1-1
		2+	hom hom	ne ru e run	n IS	12-6 7-3 12-5								
		Scoring	Shutoul 0-2 rur 3-5 rur	ıs		Оρ			hon 2	ne ru + HR	n .s	17-2 9-5 5-7		
	Or	1	6-9 rur 10+ rur 0-2 rur				1	error error	r	14-3 15-10 2-1				
	Οţ		3-5 rur 6-9 rur 10+ rur	IS IS	15-0 10-0 5-3 1-5	5 3				o. ma	1	. erro	r	13-6 9-8 9-0
	0	red in 1 pp. scor Sco Opp. sco	ed in 1s ores firs	st st	10-4 12-7 16-3 15-13	7 3		ı		out-hit hit by H	opp		nţ	20-4 7-9 4-1
Record Runs W-L	d when 0 0-1	team s 1 0-0	cores: 2 2-3	3 1-2	4 3-		5 1-1		5 -2	7 1-0		3 -1	9 1-0	10+ 12-0
Record Runs W-L	d when 0 4-0	oppon 1 8-0	ent sco 2 3-0	3 3-1	4 3-		5 4-4		5 -0	7 2-1		3 -0	9 1-2	10+ 1-5
Record Inn. W-L	1 8-3	leading 2 15-3	g after 3 19-3	4 21-1	5 26		6 22-3		7 2	8 26-2				
Record Inn. W-L	d when 1 9-6	trailing 2 9-7	3 after: 3 5-8	4 5-9	5 2-1		6 4-7		7 -9	8 3-10				
Record Inn. W-L	d when 1 14-5	tied af 2 7-4	ter: 3 7-3	4 5-4	5 3-		6 5-4		7 -2	8 1-1				

Current losing streak: 1 Longest winning streak: 7 Longest losing streak: 2

Home attendance : 92243 (26 dates avg = 3547) Away attendance : 110750 (19 dates avg = 5828) Total attendance: 202993 (45 dates avg = 4510)







CAREER vs ARKANSAS



Individual Career History vs Arkansas



								Barn	ett, N	/as	on											
<u>Year</u>	avg	gp-gs	ab	Г	h	2b	3b	hr	rbi t	b sl	g%	bb	hbp	SO (gdp	ob%	sf sh	sb-a	itt	po	а	e fld%
Year	ега	w-l	арр	qs.	cq	sho	SV	ip	h	Г	er	bb	SO	2b	3b	hr	bf	bavg	wp	hbp	bk	sfa sha
2021	3.38	0-0	2	0	0	0/0	1	2.2		1	1	6	0		0	0	14	.286	0	0	0	1 0
TOTAL	3.38	0-0	2	0	0	0/0	1	2.2		1	1	6	0		0	0	14	.286	0	0	0	1 0
								Briç	ght, T	rac	е											
Year	avg	gp-gs	ab	г	h	2b	3b	hr	rbi t	b sl	g %	bb	hbp	SO (gdp	ob%	sf sh	n sb-a	itt	ро	а	e fld%
Year	ега	W - l	арр	gs	cg	sho	SV	ip		r	er	bb	S 0		3b	hr	bf			hbp	b k	sfa sha
2021 TOTAL	21.60 21.60	0-1 0-1	2	0	0	0/0 0/0	0	1.2 1.2	5 5	4 4	4	1 1	2		0	0	11 11	.500 .500	0	0	0	0 0
TOTAL	21.00	0-1	۷	U		070					ake				U	U		.500	U	U	U	0 0
							L	<u>Burkh</u>	laitei	, DT	are											
Year	avg	gp-gs	ab	٢	h	2b	3b	hr	rbi t	b sl	g %	bb	hbp	SO (gdp	ob%	sf sh	sb-a	tt	ро	а	e fld%
Year	ега	w-l	app	qs.	cq	sho	SV	ip	h	г	er	bb	SO	2b	3b	hr	hf	bavg	WD	hbp	bk	sfa sha
2021	0.00	0-0	1	0	0	0/0	0	0.2	0	0	0	1	0		0	0	4	.000	1	1	0	0 0
TOTAL	0.00	0-0	1	0	0	0/0	0	0.2		0	0	1	0	0	0	0	4	.000	1	1	0	0 0
								Dy	al R	yan												
									01711	<i>j</i> ω												
Year	avg	gp-gs	ab	Г	h	2b	3b				g %		hbp		gdp	ob%	sf sh			ро	а	e fld%
2021 TOTAL	.000	2-1 2-1	2	0	0	0	0	0			00	2	0	1 1	0	.500	0 0			5 5	1 1	0 1.000
TOTAL	.000	2-1	2	U	U	U	U	U	U	0 .0	00	2	U	ı	U	.500	0 (0-0	,	5	1	0 1.000
								Fulle	er, Br	001	(S											
Year	avq	ap-as	ab	Г	h	2b	3b	hr	rbi t	b sl	g %	bb	hbp	SO (qbp	ob%	sf sh	n sb-a	itt	po	а	e fld%
2019	.000	0-0	0	0	0	0	0	0	0	0 .0	00	0	0	0	0	.000	0 0	0-0)	0	1	0 1.000
TOTAL	.000	0-0	0	0	0	0	0	0	0	0 .0	00	0	0	0	0	.000	0 0	0-0)	0	1	0 1.000
Year	ега	w-l	арр	gs	cg	sho	SV	ip	h	г	ег	bb	S0	2b	3b	hr	bf	bavg	wp	hbp	bk	sfa sha
2019	5.40	0-0	1	1	0	0/0	0	3.1	3	3	2	4	4	0	1	0	18	.250	0	0	0	1 1
2021	0.00	0-0	1	0	0	0/0	0	0.0	0	0	0	1	0		0	0	1	.000	1	0	0	0 0
TOTAL	5.40	0-0	2	1	0	0/0	0	3.1	3	3	2	5	4	0	1	0	19	.250	1	0	0	1 1
							(Gonza	alez, .	Jos	eph	1										
Year	avg	gp-gs	ab	Г	h	2b	3b	hr	rbi t	b sl	g %	bb	hbp	SO (gdp	ob%	sf sh	n sb-a	ıtt	ро	а	e fld%
2021	.000	0-0	0	0	0	0	0	0			00	0	0	0	0	.000	0 0			0	1	0 1.000
TOTAL	.000	0-0	0	0	0	0	0	0	0	0.0	00	0	0	0	0	.000	0 0	0-0)	0	1	0 1.000
Year	ега	W -	арр	gs	cg	sho	SV	ip	h	Г	ег	bb	SO	2b	3b	hr	bf	bavg	wp	hbp	bk	sfa sha
2021	3.60	0-0	1	1	0	0/0	0	5.0	2	2	2	5	1	0	0	0	21	.133	0	1	0	0 0
TOTAL	3.60	0-0	1	1	0	0/0	0	5.0	2	2	2	5	1	0	0	0	21	.133	0	1	0	0 0







CAREER vs ARKANSAS



Individual Career History vs Arkansas



								ŀ	Hill,	Са	m													
Year	avq	ap-as	ab	r	h	2b	3b	hr	rbi	tb	slg%	hh	hbp	SO	gdp	ob%	sf	s h	sb-att		po	а	е	fld%
2021	.000	1-1	4	0	0	0	0	0	0	0			0	1	0	.000	0	0	0-0		0	0	0	.000
TOTAL	.000	1-1	4	0	0	0	0	0	0	0			0	1	0	.000	0	0	0-0		0	0		.000
								Но	well	, Ka	ason													
Year	avq	qp-qs	ab	r	h	2b	3b	hr	rbi	th	slg%	bb	hbp	SO	gdp	ob%	sf	sh	sb-att		po	а	٩	fld%
2019	.182	3-3	11	0	2	0	0	0	0		.182		0	3	1	.400	0	1	0-0		9	0		.000
2021	.091	3-3	11	1	1	0	0	0	0	1		0	0	3	0	.091	0	1	0-0		14	0		.000
TOTAL	.136	6-6	22	1	3	0	0	0	0	3			0	6	1	.269	0	2	0-0		23	0		.000
								La	Ru	e, N	ate													
Year	avg	gp-gs	ab	r	h	2b	3b	hr	rbi	tb	sIg%	bb	hbp	SO	gdp	ob%	sf	sh	sb-att	t	ро	а	е	fld%
2021	.000	2-2	5	0	0	0	0	0	1	0	.000	1	0	3	0	.143	1	0	0-0		8	0	0 1	.000
TOTAL	.000	2-2	5	0	0	0	0	0	1	0	.000	1	0	3	0	.143	1	0	0-0		8	0	0 1	.000
								Мо	ore	, Br	ody													
Year	avg	gp-gs	ab	r	h	2b	3b	hr	rbi	tb	sIg%	bb	hbp	S0	gdp	ob%	sf	sh	sb-att	t	ро	а	е	fld%
2019	.000	1-0	1	0	0	0	0	0	0	0	.000	0	0	0	1	.000	0	0	0-0		0	0	0	.000
2021	.462	3-3	13	2	6	1	0	1	1	10	.769	0	0	2	0	.462	0	0	0-0		5	15	0 1	.000
TOTAL	.429	4-3	14	2	6	1	0	1	1	10	.714	0	0	2	1	.429	0	0	0-0		5	15	0 1	.000
								Skip	per	·, Ca	arsor	1												
Year	avg	gp-gs	ab	r	h	2b	3b	hr	rbi	tb	sIg%	bb	hbp	SO	gdp	ob%	sf	sh	sb-att	t	ро	а	е	fld%
2019	.000	0-0	0	0	0	0	0	0	0	0	.000	0	0	0	0	.000	0	0	0-0		0	1	0 1	.000
TOTAL	.000	0-0	0	0	0	0	0	0	0	0	.000	0	0	0	0	.000	0	0	0-0		0	1	0 1	.000
Year	era	W -	арр	gs	cg	sho	SV	j	р	h	r e	er bl	b so	21	3 t	hr	ŀ	bf	bavg	wp	hbp	bk	sfa	sha
2019	12.27	0-1	2	0	0	0/0	0	3.		4			3 4) 1		1	8	.267	0	0	0	0	0
2021	6.00	0-0	2	0	0	0/0	0	3.		3			1 2) (.250	0	1	0	0	0
TOTAL	9.45	0-1	4	0	0	0/0	0	6.	2	7	7	7	4 6	i () 1	2	3	2	.259	0	1	0	0	0
								Swil	ling	ı, Ca	arsoi	1												
Year	avg	gp-gs	ab	ſ	h	2b	3b	hr	rbi	tb	sIg%	bb	hbp	SO	gdp	ob%	sf	sh	sb-att	t	ро	а	e	fld%
Year	era	W -	арр	gs	cg	sho	SV	i	р	h	r e	er bl	b so	21	o 3t	hr	ı	bf	bavg	wp	hbp	bk	sfa	sha
2021	13.50	0-1	1	0	0	0/0	0	0.	2	0	1	1 :	2 0	() (0		4	.000	1	0	0	0	0
TOTAL	13.50	0-1	1	0	0	0/0	0	0.	2	0	1	1 :	2 0	() (0		4	.000	1	0	0	0	0





CAREER vs ARKANSAS



Individual Career History vs Arkansas



								Wa	de,	Ga	rret														
Year	avg	gp-gs	ab	r	h	2b	3b	hr	rbi	tb	slg	% ł	ob I	hbp	S0	gdp	ob%	sf s	sh s	sb-att	t	ро	а	е	fld%
Year	era	w-l	арр	gs	cg	sho	SV	i	р	h	٢	er	bb	SO	2b	3 b	hr	b	f ba	avg	wp	hbp	bk	sfa	sha
2019	0.00	0-0	1	0	0	0/0	0	1.	0	1	0	0	1	2	1	0	0	5	.2	50	1	0	0	0	0
TOTAL	0.00	0-0	1	0	0	0/0	0	1.	0	1	0	0	1	2	1	0	0	5	.2	50	1	0	0	0	0
								Wa	ire,	Bry	son														
Year	avg	gp-gs	ab	٢	h	2b	3b	hr	rbi	tb	slg	% t	ob I	hbp	SO	gdp	ob%	sf s	sh s	sb-att	t	ро	а	е	fld%
2021	.000	2-2	7	0	0	0	0	0	0	0	.00	0	1	0	3	0	.125	0	0	0-0		0	0	0	.000
TOTAL	.000	2-2	7	0	0	0	0	0	0	0	.00	0	1	0	3	0	.125	0	0	0-0		0	0	0	.000





TV/RADIO ROSTER



1 BLAKE RAMBUSCH



2 JOSH HALL



4 BRODY MOORE



5 KASON HOWELL



6 RYAN DYAL



7 COLE FOSTER



8 BRYSON WARE



9 CADE GRANZOW



11 GARRETT FARQUHAR



13 BEN SCHORR



14 BROOKS FULLER



16 CAM HILL



17 SONNY DICHIARA



18 MASON BARNETT



19 BROOKS CARLSON



20 HAYDEN MULLINS



21 TRACE BRIGHT



22 GARRETT WADE



23 PARKER CARLSON



27 BOBBY PEIRCE



28 NATE LARUE



29 CARSON SKIPPER



31 MIKE BELLO



32 CARSON SWILLING



34 BEN BOSSE



37 MASON LAND



40 BLAKE BURKHALTER



41 JOHN ARMSTRONG



43 CHASE ISBELL



44 GRANT NEWTON



45 JOSEPH GONZALEZ



46 CHASE ALLSUP



47 TOMMY SHEEHAN



50 JAKE WYANDT



51 LUKE BURK



52 JORDAN ARMSTRONG



54 KONNER COPELAND



57 TYLER DRABICK



72 BRODY MOSS



30 BUTCH THOMPSON



39 GABE GROSS



15 TIM HUDSON



