6 COLLEGE WORLD SERIES • 27 CONFERENCE CHAMPIONSHIPS • 1 NATIONAL CHAMPIONSHIP

2022 BASEBALL GAME NOTES

2022 Schedule

| FEBRU | ARY (6-1) | |
|---------|-------------------------------|-------------|
| 18 | at Nicholls State | W, 12-1 (7) |
| 19 | at Nicholls State | W, 14-2 (7) |
| 20 | at Nicholls State | L, 8-9 |
| 21 | at Nicholls State | W, 7-4 |
| 23 | at Southern | W, 19-8 |
| 25 | at Louisiana-Monroe | W, 4-3 |
| 26 | at Louisiana-Monroe | Canceled |
| 27 | at Louisiana-Monroe | W, 4-2 |
| MARCH | [6-4] | |
| 4 | TARLETON STATE | W, 6-5 |
| 5 | TARLETON STATE | W, 9-1 |
| 6 | TARLETON STATE | W, 11-6 |
| 9 | GONZAGA | L, 5-10 |
| 12 | vs. San Fransisco | W, 4-1 |
| 13 | at Arizona State | W, 6-4 |
| 15 | SAINT LOUIS | W, 18-4 |
| 18 | at Vanderbilt* | L, 2-15 |
| 19 | at Vanderbilt* | L, O-6 |
| 20 | at Vanderbilt* | L, 4-7 |
| 25 | ARKANSAS* | 6 PM |
| 26 | ARKANSAS* | 2 PM |
| 27 | ARKANSAS* | 1 PM |
| 29 | vs. Illinois (St. Louis, Mo.) | 6 PM |
| 30 | SIUE | 6 PM |
| APRIL (| 0-0) | |
| 1 | SOUTH CAROLINA* | 6 PM |
| 2 | SOUTH CAROLINA* | 2 PM |
| 3 | SOUTH CAROLINA* | 1 PM |
| 6 | KANSAS | 7 PM |
| 8 | at Tennessee* | 5:30 PM |
| 9 | at Tennessee* | 6 PM |
| 10 | at Tennessee* | 12 PM |
| 12 | WESTERN ILLINDIS | 6 PM |
| 14 | KENTUCKY* | 7 PM |
| 15 | KENTUCKY* | 6 PM |
| 16 | KENTUCKY* | 1 PM |
| 19 | MISSOURI STATE | 6 PM |
| 22 | at LSU* | 7 PM |
| 23 | at LSU* | 6:30 PM |
| 24 | at LSU* | 1 PM |
| 26 | at Missouri State | 6:30 PM |
| 29 | MISSISSIPPI STATE* | 6 PM |
| 30 | MISSISSIPPI STATE* | 2 PM |
| MAY (D- | -0) | |
| 1 | MISSISSIPPI STATE* | 2 PM |
| 3 | SEMO | 6 PM |
| 6 | at Ole Miss* | 6:30 PM |
| 7 | at Ole Miss* | 6 PM |
| 8 | at Ole Miss* | 1 PM |
| 13 | FLORIDA* | 6 PM |
| 14 | FLORIDA* | 2 PM |
| 15 | FLORIDA* | 1 PM |
| 17 | at Kansas | 6 PM |
| 19 | at Georgia* | 5:30 PM |
| 20 | at Georgia* | 5:30 PM |
| 21 | at Georgia* | 1 PM |
| | | |

SEC BASEBALL TOURNAMENT

24-29 Hoover Ala

TIGER TALES

TY WILMSMEYER || OF || Springfield, Mo.

• Wilmsmeyer continued his strong start to the season with a 4-for-10 weekend at Vanderbilt.

 The CF is hitting .361 on the season. aood for second on the club.

| M | arch 25-27 • Taylor S | Stadium • Columb | ia, Mo. | |
|-------------------------|-----------------------|------------------------|------------------------|-------------------|
| MIS | SOURI | AR | | |
| | GERS | RAZI | DRBACKS | |
| Record | 12-5, O-3 SEC | Record | | |
| Head Coach | Steve Bieser | Head Coach | Dave Van Horn | $\mathbf{\nabla}$ |
| Record at MU | 142-113-1 (6th) | School Record | | |
| Career Record | 280-210-1 (9th) | Career Record | 1086-562 (28th) | |
| WATCH | LISTEN | | SERIES | |
| | LIGIEN | | OLIVIEO | |
| SEC NETWORK + | KTGR 105.1 & 100 |).5 FM 1580 AM | ALL-TIME | 31-28-1 |
| Friday and Sunday | TALENT | TALENT | | 7-13 |
| SEC NETWORK | Tex Little | | IN COLUMBIA | 14-8 |
| Saturday | Matt Michaels | | LAST MEETING L, | 3-2 3/17/2019 |
| | | | | |
| | | | PITCHING PR | UBABLES |
| FRIDAY | SATL | IRDAY | SUNDA | Y |
| MIZ RHP Spencer Miles | MIZ TBA | | MIZ RHP Austin Maroz | |
| 17.1 IP, 2-1, 5.19 ERA | | | | O ERA |
| ARK RHP Connor Noland | ARK LHP Hagen S | mith | ARK RHP Jaxon Wiggi | ns |
| 29.1 IP, 3-1, 3.07 ERA | | 26.1 IP, 4-1, 3.08 ERA | | 38 ERA |
| | | | LEA | DING OFF |

SERIES BUSINESS

· Mizzou and Arkansas meet for the 65th time in Friday's series opener at Taylor Stadium. The all-time series is as tight as can be with the Tigers posting a 31-28-1 mark against the Razorbacks.

- Mizzou is actually 35-28-1 all-time in on-field results, but four Tiger wins were later vacated.
- Arkansas has won four straight in the series, including a sweep in 2019. Each of those four games have been decided by two runs or less, including three one-run games.
- In Columbia, the Tigers are 14-8 all-time against Arkansas.

LAST TIME OUT

- Mizzou struggled in Nashville to start SEC action as No. 4 Vanderbilt swept the Tigers.
- Josh Day and Luke Mann each homered in the series, but the Tigers were held to just .160 hitting as a team.
- Ty Wilmsmeyer finished the weekend 4-for-10 at the plate to lead Mizzou while Mike Coletta went 2-for-6 with a pair of RBI.

FINALLY HOME

- · Mizzou enters its most significant home stand of the season with eight of the next nine contests at Taylor Stadium over the course of two weeks.
- The lone outlier is a neutral site Braggin' Rights matchup with Illinois in Sauget, Ill., at the home of the Gateway Grizzlies.
- The back-to-back home SEC series against Arkansas and South Carolina mark the only consecutive home or road conference series of the season. The Tigers will alternate home/road weekends for the remainder of the year.

| | | | | | | | | PROB/ | ABLE | ST/ | ARTE | RS |
|-----|------------------------|-----|------|-----|-------|---------------------|-------|-------|------|-----|------|-----|
| NO. | NAME (B/T) | POS | нт | wт | YR | HOMETOWN | OPS | GP-GS | R | н | RBI | SB |
| З | Tre Morris (R/R) | С | 5-10 | 190 | Sr. | Columbia, Mo. | .622 | 13-12 | 5 | 13 | 9 | 2-2 |
| 26 | Torin Montgomery (R/R) | 1B | 6-3 | 230 | Jr. | Kirkland, Wash. | .942 | 16-16 | 15 | 20 | 14 | 3-3 |
| 19 | Trevor Austin (R/R) | 2B | 5-10 | 188 | So. | Jefferson City, Mo. | .682 | 15-13 | 13 | 8 | 6 | 3-3 |
| 5 | Josh Day (R/R) | SS | 6-2 | 200 | Sr. | Natchez, Miss. | 1.074 | 17-17 | 19 | 21 | 12 | 4-5 |
| 11 | Luke Mann (L/R) | 3B | 6-2 | 200 | R-Jr. | St. Louis, Mo. | .749 | 17-17 | 16 | 14 | 9 | 4-4 |
| 7 | Ross Lovich (R/R) | LF | 6-0 | 170 | So. | Overland Park, Kan | .926 | 17-17 | 14 | 21 | 12 | 6-7 |
| 9 | Ty Wilmsmeyer (R/R) | CF | 6-1 | 185 | Jr. | Springfield, Mo. | 824 | 17-17 | 10 | 22 | 9 | 5-5 |
| 27 | Carlos Peña (L/R) | RF | 6-2 | 215 | Fr. | Bayside, N.Y. | .778 | 15-12 | 9 | 12 | 12 | 2-3 |
| 42 | Fox Leum (L/L) | DH | 6-2 | 230 | Gr. | Excelsior, Minn. | .708 | 11-7 | 4 | 7 | 3 | 1-1 |
| | | | | | | | | | | | | |



Mizzou Athletics is celebrating its 10th season as member of the SEC in 2021-22.



The 2022 season represents Missouri's 129th season of collegiate baseball. The Tigers' program officially began in 1891 but baseball at Mizzou can be traced back to as early as 1868.

MEDIA INFORMATION

CREDENTIALS

Media credentials will be issued to members of the working media only. Children, spouses and other nonworkers are prohibited. Media members should request credentials by emailing Jacob Bell at least one calendar day prior to each midweek game or weekend series. All credentials will be available for pickup at the main gate to Taylor Stadium.

INTERVIEW POLICY

2022 Mizzou baseball media availabilities and postgame press conference. Missouri head coach Steve Bieser and select player(s) will be made available to the media following each home game at Taylor Stadium.

Postgame Interviews will be conducted in the team video room, located in the indoor facility down the left field line. Media members should meet a member of the Mizzou communications staff at the indoor facility entrance behind the left field concourse.

INTERNET/WIFI

High speed wireless Internet is available throughout Taylor Stadium. Ethernet lines are provided for visiting radio broadcasts. WiFi login information is available in the Taylor Stadium pressbox.

STATS/ROSTERS/NOTES

Mizzou baseball information, including stats, box scores, team rosters and game notes are available at MUTigers. com/BaseNotes. In an effort to limit our waste, hard copies WILL NOT be distributed to media in attendance.

Starting lineups and live stats are available through Mizzou.Statbroadcast.com.

MIZZOU COMMUNICATIONS

Jacob Bell

Assistant Director of Strategic Communications

Office Phone: 573-884-8519 Cell Phone: 573-825-6937 Email: j.bell@missouri.edu

Vince Lewis

Student Assistant

FOLLOW THE TIGERS

Website MUTigers.com

Twitter @MizzouBaseball

IG @Missouri_Baseball

Facebook MizzouBaseball

2022 MIZZOU BASEBALL ROSTER

| 2 Mike Coletta C 5-11 200 R/R Sr. Flushing, NY./ Connors State CC 3 Tre Morris C 5-10 190 R/R Sr. Columbia, Mo. / Battle HS 4 Nandre DE Sedas INF 6-2 200 S/R Sr. Panama City, Panama / Firdida State 5 Josh Day INF 6-2 200 R/R Sr. Natchez, Miss. / Copiah Lincoln CC 6 Dexter Swims INF 6-2 200 R/R Sr. Natchez, Miss. / Copiah Lincoln CM 7 Ross Lovich DF 6-0 170 L/L So. Overland Park, Kan. / Blue Valley West HS 8 Spencer Miles RHP 6-3 170 L/R RS-Jr. Sc. Luicoln, Mo. / Lincoln HS 11 Luke Mann INF 6-3 170 R/R So. Willard, Mo. / Willard HS 12 Justin Colon INF 6-3 170 R/R So. Willard, Mo. / Willard HS 13 | No. | Name | Pos. | B/T | Ht. | Wt. | Yr. | Hometown / Last School |
|--|-----|------------------|------|------|-----|-----|--------|---|
| 3 Tre Morris C 5-10 190 R/R Sr. Columbia, Mo. / Battle HS 4 Nander De Sedas INF 6-2 200 S/R Jr. Panama City, Panama / Florida State 5 Josh Day INF 6-2 200 R/R Sr. Natchez, Miss. / Cajubia Lincoin, Col 6 Dexter Swims INF 5-10 180 R/R Jr. St. Louis, Mo. / Missouri Southern 7 Ross Lovich OF 6-0 170 L/L So. Overland Park, Kan. / Blue Valley West HS 9 Ty Wilmsmeyer OF 6-1 185 R/R Jr. Columbia, Mo. / Kok Bridge HS 10 Jackson Beaman OF 6-1 205 R/R So. Ultrol, Montverde Academy 11 Luke Mann INF 6-2 200 L/R Rs. //r St. Louis, Mo. / Vilante, MO. / Wilard MS. 12 Justin Colon INF 6-2 240 R/R So. Willard, Mo. / Moltwillard MS. 14 <td></td> <td>Juju Stevens</td> <td>OF</td> <td>6-0</td> <td>180</td> <td>R/R</td> <td>Fr.</td> <td>Woodbridge, Conn. / Amity HS</td> | | Juju Stevens | OF | 6-0 | 180 | R/R | Fr. | Woodbridge, Conn. / Amity HS |
| 4 Nander De Sedas INF 6-2 200 S/R Jr. Panama City, Panama / Florida State 5 Josh Day INF 6-2 200 R/R Sr. Natchez, Miss. / Capiah Lincoin CC 6 Dexter Swims INF 6-3 100 R/R Sr. Natchez, Miss. / Capiah Lincoin CC 7 Ross Lovich DF 6-0 170 L/L So. Diverland Park, Kan. / Blue Valley West HS 8 Spencer Miles RHP 6-3 180 R/R Jr. Springfield, Mo. / Nock Bridge HS 10 Jackson Beaman DF 6-1 185 R/R So. Lincoin, Mo. / Lincoin HS 11 Luke Man INF 6-2 200 L/R RS-Jr. St. Louis, Mo. / Vianney HS 12 Justin Colon INF 6-3 170 R/R So. Willard, Mo. / Willard HS 14 Isaiah Frost DF 5-11 190 L/L Fr. Louis, Mo. / MarqHS 14 Isaiah F | 2 | Mike Coletta | С | 5-11 | 200 | R/R | Sr. | Flushing, N.Y. / Connors State CC |
| 5 Jash Day INF 6-2 200 R/R Sr. Natchez, Miss. / Copiah Lincoln CC 6 Dexter Swims INF 5-10 180 R/R Jr. St. Louis, Mo. / Missouri Southern 7 Ross Lovich OF 6-0 170 L/L So. Overland Park, Kon. / Blue Valley West HS 8 Spencer Miles RHP 6-3 180 R/R Jr. Columbia, Mo. / Rock Bridge HS 9 Ty Wilmsmeyer OF 6-1 205 R/R So. Lincoln, Mo. / Lincoln HS 11 Luke Mann INF 6-2 200 L/R RS-Jr. St. Louis, Mo. / Vianney HS 12 Justin Colon INF 6-3 170 R/R Fr. Carolina, Puerto Rico / Montverde Academy 13 Garrett Rice INF 6-3 170 R/R So. Willard, Mo. / Mult Marshall HS 14 Isala Acoban C 6-0 185 R/R Fr. Su Louis, Mo. / Marguet HS 14 < | З | Tre Morris | С | 5-10 | 190 | R/R | Sr. | Columbia, Mo. / Battle HS |
| 6 Dexter Swims INF 5-10 180 R/R Jr. St. Louis, Mo. / Missouri Southern 7 Ross Lovich OF 6-0 170 L/L So. Dverland Park, Kan. / Blue Valley West HS 8 Spencer Miles RHP 6-3 180 R/R Jr. Columbia, Mo. / Rock Bridge HS 9 Ty Wilmsmeyer OF 6-1 205 R/R So. Lincoln, Mo. / Linney HS 10 Jackson Beaman OF 6-1 205 R/R So. Lincoln, Mo. / Vianney HS 11 Luke Mann INF 6-2 200 L/R RS-Jr. Carolina, Puerto Rico / Montverde Academy 13 Garrett Rice INF 6-2 240 R/R So. Willard, Mo. / Villard HS 14 Isalah Frost OF 5-11 190 L/L Fr. Carolina, Puerto Rico / Montverde Academy 18 Shea Pedersen RHP 6-6 227 R/R Jr. Carolina, No. / ViandetBS 19 | 4 | Nander De Sedas | INF | 6-2 | 200 | S/R | Jr. | Panama City, Panama / Florida State |
| 7 Ross Lovich DF 6-0 170 L/L So. Dverland Park, Kan. / Blue Valley West HS 8 Spencer Miles RHP 6-3 180 R/R Jr. Columbia, Mo. / Rock Bridge HS 10 Jackson Beaman DF 6-1 205 R/R So. Lincoln, Mo. / Lincoln HS 11 Luke Mann INF 6-2 200 L/R RS-Jr. St. Louis, Mo. / Vianney HS 12 Justin Colon INF 6-2 240 R/R Fr. Carolina, Puerto Rico / Montverde Academy 13 Garrett Rice INF 6-2 240 R/R So. Willard, Mo. / Willard HS 14 Isalah Frost DF 5-11 190 L/L Fr. Carolina, Puerto Rico / Montverde Academy 17 Ben Pedersen RHP 6-60 185 R/R Fr. St. Louis, Mo. / Helias HS 18 Shee McGahan C 6-0 182 L/L So. St. Louis, Mo. / AraytetthS 23 | 5 | Josh Day | INF | 6-2 | 200 | R/R | Sr. | Natchez, Miss. / Copiah Lincoln CC |
| B Spencer Miles RHP 6-3 180 R/R Jr. Columbia, Mo. / Rock Bridge HS 9 Ty Wilmsmeyer DF 6-1 185 R/R Jr. Springfield, Mo. / Rock Bridge HS 10 Jackson Beaman DF 6-1 125 R/R So. Lincoln M. J. (Jincoln HS 11 Luke Mann INF 6-2 200 L/R RS-Jr. St. Louis, Mo. / Vianney HS 12 Justin Colon INF 6-3 170 R/R Fr. Carolina, Puerto Rice / Montverde Academy 13 Garret Rice INF 6-2 240 R/R So. Willindt MS 14 Isaiah Frost OF 5-11 190 L/L Fr. Lee's Summit, Mo. / Jubuth Marshall HS 18 Shea McGahan C 6-0 185 R/R Fr. St. Louis, Mo. / Indiperderph HS 19 Trevor Austin INF 5-10 188 R/R So. Justin, Canada / Northwest Florida State 20 <td< td=""><td>6</td><td>Dexter Swims</td><td>INF</td><td>5-10</td><td>180</td><td>R/R</td><td>Jr.</td><td>St. Louis, Mo. / Missouri Southern</td></td<> | 6 | Dexter Swims | INF | 5-10 | 180 | R/R | Jr. | St. Louis, Mo. / Missouri Southern |
| 9 Ty Wilmsmeyer 0F 6-1 185 R/R Jr. Springfield, Mo. / Glendale HS 10 Jackson Beaman 0F 6-1 205 R/R So. Lincoln, Mo. / Lincoln HS 11 Luke Mann INF 6-2 200 L/R RS-Jr. St. Louis, Mo. / Vianey HS 12 Justin Colon INF 6-2 240 R/R So. Willard, Mo. / Willard HS 13 Garrett Rice INF 6-2 240 R/R So. Willard, Mo. / Villard HS 14 Isaiah Frost DF 5-11 190 L/L Fr. Lee's Summit, Mo. / Blue Springs South 17 Ben Pedersen RHP 6-6 185 R/R Fr. Garoth, Mo. / Marquette HS 19 Trevor Austin INF 5-10 188 R/R So. So. St. Louis, Mo. / Marquette HS 24 Hector Mangual INF 6-3 230 R/R So. Loces Creek, Mo. / Fatima HS 25 <t< td=""><td>7</td><td>Ross Lovich</td><td>OF</td><td>6-0</td><td>170</td><td>L/L</td><td>So.</td><td>Overland Park, Kan. / Blue Valley West HS</td></t<> | 7 | Ross Lovich | OF | 6-0 | 170 | L/L | So. | Overland Park, Kan. / Blue Valley West HS |
| 10 Jackson Beaman 0F 6-1 205 R/R So. Lincoln, Mo. / Lincoln HS 11 Luke Mann INF 6-2 200 L/R RS-Jr. St. Louis, Mo. / Vianey HS 12 Justin Colon INF 6-3 170 R/R Fr. Carolina, Puerto Rico / Montverde Academy 13 Garrett Rice INF 6-2 240 R/R So. Willard, Mo. / Willard HS 14 Isaich Frost DF 5-11 190 L/L Fr. Lee's Summit, Mo. / Bue Springs South 17 Ben Pedersen RHP 6-6 227 R/R Jr. Duluth, Minn. / Duluth Marshall HS 18 Shea McGahan C 6-0 185 R/R So. Jefferson City, Mo. / Helias HS 20 Jacob Kush RHP 5-10 175 R/R So. St. Louis, Mo. / Marquette HS 21 Hector Mangual INF 6-3 230 R/R So. Loose Creek, Mo. / Fatima HS 26 <td< td=""><td>8</td><td>Spencer Miles</td><td>RHP</td><td>6-3</td><td>180</td><td>R/R</td><td>Jr.</td><td>Columbia, Mo. / Rock Bridge HS</td></td<> | 8 | Spencer Miles | RHP | 6-3 | 180 | R/R | Jr. | Columbia, Mo. / Rock Bridge HS |
| 11 Luke Mann INF 6-2 200 L/R RS-Jr. St. Louis, Mo. / Vianney HS 12 Justin Colon INF 6-3 170 R/R Fr. Carolina, Puerto Rico / Montverde Academy 13 Garrett Rice INF 6-2 240 R/R So. Willard, Mo. / Willard HS 14 Isalah Frost OF 5-11 190 L/L Fr. Lee's Summit, Mo. / Bue Springs South 17 Ben Pedersen RHP 6-6 227 R/R Jr. Duluth, Minn. / Duluth Marshall HS 18 Shea McGahan C 6-0 188 R/R So. Jefferson City, Mo. / Helias HS 20 Jacob Kush RHP 5-10 175 R/R Sr. Guelph, Ontario, Canada / Northwest Florida State 23 Ian Lohse LHP 6-0 182 L/L So. St. Louis, Mo. / Helias HS 24 Hector Mangual INF 6-3 230 R/R Jr. Kirkland, Wash. / Boise State | 9 | Ty Wilmsmeyer | OF | 6-1 | 185 | R/R | Jr. | Springfield, Mo. / Glendale HS |
| 12 Justin Colon INF 6-3 170 R/R Fr. Carolina, Puerto Rico / Montverde Academy 13 Garrett Rice INF 6-2 240 R/R So. Willard, Mo. / Willard HS 14 Isaiah Frost DF 5-11 190 L/L Fr. Lee's Summit, Mo. / Blue Springs South 17 Ben Pedersen RHP 6-6 227 R/R Jr. Duluth, Minn. / Duluth Marshall HS 18 Shea McGahan C 6-0 185 R/R Fr. St. Louis, Mo. / Lindbergh HS 19 Trevor Austin INF 5-10 186 R/R So. Jefferson City, Mo. / Heilas HS 20 Jacob Kush RHP 6-10 182 L/L So. St. Louis, Mo. / Marquette HS 21 Ian Lohse LHP 6-0 182 L/L So. Lose Creek, Mo. / Fatima HS 24 Hector Mangual INF 6-3 230 R/R So. Lose Creek, Mo. / Fatima HS 24 | 10 | Jackson Beaman | OF | 6-1 | 205 | R/R | So. | Lincoln, Mo. / Lincoln HS |
| 13 Garrett Rice INF 6-2 240 R/R So. Willard, Mo. / Willard, S 14 Isaiah Frost OF 5-11 190 L/L Fr. Lee's Summit, Mo. / Blue Springs South 17 Ben Pedersen RHP 6-6 227 R/R Jr. Duluth, Minn. / Duluth Marshall HS 18 Shea McGahan C 6-0 185 R/R Sr. Guluth, Minn. / Duluth, Minn. / Duluth, Marshall HS 19 Trevor Austin INF 5-10 175 R/R Sr. Gulph, Ontario, Canada / Northwest Florida State 23 Jancob Kush RHP 5-10 175 R/R Sr. Gulph, Ontario, Canada / Northwest Florida State 24 Hector Mangual INF 6-4 180 R/R So. Lose Creek, Mo. / Fatima HS 25 Austin Troesser RHP 6-3 230 R/R Jr. Kirkland, Wash. / Boise State 26 Torin Montgomery INF 6-3 230 R/R So. Kansas City, Mo. / San | 11 | Luke Mann | INF | 6-2 | 200 | L/R | RS-Jr. | St. Louis, Mo. / Vianney HS |
| 14 Isaiah Frost DF 5-11 190 L/L Fr. Lee's Summit, Mo. / Blue Springs South 17 Ben Pedersen RHP 6-6 227 R/R Jr. Duluth, Minn. / Duluth Marshall HS 18 Shea McGahan C 6-0 185 R/R Fr. St. Louis, Mo. / Lindbergh HS 19 Trevor Austin INF 5-10 188 R/R So. Jefferson City, Mo. / Helias HS 20 Jacob Kush RHP 5-10 175 R/R Sr. Guelph, Ontario, Canada / Northwest Florida State 23 Ian Lohse LHP 6-0 182 L/L So. St. Louis, Mo. / Marquette HS 24 Hector Mangual INF 6-3 180 R/R Fr. Rio Grande, Puerto Rico / TXNL Academy 25 Austin Troesser RHP 6-3 180 R/R Fr. Bayside, N.Y. / Salisbury HS 26 Torin Montgomery INF 6-3 162 R/R Jr. Green Daks, III. / Libertyville HS 28 Garrison Bennett C 5-8 162 R/R | 12 | Justin Colon | INF | 6-3 | 170 | R/R | Fr. | Carolina, Puerto Rico / Montverde Academy |
| 17 Ben Pedersen RHP 6-6 227 R/R Jr. Duluth, Minn. / Duluth Marshall HS 18 Shea McGahan C 6-0 185 R/R Fr. St. Louis, Mo. / Lindbergh HS 19 Trevor Austin INF 5-10 188 R/R So. Jefferson City, Mo. / Helias HS 20 Jacob Kush RHP 5-10 175 R/R Sr. Guelph, Ontario, Canada / Northwest Florida State 23 Ian Lohse LHP 6-0 182 L/L So. St. Louis, Mo. / Helias HS 24 Hector Mangual INF 6-4 180 R/R Fr. Rio Grande, Puerto Rico / TXNL Academy 25 Austin Troesser RHP 6-3 160 R/R So. Loose Creek, Mo. / Fatima HS 26 Torin Montgomery INF 6-3 230 R/R Jr. Kirkland, Wash. / Boise State 27 Carlos Peña OF 6-2 215 L/R Fr. Bayside, N./ Salisbury HS 28 Garrison Bennett C 5-8 162 R/R Sr. | 13 | Garrett Rice | INF | 6-2 | 240 | R/R | So. | Willard, Mo. / Willard HS |
| 18 Shea McGahan C 6-0 185 R/R Fr. St. Louis, Mo. / Lindbergh HS 19 Trevor Austin INF 5-10 188 R/R So. Jefferson City, Mo. / Helias HS 20 Jacob Kush RHP 5-10 175 R/R Sr. Guelph, Ontario, Canada / Northwest Florids State 23 Ian Lohse LHP 6-0 182 L/L So. St. Louis, Mo. / Marquette HS 24 Hector Mangual INF 6-4 180 R/R So. Loose Creek, Mo. / Fatima HS 26 Torin Montgomery INF 6-3 230 R/R Jr. Kirkland, Wash. / Boise State 27 Carlos Peña DF 6-2 215 L/R Fr. Bayside, NY. / Salisbury HS 28 Garrison Bennett C 5-8 162 R/R So. Kansas City, Mo. / San Diego 30 Carter Rustad RHP 6-6 205 R/R Sr. Columbia, Mo. / Johnson County CC 35 | 14 | Isaiah Frost | OF | 5-11 | 190 | L/L | Fr. | Lee's Summit, Mo. / Blue Springs South |
| 19Trevor AustinINF5-10188R/RSo.Jefferson City, Mo. / Helias HS20Jacob KushRHP5-10175R/RSr.Guelph, Ontario, Canada / Northwest Florida State23Ian LohseLHP6-0182L/LSo.St. Louis, Mo. / Marquette HS24Hector MangualINF6-4180R/RFr.Rio Grande, Puerto Rico / TXNL Academy25Austin TroesserRHP6-3160R/RSo.Loose Creek, Mo. / Fatima HS26Torin MontgomeryINF6-3230R/RJr.Kirkland, Wash. / Boise State27Carlos PeñaOF6-2215L/RFr.Bayside, NY. / Salisbury HS28Garrison BennettC5-8162R/RJr.Green Oaks, III. / Libertyville HS30Carter RustadRHP6-4180R/RSo.Kansas City, Mo. / San Diego22Drew GarrettRHP6-6205R/RSr.Columbia, Mo. / Johnson County CC35Nathan LandryLHP6-2200L/LJr.Quebec, Canada / Mineral Area College36Parker WrightRHP6-3208R/RRS-Fr.Columbia, Mo. / Acok Bridge HS37Holden PhelpsRHP6-5210R/RSo.Crystal Lake, III. / Prairie Ridge HS38Shane WilhelmRHP6-10190R/RSo.Joliet, III. / Joliet Catholic HS41 | 17 | Ben Pedersen | RHP | 6-6 | 227 | R/R | Jr. | Duluth, Minn. / Duluth Marshall HS |
| 20Jacob KushRHP5-10175R/RSr.Guelph, Ontario, Canada / Northwest Florida State23Ian LohseLHP6-0182L/LSo.St. Louis, Mo. / Marquette HS24Hector MangualINF6-4180R/RFr.Rio Grande, Puerto Rico / TXNL Academy25Austin TroesserRHP6-3160R/RSo.Loose Creek, Mo. / Fatima HS26Torin MontgomeryINF6-3230R/RJr.Kirkland, Wash. / Boise State27Carlos PeñaOF6-2215L/RFr.Bayside, N.Y. / Salisbury HS28Garrison BennettC5-8162R/RJr.Green Daks, III. / Libertyville HS30Carter RustadRHP6-4180R/RSo.Kansas City, Mo. / San Diego32Drew GarrettRHP6-6205R/RSr.Columbia, Mo. / Johnson County CC35Nathan LandryLHP6-2200L/LNr.Quebec, Canada / Mineral Area College39Shane WilhelmRHP6-5217R/RSo.Crystal Lake, III. / Prairie Ridge HS39Shane WilhelmRHP6-10190R/RJr.Columbia, Mo. / Acok Bridge HS39Shane WilhelmRHP6-10190R/RSo.Columbia, Mo. / Acot Bridge HS39Shane WilhelmRHP6-10180R/RSo.Columbia, Mo. / Acot Bridge HS39Shane | 18 | Shea McGahan | С | 6-0 | 185 | R/R | Fr. | St. Louis, Mo. / Lindbergh HS |
| 23Ian LohseLHP6-0182L/LSo.St. Louis, Mo. / Marquette HS24Hector MangualINF6-4180R/RFr.Rio Grande, Puerto Rico / TXNL Academy25Austin TroesserRHP6-3160R/RSo.Loose Creek, Mo. / Fatima HS26Torin MontgomeryINF6-3230R/RJr.Kirkland, Wash. / Boise State27Carlos PeñaOF6-2215L/RFr.Bayside, NY. / Salisbury HS28Garrison BennettC5-8162R/RJr.Green Daks, III. / Libertyville HS30Carter RustadRHP6-4180R/RSo.Kansas City, Mo. / San Diego32Drew GarrettRHP6-6205R/RSr.Columbia, Mo. / Johnson County CC35Nathan LandryLHP6-6205R/RSr.Columbia, Mo. / Mock Bridge HS37Holden PhelpsRHP6-3208R/RRS-Fr.Columbia, Mo. / Acok Bridge HS39Shane WilhelmRHP6-5217R/RSo.Crystal Lake, III. / Columbia HS41Zach HiseRHP6-5210R/RSo.Crystal Lake, III. / Columbia HS41Zach HiseRHP6-5210R/RSo.Columbia, Mo. / Costal Carolina42Fox LeumINF6-2230L/RGr.Excelsior, Minn. / Coastal Carolina43Austin MarozasRHP6-5 </td <td>19</td> <td>Trevor Austin</td> <td>INF</td> <td>5-10</td> <td>188</td> <td>R/R</td> <td>So.</td> <td>Jefferson City, Mo. / Helias HS</td> | 19 | Trevor Austin | INF | 5-10 | 188 | R/R | So. | Jefferson City, Mo. / Helias HS |
| 24Hector MangualINF6-4180R/RFr.Rio Grande, Puerto Rico / TXNL Academy25Austin TroesserRHP6-3160R/RSo.Loose Creek, Mo. / Fatima HS26Torin MontgomeryINF6-3230R/RJr.Kirkland, Wash. / Boise State27Carlos PeñaDF6-2215L/RFr.Bayside, NY. / Salisbury HS28Garrison BennettC5-8162R/RJr.Green Daks, III. / Libertyville HS30Carter RustadRHP6-6205R/RSr.Columbia, Mo. / Johnson County CC32Drew GarrettRHP6-6205R/RSr.Columbia, Mo. / Johnson County CC35Nathan LandryLHP6-2200L/LJr.Quebec, Canada / Mineral Area College36Parker WrightRHP6-3208R/RRS-Fr.Columbia, Mo. / Rock Bridge HS37Holden PhelpsRHP6-5217R/RSo.Crystal Lake, III. / Prairie Ridge HS39Shane WilhelmRHP5-10190R/RSr.Columbia, Mo. / Rock Bridge HS41Zach HiseRHP6-5210R/RSo.Columbia, Mo. / Coastal Carolina42Fox LeumINF6-2230L/RGr.Excelsior, Minn. / Coastal Carolina43Austin MarozasRHP6-5190R/RSo.Columbia, Mo. / Parkland College44Kyle Brown< | 20 | Jacob Kush | RHP | 5-10 | 175 | R/R | Sr. | Guelph, Ontario, Canada / Northwest Florida State |
| 25Austin TroesserRHP6-3160R/RSo.Loose Creek, Mo. / Fatima HS26Torin MontgomeryINF6-3230R/RJr.Kirkland, Wash. / Boise State27Carlos PeñaOF6-2215L/RFr.Bayside, NY. / Salisbury HS28Garrison BennettC5-8162R/RJr.Green Oaks, III. / Libertyville HS30Carter RustadRHP6-4180R/RSo.Kansas City, Mo. / San Diego32Drew GarrettRHP6-6205R/RSr.Columbia, Mo. / Johnson County CC35Nathan LandryLHP6-2200L/LJr.Quebec, Canada / Mineral Area College36Parker WrightRHP6-5217R/RSo.Crystal Lake, III. / Prairie Ridge HS39Shane WilhelmRHP5-10190R/RJr.Columbia, Mo. / Aock Bridge HS41Zach HiseRHP6-5210R/RSo.Crystal Lake, III. / Joliet Catholic HS42Fox LeumINF6-2230L/RGr.Excelsior, Minn. / Coastal Carolina43Austin MarozasRHP6-8230R/RJr.Plainfield, III. / Charlotte44Kyle BrownRHP5-10180R/RSo.Columbia, Mo. / Parkland College45Christian WallLHP6-6230L/RGr.Excelsior, Minn. / Coastal Carolina43Austin Marozas | 23 | lan Lohse | LHP | 6-0 | 182 | L/L | So. | St. Louis, Mo. / Marquette HS |
| 26Torin MontgomeryINF6-3230R/RJr.Kirkland, Wash. / Boise State27Carlos PeñaOF6-2215L/RFr.Bayside, N.Y. / Salisbury HS28Garrison BennettC5-8162R/RJr.Green Daks, III. / Libertyville HS30Carter RustadRHP6-4180R/RSo.Kansas City, Mo. / San Diego32Drew GarrettRHP6-6205R/RSr.Columbia, Mo. / Johnson County CC35Nathan LandryLHP6-2200L/LJr.Quebec, Canada / Mineral Area College36Parker WrightRHP6-3208R/RRS-Fr.Columbia, Mo. / Aohson County CC37Holden PhelpsRHP6-5217R/RSo.Crystal Lake, III. / Prairie Ridge HS39Shane WilhelmRHP5-10190R/RJr.Columbia, III. / Columbia HS41Zach HiseRHP6-5210R/RSo.Joliet, III. / Joliet Catholic HS42Fox LeumINF6-2230L/RGr.Excelsior, Minn. / Coastal Carolina43Austin MarozasRHP6-6230L/RGr.Excelsior, Minn. / Columbia College45Christian WallLHP6-6230L/LGr.Wentzville, Mo. / Columbia, Mo. / Parkland College45Christian WallLHP6-5190R/RRS-So.Chesterfield, Mo. / Marquette HS48 </td <td>24</td> <td>Hector Mangual</td> <td>INF</td> <td>6-4</td> <td>180</td> <td>R/R</td> <td>Fr.</td> <td>Rio Grande, Puerto Rico / TXNL Academy</td> | 24 | Hector Mangual | INF | 6-4 | 180 | R/R | Fr. | Rio Grande, Puerto Rico / TXNL Academy |
| 27Carlos PeñaOF6-2215L/RFr.Bayside, N.Y. / Salisbury HS28Garrison BennettC5-8162R/RJr.Green Oaks, III. / Libertyville HS30Carter RustadRHP6-4180R/RSo.Kansas City, Mo. / San Diego32Drew GarrettRHP6-6205R/RSr.Columbia, Mo. / Johnson County CC35Nathan LandryLHP6-2200L/LJr.Quebec, Canada / Mineral Area College36Parker WrightRHP6-3208R/RRS-Fr.Columbia, Mo. / Rock Bridge HS37Holden PhelpsRHP6-5217R/RSo.Crystal Lake, III. / Prairie Ridge HS39Shane WilhelmRHP5-10190R/RJr.Columbia, III. / Columbia HS41Zach HiseRHP6-5210R/RSo.Joliet, III. / Joliet Catholic HS42Fox LeumINF6-2230L/RGr.Excelsior, Minn. / Coastal Carolina43Austin MarozasRHP6-8230R/RJr.Plainfield, III. / Charlotte44Kyle BrownRHP5-10180R/RSo.Columbia, Mo. / Parkland College45Christian WallLHP6-6230L/LGr.Wentzville, Mo. / Columbia College45Christian WallLHP6-5190R/RSo.Chesterfield, Mo. / Marquette HS48Trae Robertson | 25 | Austin Troesser | RHP | 6-3 | 160 | R/R | So. | Loose Creek, Mo. / Fatima HS |
| 28Garrison BennettC5-8162R/RJr.Green Daks, III. / Libertyville HS30Carter RustadRHP6-4180R/RSo.Kansas City, Mo. / San Diego32Drew GarrettRHP6-6205R/RSr.Columbia, Mo. / Johnson County CC35Nathan LandryLHP6-2200L/LJr.Quebec, Canada / Mineral Area College36Parker WrightRHP6-3208R/RRS-Fr.Columbia, Mo. / Aock Bridge HS37Holden PhelpsRHP6-5217R/RSo.Crystal Lake, III. / Prairie Ridge HS39Shane WilhelmRHP5-10190R/RJr.Columbia, III. / Doliet Catholic HS41Zach HiseRHP6-5210R/RSo.Joliet, III. / Joliet Catholic HS42Fox LeumINF6-2230L/RGr.Excelsior, Minn. / Coastal Carolina43Austin MarozasRHP6-5190R/RSo.Columbia, Mo. / Parkland College44Kyle BrownRHP5-10180R/RSo.Columbia, Mo. / Parkland College45Christian WallLHP6-6230L/LGr.Wentzville, Mo. / Columbia College47Kyle PotthoffRHP6-5190R/RSo.Chesterfield, Mo. / Marquette HS48Trae RobertsonLHP6-5190R/RRS-So.Chesterfield, Mo. / Marquette HS49To | 26 | Torin Montgomery | INF | 6-3 | 230 | R/R | Jr. | Kirkland, Wash. / Boise State |
| 30Carter RustadRHP6-4180R/RSo.Kansas City, Mo. / San Diego32Drew GarrettRHP6-6205R/RSr.Columbia, Mo. / Johnson County CC35Nathan LandryLHP6-2200L/LJr.Quebec, Canada / Mineral Area College36Parker WrightRHP6-3208R/RRS-Fr.Columbia, Mo. / Rock Bridge HS37Holden PhelpsRHP6-5217R/RSo.Crystal Lake, III. / Prairie Ridge HS39Shane WilhelmRHP5-10190R/RJr.Columbia, III. / Joliet Catholic HS41Zach HiseRHP6-5210R/RSo.Joliet, III. / Joliet Catholic HS42Fox LeumINF6-2230L/RGr.Excelsior, Minn. / Coastal Carolina43Austin MarozasRHP6-6230R/RJr.Plainfield, III. / Charlotte44Kyle BrownRHP5-10180R/RSo.Columbia, Mo. / Parkland College45Christian WallLHP6-6230L/LGr.Wentzville, Mo. / Columbia College47Kyle PotthoffRHP6-5190R/RRS-So.Chesterfield, Mo. / Marquette HS48Trae RobertsonLHP6-5190L/LSr.Columbia, Mo. / Hickman HS49Tony NeubeckLHP6-2240L/LFr.Hugo, Minn. / Mahtomedi HS51Brenner Maloney <t< td=""><td>27</td><td>Carlos Peña</td><td>OF</td><td>6-2</td><td>215</td><td>L/R</td><td>Fr.</td><td>Bayside, N.Y. / Salisbury HS</td></t<> | 27 | Carlos Peña | OF | 6-2 | 215 | L/R | Fr. | Bayside, N.Y. / Salisbury HS |
| 32Drew GarrettRHP6-6205R/RSr.Columbia, Mo. / Johnson County CC35Nathan LandryLHP6-2200L/LJr.Quebec, Canada / Mineral Area College36Parker WrightRHP6-3208R/RRS-Fr.Columbia, Mo. / Rock Bridge HS37Holden PhelpsRHP6-5217R/RSo.Crystal Lake, III. / Prairie Ridge HS39Shane WilhelmRHP5-10190R/RJr.Columbia, III. / Columbia HS41Zach HiseRHP6-5210R/RSo.Joliet, III. / Joliet Catholic HS42Fox LeumINF6-2230L/RGr.Excelsior, Minn. / Coastal Carolina43Austin MarozasRHP6-8230R/RJr.Plainfield, III. / Charlotte44Kyle BrownRHP5-10180R/RSo.Columbia, Mo. / Parkland College45Christian WallLHP6-6230L/LGr.Wentzville, Mo. / Columbia College47Kyle PotthoffRHP6-5190R/RRS-So.Chesterfield, Mo. / Marquette HS48Trae RobertsonLHP6-5190L/LSr.Columbia, Mo. / Hickman HS49Tony NeubeckLHP6-2240L/LFr.Hugo, Minn. / Mahtomedi HS51Brenner MaloneyLHP6-2215L/LJr.Liberty, Mo. / Liberty, North HS52Camden Careswell <t< td=""><td>28</td><td>Garrison Bennett</td><td>С</td><td>5-8</td><td>162</td><td>R/R</td><td>Jr.</td><td>Green Oaks, III. / Libertyville HS</td></t<> | 28 | Garrison Bennett | С | 5-8 | 162 | R/R | Jr. | Green Oaks, III. / Libertyville HS |
| 35Nathan LandryLHP6-2200L/LJr.Quebec, Canada / Mineral Area College36Parker WrightRHP6-3208R/RRS-Fr.Columbia, Mo. / Rock Bridge HS37Holden PhelpsRHP6-5217R/RSo.Crystal Lake, III. / Prairie Ridge HS39Shane WilhelmRHP5-10190R/RJr.Columbia, III. / Columbia HS41Zach HiseRHP6-5210R/RSo.Joliet, III. / Joliet Catholic HS42Fox LeumINF6-2230L/RGr.Excelsior, Minn. / Coastal Carolina43Austin MarozasRHP6-8230R/RJr.Plainfield, III. / charlotte44Kyle BrownRHP5-10180R/RSo.Columbia, Mo. / Parkland College45Christian WallLHP6-6230L/LGr.Wentzville, Mo. / Columbia College47Kyle PotthoffRHP6-5190R/RRS-So.Chesterfield, Mo. / Marquette HS48Trae RobertsonLHP6-5190L/LSr.Columbia, Mo. / Hickman HS49Tony NeubeckLHP6-2240L/LFr.Hugo, Minn. / Mahtomedi HS51Brenner MaloneyLHP6-2220L/LJr.Liberty, Mo. / Liberty North HS52Camden CareswellINF6-2220L/LFr.Lee's Summit Wo. / Lee's Summit West HS55Austin Cheeley | 30 | Carter Rustad | RHP | 6-4 | 180 | R/R | So. | Kansas City, Mo. / San Diego |
| 36Parker WrightRHP6-3208R/RRS-Fr.Columbia, Mo. / Rock Bridge HS37Holden PhelpsRHP6-5217R/RSo.Crystal Lake, III. / Prairie Ridge HS39Shane WilhelmRHP5-10190R/RJr.Columbia, III. / Columbia HS41Zach HiseRHP6-5210R/RSo.Joliet, III. / Joliet Catholic HS42Fox LeumINF6-2230L/RGr.Excelsior, Minn. / Coastal Carolina43Austin MarozasRHP6-8230R/RJr.Plainfield, III. / Charlotte44Kyle BrownRHP5-10180R/RSo.Columbia, Mo. / Parkland College45Christian WallLHP6-6230L/LGr.Wentzville, Mo. / Columbia College47Kyle PotthoffRHP6-5190R/RRS-So.Chesterfield, Mo. / Marquette HS48Trae RobertsonLHP6-5190L/LSr.Columbia, Mo. / Hickman HS49Tony NeubeckLHP6-2240L/LFr.Hugo, Minn. / Mahtomedi HS51Brenner MaloneyLHP6-2220L/LFr.Liberty, Mo. / Liberty North HS52Camden CareswellINF6-2220L/LFr.Liberty, Mo. / Liberty Summit West HS55Austin CheeleyRHP6-8250R/RSr.St. Louis, Mo. / MTSU | 32 | Drew Garrett | RHP | 6-6 | 205 | R/R | Sr. | Columbia, Mo. / Johnson County CC |
| 37Holden PhelpsRHP6-5217R/RSo.Crystal Lake, III. / Prairie Ridge HS39Shane WilhelmRHP5-10190R/RJr.Columbia, III. / Columbia HS41Zach HiseRHP6-5210R/RSo.Joliet, III. / Joliet Catholic HS42Fox LeumINF6-2230L/RGr.Excelsior, Minn. / Coastal Carolina43Austin MarozasRHP6-8230R/RJr.Plainfield, III. / Charlotte44Kyle BrownRHP5-10180R/RSo.Columbia, Mo. / Parkland College45Christian WallLHP6-6230L/LGr.Wentzville, Mo. / Columbia College47Kyle PotthoffRHP6-5190R/RRS-So.Chesterfield, Mo. / Marquette HS48Trae RobertsonLHP6-5190L/LSr.Columbia, Mo. / Hickman HS49Tony NeubeckLHP6-2240L/LFr.Hugo, Minn. / Mahtomedi HS51Brenner MaloneyLHP6-2220L/LFr.Liberty, Mo. / Liberty North HS52Camden CareswellINF6-2220L/LFr.Liberty, Mo. / Liberty Summit West HS55Austin CheeleyRHP6-8250R/RSr.St. Louis, Mo. / MTSU | 35 | Nathan Landry | LHP | 6-2 | 200 | L/L | Jr. | Quebec, Canada / Mineral Area College |
| 39Shane WilhelmRHP5-10190R/RJr.Columbia, III. / Columbia HS41Zach HiseRHP6-5210R/RSo.Joliet, III. / Joliet Catholic HS42Fox LeumINF6-2230L/RGr.Excelsior, Minn. / Coastal Carolina43Austin MarozasRHP6-8230R/RJr.Plainfield, III. / Charlotte44Kyle BrownRHP5-10180R/RSo.Columbia, Mo. / Parkland College45Christian WallLHP6-6230L/LGr.Wentzville, Mo. / Columbia College47Kyle PotthoffRHP6-5190R/RRS-So.Chesterfield, Mo. / Marquette HS48Trae RobertsonLHP6-5190L/LSr.Columbia, Mo. / Hickman HS49Tony NeubeckLHP6-2240L/LFr.Hugo, Minn. / Mahtomedi HS51Brenner MaloneyLHP6-2215L/LJr.Liberty, Mo. / Liberty North HS52Camden CareswellINF6-2220L/LFr.Lee's Summit West HS55Austin CheeleyRHP6-8250R/RSr.St. Louis, Mo. / MTSU | 36 | Parker Wright | RHP | 6-3 | 208 | R/R | RS-Fr. | Columbia, Mo. / Rock Bridge HS |
| 41Zach HiseRHP6-5210R/RSo.Joliet, III. / Joliet Catholic HS42Fox LeumINF6-2230L/RGr.Excelsior, Minn. / Coastal Carolina43Austin MarozasRHP6-8230R/RJr.Plainfield, III. / Charlotte44Kyle BrownRHP5-10180R/RSo.Columbia, Mo. / Parkland College45Christian WallLHP6-6230L/LGr.Wentzville, Mo. / Columbia College47Kyle PotthoffRHP6-5190R/RRS-So.Chesterfield, Mo. / Marquette HS48Trae RobertsonLHP6-5190L/LSr.Columbia, Mo. / Hickman HS49Tony NeubeckLHP6-2240L/LFr.Hugo, Minn. / Mahtomedi HS51Brenner MaloneyLHP6-2215L/LJr.Liberty, Mo. / Liberty North HS52Camden CareswellINF6-2220L/LFr.Lee's Summit, Mo. / Lee's Summit West HS55Austin CheeleyRHP6-8250R/RSr.St. Louis, Mo. / MTSU | 37 | Holden Phelps | RHP | 6-5 | 217 | R/R | So. | Crystal Lake, III. / Prairie Ridge HS |
| 42Fox LeumINF6-2230L/RGr.Excelsior, Minn. / Coastal Carolina43Austin MarozasRHP6-8230R/RJr.Plainfield, III. / Charlotte44Kyle BrownRHP5-10180R/RSo.Columbia, Mo. / Parkland College45Christian WallLHP6-6230L/LGr.Wentzville, Mo. / Columbia College47Kyle PotthoffRHP6-5190R/RRS-So.Chesterfield, Mo. / Marquette HS48Trae RobertsonLHP6-5190L/LSr.Columbia, Mo. / Hickman HS49Tony NeubeckLHP6-2240L/LFr.Hugo, Minn. / Mahtomedi HS51Brenner MaloneyLHP6-2215L/LJr.Liberty, Mo. / Liberty North HS52Camden CareswellINF6-2220L/LFr.Lee's Summit West HS55Austin CheeleyRHP6-8250R/RSr.St. Louis, Mo. / MTSU | 39 | Shane Wilhelm | RHP | 5-10 | 190 | R/R | Jr. | Columbia, III. / Columbia HS |
| 43Austin MarozasRHP6-8230R/RJr.Plainfield, III. / Charlotte44Kyle BrownRHP5-10180R/RSo.Columbia, Mo. / Parkland College45Christian WallLHP6-6230L/LGr.Wentzville, Mo. / Columbia College47Kyle PotthoffRHP6-5190R/RRS-So.Chesterfield, Mo. / Marquette HS48Trae RobertsonLHP6-5190L/LSr.Columbia, Mo. / Hickman HS49Tony NeubeckLHP6-2240L/LFr.Hugo, Minn. / Mahtomedi HS51Brenner MaloneyLHP6-2215L/LJr.Liberty, Mo. / Liberty North HS52Camden CareswellINF6-8250R/RSr.St. Louis, Mo. / MTSU | 41 | Zach Hise | RHP | 6-5 | 210 | R/R | So. | Joliet, III. / Joliet Catholic HS |
| 44Kyle BrownRHP5-10180R/RSo.Columbia, Mo. / Parkland College45Christian WallLHP6-6230L/LGr.Wentzville, Mo. / Columbia College47Kyle PotthoffRHP6-5190R/RRS-So.Chesterfield, Mo. / Marquette HS48Trae RobertsonLHP6-5190L/LSr.Columbia, Mo. / Hickman HS49Tony NeubeckLHP6-2240L/LFr.Hugo, Minn. / Mahtomedi HS51Brenner MaloneyLHP6-2215L/LJr.Liberty, Mo. / Liberty North HS52Camden CareswellINF6-2220L/LFr.Lee's Summit, Mo. / Lee's Summit West HS55Austin CheeleyRHP6-8250R/RSr.St. Louis, Mo. / MTSU | 42 | Fox Leum | INF | 6-2 | 230 | L/R | Gr. | Excelsior, Minn. / Coastal Carolina |
| 45Christian WallLHP6-6230L/LGr.Wentzville, Mo. / Columbia College47Kyle PotthoffRHP6-5190R/RRS-So.Chesterfield, Mo. / Marquette HS48Trae RobertsonLHP6-5190L/LSr.Columbia, Mo. / Hickman HS49Tony NeubeckLHP6-2240L/LFr.Hugo, Minn. / Mahtomedi HS51Brenner MaloneyLHP6-2215L/LJr.Liberty, Mo. / Liberty North HS52Camden CareswellINF6-2220L/LFr.Lee's Summit, Mo. / Lee's Summit West HS55Austin CheeleyRHP6-8250R/RSr.St. Louis, Mo. / MTSU | 43 | Austin Marozas | RHP | 6-8 | 230 | R/R | Jr. | Plainfield, III. / Charlotte |
| 47Kyle PotthoffRHP6-5190R/RRS-So.Chesterfield, Mo. / Marquette HS48Trae RobertsonLHP6-5190L/LSr.Columbia, Mo. / Hickman HS49Tony NeubeckLHP6-2240L/LFr.Hugo, Minn. / Mahtomedi HS51Brenner MaloneyLHP6-2215L/LJr.Liberty, Mo. / Liberty North HS52Camden CareswellINF6-2220L/LFr.Lee's Summit, Mo. / Lee's Summit West HS55Austin CheeleyRHP6-8250R/RSr.St. Louis, Mo. / MTSU | 44 | Kyle Brown | RHP | 5-10 | 180 | R/R | So. | Columbia, Mo. / Parkland College |
| 48 Trae Robertson LHP 6-5 190 L/L Sr. Columbia, Mo. / Hickman HS 49 Tony Neubeck LHP 6-2 240 L/L Fr. Hugo, Minn. / Mahtomedi HS 51 Brenner Maloney LHP 6-2 215 L/L Jr. Liberty, Mo. / Liberty North HS 52 Camden Careswell INF 6-2 220 L/L Fr. Lee's Summit, Mo. / Lee's Summit West HS 55 Austin Cheeley RHP 6-8 250 R/R Sr. St. Louis, Mo. / MTSU | 45 | Christian Wall | LHP | 6-6 | 230 | L/L | Gr. | Wentzville, Mo. / Columbia College |
| 49 Tony Neubeck LHP 6-2 240 L/L Fr. Hugo, Minn. / Mahtomedi HS 51 Brenner Maloney LHP 6-2 215 L/L Jr. Liberty, Mo. / Liberty North HS 52 Camden Careswell INF 6-2 220 L/L Fr. Lee's Summit, Mo. / Lee's Summit West HS 55 Austin Cheeley RHP 6-8 250 R/R Sr. St. Louis, Mo. / MTSU | 47 | Kyle Potthoff | RHP | 6-5 | 190 | R/R | RS-So. | Chesterfield, Mo. / Marquette HS |
| 51 Brenner Maloney LHP 6-2 215 L/L Jr. Liberty, Mo. / Liberty North HS 52 Camden Careswell INF 6-2 220 L/L Fr. Lee's Summit, Mo. / Lee's Summit West HS 55 Austin Cheeley RHP 6-8 250 R/R Sr. St. Louis, Mo. / MTSU | 48 | Trae Robertson | LHP | 6-5 | 190 | L/L | Sr. | Columbia, Mo. / Hickman HS |
| 52 Camden Careswell INF 6-2 220 L/L Fr. Lee's Summit, Mo. / Lee's Summit West HS 55 Austin Cheeley RHP 6-8 250 R/R Sr. St. Louis, Mo. / MTSU | 49 | Tony Neubeck | LHP | 6-2 | 240 | L/L | Fr. | Hugo, Minn. / Mahtomedi HS |
| 55 Austin Cheeley RHP 6-8 250 R/R Sr. St. Louis, Mo. / MTSU | 51 | Brenner Maloney | LHP | 6-2 | 215 | L/L | Jr. | Liberty, Mo. / Liberty North HS |
| | 52 | Camden Careswell | INF | 6-2 | 220 | L/L | Fr. | Lee's Summit, Mo. / Lee's Summit West HS |
| | 55 | Austin Cheeley | RHP | 6-8 | 250 | R/R | Sr. | St. Louis, Mo. / MTSU |
| | 56 | Ray Schroeder | RHP | 6-3 | 185 | R/R | Fr. | Columbia, Mo. / Hickman HS |
| 57 Sam Bryan RHP 6-0 175 R/R Fr. St. Louis, Mo. / Kirkwood HS | 57 | Sam Bryan | RHP | 6-0 | 175 | R/R | Fr. | St. Louis, Mo. / Kirkwood HS |

Head Coach: Steve Bieser (6th season) Hitting Coach: Jason Hagerty (2nd season) Pitching Coach: Mitch Plassmever (1st season)

Assistant Coach in memoriam: Brian DeLunas (1st season) Volunteer Assistant Coach: Tyler Packanik (2nd season) Director of Operations: Alex Barton (1st season) Director of Player Development: Breckin Williams (1st season) Athletic Trainer: Kalie Swain (1st season)

PRONUNCIATIONS

| 4 | Nander De Sedas | Nann-der de Say-das |
|----|-----------------|---------------------|
| 7 | Ross Lovich | Low-vitch |
| 23 | lan Lohse | Low-see |
| 24 | Hector Mangual | Mane-gwal |
| 30 | Carter Rustad | Rew-stadd |
| | | |

ROSTER BY POSITION

| RHP | |
|-----|---|
| INF | |
| LHP | 6 |
| OF | 6 |
| С | |

ROSTER BY CLASS

| Freshmen | |
|---------------------|---|
| Redshirt Freshmen | |
| Sophomores | |
| Redshirt Sophomores | |
| Juniors | |
| Redshirt Junior | |
| Seniors | 7 |
| Graduates | |
| | |

| 40 | Austin Troesser | Truss-er |
|----|-----------------|--------------|
| 43 | Austin Marozas | Muh-row-zuhs |
| 49 | Tony Neubeck | New-beck |
| 55 | Austin Cheeley | Chee-lee |
| 56 | Ray Schroeder | Shrōw-der |
| НC | Steve Bieser | BEE-zer |

ROSTER BY STATE

| 24 |
|----|
| 5 |
| З |
| 2 |
| .1 |
| .1 |
| .1 |
| .1 |
| |

ROSTER BY COUNTRY

| Canada | 2 |
|---------------|---|
| Panama | |
| Puerto Rico | 2 |
| United States | |
| | |

RECORD: 2-1

RECORD: 0-0

SERIES ROTATION

| #8 SPENCER MILES | RHP |
|-------------------------|---------------------|
| 6-3 180 COLUMBIA, M | O. ROCK BRIDGE HS |

2022: 2-1, 5.19 ERA

For the first time this season, Miles allowed more than two earned runs as Vanderbilt ambushed the righty with a first-pitch HR. Miles surrendered seven runs over three innings.

Miles is aiming to return to his early season ways where the junior allowed just three earned runs in his first three outings combined. Command of the strike zone has been key for Miles, who struck out 17 while walking three in his first three outings compared to four walks and just one strikeout at Vanderbilt.

| DATE | OPP | DEC | IP | н | R | ER | HR | BB | κ | NP | ERA |
|--------|-----------------|---------|------|----|----|----|----|----|----|-----|------|
| 2/18 | @ Nicholls* | W, 12-1 | 4.0 | 4 | 1 | 1 | 0 | 1 | 1 | 61 | 2.25 |
| 2/25 | @ ULM* | ND, 4-3 | 5.1 | 6 | З | 2 | 0 | 1 | 11 | 98 | 2.89 |
| 3/4 | Tarleton State* | W, 6-5 | 5.0 | З | 0 | 0 | 0 | 1 | 5 | 85 | 1.88 |
| 3/18 | Q Vanderbilt* | L, 2-15 | 3.0 | 7 | 7 | 7 | 1 | 4 | 2 | 63 | 5.19 |
| TOTALS | l . | 2-1 | 17.1 | 20 | 11 | 10 | 1 | 7 | 19 | 307 | 5.19 |

2022 GAME LOG (4 G/4 GS/0 QS)



| GAME 2 | TBD | 2022 GAME LOG (O G/O GS/O QS) |
|--------|-----|-------------------------------|
| | | |

GAME 3

#43 AUSTIN MAROZAS RHP 6-8 | 230 | PLAINFIELD, ILL. | CHARLOTTE

2022: 0-0, 5.40 ERA

LAST TIME OUT

Marozas flashed promise at Vanderbilt in his continuing work to rejoin the rotation after a preseason injury. The righty worked an efficient two innings to open the game before running into trouble with back-toback home runs in the third. The junior reached his pitch count in the fourth and would be charge with three runs in the outing. He struck out five while walking just one.

After a preseason setback saw the junior miss the first two weeks, Marozas has slowly been rejoining the Tigers' rotation. His best start to date came at Arizona State where the junior went four innings on just 49 pitches in holding a potent Sun Devil lineup to a single run.

| 2022 | GAME LOG (3 | | | MIZ | ZOU F | REC | ORD: | 0-0 | | | |
|--------|----------------|----------|-----|-----|-------|-----|------|-----|---|-----|------|
| DATE | OPP | DEC | IP | н | R | ER | HR | BB | к | NP | ERA |
| 3/6 | Tarleton* | ND, 11-6 | 1.0 | 1 | 1 | 1 | 0 | 2 | 1 | 22 | 9.00 |
| 3/13 | @ Arizona St.* | ND, 6-4 | 4.0 | 1 | 1 | 1 | 0 | 1 | 2 | 49 | 3.60 |
| 3/20 | @ Vanderbilt* | ND, 4-7 | 3.1 | 6 | 3 | З | 2 | 1 | 5 | 70 | 5.40 |
| TOTALS | 3 | 0-0 | 8.1 | 8 | 5 | 5 | 2 | 4 | 8 | 141 | 5.40 |



2022 GAME NOTES

Arkansas
 March 25-27
 Taylor Stadium

OUICK FACTS

CENERA

| GENERAL | |
|-----------------------------|----------------------------------|
| Name of School: | University of Missouri |
| City/Zip: | Columbia, Mo., 65205 |
| Founded: | |
| Enrollment: | 30,849 (fall 2020) |
| Nickname / Colors: | Tigers / Black & Gold |
| Stadium: | Taylor Stadium at Simmons Field |
| Capacity: | 3,031 |
| Affiliation / Conference: | _ NCAA Division I / Southeastern |
| President / Chancellor: | Mun Y. Choi |
| Faculty Athletics Rep.: | Pamela Bruzina |
| Director of Athletics: | Desiree Reed-Francois |
| Baseball Sport Administrate | or:TBA |
| Athletic Dept. Phone: | |
| Ticket Office Phone: 1-80 | 0-CAT-PAWS or (573) 884-PAWS |

HISTORY

| First Year of Baseball: | 1891 |
|-------------------------------------|-----------------------|
| All-Time Record (128 years): | 2,370-1,651-21 (.589) |
| All-Time SEC Record (Eight years): | 78-155-1 (.340) |
| NCAA Tournament Appearances: | 15 |
| Last NCAA Tournament Appearance | : 2012 |
| College World Series Appearances: | 6 |
| Last College World Series Appearan | ce: 1964 |
| Regular Season Conference Titles: | 15 |
| Last Conference Title: | 1996 (Big Eight) |
| Conference Tournament Titles: | |
| Last Conference Tournament Title: _ | 2012 (Big 12) |

COACHING / SUPPORT STAFF

| Head Coach: | Steve Bieser |
|----------------------------------|--------------------------|
| Alma Mater: | Southeast Missouri, '89 |
| Record at Mizzou / Years: | 142-113-1 (.555) / Sixth |
| Overall Record / Years: | 280-210-1 (.571) / 10th |
| Assistant Coach / Pitching: | Mitch Plassmeyer |
| Alma Mater: | Bradley, '19 |
| Assistant Coach / Hitting: | Jason Hagerty |
| Alma Mater: | Miami (Fla.), '09 |
| Volunteer Assistant Coach: | Tyler Packanik |
| Alma Mater: | Marietta College, '16 |
| Director of Baseball Operations: | Alex Barton |
| Alma Mater: | Mizzou, '19 |
| | |

ΤΕΔΜ ΙΝΕΠΡΜΔΤΙΠΝ

| 15-36 |
|-----------------|
| 8-22 / 7th-east |
| 18 / 18 |
| 5/4 |
| 12 / 7 |
| |
| 10 / 9 |
| |

MIZZOU IN THE POLLS

| wк | RPI | D1 | BA | USA | NCBWA | СВ |
|------|-----|----|----|-----|-------|----|
| Pre | - | - | - | - | - | - |
| 2/28 | - | - | - | RV | - | - |
| 3/7 | 18 | - | - | RV | RV | - |
| 3/14 | 33 | - | - | RV | RV | - |
| 3/21 | 19 | - | - | - | - | - |

| | | | | | | | | | | | | | | | | | MAT | r C H | ΙEΓ | I UP |
|----------|------|------|-------|-----|-----|-----|----|----|----|-----|-----|------|-----|-----|-----|-----|------|-------|-----|-------|
| BATTING | AVG | OPS | GP-GS | AB | R | н | 2B | 3B | HR | RBI | тв | SLG% | BB | HBP | SO | GDP | OB% | SF | SH | SB-A |
| Missouri | .297 | .844 | 17-17 | 585 | 133 | 174 | 35 | 2 | 16 | 123 | 261 | .446 | 77 | 29 | 133 | 5 | .398 | 13 | 1 | 33-36 |
| Arkansas | .276 | .846 | 19-19 | 631 | 137 | 174 | 40 | З | 23 | 127 | 289 | .458 | 105 | 17 | 201 | 8 | .388 | 9 | 1 | 13-15 |

PITCHING ERA WHIP W-L CG SH SV IP H R ER BB SO 2B 3B HR AB AVG WP HBP BK SFA SHA A-S Missouri 4.78 1.43 12-5 63-17 П П 7 143.0 132 88 76 72 153 22 7 19 547 .241 16 12 1 5 5 Arkansas 2.95 1.34 16-3 74-19 0 0 7 168.0 124 57 55 74 201 23 1 10 596 .208 15 27 З Π 5

DO IT FOR DELUNAS

- Mizzou baseball and the larger baseball community as a whole suffered a great loss when pitching coach Brian DeLunas passed away on the night of Jan. 16 after an extended battle with kidney disease.
- DeLunas was set to return for his second stint with the Tigers after serving as a volunteer assistant in the 2007-09 seasons. He called the Mizzou pitching coach spot his "dream job."
- Mizzou will honor coach DeLunas this season with memorial patches on jersey sleeves along with helmet stickers
- DeLunas' No. 40 jersey will also hang in the Tigers' dugout throughout the season.
- His impact is spread wide across baseball, having spent four seasons in the majors and the better part of two decades mentoring pitchers across all levels of hasehall
- While undoubtedly one of the brightest pitching minds in the sport, those who knew coach DeLunas will remember his genuine and caring nature, always focused on the person more than the game.

IT TAKES TWO (OUTS)

- · Mizzou has been deadly with two outs at the plate this season, posting 43 two-out RBI through 17 games.
- Ross Lovich leads the Tigers with eight two-out RBI on the year.
- In all of 2021, Mizzou had 90 two-out RBI, meaning the 43 through 17 games are already 48% of the Tigers total from a season ago.

FOUR-HOLE MONTY

- Junior first baseman Torin Montgomery enters the weekend with a team-leading .364 batting average and 14 RBI on the season.
- Nine of Montgomery's 14 RBI have come in the first inning to spark the Tigers early.
- The cleanup has a team-leading seven doubles, which rank fifth in doubles per game in the SEC.
- Montgomery also has four sac flies on the season to rank seventh nationally - one off the lead.
- The first baseman has an OPS of 1.008.

TY ON A TEAR

- Junior Ty Wilmsmeyer continues to show his growth in his third season with the Tigers, hitting .361 through the first 17 dames of the year.
- Wilmsmeyer leads the black & gold with 22 base hits on the season
- The outfielder's success doesn't stop at the plate, as Wilmsmeyer is a perfect 5-for-5 on stolen base attempts.
- Wilmsmeyer's 22 hits are already double his 2021 nutnut

LOVICH HANDLING THE LOAD

- Sophomore Ross Lovich has impressed early for the Tigers with a .350 average to open the season along with 12 RBI and 14 runs scored.
- Lovich set a career high in hits with his 4-for-4 day against San Francisco which included a double and two RBI. He added another double and RBI against Arizona State a day later to finish 6-for-9 on the weekend.
- The speedy outfielder has also created havoc on the basepaths, going 6-of-7 in stolen bases.

RUN TIGERS RUN

- Mizzou has swiped 33 bags through 17 games this season to rank among the most dangerous teams on the basepaths.
- The Tigers' 1.94 stolen bases per game lead the SEC and are 31st in the country.
- 12 different players have a stolen base on the season including every Tigers which has started at least half the games this season.

CAPITALIZING CATS

- Mizzou has certainly made the most of its scoring opportunities this season, driving home runs in 51 of 63 chances with a runner on third and less than two outs.
- Montgomery leads the black & gold with a perfect 9-for-9 mark in scoring runners from third with less than two down.
- As a team, the .810 success rate far outpaces that of the Tigers' opponents who score just 53% of the time in the same situation.
- Mizzou has also excelled with runners in scoring position in general, hitting .337 as a team.

FIRST INNING FIRESTARTER

- Torin Montgomery has sparked the Mizzou offense with first-inning RBI in eight different games this season.
- The cleanup hitter has nine total first-inning RBI and is slugging 1.143 in the opening frame.
- Montgomery is 5-for-7 (.714) in the first frame with three doubles and a pair of sac flies.

HISTORIC HOT START

- By scoring 12 and 14 runs in its first two games of the season, Mizzou accomplished a feat it has replicated only five times in its previous 128 seasons.
- The 12-blus runs in back-to-back dames to open a season marked the first occurrence since 2007.
- The other seasons the Tigers started with a dozen or more in the first two games were 1999, 1996, 1988 and 1936.
- The 12 runs in the opener were the most since 2009 for the Tigers.

DANGEROUS DAY AT THE TOP

- Shortstop Josh Day has served as the table setter and more for the Tigers in the leadoff spot.
- The senior is hitting .323 and has scored a teamleading 19 runs on the season.
- Day also leads the club with five home runs, the latest a 403-foot opposite field blast at Vanderbilt.
- His 13 RBI are second on the team while the senior leads all regulars with a .631 slugging percentage.

SCOUTING THE RAZORBACKS

- Arkansas enters the weekend ranked No. 3 in the D1 Baseball poll, marking the second consecutive top-five foe for the Tigers.
- The Razorbacks are led by a standout pitching staff, despite losing ace Peyton Pallette prior to the season. The Hogs boast three weekend starters all with ERAs under 3.50, led by Connor Noland with a 3.07 ERA on Friday nights.
- At the plate, Michael Turner leads Arkansas with a .369 average and 20 RBI. His four homers also pace the Razorbacks.
- As a club, Arkansas is hitting .276 on the season with 23 homers and another 40 doubles.



EC STANDINGS

| EAST | | | | | |
|----------------|-----|-------|---------|------|-----|
| SCHOOL | SEC | SEC% | OVERALL | н | Α |
| Tennessee | 3-0 | 1.000 | 20-1 | 18-0 | 0-0 |
| Vanderbilt | 3-0 | 1.000 | 18-2 | 14-2 | 4-0 |
| Georgia | 2-1 | .667 | 17-4 | 13-2 | 2-0 |
| Florida | 2-1 | .667 | 16-5 | 10-3 | 6-2 |
| Missouri | 0-3 | .000 | 12-5 | 4-1 | 8-4 |
| Kentucky | 0-3 | .000 | 15-7 | 12-3 | 3-4 |
| South Carolina | 0-3 | .000 | 10-10 | 9-4 | 0-5 |

IMMACULATE NEUBECK

- Freshman southpaw Tony Neubeck awed on Friday night at ULM with an immaculate seventh inning.
- The Tiger torched ULM's batters with nine-straight strikes for the rare feat. He then one-upped the immaculate frame with a 3-pitch K to the first batter of the eighth.
- Spanning the 6th, 7th & 8th, Neubeck fired 18-straight strikes.

A SPECIAL WIN AND A CLOSER IN THE MAKING

- Senior Austin Cheeley made his Mizzou debut on Monday, working the final three innings to earn the win for the Tiaers.
- A Mizzou fan since age 10, the St. Louis native transferred home to the Tigers to join his uncle and pitching coach Brian DeLunas.
- The win came in Cheeley's first appearance as a Tiger and the first since the passing of coach DeLunas. Cheeley also had several family members in attendance over the opening weekend, supporting him and the Tigers while honoring coach DeLunas.
- Cheeley's four saves lead the SEC and rank 24th in the country.

HIT ME WITH YOUR BEST SHOT

- Someone has to lead the SEC in hit-by-pitch, and in 2022, Mizzou's Trevor Austin is pacing the league with nine HBP.
- Austin is averaging 0.60 HBP per game, which ranks eighth nationally and leads the SEC.

COLETTA COMING ON

- Senior backstop Mike Coletta got his bat going last weekend at Vanderbilt, posting a two-hit, two-RBI day against the Commodores on Sunday.
- In his five starts, Coletta is now hitting .375 (6-for-16) with five RBI

MAKING THE JUMP

- After spending his first two collegiate seasons at Mineral Area College in southeast Missouri, LHP Nathan Landry has been a key find for the Tigers in 2022.
- Landry has tossed 19.1 innings, the second most on the team. He's shown the ability to work both as a starter and in middle relief as a versatile arm.
- The southpaw also pounds the strike zone, leading the club with 25 strikeouts while walking just three batters on the season.

WEST SCHOOL SEC SEC% OVERALL н А Arkansas 3-0 1.000 16-3 14-2 0-0 Ole Miss 2-1 .667 16-4 12-1 4-3 Texas A&M 2-1 .667 13-7 9-4 3-1 11-5 Auburn 1-2 .333 15-6 0-0 LSU 1-2 .333 15-6 14-3 0-1 Alabama 1-2 .333 13-9 13-4 0-5 Mississippi State 1-2 .333 13-9 10-3 2-4

TRUST IN TROESSER

- After limited action as a freshman in 2021, hardthrowing righty Austin Troesser flashed potential during his summer in the Appalachian League.
- The flamethrower posted a 2.78 ERA in 22.1 IP while going 5-0 en route to an All-Star selection.
- In his first career start, Troesser tossed four innings allowing two runs while striking out six and not allowing a walk.
- In his second start at ULM, Troesser continued his growth with a career-high five innings of one-run baseball. He struck out four and walked just one on 72 pitches to earn his second win.
- Troesser improved to 3-0 on the season with five innings of 1-run ball against Tarleton.
- While he failed to earn the win for the first time against San Francisco, Troesser once again lowered his ERA to 2.45 on the season.
- At Vanderbilt, the sophomore worked two scoreless frames to move his team-leading ERA to 2.21 on the season.

RECORD-TYING DAY (PLUS ONE)

- When Mizzou faced Southern on Wednesday night, the Tigers matched a 59-year-old record with 20 strikeouts as a pitching staff.
- The record harkens back to the infancy of the Big Eight, when the Tigers won a 21-7 game against Colorado on April 18, 1963.
- Nathan Landry was stellar in earning the win at Southern, fanning 10 Jaguars in 4.1 innings of relief.
- Two days later, the Tigers made it back-to-back games with strikeout totals unseen since 1963, as Mizzou punched 19 against ULM.

HOME IN COMO

- Mizzou is no stranger to local talent and once again features a slew of COMO products on the roster. The Tigers have seven Columbia natives on the roster this season.
- Miles and Wright are both Rock Bridge products, while catcher Tre Morris is a Battle High School grad. Four Tigers made their way to campus after high school careers at Hickman, including Trae Robertson, Drew Garrett, Kyle Brown and Ray Schroeder,

MIZZOU RECORD WHEN...

| MIZZOD REGORD WITCH | |
|-------------------------------|------|
| at Taylor Stadium: | 4-1 |
| Away: | 7-4 |
| Neutral Site: | 1-0 |
| Day Games: | 6-4 |
| Night Games: | 6-1 |
| vs. LHP starter: | 5-3 |
| vs. RHP starter: | 7-2 |
| Mizzou scores first: | 10-2 |
| Opponent scores first: | 2-3 |
| Mizzou scores 0-2 runs: | 0-2 |
| Mizzou scores 3-5 runs: | 3-2 |
| Mizzou scores 6-9 runs: | 4-1 |
| Mizzou scores 10+ runs: | 5-0 |
| Opponent scores 0-2 runs: | 5-0 |
| Opponent scores 3-5 runs: | 5-0 |
| Opponent scores 6-9 runs: | 2-3 |
| Opponent scores 10+ runs: | 0-1 |
| Leading after 6 innings: | 9-2 |
| Tied after 6 innings: | 0-0 |
| Trailing after 6 innings: | 3-3 |
| Leading after 7 innings: | 8-1 |
| Tied after 7 innings: | 1-0 |
| Trailing after 7 innings: | 0-4 |
| Leading after 8 innings: | 9-0 |
| Tied after 8 innings: | 0-0 |
| Trailing after 8 innings: | 0-5 |
| Mizzou hits a HR: | |
| Mizzou doesn't hit a HR: | 5-4 |
| 1-run games: | 2-1 |
| Walk-offs: | 0-0 |
| Extra innings (home): | 0-0 |
| Extra innings (away/neutral): | 0-0 |
| Series openers: | 3-1 |
| Series finales: | 3-1 |
| Come-from-behind wins: | 3 |
| | |

| Monday: | 1-0 |
|------------|-----|
| Tuesday: | 1-0 |
| Wednesday: | 1-1 |
| Thursday: | 0-0 |
| Friday: | 3-1 |
| Saturday: | |
| Sunday: | 3-2 |
| | |

#MIZZOUMADE PROS

| Max Scherzer | Los Angeles Dodgers |
|----------------|-----------------------|
| Kyle Gibson | Philadelphia Phillies |
| Pete Fairbanks | |

IN THE MINORS

| Ian Bedell Peoria Chiefs (Cardina | ls) |
|--|-----|
| Trey HarrisMississippi Brav | es |
| Peter Zimmermann FCL Astr | os |
| Kameron MisnerMontgomery Biscuits (Ray | /s] |
| Reggie McClainSWB Railriders (Yankee | es) |
| Michael Plassmeyer Richmond Flying Squirrels (Gian | ts) |
| Josh Lester Toledo Mud Hens (Tige | rs) |
| Brett Graves Midland RockHounds (A | 's) |
| Chris CorneliusReading Fightin' Phils (Phillie | es) |
| Bryce Montes de OcaBinghamton Rumble Ponies (Me | ts) |
| TJ Sikkema Tampa Tarpons (Yankee | es) |
| Robbie GlendinningUnassigned (Roya | ls) |
| | |

A HUB FOR MID-MISSOURI

- The University of Missouri generates \$5 billion in economic impact for the state of Missouri.
- The larger University of Missouri System, comprised of four universities, generated \$6.5 billion in economic impact on the Show Me State.
- The University of Missouri supports nearly 50,000 direct and indirect jobs, both full and part time, in the state.
- Mizzou Athletics generated \$319.1 million in economic impact over the last fiscal year.
- The Tigers support and sustain 3,591 jobs annually. Mizzou Athletics has generated \$15.9 million in state and local taxes.

2022 GAME NOTES

| MIZZOU INDIVIDUAL HITTE | | MIZZOU TEAM |
|-------------------------------|--|--|
| | immermann / Cornelius / Vierling at Texas A&M (March 30, 2019) | 15+ runs score 20+ runs score |
| | | 25+ runs score |
| | | 30+ runs score |
| | | 15+ hits: |
| | | 20+ hits: |
| | | 25+ hits: |
| 2+ doubles: | | 6+ doubles: |
| 3+ doubles: | | 7+ doubles: |
| 4+ doubles: | | 8+ doubles: 9+ doubles: |
| | 2, Eric Garcia vs. Texas Tech (May 13, 2011) | 10+ doubles: |
| 3+ triples: | | 3+ triples: |
| | 2, Luke Mann vs. Auburn (May 20, 2021) | 4+ triples: |
| | | 5+ triples: |
| 4+ home runs: | Jacob Priday vs. Texas (April 11, 2008) | 6+ triples: |
| | Shea McGahan at Southern (Feb. 23, 2022) | 4+ home runs: 5+ home runs: |
| rinch-nit grand slam: | Shea McGahan at Southern (Feb. 23, 2022) | 6+ home runs: |
| 5+ RBI: | | 7+ home runs: |
| | | |
| 7+ RBI: | | 10+ walks: |
| | | 15+ walks: |
| 9+ RBI: | | 4+ hit by pitch |
| 2+ otolon bacac: | | 5+ hit by pitche |
| | | 6+ hit by pitche |
| | | |
| | Ross Lovich, at Nicholls State (Feb. 19, 2022) | 5+ stolen base |
| Stole home (straight steal): | Brandt Belk, at Alabama (May 2, 2021) | 6+ stolen base 7+ stolen base |
| Led off game with home run | :Mark Vierling at South Carolina (April 11, 2021) | 8+ stolen base |
| Pinch hit home run: | Shea McGahan at Southern (Feb. 23, 2022) | |
| - | Greg Folgia vs. Kansas (May 8, 2009) | 7 runs scored |
| Walk-off home run: | Kameron Misner vs. UIC (March 5, 2017) | 8 runs scored 9+ runs scored |
| | Clayton Peterson vs. Northern Illinois (March 11, 2020) | 10+ runs score |
| | | MIZZOU TEAM |
| | | Shutout an opr |
| יישוג-טון פווטן אא סאאסצונוסע | to allow winning run:vs. Chicago State (March 15, 2017) | Shutout an SE |
| MIZZOU INDIVIDUAL PITCH | | Back to back s |
| | game:Nick Tepesch vs. Texas Tech (April 26, 2009) game:Michael Plassmeyer vs. Alabama (April 7, 2018) | 10 strikeouts: |
| | | 11 strikeouts: . |
| | game shutout: Max Scherzer vs. Oklahoma (May 26, 2006) | 12 strikeouts:. |
| Tossed a 9-inning complete | game shutout: Michael Plassmeyer | 13 strikeouts: |
| | Alabama (April 7, 2018) | 14 strikeouts: 15 strikeouts: |
| Tossed a 1-hitter (team): | Sikkema / Ash / Dillard vs. South Carolina (April 27, 2019) | 16 strikeouts: |
| | Bryce Montes De Oca / Giovanni Lopez / Nolan Gromacki | 17 strikeouts: |
| | vs. UMBC (March 2, 2018) | 18 strikeouts: |
| Tossed a no-hitter (solo): | Jim Maddock vs. Nebraska (May 3, 1981) | 19 strikeouts:. 20+ strikeouts |
| Tossed a perfect game: | Never | |
| Tossed an immaculate innir | ng:Tony Neubeck vs, Louisiana-Monroe (Feb. 25, 2022) | MISCELLANED |
| | | Played to a tie: |
| | | Had a rain dela Had a rain-sho |
| | | Had a game ca |
| | | Had a game po |
| Tallied 14-plus strikeouts: | | Had an extra-i |
| | | Tolling three |
| Tallied 20-plus strikeouts: | | Tallied three-g Tallied three-g |
| | | Tallied four-ga |
| BOLD denotes 2022 season | | Tallied doubleh |
| 5555 40H0165 EUEE 3583011 | | Series win over |
| | | Tallied run-rul |
| | | Recorded a trip |
| | | Turned 5+ doul |
| | | |

| 15+ runs scored: | |
|--|--|
| | |
| | |
| | |
| 3U+ runs scored: | |
| 15+ hits: | |
| 20+ hits: | |
| 25+ hits: | |
| 6+ doubles: | |
| | |
| | |
| | |
| | |
| 3+ triples: | |
| | vs. Chicago State (March 21, 20 |
| | |
| | vs. Baylor (April 19, 20 |
| 4+ home runs: | 4, at No. 3 Mississippi State (May 15, 20 |
| | |
| | |
| | |
| | |
| | |
| | |
| | |
| | |
| 6+ hit by pitches: | |
| | |
| | 6, at Nicholls (Feb. 19, 20 |
| 7+ stolen bases: | |
| | |
| 8 runs scored in an inning: | |
| 8 runs scored in an inning: 9+ runs scored in an inning: | |
| 8 runs scored in an inning: 9+ runs scored in an inning: 10+ runs scored in an inning: | |
| 8 runs scored in an inning: 9+ runs scored in an inning: 10+ runs scored in an inning: MIZZOU TEAM PITCHING PRODUCED | |
| 8 runs scored in an inning: 9+ runs scored in an inning: 10+ runs scored in an inning: MIZZOU TEAM PITCHING PRODUCED Shutout an opponent: | |
| 8 runs scored in an inning: 9+ runs scored in an inning: 10+ runs scored in an inning: MIZZOU TEAM PITCHING PRODUCED Shutout an opponent: Shutout an SEC opponent: | |
| 8 runs scored in an inning: 9+ runs scored in an inning: 10+ runs scored in an inning: MIZZOU TEAM PITCHING PRODUCED Shutout an opponent: Shutout an SEC opponent: Back to back shutouts: | |
| 8 runs scored in an inning: 9+ runs scored in an inning: 10+ runs scored in an inning: MIZZOU TEAM PITCHING PRODUCED Shutout an opponent: Shutout an SEC opponent: Back to back shutouts: | |
| 8 runs scored in an inning: 9+ runs scored in an inning: 10+ runs scored in an inning: MIZZOU TEAM PITCHING PRODUCED Shutout an opponent: Shutout an SEC opponent: Back to back shutouts: 10 strikeouts: | |
| 8 runs scored in an inning: 9+ runs scored in an inning: 10+ runs scored in an inning: MIZZOU TEAM PITCHING PRODUCED Shutout an opponent: Shutout an SEC opponent: Back to back shutouts: 10 strikeouts: 11 strikeouts: | |
| 8 runs scored in an inning: 9+ runs scored in an inning: 10+ runs scored in an inning: MIZZOU TEAM PITCHING PRODUCED Shutout an opponent: Shutout an SEC opponent: Back to back shutouts: 10 strikeouts: 11 strikeouts: 12 strikeouts: | |
| 8 runs scored in an inning: 9+ runs scored in an inning: 10+ runs scored in an inning: MIZZOU TEAM PITCHING PRODUCED Shutout an opponent: Shutout an SEC opponent: Back to back shutouts: 10 strikeouts: 11 strikeouts: 12 strikeouts: 13 strikeouts: | |
| 8 runs scored in an inning: | |
| 8 runs scored in an inning: | |
| 8 runs scored in an inning: 9+ runs scored in an inning: 10+ runs scored in an inning: MIZZOU TEAM PITCHING PRODUCED Shutout an opponent: Shutout an SEC opponent: Back to back shutouts: 10 strikeouts: 11 strikeouts: 12 strikeouts: 13 strikeouts: 14 strikeouts: 15 strikeouts: 15 strikeouts: 16 strikeouts: | |
| 8 runs scored in an inning: 9+ runs scored in an inning: 10+ runs scored in an inning: MIZZOU TEAM PITCHING PRODUCED Shutout an opponent: Shutout an SEC opponent: Back to back shutouts: 10 strikeouts: 11 strikeouts: 12 strikeouts: 13 strikeouts: 14 strikeouts: 15 strikeouts: 15 strikeouts: 17 strikeouts: 17 strikeouts: | |
| 8 runs scored in an inning: 9+ runs scored in an inning: 10+ runs scored in an inning: MIZZOU TEAM PITCHING PRODUCED Shutout an opponent: Shutout an SEC opponent: Back to back shutouts: 10 strikeouts: 11 strikeouts: 13 strikeouts: 14 strikeouts: 15 strikeouts: 16 strikeouts: 17 strikeouts: 18 strikeouts: 19 strikeouts: 10 strikeouts: 10 strikeouts: 11 strikeouts: 12 strikeouts: 13 strikeouts: 14 strikeouts: 15 strikeouts: 15 strikeouts: 16 strikeouts: 17 strikeouts: 18 strikeouts: 18 strikeouts: 19 strikeouts: 10 strikeouts: 10 strikeouts: 11 strikeouts: 12 strikeouts: 13 strikeouts: 14 strikeouts: 15 strikeouts | |
| 8 runs scored in an inning: | |
| 8 runs scored in an inning: | |
| 8 runs scored in an inning: 9+ runs scored in an inning: 10+ runs scored in an inning: MIZZOU TEAM PITCHING PRODUCED Shutout an opponent: Shutout an SEC opponent: Back to back shutouts: 10 strikeouts: 11 strikeouts: 12 strikeouts: 13 strikeouts: 14 strikeouts: 15 strikeouts: 15 strikeouts: 15 strikeouts: 17 strikeouts: 18 strikeouts: 19 strikeouts: 20+ strikeouts: 20+ strikeouts: | |
| 8 runs scored in an inning: 9+ runs scored in an inning: 10+ runs scored in an inning: MIZZOU TEAM PITCHING PRODUCED Shutout an opponent: Shutout an SEC opponent: Back to back shutouts: 10 strikeouts: 11 strikeouts: 12 strikeouts: 13 strikeouts: 14 strikeouts: 15 strikeouts: 15 strikeouts: 15 strikeouts: 17 strikeouts: 18 strikeouts: 19 strikeouts: 20+ strikeouts: MISCELLANEOUS | |
| 8 runs scored in an inning: 9+ runs scored in an inning: 10+ runs scored in an inning: MIZZOU TEAM PITCHING PRODUCED Shutout an opponent: Shutout an SEC opponent: Back to back shutouts: 10 strikeouts: 11 strikeouts: 12 strikeouts: 13 strikeouts: 14 strikeouts: 15 strikeouts: 16 strikeouts: 17 strikeouts: 18 strikeouts: 19 strikeouts: 20+ strikeouts: MISCELLANEDUS Played to a tie: | |
| 8 runs scored in an inning: | |
| 8 runs scored in an inning: 9+ runs scored in an inning: 10+ runs scored in an inning: MIZZOU TEAM PITCHING PRODUCED Shutout an opponent: Shutout an SEC opponent: Back to back shutouts: 10 strikeouts: 11 strikeouts: 12 strikeouts: 13 strikeouts: 14 strikeouts: 15 strikeouts: 15 strikeouts: 16 strikeouts: 17 strikeouts: 18 strikeouts: 19 strikeouts: 20+ strikeouts: MISCELLANEOUS Played to a tie: Had a rain delay: Had a rain-shortened game: | |
| 8 runs scored in an inning: 9+ runs scored in an inning: 10+ runs scored in an inning: MIZZOU TEAM PITCHING PRODUCED Shutout an opponent: Shutout an SEC opponent: Back to back shutouts: 10 strikeouts: 11 strikeouts: 12 strikeouts: 13 strikeouts: 14 strikeouts: 15 strikeouts: 15 strikeouts: 16 strikeouts: 17 strikeouts: 18 strikeouts: 19 strikeouts: 10 strikeouts: 11 strikeouts: 12 strikeouts: 13 strikeouts: 14 strikeouts: 15 strikeouts: 15 strikeouts: 16 strikeouts: 17 strikeouts: 18 strikeouts: 19 strikeouts: 19 strikeouts: 19 strikeouts: 19 strikeouts: 19 strikeouts: 10 strikeouts: 10 strikeouts: 10 strikeouts: 10 strikeouts: 11 strikeouts: 12 strikeouts: 13 strikeouts: 14 strikeouts: 15 strikeouts: 15 strikeouts: 16 strikeouts: 17 strikeouts: 18 strikeouts: 19 strikeouts: 19 strikeouts: 19 strikeouts: 19 strikeouts: 19 strikeouts: 10 strikeouts: 10 strikeouts: 10 strikeouts: 11 strikeouts: 12 strikeouts: 13 strikeouts: 14 strikeouts: 15 strikeouts: 15 strikeouts: 16 strikeouts: 17 strikeouts: 18 strikeouts: 19 strikeouts: 19 strikeouts: 10 strikeouts: 10 strikeouts: 10 strikeouts: 10 strikeouts: 10 strikeouts: 10 strikeouts: 11 strikeouts: 12 strikeouts: 13 strikeouts: 14 strikeouts: 15 strikeouts: 15 strikeouts: 16 strikeouts: 17 strikeouts: 17 strikeouts: 18 strikeouts: 19 strikeouts: 19 strikeouts: 10 strikeouts | 8, vs. Saint Louis (Mar. 15, 20 10, vs. Radford (Feb. 21, 21 10, vs. Radford (Feb. 21, 21 11-0, vs. South Carolina (April 27, 22 at Tennessee (May 18, 21 11-0, vs. South Carolina (April 27, 22 10, vs. Saint Louis (Mar, 15, 20 11, at Vanderbilt (Mar. 20, 20 11, at Vanderbilt (Mar. 20, 20 12, vs. San Francisco (Mar. 12, 20 13, vs. Kansas (May 18, 22 14, vs. Texas A6M (April 2, 22 15, at Saint Louis (March 10, 22 16, vs. Western Illinois (March 6, 20 20, vs. Colorado (April 19, 19 20, vs. Florida (April 16, 20 vs. Florida (April 16, 20 7 innings vs. South Carolina (April 28, 20 vs. Gonzaga (Mar. 11-13, 20 |
| 8 runs scored in an inning: 9+ runs scored in an inning: 10+ runs scored in an inning: MIZZOU TEAM PITCHING PRODUCED Shutout an opponent: Shutout an SEC opponent: Back to back shutouts: 10 strikeouts: 11 strikeouts: 12 strikeouts: 13 strikeouts: 14 strikeouts: 15 strikeouts: 16 strikeouts: 17 strikeouts: 18 strikeouts: 19 strikeouts: 19 strikeouts: 20+ strikeouts: MISCELLANEOUS Played to a tie: Had a rain clay: Had a game canceled: Had a game postponed: 10 strikeouts: 10 strikeouts: 11 strikeouts: 12 strikeouts: 13 strikeouts: 14 strikeouts: 15 strikeouts: 15 strikeouts: 15 strikeouts: 16 strikeouts: 17 strikeouts: 18 strikeouts: 19 strikeouts: 19 strikeouts: 19 strikeouts: 19 strikeouts: 10 strikeouts: 10 strikeouts: 10 strikeouts: 11 strikeouts: 12 strikeouts: 13 strikeouts: 14 strikeouts: 15 strikeouts: 15 strikeouts: 16 strikeouts: 17 strikeouts: 18 strikeouts: 19 strikeouts: 19 strikeouts: 19 strikeouts: 10 strikeouts: 10 strikeouts: 10 strikeouts: 10 strikeouts: 11 strikeouts: 12 strikeouts: 13 strikeouts: 14 strikeouts: 15 strikeouts: 15 strikeouts: 16 strikeouts: 17 strikeouts: 18 strikeouts: 19 strikeouts: 19 strikeouts: 10 strikeouts: 10 strikeouts: 10 strikeouts: 10 strikeouts: 10 strikeouts: 11 strikeouts: 12 strikeouts: 13 strikeouts: 14 strikeouts: 14 strikeouts: 15 strikeouts: 15 strikeouts: 16 strikeouts: 17 strikeouts: 18 strikeouts: 19 strikeouts: 19 strikeouts: 10 strikeout | |
| 8 runs scored in an inning: | 8, vs. Saint Louis (Mar. 15, 20 10, vs. Radford (Feb. 21, 20 11, vs. Radford (Feb. 21, 20 11, vs. South Carolina (April 27, 20 10, vs. South Carolina (April 27, 20 11, vs. Saint Louis (Mar 15, 20 11, vs. Saint Louis (Mar 15, 20 11, at Vanderbilt (Mar. 12, 20 12, vs. San Francisco (Mar. 12, 20 13, vs. Kansas (May 18, 20 14, vs. Texas A6M (April 2, 20 15, at Saint Louis (March 10, 20 14, vs. Texas A6M (April 2, 20 15, at Saint Louis (March 10, 20 20, vs. Colorado (April 19, 19 20, vs. Colorado (April 24, 20 <tr< td=""></tr<> |
| 8 runs scored in an inning: | |
| 8 runs scored in an inning: 9+ runs scored in an inning: 10+ runs scored in an inning: MIZZOU TEAM PITCHING PRODUCED Shutout an opponent: Shutout an SEC opponent: Back to back shutouts: 10 strikeouts: 11 strikeouts: 12 strikeouts: 13 strikeouts: 14 strikeouts: 15 strikeouts: 15 strikeouts: 16 strikeouts: 17 strikeouts: 18 strikeouts: 19 strikeouts: 20+ strikeouts: Had a rain delay: Had a game postponed: Had a nextra-inning game: Tallied three-game SEC series sweep: 10 strikeouts: 11 strikeouts: 12 strikeouts: 13 strikeouts: 14 strikeouts: 15 strikeouts: 15 strikeouts: 16 strikeouts: 17 strikeouts: 18 strikeouts: 19 strikeouts: 19 strikeouts: 19 strikeouts: 19 strikeouts: 19 strikeouts: 10 strikeouts: 10 strikeouts: 10 strikeouts: 10 strikeouts: 10 strikeouts: 11 strikeouts: 12 strikeouts: 13 strikeouts: 14 strikeouts: 15 strikeouts: 16 strikeouts: 17 strikeouts: 18 strikeouts: 19 strikeouts: 19 strikeouts: 10 strikeouts: 10 strikeouts: 10 strikeouts: 10 strikeouts: 10 strikeouts: 11 strikeouts: 12 strikeouts: 13 strikeouts: 14 strikeouts: 15 strikeouts: 15 strikeouts: 16 strikeouts: 17 strikeouts: 18 strikeouts: 19 strikeouts: 19 strikeouts: 10 strikeouts: 1 | |
| 8 runs scored in an inning: 9+ runs scored in an inning: 10+ runs scored in an inning: MIZZOU TEAM PITCHING PRODUCED Shutout an opponent: Shutout an SEC opponent: Back to back shutouts: 10 strikeouts: 11 strikeouts: 12 strikeouts: 13 strikeouts: 14 strikeouts: 15 strikeouts: 15 strikeouts: 16 strikeouts: 17 strikeouts: 18 strikeouts: 19 strikeouts: 19 strikeouts: 19 strikeouts: 19 strikeouts: 19 strikeouts: 19 strikeouts: 19 strikeouts: 10 strikeouts: 11 strikeouts: 12 strikeouts: 13 strikeouts: 14 strikeouts: 15 strikeouts: 15 strikeouts: 16 strikeouts: 17 strikeouts: 18 strikeouts: 19 strikeouts: 19 strikeouts: 19 strikeouts: 19 strikeouts: 10 strikeouts: 10 strikeouts: 11 strikeouts: 12 strikeouts: 13 strikeouts: 14 strikeouts: 15 strikeouts: 15 strikeouts: 16 strikeouts: 17 strikeouts: 18 strikeouts: 19 strikeouts: 19 strikeouts: 19 strikeouts: 10 strikeouts: 10 strikeouts: 10 strikeouts: 10 strikeouts: 11 strikeouts: 12 strikeouts: 13 strikeouts: 14 strikeouts: 15 strikeouts: 15 strikeouts: 16 strikeouts: 17 strikeouts: 18 strikeouts: 19 strikeouts: 19 strikeouts: 19 strikeouts: 10 strikeouts: 10 strikeouts: 10 strikeouts: 11 strikeouts: 12 strikeouts: 13 strikeouts: 14 strikeouts: 15 strikeouts: 15 strikeouts: 16 strikeouts: 17 strikeouts: 18 strikeouts: 19 strikeouts: 19 strikeouts: 19 strikeouts: 10 strikeouts: 10 strikeouts: 10 strikeouts: 10 strikeouts: 10 strikeouts: 11 strikeouts: 12 strikeouts: 13 strikeouts: 14 strikeouts: 15 strikeouts: 15 strikeouts: 16 strikeouts: 17 strikeouts: 17 strikeouts: 18 strikeouts: 19 strikeouts: 19 strikeouts: 10 strikeouts | |
| 8 runs scored in an inning: 9+ runs scored in an inning: 10+ runs scored in an inning: MIZZOU TEAM PITCHING PRODUCED Shutout an opponent: Shutout an SEC opponent: Back to back shutouts: 10 strikeouts: 11 strikeouts: 12 strikeouts: 13 strikeouts: 14 strikeouts: 15 strikeouts: 16 strikeouts: 17 strikeouts: 18 strikeouts: 19 strikeouts: 20+ strikeouts: Had a rain delay: Had a rain-shortened game: Had a game canceled: Had a game postponed: Had an extra-inning game: Tallied three-game SEC series sweep: Tallied three-game SEC series sweep: | 8, vs. Saint Louis (Mar. 15, 20. 10, vs. Radford (Feb. 21, 24. 10, vs. South Carolina (April 27, 24. at Tennessee (May 18, 24. 11-0, vs. South Carolina (April 27, 24. at Tennessee (May 18, 24. 10, vs. Saint Louis (Mar. 15, 20. 11, us. Saint Louis (Mar. 15, 20. 11, us. Saint Louis (Mar. 15, 20. 12, vs. San Francisco (Mar. 12, 20. 13, vs. Kansas (May 18, 24. 14, vs. Texas A&M (April 2, 24. 15, at Saint Louis (March 10, 24. 20, vs. Colorado (April 19, 19. 20, vs. Colorado (April 19, 19. 20. vs. South Carolina (April 24, 24. 20. 21. (10 innings, vs. Georgia (March 13, 24. 21. vs. South Carolina (April 28, 24. 21. vs. South Carolina (April 28, 24. 21. vs. South Carolina (April 26, 28. 22. vs. Iona (Feb. 13, 24. 23. vs. South Carolina (April 26, 28. 24. vs. Iona (Feb. 13, 24. 25. vs. Iona (Feb. 13, 24. 26. vs. Iona (Feb. 13, 24. 27. vs. La Salle (March 10, 26. |
| 8 runs scored in an inning: | |
| 8 runs scored in an inning: | 8, vs. Saint Louis (Mar. 15, 20 10, vs. Radford (Feb. 21, 21 10, vs. Radford (Feb. 21, 22 10, vs. Radford (Feb. 21, 22 10, vs. Radford (Feb. 21, 22 10, vs. South Carolina (April 27, 22 at Tennessee (May 18, 22 11-0, vs. South Carolina (April 27, 22 11-0, vs. Soint Louis (Mar. 15, 20 11, at Vanderbilt (Mar. 20, 20 12, vs. Saint Louis (Mar. 15, 20 13, vs. Kansas (May 18, 22 14, vs. Texas A6M (April 2, 22 15, at Saint Louis (March 10, 22 16, vs. Western Illinois (March 6, 20 20, vs. Colorado (April 19, 19 20, vs. Colorado (April 18, 21 20, vs. Colorado (April 18, 22 20, vs. Colorado (April 24, 22 10 innings, vs. Georgia (March 13, 20 |
| 8 runs scored in an inning: | |

| Hit multiple home runs in an inning: | |
|--------------------------------------|---|
| Hit 3+ home runs in an inning: | vs. Arkansas (March 25, 2017) |
| Back to back home runs: | .Ross Lovich / Josh Day, at ULM (Feb. 27, 2022) |

| PLATE I | NUL | | | | |
|---|---------------------------------|--------------------------------------|---|---|---|
| MULTIPLE HIT GAMES | 2 | 3 | 4 | 5+ | TOTAL |
| Josh Day | 6 | 1 | - | - | 7 |
| Ross Lovich | 5 | - | 1 | - | 6 |
| Ty Wilmsymeyer | 4 | 2 | - | - | 6 |
| Torin Montgomery | З | 1 | 1 | - | 5 |
| Tre Morris | З | 1 | - | - | 4 |
| Carlos Peña | З | - | - | - | З |
| Luke Mann | З | - | - | - | З |
| Trevor Austin | 2 | - | - | - | 2 |
| Nander De Sedas | 2 | - | - | - | 2 |
| Juju Stevens | 2 | - | - | - | 2 |
| Mike Coletta | 2 | - | - | - | 2 |
| TEAM | 37 | 6 | 2 | - | 45 |
| | | - | _ | | |
| | 0, | - | _ | | |
| | 2 | 3 | 4 | 5+ | TOTAL |
| MULTIPLE RBI GAMES | | 3 | 4 | 5+ | |
| MULTIPLE RBI GAMES | 2 | | | 5+ - - | TOTAL |
| MULTIPLE RBI GAMES Josh Day Carlos Peña | 2 | 1 | | 5+ - - | TOTAL 3 |
| MULTIPLE RBI GAMES Josh Day Carlos Peña Tre Morris | 2 2 | 1 | | 5+ - - - | TOTAL 3 3 |
| MULTIPLE RBI GAMES Josh Day Carlos Peña Tre Morris Torin Montgomery | 2 2 3 | 1 1 - | | 5+ - - - - | TOTAL 3 3 3 |
| MULTIPLE RBI GAMES Josh Day Carlos Peña Tre Morris Torin Montgomery Ross Lovich | 2 2 3 2 | 1 1 - | | 5+ - - - - - | TOTAL 3 3 3 3 |
| MULTIPLE RBI GAMES Josh Day Carlos Peña Tre Morris Torin Montgomery Ross Lovich Luke Mann | 2 2 3 2 3 | 1 1 - 1 - | | 5+ - - - - - - | TOTAL 3 3 3 3 3 |
| MULTIPLE RBI GAMES Josh Day Carlos Peña Tre Morris Torin Montgomery Ross Lovich Luke Mann Mike Coletta | 2 2 3 2 3 1 | 1 1 - 1 - | | 5+ - - - - - - - - | TOTAL 3 3 3 3 3 2 |
| MULTIPLE RBI GAMES Josh Day Carlos Peña Tre Morris Torin Montgomery Ross Lovich Luke Mann | 2 2 3 2 3 1 2 | 1 1 - 1 - 1 - 1 | | 5+ - - - - - - - - - | TOTAL 3 3 3 3 2 2 2 |

.

| HITTING STREAKS | LONGEST | CURRENT |
|---------------------|----------------|---------|
| Ty Wilmsmeyer | 11 | 2 |
| Joshua Day | 7 | - |
| Tre Morris | 7 | - |
| Torin Montgomery | 6 | 1 : |
| Ross Lovich | 6 | 1 : |
| Luke Mann | 5 | - : |
| Nander De Sedas | 4 | - |
| Fox Leum | 3 | 2 |
| Mike Coletta | 3 | 1 : |
| Juju Stevens | 3 | 1 : |
| Carlos Peña | 2 | 1 |
| | HARD HIT | |
| TOP EXIT VELOCITIES | GAME | EV |
| Torin Montgomery | Gonzaga - 3/9 | 114.1 |
| Luke Mann | SLU - 3/15 | 112.1 |
| Torin Montgomery | Tarleton - 3/5 | 107.9 |
| Luke Mann | Vandy - 3/18 | 107.8 |
| Josh Day | SLU - 3/15 | 107.5 |
| Luke Mann | Gonzaga - 3/9 | 107.6 |
| Torin Montgomery | Tarleton - 3/5 | 106.7 |
| Nander De Sedas | Tarleton - 3/6 | 105.8 |

| HARD HIT | | | | |
|---------------------|----------------|-------|--|--|
| TOP EXIT VELOCITIES | GAME | EV | | |
| Torin Montgomery | Gonzaga - 3/9 | 114.1 | | |
| Luke Mann | SLU - 3/15 | 112.1 | | |
| Torin Montgomery | Tarleton - 3/5 | 107.9 | | |
| Luke Mann | Vandy - 3/18 | 107.8 | | |
| Josh Day | SLU - 3/15 | 107.5 | | |
| Luke Mann | Gonzaga - 3/9 | 107.6 | | |
| Torin Montgomery | Tarleton - 3/5 | 106.7 | | |
| Nander De Sedas | Tarleton - 3/6 | 105.8 | | |
| Fox Leum | SLU - 3/15 | 105.0 | | |
| Carlos Peña | Gonzaga - 3/9 | 104.4 | | |

EXIT VELOS

| MAX EV | AVG EV |
|--------|--|
| 100.6 | 85.5 |
| 99.0 | 87.4 |
| 100.6 | 92.6 |
| 107.5 | 91.8 |
| 105.8 | 83.9 |
| 105.0 | 95.1 |
| 98.2 | 85.3 |
| 112.1 | 90.5 |
| 107.9 | 90.8 |
| 99.6 | 80.7 |
| 104.4 | 89.8 |
| 94.1 | 73.5 |
| 96.7 | 84.3 |
| | |
| | 100.6 99.0 100.6 107.5 105.8 105.0 98.2 112.1 107.9 99.6 104.4 94.1 |

| HOME RUN TRACKER | | | | | | | | | | |
|------------------|-----------------|----------|-----------------|---------|-----|------|-------|-----------|--------|----------|
| No. | Name | Date | Opponent | On-Base | Inn | Outs | Count | Exit Velo | Launch | Distance |
| 1. | Trevor Austin | Feb. 18 | @ Nicholls | 1 | 2 | 0 | 3-1 | - | - | - |
| 2. | Luke Mann | Feb. 18 | @ Nicholls | 0 | 4 | 0 | 1-1 | - | - | - |
| З. | Ty Wilmsmeyer | Feb. 18 | @ Nicholls | 1 | 4 | 2 | 1-1 | - | - | - |
| 4. | Josh Day | Feb. 19 | @ Nicholls | 1 | 6 | 2 | 2-0 | - | - | - |
| 5. | Nander De Sedas | Feb. 19 | @ Nicholls | 1 | 7 | 2 | 2-0 | - | - | - |
| 6. | Josh Day | Feb. 23 | @ Southern | 1 | З | 0 | 0-1 | - | - | - |
| 7. | Carlos Peña | Feb. 23 | @ Southern | 2 | 5 | 1 | 0-0 | - | - | - |
| 8. | Shea McGahan | Feb. 23 | @ Southern | 3 | 9 | 1 | 0-2 | - | - | - |
| 9. | Ross Lovich | Feb. 27 | @ ULM | 0 | 5 | 1 | 2-1 | - | - | - |
| 10. | Josh Day | Feb. 27 | @ ULM | 0 | 5 | 1 | 0-0 | - | - | - |
| 11. | Ross Lovich | March 5 | Tarleton State | D | 8 | 1 | 3-2 | 92.3 | 29 | 362' |
| 12. | Josh Day | March 12 | @ Arizona State | 0 | З | 0 | 0-0 | - | - | - |
| 13. | Carlos Peña | March 13 | @ Arizona State | 0 | 4 | 1 | 1-1 | - | - | - |
| 14. | Jackson Beaman | March 15 | Saint Louis | 2 | 6 | D | 1-2 | 99.5 | 29 | 376' |
| 15. | Luke Mann | March 18 | @ Vanderbilt | 0 | 4 | 2 | 3-2 | 107.8 | 22 | 399' |
| 16. | Josh Day | March 18 | @ Vanderbilt | 0 | 6 | 2 | 0-0 | 103.3 | 25 | 404' |

'8-20 • Arkansas • March 25-2





Mizzou Baseball head coach Steve Bieser enters his sixth season at the helm of the program (2017-present). In his first three years in Mid-Missouri (2017-19), Bieser's 104 wins were the most-ever by any Mizzou Baseball coach in his first three campaigns (Gene McArtor: 91 wins (1974-76) // Tim Jamieson: 89 wins (1995-97)). Additionally, his 104 victories marked the winningest three-year stretch hy the Tigers since 2008-10 (103 victories). Bieser produced 39 wins in Southeastern Conference play from 2017-19, marking Mizzou's top three-year stretch in league play since joining its new conference in 2013. Additionally, it stands as the Tigers' top three-year conference record since 2007-09.

In five seasons thus far at Mizzou, Bieser has helped guide 18 players to the MLB Draft (one - 2021, one - 2020, five - 2019, six - 2018, five - 2017]. In 2021, pitcher Seth Halvorsen's selection made it 26-straight years with a Tiger selected in the MLB Draft. In 2020, RHP Ian Bedell (fourth round - St. Louis Cardinals) became Mizzou's 11th pitcher to be selected among the opening five rounds of the MLB Draft since 2006. In 2019, OF Kameron Misner (35th overall - Miami Marlins) and LHP TJ Sikkema (38th overall - New York Yankees) became Mizzou's eighth and ninth all-time first-round selections. Misner became only the Tigers' second-ever position player to garner first-round accolades, joining C Steve Patchin in 1971. Sikkema became the first Tiger hurler to be selected in the first round since RHP Tanner Houck did so in 2017. In 2018, LHP Michael Plassmeyer was selected in the fourth round (118th overall - Seattle Mariners), marking the third-highest drafted lefty hurler in program history.

Despite a COVID-19 pandemic shortened 2020 season, Bieser and Mizzou still produced a strong campaign with an 11-5 record. The Tigers ended their brief schedule with seven-straight victories, marking the SEC's second-longest winning streak before the season abruptly ended. Mizzou's impressive streak was highlighted by taking two of three at the premier Shriners Hospitals for Children College Classic in Houston, Texas. The Tigers closed their road trip at Minute Maid Park with back to back wins over No. 22 Oklahoma and Texas.

During the 2019 campaign, Mizzou produced five series victories in SEC play, including an impressive 4-1 mark at Taylor Stadium. Two of those series triumphs in Mid-Missouri occurred against nationally ranked foes, highlighted by the program's first-ever series win versus LSU. The five SEC series victories were the most by a Mizzou squad since 2015.

Following a three-game SEC series sweep vs. South Carolina (April 26-28, 2019), Bieser earned his 100th career win at the helm of Mizzou. He produced victory No. 100 in his 161st game in Columbia, becoming the second-fastest head coach in program history to reach 100 wins. He trailed only John "Hi" Simmons, who produced win No. 100 in his 139th career dame at Mizzou.

Bieser was named Mizzou's 14th head coach and just the fourth since 1937 on June 30, 2016. Bieser came to Mizzou after an extremely successful career at Southeast Missouri, where he became the only coach ever to win three consecutive Ohio Valley Conference championships and quided the Redhawks to a 2016 NCAA Regional appearance, their first NCAA bid since 2002.

A two-time OVC Coach of the Year Bieser won 35 or more

games in each of his last three seasons at Southeast Missouri, a feat that had been accomplished just once before he took over the program in 2013. Bieser turned in a .587 winning percentage in his time with the Redhawks, marking the best total among any coach in program history.

Bieser turned in a banner year in 2016, as he earned his 100th career victory and opened OVC play with a perfect 12-0 record, the best start in program history. The season culminated in a regular season OVC championship, an OVC Tournament title and the school's first NCAA Regional since 2002. qualifying for the Starkville Regional at SEC champion Mississinni State

After a successful playing career at Southeast Missouri, Bieser was drafted in the 32nd round of the 1989 MLB Draft by the Philadelphia Phillies. He played 13 years as a professional with nine of those years coming at Triple-A or higher. He made his Major League debut on April 1, 1997, with the New York Mets and played 60 career MLB games between the Mets and the Pittsburgh Pirates, compiling a .250 career average and a .351 career on-base percentage. Bieser made his Major League debut as a catcher, but his versatility led him to play a variety of positions over his career. He closed out his professional career with the Memphis Redbirds (St. Louis Cardinals Triple-A affiliate), where he guided the team to a Triple-A World Series in 2000. He played every position on the field during his professional career.

Bieser, a native of Saint Genevieve, Missouri, went to Southeast Missouri after a very successful tenure as head coach at St. John Vianney High School in Kirkwood, Missouri. In seven seasons leading the Griffins, his team won two state championships in 2004 and 2006, as he compiled a career record of 137-51 (.729).

Bieser and his wife, Diahann, have a son Cole and three daughters, Whitley, Briley and Carley.

HONORS

- 2016 OVC Coach of the Year
- 2014 OVC Coach of the Year

YEAR-BY-YEAR RECORD

| at Mizzou: | | |
|------------|--------|------|
| 2022 | Mizzou | |
| 2021 | Mizzou | |
| 2020 | Mizzou | 11-5 |
| 2019 | Mizzou | |
| 2018 | Mizzou | |
| 2017 | Mizzou | |
| 6 Years | Totals | |

at Southeast Missouri

9 Years

| at obathoadt in | 1000011. | |
|-----------------|--------------------|---------|
| 2016 | Southeast Missouri | 39-21 |
| 2015 | Southeast Missouri | 36-23 |
| 2014 | Southeast Missouri | 37-20 |
| 2013 | Southeast Missouri | 26-33 |
| 4 Years | Totals | .138-97 |
| | | |
| Overall: | | |

| Totals | |
|--------|--|
|--------|--|

COACHING EXPERIENCE

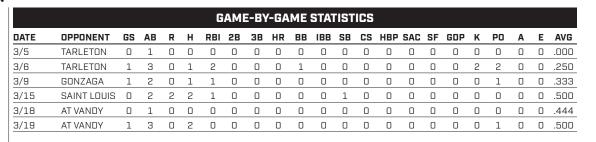
- Head Coach
 - Mizzou (2017-present)
 - Southeast Missouri (2013-16)
 - Vianney High School St. Louis (2004-10)
 - Assistant Coach
 - Southeast Missouri (2011-12)

PLAYING EXPERIENCE

- 13 total seasons of professional baseball with
- nine at Triple-A or higher
- 1998
- Pittsburgh Pirates
- 1997
 - MLB debut with New York Mets
- 1989
 - Drafted in 32nd round by Philadelphia

Phillies 1988-89

- Collegiately at Southeast Missouri



2022 GAME NOTES

1.000

Games 18-20 • Arkansas • March 25-27 • Taylor Stadium



HOMETOWN | WOODBRIDGE, CONN. PREVIOUS SCHOOL | AMITY HS

SINGLE-GAME HIGHS

Hits: 2, twice, MR at Vanderbilt (3/19/22)
Doubles: N/A
Triples: N/A

Home runs: N/A

DDI: 2 ve Tarlatan Stata

 RBI: 2, vs. Tarleton State (3/6/22)

 Runs scored: 2, vs Saint Louis (3/15/22)

 Walks: 1, vs. Tarleton State (3/6/22)

 Stolen bases: 1, vs Saint Louis (3/15/22)

| • | | | | | | | | | | | | | | | | | | | | | | | ••••• |
|------|-------|---------|----|---|---|----|----|----|-----|----|------|----|-----|----|-----|------------|----|----|--------|----|---|---|-------|
| CARE | ER ST | ATISTIC | S | | | | | | | | | | | | | | | | | | | | |
| YEAR | AVG | GP-GS | AB | R | н | 28 | 3B | HR | RBI | тв | SLG% | BB | HBP | SO | GDP | OB% | SF | SH | SB-ATT | PO | Α | Е | FLD% |
| 2022 | .500 | 6-3 | 12 | 2 | 6 | 0 | 0 | 0 | 4 | 6 | .500 | 1 | 0 | 2 | 0 | .538 | 0 | 0 | 1 | 4 | 0 | 0 | 1.000 |

1

0

2

0

.538

0

0

1

4

0

0

.500

6-3

2

6

0

0

0

4

6

12

.500

TOTAL

HITTER PROFILES

| N | |
|-----|--|
| | |
| 4 6 | |
| | |
| T. | |



| C | SR | 5-11 | 200 | R/R |
|------|------|--------|----------|-----|
| HOME | TOWN | FLUSHI | NG, N.Y. | |

SINGLE-GAME HIGHS

Hits: 2, 6 times, MR at Vanderbilt (3/20/22) Doubles: 1, twice, MR at Arizona State [3/13/22]

Triples: N/A

Home runs: 1, vs. Omaha (2/27/21)

RBI: 3, at Illinois State (3/14/21)

Runs scored: 2, 3 times, MR vs Texas A&M [4/2/21]

Walks: 2, twice, MR vs. Tarleton State (3/6/22) Stolen bases: 1, twice, MR at Illinois State [3/14/21]

| | | | | | | G | АМ | Ε-Β\ | -GA | ME | STAT | IST | ICS | | | | | | | | | |
|------|--|---|---|---|---|---|----|------|-----|----|------|-----|-----|---|---|------|---|---|----|---|---|------|
| DATE | | | | | | | | | | | | | | | | AVG | | | | | | |
| 2/21 | | | | | | | | | | | | | | | | .000 | | | | | | |
| 2/23 | /23 AT SOUTHERN 0 1 0 0 0 0 0 0 0 0 0 0 0 0 0 0 1 8 0 0 .000 | | | | | | | | | | | | | | | | | | | | | |
| 3/5 | · | | | | | | | | | | | | | | | | | | | | | |
| 3/6 | TARLETON | 1 | 2 | 0 | 2 | 2 | 0 | 0 | 0 | 2 | 0 | 0 | 0 | 0 | 0 | 0 | 0 | 0 | 9 | 2 | 0 | .400 |
| 3/12 | VS USF | 0 | D | 0 | 0 | 0 | D | D | 0 | 0 | 0 | 0 | 0 | 0 | 0 | 0 | D | 0 | 2 | 0 | 0 | .000 |
| 3/13 | AT ASU | 1 | 4 | 1 | 1 | 0 | 1 | 0 | 0 | 0 | 0 | 0 | 0 | 0 | 0 | 0 | D | 0 | 6 | 0 | 0 | .333 |
| 3/15 | SAINT LOUIS | 0 | 1 | 0 | 1 | 1 | D | 0 | 0 | 0 | 0 | 0 | 0 | 0 | 0 | 0 | D | 0 | 1 | 0 | 1 | .400 |
| 3/19 | AT VANDY | 1 | З | 0 | 0 | 0 | 0 | 0 | 0 | 0 | 0 | 0 | 0 | 0 | 0 | 0 | 0 | 2 | 7 | 1 | 0 | .308 |
| 3/20 | AT VANDY | 1 | З | 0 | 2 | 2 | 0 | 0 | 0 | 1 | 0 | 0 | 0 | 0 | 0 | 0 | 0 | 0 | 11 | 0 | 0 | .375 |

| - | | ATISTIC | | | ····· | | | | | | | | | | | | | | | | | | • |
|-------|------|---------|-----|----|-------|----|----|----|-----|----|------|----|-----|----|-----|------------|----|----|--------|-----|----|---|------|
| YEAR | AVG | GP-GS | AB | R | н | 2B | 3B | HR | RBI | тв | SLG% | BB | HBP | SO | GDP | 0B% | SF | SH | SB-ATT | PO | Α | Е | FLD% |
| 2021 | .204 | 32-27 | 93 | 12 | 19 | 1 | 0 | 1 | 10 | 23 | .247 | 8 | 1 | 33 | 1 | .272 | 1 | 0 | 2 | 232 | 34 | 1 | .996 |
| 2022 | .375 | 9-5 | 16 | 1 | 6 | 1 | 0 | 0 | 5 | 7 | .438 | З | 0 | 4 | 0 | .474 | 0 | 0 | 0 | 51 | 4 | 1 | .982 |
| TOTAL | .229 | 41-32 | 109 | 13 | 25 | 2 | 0 | 1 | 15 | 30 | .275 | 11 | 1 | 37 | 1 | .303 | 1 | 0 | 2 | 283 | 38 | 2 | .994 |





HOMETOWN | COLUMBIA, MO.

PREVIOUS SCHOOL | BATTLE HS

SINGLE-GAME HIGHS

Hits: 3, at Monroe (2/25/22) Doubles: 1, 9 times, MR vs. Gonzaga (3/9/22)

Triples: 1, at SIUE, 4/9/19] Home runs: 1, twice, MR vs. Georgia (4/23/21) RBI: 2, 5 times, MR vs. Tarleton State (3/5/22)

Runs scored: 3, vs Saint Louis (3/15/22)

Walks: 2, at SIUE (4/9/19)

Stolen bases: 1, twice, MR vs. Tarleton State [3/4/22]

| | | | | | | G | AMI | E-B\ | /-GA | ME | STA | rist | ICS | | | | | | | | | |
|------|-------------|----|---|---|---|---|-----|------|------|----|-----|------|-----|---|---|-----|---|---|----|---|---|------|
| DATE | | | | | | | | | | | | | | | | AVG | | | | | | |
| 2/18 | AT NICHOLLS | 1 | 4 | 0 | 1 | 2 | 0 | 0 | 0 | 0 | 0 | 1 | 0 | 0 | 0 | 0 | 0 | 0 | 1 | 0 | 0 | .250 |
| 2/19 | AT NICHOLLS | 1 | 4 | 0 | 0 | 0 | 0 | 0 | 0 | 0 | 0 | 0 | 0 | 0 | 0 | 0 | 0 | 0 | 6 | 1 | 0 | .125 |
| 2/20 | AT NICHOLLS | 1 | 5 | 0 | 0 | 0 | O | 0 | D | D | D | 0 | 0 | D | D | 0 | O | 0 | 7 | З | 0 | .077 |
| 2/21 | AT NICHOLLS | 0 | З | 0 | 0 | 0 | 0 | 0 | 0 | D | 0 | 0 | 0 | D | D | 0 | O | 0 | 2 | 1 | 0 | .063 |
| 2/23 | AT SOUTHERN | 11 | 2 | 1 | 0 | 0 | 0 | 0 | 0 | 1 | 0 | 0 | 0 | 0 | 0 | 0 | 0 | 0 | 8 | 0 | 0 | .056 |
| 2/25 | AT MONROE | 1 | 5 | 0 | З | 2 | 1 | 0 | 0 | 0 | 0 | 0 | 0 | 0 | 0 | 0 | 0 | 0 | 19 | 1 | 0 | .174 |
| 2/27 | AT MONROE | 1 | 5 | 0 | 2 | 0 | 0 | 0 | 0 | D | 0 | 0 | 0 | D | D | 0 | O | 0 | 11 | 0 | 0 | .214 |
| 3/4 | TARLETON | 1 | З | 0 | 1 | 1 | D | D | 0 | D | D | 1 | 0 | 1 | 0 | 0 | 0 | 1 | 13 | 0 | 0 | .226 |
| 3/5 | TARLETON | 1 | 4 | 0 | 1 | 2 | 1 | 0 | 0 | 0 | 0 | 0 | 0 | 0 | 0 | 0 | 0 | 0 | 2 | 1 | 0 | .229 |
| 3/9 | GONZAGA | 1 | 5 | 1 | 2 | 1 | 1 | 0 | 0 | D | 0 | 0 | 0 | D | D | 0 | 1 | 0 | 6 | 0 | 0 | .250 |
| 3/12 | VS USF | 1 | 4 | 0 | 1 | 0 | D | D | 0 | D | D | 0 | 0 | 0 | 0 | 0 | 0 | 1 | 10 | 1 | 0 | .250 |
| 3/15 | SAINT LOUIS | 1 | З | З | 2 | 1 | 0 | 0 | 0 | 1 | 0 | 0 | 0 | 0 | 0 | 0 | 0 | 0 | 8 | 1 | 0 | .277 |
| 3/18 | AT VANDY | 1 | З | 0 | 0 | 0 | 0 | 0 | 0 | 0 | 0 | 0 | 0 | 0 | 0 | 0 | 0 | 1 | 7 | 0 | 0 | .260 |
| 1 | | | | | | | | | | | | | | | | | | | | | | |

11 | 2022 MISSOURI BASEBALL

| YEAR | AVG | GP-GS | AB | R | н | 2B | 3B | HR | RBI | тв | SLG% | BB | HBP | SO | GDP | OB% | SF | SH | SB-ATT | PO | Α | Е | FLD% |
|-------|------|-------|-----|----|----|----|----|----|-----|----|------|----|-----|----|-----|------------|----|----|--------|-----|----|---|-------|
| 2019 | .429 | 10-1 | 7 | 4 | З | 0 | 1 | 0 | 2 | 5 | .714 | З | 0 | 2 | D | .600 | 0 | 0 | 0-0 | 25 | З | 1 | .966 |
| 2020 | .353 | 5-4 | 17 | 1 | 6 | 1 | 0 | 0 | З | 7 | .412 | 1 | 0 | 2 | D | .389 | 0 | 0 | 0-0 | 38 | 9 | 0 | 1.000 |
| 2021 | .258 | 37-32 | 120 | 12 | 31 | 4 | 0 | 2 | 17 | 41 | .342 | 7 | 2 | 16 | 2 | .308 | 1 | 2 | 2-4 | 163 | 16 | З | .984 |
| 2022 | .260 | 13-12 | 50 | 5 | 13 | З | 0 | 0 | 9 | 16 | .320 | 2 | 1 | З | 1 | .302 | 0 | 0 | 2 | 100 | 9 | 0 | 1.000 |
| TOTAL | .273 | 65-49 | 194 | 22 | 53 | 8 | 1 | 2 | 31 | 69 | .356 | 13 | 3 | 23 | 3 | .327 | 1 | 2 | 4 | 326 | 37 | 4 | .989 |

HITTER PROFILES





| POS | YR | HT | WT | B/T |
|-------|--------|-------|----------|------------|
| INF | JR | 6-2 | 200 | B/T S/R |
| HOME | TOWN | PANAM | IA CITY, | PAN. |
| PREVI | DUS SC | HOOL | FLORID. | A ST. |

SINGLE-GAME HIGHS

Hits: 3, 4 times, MR vs. Stetson (4/27/21) Doubles: 2, vs. Virginia Tech (3/9/19) Triples: 1, three times, MR vs SLU (3/15/22) Home runs: 1, 12 times, MR at Nicholls [2/19/22]

RBI: 4, three times, MR vs SLU (3/15/22) Runs scored: 3, 3 times, MR vs. Tarleton State [3/6/22]

Walks: 3, twice, MR at Nicholls (2/21/22) Stolen bases: 1, 4 times, MR at Nicholls [2/21/22]

| | | | | | | G | AMI | Ε-Β\ | /-GA | ME | STAT | IST | ICS | | | | | | | | | |
|------|-------------|----|---|---|---|---|-----|------|------|----|------|-----|-----|---|---|-----|---|---|---|---|---|-------|
| DATE | | | | | | | | | | | | | | | | AVG | | | | | | |
| 2/19 | AT NICHOLLS | 0 | 1 | 1 | 1 | 2 | 0 | 0 | 1 | 0 | 0 | 0 | 0 | 0 | 0 | 0 | 0 | 0 | 0 | 0 | 0 | 1.000 |
| 2/21 | AT NICHOLLS | 1 | 2 | 1 | 0 | 0 | 0 | 0 | 0 | З | 0 | 1 | 0 | 0 | 0 | 0 | 0 | 0 | 1 | З | 1 | .333 |
| 2/23 | AT SOUTHERN | 10 | З | 1 | 0 | 0 | 0 | 0 | 0 | 1 | 0 | 0 | 0 | 0 | 0 | 0 | 0 | 1 | 0 | 1 | 0 | .167 |
| 3/5 | TARLETON | 0 | 1 | 0 | 1 | 0 | 0 | D | 0 | Ο | D | 0 | 0 | 0 | 0 | 0 | 0 | 0 | 1 | 0 | 0 | .286 |
| 3/6 | TARLETON | 1 | З | З | 2 | 0 | 1 | 0 | 0 | 2 | 0 | 0 | 0 | 0 | 0 | 0 | 0 | 0 | 1 | 0 | 0 | .400 |
| 3/12 | VS USF | 0 | D | 0 | 0 | 0 | O | D | D | D | D | 0 | 0 | 0 | 0 | 0 | D | 0 | 0 | 0 | 0 | .000 |
| 3/13 | AT ASU | 1 | З | 0 | 1 | 1 | 0 | D | D | Ο | 0 | 0 | Ο | 0 | 0 | 1 | 0 | 0 | 1 | 4 | 0 | .385 |
| 3/15 | SAINT LOUIS | 1 | З | 2 | 2 | 4 | 0 | 1 | 0 | 0 | 0 | 0 | 0 | 0 | 0 | 1 | 0 | 1 | 1 | 1 | 1 | .438 |
| 3/18 | AT VANDY | 1 | З | 0 | 0 | 0 | 0 | 0 | 0 | 0 | 0 | 0 | 0 | 0 | 0 | 0 | 0 | 1 | 1 | 3 | 0 | .368 |
| 3/20 | AT VANDY | 1 | З | D | 0 | 1 | 0 | D | 0 | 0 | 0 | 0 | D | 0 | 0 | 1 | 0 | 1 | 0 | З | 1 | .318 |

CAREER STATISTICS

| YEAR | AVG | GP-GS | AB | R | н | 2B | 3B | HR | RBI | тв | SLG% | BB | HBP | SO | GDP | 08% | SF | SH | SB | PO | Α | Е | FLD% |
|-------|------|---------|-----|----|----|----|----|----|-----|-----|------|----|-----|-----|-----|------------|----|----|----|-----|-----|----|------|
| 2019* | .231 | 62-62 | 208 | 38 | 48 | 8 | 1 | 4 | 32 | 70 | .337 | 29 | 12 | 61 | - | .353 | З | 1 | З | 92 | 125 | 18 | .923 |
| 2020* | .150 | 17-17 | 60 | 9 | 9 | 0 | 0 | 0 | 7 | 9 | .150 | 12 | 2 | 22 | - | .307 | 1 | 0 | 2 | 22 | 35 | 8 | .877 |
| 2021* | .196 | 52-52 | 179 | 34 | 35 | 7 | 1 | 7 | 18 | 65 | .363 | 17 | 11 | 59 | - | .303 | 1 | 0 | 0 | 77 | 104 | 17 | .914 |
| 2022 | .318 | 11-6 | 22 | 8 | 7 | 1 | 1 | 1 | 8 | | .591 | 6 | 0 | 4 | 0 | .419 | З | 0 | 1 | 6 | 15 | З | .875 |
| TOTAL | .211 | 142-137 | 469 | 89 | 99 | 16 | 3 | 12 | 65 | 157 | .335 | 64 | 25 | 146 | 3 | .332 | 8 | 1 | 6 | 197 | 279 | 46 | .912 |

| B | DAY |
|---|-----|
| | |

| POS | YR | HT | WT | B/T |
|------|------|--------|---------|-----|
| INF | SR | 6-2 | 200 | R/R |
| HOME | TOWN | NATCHI | EZ. MIS | S. |

PREVIOUS SCHOOL | COPIAH LINCOLN

SINGLE-GAME HIGHS

Hits: 3, twice, MR at Alabama (4/30/21) Doubles: 2, twice, MR at Southern (2/23/22)

Triples: N/A

Home runs: 1, seven times, MR at Vanderbilt (3/18/22)

RBI: 3, at Southern (2/23/22)

Runs scored: 3, twice, MR vs. Tarleton State (3/6/22)

Walks: 3, twice, MR at Nicholls (2/18/22)

Stolen bases: 1, 11 times, MR vs SLU (3/15/22)

| | | | | | G | AME | E-BY | ′-GA | ME | STAI | rist | ICS | | | | | | | | | |
|-------------|--|--|---|---|---|---|---|---|---|--|--|--|---|---|---|---|---|---|---|--|---|
| OPPONENT | GS | AB | R | н | RBI | 2B | 3B | HR | BB | IBB | SB | CS | нвр | SAC | SF | GDP | к | PO | Α | Е | AVG |
| AT NICHOLLS | 1 | 2 | 1 | 1 | 0 | 0 | 0 | 0 | З | 0 | 0 | 0 | 0 | 0 | 0 | 0 | 0 | 0 | З | 1 | .500 |
| AT NICHOLLS | 1 | З | 1 | 1 | 2 | 0 | 0 | 1 | 1 | 0 | 0 | 0 | 0 | 0 | 0 | 0 | 0 | 0 | 1 | 0 | .400 |
| AT NICHOLLS | 1 | 5 | 0 | 2 | 2 | D | O | 0 | D | D | 0 | 0 | 0 | 0 | 0 | O | 2 | 2 | 1 | 0 | .400 |
| AT NICHOLLS | 1 | З | З | 1 | 0 | 0 | 0 | 0 | 1 | 0 | 1 | 0 | 1 | 0 | 0 | 0 | 0 | 4 | 4 | 0 | .385 |
| AT SOUTHERN | 1 | 5 | 2 | З | 3 | 2 | D | 1 | 0 | 0 | 0 | 0 | 0 | 0 | 0 | O | 2 | 0 | 0 | 0 | .444 |
| AT MONROE | 1 | 4 | 2 | 2 | 0 | D | O | 0 | 1 | D | 1 | 0 | 0 | 0 | 0 | O | 0 | 1 | 0 | 0 | .455 |
| AT MONROE | 1 | 5 | 1 | 2 | 1 | Ο | D | 1 | Ο | 0 | 1 | 0 | 0 | 0 | 0 | O | 1 | 0 | 0 | 0 | .444 |
| TARLETON | 1 | 5 | 0 | 0 | 0 | 0 | 0 | 0 | 0 | 0 | 0 | 0 | 0 | 0 | 0 | 0 | З | 0 | 1 | 0 | .375 |
| TARLETON | 1 | З | 1 | 2 | 1 | 1 | O | 0 | D | D | 0 | 1 | 1 | 0 | 0 | O | 0 | 2 | 1 | 1 | .400 |
| TARLETON | 1 | З | З | 1 | 0 | 1 | D | 0 | 2 | 0 | 0 | 0 | 0 | 0 | 0 | O | 0 | 2 | 0 | 0 | .395 |
| GONZAGA | 1 | 5 | 1 | 2 | 1 | 0 | D | D | 0 | 0 | D | 0 | 0 | D | 0 | 0 | 1 | 1 | 2 | 1 | .395 |
| VS USF | 1 | 4 | 0 | 0 | 0 | 0 | 0 | 0 | 0 | 0 | 0 | 0 | 1 | 0 | 0 | 0 | 1 | З | 0 | 0 | .362 |
| AT ASU | 1 | 4 | 2 | 1 | 1 | Ο | D | 1 | 1 | 0 | 0 | 0 | 0 | 0 | 0 | O | 1 | 2 | 2 | 0 | .353 |
| SAINT LOUIS | 1 | 4 | 1 | 2 | 1 | 1 | D | D | Ο | 0 | 1 | 0 | 0 | D | 0 | 0 | 1 | D | 2 | 0 | .364 |
| AT VANDY | 1 | З | 1 | 1 | 1 | 0 | 0 | 1 | 0 | 0 | 0 | 0 | 0 | 0 | 0 | 0 | 2 | 1 | 0 | 0 | .362 |
| AT VANDY | 1 | З | 0 | 0 | 0 | 0 | 0 | 0 | 0 | 0 | 0 | 0 | 1 | 0 | 0 | 0 | 2 | 0 | 2 | 0 | .344 |
| AT VANDY | 1 | 4 | 0 | 0 | 0 | 0 | 0 | 0 | 0 | 0 | 0 | 0 | 1 | 0 | 0 | 0 | 1 | 2 | З | 0 | .323 |
| | AT NICHOLLS AT NICHOLLS AT NICHOLLS AT NICHOLLS AT NICHOLLS AT SOUTHERN AT MONROE AT MONROE TARLETON TARLETON TARLETON GONZAGA VS USF AT ASU SAINT LOUIS AT VANDY AT VANDY | AT NICHOLLS 1 AT NORHOLS 1 AT NONROE 1 AT MONROE 1 AT MONROE 1 TARLETON 1 GONZAGA 1 VS USF 1 AT ASU 1 SAINT LOUIS 1 AT VANDY 1 | AT NICHOLLS 1 2 AT NICHOLLS 1 3 AT NICHOLLS 1 3 AT NICHOLLS 1 3 AT NICHOLLS 1 3 AT NICHOLLS 1 4 AT NICHOLLS 1 4 AT NONROE 1 4 AT MONROE 1 5 TARLETON 1 3 GONZAGA 1 5 VS USF 1 4 AT ASU 1 4 ATASU 1 4 AT ASU 1 4 AT VANDY 1 3 AT VANDY 1 3 | AT NICHOLLS 1 2 1 AT NICHOLLS 1 3 1 AT NICHOLLS 1 5 0 AT NICHOLLS 1 5 2 AT NICHOLLS 1 3 3 AT NICHOLLS 1 4 2 AT NICHOLLS 1 3 3 AT NICHOLLS 1 5 1 AT NICHOLLS 1 4 2 AT MONROE 1 3 3 TARLETON 1 3 3 GONZAGA 1 5 1 VS USF 1 4 2 AT ASU 1 4 2 SAINT LOUIS 1 4 1 AT VANDY 1 3 1 | AT NICHOLLS 1 2 1 1 AT NICHOLLS 1 3 1 1 AT NICHOLLS 1 5 0 2 AT NICHOLLS 1 3 3 1 AT NICHOLLS 1 5 0 2 AT NICHOLLS 1 5 2 3 AT MONROE 1 5 2 2 AT MONROE 1 5 0 0 TARLETON 1 5 1 2 TARLETON 1 3 3 1 GONZAGA 1 5 1 2 VS USF 1 4 2 1 AT VANDY 1 3 1 1 | OPPONENT GS AB F H RBI AT NICHOLLS 1 2 1 1 0 AT NICHOLLS 1 3 1 1 2 AT NICHOLLS 1 3 1 1 2 AT NICHOLLS 1 3 1 1 2 AT NICHOLLS 1 3 3 1 2 AT NICHOLLS 1 3 3 1 3 AT NICHOLLS 1 3 3 1 3 AT NICHOLLS 1 3 3 1 3 AT NORDEN 1 4 2 3 3 AT MONROE 1 5 1 2 1 AT MONROE 1 5 1 2 1 TARLETON 1 3 1 2 1 GONZAGA 1 3 3 1 3 YSUSF 1 | DPPONENTISABFHRBIZAT NICHOLLS121100AT NICHOLLS131120AT NICHOLLS150220AT NICHOLLS150220AT NICHOLLS150220AT NICHOLLS152331AT NICHOLLS152331AT NORMOR151200AT MONROR151211ATALETON151211TARLETON131211GONZAGA142111ATASU142111ATANDY131111AT VANDY130000 | DPPONENTGSABFHRBI2B3BAT NICHOLLS1211000AT NICHOLLS1311200AT NICHOLLS1501200AT NICHOLLS1501200AT NICHOLLS1501000AT NICHOLLS1501000AT NICHOLLS1523320AT NORMOR1523320AT MONROE1512100ATMONROE1512100ATALETON1512110ATALETON1311010GONZAGA1512110ATASU1421100ATASU1421110ATANDY1311100 | DPPONENTISABRHRBI2B3BHAT NICHOLLS12110000AT NICHOLLS131120000AT NICHOLLS150220000AT NICHOLLS150220000AT NICHOLLS1502330000AT NICHOLLS15233300000AT NICHOLLS15233300000AT NICHOLLS1512100000AT NICHOLLS1512110000AT MONROE1512110000ATALETON15121100000ATALETON151211000000ATALETON151211000000ATALETON151211000000ATALETON1412110 <t< td=""><td>DPPONENTGSABFHRBIZBSBHRBBAT NICHOLLS121100003AT NICHOLLS131120011AT NICHOLLS150220011AT NICHOLLS150220001AT NICHOLLS150220001AT NICHOLLS152332011AT NORMOR152332011AT MONROR15121010111ATALETON1512110011ARALETON1331111111ATALETON1512111111ATALETON13121111111ATALETON13111111111ATALETON13111111111ATALETON13111111111ATALETON13<</td><td>OPPONENTISABBISBBBBBBBBAT NICHOLLS121100030AT NICHOLLS1311200030AT NICHOLLS1502200011AT NICHOLLS1502200000AT NICHOLLS1502200000AT NICHOLLS15022000000AT NICHOLLS15233200010AT NICHOLLS16220000100AT NICHOLLS16221000100AT NICHOLLS16221100100AT NICHOLLS15121100010AT NICHOLLS15121100000AT NONROP151211000000ATALETON1512110000000ATALE</td><td>DPPONENTISABFHRBI2BJBHRBBBBBBBBSBAT NICHOLLS1211000110AT NICHOLLS13112001100110AT NICHOLLS150220011000000AT NICHOLLS1502200<td>AT NICHOLLS 1 2 1 1 0 0 0 3 0 0 0 AT NICHOLLS 1 3 1 1 2 0 0 1 1 0 0 AT NICHOLLS 1 5 0 2 2 0 0 1 1 0 0 0 AT NICHOLLS 1 3 3 1 0 <</td><td>DPPONENTGSABRHRBI2B3BHRBBIBBSBCSHPPAT NICHOLLS1211000030000AT NICHOLLS131120011100000000AT NICHOLLS1502200110000000AT NICHOLLS15022000100000000AT NICHOLLS15022000100</td></td></t<> <td>DPPONENTGSABRHRBI2B3BHRBBBBBBBBCBHBHBABAT NICHOLLS1211000110011001100110011001100<td< td=""><td>DPPONENTGSABRHRBI2B3BHRBBIBBSBCSHBP SACSFAT NICHOLLS121100003000000AT NICHOLLS1311200111000</td><td>DPPONENTGSABRHRBI2B3BHRBBIBBSBCSHBP SASFGDAT NICHOLLS121100010100<!--</td--><td>DPPONENT GS AB R H RBI 2B 3B HR BB IB IS <</td><td>DPPONENTGSABRHRBI2B3BHRBBIBBSBCSHBP SACSFGDPKPDIAT NICHOLLS1110000300</td><td>DPPONENTGSABRHRB2B3BHRBBIBSBISIB</td><td>DPPONENTGSABRHRBI2B3BHRBBBBBBCSHEP >ACSFGDPKPDAEAT NICHOLLS121100011001100110010000000000000000000011AT NICHOLLS15022001100</td></td></td<></td> | DPPONENTGSABFHRBIZBSBHRBBAT NICHOLLS121100003AT NICHOLLS131120011AT NICHOLLS150220011AT NICHOLLS150220001AT NICHOLLS150220001AT NICHOLLS152332011AT NORMOR152332011AT MONROR15121010111ATALETON1512110011ARALETON1331111111ATALETON1512111111ATALETON13121111111ATALETON13111111111ATALETON13111111111ATALETON13111111111ATALETON13< | OPPONENTISABBISBBBBBBBBAT NICHOLLS121100030AT NICHOLLS1311200030AT NICHOLLS1502200011AT NICHOLLS1502200000AT NICHOLLS1502200000AT NICHOLLS15022000000AT NICHOLLS15233200010AT NICHOLLS16220000100AT NICHOLLS16221000100AT NICHOLLS16221100100AT NICHOLLS15121100010AT NICHOLLS15121100000AT NONROP151211000000ATALETON1512110000000ATALE | DPPONENTISABFHRBI2BJBHRBBBBBBBBSBAT NICHOLLS1211000110AT NICHOLLS13112001100110AT NICHOLLS150220011000000AT NICHOLLS1502200 <td>AT NICHOLLS 1 2 1 1 0 0 0 3 0 0 0 AT NICHOLLS 1 3 1 1 2 0 0 1 1 0 0 AT NICHOLLS 1 5 0 2 2 0 0 1 1 0 0 0 AT NICHOLLS 1 3 3 1 0 <</td> <td>DPPONENTGSABRHRBI2B3BHRBBIBBSBCSHPPAT NICHOLLS1211000030000AT NICHOLLS131120011100000000AT NICHOLLS1502200110000000AT NICHOLLS15022000100000000AT NICHOLLS15022000100</td> | AT NICHOLLS 1 2 1 1 0 0 0 3 0 0 0 AT NICHOLLS 1 3 1 1 2 0 0 1 1 0 0 AT NICHOLLS 1 5 0 2 2 0 0 1 1 0 0 0 AT NICHOLLS 1 3 3 1 0 < | DPPONENTGSABRHRBI2B3BHRBBIBBSBCSHPPAT NICHOLLS1211000030000AT NICHOLLS131120011100000000AT NICHOLLS1502200110000000AT NICHOLLS15022000100000000AT NICHOLLS15022000100 | DPPONENTGSABRHRBI2B3BHRBBBBBBBBCBHBHBABAT NICHOLLS1211000110011001100110011001100 <td< td=""><td>DPPONENTGSABRHRBI2B3BHRBBIBBSBCSHBP SACSFAT NICHOLLS121100003000000AT NICHOLLS1311200111000</td><td>DPPONENTGSABRHRBI2B3BHRBBIBBSBCSHBP SASFGDAT NICHOLLS121100010100<!--</td--><td>DPPONENT GS AB R H RBI 2B 3B HR BB IB IS <</td><td>DPPONENTGSABRHRBI2B3BHRBBIBBSBCSHBP SACSFGDPKPDIAT NICHOLLS1110000300</td><td>DPPONENTGSABRHRB2B3BHRBBIBSBISIB</td><td>DPPONENTGSABRHRBI2B3BHRBBBBBBCSHEP >ACSFGDPKPDAEAT NICHOLLS121100011001100110010000000000000000000011AT NICHOLLS15022001100</td></td></td<> | DPPONENTGSABRHRBI2B3BHRBBIBBSBCSHBP SACSFAT NICHOLLS121100003000000AT NICHOLLS1311200111000 | DPPONENTGSABRHRBI2B3BHRBBIBBSBCSHBP SASFGDAT NICHOLLS121100010100 </td <td>DPPONENT GS AB R H RBI 2B 3B HR BB IB IS <</td> <td>DPPONENTGSABRHRBI2B3BHRBBIBBSBCSHBP SACSFGDPKPDIAT NICHOLLS1110000300</td> <td>DPPONENTGSABRHRB2B3BHRBBIBSBISIB</td> <td>DPPONENTGSABRHRBI2B3BHRBBBBBBCSHEP >ACSFGDPKPDAEAT NICHOLLS121100011001100110010000000000000000000011AT NICHOLLS15022001100</td> | DPPONENT GS AB R H RBI 2B 3B HR BB IB IS < | DPPONENTGSABRHRBI2B3BHRBBIBBSBCSHBP SACSFGDPKPDIAT NICHOLLS1110000300 | DPPONENTGSABRHRB2B3BHRBBIBSBISIB | DPPONENTGSABRHRBI2B3BHRBBBBBBCSHEP >ACSFGDPKPDAEAT NICHOLLS121100011001100110010000000000000000000011AT NICHOLLS15022001100 |

CAREER STATISTICS

| YEAR | AVG | GP-GS | AB | R | н | 28 | 3B | HR | RBI | тв | SLG% | BB | HBP | SO | GDP | 08% | SF | SH | SB | PO | Α | Е | FLD% |
|-------|------|-------|-----|----|----|----|----|----|-----|----|------|----|-----|----|-----|------------|----|----|----|----|-----|---|------|
| 2021 | .250 | 44-43 | 152 | 18 | 38 | 4 | 0 | 2 | 21 | 48 | .316 | 25 | 5 | 37 | 3 | .374 | 0 | 2 | 7 | 60 | 84 | 4 | .973 |
| 2022 | .323 | 17-17 | 65 | 19 | 21 | 5 | 0 | 5 | 13 | 41 | .631 | 9 | 5 | 17 | 0 | .443 | 0 | D | 4 | 20 | 22 | З | .933 |
| TOTAL | .272 | 61-60 | 217 | 37 | 59 | 9 | 0 | 7 | 34 | 89 | .410 | 34 | 10 | 54 | 3 | .395 | 0 | 2 | 11 | 80 | 106 | 7 | .964 |

HITTER PROFILES

| | D 2/ 3/ 3/ |
|---|----------------------------|
| SWIMS | |
| POS YR HT WT B/T INF JR 5-10 180 R/R HOMETOWN ST. LOUIS, MO. ST. LOUIS, MO. ST. LOUIS, MO. ST. LOUIS, MO. | |
| PREVIOUS SCHOOL MO. SOUTHERN | |
| SINGLE-GAME HIGHS | |
| Hits: 1, at Southern (2/23/22) | |
| Doubles: N/A | |
| Triples: N/A | |
| Home runs: N/A | |
| RBI: 3, at Southern (2/23/22) | |
| Runs scored: 2, at Southern (2/23/22) | |
| Walks: 1, at Southern (2/23/22) | |
| Stolen bases: N/A | |
| | 1 |

| | | | | | | G | AMI | E-B\ | /-GA | ME | STAT | rist | ICS | | | | | | | | | |
|------|-------------|---|---|---|---|---|-----|------|------|----|------|------|-----|---|---|---|---|---|---|---|---|------|
| DATE | | | | | | | | | | | | | | | | | | | | | | |
| 2/23 | | | | | | | | | | | | | | | | | | | | | | |
| 3/6 | TARLETON | 0 | 1 | 0 | 0 | D | D | Ο | 0 | Ο | D | 0 | 0 | 0 | 0 | 0 | 0 | 0 | 1 | 0 | 0 | .500 |
| 3/15 | SAINT LOUIS | 0 | 1 | 0 | 0 | 0 | 0 | 0 | 0 | 0 | 0 | 0 | 0 | 0 | 0 | 0 | 0 | 0 | 1 | 0 | 0 | .333 |

| - | | ATISTIC | | | | | | | | | | | | | | | | | | | | | • |
|-------|------|---------|----|---|---|----|----|----|-----|----|------|----|-----|----|-----|------------|----|----|--------|----|---|---|-------|
| YEAR | AVG | GP-GS | AB | R | н | 2B | 3B | HR | RBI | тв | SLG% | BB | HBP | SO | GDP | 0B% | SF | SH | SB-ATT | PO | Α | Е | FLD% |
| 2022 | .333 | 3-0 | З | 2 | 1 | D | D | D | З | 1 | .333 | 1 | 0 | 0 | 0 | .400 | 1 | 0 | 0 | 2 | 0 | 0 | 1.000 |
| TOTAL | .333 | 3-0 | 3 | 2 | 1 | 0 | 0 | 0 | 3 | 1 | .333 | 1 | 0 | 0 | 0 | .400 | 1 | 0 | 0 | 2 | 0 | 0 | 1.000 |

FLD%

1.000

.943

.970

Α

0

1

1

Е

0

2

2

Games 18-20 • Arkansas • March 25-27 • Taylor Stadium

| | | 1 | | |
|------|----------------|---|----|--|
| N.N. | - | F | | |
| C. | - | - | | |
| | and the second | | 3, | |



HOMETOWN | OVERLAND PARK, KAN. PREVIOUS SCHOOL | BLUE VALLEY WEST

SINGLE-GAME HIGHS

Hits: 4, vs. San Francisco (3/12/22) Doubles: 1, three times, MR at Arizona State [3/13/22]

Triples: 1, vs. Omaha (2/27/21)

Home runs: 1, twice, MR vs. Tarleton State [3/5/22]

RBI: 2, three times, MR vs. San Francisco [3/12/22]

Runs scored: 3, at Nicholls (2/19/22) Walks: 2, at Nicholls (2/20/22)

Stolen bases: 3, at Nicholls (2/19/22)

| | | | | | | G | AMI | E-BY | ′-GA | ME | STAT | rist | ICS | | | | | | | | | |
|------|-------------|----|----|---|---|-----|-----|------|------|----|------|------|-----|-----|-----|----|-----|---|----|---|---|------|
| DATE | OPPONENT | GS | AB | R | н | RBI | 2B | 3B | HR | BB | IBB | SB | CS | HBP | SAC | SF | GDP | к | PO | Α | Е | AVG |
| 2/18 | at NICHOLLS | 1 | З | 1 | 2 | 1 | 1 | 0 | 0 | 1 | 0 | 0 | 0 | 0 | 0 | 0 | 0 | 0 | 1 | 0 | 0 | .667 |
| 2/19 | at NICHOLLS | 1 | 4 | З | 2 | 2 | 0 | 0 | 0 | 0 | 0 | З | 0 | 0 | 0 | 0 | 0 | 1 | З | 0 | 0 | .571 |
| 2/20 | at NICHOLLS | 1 | 2 | 0 | 1 | 2 | 0 | 0 | 0 | 2 | 0 | 0 | 0 | 0 | 0 | 0 | 0 | 0 | 1 | 0 | 0 | .556 |
| 2/21 | at NICHOLLS | 1 | 4 | 0 | 0 | 0 | 0 | 0 | 0 | 0 | 0 | 1 | 0 | 1 | 0 | 0 | 0 | 0 | 1 | 0 | 0 | .385 |
| 2/23 | at SOUTHERN | 1 | 4 | 1 | 1 | 0 | 0 | 0 | 0 | 0 | 0 | 0 | 0 | 0 | 0 | 0 | 0 | 0 | 0 | 0 | 0 | .353 |
| 2/25 | at MONROE | 1 | 4 | 0 | 1 | 0 | 0 | 0 | 0 | 0 | 0 | 0 | 0 | 0 | 0 | 0 | 0 | 0 | 1 | 0 | 0 | .333 |
| 2/27 | at MONROE | 1 | 4 | 2 | 2 | 1 | 0 | 0 | 1 | 0 | 0 | 0 | 0 | 0 | 0 | 0 | 0 | 1 | З | 0 | 0 | .360 |
| 3/4 | TARLETON | 1 | 4 | 0 | 0 | 0 | 0 | 0 | 0 | 0 | 0 | 0 | 0 | 0 | 0 | 0 | 0 | 1 | 2 | 0 | 0 | .310 |
| 3/5 | TARLETON | 1 | З | 2 | 1 | 1 | 0 | 0 | 1 | 0 | 0 | 0 | 0 | 1 | 0 | 0 | 1 | 1 | 4 | 0 | 0 | .313 |
| 3/6 | TARLETON | 1 | 4 | 1 | 1 | 0 | 0 | 0 | 0 | 0 | 0 | 0 | 0 | 0 | 0 | 0 | 0 | 0 | 2 | 0 | 1 | .308 |
| 3/9 | GONZAGA | 1 | 4 | 0 | 2 | 1 | 0 | 0 | 0 | 0 | 0 | 1 | 0 | 0 | 0 | 0 | 0 | 0 | З | 1 | 1 | .325 |
| 3/12 | VS USF | 1 | 4 | 0 | 4 | 2 | 1 | 0 | 0 | 0 | 0 | 0 | 1 | 0 | 0 | 0 | 0 | 0 | 1 | 0 | 0 | .386 |
| 3/13 | AT ASU | 1 | 5 | 1 | 2 | 1 | 1 | 0 | 0 | 0 | 0 | 0 | 0 | 0 | 0 | 0 | 0 | 0 | З | 0 | 0 | .388 |
| 3/15 | SAINT LOUIS | 1 | 2 | 2 | 1 | 0 | 0 | 0 | 0 | 1 | 0 | 1 | 0 | 1 | 0 | 0 | 0 | 0 | 2 | 0 | 0 | .392 |
| 3/18 | AT VANDY | 1 | 2 | 0 | 0 | 0 | 0 | 0 | 0 | 1 | 0 | 0 | 0 | 0 | 0 | 0 | 0 | 1 | 1 | 0 | 0 | .377 |
| 3/19 | AT VANDY | 1 | З | 0 | 0 | 0 | 0 | 0 | 0 | 0 | 0 | 0 | 0 | 0 | 0 | 0 | 0 | 1 | 2 | 0 | 0 | .357 |
| 3/20 | AT VANDY | 1 | 4 | 1 | 1 | 1 | 0 | 0 | 0 | 0 | 0 | 0 | 0 | 0 | 0 | 0 | 0 | 2 | 2 | 0 | 0 | .350 |

| CARE | ER ST. | ATISTIC | S | | | | | | | | | | | | | | | | | |
|-------|--------|---------|----|----|----|----|----|----|-----|----|------|----|-----|----|-----|------------|----|----|----|----|
| YEAR | AVG | GP-GS | AB | R | н | 2B | 3B | HR | RBI | тв | SLG% | BB | HBP | SO | GDP | 08% | SF | SH | SB | PO |
| 2021 | .205 | 25-11 | 39 | 9 | 8 | 1 | 1 | 0 | 2 | 11 | .282 | 4 | 4 | 10 | 0 | .340 | 0 | 0 | 3 | 32 |
| 2022 | .350 | 17-17 | 60 | 14 | 21 | З | 0 | 2 | 12 | 30 | .500 | 5 | З | 8 | 1 | .426 | 0 | 0 | 6 | 32 |
| TOTAL | .293 | 42-28 | 99 | 23 | 29 | 4 | 1 | 2 | 14 | 41 | .414 | 9 | 7 | 18 | 1 | .391 | 0 | 0 | 9 | 64 |

15 | 2022 MISSOURI BASEBALL

HITTER PROFILES





| UT | JR | 6-1 | 185 | R/R |
|-------|------|--------|--------|-----|
| HOMET | FOWN | SPRING | FIELD, | MO. |

PREVIOUS SCHOOL | GLENDALE HS

SINGLE-GAME HIGHS

Hits: 3, twice, MR at Vanderbilt (3/20/22) Doubles: 1, three times, MR vs. San Francisco (3/14/22)

Triples: N/A

Home runs: 1, at Nicholls (2/18/22)

RBI: 3, at Nicholls (2/18/22)

Runs scored: 3, at Nicholls (2/18/22)

Walks: 1, 6 times, MR at Arizona State

[3/14/22]

Stolen bases: 1, eight times, MR at Vanderbilt (3/20/22)

| | | | | | | 6 | | E-RJ | /-GA | ME | SIA | IISI | ICS | | | | | | | | | |
|------|-------------|----|----|---|---|-----|----|------|------|----|-----|------|-----|-----|-----|----|-----|---|----|---|---|------|
| DATE | OPPONENT | GS | AB | R | Н | RBI | 2B | 3B | HR | BB | IBB | SB | CS | НВР | SAC | SF | GDP | κ | PO | Α | Е | AVG |
| 2/18 | AT NICHOLLS | 1 | 5 | З | З | З | 1 | 0 | 1 | 0 | 0 | 0 | 0 | 0 | 0 | 0 | 0 | 0 | З | 0 | 0 | .600 |
| 2/19 | AT NICHOLLS | 1 | 4 | 2 | 0 | 1 | D | 0 | D | 0 | 0 | 0 | 0 | 0 | 0 | 0 | 0 | 0 | 2 | 0 | 0 | .333 |
| 2/20 | AT NICHOLLS | 1 | З | 0 | 0 | 1 | O | 0 | O | D | 0 | 0 | O | 0 | D | 0 | D | 1 | D | 0 | 0 | .250 |
| 2/21 | AT NICHOLLS | 1 | 2 | 0 | 1 | 0 | O | 0 | O | D | 0 | 0 | 0 | 0 | D | 0 | 0 | 0 | 1 | 0 | 0 | .286 |
| 2/23 | AT SOUTHERN | 11 | 4 | 0 | 1 | 0 | 0 | 0 | 0 | 0 | 0 | 1 | Ο | 0 | 0 | 0 | 0 | 2 | 0 | 0 | 0 | .278 |
| 2/25 | AT MONROE | 1 | 4 | 0 | 2 | 0 | 0 | 0 | 0 | 0 | 0 | 0 | 0 | 0 | 0 | 0 | 0 | 2 | 0 | 0 | 0 | .318 |
| 2/27 | AT MONROE | 1 | 4 | 0 | 1 | 0 | O | 0 | O | D | 0 | 1 | 0 | 0 | D | 0 | D | 0 | З | 0 | 0 | .308 |
| 3/4 | TARLETON | 1 | З | 0 | 1 | 0 | 0 | 0 | 0 | 0 | 0 | 0 | Ο | 0 | 0 | 0 | 0 | 1 | З | 0 | 0 | .310 |
| 3/5 | TARLETON | 1 | 4 | 1 | 2 | 0 | 0 | 0 | 0 | 0 | 0 | 0 | D | 0 | 0 | 0 | 0 | 0 | 7 | 0 | 0 | .333 |
| 3/6 | TARLETON | 1 | 4 | 0 | 1 | 1 | 0 | 0 | 0 | 0 | 0 | 1 | 0 | 0 | 0 | 0 | 0 | 1 | 2 | 0 | 0 | .324 |
| 3/9 | GONZAGA | 1 | 4 | 2 | 2 | 0 | 0 | 0 | 0 | 0 | 0 | 0 | Ο | 0 | 0 | 0 | 0 | 0 | 0 | 0 | 0 | .341 |
| 3/12 | VS USF | 1 | 4 | 1 | 2 | 1 | 1 | 0 | 0 | 0 | 0 | 0 | D | 0 | 0 | 0 | 0 | 1 | 2 | 0 | 0 | .356 |
| 3/13 | AT ASU | 1 | З | 0 | 1 | 0 | 0 | 0 | 0 | 1 | 0 | 0 | 0 | 0 | 0 | 0 | 0 | 0 | 1 | 1 | 0 | .354 |
| 3/15 | SAINT LOUIS | 1 | З | 1 | 1 | 2 | 0 | 0 | 0 | 0 | 0 | 1 | 0 | 1 | 0 | 0 | 0 | 1 | 1 | 0 | 0 | .353 |
| 3/18 | AT VANDY | 1 | З | 0 | 0 | 0 | 0 | 0 | 0 | 0 | 0 | 0 | 0 | 0 | 0 | 0 | 0 | 0 | 6 | 1 | 0 | .333 |
| 3/19 | AT VANDY | 1 | З | 0 | 1 | 0 | 0 | 0 | 0 | 0 | 0 | 0 | 0 | 0 | 0 | 0 | 0 | 2 | 4 | 0 | 0 | .333 |
| 3/20 | AT VANDY | 1 | 4 | 0 | З | 0 | 0 | 0 | 0 | 0 | 0 | 1 | 0 | 0 | 0 | 0 | 0 | 1 | 2 | 0 | 0 | .361 |
| | | | | | | | | | | | | | | | | | | | | | | |

CAME-DV-CAME STATISTICS

| - | | ATISTIC | | | | | | | | | | | | | | | | | | | | | ••••• |
|-------|------|---------|-----|----|----|----|----|----|-----|----|------|----|-----|----|-----|------------|----|----|--------|----|---|---|-------|
| YEAR | AVG | GP-GS | AB | R | н | 2B | 3B | HR | RBI | тв | SLG% | BB | HBP | SO | GDP | OB% | SF | SH | SB-ATT | PO | Α | Е | FLD% |
| 2020 | .000 | 1-0 | 1 | 0 | 0 | 0 | 0 | 0 | 0 | 0 | .000 | 0 | 0 | 0 | 0 | .000 | 0 | 0 | 0-0 | 0 | 1 | 1 | .500 |
| 2021 | .244 | 31-17 | 45 | 13 | 11 | 1 | 0 | 0 | 5 | 12 | .267 | 12 | 2 | 19 | 1 | .424 | 0 | 1 | 4-6 | 43 | 1 | 0 | 1.000 |
| 2022 | .361 | 17-17 | 61 | 10 | 22 | 2 | 0 | 1 | 9 | 27 | .443 | 1 | 1 | 12 | 0 | .381 | 0 | 0 | 5 | 37 | 2 | 0 | 1.000 |
| TOTAL | .308 | 52-34 | 107 | 23 | 33 | 3 | 0 | 1 | 14 | 39 | .364 | 13 | 3 | 31 | 1 | .398 | 0 | 1 | 9 | 80 | 4 | 1 | .988 |

| M | DAT 2/1 2/2 2/2 3/6 3/1 |
|---|--|
| BEAMAN | |
| POS YR HT WT B/T INF SO G-1 205 R/R HOMETOWN LINCOLN, MO. PREVIOUS SCHOOL LINCOLN HS | |
| SINGLE-GAME HIGHS Hits: 1 vs Saint Louis (3/15/22) | |

Hits: 1, vs Saint Louis (3/15/22) Doubles: N/A Triples: N/A Home runs: 1, vs Saint Louis (3/15/22) RBI: 3, vs Saint Louis (3/15/22) Runs scored: 1, vs Saint Louis (3/15/22) Walks: 1, at Southern (2/23/22) Stolen bases: N/A

| | | | | | | C | лм | 5_B\ | / | ME | STAT | пет | Ire | | | | | | | | | |
|------|-------------|----|----|---|---|-----|----|------|----|----|------|-----|-----|-----|-----|----|-----|----|----|---|---|------|
| | OPPONENT | | | _ | | | | | | | | | | | | | | 17 | | | _ | |
| DATE | OPPONENT | GS | AB | R | н | RBI | 2B | 38 | HR | BB | IBB | SB | CS | НВР | SAC | SF | GDP | K | PO | Α | E | AVG |
| 2/18 | AT NICHOLLS | Ο | 1 | 0 | Ο | 0 | Ο | 0 | Ο | Ο | 0 | Ο | 0 | 0 | 0 | Ο | Ο | 0 | Ο | Ο | Ο | .000 |
| 2/21 | AT NICHOLLS | 1 | 2 | 0 | 0 | D | D | Ο | 0 | Ο | D | 0 | 0 | 0 | D | 0 | D | 1 | 0 | 0 | 0 | .000 |
| 2/23 | AT SOUTHERN | 10 | 1 | 0 | 0 | 0 | D | 0 | 0 | 1 | 0 | 0 | 0 | 0 | 0 | 0 | D | 0 | 0 | 0 | 0 | .000 |
| 3/6 | TARLETON | 0 | 1 | 0 | 0 | 0 | 0 | 0 | 0 | 0 | 0 | 0 | 0 | 0 | 0 | 0 | 0 | 1 | 0 | 0 | 0 | .000 |
| 3/15 | SAINT LOUIS | 0 | 1 | 1 | 1 | 3 | 0 | 0 | 1 | 0 | 0 | 0 | 0 | 0 | 0 | 0 | 0 | 0 | 0 | 0 | 0 | .167 |

HITTER PROFILES





| DATE | OPPONENT | GS | AB | R | н | RBI | 2B | 3B | HR | BB | IBB | SB | CS | нвр | SAC | SF | GDP | к | PO | А | Е | AVG |
|------|-------------|----|----|---|---|-----|----|----|----|----|-----|----|----|-----|-----|----|-----|---|----|---|---|------|
| 2/18 | AT NICHOLLS | 1 | 3 | 1 | 1 | 1 | 0 | 0 | 1 | 1 | 0 | 0 | 0 | 1 | 0 | 0 | 0 | 1 | 1 | 2 | 0 | .333 |
| 2/19 | AT NICHOLLS | 1 | 5 | 0 | 1 | 0 | 0 | 0 | 0 | 0 | 0 | 1 | 0 | 0 | 0 | 0 | 0 | 2 | 1 | 1 | 0 | .250 |
| 2/20 | AT NICHOLLS | 1 | 5 | 1 | 1 | 0 | 0 | 0 | 0 | 0 | 0 | 0 | 0 | 0 | 0 | 0 | 1 | 0 | 2 | 0 | 0 | .231 |
| 2/21 | AT NICHOLLS | 1 | 4 | 0 | 2 | З | 1 | 0 | 0 | 0 | 0 | 0 | 0 | 1 | D | 0 | 0 | 0 | 1 | 2 | 0 | .294 |
| 2/23 | AT SOUTHERN | 1 | З | 4 | 1 | 0 | 0 | 0 | 0 | 2 | 0 | 0 | 0 | 1 | 0 | 0 | 0 | 2 | 2 | 1 | 0 | .300 |
| 2/25 | AT MONROE | 1 | 2 | 1 | 0 | 0 | D | 0 | D | 2 | 0 | 1 | 0 | 1 | D | 0 | 0 | 1 | 0 | 0 | 0 | .273 |
| 2/27 | AT MONROE | 1 | 5 | 0 | 1 | 0 | 1 | 0 | 0 | 0 | 0 | 0 | 0 | 0 | 0 | 0 | 0 | 0 | 1 | 0 | 0 | .259 |
| 3/4 | TARLETON | 1 | 5 | 2 | 2 | 0 | D | D | D | Ο | D | 1 | Ο | 0 | D | 0 | 0 | 0 | 0 | З | 1 | .281 |
| 3/5 | TARLETON | 1 | 2 | 1 | 0 | 1 | 0 | 0 | 0 | 1 | 0 | 1 | 0 | 1 | 0 | 0 | 0 | 0 | 1 | 4 | 0 | .265 |
| 3/6 | TARLETON | 1 | 2 | 2 | 1 | 2 | 0 | 0 | 0 | 2 | 0 | 0 | 0 | 0 | 0 | 1 | 0 | 1 | 0 | 1 | 0 | .278 |
| 3/9 | GONZAGA | 1 | 4 | 0 | 0 | 0 | D | D | D | 1 | D | 0 | Ο | 0 | D | 0 | 0 | 2 | 0 | 2 | 0 | .250 |
| 3/12 | VS USF | 1 | 4 | 1 | 1 | 0 | D | 0 | D | 0 | 0 | 0 | 0 | 0 | D | 0 | 0 | 1 | 0 | 1 | 0 | .250 |
| 3/13 | AT ASU | 1 | З | 0 | 0 | 0 | 0 | 0 | 0 | 2 | 0 | 0 | 0 | 0 | 0 | 0 | 0 | 1 | 1 | 2 | 0 | .234 |
| 3/15 | SAINT LOUIS | 1 | З | 1 | 2 | 1 | D | D | D | Ο | D | 0 | Ο | 0 | D | 1 | 0 | 0 | 0 | 0 | 0 | .260 |
| 3/18 | AT VANDY | 1 | З | 1 | 1 | 1 | 0 | 0 | 1 | 0 | 0 | 0 | 0 | 0 | 0 | 0 | D | 1 | 0 | 1 | 0 | .264 |
| 3/19 | AT VANDY | 1 | 4 | 0 | 0 | 0 | 0 | 0 | 0 | 0 | 0 | 0 | 0 | 0 | 0 | 0 | D | 2 | 0 | 1 | 0 | .246 |
| 3/20 | AT VANDY | 1 | 4 | 1 | 0 | 0 | 0 | 0 | 0 | 1 | 0 | 0 | 0 | 0 | 0 | 0 | 0 | 2 | 1 | 0 | 0 | .230 |

GAME-BY-GAME STATISTICS

SINGLE-GAME HIGHS

Hits: 3, vs. Northwestern (3/10/19) Doubles: 1, 11 times, MR at Monroe (2/27/22) Triples: 1, vs. Omaha (2/26/21) Home runs: 2, vs. Auburn (5/20/21) RBI: 4, twice, MR at Mississippi State (5/15/21) Runs scored: 4, at Southern (2/23/22) Walks: 4, vs. Rhode Island (2/23/19) Stolen bases: 1, 5x, MR vs. Tarleton State (3/5/22)

| CARE | | ATISTIC | | | | | | | | | | | | | | | | | | | | | |
|-------|------|---------|-----|----|----|----|----|----|-----|-----|------|----|-----|-----|-----|------------|----|----|--------|----|-----|----|-------|
| YEAR | AVG | GP-GS | AB | R | н | 28 | 3B | HR | RBI | тв | SLG% | BB | НВР | SO | GDP | 08% | SF | SH | SB-ATT | PO | Α | Е | FLD% |
| 2019 | .250 | 15-14 | 44 | 16 | 11 | З | 0 | 2 | 8 | 20 | .455 | 16 | 1 | 17 | 1 | .459 | 0 | 0 | 0-0 | 2 | 5 | 0 | 1.000 |
| 2020 | .200 | 15-10 | 40 | 4 | 8 | 2 | 0 | 1 | 7 | 13 | .325 | 6 | З | 21 | 0 | .340 | 1 | 0 | 1-1 | 8 | 20 | З | .903 |
| 2021 | .224 | 44-38 | 134 | 25 | 30 | 4 | 1 | 8 | 29 | 60 | .448 | 17 | З | 60 | 0 | .321 | 2 | 1 | 2-2 | 28 | 68 | 6 | .941 |
| 2022 | .230 | 17-17 | 61 | 16 | 14 | 2 | 0 | 2 | 9 | 22 | .361 | 12 | 5 | 16 | 1 | .388 | 2 | 0 | 4 | 11 | 21 | 1 | .970 |
| TOTAL | .226 | 92-80 | 279 | 61 | 63 | 11 | 1 | 13 | 53 | 115 | .412 | 51 | 12 | 114 | 2 | .363 | 5 | 1 | 7 | 49 | 114 | 10 | .942 |

| POS YR HT WT B/T INF FR 6-3 170 R/R HOMETOWN CAROLINA, PUERTO RICO CAROLINA, PUERTO RICO <t< th=""><th></th></t<> | |
|---|--|

SINGLE-GAME HIGHS
Hits: 1, at Southern (2/23/22)
Doubles: 1, at Southern (2/23/22)
Triples: N/A
Home runs: N/A
RBI: N/A
Runs scored: 1, twice, MR vs Saint Louis (3/15/22)
Walks: 1, vs Saint Louis (3/15/22)
Stolen bases: 1, at Southern (2/23/22)

PREVIOUS SCHOOL | MONTVERDE (FL)

| | | | | | | G | AM | E-BY | /-GA | ME | STAT | rist | ICS | | | | | | | | | |
|------|-------------|-----|----|---|---|-----|----|------|------|----|------|------|-----|-----|-----|----|-----|---|----|---|---|------|
| DATE | OPPONENT | GS | AB | R | н | RBI | 2B | 3B | HR | BB | IBB | SB | CS | HBP | SAC | SF | GDP | к | PO | А | Е | AVG |
| 2/18 | AT NICHOLLS | 0 | 2 | 0 | 0 | 0 | 0 | 0 | 0 | 0 | 0 | 0 | 0 | 0 | 0 | 0 | 0 | 0 | 1 | 2 | 0 | .000 |
| 2/23 | AT SOUTHERN | 0 / | 2 | 1 | 1 | 0 | 1 | 0 | 0 | 0 | 0 | 1 | 0 | 0 | 0 | 0 | 0 | 0 | 1 | 0 | 0 | .250 |
| 3/5 | TARLETON | 0 | 1 | 0 | 0 | 0 | 0 | 0 | 0 | 0 | 0 | 0 | 0 | 0 | 0 | 0 | 0 | 0 | 0 | 0 | 0 | .200 |
| 3/6 | TARLETON | 0 | 0 | 0 | 0 | 0 | 0 | 0 | 0 | 0 | 0 | 0 | 0 | 0 | 0 | 0 | 0 | 0 | 1 | 0 | 0 | .000 |
| 3/15 | SAINT LOUIS | 0 | 0 | 1 | 0 | 0 | 0 | 0 | 0 | 1 | 0 | 0 | 0 | 0 | 0 | 0 | 0 | 0 | 1 | 0 | 0 | .200 |
| 3/18 | AT VANDY | 0 | 1 | 0 | 0 | 0 | 0 | 0 | 0 | 0 | 0 | 0 | 0 | 0 | 0 | 0 | 0 | 1 | 0 | 0 | 0 | .167 |

| - | | ATISTIC | | | | | | | | | | | | | | | | | | | | | ••••• |
|-------|------|---------|----|---|---|----|----|----|-----|----|------|----|-----|----|-----|------------|----|----|--------|----|---|---|-------|
| YEAR | AVG | GP-GS | AB | R | н | 2B | 3B | HR | RBI | тв | SLG% | BB | HBP | SO | GDP | 08% | SF | SH | SB-ATT | PO | Α | Е | FLD% |
| 2022 | .167 | 6-0 | 6 | 2 | 1 | 1 | 0 | 0 | 0 | 2 | .333 | 1 | 0 | 1 | 0 | .286 | 0 | 0 | 1 | 4 | 2 | 0 | 1.000 |
| TOTAL | .167 | 6-0 | 6 | 2 | 1 | 1 | 0 | 0 | 0 | 2 | .333 | 1 | 0 | 1 | 0 | .286 | 0 | 0 | 1 | 4 | 2 | 0 | 1.000 |

HITTER PROFILES

| M | |
|------------------|------|
| | DATE |
| | 2/23 |
| | 2/25 |
| | 3/6 |
| Concerne 1 | 3/9 |
| | 3/15 |
| | 3/18 |
| | 3/20 |
| | |
| | |
| POS YR HT WT B/T | |

| INF | SO | 6-2 | 240 | R/R |
|-------|-----|--------|--------|-----|
| HOMET | OWN | WILLAR | D, MO. | |

PREVIOUS SCHOOL | WILLARD HS

SINGLE-GAME HIGHS

Hits: 2, twice, MR at Southern (2/23/22) Doubles: 1, 4 times, MR at Southern (2/23/22) Triples: N/A

Home runs: N/A

RBI: 3, twice, MR at Southern (2/23/22)

Runs scored: 1, three times, MR vs. Tarleton State (3/6/22) Walks: 2, at Illinois State (3/13/21)

Stolen bases: N/A

| | | | | | | G | АМІ | E-B\ | -GA | ME | STAT | rist | ics | | | | | | | | | |
|-----|-------------|-----|----|---|---|-----|-----|------|-----|----|------|------|-----|-----|-----|----|-----|---|----|---|---|------|
| ATE | OPPONENT | GS | AB | R | н | RBI | 2B | 3B | HR | BB | IBB | SB | CS | НВР | SAC | SF | GDP | κ | PO | Α | Е | AVG |
| /23 | AT SOUTHERN | N 1 | З | 0 | 2 | 3 | 1 | 0 | 0 | 0 | 0 | 0 | 0 | 0 | 0 | 0 | 0 | 0 | 0 | 0 | 0 | .667 |
| /25 | AT MONROE | 1 | 2 | 0 | 0 | D | D | Ο | D | Ο | 0 | 0 | Ο | D | D | 0 | 0 | 0 | 2 | 1 | 0 | .400 |
| /6 | TARLETON | 1 | 2 | 1 | 1 | 0 | 0 | 0 | 0 | 1 | 0 | 0 | 0 | 1 | 0 | 0 | 0 | 0 | 0 | 0 | 0 | .286 |
| /9 | GONZAGA | 1 | 1 | 0 | 0 | 0 | 0 | 0 | 0 | 1 | 0 | 0 | 0 | 0 | 0 | 0 | 0 | 0 | 0 | 0 | 0 | .375 |
| /15 | SAINT LOUIS | 0 | D | 0 | 0 | D | D | Ο | D | 1 | 0 | 0 | Ο | D | D | 0 | 0 | 0 | 0 | 0 | 0 | .375 |
| /18 | AT VANDY | 0 | 1 | 0 | 0 | 0 | 0 | 0 | 0 | 0 | 0 | 0 | 0 | 0 | 0 | 0 | 0 | 1 | 0 | 0 | 0 | .333 |
| /20 | AT VANDY | 1 | 2 | 0 | 0 | 0 | 0 | 0 | 0 | 0 | 0 | 0 | 0 | 0 | 0 | 0 | 0 | 0 | 0 | 0 | 0 | .273 |

| CARE | ER ST | ATISTIC | S | |
|------|-------|---------|----|---|
| VEAR | AVG | GP-GS | ΔR | R |

| YEAR | AVG | GP-GS | AB | R | н | 2B | 3B | HR | RBI | тв | SLG% | BB | HBP | SO | GDP | 08% | SF | SH | SB-ATT | PO | Α | Е | FLD% |
|-------|------|-------|----|---|----|----|----|----|-----|----|------|----|-----|----|-----|------------|----|----|--------|----|---|---|-------|
| 2021 | .171 | 16-10 | 41 | 4 | 7 | 3 | 0 | 0 | 4 | 10 | .244 | 6 | 0 | 18 | 0 | .277 | 0 | 0 | 1-1 | 1 | 0 | 0 | 1.000 |
| 2022 | .273 | 7-5 | 11 | 1 | 3 | 1 | 0 | 0 | 3 | 4 | .364 | З | 1 | 1 | 0 | .467 | 0 | 0 | D | 2 | 1 | 0 | 1.000 |
| TOTAL | .192 | 23-15 | 52 | 5 | 10 | 4 | 0 | 0 | 7 | 14 | .269 | 9 | 1 | 19 | 0 | .323 | 0 | 0 | 1 | 3 | 1 | 0 | 1.000 |

| | | DATE | OPPONENT |
|------------------|----------------|------|-------------|
| | and the second | 2/18 | at NICHOLLS |
| 1 | 261 | 2/19 | at NICHOLLS |
| 4 | | 2/20 | at NICHOLLS |
| - | | 2/21 | at NICHOLLS |
| | | 2/23 | at SOUTHERN |
| Y | | 3/4 | TARLETON |
| | | 3/6 | TARLETON |
| $\nabla \square$ | ISAIAH | 3/15 | SAINT LOUIS |
| <i>ل_ك</i>] | FROST | | |
| | | | |

| | | | | | | G | AMI | E-BY | /-GA | ME | STA | rist | ICS | | | | | | | | | |
|------|-------------|----|----|---|---|-----|-----|------|------|----|-----|------|-----|-----|-----|----|-----|---|----|---|---|------|
| DATE | OPPONENT | GS | AB | R | Н | RBI | 2B | 3B | HR | BB | IBB | SB | CS | НВР | SAC | SF | GDP | κ | PO | Α | Е | AVG |
| 2/18 | at NICHOLLS | 0 | 1 | 0 | 0 | 0 | 0 | 0 | 0 | 0 | 0 | 0 | 0 | 0 | 0 | 0 | 0 | 0 | 1 | 0 | 0 | .000 |
| 2/19 | at NICHOLLS | 0 | D | 1 | 0 | 0 | D | 0 | D | 0 | 0 | 0 | 0 | 0 | 0 | 0 | 0 | 0 | 0 | 0 | 0 | .000 |
| 2/20 | at NICHOLLS | 0 | 1 | 1 | 0 | 0 | 0 | 0 | 0 | 1 | 0 | 0 | 0 | 0 | 0 | 0 | 0 | 1 | 0 | 0 | 0 | .000 |
| 2/21 | at NICHOLLS | 0 | 1 | 0 | 0 | 0 | O | 0 | O | 0 | 0 | 0 | 0 | 0 | O | 0 | 0 | 0 | 1 | 0 | 0 | .000 |
| 2/23 | at SOUTHERN | 0 | 0 | 0 | 0 | 0 | 0 | 0 | 0 | 1 | 0 | 0 | 0 | 0 | 0 | 0 | 0 | 0 | 0 | 0 | 0 | .000 |
| 3/4 | TARLETON | 0 | 1 | 0 | 0 | 0 | 0 | 0 | 0 | 0 | 0 | 0 | 0 | 0 | 0 | 0 | 0 | 1 | 1 | 0 | 0 | .000 |
| 3/6 | TARLETON | 0 | 1 | 0 | 0 | 0 | 0 | 0 | 0 | 0 | 0 | 0 | 0 | 0 | 0 | 0 | 0 | 1 | 0 | 0 | 0 | .000 |
| 3/15 | SAINT LOUIS | 0 | 1 | 1 | Ο | Ο | 0 | 0 | 0 | Ο | 0 | 0 | Ο | 0 | 0 | 0 | 0 | Ο | 0 | Ο | 0 | .000 |



Doubles: N/A Triples: N/A Home runs: N/A RBI: N/A Runs scored: 1, three times, MR vs Saint Louis (3/15/22)

Walks: 1, twice, MR at Southern (2/23/22) Stolen bases: N/A

| | ED ET | ATISTIC | | | | | | | | | | | | | | | | | | | | | • |
|-------|-------|---------|----|---|---|----|----|----|-----|----|------|----|-----|----|-----|------------|----|----|--------|----|---|---|-------|
| YEAR | AVG | GP-GS | AB | R | н | 2B | 3B | HR | RBI | тв | SLG% | BB | HBP | SO | GDP | OB% | SF | SH | SB-ATT | PO | Α | Е | FLD% |
| 2022 | .000 | 8-0 | 6 | З | 0 | 0 | 0 | 0 | 0 | 0 | .000 | 2 | 0 | З | 0 | .250 | 0 | 0 | 0 | 3 | 0 | 0 | 1.000 |
| TOTAL | .000 | 8-0 | 6 | 3 | 0 | 0 | 0 | 0 | 0 | 0 | .000 | 2 | 0 | 3 | 0 | .250 | 0 | 0 | 0 | 3 | 0 | 0 | 1.000 |

HITTER PROFILES

| | DAT |
|--|------|
| | 2/19 |
| | 2/23 |
| | 3/6 |
| | |
| | |
| | |
| | |
| | |
| | |
| MCGAHAN | |
| | |
| PDS YR HT WT B/T | |
| C FR 6-0 185 R/R | |
| HOMETOWN <mark>ST. LOUIS, MO.</mark> | |
| PREVIOUS SCHOOL LINDBERGH HS | |
| • | |
| SINGLE-GAME HIGHS | |
| Hits: 1, twice, MR at Southern (2/23/22) | |
| Doubles: N/A | |
| Triples: N/A | |
| Home runs: 1, at Southern (2/23/22) | |
| RBI: 4, at Southern (2/23/22) | |
| Runs scored: 1, at Southern (2/23/22) | |
| Walks: N/A | |
| Stolen bases: N/A | |
| | |

| | | | | | | G | АМІ | E-B\ | -GA | ME | STA | rist | ICS | | | | | | | | | |
|------|-------------|-----|----|---|---|-----|-----|------|-----|----|-----|------|-----|-----|-----|----|-----|---|----|---|---|-------|
| DATE | OPPONENT | GS | AB | R | н | RBI | 2B | 3B | HR | BB | IBB | SB | CS | НВР | SAC | SF | GDP | к | PO | Α | Е | AVG |
| 2/19 | AT NICHOLLS | S O | 1 | 0 | 1 | 0 | 0 | 0 | 0 | 0 | 0 | 0 | 0 | 0 | 0 | 0 | 0 | 0 | 1 | 0 | 0 | 1.000 |
| 2/23 | AT SOUTHER | ΝO | 1 | 1 | 1 | 4 | 0 | 0 | 1 | 0 | 0 | 0 | 0 | 0 | 0 | 0 | 0 | 0 | D | 0 | 0 | 1.000 |
| 3/6 | TARLETON | 0 | 1 | 0 | 0 | 0 | 0 | 0 | 0 | 0 | 0 | 0 | 0 | 0 | 0 | 0 | 0 | 1 | 1 | 0 | 0 | .667 |

| - | | ATISTIC | | | | | | | | | | | | | | | | | | | | | •••• |
|-------|------|---------|----|---|---|----|----|----|-----|----|-------|----|-----|----|-----|------------|----|----|--------|----|---|---|-------|
| YEAR | AVG | GP-GS | AB | R | н | 2B | 3B | HR | RBI | тв | SLG% | BB | HBP | SO | GDP | 08% | SF | SH | SB-ATT | PO | Α | Е | FLD% |
| 2022 | .667 | 3-0 | 3 | 1 | 2 | 0 | 0 | 1 | 4 | 5 | 1.667 | 0 | 0 | 1 | 0 | .667 | 0 | 0 | 0 | 2 | 0 | 0 | 1.000 |
| TOTAL | .667 | 3-0 | 3 | 1 | 2 | 0 | 0 | 1 | 4 | 5 | 1.667 | 0 | 0 | 1 | 0 | .667 | 0 | 0 | 0 | 2 | 0 | 0 | 1.000 |

|]9 | REVOR STI | Ν |
|----|--------------|---|
| | | |

1/1

| INF | SO | 5-10 | 188 | B∕ I R/R |
|-----|----|--------|-----|-------------|
| | | JEFFER | | |

PREVIOUS SCHOOL | HELIAS HS

SINGLE-GAME HIGHS

Hits: 2, thee times, MR at Nicholls (2/19/22) Doubles: 1, twice, MR at Nicholls (2/18/22) Triples: N/A

Home runs: 1, three times, MR at Nicholls (2/18/21)

RBI: 2, at Nicholls (2/18/22)

Runs scored: 3, at Nicholls (2/19/22)

Walks: 2, at Nicholls (2/21/22)

Stolen bases: 1, three times, MR at Monroe (2/27/22)

| | | | | | | G | AMI | Ε-Β\ | /-GA | ME | STAT | rist | ICS | | | | | | | | | |
|------|-------------|----|----|---|---|-----|-----|------|------|----|------|------|-----|-----|-----|----|-----|---|----|---|---|------|
| DATE | OPPONENT | GS | AB | R | Н | RBI | 2B | 3B | HR | BB | IBB | SB | CS | нвр | SAC | SF | GDP | Κ | PO | Α | Е | AVG |
| 2/18 | AT NICHOLLS | 1 | З | 2 | 2 | 2 | 1 | 0 | 1 | 0 | 0 | 0 | 0 | 0 | 0 | 0 | 0 | 0 | 1 | 0 | 0 | .667 |
| 2/19 | AT NICHOLLS | 1 | З | З | 2 | 1 | 0 | 0 | D | 1 | 0 | 1 | 0 | 0 | 0 | 0 | 0 | 0 | 2 | 2 | 1 | .667 |
| 2/20 | AT NICHOLLS | 1 | 1 | 1 | 0 | 1 | O | D | O | D | 0 | 1 | 0 | З | 1 | 0 | D | 1 | 2 | 5 | 1 | .571 |
| 2/21 | AT NICHOLLS | 1 | З | 2 | 1 | 0 | D | D | 0 | 2 | 0 | 0 | D | 0 | 0 | 0 | 1 | 0 | 0 | 0 | 0 | .500 |
| 2/23 | AT SOUTHERN | 11 | З | 0 | 0 | 0 | 0 | D | D | D | 0 | 0 | 0 | 0 | 0 | 0 | D | 1 | O | 0 | 0 | .385 |
| 2/25 | AT MONROE | 1 | 4 | 1 | 1 | 0 | O | D | O | 1 | 0 | 0 | 0 | 0 | 0 | 0 | D | 2 | 2 | 1 | 0 | .353 |
| 2/27 | AT MONROE | 1 | 1 | 1 | 0 | 1 | D | D | 0 | D | 0 | 1 | D | З | 0 | 1 | D | 0 | 0 | 0 | 0 | .333 |
| 3/4 | TARLETON | 1 | З | 2 | 0 | 0 | 0 | D | D | D | 0 | 0 | 0 | 2 | 0 | 0 | D | 1 | O | 1 | 0 | .286 |
| 3/5 | TARLETON | 1 | З | 1 | 1 | 1 | O | D | O | D | 0 | 0 | 0 | 0 | 0 | 1 | D | 2 | 1 | 1 | 0 | .292 |
| 3/9 | GONZAGA | 1 | 5 | D | 1 | 0 | D | D | 0 | D | 0 | 0 | D | 0 | 0 | 0 | D | 0 | 2 | З | 0 | .276 |
| 3/12 | VS USF | 1 | 4 | 0 | 0 | 0 | 0 | D | D | D | 0 | 0 | 0 | 0 | 0 | 0 | D | З | З | 0 | 0 | .242 |
| 3/15 | SAINT LOUIS | 0 | 1 | 0 | 0 | 0 | O | D | O | D | 0 | 0 | 0 | 0 | 0 | 0 | D | 0 | O | 0 | 0 | .235 |
| 3/18 | AT VANDY | 0 | 1 | D | 0 | 0 | D | D | 0 | D | 0 | 0 | D | 0 | 0 | 0 | D | 0 | 0 | 0 | 0 | .229 |
| 3/19 | AT VANDY | 1 | З | 0 | 0 | 0 | 0 | 0 | 0 | 0 | 0 | 0 | 0 | 1 | 0 | 0 | D | 2 | З | 1 | 2 | .211 |
| 3/20 | AT VANDY | 1 | 2 | 0 | 0 | 0 | D | 0 | 0 | 0 | 0 | 0 | D | 0 | 0 | 0 | 0 | 1 | 0 | 0 | 0 | .200 |
| | | | | | | | | | | | | | | | | | | | | | | |

| CAREER | STATISTICS |
|--------|------------|
|--------|------------|

| YEAR | AVG | GP-GS | AB | R | н | 2B | 3B | HR | RBI | тв | SLG% | BB | HBP | SO | GDP | 08% | SF | SH | SB-ATT | PO | Α | Е | FLD% |
|-------|------|-------|----|----|----|----|----|----|-----|----|------|----|-----|----|-----|------------|----|----|--------|----|----|---|------|
| 2021 | .188 | 21-9 | 32 | 7 | 6 | 1 | 0 | 2 | 2 | 13 | .406 | 7 | 1 | 15 | 0 | .350 | 0 | 2 | 0-0 | 13 | 18 | 1 | .969 |
| 2022 | .200 | 15-13 | 40 | 13 | 8 | 1 | 0 | 1 | 6 | 12 | .300 | 4 | 9 | 13 | 1 | .382 | 2 | 1 | З | 14 | 15 | 2 | .935 |
| TOTAL | .194 | 36-22 | 72 | 20 | 14 | 2 | 0 | 3 | 8 | 25 | .347 | 11 | 10 | 28 | 1 | .368 | 2 | 3 | 3 | 27 | 33 | 3 | .952 |

HITTER PROFILES

| | | | | | | G | AMI | E-B\ | -GA | ME | STAT | rist | ICS | | | | | | | | | |
|------|-------------|----|----|---|---|-----|-----|------|-----|----|------|------|-----|-----|-----|----|-----|---|----|------|---|------|
| DATE | OPPONENT | GS | AB | R | н | RBI | 2B | 3B | HR | BB | IBB | SB | CS | НВР | SAC | SF | GDP | к | PO | Α | Е | AVG |
| 2/18 | AT NICHOLLS | 0 | 2 | 0 | 1 | 1 | 0 | 0 | 0 | 0 | 0 | 0 | 0 | 0 | 0 | 0 | 0 | 0 | 0 | 0 | 0 | .500 |
| 2/23 | AT SOUTHERN | 10 | 1 | 2 | 1 | 1 | 1 | Ο | D | 1 | 0 | 0 | 0 | D | D | 0 | 0 | 0 | 1 | D | O | .667 |
| 2/25 | AT MONROE | 1 | 5 | 0 | 0 | 0 | 0 | 0 | 0 | 0 | 0 | 0 | 0 | 0 | D | 0 | 0 | 2 | 0 | 0 | 0 | .250 |
| 3/5 | TARLETON | 0 | 1 | 0 | 1 | 0 | 0 | 0 | 0 | 0 | 0 | 0 | 0 | 0 | 0 | 0 | 0 | 0 | 0 | 0 | 0 | .333 |
| 3/15 | SAINT LOUIS | 0 | D | 1 | 0 | 0 | 0 | Ο | D | 1 | 0 | 0 | 0 | D | D | 0 | 0 | 0 | Ο | D | O | .333 |
| 3/18 | AT VANDY | 0 | 0 | 0 | 0 | 0 | 0 | 0 | 0 | 1 | 0 | 0 | 0 | 0 | D | 0 | 0 | 0 | 0 | .333 | | |
| 3/19 | AT VANDY | 1 | З | 0 | 0 | 0 | 0 | 0 | 0 | 0 | 0 | 0 | 0 | 0 | 0 | 0 | 0 | 0 | 0 | .250 | | |



PREVIOUS SCHOOL | TXNL ACADEMY

SINGLE-GAME HIGHS

Hits: 1, three times, MR vs. Tarleton State (3/5/22)

Doubles: 1, at Southern (2/23/22)

Triples: N/A

Home runs: N/A

RBI: 1, twice, MR at Southern (2/23/22) Runs scored: 2, at Southern (2/23/22) Walks: 1, three times, MR at Vanderbilt (3/18/22)

Stolen bases: N/A

| | | ATISTIC | | | | | | | | | | | | | | | | | | | | | ••••• |
|------|------|---------|----|---|---|----|----|----|-----|----|------|----|-----|----|-----|-------------|----|----|--------|----|---|---|-------|
| YEAR | AVG | GP-GS | AB | R | н | 2B | 3B | HR | RBI | тв | SLG% | BB | HBP | SO | GDP | OB % | SF | SH | SB-ATT | PO | Α | Е | FLD% |
| 2022 | .250 | 7-2 | 12 | З | З | 1 | 0 | 0 | 2 | 4 | .333 | З | 0 | 2 | 0 | .400 | 0 | 0 | 0 | 1 | 0 | 0 | 1.000 |

3

0

2

0

.400

0

0

0

1

0

0

1.000

7-2

12

3

1

3

0

0

2

4

.333

.250

TOTAL





| INF | JR | 6-3 | 230 | R/R |
|-------|-----|--------|----------|-----|
| HOMET | OWN | KIRKLA | ND, WA | SH. |
| | | | 140, 777 | |

PREVIOUS SCHOOL | BOISE STATE

SINGLE-GAME HIGHS

Hits: 4, twice, MR at Nicholls (2/20/22) Doubles: 2, twice, MR at Southern (2/23/22) Triples: N/A

Home runs: 1, 6 times, MR at Florida (4/17/21) RBI: 3, 4 times, MR vs. Tarleton State (3/6/22) Runs scored: 3, twice, MR at Nicholls (2/20/22)

Walks: 3, at Monroe (2/27/22)

Stolen bases: 2, vs. Dallas Baptist (3/4/21)

| | | | | | | G | AMI | E-B\ | /-GA | ME | STA | rist | ICS | | | | | | | | | |
|------|-------------|----|----|---|---|-----|-----|------|------|----|-----|------|-----|-----|-----|----|-----|---|----|---|---|------|
| DATE | OPPONENT | GS | AB | R | н | RBI | 2B | 3B | HR | BB | IBB | SB | CS | HBP | SAC | SF | GDP | к | PO | Α | Е | AVG |
| 2/18 | AT NICHOLLS | 1 | 4 | 0 | 1 | 1 | 0 | 0 | 0 | 1 | 0 | 0 | 0 | 0 | 0 | 0 | 0 | 0 | 8 | 0 | 0 | .250 |
| 2/19 | AT NICHOLLS | 1 | З | 1 | 1 | 0 | 0 | Ο | 0 | 1 | 0 | 0 | 0 | 0 | 0 | 0 | 0 | 0 | 4 | 0 | 0 | .286 |
| 2/20 | AT NICHOLLS | 1 | 5 | З | 4 | 0 | 1 | 0 | 0 | 0 | 0 | 0 | 0 | 0 | 0 | 0 | 0 | 0 | 10 | 0 | 0 | .500 |
| 2/21 | AT NICHOLLS | 1 | 4 | 1 | 1 | 2 | 0 | 0 | 0 | 0 | 0 | 0 | 0 | D | D | 1 | 0 | 1 | 11 | 1 | 0 | .438 |
| 2/23 | AT SOUTHERN | 1 | 2 | 1 | 2 | 1 | 2 | 0 | 0 | 0 | 0 | 0 | 0 | 1 | 0 | 1 | 0 | 0 | З | 0 | 0 | .500 |
| 2/27 | AT MONROE | 1 | 2 | 0 | 0 | 0 | 0 | 0 | 0 | З | 0 | 0 | 0 | 0 | 0 | 0 | 0 | 0 | З | 0 | 0 | .450 |
| 3/4 | TARLETON | 1 | З | 1 | 1 | 1 | 1 | 0 | 0 | 1 | 0 | 0 | 0 | D | D | 0 | 0 | 0 | 8 | 1 | 2 | .435 |
| 3/5 | TARLETON | 1 | З | 2 | 1 | 2 | 1 | 0 | 0 | 1 | 0 | 0 | 0 | 0 | 0 | 0 | 0 | 1 | 4 | 0 | 1 | .423 |
| 3/6 | TARLETON | 1 | 2 | 1 | 1 | З | 0 | 0 | D | 0 | 0 | 0 | 0 | 1 | D | 2 | O | 0 | 6 | 0 | 0 | .429 |
| 3/9 | GONZAGA | 1 | 5 | 1 | З | 1 | 0 | 0 | 0 | 0 | 0 | 1 | D | D | 0 | 0 | D | 1 | 8 | 1 | 0 | .455 |
| 3/12 | VS USF | 1 | 4 | 1 | 2 | 1 | 0 | 0 | 0 | 0 | 0 | 1 | 0 | 0 | 0 | 0 | 0 | 1 | 4 | 1 | 0 | .459 |
| 3/13 | AT ASU | 1 | 5 | 0 | 1 | 1 | 1 | 0 | D | 0 | 0 | 0 | 0 | D | D | 0 | 1 | 1 | 10 | З | 0 | .429 |
| 3/15 | SAINT LOUIS | 1 | З | 1 | 0 | 1 | 0 | 0 | 0 | 0 | 0 | 0 | 0 | 1 | D | 0 | 0 | 0 | 5 | 0 | 0 | .400 |
| 3/18 | AT VANDY | 1 | З | 0 | 0 | 0 | 0 | 0 | 0 | 0 | 0 | 0 | 0 | 0 | 0 | 0 | 0 | 2 | З | 0 | 0 | .375 |
| 3/19 | AT VANDY | 1 | З | 0 | 0 | 0 | 0 | 0 | 0 | 1 | 0 | 0 | 0 | 0 | 0 | 0 | 0 | 2 | 8 | 0 | 0 | .353 |
| 3/20 | AT VANDY | 1 | 4 | 2 | 2 | 0 | 1 | 0 | 0 | 1 | 0 | 1 | 0 | 0 | 0 | 0 | 0 | 2 | 6 | 0 | 0 | .364 |

| CARE | ER ST/ | ATISTIC | S |
|------|--------|---------|---|
| | | | |

| YEAR | AVG | GP-GS | AB | R | н | 2B | 3B | HR | RBI | тв | SLG% | BB | HBP | SO | GDP | 08% | SF | SH | SB-ATT | PO | Α | Е | FLD% |
|-------|------|-------|-----|----|----|----|----|----|-----|----|------|----|-----|----|-----|------------|----|----|--------|-----|----|---|------|
| 2021 | .278 | 47-42 | 158 | 30 | 44 | 9 | 0 | 5 | 30 | 68 | .430 | 23 | 2 | 44 | 0 | .373 | 2 | 0 | 4-4 | 317 | 24 | 5 | .986 |
| 2022 | .364 | 16-16 | 55 | 15 | 20 | 7 | 0 | 0 | 14 | 27 | .491 | 9 | 3 | 11 | 1 | .451 | 4 | 0 | З | 100 | 7 | З | .973 |
| TOTAL | .300 | 63-58 | 213 | 45 | 64 | 16 | 0 | 5 | 44 | 95 | .446 | 32 | 5 | 55 | 1 | .395 | 6 | 0 | 7 | 417 | 31 | 8 | .982 |

| | CO.CO. | | |
|--------|--------|----------------|-----|
| 27 | | carlos PEÑA | 6 |
| POS YR | HT | WT | B/T |

| OF | FR | 6-2 | 215 | L/R |
|-------|------|--------|--------|-----|
| HOMET | FOWN | BAYSID | E, N.Y | |

PREVIOUS SCHOOL | SALISBURY

SINGLE-GAME HIGHS **Hits:** 2, three times, MR at Arizona State (3/13/22)

Doubles: 1, three times, MR at Arizona State (3/13/22)

Triples: 1, at Nicholls (2/21/21

Home runs: 1, twice, MR at Arizona State (3/13/22)

RBI: 3, at Southern (2/23/22)

Runs scored: 2, three times, MR at Arizona State (3/13/22)

Walks: 2, vs. Tarleton State (3/4/22)

Stolen bases: 1, twice, MR at Vanderbilt (3/20/22)

| | | | | | | G | AMI | E-B) | /-GA | ME | STAT | rist | ICS | | | | | | | | | |
|------|-------------|----|----|---|---|-----|-----|------|------|----|------|------|-----|-----|-----|----|-----|---|----|---|---|------|
| DATE | OPPONENT | GS | AB | R | Н | RBI | 2B | 3B | HR | BB | IBB | SB | CS | HBP | SAC | SF | GDP | κ | PO | Α | Е | AVG |
| 2/18 | AT NICHOLLS | 1 | 4 | 1 | 1 | 1 | 0 | 0 | 0 | 0 | 0 | 0 | 0 | 0 | 0 | 0 | 0 | 0 | 1 | 0 | 0 | .250 |
| 2/19 | AT NICHOLLS | 1 | 4 | 2 | 2 | 2 | 1 | 0 | 0 | 0 | 0 | 1 | 0 | 0 | 0 | 0 | 0 | 1 | 2 | 0 | 0 | .375 |
| 2/20 | AT NICHOLLS | 1 | 4 | 1 | 0 | 2 | 0 | O | D | D | 0 | 0 | 0 | D | 0 | 1 | D | 1 | 0 | 0 | 0 | .250 |
| 2/21 | AT NICHOLLS | 0 | З | 0 | 2 | 1 | 0 | 1 | Ο | D | 0 | 0 | 0 | D | 0 | 0 | 0 | D | 2 | 1 | 0 | .333 |
| 2/23 | AT SOUTHERN | 11 | 4 | 2 | 1 | З | 0 | 0 | 1 | 1 | 0 | 0 | 0 | 0 | 0 | 0 | 0 | 2 | 1 | 0 | 0 | .316 |
| 2/25 | AT MONROE | 1 | 5 | 0 | 0 | 0 | 0 | O | D | D | 0 | 0 | 0 | D | 0 | 0 | D | 5 | 1 | 0 | 0 | .250 |
| 2/27 | AT MONROE | 1 | 4 | 0 | 0 | 0 | 0 | 0 | Ο | D | 0 | 0 | 0 | D | 0 | 0 | 0 | 1 | 6 | 0 | 0 | .214 |
| 3/4 | TARLETON | 1 | 2 | 0 | 1 | 1 | 1 | 0 | D | 2 | 0 | 0 | 0 | D | 0 | 0 | D | 1 | 0 | 0 | 0 | .233 |
| 3/5 | TARLETON | 1 | З | 0 | 1 | 1 | 0 | O | D | D | 0 | 0 | 0 | D | 0 | 0 | D | 1 | 3 | 0 | 0 | .242 |
| 3/9 | GONZAGA | 0 | 2 | 0 | 0 | 0 | 0 | 0 | Ο | D | 0 | 0 | 0 | D | 0 | 0 | 0 | 1 | 5 | 0 | 0 | .229 |
| 3/12 | VS USF | 1 | З | 1 | 0 | 0 | 0 | 0 | 0 | 1 | 0 | 0 | 0 | 0 | 0 | 0 | 0 | 0 | 1 | 0 | 0 | .211 |
| 3/13 | AT ASU | 1 | З | 2 | 2 | 1 | 1 | O | 1 | 1 | 0 | 0 | 0 | D | 0 | 0 | D | 0 | 0 | 0 | 0 | .244 |
| 3/15 | SAINT LOUIS | 1 | 2 | 0 | 1 | 0 | 0 | 0 | Ο | D | 0 | 0 | 1 | D | 0 | 0 | 0 | D | 1 | 0 | 0 | .256 |
| 3/18 | AT VANDY | 1 | З | 0 | 0 | 0 | 0 | 0 | 0 | 0 | 0 | 0 | 0 | 0 | 0 | 0 | 0 | 2 | 4 | 0 | 0 | .239 |
| 3/20 | AT VANDY | 0 | З | 0 | 1 | 0 | 0 | 0 | 0 | 0 | 0 | 1 | 0 | 0 | 0 | 0 | 0 | 1 | 0 | 0 | 0 | .245 |
| | | | | | | | | | | | | | | | | | | | | | | |

| - | | ATISTIC | | | | | | | | | | | | | | | | | | | | | ••••• |
|-------|------|---------|----|---|----|----|----|----|-----|----|------|----|-----|----|-----|------------|----|----|--------|----|---|---|-------|
| YEAR | AVG | GP-GS | AB | R | н | 2B | 3B | HR | RBI | тв | SLG% | BB | HBP | SO | GDP | OB% | SF | SH | SB-ATT | PO | Α | Е | FLD% |
| 2022 | .245 | 15-12 | 49 | 9 | 12 | З | 1 | 2 | 12 | 23 | .469 | 5 | 0 | 16 | 0 | .309 | 1 | 0 | 2 | 26 | 1 | 0 | 1.000 |
| TOTAL | .245 | 15-12 | 49 | 9 | 12 | 3 | 1 | 2 | 12 | 23 | .469 | 5 | 0 | 16 | 0 | .309 | 1 | 0 | 2 | 26 | 1 | 0 | 1.000 |

HITTER PROFILES



| POS INF | YR GR | HT 6-2 | WT 230 | B/T L/R |
|------------|----------|-----------------------|-----------|------------|
| | | EXCELS | | |
| PREVIC | JUS SCH | OOL <mark>CO</mark> | ASTAL C | AR. |

SINGLE-GAME HIGHS

Hits: 2, four times, MR vs. SLU (3/15/22)
Doubles: 1, at Nicholls (2/19/22)
Triples: N/A

Home runs: 1, vs. Wake Forest (3/11/20)

RBI: 3, twice, MR vs. SLU (3/15/22) Runs scored: 2, three times, MR at Nicholls (2/18/22)

Walks: 2, 6 times, MR at Nicholls (2/20/22) Stolen bases: 1, at Monroe (2/25/22)

| | | | | | | G | | E-B) | /-GA | ME | STA | rist | ICS | | | | | | | | | |
|------|-------------|----|----|---|---|-----|----|------|------|----|-----|------|-----|-----|-----|----|-----|---|----|---|---|------|
| DATE | OPPONENT | GS | AB | R | Н | RBI | 2B | 3B | HR | BB | IBB | SB | CS | HBP | SAC | SF | GDP | κ | PO | Α | Е | AVG |
| 2/18 | AT NICHOLLS | 1 | 2 | 2 | 1 | 0 | 1 | 0 | 0 | 1 | 0 | 0 | 0 | 0 | 0 | 0 | 0 | 1 | 0 | 0 | 0 | .500 |
| 2/19 | AT NICHOLLS | 1 | 4 | 0 | 1 | 0 | 0 | 0 | 0 | 0 | 0 | 0 | 0 | 0 | 0 | 0 | 0 | З | 0 | 0 | 0 | .333 |
| 2/20 | AT NICHOLLS | 1 | З | 1 | 1 | 0 | 0 | O | D | 2 | 0 | 0 | 0 | 0 | 0 | 0 | D | 0 | D | 0 | 0 | .333 |
| 2/21 | AT NICHOLLS | 0 | 1 | 0 | 0 | 0 | 0 | D | D | D | 0 | Ο | 0 | 0 | 0 | 0 | D | 0 | D | 0 | 0 | .300 |
| 2/23 | AT SOUTHERN | 10 | D | 0 | 0 | 0 | 0 | D | 0 | 1 | 0 | Ο | 0 | D | D | 0 | 0 | 0 | 0 | 0 | 0 | .300 |
| 2/25 | AT MONROE | 0 | 2 | 0 | 1 | 0 | 0 | 0 | 0 | 1 | 0 | 1 | 0 | 0 | 0 | 0 | 0 | 0 | 0 | 0 | 0 | .333 |
| 2/27 | AT MONROE | 1 | 4 | 0 | 0 | 0 | 0 | 0 | D | D | 0 | Ο | 0 | 1 | 0 | 0 | D | 1 | D | 0 | 0 | .250 |
| 3/5 | TARLETON | 0 | 1 | 0 | 0 | 0 | 0 | D | 0 | 0 | 0 | Ο | 0 | D | D | 0 | 0 | 0 | 0 | 0 | 0 | .235 |
| 3/12 | VS USF | 0 | 1 | 0 | 0 | 0 | 0 | 0 | 0 | 0 | 0 | 0 | 0 | 0 | 0 | 0 | 0 | 0 | 0 | 0 | 0 | .235 |
| 3/13 | AT ASU | 1 | 4 | 0 | 0 | 0 | 0 | 0 | 0 | 0 | 0 | 0 | 0 | 0 | 0 | 0 | 0 | 2 | 0 | 0 | 0 | .190 |
| 3/15 | SAINT LOUIS | 1 | З | 1 | 2 | З | 0 | D | 0 | 1 | 0 | Ο | 0 | D | D | 0 | 0 | 0 | 0 | 0 | 0 | .250 |
| 3/18 | AT VANDY | 1 | З | 0 | 1 | 0 | 0 | 0 | 0 | 0 | 0 | 0 | 0 | 0 | 0 | 0 | 0 | 1 | 0 | 0 | 0 | .259 |
| | | | | | | | | | | | | | | | | | | | | | | |

| CARE | ER STA | ATISTIC | S | | | | | | | | | | | | | | | | | | | | - |
|-------|--------|---------|----|----|----|----|----|----|----|-----|------|----|-----|----|-----|------------|----|----|----|----|---|---|-------|
| YEAR | AVG | GP | GS | AB | R | н | 2B | 3B | HR | RBI | SLG% | BB | HBP | SO | GDP | 08% | SF | SH | SB | PO | Α | Е | FLD% |
| 2020 | .250 | 15 | 14 | 36 | 9 | 9 | 0 | 0 | 1 | 10 | .333 | 12 | 0 | 14 | 0 | .420 | 2 | 1 | 0 | 20 | 3 | 0 | 1.000 |
| 2021 | .063 | 12 | 5 | 16 | 2 | 1 | 0 | 0 | 0 | 0 | .063 | 5 | 1 | 10 | 0 | .318 | 0 | 0 | 0 | 15 | 0 | 0 | 1.000 |
| 2022 | .259 | 11 | 7 | 27 | 4 | 7 | 1 | 0 | 0 | З | .296 | 6 | 1 | 8 | 0 | .412 | 0 | D | 1 | 0 | 0 | 0 | .000 |
| TOTAL | .203 | 34 | 23 | 69 | 14 | 14 | 1 | 0 | 1 | 10 | .261 | 22 | 2 | 29 | 0 | .400 | 2 | 1 | 1 | 35 | 3 | 0 | 1.000 |

27 | 2022 MISSOURI BASEBALL

HITTER PROFILES

| | GAME-BY-GAME STATISTICS | | | | | | | | | | | | | | | | | | | | | |
|------|--|----|---|---|---|---|---|---|---|---|---|---|---|---|---|-----|---|---|---|---|---|------|
| DATE | DATE OPPONENT GS AB R H RBI 2B 3B HR BB IBB SB CS HBP SAC SF GDP K PO A E AV | | | | | | | | | | | | | | | AVG | | | | | | |
| 2/23 | AT SOUTHER | ΝO | 1 | 0 | 0 | 0 | 0 | 0 | 0 | 0 | 0 | 0 | 0 | 0 | 0 | 0 | 0 | 0 | 0 | 0 | 0 | .000 |
| 3/4 | TARLETON | 1 | 4 | 1 | З | З | 2 | 0 | 0 | 0 | 0 | Ο | 0 | 0 | 0 | 0 | 0 | 1 | 0 | 0 | 0 | .600 |
| 3/5 | TARLETON | 1 | З | 1 | 1 | 0 | 1 | 0 | 0 | 1 | 0 | 0 | 0 | 0 | 0 | 0 | 0 | 1 | 0 | 0 | 0 | .500 |
| 3/6 | TARLETON | 0 | 1 | 0 | 0 | 0 | 0 | 0 | 0 | 0 | 0 | 0 | 0 | 0 | 0 | 0 | 0 | 0 | 0 | 0 | 0 | .444 |
| 3/9 | GONZAGA | D | З | 0 | 1 | 0 | 0 | D | 0 | D | 0 | Ο | 0 | 0 | 0 | 0 | 0 | 2 | 0 | 0 | 0 | .417 |
| 3/13 | AT ASU | 1 | 4 | 0 | 0 | 0 | 0 | 0 | 0 | 0 | 0 | 0 | 0 | 0 | 0 | 0 | 0 | 2 | 0 | 0 | 0 | .313 |
| 3/19 | AT VANDY | 0 | 1 | 0 | 0 | 0 | 0 | 0 | 0 | 0 | 0 | 0 | 0 | 0 | 0 | 0 | 0 | 1 | 0 | 0 | 0 | .294 |
| 3/20 | AT VANDY | 0 | 2 | 0 | 0 | 0 | 0 | 0 | 0 | 1 | 0 | 0 | 0 | 0 | 0 | 0 | 0 | 2 | 0 | 0 | 0 | .263 |



PREVIOUS SCHOOL | LEE'S SUMMIT WEST

SINGLE-GAME HIGHS

Hits: 3, vs. Tarleton State (3/4/22) Doubles: 2, vs. Tarleton State (3/4/22) Triples: N/A

Home runs: N/A

RBI: 3, vs. Tarleton State (3/9/22)

Runs scored: 1, twice, MR vs. Tarleton State (3/5/22)

Walks: 1, twice, MR at Vanderbilt (3/20/22) Stolen bases: N/A

| - | | ATISTIC GP-GS | | R | н | 28 | 38 | HR | RBI | тв | SLG% | BB | HBP | so | GDP | 08% | SF | SH | SB-ATT | PO | А | F | FLD% |
|-------|------|------------------|----|---|---|----|----|----|-----|----|------|----|-----|----|-----|------|----|----|--------|----|---|---|------|
| 2022 | .263 | 8-3 | 19 | 2 | 5 | 3 | 0 | 0 | 3 | 8 | .421 | 2 | 0 | 9 | 0 | .333 | 0 | 0 | | 0 | 0 | 0 | .000 |
| TOTAL | .263 | 8-3 | 19 | 2 | 5 | 3 | 0 | 0 | 3 | 8 | .421 | 2 | 0 | 9 | 0 | .333 | 0 | 0 | 0 | 0 | 0 | 0 | .000 |

SPENCER



PREVIOUS SCHOOL | ROCK BRIDGE

SINGLE-GAME HIGHS

IP: 7.0, at Illinois State (3/12/21)

WALKS: 4, twice, MR at Vanderbilt (3/18/22) **STRIKEOUTS:** 11, at Monroe (2/25/22)

| CARE | ER ST | ATIS | TICS | | | | | | | | | | | | | | | | | | | | | |
|-------|-------|------|------|-----|----|----|-----|----|------|-----|----|----|----|----|----|----|----|-----|-------|----|-----|----|-----|-----|
| YEAR | ERA | W | L | APP | GS | CG | SHO | SV | IP | Н | R | ER | BB | SO | 2B | ЗB | HR | BF | B/AVG | WP | HBP | BK | SFA | SHA |
| 2020 | 3.60 | 1 | 0 | 4 | 2 | 0 | 0 | 1 | 15.0 | 15 | 6 | 6 | 2 | 11 | 1 | 0 | 1 | 61 | .268 | 1 | 1 | 0 | 1 | 1 |
| 2021 | 7.01 | 2 | 6 | 16 | 10 | 0 | D | 1 | 60.1 | 76 | 52 | 47 | 22 | 44 | 10 | З | 6 | 284 | .298 | 2 | З | 1 | 2 | 1 |
| 2022 | 5.19 | 2 | 1 | 4 | 4 | 0 | 0 | 0 | 17.1 | 20 | 11 | 10 | 7 | 19 | 5 | 1 | 1 | 78 | .286 | 0 | 0 | 0 | 1 | 0 |
| TOTAL | 6.12 | 5 | 7 | 24 | 16 | 0 | 0 | 2 | 92.2 | 111 | 69 | 63 | 31 | 74 | 16 | 4 | 8 | 423 | .291 | 3 | 4 | 1 | 4 | 2 |

| | | | | | | GA | ME- | BY- | GAM | E ST | ATIS | STIC | S | | | | | | | |
|------|-------------|----|-----|---|---|----|-----|-----|-----|------|------|------|----|-----|-----|-------|---|---|----|-------|
| DATE | OPPONENT | GS | IP | Н | R | ER | BB | SO | 2B | 3B | HR | WP | BK | HBP | IBB | SCORE | W | L | sv | ERA |
| 2/21 | AT NICHOLLS | 1 | 1.2 | З | 4 | 4 | 4 | З | 0 | 0 | 1 | 1 | 0 | 1 | 0 | 7-4 | 0 | 0 | 0 | 21.60 |
| 3/9 | GONZAGA | 0 | 1.0 | 1 | 0 | 0 | 0 | 0 | 0 | 0 | 0 | 0 | 0 | 0 | 0 | 5-10 | 0 | 0 | 0 | 0.00 |
| 3/15 | SAINT LOUIS | 1 | 3.1 | 1 | 1 | 1 | 1 | З | 0 | 0 | 1 | 0 | 0 | 0 | 0 | 18-4 | 1 | 0 | 0 | 2.70 |

PREVIOUS SCHOOL | NW FLORIDA ST

HT

RHP SR 5-10 175

YR

JACOB KUSH

WT

SINGLE-GAME HIGHS IP: 3.1, twice, MR vs SLU (3/15/22) WALKS: 4, at Nicholls (2/21/22) STRIKEOUTS: 5, vs. Texas A&M (4/3/21)

| CARE | | | | | | | | | | | | | | | | | | | | | | | | • |
|-------|------|---|---|-----|----|----|-----|----|------|----|----|----|----|----|----|----|----|-----|-------|----|-----|----|-----|-----|
| YEAR | ERA | W | L | APP | GS | CG | SHO | SV | IP | Н | R | ER | BB | SO | 2B | 3B | HR | BF | B/AVG | WP | HBP | BK | SFA | SHA |
| 2021 | 5.10 | 2 | З | 13 | 2 | 0 | 0 | 0 | 30.0 | 28 | 21 | 17 | 17 | 34 | 8 | 0 | 2 | 141 | .243 | 2 | 4 | 1 | 2 | З |
| 2022 | 7.50 | 1 | 0 | З | 1 | 0 | 0 | 0 | 6.0 | 5 | 5 | 5 | 5 | 6 | 0 | 0 | 2 | 27 | .238 | 1 | 1 | 0 | 0 | D |
| TOTAL | 5.50 | 3 | 3 | 16 | 3 | 0 | 0 | 0 | 36.0 | 33 | 26 | 22 | 22 | 40 | 8 | 0 | 4 | 168 | .243 | 3 | 5 | 1 | 2 | 3 |

2022 GAME NOTES Games 18-20 • Arkansas • March 25-27 • Taylor Stadium

| | | | | | | GA | ME- | -BY- | GAM | E ST | ATIS | STIC | S | | | | | | | |
|------|-------------|----|-----|---|---|----|-----|------|-----|------|------|------|----|-----|-----|-------|---|---|----|-------|
| DATE | OPPONENT | GS | IP | Н | R | ER | BB | SO | 2B | 3B | HR | WP | BK | HBP | IBB | SCORE | w | L | sv | ERA |
| 2/18 | AT NICHOLLS | 1 | 4.0 | 4 | 1 | 1 | 1 | 1 | 1 | 0 | 0 | 0 | 0 | 0 | 0 | 12-1 | 1 | 0 | 0 | 2.25 |
| 2/25 | AT MONROE | 1 | 5.1 | 6 | 3 | 2 | 1 | 11 | 0 | 1 | 0 | D | 0 | 0 | 0 | 4-3 | 0 | 0 | 0 | 3.38 |
| 3/4 | TARLETON | 1 | 5.0 | З | 0 | D | 1 | 5 | 2 | O | 0 | D | D | 0 | 0 | 6-5 | 1 | 0 | 0 | 0.00 |
| 3/18 | AT VANDY | 1 | 3.0 | 7 | 7 | 7 | 4 | 2 | 2 | O | 1 | D | O | 0 | 0 | 2-15 | D | 1 | 0 | 21.00 |
| | | | | | | | | | | | | | | | | | | | | |

PITCHER PROFILES

| 25 | LO | ^{an} HSE | : |
|-------|-----------|----------------------|-------------------|
| OS YR | HT 6-0 | WT 182 | в/т L/L |

1/1

| | | | | | | GA | ME- | BY- | GAM | E ST | ATIS | STIC | 5 | | | | | | | |
|------|----------|----|-----|---|---|----|-----|-----|-----|------|------|------|----|-----|-----|-------|---|---|----|-------|
| DATE | OPPONENT | GS | IP | Н | R | ER | BB | SO | 2B | 3B | HR | WP | BK | HBP | IBB | SCORE | W | L | sv | ERA |
| 3/6 | TARLETON | 0 | 1.0 | 0 | 0 | 0 | 1 | 2 | 0 | 0 | Ο | 0 | 0 | 0 | 0 | 11-6 | 0 | 0 | 0 | 0.00 |
| 3/9 | GONZAGA | Ο | 0.2 | 1 | З | З | 2 | 1 | D | 0 | Ο | O | 0 | 0 | 0 | 5-10 | 0 | 1 | 0 | 40.50 |
| 3/13 | AT ASU | D | 1.0 | 0 | Ο | D | 2 | 1 | D | 0 | Ο | 0 | 0 | D | Ο | 6-4 | 0 | 0 | 1 | 0.00 |
| 3/20 | AT VANDY | 0 | 1.0 | 0 | 0 | 0 | 0 | 1 | 0 | 0 | 0 | 0 | 0 | 0 | 0 | 4-7 | 0 | 0 | 0 | 0.00 |

HOMETOWN | ST. LOUIS, MO. PREVIOUS SCHOOL | MARQUETTE HS

SINGLE-GAME HIGHS

.....

POS

YR

IP: 4.0, vs. Omaha (2/27/21) **WALKS:** 3, at Saint Louis (2/10/21) STRIKEOUTS: 7, at Saint Louis (2/10/21)

| CARE | ER ST | ATIS | TICS | 3 | | | | | | | | | | | | | | | | | | | | |
|-------|-------|------|------|-----|----|----|-----|----|------|----|----|----|----|----|----|----|----|-----|-------|----|-----|----|-----|-----|
| YEAR | ERA | W | L | APP | GS | CG | SHO | SV | IP | Н | R | ER | BB | SO | 2B | 3B | HR | BF | B/AVG | WP | HBP | BK | SFA | SHA |
| 2021 | 3.27 | 1 | 2 | 9 | 0 | D | 0 | 2 | 22.0 | 12 | 10 | 8 | 12 | 31 | 2 | 0 | 1 | 92 | .160 | 1 | З | 0 | 1 | 1 |
| 2022 | 7.36 | 0 | 1 | 4 | 0 | 0 | 0 | 1 | 3.2 | 1 | З | З | 5 | 5 | 0 | 0 | 0 | 17 | .083 | 0 | 0 | 0 | 0 | 0 |
| TOTAL | 3.86 | 1 | 3 | 13 | 0 | 0 | 0 | 3 | 25.2 | 13 | 13 | 11 | 17 | 36 | 2 | 0 | 1 | 109 | .149 | 1 | 3 | 0 | 1 | 1 |

| | | | | | | GA | ME- | BY-I | GAM | E ST | ATIS | STIC | S | | | | | | | |
|------|-------------|----|-----|---|---|----|-----|------|-----|------|------|------|----|-----|-----|-------|---|---|----|------|
| DATE | OPPONENT | GS | IP | Н | R | ER | BB | SO | 2B | 3B | HR | WP | BK | HBP | IBB | SCORE | W | L | sv | ERA |
| 2/19 | AT NICHOLLS | 1 | 4.0 | З | 2 | 2 | 0 | 6 | 1 | 0 | 1 | 1 | 0 | 1 | 0 | 14-2 | 1 | 0 | 0 | 4.50 |
| 2/27 | AT MONROE | 1 | 5.0 | З | 1 | 1 | 1 | 4 | 0 | 0 | 0 | 0 | 0 | 1 | 0 | 4-2 | 1 | 0 | 0 | 1.80 |
| 3/5 | TARLETON | 1 | 5.0 | З | 1 | 1 | 2 | 2 | 0 | 0 | 1 | 1 | 0 | 0 | 0 | 9-1 | 1 | 0 | 0 | 1.80 |
| 3/12 | VS USF | 1 | 4.1 | З | 1 | 1 | 2 | З | 0 | 0 | 0 | 0 | 1 | 0 | 0 | 4-1 | 0 | 0 | 0 | 2.08 |
| 3/19 | AT VANDY | 1 | 2.0 | 1 | 0 | 0 | 2 | 2 | 0 | 0 | 0 | 0 | 0 | 0 | 0 | 0-6 | 0 | 0 | 0 | 0.0 |



HT

WT

IP: 5.0, twice, MR vs. Tarleton State (3/5/22) WALKS: 6, at Nicholls (2/19/22) STRIKEOUTS: 6, at Nicholls (2/19/22)

| CARE | ER ST | | | | | | | | | | | | | | | | | | | | | | | • |
|-------|-------|---|---|-----|----|----|-----|----|------|----|----|----|----|----|----|----|----|----|-------|----|-----|----|-----|-----|
| YEAR | ERA | W | L | APP | GS | CG | SHO | SV | IP | Н | R | ER | BB | SO | 2B | 3B | HR | BF | B/AVG | WP | HBP | BK | SFA | SHA |
| 2021 | 27.00 | 0 | 0 | 2 | 0 | 0 | 0 | 0 | 2.1 | 5 | 7 | 7 | 2 | 1 | 1 | 0 | 0 | 15 | .417 | 1 | 1 | 0 | 0 | 0 |
| 2022 | 2.21 | З | 0 | 5 | 5 | 0 | 0 | 0 | 20.1 | 13 | 5 | 5 | 7 | 17 | 1 | 0 | 2 | 83 | .178 | 2 | 2 | 1 | D | 1 |
| TOTAL | 4.77 | 3 | 0 | 7 | 5 | 0 | 0 | 0 | 22.2 | 18 | 12 | 12 | 9 | 18 | 2 | 0 | 2 | 98 | .212 | 3 | 3 | 1 | 0 | 1 |

ERA

6.75

0.00

0 0.00

0

0 0

0 0 8.31

Ο

Games 18-20 • Arkansas • March 25-27 • Taylor Stadium

SCORE

8-9

4-2

11-6

6-4

4-7

0

0

W L SV

0 0 0 13.50

0 0

1

1

0

| | DATE | OPPONENT | GS | IP |
|--------------|------|-------------|----|-----|
| | 2/20 | AT NICHOLLS | 1 | 4.0 |
| 000 | 2/27 | AT MONROE | D | 3.0 |
| -2 | 3/6 | TARLETON | 0 | 4.1 |
| | 3/13 | AT ASU | 0 | 4.0 |
| and a second | 3/20 | AT VANDY | 0 | 1.0 |
| | | | | |
| | | | | |

| | RUSTAD |
|-------------|---|
| | HT WT B/T 6-4 180 R/R KANSAS CITY, MD. |
| PREVIOUS SC | CHOOL SAN DIEGO |

SINGLE-GAME HIGHS

IP: 9.0, vs. Gonzaga (5/28/21) WALKS: 4, vs. Seattle (2/22/20)

STRIKEOUTS: 9, at Indiana (3/7/20)

| CARE | ER ST | ATIS | TICS | 5 | | | | | | | | | | | | | | | | | | | | |
|-------|-------|------|------|-----|----|----|-----|----|------|----|----|----|----|----|----|----|----|-----|-------|----|-----|----|-----|-----|
| YEAR | ERA | W | L | APP | GS | CG | SHO | SV | IP | Н | R | ER | BB | SO | 2B | 3B | HR | BF | B/AVG | WP | HBP | BK | SFA | SHA |
| 2020* | 0.84 | 4 | 0 | 4 | 4 | 0 | 0 | 0 | 21.1 | 5 | 2 | 2 | 8 | 24 | 1 | 0 | 1 | 77 | .074 | 2 | 1 | 0 | 0 | D |
| 2021* | 4.70 | 5 | 1 | 15 | 9 | 1 | 1 | D | 53.2 | 61 | 31 | 28 | 20 | 46 | 10 | 1 | 4 | 243 | .289 | 8 | 8 | 0 | 3 | 1 |
| 2022 | 7.16 | 2 | 0 | 5 | 1 | 0 | D | D | 16.1 | 18 | 14 | 13 | 6 | 15 | 4 | 1 | З | 72 | .281 | З | 1 | 0 | 0 | 1 |
| TOTAL | 4.24 | 11 | 1 | 24 | 14 | 1 | 1 | 0 | 91.1 | 84 | 47 | 43 | 34 | 85 | 15 | 2 | 8 | 360 | .636 | 13 | 10 | 0 | 3 | 2 |

H R

6 6 6 2 3 0 0

1

5 4 4 2 5 1

5 3 3 1

1 1 0 1 1 1 0 0 1 0 0

0 0

| | | | | | | GA | ME- | BY- | GAM | E S1 | ATIS | STIC | S | | | | | | | |
|------|-------------|----|-----|---|---|----|-----|-----|-----|------|------|------|----|-----|-----|-------|---|---|----|-------|
| DATE | OPPONENT | GS | IP | н | R | ER | BB | SO | 2B | 3B | HR | WP | BK | HBP | IBB | SCORE | W | L | sv | ERA |
| 2/23 | AT SOUTHERN | 11 | 1.0 | 2 | 2 | 2 | 2 | 1 | 1 | 0 | 0 | 0 | 0 | 0 | 0 | 19-8 | 0 | 0 | 0 | 18.00 |
| 3/5 | TARLETON | 0 | 1.0 | 0 | 0 | 0 | 1 | 1 | 0 | 0 | 0 | 1 | 0 | 0 | D | 9-1 | 0 | 0 | 0 | 0.00 |
| 3/15 | SAINT LOUIS | 0 | 0.2 | 0 | 1 | 0 | 1 | 2 | 0 | 0 | 0 | 2 | 0 | 1 | 0 | 18-4 | 0 | 0 | 0 | 0.00 |
| 3/18 | AT VANDY | 0 | 2.0 | З | 4 | З | З | 2 | 0 | 0 | 0 | З | 0 | 0 | 0 | 2-15 | 0 | 0 | 0 | 13.50 |

GAME-BY-GAME STATISTICS

2B

0 0 0

3B

1 1

Ο

HR WP BK HBP IBB

0 0 0

0 0 1 0

0 0 0

1 0 0 0

1

1 1

ER BB SO

0 4

2 2

• SINGLE-GAME HIGHS IP: 2.1, vs. Vanderbilt [3/26/21]

 POS
 YR
 HT
 WT
 B/T

 RHP
 SR
 G-G
 205
 R/R

 HOMETOWN | COLUMBIA, MO.
 PREVIOUS SCHOOL | JOHNSON COUNTY

GARRETT

WALKS: 3, three times, MR at Vandy [3/18/22] STRIKEOUTS: 3, vs. Vanderbilt [3/26/21]

| CARE | ER ST | ATIS | TICS | 5 | | | | | | | | | | | | | | | | | | | | |
|-------|-------|------|------|-----|----|----|-----|----|------|----|----|----|----|----|----|----|----|----|-------|----|-----|----|-----|-----|
| YEAR | ERA | W | L | APP | GS | CG | SHO | SV | IP | Н | R | ER | BB | SO | 2B | 3B | HR | BF | B/AVG | WP | HBP | BK | SFA | SHA |
| 2021 | 8.71 | 0 | 0 | 8 | 0 | 0 | 0 | 0 | 10.1 | 11 | 11 | 10 | 15 | 9 | З | 0 | 1 | 57 | .268 | 5 | D | 0 | 1 | 0 |
| 2022 | 9.64 | 0 | 0 | 4 | 1 | D | 0 | 0 | 4.2 | 5 | 7 | 5 | 7 | 6 | 1 | 0 | 0 | 28 | .278 | 6 | 1 | 0 | 2 | 0 |
| TOTAL | 9.00 | 0 | 0 | 12 | 1 | 0 | 0 | 0 | 15 | 16 | 18 | 15 | 22 | 15 | 4 | 0 | 1 | 85 | .271 | 11 | 1 | 0 | 3 | 0 |

PITCHER PROFILES

| | | | | | | GA | ME- | BY- | GAM | E ST | ATIS | STIC | S | | | | | | | |
|------|-------------|----|-----|---|---|----|-----|-----|-----|------|------|------|----|-----|-----|-------|---|---|----|-------|
| DATE | OPPONENT | GS | IP | н | R | ER | BB | SO | 2B | 3B | HR | WP | BK | HBP | IBB | SCORE | W | L | sv | ERA |
| 2/19 | AT NICHOLLS | 0 | 3.0 | 2 | 0 | 0 | 1 | 1 | 1 | 0 | 0 | 0 | 0 | 0 | 0 | 14-2 | 0 | 0 | 1 | 0.00 |
| 2/23 | AT SOUTHERN | 10 | 4.1 | 2 | 1 | 1 | 0 | 10 | 0 | 1 | D | 0 | D | D | 0 | 19-8 | 1 | 0 | 0 | 2.08 |
| 3/4 | TARLETON | 0 | 2.2 | 4 | З | З | 0 | 4 | 1 | 0 | З | 0 | 0 | D | 0 | 6-5 | 0 | 0 | 0 | 10.12 |
| 3/9 | GONZAGA | 0 | 5.0 | 4 | З | 0 | 0 | З | 0 | 0 | 0 | 0 | 0 | 0 | 0 | 5-10 | 0 | 0 | 0 | 0.00 |
| 3/15 | SAINT LOUIS | 0 | 1.2 | 2 | 2 | 2 | 2 | З | 0 | 0 | 1 | 0 | 0 | 1 | 0 | 18-4 | 0 | 0 | 0 | 10.80 |
| 3/20 | AT VANDY | 0 | 2.2 | З | З | З | 0 | 4 | 1 | 0 | 2 | 1 | 0 | D | 0 | 4-7 | 0 | 1 | 0 | 10.12 |
| | | | | | | | | | | | | | | | | | | | | |

| POS YR HT WT B/T LHP JR 6-2 200 L/L HOMETOWN VICTORIAVILLE, QUE. PREVIOUS SCHOOL MINERAL AREA | |
|---|--|
| | |

SINGLE-GAME HIGHS

IP: 5.0, vs Gonzaga (3/9/22)

WALKS: 2, vs Saint Louis (3/15/22) STRIKEOUTS: 10, at Southern (2/23/22)

| CARE | | | | | | | | | | | | | | | | | | | | | | | | • |
|-------|------|---|---|-----|----|----|-----|----|------|----|----|----|----|----|----|----|----|----|-------|----|-----|----|-----|-----|
| YEAR | ERA | W | L | APP | GS | CG | SHO | SV | IP | Н | R | ER | BB | SO | 2B | 3B | HR | BF | B/AVG | WP | HBP | BK | SFA | SHA |
| 2022 | 4.19 | 1 | 1 | 6 | 2 | 0 | D | 1 | 19.1 | 17 | 12 | 9 | З | 25 | З | 1 | 6 | 80 | .227 | 1 | 1 | 0 | 0 | 1 |
| TOTAL | 4.19 | 1 | 1 | 6 | 2 | 0 | 0 | 1 | 19.1 | 17 | 12 | 9 | 3 | 25 | 3 | 1 | 6 | 80 | .227 | 1 | 1 | 0 | 0 | 1 |

| | | | | | | | GA | ME- | BY-C | GAM | E ST | ATIS | TICS | 5 | | | | | | | |
|---|-------|----------|----|----|----|---|----|-----|------|-----|------|------|------|----|------|-----|-------|----|-----|-----|-----|
| PARKER WRIGHT POS YR HT WT B/T RHP SO 6-3 208 R/F HOMETOWN COLUMBIA, MO. PREVIOUS SCHOOL ROCK BRIDGE | DATE | OPPONENT | GS | IP | Н | R | | BB | | | | | | | НВР | 188 | SCORE | W | L | SV | ERA |
| SINGLE-GAME HIGHS IP: WALKS: STRIKEOUTS: | | | | | | | | | | | | | | | | | | | | | |
| CAREER STATISTICS YEAR ERA W L APP GS | CG SH | IO SV IP | Н | R | EI | R | BB | SO | 28 | | 3B | HR | BF | B, | /AVG | WP | HBP | Bk | (5 | SFA | SHA |

| PHELPS |
|---|
| PDS YR HT WT B/T RHP SO 6-5 217 R/R HOMETOWN CRYSTAL LAKE, ILL. PREVIOUS SCHOOL PRAIRIE RIDGE HS |
| SINGLE-GAME HIGHS |

T

| | | | | | | GA | ME- | BY- | GAM | E ST | ATIS | STIC | S | | | | | | | |
|------|-------------|-----|-----|---|---|----|-----|-----|-----|------|------|------|----|-----|-----|-------|---|---|----|------|
| DATE | OPPONENT | GS | IP | Н | R | ER | BB | SO | 2B | 3B | HR | WP | BK | HBP | IBB | SCORE | W | L | sv | ERA |
| 2/23 | AT SOUTHER | 0 / | 1.0 | D | 1 | 0 | 1 | З | 0 | 0 | 0 | 0 | 0 | 1 | 0 | 19-8 | 0 | 0 | 0 | 0.00 |
| 3/15 | SAINT LOUIS | 0 | 1.0 | 1 | 0 | 0 | 1 | 2 | 0 | 0 | 0 | 0 | 0 | 0 | 0 | 18-4 | 0 | 0 | 0 | 0.00 |

IP: 3.1, vs. Texas A&M (4/1/21)

WALKS: 1, three times, MR vs SLU (3/15/22) STRIKEDUTS: 5 vs. Texas A&M (4/1/21)

| CARE | ER ST | ATIS | TICS | ; | | | | | | | | | | | | | | | | | | | | - |
|-------|-------|------|------|-----|----|----|-----|----|------|----|----|----|----|----|----|----|----|----|-------|----|-----|----|-----|-----|
| YEAR | ERA | W | L | APP | GS | CG | SHO | SV | IP | Н | R | ER | BB | SO | 2B | ЗB | HR | BF | B/AVG | WP | HBP | BK | SFA | SHA |
| 2021 | 9.95 | 0 | 1 | 10 | 1 | 0 | 0 | 0 | 12.2 | 21 | 15 | 14 | 6 | 12 | 6 | 0 | 1 | 68 | .362 | 2 | 2 | 0 | 1 | D |
| 2022 | 0.00 | 0 | 0 | 2 | 0 | 0 | 0 | 0 | 2.0 | 1 | 1 | 0 | 2 | 5 | 0 | 0 | 0 | 13 | .100 | 0 | 1 | 0 | 0 | D |
| TOTAL | 8.59 | 0 | 1 | 12 | 1 | 0 | 0 | 0 | 14.2 | 22 | 16 | 14 | 8 | 17 | 6 | 0 | 1 | 81 | .324 | 2 | 3 | 0 | 1 | 0 |

| | | | | | | | GA | ME- | BY-0 | GAM | E ST | ATIS | STICS | S | | | | | | | |
|--|------|----------|----|----|---|---|----|-----|------|-----|------|------|-------|---|-----|-----|-------|---|---|----|-----|
| SHANE WILHELM POS YR HT WT B/T RHP JR 5-10 190 R/R HOMETOWN COLUMBIA, ILL. PREVIOUS SCHOOL COLUMBIAHS | DATE | OPPONENT | GS | IP | Н | R | ER | | SO | 28 | | | | | HBP | IBB | SCORE | W | L | SV | ERA |
| SINGLE-GAME HIGHS IP: 1.0, vs. Vanderbilt (3/25/21) WALKS: 2, vs. Vanderbilt (3/25/21) STRIKEDUTS: N/A | | | | | | | | | | | | | | | | | | | | | |

| YEAR | ERA | W | L | APP | GS | CG | SHO | SV | IP | Н | R | ER | BB | SO | 2B | ЗB | HR | BF | B/AVG | WP | HBP | BK | SFA | SHA |
|-------|-------|---|---|-----|----|----|-----|----|------|---|---|----|----|----|----|----|----|----|-------|----|-----|----|-----|-----|
| 2020 | 5.23 | 1 | 0 | 4 | 1 | 0 | 0 | 0 | 10.1 | 8 | 6 | 6 | 7 | 5 | 1 | 0 | 1 | 47 | .200 | 2 | D | 0 | 0 | 0 |
| 2021 | 10.80 | 0 | 0 | 3 | 0 | 0 | 0 | 0 | 1.2 | 0 | 2 | 2 | 4 | 0 | 0 | 0 | 0 | 9 | .000 | 0 | D | 0 | 0 | 0 |
| TOTAL | 6.00 | 1 | 0 | 7 | 1 | 0 | 0 | 0 | 12 | 8 | 8 | 8 | 11 | 5 | 1 | 0 | 1 | 56 | .178 | 2 | 0 | 0 | 0 | 0 |

OPPONENT

GS IP

H R

PITCHER PROFILES

| M | DATE |
|---|------|
| | |
| HISE | |
| | |
| POS YR HT WT B/T RHP SO 6-5 210 R/R | |
| HOMETOWN JOLIET, ILL. | |
| PREVIOUS SCHOOL JOLIET CATHOLIC | |
| | |
| • | |
| SINGLE-GAME HIGHS | |
| ΙΡ: 7 Ω at Alahama (5/2/21) | |

IP: 7.0, at Alabama (5/2/21)

WALKS: 4, twice, MR at South Carolina (4/11/21) STRIKEOUTS: 6, twice, MR at Alabama (5/2/21)

| CARE | ER ST | ATIS | TICS | | | | | | | | | | | | | | | | | | | | | |
|-------|-------|------|------|-----|----|----|-----|----|------|----|----|----|----|----|----|----|----|-----|-------|----|-----|----|-----|-----|
| YEAR | ERA | W | L | APP | GS | CG | SHO | SV | IP | Н | R | ER | BB | SO | 2B | 3B | HR | BF | B/AVG | WP | HBP | BK | SFA | SHA |
| 2021 | 6.98 | 0 | 7 | 16 | 11 | 0 | D | 2 | 58.0 | 69 | 45 | 45 | 28 | 47 | 21 | 2 | 10 | 270 | .299 | 6 | 4 | 2 | 4 | З |
| TOTAL | 6.98 | 0 | 7 | 16 | 11 | 0 | 0 | 2 | 58 | 69 | 45 | 45 | 28 | 47 | 21 | 2 | 10 | 270 | .299 | 6 | 4 | 2 | 4 | 3 |

| | | | | | | GA | ME- | BY- | GAM | E S1 | ATIS | STIC | S | | | | | | | |
|------|----------|----|-----|---|---|----|-----|-----|-----|------|------|------|----|-----|-----|-------|---|---|----|------|
| DATE | OPPONENT | GS | IP | Н | R | ER | BB | SO | 2B | 3B | HR | WP | BK | НВР | IBB | SCORE | W | L | sv | ERA |
| 3/6 | TARLETON | 1 | 1.0 | 1 | 1 | 1 | 2 | 1 | 0 | 0 | 0 | 0 | 0 | 0 | 0 | 11-6 | 0 | 0 | 0 | 9.00 |
| 3/13 | AT ASU | 1 | 4.0 | 2 | 1 | 1 | 1 | 2 | 0 | 1 | 0 | 0 | 0 | 0 | 0 | 6-4 | 0 | 0 | 0 | 2.25 |
| 3/20 | AT VANDY | 1 | 3.1 | 6 | З | З | 1 | 5 | 0 | 0 | 2 | 0 | 0 | 0 | 0 | 4-7 | 0 | 0 | 0 | 8.10 |

GAME-BY-GAME STATISTICS

ER BB SO 2B 3B HR WP BK HBP IBB SCORE W L SV ERA

RHPJR6-8230R/RHOMETOWN | PLAINFIELD, ILL.PREVIOUS SCHOOL | CHARLOTTE

HT

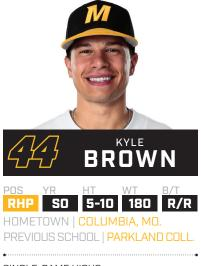
YR

MAROZAS

WT

SINGLE-GAME HIGHS IP: 6.0, vs. Tennessee (3/9/21) WALKS: 3, twice, MR vs. Old Dominion (4/23/21) STRIKEOUTS: 7, vs. Old Dominon, (4/23/21)

| CARE | | | | | | | | | | | | | | | | | | | | | | | | • |
|-------|------|---|---|-----|----|----|-----|----|------|----|----|----|----|----|----|----|----|-----|-------|----|-----|----|-----|-----|
| YEAR | ERA | W | L | APP | GS | CG | SHO | SV | IP | Н | R | ER | BB | SO | 2B | 3B | HR | BF | B/AVG | WP | HBP | BK | SFA | SHA |
| 2021* | 5.44 | 5 | З | 16 | 8 | 0 | 0 | 2 | 51.1 | 51 | 39 | 31 | 22 | 42 | 13 | 0 | 5 | 236 | .260 | 2 | 11 | 1 | 1 | 6 |
| 2022 | 5.40 | 0 | 0 | 3 | З | 0 | D | 0 | 8.1 | 9 | 5 | 5 | 4 | 8 | 0 | 1 | 2 | 36 | .281 | 0 | 0 | 0 | 0 | D |
| TOTAL | 5.43 | 5 | 3 | 19 | 11 | 0 | 0 | 2 | 59.2 | 60 | 44 | 36 | 26 | 50 | 13 | 1 | 77 | 272 | .263 | 2 | 11 | 1 | 1 | 6 |

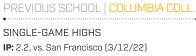


| • |
|--------------------------------|
| SINGLE-GAME HIGHS |
| IP: 4.1, at Nicholls (2/21/22) |
| |

WALKS: 1. at Nicholls (2/21/22) STRIKEOUTS: 1, at Nicholls (2/21/22)

| CARE | ER ST | ATIS | TICS | | | | | | | | | | | | | | | | | | | | | |
|-------|-------|------|------|-----|----|----|-----|----|-----|---|---|----|----|----|----|----|----|----|-------|----|-----|----|-----|-----|
| YEAR | ERA | W | L | APP | GS | CG | SHO | SV | IP | Н | R | ER | BB | SO | 2B | 3B | HR | BF | B/AVG | WP | HBP | BK | SFA | SHA |
| 2022 | 0.00 | 0 | 0 | 2 | 0 | 0 | 0 | 0 | 5.0 | З | 0 | 0 | 1 | 1 | 2 | 0 | 0 | 16 | .200 | 0 | 0 | 0 | D | D |
| TOTAL | 0.00 | 0 | 0 | 2 | 0 | 0 | 0 | 0 | 5 | 3 | 0 | 0 | 1 | 1 | 2 | 0 | 0 | 16 | .200 | 0 | 0 | 0 | 0 | 0 |

| | | | | | | GA | ME | -BY- | GAM | E S1 | ATIS | STIC | S | | | | | | | |
|------|-------------|----|-----|---|---|----|----|------|-----|------|------|------|----|-----|-----|-------|---|---|----|------|
| DATE | OPPONENT | GS | IP | Н | R | ER | BB | SO | 2B | 3B | HR | WP | BK | HBP | IBB | SCORE | W | L | sv | ER/ |
| 2/20 | AT NICHOLLS | 0 | 2.1 | З | 2 | 2 | 2 | 1 | 1 | 0 | 0 | 0 | 0 | 0 | 0 | 8-9 | 0 | 0 | 0 | 7.71 |
| 3/5 | TARLETON | 0 | 2.0 | 2 | 0 | 0 | 1 | 0 | 1 | 0 | 0 | 0 | 0 | 0 | 0 | 9-1 | 0 | 0 | 0 | 0.00 |
| 3/12 | VS USF | 0 | 2.2 | 2 | 0 | 0 | 1 | 5 | 0 | 0 | 0 | 0 | 0 | 0 | 0 | 4-1 | 1 | 0 | 0 | 0.00 |
| 3/19 | AT VANDY | 0 | 0.1 | 1 | 1 | 1 | 3 | 1 | 0 | 0 | 0 | 0 | 0 | 0 | 1 | 0-6 | 0 | 1 | 0 | 27.0 |



RHP GR 6-6 230 L/L HOMETOWN | WENTZVILLE, MO.

CHRISTIAN WAL

\//T

WALKS: 3, at Vanderbilt (3/19/22) STRIKEOUTS: 5, vs. San Francisco (3/12/22)

| • | | | | | | | | | | | | | | | | | | | | | | | | • |
|-------|-------|------|------|-----|----|----|------|----|-----|----|---|----|----|----|----|----|----|----|-------|-----|-----|----|-----|------|
| CARE | ER ST | ATIS | TICS | | | | | | | | | | | | | | | | | | | | | |
| YEAR | ERA | W | | APP | GS | CG | SHO | SV | IP | н | R | ER | BB | SO | 2B | ЗB | HR | BF | B/AVG | WP | HBP | BK | QEA | SHA |
| TLAR | LRA | VV | L | AFF | 63 | 60 | 0110 | 30 | IF | 11 | П | LR | 00 | 30 | 20 | 30 | ПК | DI | D/AVG | VVF | HDF | DN | JFA | JIIA |
| 2022 | 4.76 | 0 | 1 | 4 | 0 | 0 | D | 0 | 5.2 | 6 | З | З | 9 | 4 | 2 | 0 | 0 | 31 | .286 | 0 | 0 | 0 | 0 | 1 |
| TOTAL | 4.76 | 0 | 1 | 4 | 0 | 0 | 0 | 0 | 5.2 | 6 | 3 | з | 9 | 4 | 2 | 0 | 0 | 31 | .286 | 0 | 0 | 0 | 0 | 1 |

2022 GAME NOTES

| | Games 18-20 • | Arkansas | • March 25-27 | Taylor Stadium |
|--|---------------|----------|---------------|------------------------------------|
|--|---------------|----------|---------------|------------------------------------|

| | | | | | | GA | ME- | BY- | GAM | IE S1 | ATIS | STIC | S | | | | | | | |
|------|-------------|----|-----|---|---|----|-----|-----|-----|-------|------|------|----|-----|-----|-------|---|---|----|------|
| DATE | OPPONENT | GS | IP | Н | R | ER | BB | SO | 2B | 3B | HR | WP | BK | HBP | IBB | SCORE | W | L | sv | ERA |
| 2/21 | AT NICHOLLS | 0 | 4.1 | 2 | 0 | 0 | 1 | 1 | 1 | 0 | 0 | 0 | 0 | 0 | 0 | 7-4 | 0 | 0 | 0 | 0.00 |
| 3/6 | TARLETON | 0 | 0.2 | 1 | 0 | 0 | 0 | D | 1 | 0 | D | 0 | Ο | 0 | 0 | 11-6 | 0 | 0 | 0 | 0.00 |

PITCHER PROFILES

| | | | | | | GA | ME- | BY- | GAM | E ST | ATIS | STIC | 5 | | | | | | | |
|------|-------------|----|-----|---|---|----|-----|-----|-----|------|------|------|----|-----|-----|-------|---|---|----|-------|
| DATE | OPPONENT | GS | IP | н | R | ER | BB | SO | 2B | 3B | HR | WP | BK | HBP | IBB | SCORE | W | L | SV | ERA |
| 2/18 | AT NICHOLLS | 0 | 3.0 | 2 | 0 | 0 | 0 | 2 | 0 | 0 | D | 0 | 0 | 0 | 0 | 12-1 | 0 | 0 | 1 | 0.00 |
| 2/23 | AT SOUTHERN | 10 | 2.0 | 4 | З | З | 0 | 4 | 0 | 1 | 1 | 0 | 0 | 0 | 0 | 19-8 | 0 | 0 | 0 | 13.50 |
| 3/6 | TARLETON | 0 | 1.0 | 1 | 0 | 0 | 0 | 2 | 0 | 0 | 0 | 0 | 0 | 0 | 0 | 11-6 | 0 | 0 | 0 | 0.00 |



SINGLE-GAME HIGHS

IP: 3.0, at Nicholls (2/18/22) WALKS: N/A

STRIKEOUTS: 4, at Southern (2/23/22)

| CARE | ER ST | ATIS | TICS | | | | | | | | | | | | | | | | | | | | | |
|-------|-------|------|------|-----|----|----|-----|----|-----|---|---|----|----|----|----|----|----|----|-------|----|-----|----|-----|-----|
| YEAR | ERA | W | L | APP | GS | CG | SHO | SV | IP | Н | R | ER | BB | SO | 2B | 3B | HR | BF | B/AVG | WP | HBP | BK | SFA | SHA |
| 2022 | 4.50 | 0 | 0 | 3 | 0 | 0 | 0 | 1 | 6.0 | 7 | З | 3 | 0 | 8 | 0 | 1 | 1 | 25 | .280 | 0 | 0 | 0 | D | D |
| TOTAL | 4.50 | 0 | 0 | 3 | 0 | 0 | 0 | 1 | 6 | 7 | 3 | 3 | 0 | 8 | 0 | 1 | 1 | 25 | .280 | 0 | 0 | 0 | 0 | 0 |

| | | | | | | GA | ME- | BY- | GAM | E ST | ATIS | STIC | S | | | | | | | |
|------|-------------|----|-----|---|---|----|-----|-----|-----|------|------|------|----|-----|-----|-------|---|---|----|------|
| DATE | OPPONENT | GS | IP | Н | R | ER | BB | SO | 2B | 3B | HR | WP | BK | HBP | IBB | SCORE | W | L | sv | ERA |
| 3/5 | TARLETON | 0 | 1.0 | 0 | 0 | 0 | 1 | 1 | 0 | 0 | 0 | 0 | 0 | 0 | 0 | 9-1 | 0 | 0 | 0 | 0.00 |
| 3/15 | SAINT LOUIS | 0 | 0.1 | 0 | 0 | 0 | 0 | 0 | 0 | 0 | 0 | 0 | 0 | 0 | 0 | 18-4 | 0 | 0 | 0 | 0.00 |
| 3/21 | AT VANDY | 0 | 3.0 | З | 4 | 4 | 2 | 2 | 2 | 1 | 0 | 0 | 0 | 2 | 0 | 2-15 | 0 | 0 | 0 | 12.0 |

PREVIOUS SCHOOL | HICKMAN HS
SINGLE-GAME HIGHS

ΗT

LHP SR 6-5 190 R/R HOMETOWN COLUMBIA, MO.

YR

TRAE ROBERTSON

WT

IP: 4.0, vs. Dallas Baptist (3/5/21) WALKS: 5, x2, MR vs. Vanderbilt (3/25/21) STRIKEDUTS: 6, vs. Dallas Baptist (3/5/21)

| CARE | ER ST | ATIS | TICS | | | | | | | | | | | | | | | | | | | | | |
|-------|-------|------|------|-----|----|----|-----|----|------|----|----|----|----|----|----|----|----|-----|-------|----|-----|----|-----|-----|
| YEAR | ERA | W | L | APP | GS | CG | SHO | SV | IP | Н | R | ER | BB | SO | 2B | 3B | HR | BF | B/AVG | WP | HBP | BK | SFA | SHA |
| 2019 | 4.08 | 2 | 0 | 12 | З | 0 | 0 | 0 | 17.2 | 11 | 8 | 8 | 13 | 17 | З | 0 | 0 | 80 | .175 | 2 | 4 | 0 | 0 | 0 |
| 2020 | 0.00 | 1 | 0 | 2 | 0 | 0 | 0 | 0 | 2.0 | 0 | 0 | 0 | 1 | 4 | 0 | 0 | 0 | 8 | .000 | 0 | 0 | 0 | D | 0 |
| 2021 | 12.09 | 0 | З | 11 | З | 0 | 0 | 0 | 22.1 | 31 | 31 | 30 | 27 | 25 | 5 | 1 | З | 127 | .326 | 4 | 2 | 1 | 2 | 1 |
| 2022 | 8.31 | 0 | 0 | З | 0 | 0 | 0 | 0 | 4.1 | З | 4 | 4 | 3 | З | 2 | 1 | 0 | 21 | .214 | 0 | 2 | 0 | 2 | 0 |
| TOTAL | 8.16 | 3 | 3 | 28 | 6 | 0 | 0 | 0 | 46.1 | 45 | 43 | 42 | 44 | 49 | 10 | 2 | 3 | 236 | .251 | 6 | 8 | 1 | 4 | 1 |

W L

Ο 1 Ο 0.00

1 0

0 0 0 13.50

0 0

1 0 0

0 0 0 8.31

sv ERA

0 0.00

9.00 0

0.00

Games 18-20 • Arkansas • March 25-27 • Taylor Stadium

| | | | | | | | GA | ME- | BY- | GAM | E ST | ATIS | STIC | S | | | | I |
|--------|------|-------------|----|-----|---|---|----|-----|-----|-----|------|------|------|----|-----|-----|-------|---|
| | DATE | OPPONENT | GS | IP | Н | R | ER | BB | SO | 2B | 3B | HR | WP | BK | HBP | IBB | SCORE | |
| | 2/20 | AT NICHOLLS | 0 | 1.2 | 2 | 1 | 0 | 1 | З | 0 | 1 | 0 | 0 | 0 | 0 | 0 | 8-9 | |
| To all | 2/25 | AT MONROE | 0 | 2.2 | 0 | 0 | 0 | З | 7 | 0 | 0 | 0 | 0 | 0 | 1 | 0 | 4-3 | |
| | 3/4 | TARLETON | 0 | 0.2 | 0 | 2 | 1 | 1 | 1 | 0 | 0 | 0 | 0 | 0 | 1 | 0 | 6-5 | |
| | 3/9 | GONZAGA | 0 | 2.0 | 2 | 2 | 2 | 1 | 1 | D | D | 0 | 0 | 0 | 0 | 0 | 5-10 | |
| | 3/12 | VS USF | 0 | 2.2 | 2 | 0 | 0 | 1 | 5 | 0 | 0 | 0 | 0 | 0 | 0 | 0 | 4-1 | |
| | 3/19 | AT VANDY | 0 | 4.1 | 5 | 4 | 4 | 2 | 5 | 0 | 0 | 2 | 1 | 0 | 0 | 0 | 0-6 | |
| | _ | | | | | | | | | | | | | | | | | |
| ΤΟΝΥ | | | | | | | | | | | | | | | | | | |



SINGLE-GAME HIGHS

.....

IP: 4.1, at Vanderbilt (3/19/22) WALKS: 3, at Monroe (2/25/22) STRIKEOUTS: 7, at Monroe (2/25/22)

| CARE | | | | | | | | | | | | | | | | | | | | | | | | • |
|-------|------|---|---|-----|----|----|-----|----|------|----|---|----|----|----|----|----|----|----|-------|----|-----|----|-----|-----|
| YEAR | ERA | W | L | APP | GS | CG | SHO | SV | IP | Н | R | ER | BB | SO | 2B | 3B | HR | BF | B/AVG | WP | HBP | BK | SFA | SHA |
| 2022 | 4.50 | 2 | 1 | 6 | 0 | 0 | 0 | 0 | 14.0 | 11 | 9 | 7 | 9 | 22 | 0 | 1 | 2 | 65 | .204 | 1 | 2 | 0 | 0 | 0 |
| TOTAL | 4.50 | 2 | 1 | 6 | 0 | 0 | 0 | 0 | 14 | 11 | 9 | 7 | 9 | 22 | 0 | 1 | 2 | 65 | .204 | 1 | 2 | 0 | 0 | 0 |

| | | | | | | GA | ME- | BY-0 | GAM | E ST | ATIS | STICS | 5 | | | | | | | |
|--|------------|----|-----|---|---|----|-----|------|-----|------|------|-------|----|-----|-----|-------|---|---|----|------|
| | OPPONENT | GS | IP | н | R | ER | BB | SO | 2B | 3B | HR | WP | BK | HBP | IBB | SCORE | W | L | sv | ERA |
| 2/23 | AT SOUTHER | NO | 0.2 | 0 | 1 | 0 | 2 | 2 | 0 | 0 | 0 | 0 | 0 | 0 | 0 | 19-8 | 0 | 0 | 0 | 0.00 |
| BRENNER | | | | | | | | | | | | | | | | | | | | |
| 'R HT WT B/T R-SO 6-2 215 L/L JWN LIBERTY, MO. IS SCHOOL LIBERTY NORTH | | | | | | | | | | | | | | | | | | | | |
| AME HIGHS mes, MR vs. Oklahoma (3/6/21) twice, MR at Southern (2/23/22) TS: 2, twice, MR at Southern (2/23/22) | | | | | | | | | | | | | | | | | | | | |

| CARE | ER ST | ATIS | TICS | ; | | | | | | | | | | | | | | | | | | | | |
|-------|-------|------|------|-----|----|----|-----|----|-----|---|----|----|----|----|----|----|----|----|-------|----|-----|----|-----|-----|
| YEAR | ERA | W | L | APP | GS | CG | SHO | SV | IP | Н | R | ER | BB | SO | 2B | ЗB | HR | BF | B/AVG | WP | HBP | BK | SFA | SHA |
| 2021 | 27.00 | 0 | 0 | 4 | 0 | 0 | 0 | 0 | 3.0 | 5 | 9 | 9 | 5 | 2 | 1 | 0 | 1 | 20 | .357 | 1 | 1 | 0 | 0 | 0 |
| 2022 | 0.00 | 0 | 0 | 1 | 0 | 0 | 0 | 0 | 0.2 | 0 | 1 | 0 | 2 | 2 | 0 | 0 | 0 | 5 | .000 | 0 | D | 0 | 0 | D |
| TOTAL | 22.13 | 0 | 0 | 5 | 0 | 0 | 0 | 0 | 3.2 | 5 | 10 | 9 | 7 | 4 | 1 | 0 | 1 | 25 | .294 | 1 | 1 | 0 | 0 | 0 |

PITCHER PROFILES

| | | | | | | GA | ME- | BY- | GAM | E ST | ATIS | STIC | S | | | | | | | |
|------|-------------|----|-----|---|---|----|-----|-----|-----|------|------|------|----|-----|-----|-------|---|---|----|------|
| DATE | OPPONENT | GS | IP | Н | R | ER | BB | SO | 2B | 3B | HR | WP | BK | НВР | IBB | SCORE | W | L | SV | ERA |
| 2/21 | AT NICHOLLS | 0 | 3.0 | 2 | 0 | 0 | 1 | 2 | 0 | 0 | 0 | 0 | 0 | 0 | 0 | 7-4 | 1 | 0 | 0 | 0.00 |
| 2/25 | AT MONROE | 0 | 1.0 | 0 | 0 | 0 | 0 | 1 | 0 | 0 | 0 | 0 | 0 | 0 | 0 | 4-3 | 0 | 0 | 1 | 0.00 |
| 2/27 | AT MONROE | 0 | 1.0 | 2 | 1 | 1 | 0 | 1 | 1 | 0 | 0 | 0 | 0 | 0 | 0 | 4-2 | 0 | 0 | 1 | 9.00 |
| 3/4 | TARLETON | 0 | 0.2 | 1 | 0 | 0 | 0 | 0 | 1 | D | 0 | 0 | 0 | 0 | 0 | 6-5 | 0 | 0 | 1 | 0.00 |
| 3/6 | TARLETON | 0 | 1.0 | 2 | 1 | 1 | 0 | 1 | 0 | 0 | 0 | 2 | 0 | 0 | 0 | 11-6 | 0 | 0 | 0 | 9.00 |
| 3/12 | VS USF | 0 | 1.0 | 1 | 0 | 0 | 0 | 2 | 0 | 0 | 0 | 0 | 0 | 0 | 0 | 4-1 | 0 | 0 | 1 | 0.00 |
| 3/19 | AT VANDY | 0 | 1.1 | 1 | 1 | 1 | 1 | 0 | 0 | 0 | 0 | 0 | 0 | 0 | 0 | 0-6 | 0 | 0 | 0 | 6.75 |



SINGLE-GAME HIGHS

IP: 4.2, at North Carolina (2/16/20)
 WALKS: 3, at UAB (3/26/21)
 STRIKEOUTS: 4, vs. FIU (5/16/21)

| CARE | ER ST | ATIS | TICS | | | | | | | | | | | | | | | | | | | | | |
|-------|-------|------|------|-----|----|----|-----|----|------|----|----|----|----|----|----|----|----|-----|-------|----|-----|----|-----|-----|
| YEAR | ERA | W | L | APP | GS | CG | SHO | SV | IP | Н | R | ER | BB | SO | 2B | ЗB | HR | BF | B/AVG | WP | HBP | BK | SFA | SHA |
| 2020* | 7.45 | 0 | 1 | 5 | 0 | 0 | 0 | 0 | 9.2 | 10 | 8 | 8 | 4 | 5 | 2 | 0 | 2 | 44 | .294 | 1 | З | 0 | 1 | 2 |
| 2021* | 5.91 | 1 | 1 | 13 | 0 | 0 | 0 | 1 | 21.1 | 20 | 16 | 14 | 8 | 19 | 2 | 0 | 4 | 95 | .241 | 4 | З | 1 | D | 1 |
| 2022 | 3.86 | 1 | 0 | 8 | 0 | 0 | 0 | 4 | 9.1 | 13 | 5 | 4 | 2 | 7 | 2 | 0 | 0 | 44 | .325 | 2 | 1 | 0 | D | 1 |
| TOTAL | 5.28 | 2 | 1 | 21 | 0 | 0 | 0 | 5 | 30.2 | 33 | 21 | 18 | 10 | 26 | 4 | 0 | 4 | 139 | .268 | 6 | 4 | 1 | 1 | 4 |

| | | | | | | | GA | ME- | ·BY-I | GAM | E ST | ATIS | STIC | S | | | | | | | |
|--|------|----------|----|----|---|---|----|-----|-------|-----|------|------|------|----|-----|-----|-------|---|---|----|-----|
| POS YR HT WT B/T RHP FR 6-3 185 R/R HOMETOWN COLUMBIA, MO. PREVIOUS SCHOOL HICKMAN HS | DATE | OPPONENT | GS | IP | Н | R | ER | BB | SO | 28 | 38 | HR | WP | ВК | НВР | IBB | SCORE | W | L | SV | ERA |
| SINGLE-GAME HIGHS IP: WALKS: STRIKEOUTS: | | | | | | | | | | | | | | | | | | | | | |

YEAR ERA W L APP GS CG SHO SV IP H R ER BB SO 2B 3B HR BF B/AVG WP HBP BK SFA SHA

| M | DATE |
|--|------|
| BRYAN | |
| POS YR HT WT B/T RHP FR 6-0 175 R/R HOMETOWN ST. LOUIS, MO. PREVIOUS SCHOOL KIRKWOOD HS | |
| SINGLE-GAME HIGHS | |

WALKS: STRIKEOUTS:

| •····· | | | | | | | | | | | | | | | | | | | | | | | | |
|--------|-------------------|--------|------|-----|----|----|-----|----|----|---|---|----|----|----|----|----|----|----|-------|----|-----|----|-----|-----|
| CARE | CAREER STATISTICS | | | | | | | | | | | | | | | | | | | | | | | |
| UNITE | | / 1110 | 1100 | | | | | | | | | | | | | | | | | | | | | |
| YEAR | ERA | W | L | APP | GS | CG | SHO | SV | IP | Н | R | ER | BB | SO | 2B | ЗB | HR | BF | B/AVG | WP | HBP | BK | SFA | SHA |
| | | | | | | | | | | | | | | | | | | | | | | | | |

OPPONENT GS IP

н

Games 18-20 • Arkansas • March 25-27 • Taylor Stadium

R ER BB SO 2B 3B HR WP BK HBP IBB SCORE W L SV ERA

GAME-BY-GAME STATISTICS

2022 GAME NOTES

2022 RECORD: 12-5 [HOME: 4-1; ROAD: 7-4; SEC: 0-3; NEUTRAL: 1-0]

| DATE | OPPONENT | SCORE | INNS | OVERALL | SEC | PITCHER OF RECORD | ATTEND | TIME |
|--------------|---------------------|---------|------|---------|-------|-------------------|--------|------|
| FEB 18, 2022 | AT NICHOLLS | W 12-1 | 7 | 1-0-0 | 0-0-0 | MILES (W 1-0) | 344 | 2:52 |
| FEB 19. 2022 | AT NICHOLLS | W14-2 | 7 | 2-0-0 | 0-0-0 | TROESSER (W 1-0) | 301 | 2:38 |
| FEB 20, 2022 | AT NICHOLLS | L 8-9 | 9 | 2-1-0 | 0-0-0 | NEUBECK (L O-1) | 401 | 3:22 |
| FEB 21, 2022 | AT NICHOLLS | W 7-4 | 9 | 3-1-0 | 0-0-0 | CHEELEY (W 1-0) | 278 | 3:31 |
| FEB 23, 2022 | AT SOUTHERN | W 19-8 | 9 | 4-1-0 | 0-0-0 | LANDRY (W 1-0) | 376 | 3:52 |
| FEB 25, 2022 | AT LOUISIANA-MONROE | W, 4-3 | 9 | 5-1-0 | 0-0-0 | NEUBECK (W 1-1) | 1072 | 3:18 |
| FEB 27, 2022 | AT LOUISIANA-MONROE | W, 4-2 | 9 | 6-1-0 | 0-0-0 | TROESSER (W 2-0) | 1013 | 2:40 |
| MAR 4, 2022 | TARLETON STATE | W, 6-5 | 9 | 7-1-0 | 0-0-0 | MILES (W 2-0) | 1210 | 3:12 |
| MAR 5, 2022 | TARLETON STATE | W, 9-1 | 9 | 8-1-0 | 0-0-0 | TROESSER (W, 3-0) | 871 | 3:05 |
| MAR 6, 2022 | TARLETON STATE | W, 11-6 | 9 | 9-1-0 | 0-0-0 | RUSTAD (W 1-0) | 636 | 3:25 |
| MAR 7, 2022 | GONZAGA | L, 5-10 | 9 | 9-2-0 | 0-0-0 | LOHSE (L, 0-1) | 474 | 3:03 |
| MAR 12, 2022 | VS SAN FRANCISCO | W, 4-1 | 9 | 10-2-0 | 0-0-0 | NEUBECK (W, 2-1) | 5256 | 2:50 |
| MAR 13, 2022 | AT ARIZONA STATE | W, 6-4 | 9 | 11-2-0 | 0-0-0 | RUSTAD (W, 2-0) | 4942 | 2:40 |
| MAR 15, 2022 | SAINT LOUIS | W, 18-4 | 7 | 12-2-0 | 0-0-0 | KUSH (W, 1-0) | 847 | 2:55 |
| MAR 18, 2022 | AT VANDERBILT | L, 2-15 | 9 | 12-3-0 | 0-1-0 | MILES (L, 2-1) | 3802 | 2:48 |
| MAR 19, 2022 | AT VANDERBILT | L, O-6 | 9 | 12-4-0 | 0-2-0 | WALL (L, O-1) | 3802 | 2:48 |
| MAR 20, 2022 | AT VANDERBILT | L, 4-7 | 9 | 12-5-0 | 0-3-0 | LANDRY (L, 1-1) | 3802 | 3:13 |

Record: 12-5 Home: 4-1 Away: 7-4 Neutral: 1-0 SEC: 0-3

| Player | avg | gp-gs | ab | r | h | 2b | 3b | hr | rbi | tb | slg% | bb | hp | so g | gdp | ob% | sf | sh | sb-att | ро | а | e fld% |
|----------------------|-------|-------|-----|-----|-----|----|----|----|-----|-----|-------|----|----|------|-----|-------|----|----|--------|-----|-----|---------|
| 26 Montgomery, Torin | .364 | 16-16 | 55 | 15 | 20 | 7 | 0 | 0 | 14 | 27 | .491 | 9 | 3 | 11 | 1 | .451 | 4 | 0 | 3-3 | 100 | 7 | 3 .973 |
| 9 Wilmsmeyer, Ty | .361 | 17-17 | 61 | 10 | 22 | 2 | 0 | 1 | 9 | 27 | .443 | 1 | 1 | 12 | 0 | .381 | 0 | 0 | 5-5 | 37 | 2 | 0 1.000 |
| 7 Lovich, Ross | .350 | 17-17 | 60 | 14 | 21 | 3 | 0 | 2 | 12 | 30 | .500 | 5 | 3 | 8 | 1 | .426 | 0 | 0 | 6-7 | 32 | 1 | 2 .943 |
| 5 Day, Josh | .323 | 17-17 | 65 | 19 | 21 | 5 | 0 | 5 | 13 | 41 | .631 | 9 | 5 | 17 | 0 | .443 | 0 | 0 | 4-5 | 20 | 22 | 3 .933 |
| 3 Morris, Tre | .260 | 13-12 | 50 | 5 | 13 | 3 | 0 | 0 | 9 | 16 | .320 | 2 | 1 | 3 | 1 | .302 | 0 | 0 | 2-2 | 100 | 9 | 0 1.000 |
| 42 Leum, Fox | .259 | 11-7 | 27 | 4 | 7 | 1 | 0 | 0 | 3 | 8 | .296 | 6 | 1 | 8 | 0 | .412 | 0 | 0 | 1-1 | 0 | 0 | 0.000 |
| 27 Peña, Carlos | .245 | 15-12 | 49 | 9 | 12 | 3 | 1 | 2 | 12 | 23 | .469 | 5 | 0 | 16 | 0 | .309 | 1 | 0 | 2-3 | 26 | 1 | 0 1.000 |
| 11 Mann, Luke | .230 | 17-17 | 61 | 16 | 14 | 2 | 0 | 2 | 9 | 22 | .361 | 12 | 5 | 16 | 1 | .388 | 2 | 0 | 4-4 | 11 | 21 | 1 .970 |
| 19 Austin, Trevor | .200 | 15-13 | 40 | 13 | 8 | 1 | 0 | 1 | 6 | 12 | .300 | 4 | 9 | 13 | 1 | .382 | 2 | 1 | 3-3 | 14 | 15 | 2 .935 |
| | | | 1 | | | | | | | | | | | | | | | | | 1 | | |
| 28 Bennett, Garrison | 1.000 | 2-0 | 1 | 2 | 1 | 0 | 0 | 0 | 1 | 1 | 1.000 | 1 | 0 | 0 | 0 | 1.000 | 0 | 0 | 0-0 | 5 | 0 | 0 1.000 |
| 18 McGahan, Shea | .667 | 3-0 | 3 | 1 | 2 | 0 | 0 | 1 | 4 | 5 | 1.667 | 0 | 0 | 1 | 0 | .667 | 0 | 0 | 0-0 | 2 | 0 | 0 1.000 |
| 1 Stevens, Juju | .500 | 6-3 | 12 | 2 | 6 | 0 | 0 | 0 | 4 | 6 | .500 | 1 | 0 | 2 | 0 | .538 | 0 | 0 | 1-1 | 4 | 0 | 0 1.000 |
| 2 Coletta, Mike | .375 | 9-5 | 16 | 1 | 6 | 1 | 0 | 0 | 5 | 7 | .438 | 3 | 0 | 4 | 0 | .474 | 0 | 0 | 0-0 | 51 | 4 | 1 .982 |
| 6 Swims, Dexter | .333 | 3-0 | 3 | 2 | 1 | 0 | 0 | 0 | 3 | 1 | .333 | 1 | 0 | 0 | 0 | .400 | 1 | 0 | 0-0 | 2 | 0 | 0 1.000 |
| 4 De Sedas, Nander | .318 | 11-6 | 22 | 8 | 7 | 1 | 1 | 1 | 8 | 13 | .591 | 6 | 0 | 4 | 0 | .419 | 3 | 0 | 1-1 | 6 | 15 | 3 .875 |
| 13 Rice, Garrett | .273 | 7-5 | 11 | 1 | 3 | 1 | 0 | 0 | 3 | 4 | .364 | 3 | 1 | 1 | 0 | .467 | 0 | 0 | 0-0 | 2 | 1 | 0 1.000 |
| 52 Careswell, Cam | .263 | 8-3 | 19 | 2 | 5 | 3 | 0 | 0 | 3 | 8 | .421 | 2 | 0 | 9 | 0 | .333 | 0 | 0 | 0-0 | 0 | 0 | 0.000 |
| 24 Mangual, Hector | .250 | 7-2 | 12 | 3 | 3 | 1 | 0 | 0 | 2 | 4 | .333 | 3 | 0 | 2 | 0 | .400 | 0 | 0 | 0-0 | 1 | 0 | 0 1.000 |
| 12 Colon, Justin | .167 | 6-0 | 6 | 2 | 1 | 1 | 0 | 0 | 0 | 2 | .333 | 1 | 0 | 1 | 0 | .286 | 0 | 0 | 1-1 | 4 | 2 | 0 1.000 |
| 10 Beaman, Jackson | .167 | 5-1 | 6 | 1 | 1 | 0 | 0 | 1 | 3 | 4 | .667 | 1 | 0 | 2 | 0 | .286 | 0 | 0 | 0-0 | 1 | 0 | 0 1.000 |
| 14 Frost, Isaiah | .000 | 8-0 | 6 | 3 | 0 | 0 | 0 | 0 | 0 | 0 | .000 | 2 | 0 | 3 | 0 | .250 | 0 | 0 | 0-0 | 3 | 0 | 0 1.000 |
| Totals | .297 | 17 | 585 | 133 | 174 | 35 | 2 | 16 | 123 | 261 | .446 | 77 | 29 | 133 | 5 | .398 | 13 | 1 | 33-36 | 429 | 119 | 20 .965 |
| Opponents | .241 | 17 | 547 | 88 | 132 | 22 | 7 | 19 | 80 | 225 | .411 | 72 | 12 | 153 | 9 | .340 | 5 | 5 | 13-19 | 429 | 156 | 18 .970 |

LOB - Team (143), Opp (124). DPs turned - Team (11), Opp (5). IBB - Team (0), Opp (1).

| (All games Sorted by Earned run avg) | | | | | | | | | | | | | | | | | | | | |
|--------------------------------------|------|------|--------|----|-----|----|-------|-----|-----|-----|----|-----|----|----|----------|------|----|------|-----|----|
| Player | era | w-l | app gs | cg | sho | sv | ip | h | r | er | bb | so | 2b | Зb | hr b/avg | wp | hp | bk s | fas | ha |
| 25 Troesser, Austin | 2.21 | 3-0 | 55 | 0 | 0/0 | 0 | 20.1 | 13 | 5 | 5 | 7 | 17 | 1 | 0 | 2.178 | 2 | 2 | 1 | 0 | 1 |
| 35 Landry, Nathan | 4.19 | 1-1 | 6 2 | 0 | 0/0 | 1 | 19.1 | 17 | 12 | 9 | 3 | 25 | 3 | 1 | 6 .227 | 1 | 1 | 0 | 0 | 1 |
| 8 Miles, Spencer | 5.19 | 2-1 | 4 4 | 0 | 0/0 | 0 | 17.1 | 20 | 11 | 10 | 7 | 19 | 5 | 1 | 1 .286 | 0 | 0 | 0 | 1 | 0 |
| 44 Brown, Kyle | 0.00 | 0-0 | 2 0 | 0 | 0/0 | 0 | 5.0 | 3 | 0 | 0 | 1 | 1 | 2 | 0 | 0.200 | 0 | 0 | 0 | 0 | 0 |
| 37 Phelps, Holden | 0.00 | 0-0 | 2 0 | 0 | 0/0 | 0 | 2.0 | 1 | 1 | 0 | 2 | 5 | 0 | 0 | 0.100 | 0 | 1 | 0 | 0 | 0 |
| 51 Maloney, Brenner | 0.00 | 0-0 | 1 (| 0 | 0/0 | 0 | 0.2 | 0 | 1 | 0 | 2 | 2 | 0 | 0 | 0.000 | 0 | 0 | 0 | 0 | 0 |
| 55 Cheeley, Austin | 3.86 | 1-0 | 8 0 | 0 | 0/0 | 4 | 9.1 | 13 | 5 | 4 | 2 | 7 | 2 | 0 | 0.325 | 2 | 1 | 0 | 0 | 1 |
| 49 Neubeck, Tony | 4.50 | 2-1 | 6 0 | 0 | 0/0 | 0 | 14.0 | 11 | 9 | 7 | 9 | 22 | 0 | 1 | 2 .204 | 1 | 2 | 0 | 0 | 0 |
| 47 Potthoff, Kyle | 4.50 | 0-0 | 3 (| 0 | 0/0 | 1 | 6.0 | 7 | 3 | 3 | 0 | 8 | 0 | 1 | 1 .280 | 0 | 0 | 0 | 0 | 0 |
| 45 Wall, Christian | 4.76 | 0-1 | 4 (| 0 | 0/0 | 0 | 5.2 | 6 | 3 | 3 | 9 | 4 | 2 | 0 | 0.286 | 0 | 0 | 0 | 0 | 1 |
| 43 Marozas, Austin | 5.40 | 0-0 | 3 3 | 0 | 0/0 | 0 | 8.1 | 9 | 5 | 5 | 4 | 8 | 0 | 1 | 2.281 | 0 | 0 | 0 | 0 | 0 |
| 30 Rustad, Carter | 7.16 | 2-0 | 51 | 0 | 0/0 | 0 | 16.1 | 18 | 14 | 13 | 6 | 15 | 4 | 1 | 3.281 | 3 | 1 | 0 | 0 | 1 |
| 23 Lohse, Ian | 7.36 | 0-1 | 4 (| 0 | 0/0 | 1 | 3.2 | 1 | 3 | 3 | 5 | 5 | 0 | 0 | 0.083 | 0 | 0 | 0 | 0 | 0 |
| 20 Kush, Jacob | 7.50 | 1-0 | 3 1 | 0 | 0/0 | 0 | 6.0 | 5 | 5 | 5 | 5 | 6 | 0 | 0 | 2.238 | 1 | 1 | 0 | 0 | 0 |
| 48 Robertson, Trae | 8.31 | 0-0 | 3 (| 0 | 0/0 | 0 | 4.1 | 3 | 4 | 4 | 3 | 3 | 2 | 1 | 0.214 | 0 | 2 | 0 | 2 | 0 |
| 32 Garrett, Drew | 9.64 | 0-0 | 4 1 | 0 | 0/0 | 0 | 4.2 | 5 | 7 | 5 | 7 | 6 | 1 | 0 | 0.278 | 6 | 1 | 0 | 2 | 0 |
| Totals | 4.78 | 12-5 | 17 17 | 0 | 0/0 | 7 | 143.0 | 132 | 88 | 76 | 72 | 153 | 22 | 7 | 19 .24 | . 16 | 12 | 1 | 5 | 5 |
| Opponents | 7.11 | 5-12 | 17 17 | 0 | 1/1 | 1 | 143.0 | 174 | 133 | 113 | 77 | 133 | 35 | 2 | 16 .29 | 27 | 29 | 2 | 13 | 1 |

(All games Sorted by Farned run avg.)

PB - Team (9), Morris 7, Bennett 1, Coletta 1, Opp (1). Pickoffs - Team (2), Potthoff 1, Morris 1. SBA/ATT - Morris (6-11), Coletta (7-8), Marozas (4-5), Miles (1-2), Cheeley (2-2), Troesser (0-2), Wall (1-1), Brown (0-1), Neubeck (1-1), Landry (1-1), Kush (1-1), Rustad (0-1), Maloney (1-1), Phelps (1-1).



BATTING (ALL GAMES)

| | , | | | | | | | | | | | | | | | | | | | | |
|---------|------------------|-----|-----|-----|-----|----|----|----|----|-----|----|----|-----|-----|----|-----|-----|-----|-----|----|------|
| DATE | OPPONENT | AB | R | Н | RBI | 2B | 3B | HR | BB | IBB | SB | CS | HBP | SAC | SF | GDP | Κ | PO | А | Е | AVG |
| 2/18/22 | @ Nicholls | 36 | 12 | 14 | 12 | 4 | 0 | 3 | 8 | 0 | 1 | 0 | 1 | D | 0 | 0 | 2 | 21 | 8 | 1 | .389 |
| 2/19/22 | @ Nicholls | 36 | 14 | 12 | 10 | 1 | 0 | 2 | З | D | 6 | D | 0 | D | 0 | 0 | 7 | 21 | 5 | 1 | .361 |
| 2/20/22 | @ Nicholls | 34 | 8 | 9 | 8 | 1 | 0 | 0 | 5 | D | 1 | D | З | 1 | 1 | 1 | 6 | 24 | 11 | 1 | .330 |
| 2/21/22 | @ Nicholls | 34 | 7 | 8 | 6 | 1 | 1 | 0 | 6 | D | З | D | З | D | 1 | 1 | З | 27 | 13 | 1 | .307 |
| 2/23/22 | @ Southern | 42 | 19 | 16 | 19 | 7 | 0 | З | 10 | 0 | 2 | D | 2 | D | 2 | 0 | 11 | 27 | З | 2 | .381 |
| 2/25/22 | @ Monroe | 37 | 4 | 10 | 2 | 1 | 0 | 0 | 5 | D | З | D | 1 | 0 | D | O | 12 | 27 | З | O | .315 |
| 2/27/22 | @ Monroe | 34 | 4 | 8 | З | 1 | 0 | 2 | З | D | З | D | 4 | D | 1 | O | 4 | 27 | 2 | 0 | .304 |
| 3/4/22 | TARLETON STATE | 22 | 6 | 9 | 6 | 4 | 0 | 0 | З | 0 | 2 | D | З | D | 0 | 0 | 10 | 27 | 9 | З | .301 |
| 3/5/22 | TARLETON STATE | 33 | 9 | 12 | 9 | 4 | 0 | 1 | З | 0 | 1 | 1 | З | D | 1 | 1 | 6 | 27 | 7 | 2 | .307 |
| 3/6/22 | TARLETON STATE | 30 | 11 | 10 | 10 | 2 | 0 | 0 | 10 | D | 1 | D | 2 | D | З | O | 7 | 27 | 6 | 1 | .309 |
| 3/9/22 | GONZAGA | 40 | 5 | 14 | 5 | 1 | 0 | 0 | 2 | 0 | 2 | D | 0 | D | 0 | 1 | 7 | 27 | 11 | З | .316 |
| 3/12/22 | VS SAN FRANCISCO | 35 | 4 | 10 | 4 | 2 | 0 | 0 | 1 | 0 | 1 | 1 | 1 | 0 | 0 | 0 | 10 | 27 | 4 | 1 | .314 |
| 3/13/22 | @ ARIZONA STATE | 34 | 6 | 9 | 5 | 4 | 0 | 2 | 5 | 0 | 0 | D | 0 | D | 1 | 1 | 5 | 27 | 12 | 0 | .310 |
| 3/15/22 | SAINT LOUIS | 33 | 18 | 17 | 18 | 1 | 1 | 1 | 6 | 0 | 4 | 1 | З | D | 2 | 0 | З | 21 | 5 | 2 | .324 |
| 3/18/22 | @ VANDERBILT | 30 | 2 | З | 2 | 0 | 0 | 2 | 2 | D | 0 | D | 0 | 0 | D | O | 13 | 24 | 5 | O | .311 |
| 3/19/22 | @ VANDERBILT | 29 | 0 | З | 0 | 0 | 0 | 0 | 1 | 0 | 0 | D | 2 | D | 0 | 0 | 14 | 24 | 8 | 0 | .300 |
| 3/20/22 | @ VANDERBILT | 35 | 4 | 9 | 4 | 1 | 0 | 0 | 4 | 0 | З | D | 1 | 0 | 1 | 0 | 13 | 24 | 7 | 2 | .297 |
| | TOTALS | 585 | 133 | 174 | 123 | 35 | 2 | 16 | 77 | 0 | 33 | 3 | 29 | 1 | 13 | 5 | 133 | 429 | 119 | 20 | .297 |
| | | | | | | | | | | | | | | | | | | | | | |

| 0000 | | NOTEC |
|------|--------|-------|
| 2022 | : БАМЕ | NOTES |

•--

| PITCHING | (ALL GAMES) | | | | | | | | | | | | | | | | | | | |
|----------|-------------|-------|-----|----|----|----|-----|----|----|----|----|----|-----|----|-----|--------|----|---|----|------|
| DATE | OPPONENT | IP | н | R | ER | BB | SO | 2B | 3B | HR | WP | BK | HBP | DP | IBB | SCORE | W | L | sv | ERA |
| 2/18/22 | @ Nicholls | 7.0 | 6 | 1 | 1 | 1 | З | 1 | 0 | 0 | D | 0 | 0 | 1 | 0 | 12-1 | 1 | 0 | 1 | 1.29 |
| 2/19/22 | @ Nicholls | 7.0 | 5 | 2 | 2 | 1 | 7 | 2 | 0 | 1 | 1 | D | 1 | D | 0 | 14-2 | 2 | D | 2 | 1.93 |
| 2/20/22 | @ Nicholls | 8.0 | 11 | 9 | 8 | 5 | 7 | 1 | 1 | 1 | D | D | 1 | 1 | 0 | 8-9 | 2 | 1 | 2 | 4.50 |
| 2/21/22 | @ Nicholls | 9.0 | 7 | 4 | 4 | 6 | 6 | 1 | 0 | 1 | 1 | D | 1 | 2 | 0 | 7-4 | З | 1 | 2 | 4.35 |
| 2/23/22 | @ Southern | 9.0 | 8 | 8 | 6 | 5 | 20 | 1 | 2 | 1 | D | 0 | 1 | D | 0 | 19-8 | 4 | 1 | 2 | 4.72 |
| 2/25/22 | @ Monroe | 9.0 | 6 | З | 2 | 4 | 19 | D | 1 | 0 | D | 0 | 1 | D | 0 | 4-3 | 5 | 1 | З | 4.22 |
| 2/27/22 | @ Monroe | 9.0 | 6 | 2 | 2 | 1 | 9 | 1 | 0 | 0 | D | 0 | 1 | D | 0 | 4-2 | 6 | 1 | 4 | 3.88 |
| 3/4/22 | TARLETON | 9.0 | 8 | 5 | 4 | 2 | 10 | 4 | 0 | З | D | 0 | 1 | D | 0 | 6-5 | 7 | 1 | 5 | 3.90 |
| 3/5/22 | TARLETON | 9.0 | 5 | 1 | 1 | 5 | 4 | 1 | 0 | 1 | 2 | 0 | 0 | 2 | 0 | 9-1 | 8 | 1 | 5 | 3.55 |
| 3/6/22 | TARLETON | 9.0 | 10 | 6 | 6 | 5 | 11 | 2 | 1 | 1 | З | 0 | 0 | D | 0 | 11-6 | 9 | 1 | 5 | 3.81 |
| 3/9/22 | GONZAGA | 9.0 | 12 | 10 | 6 | З | 5 | D | 0 | 0 | D | D | 1 | 1 | 0 | 5-10 | 9 | 2 | 5 | 4.02 |
| 3/12/22 | VS USF | 9.0 | 6 | 1 | 1 | 6 | 12 | D | 0 | 0 | D | 1 | 0 | 0 | 0 | 4-1 | 10 | 2 | 6 | 3.76 |
| 3/13/22 | @ ASU | 9.0 | 7 | 4 | 4 | 4 | 5 | 2 | 1 | 1 | 1 | 0 | 0 | 1 | 0 | 6-4 | 11 | 2 | 7 | 3.78 |
| 3/15/22 | SAINT LOUIS | 7.0 | 4 | 4 | З | 5 | 10 | D | 0 | 2 | 2 | 0 | 2 | 1 | 0 | 18-4 | 12 | 2 | 7 | 3.78 |
| 3/18/22 | @ VANDERBIL | T 8.0 | 13 | 15 | 14 | 9 | 6 | 4 | 1 | 1 | З | 0 | 2 | 1 | 0 | 2-15 | 12 | З | 7 | 4.54 |
| 3/19/22 | @ VANDERBIL | T 8.0 | 8 | 6 | 6 | 8 | 8 | D | 0 | 2 | 1 | 0 | 0 | 0 | 1 | 0-6 | 12 | 4 | 7 | 4.67 |
| 3/20/22 | @ VANDERBIL | T 8.0 | 10 | 7 | 6 | 2 | 11 | 2 | 0 | 4 | 2 | 0 | 0 | 1 | 0 | 4-7 | 12 | 5 | 7 | 4.78 |
| | Totals | 143.0 | 132 | 88 | 76 | 72 | 153 | 22 | 7 | 19 | 16 | 1 | 12 | 11 | 1 | 133-88 | 12 | 5 | 7 | 4.78 |

2022 GAME NOTES

| Games 18-20 · | • Arkansas • | March 25-27 • | Taylor Stadium |
|---------------|--------------|---------------|----------------|
|---------------|--------------|---------------|----------------|

| | | | | | | | | 0011100 10 | LO AINGIIGGO | | rayior otaalar |
|---------------------|-----|-----|-----|-----|-----|-----|-----|------------|--------------|-----|----------------|
| INNING-BY-INNING | 1 | 2 | 3 | 4 | 5 | 6 | 7 | 8 | 9 | EX | TOTAL |
| Mizzou | 18 | 18 | 17 | 14 | 14 | 17 | 21 | 5 | 9 | - | 133 |
| Opponents | 14 | 11 | 9 | 7 | 9 | 6 | 14 | 12 | 6 | - | 88 |
| WHEN MIZZOU SCORES | O | 1 | 2 | 3 | 4 | 5 | 6 | 7 | 8 | 9 | 10+ |
| W-L | 0-1 | 0-0 | 0-1 | 0-0 | 3-1 | 0-1 | 2-0 | 1-0 | 0-1 | 1-0 | 5-0 |
| WHEN OPP SCORES | O | 1 | 2 | 3 | 4 | 5 | 6 | 7 | 8 | 9 | 10+ |
| W-L | 0-0 | 3-0 | 2-0 | 1-0 | 3-0 | 1-0 | 1-1 | 0-1 | 1-0 | 0-1 | 0-2 |
| WHEN LEADING AFTER | 1 | 2 | 3 | 4 | 5 | 6 | 7 | 8 | | | |
| W-L | 5-1 | 6-2 | 8-1 | 9-2 | 8-2 | 9-2 | 8-1 | 9-0 | | | |
| WHEN TRAILING AFTER | 1 | 2 | 3 | 4 | 5 | 6 | 7 | 8 | | | |
| W-L | 2-2 | 2-2 | 1-4 | 2-3 | 3-3 | 3-3 | 0-4 | 0-5 | | | |
| WHEN TIED AFTER | 1 | 2 | 3 | 4 | 5 | 6 | 7 | 8 | | | |
| W-L | 5-2 | 4-1 | 3-0 | 1-0 | 1-0 | 0-0 | 1-0 | 0-0 | | | |

2022 TEAM GAME HIGHS

| BATTING | | | BATTING |
|------------------|-----|-------------------------|----------------------|
| At bats: | 42 | at Southern (2/23/22) | At bats: |
| Runs scored: | 19 | at Southern (2/23/22) | Runs score |
| Hits: | 17 | Saint Louis (3/15/22) | Hits: |
| RBIs: | 19 | at Southern (2/23/22) | |
| Doubles: | 7 | at Southern (2/23/22) | RBIs: |
| Triples: | 1 | at Nicholls (2/21/22) | |
| | 1 | Saint Louis (3/15/22) | Doubles: |
| Home runs: | З | at Nicholls (2/18/22) | Triples: |
| | З | at Southern (2/23/22) | |
| Total bases: | 32 | at Southern (2/23/22) | Home runs |
| Walks: | 10 | at Southern (2/23/22) | Total bases |
| | 10 | Tarleton State (3/6/22) | Walks: |
| Strikeouts: | 14 | at Vanderbilt (3/19/22) | Strikeouts: |
| Sac hits: | 1 | at Nicholls (2/20/22) | Sac hits: |
| Sac flies: | 3 | Tarleton State (3/6/22) | Sac flies: |
| Stolen bases: | 6 | at Nicholls (2/19/22) | Stolen bas |
| Hit by pitch: | 4 | at Monroe (2/27/22) | Hit by pitch |
| Caught stealing: | 1 | three games | |
| Runners LOB: | 12 | at Nicholls (2/18/22) | Caught ste |
| | 12 | at Monroe (2/25/22) | Runners Ll |
| Hit into DP: | 1 | (five times) | |
| FIELDING | | | FIELDING Putouts: |
| Putouts: | 27 | (ten games) | Assists: |
| Assists: | 13 | at Nicholls (2/21/22) | Errors: |
| Errors: | 3 | Tarleton State (3/4/22) | Passed Ba |
| 211010. | 3 | Gonzaga (3/9/22) | i doood Da |
| Passed balls: | 3 | at Vanderbilt (3/18/22) | PITCHING |
| DPs turned: | 2 | at Nicholls (2/21/22) | Innings pit |
| | 2 | Tarleton State (3/4/22) | Runs allow |
| | | | Earned rur |
| PITCHING | | | Walks allow |
| Innings pitched: | 9.0 | (ten games) | |
| Runs allowed: | 15 | at Vanderbilt (3/18/22) | Strikeouts: |
| Earned runs: | 14 | at Vanderbilt (3/18/22) | Hits allowe |
| Walks allowed: | 9 | at Vanderbilt (3/18/22) | Doubles al |
| Strikeouts: | 20 | at Southern (2/23/22) | |
| Hits allowed: | 13 | at Vanderbilt (3/18/22) | Triples allo |
| Doubles allowed: | 4 | Tarleton State (3/4/22) | Homers all |
| | 4 | at Vanderbilt (3/18/22) | Wild pitche |
| Triples allowed: | 2 | at Southern (2/23/22) | Hit batters |
| Homers allowed: | 4 | at Vanderbilt (3/20/22) | |
| Wild pitches: | З | Tarleton State (3/6/22) | |
| | З | at Vanderbilt (3/18/22) | |
| Hit batters: | 2 | Saint Louis (3/15/22) | |
| | 2 | at Vanderbilt (3/18/22) | |
| | | | 1 |

2022 INDIVIDUAL GAME HIGHS

| ING | | |
|---------------|-----|---|
| its: | 5 | (21 times) |
| scored: | 4 | MANN, Luke at Southern (2/23/22) |
| | 4 | MONTGOMERY, Torin at Nicholls (2/20/22) |
| | 4 | LOVICH, Ross vs San Francisco (3/12/22) |
| | 4 | MCGAHAN, Shea at Southern (2/23/22) |
| | 4 | DE SEDAS, Nander vs Saint Louis (3/15/22) |
| iles: | 2 | (three times) |
| es: | 1 | PEÑA, Carlos at Nicholls (2/21/22) |
| | 1 | DE SEDAS, Nander vs Saint Louis (3/15/22) |
| e runs: | 1 | (14 times) |
| bases: | 10 | DAY, Josh at Southern (2/23/22) |
| s: | З | (three times) |
| eouts: | 5 | PEÑA, Carlos at Monroe (2/25/22) |
| nits: | 1 | AUSTIN, Trevor at Nicholls (2/20/22) |
| lies: | 2 | MONTGOMERY, Torin vs Tarleton (3/6/22) |
| n bases: | З | LOVICH, Ross at Nicholls (2/19/22) |
| y pitch: | З | AUSTIN, Trevor at Nicholls (2/20/22) |
| | З | AUSTIN, Trevor at Monroe (2/27/22) |
| ht stealing: | 1 | (three times) |
| iers LOB: | 4 | (six times) |
| | | |
| DING | | |
| uts: | 19 | MORRIS, Tre at Monroe (2/25/22) |
| sts: | 5 | AUSTIN, Trevor at Nicholls (2/20/22) |
| S: | 2 | MONTGOMERY, Torin vs Tarleton (3/4/22) |
| ed Balls: | З | MORRIS, Tre at Vanderbilt (3/18/22) |
| | | |
| HING | | |
| gs pitched: | 5.1 | MILES, Spencer at Monroe (2/25/22) |
| allowed: | 7 | MILES, Spencer at Vanderbilt (3/18/22) |
| ed runs: | 7 | MILES, Spencer at Vanderbilt (3/18/22) |
| s allowed: | 4 | KUSH, Jacob at Nicholls (2/21/22) |
| | 4 | MILES, Spencer at Vanderbilt (3/18/22) |
| eouts: | 11 | MILES, Spencer at Monroe (2/25/22) |
| allowed: | 7 | MILES, Spencer at Vanderbilt (3/18/22) |
| lles allowed: | 2 | MILES, Spencer vs Tarleton (3/4/22) |
| | 2 | RUSTAD, Carter at Arizona State (3/13/22) |
| es allowed: | 1 | (six times) |
| ers allowed: | З | LANDRY, Nathan vs Tarleton (3/4/22) |
| pitches: | З | DREW, Garrett at Vanderbilt (3/18/22) |
| atters: | 2 | ROBERTSON, Trae at Vanderbilt (3/18/22) |
| | | |
| | | |
| | | |

SUPERSTITION IS THE WAY

| THREADS | |
|----------|-----|
| in White | 2-1 |
| In Black | 5-0 |
| In Gold | 1-1 |
| in Gray | |

HATS

| Gold bill | |
|------------|------|
| Black bill | 12-2 |

WEATHER

| Sunny | |
|------------|--|
| Night | |
| Cloudy | |
| Rain delay | |
| > 80 | |
| 70-79 | |
| 60-69 | |
| 50-59 | |
| < 50 | |
| | |



JUJU STEVENS OF • R/R • Woodbridge, Conn



TY WILMSMEYER

OF • R/R • Springfield, Mo.

TREVOR AUSTIN

INF • R/R • Jefferson City, Mo.

<u>n</u>e

Ð

0

5

2

JACOB KUSH

RHP • R/R • Guelph, Ontario

DREW GARRETT

RHP • R/R • Columbia, Mo.

KYLE BROWN

RHP · R/R · Columbia, Mo.



2

MIKE COLETTA

C • R/R • Flushing, N.Y.

JACKSON BEAMAN UT • R/R • Lincoln, Mo.

20

B2

44

0



LUKE MANN

INF • R/R • St. Louis, Mo.

IAN LOHSE

LHP • L/L • St. Louis, Mo.

5

TRE MORRIS

C • R/R • Columbia, Mo.

F

4



NANDER DE SEDAS

INF • B/R • Panama City, Panama

4

JUSTIN COLON INF • R/R • Carolina, Puerto Rico

INF • R/R • Rio Grande, Puerto Rico

GARRETT RICE INF • R/R • Willard, Mo.

4

JOSH DAY

INF · R/R · Natchez, Miss



F

6





G

DEXTER SWIMS

INF • R/R • St. Louis. Mo

TORIN MONTGOMERY INF • R/R • Kirkland, Wash.





GARRISON BENNETT C • R/R • Green Oaks, III.









CARTER RUSTAD

RHP • R/R • Kansas City, Mo.

4

AUSTIN MAROZAS RHP • R/R • Plainfield, III.



45 |

6 AUSTIN CHEELEY RAY SCHROEDER RHP • R/R • St. Louis, Mo. RHP • R/R • Columbia, Mo.



SAM BRYAN RHP • R/R • St. Louis, Mo.

CHRISTIAN WALL

LHP • L/L • Wentzville, Mo.

EG PARKER WRIGHT RHP • R/R • Columbia, Mo.



RHP • R/R • Chesterfield, Mo.

TRAE ROBERTSON LHP • L/L • Columbia, Mo.



HEAD COACH · 6TH SEASON



HITTING COACH

MITCH PLASSMEYER

PITCHING COACH





STEVE BIESER

B7

1 SHANE WILHELM



TONY NEUBECK







2022 MISSOURI BASEBALL



RE

1



KYLE POTTHOFF

RHP • R/R • Crystal Lake, III

HOLDEN PHELPS





JASON HAGERTY



48 5 6



LHP • L/L • Hugo, Minn.

BRENNER MALONEY LHP • L/L • Liberty, Mo.

CAM CARESWELL

62 INF • L/L • Lee's Summit, Mo.



39 2 ZACH HISE RHP • R/R • Columbia, III. RHP • R/R • Joliet, III.



6

ΠĄ

BEN PEDERSEN

RHP • R/R • Duluth, Minn.

25

SHEA MCGAHAN

C • R/R • St. Louis, Mo.

6

18

77

6

57

ROSS LOVICH

OF • L/L • Overland Park, Kan.

r

SPENCER MILES

RHP • R/R • Columbia, Mo.





24 4 HECTOR MANGUAL AUSTIN TROESSER

6

RHP • R/R • Loose Creek, Mo.

RF