

#### **UNIVERSITY OF CENTRAL ARKANSAS • 2023 BASEBALI**

SID Contact: Steve East • Phone: (501) 450-5743 • Cell: (501) 339-8215 E-mail: seast@uca.edu • www.ucasports.com





# **UCA BEARS (16-19, 7-8 ASUN)**

@ #5 Arkansas Razorbacks (29-7, 11-4 SEC)

Tuesday, April 18 • 6:00 p.m. Baum-Walker Stadium • Fayetteville, Ark.

#### BEAR TRACKS •

#### SERIES HISTORY

UCA and Arkansas will be meeting for the third consecutive year and for the 13th time overall. Arkansas swept the two meetings last season and leads the overall series 6-4-2. The game in 2021 was the first between the schools since 1948, with all previous games played between 1921 and 1948.

Arkansas dominated the first game in Fayetteville last year, winning 21-9 after trailing 3-0 in the top of the first. UCA, which had 13 hits, got RBI doubles by Hunter Hicks and A.J. Mendolia in the first inning to chase the UA starter. But the Razorbacks came back quickly and scored 11 runs over the first three innings, pounding out 19 hits for the game, including seven home runs. UCA used six pitchers and Arkansas used nine

The rematch at Dickey-Stephens Park in North Little Rock was much more competitive as the Hogs beat the Bears 2-1 in 10 innings. UCA starter Oliver Laufman went 7.0 innings, allowing six hits and just one run. The Bears fell behind 1-0 in the fifth but tied it in the sixth on Hunter Hicks' RBI ground out. UCA then got a runner to third base in the 10th but could not score. Arkansas then scored the game-winner on a wild pitch.

UCA had three hits and UA had seven. The Bears used just two pitchers (Laufman, Andrew Shoultz) while the Hogs used five.

#### • LAST MID-WEEK GAME

The Bears blasted the in-state UAPB Golden Lions 15-3 in a run-rule game on Tuesday at Bear Stadium. UCA put up 17 hits, including a grand slam by junior designated hitter Mason King, who finished with 5 RBI.

UCA's quartet of four pitchers (Cade Fenton, Brady Walker, Tate Busey, Taylo Derouin) held UAPB to just seven hits and struck out 8 batters.

King finished 2 for 4, while junior shortstop Reid Bowman was 3 for 3 and Tanner Leonard, Kolby Johnson and Drew Sturgeon had two hits each. Eight different Bears scored a run and eight had an RBI.

Starter Fenton got the win on a bullpen day, going 3.1 innings and striking out 4 and allowing 1 unearned run. Derouin, a junior transfer, saw his first action, pitching the seventh and striking out a pair of Golden Lions.

#### NORTH FLORIDA WEEKEND

The Bears won the opener of their ASUN series at North Florida last weekend 5-0 but then dropped the next two to lose the series 2-1. The Ospreys won the final two games 9-5 and 5-0 as a doubleheader on Saturday. UCA hit .242 for the weekend while UNF hit .258. UCA's team ERA was 2.88 and UNF's was .300.

UCA got a complete-game shutout from junior righty Jesse Barker (ASUN Pitcher of the Week) on Friday. He allowed 5 hits and struck out 5 with no walks to improve to 5-2 and drop his ERA to 2.56. UCA had three home runs on the weekend, two from senior RF Kolby Johnson.

The Bears' two other starters, Payton Windham and Charlie Christensen, took the losses on Saturday.

#### LIBERTY WEEKEND

The Bears salvaged the series finale last weekend in Lynchburg, scoring nine unanswered runs on Saturday to down the Liberty Flames 9-3. Liberty won the first two games 4-2 and 11-6.

UCA hit just .190 for the weeked (Liberty hit .324) and had a 6.12 ERA (Liberty at 2.33). UCA's leading hitter was freshman OF Kade Seldomridge (.333), the only Bear over .300. Freshman Charlie Christensen recorded UCA's only victory on the mound, going 5.0 innings on Saturday and lalowing 4 hits and 2 earned runs. Senior Dillan Janak earned the save. Junior CF Drew Sturgeon had 3 RBI in the win, while SS Reid Bowman and 2B Tanner Leonard had two hits each.

#### • QUEENS WEEKEND

The Bears won their second ASUN series of the season last weekend, beating Queens 2-1 in Conway. UCA won the first two games 15-2 (7 innings) and 7-5, then dropped the series finale 11-4 on Sunday.

For the weekend, the Bears hit .370 while the Royals hit .298. UCA's team ERA was 5.04 while Queens' was 5.09. The Bears had 13 extra-base hits, including three home runs, one triple and nine doubles.UCA was also 4 of 5 on stolen base attempts. UCA's pitching staff struck out 23 and walked 10 while Queens' pitchers had 12 strikeouts and eight walks.

Junior center fielder Drew Sturgeon hit .636 on the weekend, with a home run, triple and double along with 6 runs batted in. Sophomore 2B Tanner Leonard hit .625, sophomore SS Reid Bowman hit .556 and graduate DH Evan Hafley hit .538.

UCA's Friday win on the mound came from starter junior Jesse Barker, who went 7.0 innings and struck out 9, walked 1 and allowed 3 earned runs to improve to 4-1 on the season. Trent Gregson picked up the other win in relief on Saturday, striking out 3 in 4.0 innings and allowing just 1 hit and no runs. In all, UCA used nine pitchers on the weekend.

The Bears pounded out 16 hits on Friday, including a home run and two doubles from DH Evan Hafley, who went 5 for 5 with 5 RBI and 2 runs scored. Tanner Leonard and Drew Sturgeon added 3 RBI each as all nine

#### **2023 BEARS BASEBALL SCHEDULE**

	OPPONENT UARY ————————————————————————————————————	TIME
17	vs. Southeast Missouri	L, 3-11
18	vs. Southeast Missouri	W, 3-0
19	vs. Southeast Missouri	W, 13-4
21	@ #10 Vanderbilt	W, 5-4
24	@ Missouri State	L, 10-11 (14)
25	@ Missouri State	L, 10-11 (14)
26	@ Missouri State	L, 1-2
28	vs. Memphis	L, 6-8
MARC	· ·	
3	vs. Illinois State	W, 4-3
4	vs. Illinois State	L, 6-8 (10)
5	vs. Illinois State	W, 22-10
7	@ Little Rock	L, 2-3
8	vs. Missouri State	Ppd.
10	vs. UT Martin	W, 10-6
11	vs. UT Martin	W, 11-1
12	vs. UT Martin	L, 3-5
14	@ Arkansas State	W, 7-4
17	vs. North Alabama*	W, 9-1
18	vs. North Alabama*	W, 7-6
19	vs. North Alabama*	W, 17-8
21	@ LSU	L, 4-10
24	@ Jacksonville*	L, 2-4
25	@ Jacksonville*	L, 2-17 (7)
26	@ Jacksonville*	L, 2-12 (7)
28	vs. Arkansas State	L, 7-10
29	vs. Louisiana-Monroe	L,3-5
31	vs. Queens*	W, 15-2 (7)
<b>APRIL</b>	. ————	
1	vs. Queens*	W, 7-5
2	vs. Queens*	L, 4-11
6	@ Liberty*	L, 2-4
7	@ Liberty*	L, 6-11
8	@ Liberty*	W, 9-3
11	vs. UA-Pine Bluff	W, 15-3
14	@ North Florida*	W, 5-0
15	@ North Florida*	L, 5-9
16	@ North Florida*	L, 0-5
18	@ Arkansas*	6:00
21	vs. Stetson*	6:00
22	vs. Stetson*	4:00
23	vs. Stetson* vs. Little Rock	1:00
25		6:00
8 28	vs. Missouri State	3:00 1:00
	@ Bellarmine*	
29	@ Bellarmine*	1:00
30 <u>MAY</u>	@ Bellarmine*	12:00
5	vs. Austin Peay*	12:00
6	vs. Austin Peay*	6:00
7	vs. Austin Peay*	1:00
9	@ Dallas Baptist	6:30
12	@ Jacksonville State*	6:00
13	@ Jacksonville State*	6:00
14	@ Jacksonville State*	1:00
16	vs. Little Rock (NLR)	6:00
18	vs. Eastern Kentucky*	6:00
19	vs. Eastern Kentucky*	3:00
20	vs. Eastern Kentucky*	12:00
	SUN CONFERENCE TOUR	

ASUN CONFERENCE TOURNAMENT May 23-27 • @ Florida Gulf Coast Stetson University • Deland, Fla.



starters scored a run and eight had at least one hit. UCA held Queens to just 4 hits.

On Saturday, UCA had 12 more hits, including 3 each from Sturgeon and SS Reid Bowman, who both had home runs.

#### JACKSONVILLE WEEKEND

Jacksonville Dolphins out-pitched and out-hit the Bears all weekend at John Sessions Stadium, sweeping their ASUN series 4-2, 17-2 and 12-2. For the weekend, the Dolphins hit .326 with 7 home runs, two triples and five doubles. UCA hit just .214 with two homr runs and one double.

Jacksonville's ERA for the weekend was 1.96 while UCA's was 14.85. JU pitchers struck out 31 and walked eight while UCA's struck out 19 and walked 17. UCA's leading hitter was graduate designated hitter Evan Hafley at .375, followed by junior center fielder Drew Sturgeon at .364. Sturgeon and junior third baseman Mason King had UCA's two home runs. Jacksonville's Kirk Armstrong hit six home runs, three each on Saturday and Sunday, to earn ASUN Player of the

UCA had not been run-ruled all season until Saturday's 17-2 loss. It was also UCA's first time to be swept in an ASUN series since joining the league last year. The Bears were coming off a three-game home sweep of North Alabama the previous weekend.

#### UNA WEEKEND

UCA opened its second season of ASUN Conference play with a sweep of North Alabama at Bear Stadium.

The Bears won 9-1, 7-6 and 17-8. For the weekend, UCA hit .365 while UNA hit .260. UCA's team ERA was 4.67 and UNA's was 11.62. The Bears out-hit the Lions 38-27 and had 12 extra-base hits, including five home runs and seven doubles. UCA also drew 27 walks to UNA's 11.

UCA's pitching staff got wins from Friday starter Jesse Barker, Brady Walker in relief in Saturday's walk-off win and from Mason Griffin in middle relief in Sunday's blowout.

Barker allowed just five hits and one unearned run while striking out five in 6.1 innings in his first Friday start after moving from Saturday's starter role. Senior right fielder Kolby Johnson went 3 for 5 with 3 RBI, while sophomore shortstop Reid Bowman was 3 for 3 with an RBI and a run scored. Johnson hit his fourth home run of the season. FR Coleman MacRae pitched the final two innings, allowing one hit and striking out three. UCA drew 12 walks in the game from UNA's three pitchers, including three by catcher Noah Argenta.

Saturday's game ended on the first pitch in the bottom of the ninth as backup catcher Connor Flagg hit the first pitch he saw over the right-field fence for UCA's third walk-off home run of the season. UCA totaled nine hits, with leadoff batter Mason King going 3 for 5 with 2 RBI. The Bears, who drew eight more walks, overcame a 3-0 deficit with a 6-run eighth inning.

UCA romped to a series sweep on Sunday with a season-high 18 hits and 17 runs in the finale. UCA added three more home runs, by junior 1B A.J. Mendolia, senior LF Dylan Cyr and Argenta. Bowman was 4 for 5 with 3 RBI and 2 runs scored. Argenta was 2 for 3 with a career-high 6 RBI and 3 runs scored. King went 3 for 6 with 5 RBI, while Mendolia and Cyr both had 3 hits, with Mendolia scoring 5 runs. Seven different Bears had a hit, six scored and six had an RBI.

#### • TOP 10 UPSET

UCA knocked off No. 10 Vanderbilt for the first time 5-4 on on Feb. 21 at Hawkins Field in Nashville. The Bears held the two-time NCAA national champions to just four hits by three pitchers. UCA starter Payton Windham went 4.2 innings in his first starter after transferring from National Park College, allowing just 1 hit and 1 run while striking out 1 and walking 3.

Freshman Coleman MacRae went 1.2 innings and allowed no hits and no runs, struck out 2 and walked 3 to get the victory. Junior Trent Gregson came on for the final 2.2 innings for the save, despite allowing a three-run home run in the eighth.

UCA sophomore second baseman Tanner Leonard went 3 for 3 with three stolen bases, while sophomore shortstop Reid Bowman had three RBI. UCA left just two batters on base while Vandy (2-2) stranded eight. Vandy used four pitchers and recorded 16 strikeouts with just two walks.

UCA was facing Vandy for the seventh time and was 0-6. The Commodores beat the Bears 5-2 last season.

#### ASUN AWARDS

Junior left hander Payton Windham was named the ASUN Pitcher of the Week on Monday (Feb. 27) after tossing a combined 8 1/3 innings over two outings, allowing just 3 hits and 1 unearned run while striking out 5 and walking 3.

He got a no decision after a solid outing against No. 10 Vanderbilt in Nashville. He worked 4.2 innings in the 5-4 victory, allowing just 1 hit and on unearned run. In a relief appearance at Missouri State on Sunday, he went 3.2 innings with 2 hits, 0 runs and 5 Ks. For the week, opponents hit just .107 against him.

Jesse Barker, a junior right hander from Benton, Ark., was named the Pitcher of the Week on April 17 after his complete-game shutout of North Florida on April 14 in Jacksonville. Barker allowed five hits and struck out five while walking none to improve to 5-2 and lower his ERA to 2.56.

- UCA was 13 of 14 on stolen-base attempts two weeks ago at Liberty, including 7 of 7 in Saturday's finale. For the season, UCA is 61 of 87. The Bears stole 58 (of 80) last season, the best since 2017, and were just 23 of 25 in 2021. The school record is 109 set in 1998.
- Junior 3B/1B A.J. Mendolia has 97 career walks, second all-time at UCA. The school record is Forrestt Allday at 110 (2012-13).
  UCA's season record for home runs is 51 (2007, 2009). The Bears currently have 41 through 35 games. They hit 39 last season in 53 games.
- UCA head coach Nick Harlan won his 400th career collegiate game on April 1 against Queens. His record covers UCA the past two seasons and his nine seasons at his alma mater York (Neb.) College. His overall record is now 403-229.
- Senior RF Kolby Johnson has played in 197 career games, which is 4th in school history. The record is 205 by Ethan Harris (2010-13). Johnson has started 178 games, which ties No. 3 Brian Post (178, 2002-05). The record is 199 by Barrett Ward (2002-05).
- Junior 3B A.J. Mendolia reached base in UCA's first 26 games this season (streak stopped April 1), after reaching in the first 18 games in 2022. Mendolia is first on the team with a .342 batting average and a .486 on-base percentage. He is also slugging .491. Kolby Johnson has the next longest streak at 14 straight games on base, 14 active.
- UCA recorded its second ASUN sweep since joining the conference in 2022 last month against North Alabama. The previous one was also against UNA at home.
- The Bears have had three walk-off home runs this season in 19 games (Kolby Johnson, Connor Flagg, Evan Hafley).
- UCA had hit at least one home run in 8 consecutive games until Game 2 at Jacksonville, and has now hit one in 18 of its last 23 games.
- UCA won its first six ASUN series a year ago, all by a 2-1 margin.
- Senior RF Kolby Johnson has a team-high 14 multi-hit games this season, three better than the trio of SS Reid Bowman, 2B Tanner Leonard and CF Drew Sturgeon. Johnson has a team-best 9 multi-RBI games, followed by 7 for Mendolia
- The Bears have scored double-figure runs 8 times this season, with a high of 22 against Illinois State. UCA was held to a combined 6 runs in the ASUN series at Jacksonville. UCA has had double-figure hits 14 times this season with a high of 18 vs. UNA and 16 twice (Queens, SEMO).
- UCA had a combined 29 hits and 21 runs in the first two games vs. UT Martin.
- · Graduate transfer Evan Hafley hit 3 home runs in 4 at-bats over a two-game span against UT Martin, including a two-out, walk-off grand slam on Friday.
- The Bears opened Sunday's game (March 5) with four consecutive walks before rallying for a 22-10 win over Illinois State. The Bears closed Tuesday's game at
- Little Rock with four consecutive walks, dropping a 3-2 game to the Trojans on a walk-off walk. UCA then received four consecutive walks against UNA.

   UCA's win over No. 10 Vanderbilt was the first over a Power 5 opponent since a 2019 victory over Oklahoma State. It was the Bears' first win over an Southeastern Conference team since UCA beat Mississippi State three times in 2013, two in a regular-season series and once in the 2013 NCAA Starkville Regional.
- The Bears have a pair of brothers on the 2023 roster, Kaden Seldomridge and Hayden Seldomridge. Kade is a true freshman outfielder while Hayden is a junior
- transfer catcher from Central Arizona College. Both played at Rogers (Ark.) High School

   The Bears competed in the Southland Conference from 2007-2021. While in the SLC, UCA had a 204-232-2 record, and went 121-110 over the final eight seasons.
- UCA finished 20th in the nation last season in hit by pitch (97) and 13th in sacrifice bunts (40). UCA was also 16th in walks allowed per nine (3.28) and 72nd in

fielding percentage (.973).

- A.J. Mendolia was 34th in walks per game (0.85) and 51st in total walks (45). Connor Emmet was 23 in hit by pitch per game (0.38) and Noah Argenta was 41st (0.35). Emmet was 22nd in total HBP (20) and Argenta was 58th (17). Tyler Cleveland was 5th in complete games (4) and Jesse Barker was 65th (3). Cleveland was 20th in strikeout-to-walk ratio (6.31) and Trent Gregson was 46th in strikeouts per nine innings (11.87).
- The Bears hit .285 in ASUN games last year and .260 overall for the season.
- Connor Emmet tied the school single-game record last season with three homes runs in a game at Eastern Kentucky. He tied Eric Cameron (1998) and Michael Marietta (2013).
- UCA has had two players hit four home runs in a weekend series last year. Connor Emmet did it against Eastern Kentucky and Hunter Hicks did it against Bellarmine.
- Emmet hit a solo home run in both games against No. 2/5 Arkansas in 2021 and 2022.
- UCA was the only team in the ASUN that won its first six conference series last season. The Bears won all six by a 2-1 margin.

#### • LAST SEASON

The Bears finished 24-29 overall in 2022 and put together an 18-12 record in their first season in the ASUN Conference.

UCA won it's first six ASUN series in a rare round-robin schedule where the Bears faced five West Division teams in two three-game series, home and road. UCA won each of those first six series 2-1 to sit at 12-6 in league play on April 23.

Despite finishing 18-12 in conference play and finishing fourth in the West, the Bears did not make the ASUN Tournament, which used a power rating system to decide the eight-team field. UCA's conference record was better than three teams from the East Division that did make the tournament (FGCU 17-13, Jacksonville 13-16, North Florida 11-18).

ÚCA had the ASUN Pitcher of the Year in righthander Tyler Cleveland, who finished 7-2 with a 2.93 earned-run average. Cleveland struck out 101 in 95.1 innings, with four complete games and one shutout. Opponents his .235 against him. He was drafted in the 14th round of the MLB Draft by the Seattle Mariners.

Freshman second baseman Tanner Leonard was named to the ASUN All-Freshman team after hitting .292 and slugging .434 with 10 doubles and 2 home runs in 34 starts.

#### • RETURNING PLAYERS

UCA returns 23 players from the 2022 team, including 12 pitchers and 11 position players. Among the returning position players are a combined 291 starts, led by third baseman A.J. Mendolia, right fielder Kolby Johnson and center fielder Drew Sturgeon who started all 53 games a year ago. The returning pitchers had a combined 72 appearances, led by Trent Gregson with 22.

#### PRESEASON POLL

UCA was the 10th pick in the ASUN preseason coaches' poll. Liberty was the top pick and received 10 of the 14 first-place votes. Kennesaw State was second (2 first-place votes), followed by Florida Gulf Coast (2), Lipscomb and Eastern Kentucky rounding out the Top 5.

Kennesaw State is the defending ASUN champion, beating Liberty in the championship game last May in Fort Myers, Fla., in Coach Ryan Coe's first season. It was KSU's second ASUN title and came after the Owls lost their first two games of pool play in the tournament.

KSU went 1-2 in the Baton Rouge, La., Regional of the NCAA Tournament. The Owls lost to LSU, beat Army and lost to Southern Miss.

#### ASUN TOURNAMENT

The 2023 ASUN Tournament will be played at Stetson's Melching Field at Conrad Park in DeLand, Fla., on March 23-27.

#### ASUN PRESEASON HONORS

UCA graduate transfer Evan Hafley was UCA's only preseason All-ASUN selection. Hafley, a transfer from Arkansas Tech, will be a designated hitter/first basekan for the Bears. He hit .320 with 56 hits (second on the team), 32 runs scored, 9 doubles, 1 triple and 7 home runs for the Division II Wonder Boys in 2022. Hafley had a .503 slugging percentage and drew 18 walks and was hit by a pitch seven times.

#### RANKED OPPONENTS

The Bears will play three teams ranked in the Top 10 in the nation in the 2023 preseason polls this season. UCA beat No. 10 Vanderbilt 5-4 on Feb. 21 in Nashville, Tenn., and lost to No. 1 LSU on March 21 in Baton Rouge, La. UCA faces No. 5 Arkansas on April 18 in Fayetteville, Ark.

#### • UNDER HARLAN

The Bears have now had one season under the direction of a head coach Nick Harlan, for first new head coach for the Bears since 2011 after the retirement of Allen Gum, the winningest coach in UCA history. Harlan is a familiar face as UCA's former associate head coach and pitching coach under Gum. He came to UCA in 2013 after serving previously as the head coach at his alma mater, York (Neb.) College, where he put together a 363-181 record from 2004-13. He led the Bears to a 24-29 record (18-12 in the ASUN) in his first season as the head man.

The 2023 UCA coaching staff will feature former director of player development Cody Davenport assuming the role of assistant coach/recruiting coordinator. Hayden Simpson will serve as pitching coach for the second season and Curtis Kellogg moves into the hitting coach position from a volunteer role a year ago. Two 2022 Bears joining the staff are former shortstop R.J. Pearson as a graduate assistant and former pitcher Tyler Navarro as a student assistant.

#### NEW TURF

The Bears debuted new artificial turf in 2022, along with a new outfield wall and new bullpens.

The infield turf was replaced after 11 seasons, and features purple down both baselines. The visitor's bullpen is no longer in the field of play, but instead located just outside the right-field wall. That wall has been moved in to 305 in the right-field corner.

UCA's bullpen has been moved out from under the hitting facility and is now located beyond the home dugout between the field and the hitting facility.

#### DRAFTED

UCA right hander Tyler Cleveland was drafted in the 14th round of the 2022 MLB Draft by the Seattle Mariners. He is UCA's 15th player drafted in the NCAA Division I era, and ninth since 2017. Left hander Noah Cameron was drafted the previous season by the Kansas City Royals in the seventh round (199th overall). Cleveland was also the eighth pitcher among those 15 players.

Gavin Stone (2020, 5th round, Dodgers) is one of the Top 100 prospects in MLB. UCA currently has five players with MLB organizations, including Cleveland, Cameron, Stone, Ty Tice and Jonathan Davis.

#### MAJOR LEAGUE BASEBALL DRAFTEES

Jack Fulmer	.1967	7th-135	San Francisco Giants
Steve Beene	.1976	1st-17	Kansas City Royals
Wes Gardner	.1982	22nd-550	New York Mets
Rusty Rogers	.1984	16th-408	Kansas City Royals
Jeff Hart	.1988	42nd-1,069	San Diego Padresst
Marquis Riley	.1992	2nd-67th	California Angels
Kevin Booker	.1992	11th-303	Chicago Cubs
Phillip Bailey	.1995	13th-355	San Francisco Giants
Grea Montgomery	1996	27th_788	St. Louis Cardinals

ı	Andy Jackson	2006	26th-785	Florida Marlins
-				Arizona Diamondbacks
-	Dustin Ward	2011	19th-575	Baltimore Orioles
-	Forrestt Allday	2013	8th-233	Boston Red Sox
-	Jonathan Davis	2013	15th-445	Toronto Blue Jays
-	Jeffery Enloe	2013	37th-1,108	San Diego Padres
-	Doug Votolato	2014	9th-276	Texas Rangers
-	Ty Tice	2017	16th-489 7	Toronto Blue Jays

Tyler Gray	2017	20th-586 Minnesota Twins
Tyler Gray	2018	7th-212 Kansas City Royals
Hunter Strong	2018	25th-752 Kansas City Royals
William Hancock	2018	31st-932 Kansas City Royals
Cody Davenport	2019	20th-589 Kansas City Royals
Gavin Stone	2020	5th-159 LA Dodgers
Noah Cameron	2021	7th-199 Kansas City Royals
Tyler Cleveland	2022	14th-426 Seattle Mariners

Multiple Hit Games	2	3	4	5+	Total
JOHNSON, Kolby	12	2	-	-	14
BOWMAN, Reid	7	3	1	-	11
LEONARD, Tanner	10	1	-	-	11
STURGEON, Drew	9	2	-	-	11
KING, Mason	5	4	-	-	9
MENDOLIA, AJ	6	2	1	-	9
HAFLEY, Evan	5	1	-	1	7
CYR, Dylan	5	1	-	-	6
SELDOMRIDGE, Kade	5	1	-	-	6
ARGENTA, Noah	3	_	_	_	3
FLAGG, Connor	1	1	_	_	2
WILLIAMS, Avery	1	-	_	_	1
MONROE, Tyler	1	_	_	_	1
TEAM	70	18	2	1	91
Multiple DDI Comes	2	3	4		
Multiple RBI Games JOHNSON, Kolby	<u> </u>	1	1	<u>5+</u>	Total 9
MENDOLIA, AJ	4	2	1	-	7
KING, Mason	2	1	1	2	6
STURGEON, Drew	4	2	-	_	6
	1	1	_	2	4
HAFLEY, Evan	1	2	_		
FLAGG, Connor			-	-	3
BOWMAN, Reid	-	3	-	-	3
LEONARD, Tanner	2	1	-	-	3
SELDOMRIDGE, Kade	2	-	-	-	2
CYR, Dylan	2	-	-	-	2
ARGENTA, Noah	-	-	-	1	1
TEAM	24	13	3	6	46
Hitting Streaks	- 1	Long	est	Cu	rrent
JOHNSON, Kolby		10			4
MENDOLIA, AJ		8			8
KING, Mason					-
		7			
LECNIADD Tannor		7			-
LEONARD, Tanner		7			-
ARGENTA, Noah		7			- -
ARGENTA, Noah CYR, Dylan		7 6 5			- - -
ARGENTA, Noah		7 6 5			- - -
ARGENTA, Noah CYR, Dylan STURGEON, Drew		7 6 5			- - - -
ARGENTA, Noah CYR, Dylan STURGEON, Drew BOWMAN, Reid		7 6 5			- - - -
ARGENTA, Noah CYR, Dylan STURGEON, Drew BOWMAN, Reid HAFLEY, Evan		7 6 5 5 5 3			- - - - - -
ARGENTA, Noah CYR, Dylan STURGEON, Drew BOWMAN, Reid HAFLEY, Evan FLAGG, Connor	ρ.	7 6 5 5 5 3 3			- - - - - 1
ARGENTA, Noah CYR, Dylan STURGEON, Drew BOWMAN, Reid HAFLEY, Evan FLAGG, Connor SELDOMRIDGE, Kad		7 6 5 5 5 3 3			1
ARGENTA, Noah CYR, Dylan STURGEON, Drew BOWMAN, Reid HAFLEY, Evan FLAGG, Connor SELDOMRIDGE, Kade Reached Base Strea		7 6 5 5 3 3 3		Cu	1 Irrent
ARGENTA, Noah CYR, Dylan STURGEON, Drew BOWMAN, Reid HAFLEY, Evan FLAGG, Connor SELDOMRIDGE, Kad Reached Base Strea MENDOLIA, AJ		7 6 5 5 3 3 3 <b>Long</b>	5	Cu	1 Irrent
ARGENTA, Noah CYR, Dylan STURGEON, Drew BOWMAN, Reid HAFLEY, Evan FLAGG, Connor SELDOMRIDGE, Kade Reached Base Strea MENDOLIA, AJ JOHNSON, Kolby		7 6 5 5 3 3 3 <b>Long</b>	)  -	Cu	1 Irrent 8 14
ARGENTA, Noah CYR, Dylan STURGEON, Drew BOWMAN, Reid HAFLEY, Evan FLAGG, Connor SELDOMRIDGE, Kad  Reached Base Strea MENDOLIA, AJ JOHNSON, Kolby HAFLEY, Evan		7 6 5 5 3 3 3 <b>Long</b>	)  -	Cu	1 Irrent
ARGENTA, Noah CYR, Dylan STURGEON, Drew BOWMAN, Reid HAFLEY, Evan FLAGG, Connor SELDOMRIDGE, Kade Reached Base Strea MENDOLIA, AJ JOHNSON, Kolby		7 6 5 5 3 3 26 14 10 9	)  -	Cu	1 Irrent 8 14
ARGENTA, Noah CYR, Dylan STURGEON, Drew BOWMAN, Reid HAFLEY, Evan FLAGG, Connor SELDOMRIDGE, Kad Reached Base Strea MENDOLIA, AJ JOHNSON, Kolby HAFLEY, Evan ARGENTA, Noah		7 6 5 5 3 3 3 <b>Long</b>	)  -	Cu	1 Irrent 8 14
ARGENTA, Noah CYR, Dylan STURGEON, Drew BOWMAN, Reid HAFLEY, Evan FLAGG, Connor SELDOMRIDGE, Kad Reached Base Strea MENDOLIA, AJ JOHNSON, Kolby HAFLEY, Evan ARGENTA, Noah KING, Mason		7 6 5 5 3 3 26 14 10 9	)  -	Cu	1 Irrent 8 14
ARGENTA, Noah CYR, Dylan STURGEON, Drew BOWMAN, Reid HAFLEY, Evan FLAGG, Connor SELDOMRIDGE, Kad Reached Base Strea MENDOLIA, AJ JOHNSON, Kolby HAFLEY, Evan ARGENTA, Noah KING, Mason STURGEON, Drew		7 6 5 5 3 3 26 14 10 9 9	)  -	Cu	1 Irrent 8 14
ARGENTA, Noah CYR, Dylan STURGEON, Drew BOWMAN, Reid HAFLEY, Evan FLAGG, Connor SELDOMRIDGE, Kad Reached Base Strea MENDOLIA, AJ JOHNSON, Kolby HAFLEY, Evan ARGENTA, Noah KING, Mason STURGEON, Drew CYR, Dylan		7 6 5 5 3 3 3 <b>Long</b> 14 10 9 9	)  -	Cu	1 Irrent 8 14
ARGENTA, Noah CYR, Dylan STURGEON, Drew BOWMAN, Reid HAFLEY, Evan FLAGG, Connor SELDOMRIDGE, Kad  Reached Base Strea MENDOLIA, AJ JOHNSON, Kolby HAFLEY, Evan ARGENTA, Noah KING, Mason STURGEON, Drew CYR, Dylan LEONARD, Tanner	ks	7 6 5 5 3 3 3 <b>Long</b> 14 10 9 9 8 7	)  -	Cu	1 8 14 1 - - -
ARGENTA, Noah CYR, Dylan STURGEON, Drew BOWMAN, Reid HAFLEY, Evan FLAGG, Connor SELDOMRIDGE, Kad Reached Base Strea MENDOLIA, AJ JOHNSON, Kolby HAFLEY, Evan ARGENTA, Noah KING, Mason STURGEON, Drew CYR, Dylan	ks	7 6 5 5 3 3 <b>Long</b> 10 9 9 9 8 7 6	)  -	Cu	1 Irrent 8 14
ARGENTA, Noah CYR, Dylan STURGEON, Drew BOWMAN, Reid HAFLEY, Evan FLAGG, Connor SELDOMRIDGE, Kad  Reached Base Strea MENDOLIA, AJ JOHNSON, Kolby HAFLEY, Evan ARGENTA, Noah KING, Mason STURGEON, Drew CYR, Dylan LEONARD, Tanner	ks	7 6 5 5 5 3 3 3 <b>Longg</b> 26 14 10 9 9 9 9 8 7 6 6 5	)  -	Cu	1 8 14 1 - - -
ARGENTA, Noah CYR, Dylan STURGEON, Drew BOWMAN, Reid HAFLEY, Evan FLAGG, Connor SELDOMRIDGE, Kad Reached Base Strea MENDOLIA, AJ JOHNSON, Kolby HAFLEY, Evan ARGENTA, Noah KING, Mason STURGEON, Drew CYR, Dylan LEONARD, Tanner SELDOMRIDGE, Kad BOWMAN, Reid	ks	7 6 5 5 3 3 <b>Long</b> 10 9 9 9 8 7 6	)  -	Cu	1 8 14 1 - - - - 3
ARGENTA, Noah CYR, Dylan STURGEON, Drew BOWMAN, Reid HAFLEY, Evan FLAGG, Connor SELDOMRIDGE, Kad Reached Base Strea MENDOLIA, AJ JOHNSON, Kolby HAFLEY, Evan ARGENTA, Noah KING, Mason STURGEON, Drew CYR, Dylan LEONARD, Tanner SELDOMRIDGE, Kad	ks	7 6 5 5 5 3 3 3 <b>Longg</b> 26 14 10 9 9 9 9 8 7 6 6 5	)  -	Cu	8 14 1 - - - - 3

#### **2023 ASUN STANDINGS**

#### **WEST DIVISION**

TEAM	ALL	.ASUN
Florida Gulf Coast	27-9	11-4
Lipscomb	18-17	11-4
Austin Peay	19-18	10-5
Jacksonville State	17-17	10-5
Jacksonville	24-13	9-6
Stetson	21-16	9-6
Liberty	17-18	8-7
Central Arkansas		
North Florida	19-16	7-8
Kennesaw State	16-18	7-8
Eastern Kentucky	15-20	6-9
Bellarmine	10-26	5-10
North Alabama		
Queens	6-29	2-13

UCA'S RECORD WH	EN
vs. lefty starter	4-4
vs. righty starter	12-15
Lead after 7 innings	11-2
Tied after 7 innings	1-3
Trail after 7 innings	2-12
Lead after 8 innings	12-0
Tied after 8 innings	2-3
Trail after 8 innings	0-14
Score 2 or less	0-7
Allow 2 or less	5-1
Score 3-5 runs	4-7
Allow 3-5 runs	7-7
Score 6+ runs	12-5
Allow 6+ runs	4-11
More hits than opp	15-5
Less hits than opp	
Shutouts	
1-run games	3-4
2-run games	
5+-run games	
Extra innings	0-2
When UCA homers	13-13
When opponent homers	8-11
Playing errorless	2-8
Longest winning streak	4
Longest losing streak	
Current streak	L-2

#### **SERIES RECORD**

vs. Arkansas Razorbacks Arkansas leads the series 6-4-2.

#### INDIVIDUAL STATISTICS

INDIVIDUAL	STATISTICS
STATISTIC	UCA
Batting Avg	A.J. Mendolia .343
Runs	Kolby Johnson 36
Hits	Kolby Johnson 42
Doubles	Kolby Johnson 9
Triples	Seldomridge/Johnson/Sturgeon 2
Home Runs	Kolby Johnson 8
RBI	Kolby Johnson 30
Total Bases	Kolby Johnson 79
Slg. Pct	Dylan Cyr .570
On Base Pct	A.J. Mendolia .486
Walks	A.J. Mendolia 28
SB	Tanner Leonard 12-20
ERA	Brady Walker/Taylo Derouin 0.00
Wins	Jesse Barker 5
Saves	Tate Busey/Dillan Janak 2
IP	Jesse Barker 56.1
Strikeouts	Jesse Barker 62

#### TEAM OTATIOTICS

TEAM STATISTICS				
STATISTIC	UCA (OPPONENT)			
Record	16-19, 7-8 ASUN			
Batting Avg				
Runs/Game	6.5 (6.0)			
Home Runs	41 (36)			
Runs Batted In	212 (187)			
Stolen Bases	61-87 (31-45)			
ERA	5.08 (5.48)			
Strikeouts/9 inn	8.7 (8.9)			
Walks/9 inn	5.1 (4.3)			
Fielding Pct				
DPs turned	15 (20)			
Left on base (per game)	269 (7.6) / 297 (8.4)			



# **BEARS ON THE AIR**The 2023 UCA games can be heard this season live

on KUCA 91.3 FM and at ucasports.com/KUCA, with play-by-play announcer Steve Owens. Select home games will also be on ESPN+. Live stats for home games are at ucasports.com/sidearmstats/baseball/summary.

#### **COACHING STAFF**

Head Coach: Nick Harlan (York (Neb.) College 2002) Record at School (Yrs): 40-48 (2nd season) Career Record (Yrs): 403-229 (11th year)

Recruiting Coordinator: Cody Davenport Pitching Coach: Havden Simpson

Hitting Coach: Curtis Kellogg

Graduate Assistant: R.J. Pearson Student Assistant: Tyler Navarro

**QUICK FACTS** 

Location: Conway, Ark Founded: 1908

Enrollment: 10.500

Colors: Purple and Gray Affiliation: NCAA I

Conference: Southland Conference Home Field: Bear Stadium (1.000) President: Dr. Houston Davis

Athletic Director: Dr. Brad Teague

#### **HEAD COACH NICK HARLAN**

Nick Harlan was hired at the University of Central Arkansas as the associate head coach and pitching coach in August 2013, and was then named head coach in May 2021 after the retirement of Allen Gum.

Harlan joined the Bears after nine seasons as the head coach at his alma mater York College in York, Neb. One year under Harlan's leadership, UCA pitchers put together a great effort and notched a 3.58 ERA while helping the Bears earn a spot in the Southland Tournament Championship Game.

During his time at UCA's pitching coach, the Bears had six pitchers taken in the Major League Baseball Draft, including most recently, left hander Noah Cameron in 2021 by the Kansas City Royals. The others were Jeffery Enloe in 2013, Ty Tice in 2017, Tyler Gray in 2017 and 2018, Cody Davenport in 2019 and Gavin Stone in 2020. Tyler Cleveland was also drafted by the Seattle Mariners in 2022.

Harlan believes baseball is a great platform to teach disciplines that will build character and encourage young men to live with purpose. He believes that creating a culture of selflessness and accountability for consistent effort and competitiveness from his pitching staff will lead to success on the field and in life. "If we focus on the process of being the best men, teammates, and pitchers every day, we will make a greater impact on the people around us and give our team a chance for success." Harlan said.

Harlan was hired in 2004 as the head coach at York College. During Harlan's tenure (363-181 record) the Panthers won 5 conference championships, and earned 5 regional berths. During that time the Panthers were ranked as high as 8th in the country and in the top 25 for four consecutive years. In 2013, the Panthers earned a #1 seed in the Jolliet, Ill regional, winning the regional and advancing to the NAIA World Series. York won a school-record 45 games in 2010.

Harlan was a two time MCAC Coach of the Year and in 2013 was named the York College Young Alumnus of the Year. In 2013 the NAIA awarded York College baseball with the Hank Burbridge Champions of Character award. The award is given to one team in the nation who exemplifies the 5 core values of the NAIA: Integrity, Respect, Responsibility, Sportsmanship, and Servant Leadership.

In 2003 Harlan was given the opportunity to go back to his alma mater as an assistant coach for one year under head coach Jerry Laird. Harlan began his coaching career in 2002 as an assistant coach under head coach Jedd Soto at Feather River Community College in Quincy, CA where he helped lead the Golden Eagles to their first California Final Four appearance and were awarded the California Pepsi Team Scholar Award for a cumulative team grade point average of 3.4. During this time he also served as an Associate Scout for the Philadelphia Phillies under Scott Ramsey.

Harlan was born in Oroville, California where he graduated from Oroville High School. He earned his Bachelor's Degree from York College.

Harlan married the former Lindsay Spivey, a UCA alum, on July 26, 2014 in Little Rock, AR. Nick and Lindsay share a home with their daughter Hazel Grace, son Walker Spivey and their dog Jesse.



#### **UCA COACHING HISTORY**

Allen Gum	310-268	2011-2021	Ronnie Kerr	51-55-1	1982-85
Doug Clark	209-213-2	2003-2010	NICK HARLAN	40-48	2022-
Fletcher Lowry	208-114-6	1956-65, 67-70	Paul Coleman	27-13	1953-55
Jack Fulmer	179-238	1986-95	Willie Gawlick	26-24	2002
Rex Lovell	171-134-1	1971-81	Cliff Horton	17-10	1966
Toby White	166-105-1	1996-2001	Warren Woodson	10-4	1936
Dan Estes	153-95-3	1916-17, 19-33, 35, 37	E.T. Williams	7-8	1947
Jeff Farris Sr.	69-23	1946, 48-52	H.L. Minton	4-6-1	1934

NICK HARLAN Head Coach



CODY DAVENPORT

Recruiting Coordinator




HAYDEN SIMPSON

Pitching Coach



CURTIS KELLOGG Hitting

Coach



R.J. PEARSON

Graduate Assistant



TYLER NAVARRO

Student Assistant



# CENTRAL ARKANSAS BEARS BASEBALL 2023 Roster

No.	Name	Pos	CL	Ht	Wt	B/T	Hometown / Previous School
1	Kolby Johnson	OF	Sr.	5-6	170	R/L	Pearland, Texas / Lutheran South Academy
3	Trey Harris	OF	Sr.	5-10	170	R/R	Little Rock, Ark. / Crowder CC / Arkansas
4	Jack McLaughlin	1B	Gr.	6-2	210	R/R	Golden, CO / Golden HS / Barstow CC / Towson
5	Jack Angus	IF	Jr.	6-2	190	R/R	Haslet, Texas / Panola College
6	Avery Williams	IF	So.	5-9	180	R/R	Lee's Summit, Mo. / Lee's Summit West HS
7	Tanner Leonard	IF	So.	5-9	180	R/R	Searcy, Ark. / Searcy HS
8	Noah Argenta	C/RHP	Sr.	6-0	195	R/R	Fair Grove, Mo. / Butler CC
9	Reid Bowman	IF	So.	5-10	170	R/R	Little Rock, Ark. / Little Rock Christian
11	Brady Walker	LHP	Jr.	5-11	195	L/L	Olathe, Kan. / Olathe NW HS
12	Spencer Nelson	RHP	Jr.	5-10	190	R/R	Lenexa, Kan. / Fort Scott CC
13	A.J. Mendolia	C/IF	Jr.	5-10	190	R/R	Fort Worth, TX / All Saints Episcopal HS
14	Mason King	IF	Jr.	5-9	170	R/R	Hughson, Calif. / Turlock HS / UC San Diego
15	Trent Gregson	RHP	Jr.	5-10	170	R/R	Longview, Texas / Spring Hill HS
16	Tate Busey	RHP	So.	6-1	180	R/R	Pea Ridge, Ark. / Pea Ridge HS
17	Dillan Janak	LHP	Sr.	6-1	190	L/L	Sioux Falls, SD / Butler CC
18	Payton Windham	LHP	Jr.	5-10	200	L/L	Maud, Texas / Maud HS / National Park
19	Tyler Monroe	IF	Jr.	5-11	180	L/R	Lincoln, Neb. / Norris HS / Northeast CC
20	Connor Flagg	C/OF	Jr.	6-0	185	L/R	Greenbrier, Ark. / Greenbrier HS
21	Cade Fenton	RHP	Sr.	6-3	220	R/R	Prairie Grove, Ark. / Hutchison CC
23	Drew Sturgeon	OF	Jr.	6-1	185	L/L	Farmington, Ark. / Farmington HS
24	Dylan Cyr	OF	Sr.	6-2	205	S/R	Mt. Vernon, WA / Edmonds College
25	Coleman MacRae	RHP	Fr.	6-2	200	R/R	Rogers, Ark. / Heritage HS
26	Kade Seldomridge	OF	Fr.	5-9	165	L/R	Rogers, Ark. / Rogers HS
27	Hayden Seldomridge	С	Jr.	6-0	190	L/R	Rogers, Ark. / Rogers HS / Cent. Arizona
28	Jack Haley	LHP	Jr.	5-10	170	L/L	Sherwood, Ark. / Sylvan Hills HS
29	Taylo Derouin	RHP	Jr.	5-10	185	R/R	Olalla, WA / Edmonds College
30	Mason Griffin	RHP	Jr.	6-1	215	R/R	Rogers, Ark. / Rogers HS
31	Walker Immel	RHP	So.	5-10	175	R/R	Springdale, Ark. / Har-Ber HS
32	Bryce Parlin	RHP	Fr.	6-3	190	R/R	Bentonville, Ark. / Bentonville HS
33	Oliver Laufman	RHP	Jr.	6-2	210	R/R	Kirkland, WA / Edmonds College
34	Lucas Greer	RHP	Fr.	6-2	175	R/R	Little Rock, Ark. / LR Catholic HS
35	Charlie Christensen	RHP	Fr.	6-5	180	R/R	Olathe, Kan. / Blue Valley Southwest
36	Jackson Purcell	OF	Fr.	5-11	195	R/R	Moses Lake, Wash. / Moses Lake HS
38	Zach Szuba	С	Fr.	5-11	180	R/R	Conway, Ark / Conway HS
39	Jesse Barker	RHP	Jr.	6-2	200	R/R	Benton, Ark. / Benton HS
40	Evan Hafley	1B	Gr.	6-0	250	R/R	Peaster, Texas / Peaster HS / Arkansas Tech
43	Brant Morris	RHP	R-Fr.	6-3	200	R/R	Baxter Springs, Kan. / Baxter Springs HS

HEAD COACH:
RECRUITING COOR.
PITCHING COACH:
HITTING COACH:
GRADUATE ASST:
STUDENT ASST:

(22) Nick Harlan (44) Cody Davenport (10) Hayden Simpson (2) Curtis Kellogg R.J. Pearson Tyler Navarro

#### **UCA PRONUNCIATION GUIDE**

4 - Jack McLaughlin	mac-LOFF-lin
5 - Jack Angus	like the cow
8 - Noah Argenta	ar-GENT-uh
13 - AJ Mendolia	men-DOH-lee-ul
16 - Tate Busey	BYOU-see
17 - Dillan Janak	YAHN-ek
24 - Dylan Cyr	SEER

26/27 - Seldomridge just like it looks
29 - Taylo DerouinTAY-low DARE-uh-win
31 - Walker Immel IMM-ul
33 - Oliver Laufman LOFF-man
36 - Jackson Purcell per-CELL
38 - Zach SzubaZOO-buh
40 - Evan HafleyHAFF-lee

#### **2023 RESULTS**

#### 2023 CENTRAL ARKANSAS BASEBALL Game Results for Central Arkansas (as of Apr 17, 2023) (All games)

Feb 17, 2023 SOUTHEAST N Feb 18, 2023 SOUTHEAST N Feb 19, 2023 SOUTHEAST N Feb 21, 2023 at #10 Vande 02-24-23 at Missouri St 02-25-23 at Missouri St 02-26-23 at Missouri St Feb 28, 2023 MEMPHIS Mar 04, 2023 ILLINOIS STA Mar 04, 2023 ILLINOIS STA Mar 07, 2023 at Little Rock Mar 10, 2023 UT MARTIN Mar 11, 2023 UT MARTIN Mar 11, 2023 UT MARTIN Mar 12, 2023 UT MARTIN Mar 14, 2023 at Arkansas S * Mar 17, 2023 NORTH ALAB/ * Mar 18, 2023 NORTH ALAB/ Mar 21, 2023 at #1 LSU * Mar 24, 2023 at Jacksonville * Mar 25, 2023 at Jacksonville	MISSOURI W MISSOURI W erbilt W tate L tate L tate L ATE-1 W ATE-2 L ATE W	3-11 3-0 13-4 5-4 10-11 3-4 1-2 6-8 4-3 6-8	9 9 9 9 (14) 9 9	0-1-0 1-1-0 2-1-0 3-1-0 3-2-0 3-3-0 3-4-0 3-5-0	0-0-0 0-0-0 0-0-0 0-0-0 0-0-0 0-0-0 0-0-0	GREGSON, Tre (L 0-1) BARKER, Jess (W 1-0) ARGENTA, Noa (W 1-0) MACRAE, Cole (W 1-0) GRIFFIN, Mas (L 0-1) BARKER, Jess (L 1-1) ARGENTA, Noa (L 1-1)	485 423 376 3642 535 742 451	3:06 2:42 3:00 2:58 5:20 2:41
Feb 19, 2023 SOUTHEAST N Feb 21, 2023 at #10 Vande 02-24-23 at Missouri St 02-25-23 at Missouri St 02-26-23 at Missouri St Feb 28, 2023 MEMPHIS Mar 04, 2023 ILLINOIS STA Mar 05, 2023 ILLINOIS STA Mar 07, 2023 at Little Rock Mar 10, 2023 UT MARTIN Mar 11, 2023 UT MARTIN Mar 12, 2023 UT MARTIN Mar 14, 2023 at Arkansas S * Mar 17, 2023 NORTH ALABA * Mar 19, 2023 NORTH ALABA Mar 21, 2023 at #1 LSU * Mar 24, 2023 at Jacksonville	MISSOURI W erbilt W tate L tate L tate L ATE-1 W ATE-2 L ATE W	13-4 5-4 10-11 3-4 1-2 6-8 4-3 6-8	9 9 (14) 9 9	2-1-0 3-1-0 3-2-0 3-3-0 3-4-0 3-5-0	0-0-0 0-0-0 0-0-0 0-0-0	ARGENTA, Noa (W 1-0 MACRAE, Cole (W 1-0) GRIFFIN, Mas (L 0-1) BARKER, Jess (L 1-1) ARGENTA, Noa (L 1-1)	376 3642 535 742	3:00 2:58 5:20 2:41
Feb 21, 2023 at #10 Vande 02-24-23 at Missouri St 02-25-23 at Missouri St 02-26-23 at Missouri St Feb 28, 2023 MEMPHIS Mar 04, 2023 ILLINOIS STA Mar 05, 2023 ILLINOIS STA Mar 07, 2023 at Little Rock Mar 10, 2023 UT MARTIN Mar 11, 2023 UT MARTIN Mar 12, 2023 UT MARTIN Mar 14, 2023 at Arkansas S * Mar 17, 2023 NORTH ALAB/ * Mar 19, 2023 NORTH ALAB/ Mar 21, 2023 at #1 LSU * Mar 24, 2023 at Jacksonville	erbilt w tate L tate L tate L ATE-1 w ATE-2 L ATE w	5-4 10-11 3-4 1-2 6-8 4-3 6-8	9 (14) 9 9	3-1-0 3-2-0 3-3-0 3-4-0 3-5-0	0-0-0 0-0-0 0-0-0 0-0-0	MACRAE, Cole (W 1-0) GRIFFIN, Mas (L 0-1) BARKER, Jess (L 1-1) ARGENTA, Noa (L 1-1)	3642 535 742	2:58 5:20 2:41
02-24-23 at Missouri St 02-25-23 at Missouri St 02-26-23 at Missouri St Feb 28, 2023 MEMPHIS Mar 04, 2023 ILLINOIS STA Mar 05, 2023 ILLINOIS STA Mar 07, 2023 ILLINOIS STA Mar 10, 2023 UT MARTIN Mar 11, 2023 UT MARTIN Mar 12, 2023 UT MARTIN Mar 14, 2023 at Arkansas S * Mar 17, 2023 NORTH ALABA * Mar 19, 2023 NORTH ALABA Mar 21, 2023 at #1 LSU * Mar 24, 2023 at Jacksonville	tate L tate L tate L ATE-1 W ATE-2 L ATE W	10-11 3-4 1-2 6-8 4-3 6-8	(14) 9 9 9	3-2-0 3-3-0 3-4-0 3-5-0	0-0-0 0-0-0 0-0-0	GRIFFIN, Mas (L 0-1) BARKER, Jess (L 1-1) ARGENTA, Noa (L 1-1)	535 742	5:20 2:41
02-25-23 at Missouri St 02-26-23 at Missouri St Feb 28, 2023 MEMPHIS Mar 04, 2023 ILLINOIS STA Mar 05, 2023 ILLINOIS STA Mar 07, 2023 ILLINOIS STA Mar 07, 2023 At Little Rock Mar 10, 2023 UT MARTIN Mar 11, 2023 UT MARTIN Mar 12, 2023 UT MARTIN Mar 14, 2023 At Arkansas S * Mar 17, 2023 NORTH ALABA * Mar 19, 2023 NORTH ALABA Mar 21, 2023 At #1 LSU * Mar 24, 2023 At Jacksonville	tate L tate L ATE-1 W ATE-2 L ATE W	3-4 1-2 6-8 4-3 6-8	9 9 9	3-3-0 3-4-0 3-5-0	0-0-0 0-0-0	BARKER, Jess (L 1-1) ARGENTA, Noa (L 1-1)	742	2:41
02-26-23 at Missouri St Feb 28, 2023 MEMPHIS Mar 04, 2023 ILLINOIS STA Mar 04, 2023 ILLINOIS STA Mar 05, 2023 ILLINOIS STA Mar 07, 2023 at Little Rock Mar 10, 2023 UT MARTIN Mar 11, 2023 UT MARTIN Mar 12, 2023 UT MARTIN Mar 14, 2023 at Arkansas S * Mar 17, 2023 NORTH ALABA * Mar 19, 2023 NORTH ALABA Mar 21, 2023 at #1 LSU * Mar 24, 2023 at Jacksonville	tate L L ATE-1 W ATE-2 L ATE W	1-2 6-8 4-3 6-8	9 9	3-4-0 3-5-0	0-0-0	ARGENTA, Noa (L 1-1)		
Feb 28, 2023 MEMPHIS Mar 04, 2023 ILLINOIS STA Mar 04, 2023 ILLINOIS STA Mar 05, 2023 ILLINOIS STA Mar 07, 2023 at Little Rock Mar 10, 2023 UT MARTIN Mar 11, 2023 UT MARTIN Mar 12, 2023 UT MARTIN Mar 14, 2023 at Arkansas S * Mar 17, 2023 NORTH ALABA * Mar 19, 2023 NORTH ALABA Mar 21, 2023 at #1 LSU * Mar 24, 2023 at Jacksonville	L ATE-1 W ATE-2 L ATE W	6-8 4-3 6-8	9	3-5-0			451	
Mar 04, 2023 ILLINOIS STA Mar 04, 2023 ILLINOIS STA Mar 05, 2023 ILLINOIS STA Mar 07, 2023 at Little Rock Mar 10, 2023 UT MARTIN Mar 11, 2023 UT MARTIN Mar 12, 2023 UT MARTIN Mar 14, 2023 at Arkansas S * Mar 17, 2023 NORTH ALABA * Mar 19, 2023 NORTH ALABA Mar 21, 2023 at #1 LSU * Mar 24, 2023 at Jacksonville	ATE-1 W ATE-2 L ATE W	4-3 6-8			$\Omega_{-}\Omega_{-}\Omega$			2:31
Mar 04, 2023 ILLINOIS STA Mar 05, 2023 ILLINOIS STA Mar 07, 2023 at Little Rock Mar 10, 2023 UT MARTIN Mar 11, 2023 UT MARTIN Mar 12, 2023 UT MARTIN Mar 14, 2023 at Arkansas S * Mar 17, 2023 NORTH ALABA * Mar 19, 2023 NORTH ALABA Mar 21, 2023 at #1 LSU * Mar 24, 2023 at Jacksonville	ATE-2 L ATE w	6-8	9		0-0-0	FENTON, Cade (L 0-1)	385	2:35
Mar 05, 2023 ILLINOIS STA Mar 07, 2023 at Little Rock Mar 10, 2023 UT MARTIN Mar 11, 2023 UT MARTIN Mar 12, 2023 UT MARTIN Mar 14, 2023 at Arkansas S * Mar 17, 2023 NORTH ALABA * Mar 19, 2023 NORTH ALABA Mar 21, 2023 at #1 LSU * Mar 24, 2023 at Jacksonville	ATE w			4-5-0	0-0-0	BUSEY, Tate (W 1-0)	-	2:40
Mar 07, 2023 at Little Rock Mar 10, 2023 UT MARTIN Mar 11, 2023 UT MARTIN Mar 12, 2023 UT MARTIN Mar 14, 2023 at Arkansas S * Mar 17, 2023 NORTH ALABA * Mar 19, 2023 NORTH ALABA Mar 21, 2023 at #1 LSU * Mar 24, 2023 at Jacksonville			(10)	4-6-0	0-0-0	GREGSON, Tre (L 0-2)	311	3
Mar 10, 2023 UT MARTIN Mar 11, 2023 UT MARTIN Mar 12, 2023 UT MARTIN Mar 14, 2023 at Arkansas S * Mar 17, 2023 NORTH ALABA * Mar 18, 2023 NORTH ALABA Mar 19, 2023 NORTH ALABA Mar 21, 2023 at #1 LSU * Mar 24, 2023 at Jacksonville	L	22-10	9	5-6-0	0-0-0	MACRAE, Cole (W 2-0)	290	3:08
Mar 11, 2023 UT MARTIN Mar 12, 2023 UT MARTIN Mar 14, 2023 at Arkansas S * Mar 17, 2023 NORTH ALABA * Mar 18, 2023 NORTH ALABA * Mar 19, 2023 NORTH ALABA Mar 21, 2023 at #1 LSU * Mar 24, 2023 at Jacksonville		2-3	9	5-7-0	0-0-0	LAUFMAN, Oli (L 0-1)	148	2:23
Mar 12, 2023 UT MARTIN Mar 14, 2023 at Arkansas S * Mar 17, 2023 NORTH ALABA * Mar 18, 2023 NORTH ALABA * Mar 19, 2023 NORTH ALABA Mar 21, 2023 at #1 LSU * Mar 24, 2023 at Jacksonville	W	10-6	9	6-7-0	0-0-0	CHRISTENSEN (W 1-0)	365	3:09
Mar 14, 2023 at Arkansas S * Mar 17, 2023 NORTH ALABA * Mar 18, 2023 NORTH ALABA * Mar 19, 2023 NORTH ALABA Mar 21, 2023 at #1 LSU * Mar 24, 2023 at Jacksonville	W	11-1	9	7-7-0	0-0-0	BARKER, Jess (W 2-1)	205	2:45
* Mar 17, 2023 NORTH ALABA * Mar 18, 2023 NORTH ALABA * Mar 19, 2023 NORTH ALABA Mar 21, 2023 at #1 LSU * Mar 24, 2023 at Jacksonville	L	3-5	9	7-8-0	0-0-0	ARGENTA, Noa (L 1-2)	245	2:48
*Mar 18, 2023 NORTH ALABA *Mar 19, 2023 NORTH ALABA Mar 21, 2023 at #1 LSU *Mar 24, 2023 at Jacksonville	State w	7-4	9	8-8-0	0-0-0	GRIFFIN, Mas (W 1-1)	257	2:56
*Mar 19, 2023 NORTH ALABA Mar 21, 2023 at #1 LSU *Mar 24, 2023 at Jacksonville	AMA w	9-1	9	9-8-0	1-0-0	BARKER, Jess (W 3-1)	325	2:05
Mar 21, 2023 at #1 LSU *Mar 24, 2023 at Jacksonville	AMA w	7-6	9	10-8-0	2-0-0	WALKER, Brad (W 1-0)	278	5:07
* Mar 24, 2023 at Jacksonville	AMA w	17-8	9	11-8-0	3-0-0	GRIFFIN, Mas (W 2-1)	288	3:05
•	L	4-10	9	11-9-0	3-0-0	JANAK, Dilla (L 0-1)	9906	3:05
* Mar 25, 2023 at Jacksonville	e L	2-4	9	11-10-0	3-1-0	MACRAE, Cole (L 2-1)	211	2:36
	e L	2-17	7	11-11-0	3-2-0	BUSEY, Tate (L 1-1)	122	2:22
* Mar 26, 2023 at Jacksonville	e L	2-12	7	11-12-0	3-3-0	CHRISTENSEN (L 1-1)	282	2:20
Mar 28, 2023 ARKANSAS ST	TATE L	7-10	9	11-13-0	3-3-0	GRIFFIN, Mas (L 2-2)	348	3:25
Mar 29, 2023 ULM	L	3-5	9	11-14-0	3-3-0	HALEY, Jack (L 0-1)	285	3:15
* Mar 31, 2023 QUEENS	W	15-2	7	12-14-0	4-3-0	BARKER, Jess (W 4-1)	212	2:02
* Apr 01, 2023 QUEENS	W	7-5	9	13-14-0	5-3-0	GREGSON, Tre (W 1-2	298	2:45
* Apr 02, 2023 QUEENS	L	4-11	9	13-15-0	5-4-0	CHRISTENSEN (L 1-2)	255	2;48
* Apr 06, 2023 at LIBERTY	L	2-4	9	13-16-0	5-5-0	BARKER, Jess (L 4-2)	936	2:44
* Apr 07, 2023 at LIBERTY	L	6-11	9	13-17-0	5-6-0	WINDHAM, Pay (L 0-1)	789	3:12
* Apr 08, 2023 at LIBERTY	W	9-3	9	14-17-0	6-6-0	CHRISTENSEN (W 2-2)	942	3:24
Apr 11, 2023 UA-PINE BLU	VV	15-3	7	15-17-0	6-6-0	FENTON, Cade (W 1-1)	188	2;32
* Apr 14, 2023 at North Florid	**	5-0	9	16-17-0	7-6-0	BARKER, Jess (W 5-2)	259	2:11
*Apr 15, 2023 at North Florid	FF w	5-9	9	16-18-0	7-7-0	WINDHAM, Pay (L 0-2)	-	2:38
* Apr 15, 2023 at North Florid	FF w		9	16-19-0	7-8-0	CHRISTENSEN (L 2-3)	239	2:26

02-24-23 at Springfield, Mo.
Score by Innings 1 2 3 4 5 6 7 8 9 10 11 12 13 14 R H E
Central Arkansas 0 0 2 0 4 0 3 0 0 0 0 0 1 0 - <b>10 11 2</b>
Missouri State 3 0 2 0 0 1 0 3 0 0 0 0 1 1 - <b>11 14 3</b>
WP-Bassham,C. (1-0) LP-GRIFFIN, Mason (0-1) T-5:20 A-535
HR UCA - JOHNSON, Kolby (1), CYR, Dylan (2)
HR MOST - Nivens, S. (3)
, ()
02-25-23 at Springfield, Mo.
Score by Innings
Score by Innings         1         2         3         4         5         6         7         8         9         R         H         E           Central Arkansas         0         0         1         0         0         1         1         0         -         3         9         0
Missouri State 0 0 0 0 4 0 0 0 X - <b>4 7 0</b>
WP-Thompson,B. (2-0) Save-Youngbrandt(2) LP-BARKER, Jesse (1-1) T-2:41 A-
HR MOST - Cratic, C. (2), Hull, M. (1), Stewart, Z. (1)
02-26-23 at Springfield, Mo.
Score by Innings
Score by Innings         1         2         3         4         5         6         7         8         9         R         H         E           Central Arkansas         0         0         0         0         0         1         0         -         1         4         0
Missouri State 0 0 1 0 1 0 0 0 X - <b>2 3 0</b>
WP-Minton, H. (1-0) Save-Bradley, G.(1) LP-ARGENTA, Noah (1-1) T-2:31 A-451
HR UCA - STURGEÓN, Drew (3)
HR MOST - Rodriguez, N. (3)
Feb 28, 2023 at Conway, Ark.
Score by Innings         1         2         3         4         5         6         7         8         9         R         H         E           MEMPHIS         0         5         2         1         0         0         0         0         0         -         8         11         1
Central Arkansas 0 1 1 2 0 0 0 0 2 0 - <b>6 8 2</b>
WP-GREEN III, GLENN (2-0) Save-KENDRICK, DALTON(2) LP-FENTON, Cade (0-1)
HR MEM - BASKIN, AUSTIN (3), SKINNER, BRAYLAND (2)
HR UCA - CYR, Dylan (3)
• • •

# **2023 LINESCORES**

Mar 25, 2023 at Jacksonville, Fla.

```
Mar 04, 2023 at Conway, Ark.
Score by Innings
ILLINOIS STATE

        Score by Innings
        1
        2
        3
        4
        5
        6
        7
        8
        9
        R
        H
        E

        ILLINOIS STATE
        0
        0
        0
        0
        1
        0
        0
        0
        0
        0
        0
        0
        0
        0
        0
        0
        0
        0
        0
        0
        0
        0
        0
        0
        0
        0
        0
        0
        0
        0
        0
        0
        0
        0
        0
        0
        0
        0
        0
        0
        0
        0
        0
        0
        0
        0
        0
        0
        0
        0
        0
        0
        0
        0
        0
        0
        0
        0
        0
        0
        0
        0
        0
        0
        0
        0
        0
        0
        0
        0
        0
        0
        0
        0
        0
        0
        0
        0
        0
        0
        0
        0
        0
        0
        0
        0
        0
        0
        0
        0

WP-BUSEY, Tate (1-0) LP-Dale, Elijah (1-2) T-2:40 A-0
HR ILS - Stenger, Blake (2)
HR UCA - KING, Mason (1), JOHNSON, Kolby (2)
Mar 04, 2023 at Conway, Ark.
Score by Innings 1 2 3 4 5 6 7 8 9 10 R H E

ILLINOIS STATE 0 2 0 0 2 0 0 2 0 2 - 8 10 2

Central Arkansas 0 2 0 1 0 2 0 1 0 0 - 6 6 0

WP-Mabee, Cameron (1-1) LP-GREGSON, Trent (0-2) T-3 A-311

HR ILS - Rasmussen, Auggie (3), Nichols, Greg (4), Pacella, Daniel (5)
HR UCA - HAFLEY, Evan (3)
Mar 05, 2023 at Conway, Ark.

        Score by Innings
        1
        2
        3
        4
        5
        6
        7
        8
        9
        R
        H
        E

        ILLINOIS STATE
        6
        0
        0
        1
        0
        0
        2
        1
        0
        1
        1
        1
        1
        1
        1
        1
        1
        1
        1
        1
        1
        1
        1
        1
        1
        1
        1
        1
        1
        1
        1
        1
        1
        1
        1
        1
        1
        1
        1
        1
        1
        1
        1
        1
        1
        1
        1
        1
        1
        1
        1
        1
        1
        1
        1
        1
        1
        1
        1
        1
        1
        1
        1
        1
        1
        1
        1
        1
        1
        1
        1
        1
        1
        1
        1
        1
        1
        1
        1
        1
        1
        1
        1
        1
        1
        1
        1
        1
        1
        1

WP-MACRAE, Coleman (2-0) Save-CHRISTENSEN, Charlie(1) LP-Kubiatowicz, Erik (1-1 /
HR ILS - Rasmussen, Auggie (3), Nichols, Greg (4), Pacella, Daniel 2 (6)
HR UCA - JOHNSON, Kolby (3), HAFLEY, Evan (3), MENDOLIA, AJ 2 (2), LEONARD, Tanner
Mar 07, 2023 at Little Rock, Ark.

        Score by Innings
        1
        2
        3
        4
        5
        6
        7
        8
        9
        R
        H
        E

        Central Arkansas
        0
        0
        2
        0
        0
        0
        0
        2
        7
        0

        Little Rock
        0
        0
        2
        0
        0
        0
        0
        3
        5
        0

        WP-WEATHERLEY (1-0)
        LP-LAUFMAN, Oliver (0-1)
        T-2:23
        A-148

Mar 10, 2023 at Conway, Ark.
HR UCA - HAFLEY, Evan (5)
Mar 11, 2023 at Conway, Ark.
Score by Innings 1 2 3 4 5 6 7 8 9 R H E
UT MARTIN 0 0 0 0 0 0 0 1 0 - 1 8 0
Central Arkansas 0 4 2 0 4 0 0 1 X - 11 15 1
WP-BARKER, Jesse (2-1) LP-ARMSTRONG, Jordan (1-2) T-2:45 A-205
HR UCA - KING, Mason (2), HAFLEY, Evan 2 (6)
 Mar 12, 2023 at Conway, Ark.
Score by Innings 1 2 3 4 5 6 7 8 9 R H E
UT MARTIN 0 1 2 0 0 2 0 0 0 - 5 11 3
Central Arkansas 0 1 0 0 0 0 1 1 - 3 6 1
WP-PETRY, Seth (1-1) Save-CLEVELAND, Campbell(3) LP-ARGENTA, Noah (1-2) T-:
HR UCA - BOWMAN, Reid
 Mar 14, 2023 at Jonesboro, Ark.
Mar 17, 2023 at Conway, Ark.

Score by Innings

1 2 3 4 5 6 7 8 9 R H E

North Alabama

0 0 1 0 0 0 0 0 0 0 1 6 2

Central Arkansas

0 0 0 0 3 2 3 1 X - 9 11 3

WP-BARKER, Jesse (3-1) LP-Justus Agosto (1-3) T-2:05 A-325

HR UCA - JOHNSON, Kolby
  Mar 18, 2023 at Conway, Ark.
Score by Innings 1 2 3 4 5 6 7 8 9 R H E
North Alabama 0 1 1 0 0 1 0 0 3 - 6 7 1
Central Arkansas 0 0 0 0 0 0 0 6 1 - 7 9 1
WP-WALKER, Brady (1-0) LP-Cade Barnett (0-1) T-5:07 A-278
HR UNA - Kyle Machado (2)
HR UCA - FLAGG, Connor (1)
    Mar 19, 2023 at Conway, Ark.
  Mar 21, 2023 at Baton Rouge, La.
  Mar 24, 2023 at Jacksonville, Fla.
     Score by Innings
Central Arkansas

        Score by Innings
        1
        2
        3
        4
        5
        6
        7
        8
        9
        R
        H
        E

        Central Arkansas
        0
        0
        1
        0
        0
        0
        0
        0
        2
        6
        1

        Jacksonville
        0
        0
        0
        1
        2
        X
        4
        4
        0

        WP-L. Alley (2-0)
        Save-C. Lotito(6)
        LP-MACRAE, Coleman (2-1)
        T-2:36
        A-211
```

```
Mar 25, 2023 at Jacksoniville, ria.

Score by Innings 1 2 3 4 5 6 7 R H E

Central Arkansas 1 0 0 0 0 1 0 - 2 4 1

Jacksonville 2 6 0 4 5 0 X - 17 14 1

WP-C. Graham (2-2) LP-BUSEY, Tate (1-1) T-2:22 A-122
HR UCA - KING, Mason (3)
HR JU - K. Armstrong 3 (13), DeLamielleur (2)
Mar 26, 2023 at Jacksonville, Fla
HR JU - K. Armstrong 3 (16)
Mar 28, 2023 at Conway, Ark.

        Score by Innings
        1
        2
        3
        4
        5
        6
        7
        8
        9
        R
        H
        E

        Arkansas State
        0
        0
        0
        5
        0
        0
        5
        0
        1
        8
        0

        Central Arkansas
        0
        0
        1
        0
        0
        0
        2
        7
        9
        3

        WP-Butts, Arlon (2-1)
        LP-GRIFFIN, Mason (2-2)
        T-3:25
        A-348

HR UCA - JOHNSON, Kolby (5), FLAGG, Connor (2)
  Mar 29, 2023 at Conway, Ark.
 Mar 31, 2023 at Conway, Ark.
 Apr 01, 2023 at Conway, Ark.
 Apr 02, 2023 at Conway, Ark.
 Score by Innings 1 2 3 4 5 6 7 8 9 R H E
Queens 1 5 2 0 0 0 0 2 1 - 11 18 1
Central Arkansas 0 1 2 1 0 0 0 0 - 4 9 2
WP-Zach Kelly (1-4) Save-Kei Yamagishi(1) LP-CHRISTENSEN, Charlie (1-2) T-2;48
HR QU - Dillon Lewis (5)
   Apr 06, 2023 at Lynchburg, Va.
   Score by Innings 1 2 3 4 5 6 7 8 9 R H E

Central Arkansas 2 0 0 0 0 0 0 0 0 0 - 2 2 0

LIBERTY 1 1 0 0 2 0 0 X - 4 9 2

WP-HORN, G. (4-2) Save-CARTER, T.(2) LP-BARKER, Jesse (4-2) T-2:44 A-936
  Apr U7, 2023 at Cyntenbury, va.

Score by Innings 1 2 3 4 5 6 7 8 9 R H E

Central Arkansas 1 0 0 0 0 0 2 0 3 - 6 10 0

LIBERTY 1 0 0 5 0 5 0 0 X - 11 14 3

WP-GAINEY, G. (4-1) LP-WINDHAM, Payton (0-1) T-3:12 A-789

HR UCA - JOHNSON, Kolby (6)
   Apr 08, 2023 at Lynchburg, Va.

    Score by Innings
    1
    2
    3
    4
    5
    6
    7
    8
    9
    R
    H

    Central Arkansas
    0
    0
    0
    0
    2
    3
    4
    0
    0
    9
    8

    LIBERTY
    0
    0
    3
    0
    0
    0
    0
    0
    0
    0
    0
    0

   WP-CHRISTENSEN, Charlie (2-2) Save-JANAK, Dillan(2) LP-ERICKSON, D. (1-1) 1
   Apr 11, 2023 at Conway, Ark.
   Apr 14, 2023 at Jacksonville, Fla.
   Apr 14, 2023 at Jacksonville, Fla.
Score by Innings 1 2 3 4 5 6 7 8 9 R H E
Central Arkansas 0 2 0 0 0 2 0 1 0 - 5 12 2
North Florida 0 0 0 0 0 0 0 0 - 0 5 1
WP-BARKER, Jesse (5-2) LP-HOLDEN, P. (3-4) T-2:11 A-259
HR UCA - JOHNSON, Kolby (7)
   Apr 15, 2023 at Jacksonville, Fla.
  Apr 15, 2023 at Jacksonville, Fia.

Score by Innings 1 2 3 4 5 6 7 8 9 R H E

Central Arkansas 0 0 1 0 0 0 0 4 0 - 5 7 2

North Florida 0 0 8 0 0 0 0 1 X - 9 12 2

WP-MADONNA, D. (5-2) LP-WINDHAM, Payton (0-2) T-2:38 A-0

HR UCA - JOHNSON, Kolby (8), CYR, Dylan (6)

HR UNF - ESQUIVEL, G. (6), LEINENBACH, D (2)
    Apr 15, 2023 at Jacksonville, Fla.

        Score by Innings
        1
        2
        3
        4
        5
        6
        7
        8
        9
        R
        H
        E

        Central Arkansas
        0
        0
        0
        0
        0
        0
        0
        0
        5
        5
        0

        North Florida
        2
        0
        0
        2
        0
        0
        1
        2
        8
        0

        WP-BOROSKI, C. (2-6)
        Save-BOLTON, L.(3)
        LP-CHRISTENSEN, Charlie (
```

# **2023 STATISTICS**

#### 2023 CENTRAL ARKANSAS BASEBALL Overall Statistics for Central Arkansas (as of Apr 17, 2023) (All games Sorted by Batting avg)

Record: 16-19 Home: 12-7 Away: 4-12 ASUN: 7-8

Player	avg	gp-gs	ab	r	h	2b	3b	hr	rbi	tb	slg%	bb	hp	so	gdp	ob%	sf	sh	sb-att	ро	а	е	fld%
MENDOLIA, AJ	.342	35-35	114	29	39	5	0	4	25	56	.491	28	5	17	1	.486	1	4	6-8	132	28	3	.982
BOWMAN, Reid	.340	33-29	106	22	36	7	0	2	17	49	.462	8	5	33	0	.405	2	4	3-7	40	73	5	.958
FLAGG, Connor	.333	18-7	33	8	11	1	0	2	9	18	.545	4	0	2	1	.395	1	0	2-3	72	6	0	1.000
WILLIAMS, Avery	.333	7-1	6	2	2	1	0	0	1	3	.500	2	1	2	0	.556	0	0	0-0	3	2	1	.833
LEONARD, Tanner	.315	35-35	108	18	34	3	0	1	15	40	.370	21	4	30	2	.434	3	4	12-20	61	64	6	.954
JOHNSON, Kolby	.302	34-34	139	36	42	9	2	8	30	79	.568	16	3	30	0	.386	0	0	3-7	82	3	1	.988
STURGEON, Drew	.288	28-28	111	25	32	7	2	5	24	58	.523	11	7	20	2	.382	2	2	6-6	67	0	1	.985
CYR, Dylan	.267	28-24	86	16	23	6	1	6	14	49	.570	7	5	40	2	.357	0	3	2-2	27	1	3	.903
KING, Mason	.266	31-30	128	15	34	6	0	4	25	52	.406	8	0	26	1	.309	0	1	9-13	15	35	6	.893
SELDOMRIDGE, Kade	.253	27-19	75	11	19	2	2	1	13	28	.373	11	4	20	1	.370	2	1	8-10	52	2	4	.931
HAFLEY, Evan	.244	34-33	123	19	30	8	0	7	20	59	.480	12	4	33	3	.329	1	0	0-0	70	1	1	.986
ARGENTA, Noah	.217	24-23	69	15	15	5	0	1	11	23	.333	12	2	21	0	.341	2	3	7-7	171	20	2	.990
MONROE, Tyler	.182	15-4	22	8	4	1	1	0	2	7	.318	2	0	5	0	.250	0	0	2-2	3	0	1	.750
SELDOMRIDGE, Hayden	.167	10-6	18	0	3	0	0	0	3	3	.167	1	3	10	0	.304	1	1	0-0	52	5	1	.983
ANGUS, Jack	.125	9-3	16	3	2	0	0	0	1	2	.125	1	1	4	1	.222	0	0	1-1	25	0	0	1.000
MCLAUGHLIN, Jack	.118	11-4	17	1	2	0	0	0	1	2	.118	3	0	7	1	.238	1	1	0-0	25	4	0	1.000
HARRIS, Trey	.250	10-0	4	2	1	0	0	0	1	1	.250	0	0	2	0	.250	0	0	0-1	0	0	0	.000
Totals	.280	35	1175	230	329	61	8	41	212	529	.450	147	44	302	15	.376	16	24	61-87	904	276	43	.965
Opponents	.261	35	1174	210	306	63	5	36	187	487	.415	171	36	291	10	.366	19	10	31-45	907	302	44	.965

LOB - Team (269), Opp (297). DPs turned - Team (15), Opp (20). CI - Team (1), SELDOMRIDGEH 1. IBB - Team (1), JOHNSON, Kol 1, Opp (3). Picked off - KING, Mason 2, STURGEON, Dr 1, HARRIS, Trey 1, LEONARD, Tan 1, BOWMAN, Reid 1.

#### (All games Sorted by Earned run avg)

Player	era	w-l	app gs	cg	sho	sv	ip	h	r	er	bb	so	2b	3b	hr l	b/avg	wp	hp	bk s	fa s	sha
WALKER, Brady	0.00	1-0	8 0	0	0/0	0	6.2	3	1	0	4	11	0	0	0	.125	2	0	0	0	0
DEROUIN, Taylo	0.00	0-0	1 0	0	0/0	0	1.0	0	0	0	1	2	0	0	0	.000	0	0	0	0	0
HALEY, Jack	2.45	0-1	1 1	0	0/0	0	3.2	3	2	1	2	0	0	0	0	.231	1	1	0	0	1
BARKER, Jesse	2.56	5-2	9 9	2	1/1	0	56.1	42	17	16	19	62	9	1	6	.199	3	4	1	1	1
GRIFFIN, Mason	3.38	2-2	9 0	0	0/0	0	13.1	10	5	5	13	17	3	0	1	.213	2	1	0	1	2
MACRAE, Coleman	3.94	2-1	10 1	0	0/0	0	16.0	15	9	7	10	18	3	0	2	.238	0	4	1	1	0
GREER, Lucas	4.15	0-0	5 2	0	0/0	0	13.0	10	12	6	10	21	2	0	1	.217	3	2	2	2	0
PARLIN, Bryce	4.22	0-0	8 0	0	0/0	0	10.2	16	5	5	3	8	5	0	2	.340	0	1	0	1	0
NELSON, Spencer	4.50	0-0	7 0	0	0/0	0	8.0	13	4	4	0	8	5	1	0	.351	0	1	0	0	0
JANAK, Dillan	4.56	0-1	11 0	0	0/0	2	23.2	26	13	12	11	17	8	1	2	.292	0	0	0	3	1
LAUFMAN, Oliver	4.71	0-1	10 2	0	0/0	0	21.0	29	23	11	9	20	5	1	3	.319	4	3	0	2	1
GREGSON, Trent	5.16	1-2	14 1	0	0/0	1	29.2	29	20	17	19	31	5	1	4	.250	3	4	1	1	1
BUSEY, Tate	6.39	1-1	10 3	0	0/1	2	25.1	22	21	18	22	18	4	0	5	.237	4	2	0	0	2
WINDHAM, Payton	7.16	0-2	7 4	0	0/0	0	16.1	19	19	13	15	13	1	0	3	.292	3	5	1	1	0
CHRISTENSEN, Charlie	8.10	2-3	9 5	0	0/0	1	30.0	45	29	27	11	19	6	0	3	.349	1	1	1	3	1
ARGENTA, Noah	9.60	1-2	5 4	0	0/0	0	15.0	8	16	16	18	17	4	0	1	.157	6	2	0	1	0
FENTON, Cade	10.03	1-1	6 3	0	0/0	0	11.2	16	14	13	4	9	3	0	3	.327	3	5	0	2	0
Totals	5.08	16-19	35 35	2	2/1	6	301.1	306	210	170	171	291	63	5	36	.261	35	36	7	19	10
Opponents	5.48	19-16	35 35	1	1/1	9	302.1	329	230	184	147	302	61	8	41	.280	35	44	3	16	24

PB - Team (3), ARGENTA, Noa 3, Opp (4). Pickoffs - Team (3), HALEY, Jack 1, FLAGG, Conno 1, JANAK, Dilla 1, Opp (6). SBA/ATT - ARGENTA, Noa (18-29), FLAGG, Conno (8-11), BARKER, Jess (9-9), SELDOMRIDGEH (6-7), GREGSON, Tre (5-6), BUSEY, Tate (2-5), CHRISTENSEN (2-4), WINDHAM, Pay (1-4), MACRAE, Cole (3-4), JANAK, Dilla (3-3), PARLIN, Bryc (2-2), GREER, Lucas (1-2), LAUFMAN, Oli (1-2), GRIFFIN, Mas (1-1), FENTON, Cade (0-1).

# **2023 ASUN STATISTICS**

#### 2023 CENTRAL ARKANSAS BASEBALL

Statistics Summary for Central Arkansas (as of Apr 17, 2023)
(ASUN games only)

Record: 7-8 Home: 5-1 Away: 2-7 ASUN: 7-8

Date	Opponent		Score
*3/17	NORTH ALABAMA	W	9-1
*3/18	NORTH ALABAMA	W	7-6
*3/19	NORTH ALABAMA	W	17-8
*3/24	at Jacksonville	L	2-4
*3/25	at Jacksonville	L	2-17
*3/26	at Jacksonville	L	2-12
*3/31	QUEENS	W	15-2
*4/1	QUEENS	W	7-5
*4/2	QUEENS	L	4-11
*4/6	at LIBERTY	L	2-4
*4/7	at LIBERTY	L	6-11
*4/8	at LIBERTY	W	9-3
*4/14	at North Florida	W	5-0
*4/15	at North Florida	L	5-9
*4/15	at North Florida	L	0-5

			_					_					
Player		gp-gs	ab	r	h	2b	3b	hr	rbi		hbp	so	sb-att
BOWMAN, Reid	.360	15-15	50	14	18	4	0	1	10	5	2	18	2-3
STURGEON, Drew	.333	13-13	51	10	17	4	1	2	12	2	5	9	3-3
HAFLEY, Evan	.300	15-15	50	8	15	6	0	1	5	5	2	14	0-0
JOHNSON, Kolby	.276	15-15	58	12	16	3	0	4	15	6	2	9	1-2
MENDOLIA, AJ	.275	15-15	51	11	14	3	0	1	6	11	2	7	1-1
FLAGG, Connor	.273	8-1	11	1	3	0	0	1	2	0	0	0	0-0
LEONARD, Tanner	.267	15-15	45	7	12	0	0	0	6	9	0	16	3-6
KING, Mason	.254	15-15	63	6	16	2	0	1	12	4	0	17	6-8
SELDOMRIDGE, Ka	.241	11-8	29	4	7	0	1	0	3	7	1	6	3-3
ARGENTA, Noah	.237	14-14	38	9	9	3	0	1	9	7	0	8	3-3
CYR, Dylan	.227	9-6	22	3	5	1	0	2	3	2	1	9	0-0
MONROE, Tyler	.188	7-3	16	5	3	1	0	0	1	1	0	4	1-1
HARRIS, Trey	.500	6-0	2	2	1	0	0	0	1	0	0	1	0-1
MCLAUGHLIN, Jack	.250	4-0	4	0	1	0	0	0	0	0	0	2	0-0
WILLIAMS, Avery	.000	4-0	2	0	0	0	0	0	0	0	1	0	0-0
ANGUS, Jack	.000	1-0	0	0	0	0	0	0	0	0	0	0	0-0
Totals	.278	15	492	92	137	27	2	14	85	59	16	120	23-31
Opponents	.292	15	496	98	145	29	3	16	91	65	15	98	11-18

LOB - Team (121), Opp (126). DPs turned - Team (4), Opp (7). Picked off - HARRIS, Trey 1, KING, Mason 1.

Player	era	w-I	арр	gs	cg	sh	sv	ip	h	r	er	bb	so
WALKER, Brady	0.00	1-0	3	0	0	0	0	2.0	2	0	0	2	3
GRIFFIN, Mason	1.17	1-0	5	0	0	0	0	7.2	3	1	1	6	7
BARKER, Jesse	2.08	3-1	5	5	2	1	0	34.2	24	9	8	10	31
GREGSON, Trent	4.82	1-0	6	0	0	0	0	9.1	7	5	5	8	8
LAUFMAN, Oliver	4.82	0-0	4	0	0	0	0	9.1	13	8	5	3	7
JANAK, Dillan	4.91	0-0	6	0	0	0	2	14.2	18	8	8	5	11
MACRAE, Coleman	4.91	0-1	4	0	0	0	0	3.2	5	4	2	2	5
PARLIN, Bryce	7.20	0-0	4	0	0	0	0	5.0	7	4	4	1	3
CHRISTENSEN, Cha	11.34	1-3	5	5	0	0	0	16.2	30	23	21	11	10
BUSEY, Tate	13.50	0-1	2	2	0	0	0	7.1	8	11	11	6	2
NELSON, Spencer	13.50	0-0	2	0	0	0	0	2.0	7	3	3	0	2
WINDHAM, Payton	14.09	0-2	4	3	0	0	0	7.2	16	16	12	9	7
FENTON, Cade	27.00	0-0	2	0	0	0	0	2.0	5	6	6	2	2
Totals	6.34	7-8	15	15	2	1	2	122.0	145	98	86	65	98
Opponents	4.72	8-7	15	15	1	1	4	124.0	137	92	65	59	120

PB - Team (2), ARGENTA, Noa 2, Opp (1). Pickoffs - Team (1), JANAK, Dilla 1, Opp (2). SBA/ATT - ARGENTA, Noa (10-16), BARKER, Jess (4-4), WINDHAM, Pay (0-3), JANAK, Dilla (3-3), CHRISTENSEN (1-2), LAUFMAN, Oli (1-2), GREGSON, Tre (1-2), FLAGG, Conno (1-2), BUSEY, Tate (0-1), GRIFFIN, Mas (1-1).

Score by innings	1	2	3	4	5	6	7	8	9	Total
Central Arkansas	8	6	7	12	13	13	15	14	4	92
Opponents	13	17	18	11	13	13	3	6	4	98

Win-loss breakouts: Day 4-6; Night 3-2; vs Left 2-2; vs Right 5-6; 1-run games 1-0; 2-run games 1-2; 5+run games 5-5; Extra inns 0-0; Shutouts 1-1. Current streak: Lost 2; Longest winning streak: 3; Longest losing streak: 3. Attendance: Home 1656 (avg 276); Away 3780 (avg 472); Total 5436 (avg 388).

# **2023 STATISTICS**

#### 2023 CENTRAL ARKANSAS BASEBALL Team Game-by-Game for Central Arkansas (as of Apr 17, 2023) Batting (All games)

Date	Opponent	ab	r	h	rbi	2b	3b	hr	tb	bb	ibb	sb	cs	hbp	sac	sf	gdp	k	ро	а	е	lob	avg
Feb 17	SOUTHEAST MISSOUR	33	3	8	3	2	1	2	18	2	0	1	1	1	0	0	1	10	27	7	3	6	.242
Feb 18	SOUTHEAST MISSOUR	32	3	9	3	3	0	0	12	1	0	0	0	1	1	0	0	9	27	2	1	8	.262
Feb 19	SOUTHEAST MISSOUR	37	13	16	11	4	2	2	30	3	0	3	0	1	1	1	0	4	27	10	1	6	.324
Feb 21	at Vanderbilt	30	5	6	4	0	0	0	6	2	0	3	1	0	1	1	0	16	27	8	1	2	.295
02-24-23	at Missouri State	46	10	11	8	3	0	2	20	15	0	6	5	1	2	1	1	16	40	9	2	13	.281
02-25-23	at Missouri State	35	3	9	2	5	0	0	14	1	0	1	0	1	0	0	1	14	24	3	0	7	.277
02-26-23	at Missouri State	30	1	4	1	1	0	1	8	1	0	1	0	1	0	0	1	13	24	5	0	4	.259
Feb 28	MEMPHIS	35	6	8	5	2	0	1	13	5	0	2	1	2	0	0	0	6	27	9	2	9	.255
Mar 04	ILLINOIS STATE	35	4	10	3	2	0	2	18	3	0	8	0	1	0	0	1	8	27	13	1	9	.259
Mar 04	ILLINOIS STATE	33	6	6	6	0	0	1	9	2	0	1	1	1	3	1	0	12	30	7	0	4	.251
Mar 05	ILLINOIS STATE	39	22	15	20	1	1	5	33	8	0	2	0	5	0	0	0	5	27	9	1	6	.265
Mar 07	at Little Rock	29	2	7	2	0	0	0	7	4	0	0	1	1	1	0	2	8	24	11	0	6	.263
Mar 10	UT MARTIN	38	10	14	9	1	0	1	18	8	1	4	1	2	0	1	0	7	27	8	2	13	.272
Mar 11	UT MARTIN	37	11	15	11	1	0	3	25	4	0	2	1	4	1	0	0	9	27	10	1	11	.282
Mar 12	UT MARTIN	34	3	6	3	0	0	1	9	3	0	0	0	1	1	0	1	9	27	12	1	9	.275
Mar 14	at Arkansas State	32	7	9	7	2	0	1	14	4	0	3	2	1	1	1	0	8	27	5	2	5	.276
*Mar 17	NORTH ALABAMA	32	9	11	7	2	0	1	16	12	0	1	3	1	1	0	0	4	27	4	3	13	.279
*Mar 18	NORTH ALABAMA	30	7	9	7	0	0	1	12	8	0	1	0	2	2	1	1	12	27	10	1	12	.280
*Mar 19	NORTH ALABAMA	42	17	18	17	5	0	3	32	7	0	1	0	1	2	1	0	7	27	12	0	12	.290
Mar 21	at LSU	31	4	5	4	2	1	1	12	5	0	0	1	0	0	1	0	9	24	9	3	6	.284
*Mar 24	at Jacksonville	30	2	6	2	0	0	0	6	5	0	0	1	1	1	0	1	13	24	4	1	8	.281
*Mar 25	at Jacksonville	25	2	4	1	0	0	1	7	2	0	0	0	0	0	0	0	9	18	4	1	4	.277
*Mar 26	at Jacksonville	29	2	8	2	1	0	1	12	1	0	0	1	0	0	0	0	9	18	4	0	7	.276
Mar 28	ARKANSAS STATE	33	7	9	7	1	0	2	16	6	0	0	0	1	1	0	1	7	27	7	3	7	.276
Mar 29	ULM	32	3	8	3	1	0	1	12	5	0	0	1	1	0	1	1	8	27	16	2	9	.275
*Mar 31	QUEENS	33	15	16	14	4	1	1	25	4	0	0	0	4	1	0	0	3	21	6	0	9	.283
*Apr 01	QUEENS	35	7	12	7	4	0	2	22	0	0	4	1	0	0	1	0	5	27	6	2	5	.286
*Apr 02	QUEENS	32	4	9	4	1	0	0	10	4	0	0	0	0	1	1	0	4	27	11	2	7	.285
*Apr 06	at LIBERTY	30	2	2	2	1	0	0	3	5	0	2	1	0	0	0	0	14	24	3	0	6	.279
*Apr 07	at LIBERTY	39	6	10	6	1	0	1	14	1	0	4	0	2	0	1	0	11	24	5	0	10	.278
*Apr 08	at LIBERTY	36	9	8	6	1	0	0	9	7	0	7	0	1	2	1	0	13	27	7	1	11	.276
Apr 11	UA-PINE BLUFF	32	15	17	15	3	1	1	25	6	0	1	2	2	0	1	0	4	21	9	2	8	.283
*Apr 14	at North Florida	35	5	12	5	4	0	1	19	1	0	2	1	1	0	0	1	5	27	6	2	5	.285
*Apr 15	at North Florida	32	5	7	5	2	0	2	15	2	0	0	0	2	1	1	2	5	24	14	2	6	.283
*Apr 15	at North Florida	32	0	5	0	1	1	0	8	0	0	1	0	1	0	0	0	6	24	11	0	6	.280
Totals		1175	230	329	212	61	8	41	529	147	1	61	26	44	24	16	15	302	904	276	43	269	.280

# CAREER STATISTICS

# 2023 CENTRAL ARKANSAS BASEBALL Individual Season/Career Summary for Central Arkansas (as of Apr 17, 2023) (All games Sorted by Batting avg)

Record: 16-19 Home: 12-7 Away: 4-12 ASUN: 7-8

WALKER, Brady DEROUIN, Taylo HALEY, Jack BARKER, Jesse GRIFFIN, Mason MACRAE, Coleman GREER, Lucas PARLIN, Bryce NELSON, Spencer JANAK, Dillan LAUFMAN, Oliver GREGSON, Trent BUSEY, Tate WINDHAM, Payton CHRISTENSEN, Charlie ARGENTA, Noah FENTON, Cade Totals Opponents	Player	Totals Opponents	Player MENDOLIA, AJ BOWMAN, Reid FLAGG, Connor WILLIAMS, Avery LEONARD, Tanner JOHNSON, Kolby STURGEON, Drew CYR, Dylan KING, Mason SELDOMRIDGE, Kade HAFLEY, Evan ARGENTA, Noah MONROE, Tyler SELDOMRIDGE, Hayden ANGUS, Jack MCLAUGHLIN, Jack
0.00 0.00 2.45 2.56 3.34 4.15 4.22 4.50 4.50 6.39 7.16 8.10 9.60 9.60 9.60	ERA	.250 .280 .261	Avg 342 342 333 333 333 333 333 333 244 266 268 267 268 268 267 268
1-0 0-0 0-0 0-1 0-1 0-1 0-1 0-1 0-1 0-1	¥ ⊢	10-0 35-35 35-35	G-GS 35-35 33-39 18-79 7-1 7-1 35-35 34-34 28-28 28-24 31-30 27-19 34-33 24-23 11-4
35 35 35 35	App	1175 1174	AB 114 1108 108 1108
333 34 54 63 4 63 4 63 6 6 6 6 6 6 6 6 6 6 6 6 6	GS C	230	200 <b>7</b> 200 70 200
100000000000000000000000000000000000000	S S	329	22 2 3 3 4 4 2 4 2 2 2 3 3 4 4 2 2 2 3 3 4 4 2 2 2 2
100000000000000000000000000000000000000	က် လူ	0.0	
ψω 00 - 0 N - 0 N 0 0 0 0 0 0 0 0 0 0 0 0	SEASON Sv	5 8 0	28EASON 7 0 0 0 0 0 0 0 0 0 0 0 0 0 0 0 0 0 0 0
6.2 1.0 56.1 13.1 16.0 13.0 10.0 23.2 24.0 25.1 16.1 15.0 15.0 15.0 16.1 16.1 16.1 16.1	₹	0 36	Z Z Z 444400000000000000000000000000000
3306 10 10 10 10 10 10 10 10 10 10 10 10 10	All gar	1 212 187	RBI 17 25 17 17 17 18 18 19 10 11 11 11 11 11 11 11 11 11 11 11 11
10 10 17 17 18 19 19 19 19 19 19 19 19 19 19 19 19 19	nes So	0 147 171	BBH 28 28 28 28 28 28 28 28 27 21 21 21 22 24 24 25 26 27 27 27 27 27 27 27 27 27 27 27 27 27
100 100 100 100 100 100 100 100 100 100	rted by	0 36	0 2 0 0 4 4 4 4 4 4 4 4 4 4 4 4 4 4 4 4
100 100 100 100 100 100 100 100 100 100	y Eam BB	2 302 291	30 30 30 30 30 30 30 30 30 30 30 30 30 3
11 62 62 17 18 8 8 8 8 8 8 13 13 13 19 9 9 9	(All games Sorted by Earned run avg.)  H R ER BB SO E	0-1 61-87 31-45	56-Att 6-8 3-8 0-0 17-20 17-20 9-13 8-10 0-0 1-1
2.08 7.080 7.283 3.34 4.15 5.566 8.27 8.20 8.20 8.20	avg) ERA	.179	Avg 294 295 209 209 375 303 279 244 246 244 253 244 253 2182 2182 2182 2182 2182 2182 2182 218
2-2-3 2-3 2-3 2-3 2-3 2-3 2-3 2-3 2-3 2-	¥.	43-15	G-GS 125-123 125-123 125-123 125-123 13-1 73-69 197-178 126-123 49-26 31-30 27-19 34-33 73-70 15-4
13 31 31 31 31 31 31 31 31 31 31 31 31 3	App	(J)	3 426 5 196 6 196 6 221 1 8 689 3 421 6 114 6 114 6 112 8 75 9 75 9 75 9 75 123 9 75 9 75 123 123 123 123 123 124 127 128 129 129 129 129 129 129 129 129 129 129
00000000000000000000000000000000000000	GS	6	77 77 77 77 77 77 77 77 77 77 77 77 77
000000000000000000000000000000000000000	S S	1 10	R H 5 124 7 49 7 49 7 49 7 124 1 28 1 192 1 198 1
000000000000000000000000000000000000000	ठ	0	
00-000000000000000000000000000000000000	CAREER Sv	0 0	CAREER 2B 3B 1 1 1 1 1 1 1 1 1 1 1 1 1 1 1 1 1 1
13.0 129.2 13.0 13.0 13.0 13.0 13.0 147.2 16.1 15.0 15.0	₹	2	H 00000571488845000000000000000000000000000000000
11 127 10 11 10 11 11 11 11 11 11 11 11 11 11	±	10	RBI 61 26 27 27 27 27 27 27 27 27 27 27 27 27 27
41669 4864 4864 4864 4864 4864 4864 4864 4	ZD	2	8B 7 12 27 27 27 13 13 13 13 13 2 2 3 3 2 2 2 3 3 2 2 3 3 3 2 3
416213273144567563303 41621327314567563303	я Я	N	16 16 16 16 17 16 17 18 18 18 18 18 18 18 18 18 18 18 18 18
28 1 1 1 3 5 5 1 6 8 3 3 3 1 1 1 3 3 5 7 1 6 8 8 8 8 8 8 8 8 8 8 8 8 8 8 8 8 8 8	BB	23	SO S 81 81 52 26 33 59 1157 20 20 20 20 20 33 33 69
38 1 1 3 3 5 4 2 1 3 3 7 3 7 3 8 4 1 1 3 3 7 3 8 4 1 1 3 8 4 1 1 3 8 4 1 1 1 1 1 1 1 1 1 1 1 1 1 1 1 1 1 1	SO	13-17	9-12 9-13 9-13 0-0 19-29 19-13 19-29

# **2023 GAME HIGHS**

At bats:

#### TEAM GAME HIGHS

#### Batting

At bats: at Missouri State (02-24-23) Runs scored: vs ILLINOIS STATE (Mar 05, 2023) vs North Alabama (Mar 19, 2023) vs ILLINOIS STATE (Mar 05, 2023) at Missouri State (02-25-23) vs North Alabama (Mar 19, 2023) Hits: 18 RBIs: Doubles: vs Southeast Missouri (Feb 19, 2023) Triples: vs ILLINOIS STATE (Mar 05, 2023) Home runs: Total bases: vs ILLINOIS STATE (Mar 05, 2023) Walks: 15 at Missouri State (02-24-23) at Vanderbilt (Feb 21, 2023) at Missouri State (02-24-23) Strikeouts: 16 16 vs ILLINOIS STATE (Mar 04, 2023) Sac hits: 3 Sac flies: (16 times ) vs ILLINOIS STATE (Mar 04, 2023) Stolen bases: vs ILLINOIS STATE (Mar 05, 2023) Hit by pitch: at Missouri State (02-24-23) at Missouri State (02-24-23) vs UT MARTIN (Mar 10, 2023) Caught stealing: Runners LOB:

vs North Alabama (Mar 17, 2023) 13 at Little Rock (Mar 07, 2023) Hit into DP: at North Florida (Apr 15, 2023)

#### Fielding

- at Missouri State (02-24-23) Putouts: vs ULM (Mar 29, 2023) Assists: 16 Errors: (4 times) at Little Rock (Mar 07, 2023) Passed balls: at Jacksonville (Mar 25, 2023) at North Florida (Apr 15, 2023)

DPs turned: vs UT MARTIN (Mar 12, 2023)

#### Pitching

Innings pitched: 13.1 at Missouri State (02-24-23) at Jacksonville (Mar 25, 2023) Runs allowed: Earned runs: at Jacksonville (Mar 25, 2023) Walks allowed: vs Arkansas State (Mar 28, 2023) Strikeouts: at Missouri State (02-24-23) vs Queens (Apr 02, 2023) Hits allowed: 18 Doubles allowed: 6 vs Southeast Missouri (Feb 17, 2023) Triples allowed: (5 times) vs ILLINOIS STATE (Mar 05, 2023) Homers allowed: at Jacksonville (Mar 25, 2023) Wild pitches: at Missouri State (02-24-23) Hit batters: (4 times)

#### INDIVIDUAL GAME HIGHS

#### Batting

BOWMAN, Reid at Missouri State (02-24-23) Runs scored: MENDOLIA, AJ vs North Alabama (Mar 19, 2023) Hits: HAFLEY, Evan vs Queens (Mar 31, 2023) ARGENTA, Noah vs North Alabama (Mar 19, 2023) KING, Mason at Missouri State (02-25-23) 6 RBIs: Doubles: HAFLEY, Evan vs Queens (Mar 31, 2023) Triples: (8 times) Home runs: MENDOLÍA, AJ vs ILLINOIS STATE (Mar 05, 2023) HAFLEY, Evan vs UT MARTIN (Mar 11, 2023) HAFLEY, Evan vs Queens (Mar 31, 2023) STURGEON, Drew at Missouri State (02-24-23) Total bases: Walks: 3 ARGENTA, Noah vs North Alabama (Mar 17, 2023) MENDOLIA, AJ vs Arkansas State (Mar 28, 2023) Strikeouts: Sac hits: 2 MENDOLÍA, AJ vs ILLINOIS STATE (Mar 04, 2023) Sac flies: 1 (16 times )

Stolen bases: (4 times) SELDOMRIDGE, Kade vs MEMPHIS (Feb 28, 2023) Hit by pitch:

LEONARD, Tanner vs UT MARTIN (Mar 11, 2023) STURGEON, Drew vs Queens (Mar 31, 2023) Caught stealing: LEONARD, Tanner at Missouri State (02-24-23) JOHNSON, Kolby vs UT MARTIN (Mar 11, 2023) Runners LOB:

#### Fielding

FLAGG, Connor at Arkansas State (Mar 14, 2023) Putouts: BOWMAN, Reid at North Florida (Apr 15, 2023) Assists: BARKER, Jesse vs North Alabama (Mar 17, 2023) Errors: MACRAE, Coleman vs Queens (Apr 02, 2023) ARGENTA, Noah at Little Rock (Mar 07, 2023) ARGENTA, Noah at Jacksonville (Mar 25, 2023) ARGENTA, Noah at North Florida (Apr 15, 2023) Passed balls:

#### Pitching

BARKER, Jesse at North Florida (Apr 14, 2023) Innings pitched: 9.0 -BUSEY, Tate at Jacksonville (Mar 25, 2023) BUSEY, Tate at Jacksonville (Mar 25, 2023) ARGENTA, Noah at Missouri State (02-26-23) Runs allowed: Earned runs: Walks allowed: GREER, Lucas at Missouri State (02-24-23) Strikeouts: Hits allowed: CHRISTENSEN, Charlie vs North Alabama (Mar 19, 2023)

Doubles allowed: GREGSON, Trent vs Southeast Missouri (Feb 17, 2023) NELSON, Spencer vs Queens (Apr 01, 2023) 3

Triples allowed: 1 (5 times)

BARKER, Jesse at Missouri State (02-25-23) BUSEY, Tate at Missouri State (02-24-23) Homers allowed: Wild pitches: ARGENTA, Noah at Missouri State (02-26-23) Hit batters: FENTON, Cade at Little Rock (Mar 07, 2023)

#### **ASUN CONFERENCE 2023 PRESEASON POLL**

1. Liberty (10)	191
2. Kennesaw State (2)	173
3. Florida Gulf Coast (2)	161
4. Lipscomb	142
5. Eastern Kentucky	134
6. Stetson	117
7. Jacksonville State	116
8. Jacksonville	114
9. North Florida	90
10. Central Arkansas	84
11. Austin Peay	60
12. North Alabama	34
13. Bellarmine	29
14 Queens	25



# **UCA PITCHING STAFF:**

#### #39 - Jesse Barker



JR • RHP 6-2 • 200 Benton, Ark. Benton HS

#### #39 BARKER, Jesse - 9 appearances (All games)

Date	Opponent	GS	IP	Н	R	ER	BB	SO	2B	3B	HR	WP	BK	HBP	IBB	Score	W-L	Sv	ERA	NP
Feb 18	SÖUTHEAST MISSOU	*	5.2	3	0	0	2	9	0	0	0	0	0	0	0	3-0	1-0	0	0.00	90
02-25-2	23 at Missouri State	*	4.2	7	4	4	3	8	1	Õ	3	Ō	Ō	Ō	Ō	3-4	1-1	Ō	3.48	98
Mar 04		*	6.0	4	4	4	1	6	0	0	1	0	0	1	0	6-8	1-1	0	4.41	93
Mar 11	UT MARTIN	*	5.1	4	0	0	3	8	1	0	0	1	0	0	0	11-1	2-1	0	3.32	109
Mar 17	NORTH ALABAMA	*	6.1	5	1	0	3	5	1	0	0	1	0	0	0	9-1	3-1	0	2.57	97
Mar 24	at Jacksonville	*	7.0	3	2	2	3	7	1	1	0	0	1	0	0	2-4	3-1	0	2.57	113
Mar 31	QUEENS	*	7.0	4	2	2	1	9	2	0	2	0	0	0	0	15-2	4-1	0	2.57	89
Apr 06	at LIBERTY	*	5.1	7	4	4	3	5	2	0	0	1	0	1	0	2-4	4-2	0	3.04	100
Apr 14	at North Florida	*	9.0	5	0	0	0	5	1	0	0	0	0	2	0	5-0	5-2	0	2.56	106
Totals		9	56.1	42	17	16	19	62	9	1	6	3	1	4	0	56-24	5-2	0	2.56	-

Year	era	w-l	арр	gs	cg	sho	sv	ip	h	r	er	bb	so	2b	3b	hr	bf	bavg	wp	hbp	bk	sfa	sha
2020	6.00	0-0	2	0	0	0/0	0	3.0	3	3	2	2	1	0	0	1	15	.250	1	1	0	0	0
2021	22.50	0-0	3	0	0	0/0	0	2.0	6	5	5	0	3	1	0	3	12	.545	0	0	0	1	0
2022	5.27	2-7	16	11	1	1/1	2	68.1	76	43	40	18	55	19	0	8	299	.277	4	2	0	0	5
2023	2.56	5-2	9	9	2	1/1	0	56.1	42	17	16	19	62	9	1	6	236	.199	3	4	1	1	1
TOTAL	4.37	7-9	30	20	3	2/2	2	129.2	127	68	63	39	121	29	1	18	562	.250	8	7	1	2	6

#### #16 - Tate Busey



SO • RHP
6-1 • 180

Pea Ridge, Ark.
Pea Ridge HS

Mai
Mai
Mai
Mai
Apr
Toti

#### #16 BUSEY, Tate - 10 appearances (All games)

ale	Opponent	us	IP.	п	r.	EK	DD	30	2D	JD.	пк	WP	DN	прг	IDD	Score	VV-L	٥v	EKA	MP
eb 18	SÖUTHEAST MISSOU		3.1	0	0	0	0	2	0	0	0	0	0	0	0	3-0	0-0	1	0.00	54
2-24-23	at Missouri State	*	3.0	6	5	5	4	3	2	0	1	3	0	0	0	10-11	0-0	1	7.11	78
1ar 04	ILLINOIS STATE-1		4.0	0	0	0	3	2	0	0	0	0	0	0	0	4-3	1-0	1	4.35	54
1ar 07	at Little Rock		0.0	0	0	0	1	0	0	0	0	0	0	0	0	2-3	1-0	1	4.35	5
10 nar	UT MARTIN		4.0	3	2	1	4	4	0	0	0	1	0	0	0	10-6	1-0	1	3.77	83
14 1ar	at Arkansas State		1.0	0	0	0	0	3	0	0	0	0	0	0	0	7-4	1-0	2	3.52	14
18 1ar	NORTH ALABAMA	*	5.2	3	3	3	3	1	1	0	1	0	0	1	0	7-6	1-0	2	3.86	86
1ar 25	at Jacksonville	*	1.2	5	8	8	3	1	1	0	2	0	0	0	0	2-17	1-1	2	6.75	47
1ar 29	ULM		0.2	1	1	1	1	1	0	0	1	0	0	1	0	3-5	1-1	2	6.94	21
pr 11	UA-PINE BLUFF		2.0	4	2	0	3	1	0	0	0	0	0	0	0	15-3	1-1	2	6.39	47
otals		3	25.1	22	21	18	22	18	4	0	5	4	0	2	0	63-58	1-1	2	6.39	-

Year	era	W-	app	gs	cg	sho	SV	ip	h	r	er	bb	SO	2b	3b	hr	bf	bavg	wp	hbp	bk	sfa	sha
2021	4.50	0-2	14	5	0	0/0	0	22.0	25	12	11	13	19	4	0	0	101	.287	3	0	0	0	1
2023	4.35	1-0	4	1	0	0/1	1	10.1	6	5	5	8	7	2	0	1	45	.162	3	0	0	0	0
TOTAL	4.45	1-2	18	6	0	0/1	1	32.1	31	17	16	21	26	6	0	1	146	.250	6	0	0	0	1

#### #35 - Charlie Christensen



FR • RHP 6-5 • 180 Olathe, Kan. Blue Valley SW

#### #35 CHRISTENSEN, Charlie - 9 appearances (All games)

Date	Opponent					LIV	טט	00	20	JD	1111	***		"	טטו	OCOLE	***-L	٠v	LIVA	141
Feb 28	MÉMPHIS		5.0	6	3	3	0	3	1	0	0	1	0	1	0	6-8	0-0	0	5.40	76
Mar 05	ILLINOIS STATE		5.1	8	3	3	0	5	2	0	2	0	1	0	0	22-10	0-0	1	5.23	78
Mar 10	UT MARTIN		2.0	0	0	0	0	1	0	0	0	0	0	0	0	10-6	1-0	1	4.38	19
Mar 12	UT MARTIN		1.0	1	0	0	0	0	0	0	0	0	0	0	0	3-5	1-0	1	4.05	12
Mar 19	NORTH ALABAMA	*	4.1	10	5	5	1	3	1	0	0	0	0	0	0	17-8	1-0	1	5.60	71
Mar 26	at Jacksonville	*	1.1	5	5	5	2	2	0	0	1	0	0	0	0	2-12	1-1	1	7.58	41
Apr 02	QUEENS	*	1.2	6	6	5	2	1	0	0	0	0	0	0	0	4-11	1-2	1	9.15	42
Apr 08	at LIBERTY	*	5.0	4	3	2	4	2	1	0	0	0	0	0	0	9-3	2-2	1	8.06	90
Apr 15	at North Florida	*	4.1	5	4	4	2	2	1	0	0	0	0	0	0	0-5	2-3	1	8.10	72
Totals		5	30.0	45	29	27	11	19	6	0	3	1	1	1	0	73-68	2-3	1	8 10	_

# **UCA PITCHING STAFF:**

#### #21 - Cade Fenton

#### #21 FENTON, Cade - 6 appearances (All games)



SR • RHP
6-3 • 220

Prairie Grove, AR
Hutchison CC


Bet 28
Mar 07
Mar 14
Mar 25
Apr 11

Totals

	Date Feb 28	Opponent MEMPHIS	GŞ *	<b>IP</b> 2.0	Н 5	<b>R</b> 5	ER 5	<b>BB</b> 0	<b>so</b> 1	<b>2B</b> 1	3B 0	HR 2	<b>WP</b> 0	<b>вк</b> 0	<b>HBP</b> 0	<b>IBB</b> 0	Score 6-8	<b>W-L</b> 0-1	<b>Sv</b> 0	ERA 22.50	NP 34
	Mar 07	at Little Rock	*	3.1	3	2	2	1	1	1	0	0	0	0	3	0	2-3	0-1	0	11.81	44
	Mar 14	at Arkansas State		1.0	0	0	0	1	1	0	0	Ó	1	0	Ó	0	7-4	0-1	Ó	9.95	16
	Mar 25	at Jacksonville		1.0	4	5	5	1	1	0	0	1	0	0	1	0	2-17	0-1	0	14.73	34
?	Apr 11	UA-PINE BLUFF	*	3.1	3	1	0	0	4	1	0	0	1	0	1	0	15-3	1-1	0	10.12	71
•	Apr 15	at North Florida-1		1.0	1	1	1	1	1	0	0	0	1	0	0	0	5-9	1-1	0	10.03	24
	Totals		3	11 2	16	14	13	4	q	3	0	3	3	0	5	0	37-44	1-1	0	10.03	

Year er	a	w-l	арр	gs	cg	sho	sv	ip	h	r	er	bb	so	2b	3b	hr	bf	bavg	wp	hbp	bk	sfa	sha
2022 7.6	8	1-2	14	10	0	0/0	0	36.1	43	34	31	24	29	4	2	6	181	.295	4	6	0	1	4
2023 10.0	3	1-1	6	3	0	0/0	0	11.2	16	14	13	4	9	3	0	3	60	.327	3	5	0	2	0
TOTAL 8.2	5	2-3	20	13	0	0/0	0	48.0	59	48	44	28	38	7	2	9	241	.303	7	11	0	3	4

#### #15 - Trent Gregson



JR • RHP 5-10 • 170 Longview, TX. Spring Hill HS

#### #15 GREGSON, Trent - 14 appearances (All games)

Date	Opponent	GŞ	, IP	Ä	Ŗ	EŖ	BB	so	2B	3B	HR	WP	BĶ	HBP	IBB	Score	W-L	Sy	ERA	NP
Feb 17	SOUTHEAST MISSOU		3.2	5	4	3	3	4	3	Ų	Ų	Ų	Ų	Ų	Ų	3-11	0-1	Ų	7.36	89
Feb 21	at Vanderbilt		2.2	3	3	3	0	1	1	0	1	0	0	1	0	5-4	0-1	1	8.53	38
02-24-23	at Missouri State		2.1	3	1	1	0	3	1	1	0	1	0	1	0	10-11	0-1	1	7.27	38
Feb 28	MEMPHIS		2.0	0	0	0	1	3	0	0	0	0	0	0	0	6-8	0-1	1	5.91	35
Mar 04	ILLINOIS STATE-2		3.1	5	4	4	2	7	0	0	2	1	0	0	0	6-8	0-2	1	7.07	74
Mar 12	UT MARTIN		2.2	3	2	1	4	2	0	0	0	0	0	0	0	3-5	0-2	1	6.48	61
Mar 18	NORTH ALABAMA		0.1	2	3	3	2	1	0	0	0	0	0	0	0	7-6	0-2	1	7.94	24
Mar 21	at LSU		3.0	3	1	0	1	3	0	0	0	0	1	1	0	4-10	0-2	1	6.75	55
Mar 24	at Jacksonville		1.0	0	0	0	0	2	0	0	0	1	0	0	0	2-4	0-2	1	6.43	15
Mar 26	at Jacksonville		2.0	1	1	1	2	1	0	0	1	0	0	1	0	2-12	0-2	1	6.26	42
Mar 29	ULM		0.2	0	0	0	0	0	0	0	0	0	0	0	0	3-5	0-2	1	6.08	6
Apr 01	QUEENS		4.0	1	0	0	1	3	0	0	0	0	0	0	0	7-5	1-2	1	5.20	51
Apr 06	at LIBERTY		1.0	1	0	0	2	1	0	0	0	0	0	0	0	2-4	1-2	1	5.02	28
Apr 15	at North Florida		1.0	2	1_	1	1_	0	0	0	0	0	0	0	0	0-5	1-2	1	5.16	26
Totals		1	29.2	29	20	17	19	31	5	1	4	3	1	4	0	60-98	1-2	1	5.16	-

rear	era	W-I	app	gs	cg	Sno	SV	ıp.	n	r	er	aa	50	ZD	3D	nr	Dī	bavg	wp	nop	DK	sta	sna
2021	9.39	0-2	17	1	0	0/0	1	23.0	28	26	24	18	24	5	0	4	114	.304	0	3	2	0	1
2022	4.30	6-4	22	2	0	0/0	4	60.2	54	29	29	18	80	15	1	4	257	.240	1	6	0	6	2
2023	5.16	1-2	14	1	0	0/0	1	29.2	29	20	17	19	31	5	1	4	142	.250	3	4	1	1	1
TOTAL	5.56	7-8	53	4	0	0/0	6	113.1	111	75	70	55	135	25	2	12	513	.256	4	13	3	7	4

#### #30 - Mason Griffin



JR • RHP
02-24
Mar 14
6-1 • 215
Mar 15
Rogers, Ark.
Arkansas Tech
Arkansas Tech

#### #30 GRIFFIN, Mason - 9 appearances (All games)

Date Feb 19	Opponent SOUTHEAST MISSOU	GS	<b>IP</b> 2.0	<b>H</b> 0	<b>R</b> 0	ER 0	<b>BB</b> 3	<b>so</b> 5	<b>2B</b> 0	<b>3B</b> 0	HR 0	<b>WP</b> 0	<b>BK</b> 0	<b>НВР</b> 0	<b>IBB</b> 0	Score 13-4	<b>W-L</b> 0-0	<b>Sv</b> 0	<b>ERA</b> 0.00	NP 53
02-24-23			0.1	2	1	1	1	1	0	0	0	1	0	0	0	10-11	0-1	0	3.86	14
Mar 14	at Arkansas State		1.0	2	1	- 1	- 1	0	1	0	1	0	0	0	0	7-4	1-1	0	5.40	20
Mar 19	NORTH ALABAMA		0.2	1	0	0	1	0	1	0	0	0	0	0	0	17-8	2-1	0	4.50	14
Mar 28	ARKANSAS STATE		2.1	3	2	2	2	4	0	0	0	1	0	0	0	7-10	2-2	0	5.68	53
Apr 01	QUEENS		2.1	1	1	1	2	1	0	0	0	0	0	1	0	7-5	2-2	0	5.19	43
Apr 06	at LIBERTY		1.2	1	0	0	0	5	1	0	0	0	0	0	0	2-4	2-2	0	4.35	30
Apr 08	at LIBERTY		1.0	0	0	0	2	0	0	0	0	0	0	0	0	9-3	2-2	0	3.97	21
Apr 15	at North Florida		2.0	0	0	0	1	1	0	0	0	0	0	0	0	0-5	2-2	0	3.38	22
Totals		0	13.1	10	-5	- 5	13	17	3	0	1	2	0	1	0	72-54	2-2	0	3 38	

#### #28 - Jack Haley



JR • LHP 5-10 • 170 Sherwood, AR Sylvan Hills HS

2021	7.20	1-0	11	0	0	0/0	0	10.0	10	8	8	5	7	2	1	1	45	.294	4	0	0	3	3
2022	8.27	1-3	19	2	0	0/0	0	32.2	48	31	30	20	22	8	0	9	168	.338	3	2	3	3	1
TOTAL	8.02	2-3	30	2	0	0/0	0	42.2	58	39	38	25	29	10	1	10	213	.330	7	2	3	6	4

Year	era	w-l	app	gs	cg	sho	SV	ip	h	r	er	bb	so	2b	3b	hr	bf	bavg	wp	hbp	bk	sfa	sha
2021	7.20	1-0	11	0	0	0/0	0	10.0	10	8	8	5	7	2	1	1	45	.294	4	0	0	3	3
2022	8.27	1-3	19	2	0	0/0	0	32.2	48	31	30	20	22	8	0	9	168	.338	3	2	3	3	1
TOTAL	8.02	2-3	30	2	0	0/0	0	42.2	58	39	38	25	29	10	1	10	213	.330	7	2	3	6	4

# **UCA PITCHING STAFF:**

#### #31 - Walker Immel



SO • RHP 5-10 • 175 Springdale, AR Har-Ber HS

Year	avg	gp-gs	ab	r	h	2b	3b	hr	rbi	tb	slg%	bl	b h	nbp	so	gdp	ob%	sf	sh	sb-att		ро	a	е	fld%
Year	era	w-l	арр	gs	cg	sho	sv	ip	h		r e	er	bb	so	2b	3b	hr		bf	bavg	wp	hbp	bk	sfa	sha
2022	31.50	0-0	3	0	0	0/0	0	2.0	5		7	7	6	1	0	0	0	1	6	.556	0	0	0	1	0
TOTAL	31.50	0-0	3	0	0	0/0	0	2.0	5		7	7	6	1	0	0	0	1	6	.556	0	0	0	1	0

IMMEL, Walker

#### #17 - Dylan Janak



SR • LHP 6-1 • 190 Sioux Falls, SD **Butler CC** 

at North Florida

# Date Opponent 02-24-23 at Missouri State Mar 11 UT MARTIN Mar 14 at Arkansas State Mar 19 NORTH ALABAMA Mar 21 at LSU Mar 28 ARKANSAS STATE Apr 02 QUEENS Apr 07 at LIBERTY Apr 08 at North Florida

#17 JANAK, Dillan - 11 appearances (All games)

Year	era	w-l	app	gs	cg	sho	SV	ip	h	r	er	bb	SO	2b	3b	hr	bf	bavg	wp	hbp	bk	sfa	sha
2021	8.51	2-4	14	4	0	0/0	0	30.2	47	32	29	10	24	9	2	6	144	.364	1	1	0	3	1
2022	13.50	0-1	12	1	0	0/0	0	15.1	25	23	23	7	13	5	0	3	80	.373	1	2	0	2	2
2023	4.56	0-1	11	0	0	0/0	2	23.2	26	13	12	11	17	8	1	2	104	.292	0	0	0	3	1
TOTAL	8.27	2-6	37	5	0	0/0	2	69.2	98	68	64	28	54	22	3	11	328	.344	2	3	0	8	4

#### #33 - Oliver Laufman



JR • RHP 6-2 • 210 Kirkland, WA **Edmonds Col.** 

#### #33 LAUFMAN, Oliver - 10 appearances (All games)

Date	Opponent	GS	, IP	H	ĸ	ΕĶ	ВĎ	δŲ	ZB	3B	нĶ	WP	BV L	1BY	IRR	Score	W-L	δy	EKA	NΡ
Feb 17	SÖUTHEAST MISSOU		1.2	3	5	- 1	2	1	0	0	0	0	0	0	0	3-11	0-0	0	5.40	43
Mar 07	at Little Rock		4.2	2	1	1	3	6	0	0	0	1	0	0	1	2-3	0-1	0	2.84	71
Mar 12	UT MARTIN		1.1	2	0	0	0	0	0	0	0	1	0	0	0	3-5	0-1	0	2.35	15
Mar 14	at Arkansas State	*	2.0	2	3	0	0	3	0	1	0	0	0	1	0	7-4	0-1	0	1.86	49
Mar 18	NORTH ALABAMA		2.1	- 1	0	0	0	3	1	0	0	0	0	1	0	7-6	0-1	0	1.50	32
Mar 21	at LSU	*	1.0	5	3	3	0	1	1	0	1	0	0	0	0	4-10	0-1	0	3.46	31
Mar 25	at Jacksonville		2.0	4	4	4	1	1	1	0	1	0	0	0	0	2-17	0-1	0	5.40	41
Mar 28	ARKANSAS STATE		1.0	2	3	1	1	2	1	0	0	0	0	0	0	7-10	0-1	0	5.62	23
Apr 07	at LIBERTY		0.1	- 1	- 1	1	1	0	0	0	0	1	0	0	0	6-11	0-1	0	6.06	12
Apr 15	at North Florida-1		4.2	7_	3	0	1_	3	1_	0	1_	1_	0	_1_	0	5-9	0-1	0	4.71	68
Totals		2	21.0	29	23	11	9	20	5	1	3	4	0	3	1	46-86	0-1	0	4.71	-

Teal	era	W-I	app	ys	cg	SIIO	51	ıp			eı	מט	50	ZIJ	งม	111	וט	Davy	wp	пър	DK	Sid	Sila
2022	6.75	0-0	13	3	0	0/0	0	26.2	30	20	20	7	16	6	0	4	113	.291	1	0	0	1	2
2023	4.71	0-1	10	2	0	0/0	0	21.0	29	23	11	9	20	5	1	3	106	.319	4	3	0	2	1
TOTAL	5.85	0-1	23	5	0	0/0	0	47.2	59	43	31	16	36	11	1	7	219	.304	5	3	0	3	3

#### #25 - Coleman MacRae



FR • RHP 6-2 • 200 Rogers, AR **Heritage HS** 

#### #25 MACRAE, Coleman - 10 appearances (All games)

Date	Opponent	GS	IP	н	ĸ	EK	BB	30	ZB	3B	HK	WP	BK H	IBP	IBB	Score	W-L	٥٧	EKA	NP
Feb 21	at Vanderbilt		1.2	0	0	0	3	2	0	0	0	0	0	0	0	5-4	1-0	0	0.00	38
02-25-23	at Missouri State		3.1	0	0	0	3	3	0	0	0	0	0	0	0	3-4	1-0	0	0.00	45
Mar 05	ILLINOIS STATE		3.2	6	3	3	0	3	0	0	2	0	0	1	0	22-10	2-0	0	3.12	54
Mar 10	UT MARTIN		1.0	2	2	2	0	2	2	0	0	0	1	1	0	10-6	2-0	0	4.66	24
Mar 14	at Arkansas State		1.0	1	0	0	0	1	0	0	0	0	0	0	0	7-4	2-0	0	4.22	11
Mar 17	NORTH ALABAMA		2.2	1	0	0	0	3	0	0	0	0	0	0	0	9-1	2-0	0	3.38	34
Mar 24	at Jacksonville		0.0	1	2	2	- 1	0	1	0	0	0	0	0	0	2-4	2-1	0	4.72	8
Mar 28	ARKANSAS STATE	*	1.2	1	0	0	2	2	0	0	0	0	0	1	0	7-10	2-1	0	4.20	45
Apr 02	QUEENS		1.0	2	2	0	0	2	0	0	0	0	0	1	0	4-11	2-1	0	3.94	25
Apr 08	at LIBERTY		0.0	1	0	0	1	0	0	0	0	0	0	0	0	9-3	2-1	0	3.94	11
Totals		1	16.0	15	9	7	10	18	3	0	2	0	1	4	0	78-57	2-1	0	3.94	-

# **UCA PITCHING STAFF:**

#### #12 - Spencer Nelson



JR • RHP 5-10 • 190 Lenexa, KS Fort Scott CC

#### #12 NELSON, Spencer - 7 appearances (All games)

Date Feb 17 Mar 11 Mar 14 Mar 28 Mar 29 Apr 01 Apr 07 Totals	Opponent SOUTHEAST MISSO UT MARTIN at Arkansas State ARKANSAS STATE ULM QUEENS at LIBERTY		<b>GS</b>	1P 2.1 0.2 0.2 1.1 1.0 1.2 0.1	10	3 0 0 0 1 0 0 0 2 1 4 1 3 2	ER 0 0 0 1 1 1 2	8B 0 0 0 0 0 0	\$0 4 1 1 0 0 2 0	2B 2 0 0 0 0 3 0	3B 0 0 0 0 0 0 1	HR 0 0 0 0 0 0	WF 0 0 0 0 0 0	) ) ) ) ) )	0 0 0 0 0 0 0 0	P II 1 0 0 0 0 0 0	0 3	Score 3-11 11-1 7-4 7-10 3-5 7-5 3-11 4-47	W-L 0-0 0-0 0-0 0-0 0-0 0-0 0-0	Sv 0 0 0 0 0 0 0 0 0 0 0 0 0 0 0 0 0 0 0	()	ERA 0.00 0.00 0.00 0.00 1.50 2.35 1.50	NP 45 8 15 22 17 31 18
Year	era	w-l	арр	gs	cg	sho	sv	ip	h	r	er	bb	so	2b	3b	hr	bf	bavg	wp	hbp	bk	sfa	sha
2022	10.80	0-0	7	0	0	0/0	0	8.1	13	10	10	3	4	0	4	3	43	.371	0	4	0	1	0
2023	4.50	0-0	7	0	0	0/0	0	8.0	13	4	4	0	8	5	1	0	38	.351	0	1	0	0	0
TOTAL	7.71	0-0	14	0	0	0/0	0	16.1	26	14	14	3	12	5	5	3	81	.361	0	5	0	1	0

#### #32 - Bryce Parlin




FR • RHP
6-3 • 190
Bentonville AR
Bentonville HS
Apr
Apr
Tot

#### #32 PARLIN, Bryce - 8 appearances (All games)

ate lar 04	Opponent ILLINOIS STATE-2	GS	IP 0.2	Н 1	<b>R</b> 0	ER 0	<b>BB</b> 0	<b>so</b> 2	2B 1	3B 0	HR 0	<b>WP</b> 0	<b>BK</b> 0	<b>HBP</b> 0	IBB 0	Score 6-8	<b>W-L</b> 0-0	<b>Sv</b> 0	ERA 0.00	NP 17
lar 11	UT MARTIN		1.0	2	0	0	0	0	0	0	0	0	0	0	0	11-1	0-0	0	0.00	15
lar 12	UT MARTIN		1.0	1	0	0	0	0	0	0	0	0	0	0	0	3-5	0-0	0	0.00	12
lar 19	NORTH ALABAMA		0.2	3	3	3	0	0	1	0	2	0	0	0	0	17-8	0-0	0	8.10	15
lar 25	at Jacksonville		1.0	0	0	0	0	2	0	0	0	0	0	0	0	2-17	0-0	0	6.23	18
lar 29	ULM		3.0	5	1	1	2	3	2	0	0	0	0	0	0	3-5	0-0	0	4.91	65
pr 02	QUEENS		1.2	3	1	1	0	0	1	0	0	0	0	0	0	4-11	0-0	0	5.00	23
pr 07	at LIBERTY		1.2	1	0	0	1	1	0	0	0	0	0	1	0	6-11	0-0	0	4.22	22
otals		0	10.2	16	-5	5	3	8	5	0	2	0	0	1	0	52-66	0-0	0	4.22	

#### #11 - Brady Walker



JR • LHP Feb. Mar. 5-11 • 195 Mar. Olathe, KS Mar. Olathe NW HS April 1 Total

#### #11 WALKER, Brady - Bapparances (All games)

	Company and	<b>33</b> .		Н	R	田	: :	80	20	æ	HE		BEK H		i		W.L	Er.	88	P
<b>b</b> 17	SÖUTHEAST MISSOU		1.0		D	0	a	a	a		D	D	0	a	a	3-11	0-0	a	0.00	•
ar 11	UT MARTIN		1.0	1	- 1	0	0	2	0	0	0	- 1	0	0	0	11-1	0-0	0	0.00	16
<b>= 14</b>	at Arkarese State		20	0	0	0	Q	5	a	0	0	0	0	Q	Q	7-4	0-0	a	0.00	31
ar 18	NORTH ALABAMA		0.2	1	0	0	- 1	1	0	0	0	0	0	0	0	7-6	1-0	C	0.00	18
- 25	ai Jacksowiile		0.1	1	0	0	- 1	a	a	0	D	- 1	0	a	a	2-17	1-0	a	0.00	16
ar 28	ARKANSAS STATE		0.0	0	0	0	2	0	0	0	0	0	0	0	0	7-10	1-0	0	0.00	12
<b>r</b> 07	at LIBERTY		1.0	0	0	0	Q	2	a	0	0	0	0	Q	Q	6-11	1-0	a	2.00	17
r 11	UA-PINE BLUFF		0.2	0	0	0	0	- 1	0	0	0	0	0	0	0	15-3	1-0	0	0.00	9
<del></del>		0	62	3	-1		4	11	_	_	_	-		-	_	58.63	1-0	_	0.00	_

Year	era	w-l	app	gs	cg	sho	sv	ip	h	r	er	bb	so	2b	3b	hr	bf	bavg	wp	hbp	bk	sfa	sha
2022	4.26	0-0	5	0	0	0/0	0	6.1	8	4	3	2	6	0	0	2	28	.308	1	0	0	0	0
2023	0.00	1-0	8	0	0	0/0	0	6.2	3	1	0	4	11	0	0	0	28	.125	2	0	0	0	0
TOTAL	2.08	1-0	13	0	0	0/0	0	13.0	11	5	3	6	17	0	0	2	56	.220	3	0	0	0	0

#### #18 - Payton Windham



JR • LHP 5-10 • 200 Maud, TX National Park CC

#### #18 WINDHAM, Payton - 7 appearances (All games)

Date	Opponent	GS	IP	Н	R	ER	BB	SO	2B	3B	HR	WP	BK	HBP	IBB	Score	W-L	Sv	ERA	NP
Feb 21	at Vanderbilt	*	4.2	1	1	0	3	1	0	0	0	2	0	1	0	5-4	0-0	0	0.00	71
02-26-23	at Missouri State		3.2	2	0	0	0	5	0	0	0	1	0	0	0	1-2	0-0	0	0.00	66
Mar 21	at LSU		0.1	0	2	1	3	0	0	0	0	0	0	0	0	4-10	0-0	0	1.04	17
Mar 26	at Jacksonville		1.0	3	3	3	1	1	0	0	1	0	0	2	0	2-12	0-0	0	3.72	31
Apr 01	QUEENS	*	1.0	3	3	2	3	1	0	0	1	0	0	0	0	7-5	0-0	0	5.06	37
Apr 07	at LIBERTY	*	3.1	6	5	5	3	3	1	0	0	0	1	2	0	6-11	0-1	0	7.07	70
Apr 15	at North Florida-1	*	2.1	4	5	2	2	2	0	0	1	0	0	0	0	5-9	0-2	0	7.16	55
Totals		4	16.1	19	19	13	15	13	1	0	3	3	1	5	0	30-53	0-2	0	7.16	-

# **UCA POSITION PLAYERS:**

#### #1 - Kolby Johnson



SR • OF 5-6 • 170 Pearland, TX Lutheran South

#### #1 JOHNSON, Kolby - 34 games (All games)

	Date	Opponent	Pos	AB	Ŗ	Ĥ	RBI	2B	3B	HŖ	BB	SB	CŞ	HBP	SAC	SF	GDP	Ķ	PO	Ą	Ē	Avg
	Feb 17	SÖUTHEAST MISSOU	*of	4	0	3	1	1	1	0	0	0	1	0	0	0	0	0	4	1	0	.750
	Feb 18	SOUTHEAST MISSOU	*of	4	0	0	1	0	0	0	0	0	0	0	0	0	0	3	3	0	0	.375
	Feb 19	SOUTHEAST MISSOU	*of	5	2	2	2	1	1	0	0	0	0	0	0	0	0	0	2	0	0	.385
	Feb 21	at Vanderbilt	*of	3	1	0	0	0	0	0	1	0	0	0	0	0	0	2	3	0	0	.312
	02-24-23	at Missouri State	*of	5	3	2	1	0	0	1	2	1	2	0	0	0	0	1	3	0	0	.333
	02-25-23	at Missouri State	*of	4	0	0	0	0	0	0	0	0	0	0	0	0	0	3	2	0	0	.280
	02-26-23	at Missouri State	*of	4	0	1	0	1	0	0	0	0	0	0	0	0	0	1	3	0	0	.276
	Mar 04	ILLINOIS STATE-1	*of	4	1	2	1	1	Ó	1	1	0	Ó	0	0	0	0	2	2	0	0	.303
	Mar 04	ILLINOIS STATE-2	*of	4	3	2	0	0	0	0	1	0	Ó	0	0	0	0	1	1	0	0	.324
ı	Mar 05	ILLINOIS STATE	*of	4	2	1	5	0	0	1	1	0	0	1	0	0	0	0	2	1	0	.317
	Mar 07	at Little Rock	*of	4	1	2	Õ	Õ	Õ	Ó	Ó	Õ	Õ	Ò	Õ	Õ	Õ	Õ	1	Ó	Õ	.333
	Mar 10	UT MARTIN	*of	4	3	1	Õ	1	Ō	Ō	2	1	Ō	Ō	Ō	Õ	Ö	Ō	1	Ō	Õ	.327
	Mar 11	UT MARTIN	*of	5	Ĭ	1	Õ	Ò	Õ	Õ	ō	Ó	Õ	Õ	Õ	Õ	Õ	Ž	Ò	Õ	Õ	.315
	Mar 12	UT MARTIN	*of	5	1	ż	Ŏ	Ŏ	Ŏ	Ŏ	Ŏ	Ŏ	Ŏ	Ŏ	Ŏ	Ŏ	Ŏ	1	4	Ŏ	Ŏ	.322
	Mar 14	at Arkansas State	*of	4	ż	1	ž	Ŏ	ŏ	ŏ	ĭ	Ŏ	ŏ	Ŏ	Ŏ	ŏ	ŏ	ż	1	ĭ	Ŏ	.317
	Mar 17	NORTH ALABAMA	*of	5	1	3	3	Ŏ	Ŏ	Ĭ	Ó	Ŏ	Ŏ	Ŏ	Ŏ	Ŏ	Ŏ	1	6	Ó	Ŏ	.338
	Mar 18	NORTH ALABAMA	*of	ă	Ò	Ŏ	ň	Ŏ	ň	Ò	ĭ	ň	ň	Ŏ	ň	ŏ	ŏ	Ò	ĭ	ň	Ŏ	.319
	Mar 19	NORTH ALABAMA	*of	5	ž	ž	ñ	ñ	ñ	ň	1	ň	ň	Õ	ñ	ñ	ň	ñ	À	ñ	ñ	.325
	Mar 21	at LSU	*of	ă	ñ	1	ň	1	ň	ň	'n	ň	ň	ň	ň	ň	ň	ň	1	ň	ň	.321
	Mar 24	at Jacksonville	*of	Ž.	ň	Ó	1	ń	ñ	ň	ň	ň	ň	ŏ	ň	ň	ň	ň	2	ň	ŏ	.306
	Mar 25	at Jacksonville	*of	2	ň	ň	'n	ň	ň	ň	1	ň	ň	ň	ň	ň	ň	ň	3	ň	ŏ	.299
	Mar 26	at Jacksonville	*of	7	ñ	1	ň	ñ	Õ	ň	'n	ñ	1	Ö	ñ	ň	ň	ñ	1	ñ	Ŏ	.297
	Mar 28	ARKANSAS STATE	*of	5	1	2	ž	ň	ň	1	ň	ň	'n	Õ	ň	ň	ň	ň	2	ñ	1	.302
	Mar 29	ULM	*of	5	'n	1	ń	ň	ň	'n	ñ	ñ	ň	Õ	ň	ň	ň	2	5	ñ	Ó	.297
	Mar 31	QUEENS	*of	1	2	- 1	1	ň	ň	ň	ň	ň	ň	1	ň	ň	ň	1	2	ñ	ŏ	.295
	Apr 01	QUEENS	*of	7	ń	2	2	1	ň	ň	ñ	ñ	ň	Ó	ñ	ň	ň	- 1	1	ñ	Ŏ	.303
	Apr 02	QUEENS	*of	7	1	1	7	1	0	ň	ň	ň	ň	ň	ň	ň	ň	2	2	0	ő	.303
	Apr 06	at LIBERTY	*of	7	- 1	'n	0	'n	0	ň	2	ň	ň	ñ	ň	ň	ň	1	3	0	Ö	.296
	Apr 07	at LIBERTY	*of	5	1	2	1	ň	ň	1	6	ň	ň	ň	ň	ň	ň	1	3	0	Õ	.300
	Apr 08	at LIBERTY	*of	2	1		4	0	0	1	1	0	0	1	0	0	Ŏ	2	2	0	0	.293
	Apr 11	UA-PINE BLUFF	*of	3	2	9	0	Ŭ	0	0	1	0	Ŏ	Ó	0	V	ď	4	2	0	0	.293
	Apr 11		*of	4	3	2	o o	1	V	1		Ŭ	0	•	Ŭ	0	V	1	0	Ŏ	0	.305
	Apr 14	at North Florida	*of	4	4	4	2	Ų	0	1	0	0	0	0	0	0	0	0	6	0	0	.303
	Apr 15	at North Florida-1		4	ı	1	2	Ü	Ü	ı	U	1	V	Ú	V	Ú	Ú	Ŭ		Ü	Ü	.304
	<u>Apr 15</u>	at North Florida	*of	420	20	40	20	9	<u>0</u>	<u>U</u>	40		4	<u>0</u> 3	0	0	<u> </u>	20	3	3	Ų.	.302
	Totals		34gs	139	36	42	30	9	2	8	16	3	4	3	U	U	U	30	82	3	1	.302

On base pct. .386 • Slugging pct. .568

Year	avg	gp-gs	ab	r	h	2b	3b	hr	rbi	tb	slg%	bb	hbp	so	gdp	ob%	sf	sh	sb-att	ро	а	е	fld%
2019	.242	51-43	161	20	39	10	1	0	9	51	.317	12	7	35	1	.322	0	5	6-9	85	5	2	.978
2020	.100	8-2	10	1	1	0	0	0	1	1	.100	0	0	6	0	.100	0	1	0-0	3	0	0	1.000
2021	.305	51-46	164	33	50	6	0	2	27	62	.378	17	9	32	2	.400	0	8	5-8	87	1	2	.978
2022	.279	53-53	215	43	60	9	2	2	17	79	.367	27	11	54	3	.386	1	5	8-11	113	2	1	.991
2023	.302	34-34	139	36	42	9	2	8	30	79	.568	16	3	30	0	.386	0	0	3-7	82	3	1	.988
TOTAL	.279	197-178	689	133	192	34	5	12	84	272	.395	72	30	157	6	.371	1	19	22-35	370	11	6	.984

#### **#7 - Tanner Leonard**



SO • IF 5-9 • 180 Searcy, AR Searcy HS

#### #7 LEONARD, Tanner - 35 games (All games)


Date Feb 17	Opponent SOUTHEAST MISSOU	Pos *2b	AB 4	<b>R</b> 0	H 1	RBI 0	2B ∩	3B 0	HR 0	<b>BB</b>	SB 1	cs 0	HBP S	AC ()	SF ()	GDP ()	<b>K</b> 3	P0 1	<b>A</b> 2	E 0	Avg .250
Feb 18	SOUTHEAST MISSOU	*2b	3	ñ	2	ŏ	1	ŏ	ŏ	ŏ	Ó	ň	ŏ	ŏ	Õ	ŏ	ŏ	ó	1	ŏ	.429
Feb 19	SOUTHEAST MISSOU	*2b	ă	1	1	ĭ	- i	ň	ň	ň	ň	ň	ň	ň	ň	ň	ň	ĭ	ż	ň	.364
Feb 21	at Vanderbilt	*2b	3	ż	3	Ó	Ó	ŏ	ŏ	ŏ	š	ŏ	ŏ	ŏ	ŏ	ŏ	ŏ	4	3	ĭ	.500
02-24-23		*2b	4	ō	2	ĭ	ŏ	ŏ	ŏ	ž	ŏ	3	ŏ	ŏ	ĭ	ŏ	ŏ	3	4	Ó	.500
02-25-23		*2b	3	ĭ	2	Ó	ŏ	Ŏ	ŏ	ī	ŏ	Õ	ŏ	Õ	Ó	ŏ	ĭ	Ŏ	i	Õ	.524
02-26-23	at Missouri State	*2b	3	Ó	ī	ŏ	ŏ	Ŏ	ŏ	Ó	ĭ	Ŏ	ŏ	ŏ	ŏ	ĭ	1	ĭ	3	ŏ	.500
Feb 28	MEMPHIS	*2b	5	0	0	Ó	0	0	0	0	0	0	0	0	0	0	0	1	2	1	.414
Mar 04	ILLINOIS STATE-1	*2b	4	0	1	Ó	0	0	0	0	2	0	Ó	0	0	0	1	2	1	0	.394
Mar 04	ILLINOIS STATE-2	*2b	3	0	1	0	0	0	0	1	0	1	0	0	0	0	1	1	2	0	.389
Mar 05	ILLINOIS STATE	*2b	4	3	2	2	1	0	1	0	0	0	1	0	0	0	1	1	0	0	.400
Mar 07	at Little Rock	*2b	3	0	2	0	0	0	0	0	0	0	0	0	0	0	1	2	4	0	.419
Mar 10	UT MARTIN	*2b	5	1	1	0	0	0	0	0	0	0	0	0	0	0	0	1	4	0	.396
Mar 11	UT MARTIN	*2b	2	1	0	1	0	0	0	1	1	0	2	0	0	0	1	1	2	0	.380
Mar 12	UT MARTIN _	*2b	4	Q	Q	Q	Ō	0	Ō	0	Q	0	Ō	0	Q	Ō	1	4	2	0	.352
Mar 14	at Arkansas State	*2b	2	1	1	1	0	0	0	1	1	0	0	0	1	Ō	1	2	2	0	.357
Mar 17	NORTH ALABAMA	*2b	3	1	1	1	Ō	0	Ō	2	Ō	1	Ō	0	Ō	0	1	Ō	2	1	.356
Mar 18	NORTH ALABAMA	*2b	2	1	Õ	Q.	Q.	0	Q.	2	Q	Õ	0	Õ	0	0	2	Ò	2	Õ	.344
Mar 19	NORTH ALABAMA	*2b	4	Ü	0	Ü	Ü	0	Ü	1	Ü	Ų	0	Ü	0	0	- 2	1	2	0	.323
Mar 21	at LSU	*2b	2	Ŏ	Ŏ	Ŏ	Ŏ	Ŏ	Ŏ	2	Ŏ	1	Q.	Q	Ŏ	Ŏ	1	3	3	Õ	.313
Mar 24	at Jacksonville	*2b	1	Ŏ	Ŭ	Ŏ	Ŏ	Õ	Ŭ	1	Ŏ	Ŏ	Ŏ	1	Ŏ	Ŏ	1	1	2	Ų	.309
Mar 25	at Jacksonville	*2b	2	Ŏ	Ŏ	Ŏ	Ŏ	Ŏ	ŭ	Ŏ	Ŏ	Ŏ	0	Ŏ	Ŏ	Ŏ	2	2	Ŏ	1	.300
Mar 26	at Jacksonville	*2b	3	Ŭ	Ŭ	Ŏ	Ŭ	0	Ŏ	Ų	Ŏ	Ŭ	Ŏ	Ų	Ŏ	Ŏ	- 1	1	Ų	0	.288
Mar 28	ARKANSAS STATE	*2b	2	Ŏ	Ŭ	Ų	Ŏ	0	Ŭ	1	Ŭ	Ŭ	Ų	1	Ų	Ŏ	1	5	- ]	0	.280
Mar 29	ULM QUEENS	*2b *2b	Ų	Q	Ų	1	Ŭ	0	Ŭ	2	Ŭ	Ŭ	0	Ų	1	Ŏ	Ŏ	7	- ]	0	.280
Mar 31	QUEENS	*2b	4	2	2	ာ	Ď.	0	V	,	Ŏ	1	Ŭ	1	Ŏ	V	Ų,	Ų,	1	0	.299
Apr 01 Apr 02	QUEENS	*2b	4	1	4	Ņ.	Ņ.	0	0	2	Ŋ	ļ	0	ñ	Ŋ	Ŋ	0	4	5	0	.309 .313
Apr 02	at LIBERTY	*2b	2	1	- 1	Ŭ	Ď.	0	V	2	Ŏ	Ü	Ŭ	0	Ŏ.	V	V	4	ာ	0	.313
Apr 06	at LIBERTY	*2b	3	Ŏ	1	V	Ŏ	0	V	Ŭ	Ŏ	0	Ŭ	Ü	Ŭ,	V	Ų,	ွ	V	0	.300
Apr 07 Apr 08	at LIBERTY	*2b	4	y	2	Ų	X	V	X	X	9	V	Ŋ.	V	X	X	5	ာ	Ď	Ŭ.	.305
Apr 11	UA-PINE BLUFF	*2b	3	4	2	2	Ŏ	0	Ŏ	1	0	0	Ŏ	0	ŏ	Ŏ	6	- 1	1	1	.316
Apr 14	at North Florida	*2b	3	Α.	5	4	X	ŏ	ŏ	Α.	X	1	Ŋ	N	X	X	1	2	- 1	4	.324
Apr 15	at North Florida-1	*2b	3	ň	1		ň	0	Õ	ň	ň		ő	1	ň	1		5	2	1	324
Apr 15	at North Florida	*2b	3	ŏ	Ó	Ŏ	ŏ	ŏ	ŏ	ŏ	Ŏ	Ď	ŏ	ó	Ő	ó	ŏ	1	1	ó	.324 .315
Totals	at 1401til 1 lollud	35gs	108	18	34	15	3	ň	Ť	21	12	8	4	4	3	2	30	61	64	6	.315
· otalo		0090	. 50	.0	0.1	.0	0	U				0	-	-	U	_	-00	01	0.1		.010

On base pct. .434 • Slugging pct. .370

Year	avg	gp-gs	ab	r	h	2b	3b	hr	rbi	tb	slg%	bb	hbp	so	gdp	ob%	sf	sh	sb-att	ро	а	е	fld%
2022	.292	38-34	113	21	33	10	0	2	16	49	.434	18	5	29	1	.409	1	5	7-9	48	74	4	.968
2023	.315	35-35	108	18	34	3	0	1	15	40	.370	21	4	30	2	.434	3	4	12-20	61	64	6	.954
TOTAL	.303	73-69	221	39	67	13	0	3	31	89	.403	39	9	59	3	.421	4	9	19-29	109	138	10	.961

# **UCA POSITION PLAYERS:**

#### #3 - Trey Harris



SR • OF 5-10 • 170 Little Rock, AR Crowder/Arkansas

#### #3 HARRIS, Trey - 10 games (All games)

Date	Opponent	Pos	AB	R	Н	RBI	2B	3B	HR	BB	SB	CS	HBP	SAC	SF	GDP	K	PO	Α	Е	Avg
Feb 28	MĖMPHIS	pr/dh	0	0	0	0	0	0	0	0	0	0	0	0	0	0	0	0	0	0	.00Ŏ
Mar 04	ILLINOIS STATE-2	pr/dh	1	0	0	0	0	0	0	0	0	0	0	0	0	0	1	0	0	0	.000
Mar 18	NORTH ALABAMA	pr	1	1	1	1	0	0	0	0	0	0	0	0	0	0	0	0	0	0	.500
Mar 21	at LSU	pr	0	0	0	0	0	0	0	0	0	0	0	0	0	0	0	0	0	0	.500
Mar 24	at Jacksonville	pr	0	0	0	0	0	0	0	0	0	- 1	0	0	0	0	0	0	0	0	.500
Mar 25	at Jacksonville	ph	1	0	0	0	0	0	0	0	0	0	0	0	0	0	1	0	0	0	.333
Apr 07	at LIBERTY	pr	0	0	0	0	0	0	0	0	0	0	0	0	0	0	0	0	0	0	.333
Apr 08	at LIBERTY	pr	0	1	0	0	0	0	0	0	0	0	0	0	0	0	0	0	0	0	.333
Apr 11	UA-PINE BLUFF	ph/dh	1	0	0	0	0	0	0	0	0	0	0	0	0	0	0	0	0	0	.250
Apr 14	at North Florida	pr	0	0	0	0	0	0	0	0	0	0	0	0	0	0	0	0	0	0	.250
Totals		0as	4	2	- 1	1	0	0	0	0	0	- 1	0	0	0	0	2	0	0	0	250

Year	avg	gp-gs	ab	r	h	2b	3b	hr	rbi	tb	slg%	bb	hbp	SO	gdp	ob%	sf	sh	sb-att	ро	а	е	fld%
2022	.173	33-15	52	9	9	0	0	2	9	15	.288	2	2	21	1	.232	0	3	13-16	37	0	0	1.000
2023	.250	10-0	4	2	1	0	0	0	1	1	.250	0	0	2	0	.250	0	0	0-1	0	0	0	.000
TOTAL	.179	43-15	56	11	10	0	0	2	10	16	.286	2	2	23	1	.233	0	3	13-17	37	0	0	1.000

#### #8 - Noah Argenta



SR • C/RHP 6-0 • 195 Fair Grove, MO **Butler CC** 

#### #8 ARGENTA, Noah - 25 games (All games)

17	Opponent SOUTHEAST MISSOU	Pos *C	<b>AB</b> 4	<b>R</b> 0	<b>H</b> 0	RBI 0	2B 0	3B 0	HR 0	<b>BB</b> 0	<b>SB</b> 0	cs 0	<b>НВР</b> 0	SAC 0	SF 0	GDP 0	<b>K</b> 1	<b>PO</b> 10	<b>A</b> 0	<b>E</b>	Avg .000
18	SOUTHEAST MISSOU	*c	4	1	2	0	0	Ô	0	0	0	0	0	0	Ó	0	1	12	0	0	.250
19	SOUTHEAST MISSOU	*n	Ó	Ó	ō	Õ	Õ	Õ	Õ	Õ	Õ	Õ	Õ	Õ	Õ	Õ	Ò	.0	ž	Õ	.250
4-23	at Missouri State	*p *c	š	ĭ	Ŏ	Ŏ	ŏ	Ŏ	ŏ	ŏ	Ŏ	Ŏ	ĭ	Ŏ	ŏ	Ŏ	ž	14	ī	Ŏ	.182
5-23	at Missouri State	*c	4	1	1	Õ	- Ĩ	Õ	Õ	Õ	Õ	Õ	Ó	Õ	Õ	Õ	2	11	1	Õ	.200
28	MEMPHIS	ph	1	Ó	Ó	ŏ	Ó	ŏ	ŏ	ŏ	ŏ	ŏ	ŏ	ŏ	ŏ	ŏ	1	Ö	Ó	ŏ	.188
04	ILLINOIS STATE-1	*C	ż	ĭ	ĭ	ŏ	ŏ	ŏ	ŏ	ĭ	š	ŏ	ĭ	ŏ	ŏ	ŏ	1	ă	ă	ŏ	.222
07	at Little Rock	*c	4	Ó	Ó	Ō	Õ	Õ	Ō	Ó	Ō	Õ	Ó	Ō	Õ	Ō	1	7	1	Ō	.182
10	UT MARTIN	*c	3	Õ	Õ	ĩ	Õ	Õ	Õ	Ž	- Ĭ	Õ	Õ	Õ	Õ	Õ	ż	11	Ó	Õ	.160
11	UT MARTIN	*c	š	ž	ĭ	1	ĭ	Ŏ	Ŏ	ī	Ó	Ŏ	ŏ	Ŏ	ŏ	Ŏ	1	. 9	Ĭ	ĭ	.179
17	NORTH ALABAMA	*c	Ĭ.	1	Ó	Ó	Ó	Õ	Õ	3	Õ	Õ	Õ	Ĭ.	Õ	Õ	Ò	8	Ó	Ò	.172
18	NORTH ALABAMA	*c	3	Ó	1	Õ	Õ	Ō	Õ	Õ	Õ	Õ	Õ	Ó	Õ	Õ	2	4	- Ĭ	Õ	.188
19	NORTH ALABAMA	*c	3	3	2	6	- Ĩ	Õ	- Ĭ	- Ĩ	Õ	Õ	Õ	Ĭ.	Ĭ.	Õ	ō	6	Ó	Õ	.229
21	at LSU	*c	3	Õ	1	Õ	Ó	Ō	Ó	1	Ō	Õ	Õ	Ó	Ó	Õ	1	7	Ō	1	.237
24	at Jacksonville	*č	4	Õ	1	Õ	Õ	Ō	Ŏ	Ó	Ŏ	Õ	Õ	Ŏ	Õ	Õ	2	7	Ŏ	Ó	.238
25	at Jacksonville	*c	2	0	1	0	0	0	0	0	0	0	0	0	Ó	0	1	5	0	0	.250
31	QUEENS	*c	3	2	2	Õ	- Ĩ	Õ	Õ	- Ĩ	Õ	Õ	Õ	Õ	Õ	Õ	Ò	7	2	Õ	.277
01	QUEENS	*c	4	ō	ō	Õ	Ó	Ō	Ō	Ó	1	Õ	Õ	Ō	Ō	Ō	Ō	9	ō	Ō	.255
02	QUEENS	*c	2	0	0	1	0	Ó	0	0	0	0	0	0	1	0	1	7	0	0	.245
06	at LIBERTY	*c	2	0	0	0	0	0	0	1	0	0	0	0	0	0	1	10	1	0	.236
07	at LIBERTY	*c	3	0	1	0	1	0	0	0	0	0	0	0	0	0	0	6	2	0	.241
08	at LIBERTY	*c	3	3	0	1	0	0	0	1	1	0	0	1	0	0	0	3	0	0	.230
14	at North Florida	*c	4	0	1	1	0	Ó	0	0	1	0	0	0	0	0	Ó	4	1	0	.231
15	at North Florida-1	*c	2	0	0	0	0	0	0	0	0	0	0	0	0	0	1	3	2	0	.224
15	at North Florida	*c	2	0	0	0	0	0	0	0	0	0	0	0	0	0	0	3	1	0	.217
ls		24qs	69	15	15	11	5	0	1	12	7	0	2	3	2	0	21	171	20	2	.217

On base pct. .341 • Slugging pct. .333

#### #8 ARGENTA, Noah - 5 appearances (All games)

Date Feb 19 02-26-23 Mar 05 Mar 12 <u>Mar 28</u> Totals	Opponent SOUTHEAST MISS at Missouri State ILLINOIS STATE UT MARTIN ARKANSAS STATE	OU	GS * * * * * * * *	6.0 4.1 0.0 3.0 1.2	H 1 1 0 4 2	R 2 2 4 3 5	2 2 4 3 5		1	0 3 9 0 3 2 7	2B 1 0 0 2 1	3B 0 0 0 0 0	HR 0 1 0 0 0	WP 1 3 0 2 0	0 0 0 0 0	HBP 1 1 0 0 0 2	0 0 0 0 0	22	core 3-4 1-2 2-10 3-5 -10 5-31	W-L 1-0 1-1 1-1 1-2 1-2	Sv 0 0 0 0 0	3.0 3.4 6.9 7.4 9.6	0 79 8 97 7 18 3 56 0 51
Year	avg	gp-gs	ab	r	h	2b	3b	hr	rbi	tb	slg%	bb	hbp	so	gdp	ob%	sf	sh	sb-att	ро	а	е	fld%
2022	.239	49-47	138	22	33	7	0	4	22	52	.377	20	17	48	0	.389	5	6	1-2	390	46	1	.998
2023	.217	24-23	69	15	15	5	0	1	11	23	.333	12	2	21	0	.341	2	3	7-7	171	20	2	.990
TOTAL	.232	73-70	207	37	48	12	0	5	33	75	.362	32	19	69	0	.374	7	9	8-9	561	66	3	.995

#### #9 - Reid Bowman



SO · IF 5-10 • 170 Little Rock, AR **LR Christian HS** 

#### #9 BOWMAN, Reid - 33 games (All games)

Date	Opponent	Pos	ΑŖ	R	H	RBI	2B	3B	HR	вв	SB		HBP	SAC	SF		K	PO 0	A O	6	4 Avg
Feb 17	SOUTHEAST MISSOU	ph/ss	- 1	Ų	1	0	0	0	0		0	0	Ü	0	0	0	0			0	1.000
Feb 18	SOUTHEAST MISSOU	*ss	4	- 1	5	ő	1	O.	0	Ŏ	Q	O.	0	0	0	0	0	Q	Q	- 1	.600
Feb 19	SOUTHEAST MISSOU	*ss	5	7	4		0	Ų.		Q	1	Q			Ų			1	4	1	.500
Feb 21	at Vanderbilt	*ss	3	0	1	3	0	0	0	0	0	1	0	0	1	0	0	2	4	0	.462
02-24-23	at Missouri State	*ss	4	0	1	ŭ	Õ	ŭ	Q	Ţ	ŭ	0	Q	0	ŭ		3	3	3	Q	.350
02-25-23	at Missouri State	*ss	4	0	0	0	0	0	0	0	0	0	0	0	0	0	- 1	3	0	0	.292
02-26-23	at Missouri State	*ss	1	Ŏ	Õ	Q	Õ	Ŏ	Q	Ŏ	0	0	Q	0	Õ	Q	1	Q	0	Q	.280
Feb 28	MEMPHIS	pr	Ų	0	0	0	0	0	0	0	0	0	0	0	0	0	0	0	0	0	.280
Mar 04	ILLINOIS STATE-2	SS	1	Ü	0	Q	Q	Ŭ.	Q	Q	Q	Q	Q	0	Ŭ	Q	1	Q	0	0	.269
Mar 05	ILLINOIS STATE	SS	ū	Ų	0	0	0	0	0	0	0	Ō	Ō	0	0	0	Ō	0	Ō	0	.269
Mar 10	UT MARTIN	*ss	5	1	- 2	Q	Q	Q	Q	Q	Q.	1	1	Q	Q	Q	1	1	1	0	.290
Mar 11	UT MARTIN	*ss	3	Ų	- 1	1	0	0	0	Ō	0	0	1	1	0	0	1	1	4	0	.294
Mar 12	UT MARTIN _	*ss	4	1	1	1	Q	Q	1	1	Q	Ō	0	Q	0	Ō	1	0	4	0	.289
Mar 14	at Arkansas State	*ss	4	Ó	Ō	Ó	Ó	Ō	Ō	Ō	Ō	Ō	0	1	Ō	Ō	2	Ō	1	0	.262
Mar 17	NORTH ALABAMA	*ss	3	1	3	1	1	0	0	2	0	1	0	Ō	0	0	0	2	0	0	.311
Mar 18	NORTH ALABAMA	*ss	4	1	Ō	1	Ó	Ō	0	Ō	Ō	Ō	0	- 1	Ō	Ō	4	3	3 5	0	.286
Mar 19	NORTH ALABAMA	*ss	5	2	4	3	1	0	0	0	1	0	0	- 1	0	0	1	1	5	0	.333
Mar 21	at LSU	*ss	4	Ō	0	Ō	Ō	Ō	0	Ō	Ō	Ō	Ō	Ō	Ō	Ō	- 1	3	2	0	.310
Mar 24	at Jacksonville	*ss	3	2		0	0	0	0	0	0	0	1	0	0	0	- 1	1	1	0	.328
Mar 25	at Jacksonville	*ss	3	0	0	0	0	0	0	0	0	0	0	0	0	0	3	1	4	0	.312
Mar 26	at Jacksonville	*ss	1	0	0	0	0	0	0	0	0	0	0	0	0	0	- 1	0	2	0	.308
Mar 28	ARKANSAS STATE	*ss	4	2	2	0	1	0	0	0	0	0	0	0	0	0	0	1	3	0	.319
Mar 29	ULM	*ss	3	1	2	1	1	0	0	1	0	0	0	0	0	0	- 1	3	4	0	.333
Mar 31	QUEENS	*ss	3	1	- 1	0	0	0	0	0	0	0	1	0	0	0	0	1	3	0	.333
Apr 01	QUEENS	*ss	3	2	3	3	1	0	1	0	1	0	0	0	1	0	0	1	3	1	.359
Apr 02	QUEENS	*ss	3	1	- 1	0	0	0	0	1	0	0	0	0	0	0	0	2	4	0	.358
Apr 06	at LIBERTY	*ss	4	0	0	0	0	0	0	0	0	0	0	0	0	0	2	2	1	0	.341
Apr 07	at LIBERTY	*ss	4	1	0	0	0	0	0	0	0	0	0	0	0	0	1	2	0	0	.326
Apr 08	at LIBERTY	*ss	4	1	2	1	0	0	0	1	0	0	0	0	0	0	2	3	1	1	.333
Apr 11	UA-PINE BLUFF	*ss	3	1	3	1	0	0	0	0	0	1	1	0	0	0	0	1	3	0	.354
Apr 14	at North Florida	*ss	4	1	1	1	0	0	0	0	0	0	0	0	0	0	1	1	4	1	.350
Apr 15	at North Florida-1	*ss	3	1	1	0	1	0	0	1	0	0	0	0	0	0	1	1	3	0	.350
Apr 15	at North Florida	*ss	3	0	0	0	0	0	0	0	0	0	0	0	0	0	- 1	0	6	0	.340
Totals		29gs	106	22	36	17	7	0	2	8	3	4	5	4	2	0	33	40	73	5	.340
		•																			
.,																					er 107

Tear	avg	gp-gs	ab			ZD	งม	111	IDI	ιb	Sig %	מט	пор	SU	gup	OD 76	SI	SII	รม-สแ	ро	a	е	11076
2022	.217	26-16	60	5	13	5	1	0	9	20	.333	4	2	19	0	.284	1	1	1-1	24	36	6	.909
2023	.340	33-29	106	22	36	7	0	2	17	49	.462	8	5	33	0	.405	2	4	3-7	40	73	5	.958
TOTAL	.295	59-45	166	27	49	12	1	2	26	69	.416	12	7	52	0	.362	3	5	4-8	64	109	11	.940

# **UCA POSITION PLAYERS:**

#### #13 - A.J. Mendolia



JR • IF 5-9 • 190 Fort Worth, TX All Saints Episcopal

# #13 MENDOLIA, AJ - 35 games (All games) Pps AB R H RBI 2B 3B HR BB SB CS HBP SAC SF GDP K PO A \*3b 3 0 0 0 0 0 0 1 0 0 0 0 0 1 4 4 2 \*3b 4 0 1 0 0 0 0 0 0 0 0 0 0 0 0 2 1 \*3b 4 0 1 0 0 0 0 0 0 0 0 0 0 0 2 1

Feb 17	SÖUTHEAST MISSOU	*3b	3	0	0	0	0	0	0	1	0	0	0	0	0	0	1	4	2	0	.000
Feb 18	SOUTHEAST MISSOU	*3b	4	0	1	0	0	0	0	0	0	0	0	0	0	0	0	2	1	0	.143
Feb 19	SOUTHEAST MISSOU	*3b	3	2	2	2	Ó	0	0	1	0	0	0	1	0	0	0	0	0	0	.300
Feb 21	at Vanderbilt	*3b	4	0	1	0	0	0	0	0	0	0	0	0	0	0	2	0	0	0	.286
02-24-23	at Missouri State	*3b	2	2	1	0	1	0	0	2	1	0	0	1	0	0	0	0	Ó	0	.312
02-25-23	at Missouri State	*1b	4	0	1	0	0	0	0	0	0	0	0	0	0	0	2	3	1	0	.300
02-26-23	at Missouri State	*1b/3b	2	0	0	0	Ó	0	0	1	0	0	0	0	0	0	1	1	0	0	.273
Feb 28	MEMPHIS	*3b	4	1	2	1	0	0	0	1	0	0	0	0	0	0	1	2	0	0	.308
Mar 04	ILLINOIS STATE-1	*3b	4	1	2	0	Ó	0	0	0	2	0	0	0	0	0	0	0	3	0	.333
Mar 04	ILLINOIS STATE-2	*3b	1	1	0	3	0	0	0	0	0	0	1	2	0	0	0	2	1	0	.323
Mar 05	ILLINOIS STATE	*3b	6	2	3	4	0	0	2	0	0	0	0	0	0	0	0	0	4	0	.351
Mar 07	at Little Rock	*3b	2	0	2	2	0	0	0	2	0	0	0	0	0	0	0	1	2	0	.385
Mar 10	UT MARTIN	*1b	3	1	2	2	0	0	0	2	1	0	0	0	0	0	0	10	0	1	.405
Mar 11	UT MARTIN	*1b	5	1	4	0	0	0	0	0	1	1	0	0	0	0	0	10	0	0	.447
Mar 12	UT MARTIN	*1b	2	1	0	0	0	0	0	1	0	0	1	0	0	0	1	9	0	0	.429
Mar 14	at Arkansas State	*1b	4	0	2	3	0	0	0	0	0	1	0	0	0	0	0	5	0	0	.434
Mar 17	NORTH ALABAMA	*1b	5	0	1	0	0	0	0	0	0	0	0	0	0	0	0	5	0	0	.414
Mar 18	NORTH ALABAMA	*1b	2	1	1	0	0	0	0	2	0	0	1	0	0	0	0	9	1	0	.417
Mar 19	NORTH ALABAMA	*1b	4	5	3	1	0	0	1	2	0	0	0	0	0	0	0	11	0	0	.438
Mar 21	at LSU	*3b	3	1	0	0	0	0	0	1	0	0	0	0	0	0	1	0	2	0	.418
Mar 24	at Jacksonville	*1b	2	0	0	0	0	0	0	2	0	0	0	0	0	0	0	4	0	1	.406
Mar 25	at Jacksonville	*1b	3	0	1	0	0	0	0	0	0	0	0	0	0	0	0	4	0	0	.403
Mar 26	at Jacksonville	*1b/3b	3	0	1	0	0	0	0	0	0	0	0	0	0	0	2	4	1	0	.400
Mar 28	ARKANSAS STATE	*1b	1	1	0	0	0	0	0	3	0	0	1	0	0	0	0	3	1	0	.395
Mar 29	ULM	*1b	4	1	1	1	0	0	1	0	0	0	0	0	0	0	1	13	1	0	.387
Mar 31	QUEENS	*1b	4	1	0	0	0	0	0	1	0	0	0	0	0	0	0	6	0	0	.369
Apr 01	QUEENS	*1b	4	0	0	0	0	0	0	0	0	0	0	0	0	0	0	8	0	0	.352
Apr 02	QUEENS	*1b	3	- 1	- 1	1	0	0	0	1	0	0	0	0	0	0	0	6	1	0	.352
Apr 06	at LIBERTY	*3b	4	0	- 1	2	1	0	0	0	1	0	0	0	0	0	2	0	0	0	.347
Apr 07	at LIBERTY	*3b/1b	4	- 1	- 1	1	0	0	0	0	0	0	0	0	- 1	0	- 1	1	1	0	.343
Apr 08	at LIBERTY	*3b/1b	3	0	- 1	0	0	0	0	2	0	0	0	0	0	0	1	3	0	0	.343
Apr 11	UA-PINE BLUFF	*1b	2	3	- 1	1	1	0	0	2	0	0	0	0	0	0	0	5	0	0	.346
Apr 14	at North Florida	*3b/1b	3	1	1	0	1	0	0	1	0	0	0	0	0	1	0	1	0	0	.346
Apr 15	at North Florida-1	*3b	3	1	1	1	0	0	0	0	0	0	1	0	0	0	0	0	5	1	.345
Apr 15	at North Florida	*3b	4	0	1	0	1	0	0	0	0	0	0	0	0	0	1	0	1	0	.342
Totals		35gs	114	29	39	25	5	0	4	28	6	2	5	4	1	1	17	132	28	3	.342

On base pct. .486 • Slugging pct. .491

Yea	ir	avg	gp-gs	ab	r	h	2b	3b	hr	rbi	tb	slg%	bb	hbp	SO	gdp	ob%	sf	sh	sb-att	ро	а	е	fld%
20:	21 .	.305	37-35	131	23	40	4	1	0	20	46	.351	24	3	28	2	.421	1	0	2-2	12	27	5	.886
20:		.249	53-53	181	33	45	4	0	1	16	52	.287	45	8	36	3	.414	3	1	1-2	26	55	8	.910
20:	23 .	.342	35-35	114	29	39	5	0	4	25	56	.491	28	5	17	1	.486	1	4	6-8	132	28	3	.982
TO	TAL .	.291	125-123	426	85	124	13	1	5	61	154	.362	97	16	81	6	.436	5	5	9-12	170	110	16	.946

#### #20 - Connor Flagg



JR • OF/C 6-0 • 185 Greenbrier, AR Greenbrier HS

#### #20 FLAGG, Connor - 18 games (All games)

On base pct. .395 • Slugging pct. .545

Year	avg	gp-gs	ab	r	h	2b	3b	hr	rbi	tb	slg%	bb	hbp	so	gdp	ob%	sf	sh	sb-att	ро	а	е	fld%
2021	.172	37-25	93	10	16	1	0	0	15	17	.183	10	1	14	1	.257	1	5	3-4	134	13	3	.980
2022	.200	30-18	70	12	14	0	1	0	3	16	.229	13	1	10	0	.333	0	1	4-6	45	9	1	.982
2023	.333	18-7	33	8	11	1	0	2	9	18	.545	4	0	2	1	.395	1	0	2-3	72	6	0	1.000
TOTAL	209	85-50	196	30	41	2	1	2	27	51	260	27	2	26	2	308	2	6	9-13	251	28	4	986

#### #23 - Drew Sturgeon



JR • OF 6-1 • 185 Farmington, AR Farmington HS

#### #23 STURGEON, Drew - 28 games (All games)

H RBI 2B 3B HR BB SB CS HBP SAC SF GDP K PO A

Feb 17	SOUTHEAST MISSOU	*of	4	1	1	1	0	0	1	0	0	0	0	0	0	0	0	0	0	0	.250
Feb 18	SOUTHEAST MISSOU	*of	3	0	0	1	0	0	0	0	0	0	0	1	0	0	1	3	0	0	.143
Feb 19	SOUTHEAST MISSOU	*of	5	3	3	2	1	0	1	0	1	0	0	0	0	0	0	3	0	0	.333
Feb 21	at Vanderbilt	*of	3	1	0	0	0	0	0	1	0	0	0	0	0	0	3	2	0	0	.267
02-24-23	at Missouri State	*of	5	1	2	2	1	0	0	3	0	0	0	0	0	0	0	3	0	0	.300
02-25-23	at Missouri State	*of	5	0	2	1	1	0	0	0	0	0	0	0	0	1	0	4	0	0	.320
02-26-23	at Missouri State	*of	4	1	1	1	0	0	1	0	0	0	0	0	0	0	0	1	0	0	.310
Feb 28	MEMPHIS	*of	4	1	1	0	0	0	0	1	1	0	0	0	0	0	2	4	0	0	.303
Mar 04	ILLINOIS STATE-1	*of	5	0	0	0	0	0	0	0	0	0	0	0	0	0	0	3	0	0	.263
Mar 04	ILLINOIS STATE-2	*of	5	0	0	0	0	0	0	0	0	0	0	0	0	0	2	2	0	0	.233
Mar 05	ILLINOIS STATE	*of	3	4	2	2	0	0	0	2	0	0	1	0	0	0	0	3	0	0	.261
Mar 07	at Little Rock	*of	2	0	0	0	0	0	0	0	0	0	0	0	0	1	0	0	0	0	.250
Mar 17	NORTH ALABAMA	*of	4	1	0	0	0	0	0	1	0	0	1	0	0	0	0	5	0	0	.231
Mar 24	at Jacksonville	*of	4	0	2	1	0	0	0	1	0	0	0	0	0	0	2	5	0	0	.250
Mar 25	at Jacksonville	*of	3	1	1	Q	0	Ō	Q	0	Ō	Ō	Ō	0	Ō	Ō	0	2	Ō	0	.254
Mar 26	at Jacksonville	*of	4	1	1	1	0	0	1	0	0	0	0	0	0	0	1	1	0	0	.254
Mar 28	ARKANSAS STATE	*of	4	1	0	1	0	0	0	1	0	0	0	0	0	0	2	0	0	0	.239
Mar 29	ULM	*of	5	0	1	0	0	0	0	0	0	0	0	0	0	0	1	0	0	1	.236
Mar 31	QUEENS	*of	3	2	2	3	Q	1	Q	0	Ō	Ō	2	0	Ō	Ō	0	4	Ō	0	.253
Apr 01	QUEENS	*of	4	2	3	2	1	0	1	0	0	0	Ō	Ō	Ō	Ō	1	5	0	0	.278
Apr 02	QUEENS	*of	4	0	2	1	0	0	0	0	Ō	Ō	Ō	1	Ō	Ō	1	3	0	0	.289
Apr 06	at LIBERTY	*of	4	0	0	0	0	0	0	0	0	0	Ō	0	Ō	Ō	0	3	0	0	.276
Apr 07	at LIBERTY	*of	4	2	2	0	0	0	0	0	2	0	1	0	0	0	0	1	0	0	.286
Apr 08	at LIBERTY	*of	5	0	1	3	1	0	0	0	1	0	0	0	1	0	2	2	0	0	.281

Apr 11	UA-PINE BLUFF	*of	ž	ž	ż	ĭ	Ó	ĭ	ŏ	ĭ	i	ŏ	ĭ	ŏ	Ó	ŏ	ō	2	ŏ	ŏ	.293
Apr 14	at North Florida	*of	5	0	2	0	1	0	0	0	0	0	0	0	0	0	1	2	0	0	.298
Apr 15	at North Florida-1	*of	3	1	1	1	1	0	0	0	0	0	1	0	1	0	0	1	0	0	.299
Apr 15	at North Florida	*of	4	0	0	0	0	0	0	0	0	0	0	0	0	0	1	3	0	0	.288
Totals		28gs	111	25	32	24	7	2	5	11	6	0	7	2	2	2	20	67	0	1	.288

On base pct. .382 • Slugging pct. .523

Year	avg	gp-gs	ab	r	h	2b	3b	hr	rbi	tb	slg%	bb	hbp	so	gdp	ob%	sf	sh	sb-att	ро	a	е	fld%
2021	.205	45-42	122	21	25	2	1	0	21	29	.238	28	6	40	1	.376	1	5	4-7	98	3	3	.971
2022	.266	53-53	188	29	50	10	4	3	37	77	.410	23	8	30	3	.365	3	5	10-12	168	0	0	1.000
2023	.288	28-28	111	25	32	7	2	5	24	58	.523	11	7	20	2	.382	2	2	6-6	67	0	1	.985
TOTAL	.254	126-123	421	75	107	19	7	8	82	164	.390	62	21	90	6	.373	6	12	20-25	333	3	4	.988

#24 CYR, Dylan - 28 games (All games)

#### #24 - Dylan Cyr



SR • OF 6-2 • 205 Mt. Vernon, WA Edmonds Col.

On base pct. .357 • Slugging pct. .570

Year	avg	gp-gs	ab	r	h	2b	3b	hr	rbi	tb	slg%	bb	hbp	so	gdp	ob%	sf	sh	sb-att	ро	а	е	fld%
2022	.179	21-2	28	5	5	1	0	2	11	12	.429	6	1	13	0	.343	0	2	0-0	6	0	0	1.000
2023	.267	28-24	86	16	23	6	1	6	14	49	.570	7	5	40	2	.357	0	3	2-2	27	1	3	.903
TOTAL	.246	49-26	114	21	28	7	1	8	25	61	.535	13	6	53	2	.353	0	5	2-2	33	1	3	.919

#### #40 - Evan Hafley



GR • DH/IF 6-0 • 250 Peaster, TX Peaster/Ark. Tech

#### #40 HAFLEY, Evan - 34 games (All games)

Date Feb 17 Feb 18 Feb 19 Feb 21 02-24-23 02-25-23 02-26-23 Feb 28 Mar 04	Opponent SOUTHEAST MISSOU SOUTHEAST MISSOU SOUTHEAST MISSOU at Vanderbilt at Missouri State ILLINOIS STATE-1	Pos *dh *1b *1b *1b *dh *dh *4h *dh *dh	AB 4 2 4 4 6 2 4 5 3 4	R 0 0 1 0 0 0 0 0 0 0 0 0 0 0 0 0 0 0 0	H 0 1 1 0 0 1 0 2	RBI 0 0 1 0 0 0 0 1	2B 0 0 0 0 0 1 0	3B 0 0 0 0 0	HR 0 0 1 0 0 0 0 0 1	BB 0 1 1 0 1 0 0 0	\$B 0 0 0 0 0 0	CS 0 0 0 0 0 0 0	HBP 0 1 0 0 0 0 0	SAC 0 0 0 0 0 0	SF 0 0 0 0 0 0	GDP 1 0 0 0 1 0 0 0	K 1 0 1 4 2 0 3 1 1	PO 39 8 5 0 0 8 0 0	A 0 0 0 0 0 0 0	E 0 0 0 1 0 0 0	Avg .000 .167 .200 .143 .100 .136 .115 .161 .147
Mar 05	ILLINOIS STATE	*dh *dh	4	2	1	2	0	0	1	2	0	0	0	0	0	0	0	0	0	0	.190
Mar 07 Mar 10	at Little Rock UT MARTIN	*dh	6	2	3	5	0	0	1	0	0	0	0	0	0	ő	1	0	0	0	.178 .216
Mar 11	UT MARTIN	*dh	4	2	2	3	Ō	Ō	2	Ō	Ō	Ō	Ō	Ō	Ō	Ō	Ó	Ō	Õ	Ō	.236
Mar 12	UT MARTIN	*dh	4	0	1	0	0	0	0	0	0	0	0	0	0	0	1	0	0	0	.237
Mar 14 Mar 17	at Arkansas State NORTH ALABAMA	*dh *dh	3	1	Ü	Ü	0	0	Ü	0	0	0	1	Ü	0	Ü	1	Ü	Ü	0	.226 .215
Mar 18	NORTH ALABAMA	*dh	3		1	Ŭ	ň	ň	Ŭ	0	Ŭ	0	1	Ŭ	0	1	1	Ŭ	ň	0	.213
Mar 19	NORTH ALABAMA	*dh	5	3	1	ñ	1	ň	ñ	1	ň	Õ	'n	ñ	ň	'n	- 1	ñ	ň	Õ	.219
Mar 21	at LSU	*1b	3	ñ	Ó	1	Ó	ň	Õ	Ó	ñ	ñ	ñ	Õ	1	ñ	1	5	ñ	ő	.211
Mar 24	at Jacksonville	*dĥ	4	ŏ	ĭ	Ó	Ŏ	Ŏ	Ŏ	Ŏ	Ŏ	Ŏ	Ŏ	Ŏ	Ó	Ŏ	ż	Ŏ	Ŏ	Ŏ	.213
Mar 25	at Jacksonville	*dh	2	Ō	Ó	Ō	Ō	Ō	Ō	1	Ō	Ō	Ō	Ō	Ō	Ō	0	Ō	Ō	Ō	.207
Mar 26	at Jacksonville	*dh	2	1	2	0	1	0	0	1	0	0	0	0	0	0	0	0	0	0	.226
Mar 28	ARKANSAS STATE	*dh	4	1	1	1	0	0	0	1	0	0	0	0	0	0	1	0	0	0	.227
Mar 29	ULM	*dh	4	0	0	0	0	0	0	0	0	0	0	0	0	0	0	0	0	0	.217
Mar 31	QUEENS	*dh	5	2	5	5	2	0	1	0	0	0	0	0	0	0	0	0	0	0	.258
Apr 01	QUEENS	*dh	4	0	1	0	1	0	0	0	0	0	0	0	0	0	1	0	0	0	.257
Apr 02	QUEENS	*dh	4	0	1	0	0	0	0	0	0	0	0	0	0	0	0	0	0	0	.257
Apr 06	at LIBERTY	*1b	4	0	0	0	0	0	0	0	0	0	0	0	0	0	4	3	0	0	.248
Apr 07	at LIBERTY	*1b	2	0	Ō	0	0	0	Ō	0	0	0	0	Ō	0	0	2	1	0	0	.243
Apr 08	at LIBERTY	*1b	3	Ų	1	Ü	Ų	Ũ	Ü	0	0	Ũ	Ü	Ü	Ũ	0	Ų	5	Ũ	0	.246
Apr 14	at North Florida	*1b	4	1	2	0	1	Ũ	Ü	0	0	Ŏ	0	Ü	Q	0	1	6	Ũ	Õ	.254
Apr 15	at North Florida-1	*1b	3	Ŏ	Ŏ	Ŭ.	Ŏ	Ŏ	Ŭ.	Ŏ	Ŏ	Ŏ	Ų	Ŭ.	Ŏ	Ŏ	2	/	Ŏ	0	.248
<u>Apr 15</u>	at North Florida	*1b	402	40	20	0	0	0	<u> 0</u>	40	0	0		0	0	0	22	70	0	0	.244 .244
Totals		33gs	123	19	30	20	8	U	- /	12	U	0	4	U	1	3	33	70	1	1	.244

On base pct. .329 • Slugging pct. .480

# **LAST WEEKEND:** UCA-North Florida series

#### **2023 CENTRAL ARKANSAS BASEBALL**

Statistics Summary for Central Arkansas (as of Apr 17, 2023) (UCA-UNF SERIES)

Record: 1-2 Home: 0-0 Away: 1-2 ASUN: 1-2

Date	Opponent		Score
*4/14	at North Florida	W	5-0
*4/15	at North Florida	L	5-9
*4/15	at North Florida	L	0-5

Player	avg	gp-gs	ab	r	h	2b	3b	hr	rbi	bb	hbp	so	sb-att
JOHNSON, Kolby	.333	3-3	12	3	4	1	0	2	4	0	0	0	1-1
MENDOLIA, AJ	.300	3-3	10	2	3	2	0	0	1	1	1	1	0-0
LEONARD, Tanner	.300	3-3	10	0	3	0	0	0	1	0	0	1	0-1
STURGEON, Drew	.250	3-3	12	1	3	2	0	0	1	0	1	2	0-0
HAFLEY, Evan	.222	3-3	9	1	2	1	0	0	0	0	1	3	0-0
BOWMAN, Reid	.200	3-3	10	2	2	1	0	0	1	1	0	3	0-0
SELDOMRIDGE, Ka	.182	3-3	11	0	2	0	1	0	0	1	1	2	0-0
KING, Mason	.167	3-3	12	0	2	0	0	0	0	0	0	2	1-1
ARGENTA, Noah	.125	3-3	8	0	1	0	0	0	1	0	0	1	1-1
CYR, Dylan	.500	2-0	2	1	1	0	0	1	1	0	0	1	0-0
FLAGG, Connor	.333	2-0	3	0	1	0	0	0	0	0	0	0	0-0
MCLAUGHLIN, Jack	.000	1-0	0	0	0	0	0	0	0	0	0	0	0-0
WILLIAMS, Avery	.000	1-0	0	0	0	0	0	0	0	0	0	0	0-0
HARRIS, Trey	.000	1-0	0	0	0	0	0	0	0	0	0	0	0-0
Totals	.242	3	99	10	24	7	1	3	10	3	4	16	3-4
Opponents	.258	3	97	14	25	3	0	2	13	9	3	14	4-7

LOB - Team (17), Opp (24). DPs turned - Team (1), Opp (3). Picked off - HARRIS, Trey 1.

Player	era	w-l	арр	gs	сg	sh	sv	ip	h	r	er	bb	so
BARKER, Jesse	0.00	1-0	1	1	1	1	0	9.0	5	0	0	0	5
LAUFMAN, Oliver	0.00	0-0	1	0	0	0	0	4.2	7	3	0	1	3
GRIFFIN, Mason	0.00	0-0	1	0	0	0	0	2.0	0	0	0	1	1
JANAK, Dillan	0.00	0-0	1	0	0	0	0	0.2	1	0	0	1	0
WINDHAM, Payton	7.71	0-1	1	1	0	0	0	2.1	4	5	2	2	2
CHRISTENSEN, Cha	8.31	0-1	1	1	0	0	0	4.1	5	4	4	2	2
FENTON, Cade	9.00	0-0	1	0	0	0	0	1.0	1	1	1	1	1
GREGSON, Trent	9.00	0-0	1	0	0	0	0	1.0	2	1	1	1	0
Totals	2.88	1-2	3	3	1	1	0	25.0	25	14	8	9	14
Opponents	3.00	2-1	3	3	0	1	1	27.0	24	10	9	3	16

PB - Team (1), ARGENTA, Noa 1. Pickoffs - Team (0), Opp (1). SBA/ATT - ARGENTA, Noa (3-6), LAUFMAN, Oli (1-2), JANAK, Dilla (2-2), GREGSON, Tre (1-1), WINDHAM, Pay (0-1), FLAGG, Conno (1-1), CHRISTENSEN (0-1).

Score by innings	1	2	3	4	5	6	7	8	9	Total
Central Arkansas	0	2	1	0	0	2	0	5	0	10
Opponents	2	0	8	0	2	0	0	2	0	14

Win-loss breakouts: Day 0-1; Night 1-1; vs Left 1-0; vs Right 0-2; 1-run games 0-0; 2-run games 0-0; 5+run games 1-1; Extra inns 0-0; Shutouts 1-1. Current streak: Lost 2; Longest winning streak: 1; Longest losing streak: 2. Attendance: Home 0 (avg 0); Away 498 (avg 249); Total 498 (avg 249).

# **LAST SEASON:** *UCA-UA Series*

#### **2022 CENTRAL ARKANSAS BASEBALL**

Statistics Summary for Central Arkansas (as of Apr 17, 2023)
(UCA-UA SERIES 2022)

Record: 0-2 Home: 0-0 Away: 0-1 Neutral: 0-1 ASUN: 0-0

Date	Opponent	Score
4/5	at #2 Arkansas	∟ 9-21
4/26	vs #5 Arkansas	L 1-2

\* = Conference game

Player	avg	gp-gs	ab	r	h	2b	3b	hr	rbi	bb	hbp	so	sb-att
MENDOLIA, AJ	.400	2-2	5	2	2	1	0	0	1	3	0	1	0-0
POLLUM, Andrew	.286	2-2	7	2	2	0	0	0	0	0	0	2	0-0
PEARSON, RJ	.286	2-2	7	0	2	0	0	0	1	1	0	3	0-0
EMMET, Connor	.250	2-2	8	1	2	0	0	1	1	0	1	2	0-0
HICKS, Hunter	.222	2-2	9	2	2	1	0	0	2	0	0	3	0-0
JOHNSON, Kolby	.200	2-2	10	2	2	1	0	0	0	0	0	2	0-0
LEONARD, Tanner	.200	2-1	5	0	1	0	0	0	1	0	0	1	0-0
ARGENTA, Noah	.200	2-2	5	0	1	0	0	0	0	2	1	1	0-0
STURGEON, Drew	.143	2-2	7	0	1	0	0	0	3	0	0	0	0-0
BOWMAN, Reid	.500	1-1	2	0	1	0	0	0	0	0	0	0	0-0
FLAGG, Connor	.000	2-0	1	0	0	0	0	0	0	0	0	1	0-0
HARRIS, Trey	.000	2-0	1	0	0	0	0	0	0	0	0	0	1-1
CYR, Dylan	.000	1-0	1	1	0	0	0	0	0	1	0	1	0-0
WHITE, Cade	.000	1-0	1	0	0	0	0	0	0	0	0	0	0-0
Totals	.232	2	69	10	16	3	0	1	9	7	2	17	1-1
Opponents	.338	2	77	23	26	6	3	7	21	9	3	11	2-3

LOB - Team (13), Opp (15). DPs turned - Team (2), Opp (1).

Player	era	w-l	арр	gs	cg	sh	sv	ip	h	r	er	bb	so
LAUFMAN, Oliver	1.29	0-0	1	1	0	0	0	7.0	6	1	1	3	1
SHOULTZ, Andrew	3.38	0-1	1	0	0	0	0	2.2	1	1	1	3	4
HALEY, Jack	6.75	0-0	1	0	0	0	0	1.1	1	1	1	1	0
NAVARRO, Tyler	10.12	0-0	1	0	0	0	0	2.2	5	3	3	0	1
WALKER, Brady	18.00	0-0	1	0	0	0	0	1.0	2	2	2	0	1
JANAK, Dillan	33.75	0-0	1	0	0	0	0	1.1	4	5	5	0	1
FENTON, Cade	45.00	0-1	1	1	0	0	0	1.0	3	6	5	2	3
NELSON, Spencer	54.00	0-0	1	0	0	0	0	0.2	4	4	4	0	0
Totals	11.21	0-2	2	2	0	0	0	17.2	26	23	22	9	11
Opponents	4.74	2-0	2	2	0	0	0	19.0	16	10	10	7	17

SBA/ATT - ARGENTA, Noa (2-3), FENTON, Cade (2-2), SHOULTZ, And (0-1).

Score by innings	1	2	3	4	5	6	7	8	9	EX	Total
Central Arkansas	3	0	2	0	0	1	4	0	0	0	10
Opponents	1	6	4	2	2	4	2	1	0	1	23

Win-loss breakouts: Day 0-0; Night 0-2; vs Left 0-0; vs Right 0-2; 1-run games 0-1; 2-run games 0-0; 5+run games 0-1; Extra inns 0-1; Shutouts 0-0. Current streak: Lost 2; Longest winning streak: 0; Longest losing streak: 2. Attendance: Home 0 (avg 0); Away 19947 (avg 9973); Total 19947 (avg 9973).

# **2022 FINAL STATISTICS**

#### 2022 CENTRAL ARKANSAS BASEBALL

Statistics Summary for Central Arkansas (as of Feb 14, 2023)
(All games)

Record: 24-29 Home: 15-13 Away: 9-15 Neutral: 0-1 ASUN: 18-12

Date	Opponent		Score
2/18	MISSOURI STATE	W	7-4
2/19	MISSOURI STATE	L	2-11
2/20	MISSOURI STATE	L	2-19
2/26	at Southern Illinois	L	6-11
2/27	at Southern Illinois	L	2-4
2/28	at Southern Illinois	L	4-8
3/1	at #5 Vanderbilt	L	2-5
3/4	SOUTH DAKOTA STATE	W	5-3
3/5	SOUTH DAKOTA STATE	W	5-0
3/5	SOUTH DAKOTA STATE	L	1-9
3/7	LITTLE ROCK	W	3-1
3/10	CREIGHTON	L	3-10
3/11	UT MARTIN	L	0-3
3/13	UT MARTIN		13-10
3/15	ORAL ROBERTS	L	5-7
*3/18	at Bellarmine	L	2-4
*3/19	at Bellarmine at Bellarmine	W	15-9
*3/20 3/22	at #2 Texas	W L	10-6 2-7
-	LIPSCOMB	W	
*3/25 *3/26	LIPSCOMB	W	2-0 6-0
*3/27	LIPSCOMB	VV L	0-3
3/29	at Arkansas State	L	3-4
*4/1	at North Alabama	W	7-1
*4/2	at North Alabama	L	1-3
*4/3	at North Alabama	W	7-3
4/5	at #2 Arkansas	L	9-21
*4/8	JACKSONVILLE STATE	L	3-4
*4/9	JACKSONVILLE STATE	w	11-9
*4/10	JACKSONVILLE STATE	w	5-4
4/12	at Little Rock	W	11-5
*4/14	at Eastern Kentucky	W	13-9
*4/15	at Eastern Kentucky	W	9-8
*4/16	at Eastern Kentucky	L	6-8
4/19	MEMPHIS	L	1-3
*4/22	BELLARMINE	W	12-1
*4/23	BELLARMINE	L	5-10
*4/23	BELLARMINE	W	10-5
4/26	vs #5 Arkansas	L	1-2
*4/29	at Lipscomb	W	5-2
*4/30	at Lipscomb	L	2-9
*5/1	at Lipscomb	L	6-8
*5/6	NORTH ALABAMA	W	18-9
*5/7	NORTH ALABAMA	W	3-2
*5/8 5/10	NORTH ALABAMA at Oral Roberts	W	16-6 7-8
*5/13	at Jacksonville State	L W	7-8 2-1
*5/13	at Jacksonville State	VV L	1-3
*5/15	at Jacksonville State	L	7-8
5/17	LITTLE ROCK	L	6-9
*5/19	EASTERN KENTUCKY	W	3-2
*5/20	EASTERN KENTUCKY	L	0-5

\*5/21 EASTERN KENTUCKY L 3-7

Player	avg	gp-gs	ab	r	h	2b	3b	hr	rbi	bb	hbp	so	sb-att
HICKS, Hunter	.326	49-45	172	25	56	17	0	11	53	15	16	32	3-3
EMMET, Connor	.299	52-52	204	39	61	9	2	11	38	15	20	47	2-6
LEONARD, Tanner	.292	38-34	113	21	33	10	0	2	16	18	5	29	7-9
JOHNSON, Kolby	.279	53-53	215	43	60	9	2	2	17	27	11	54	8-11
STURGEON, Drew	.266	53-53	188	29	50	10	4	3	37	23	8	30	10-12
POLLUM, Andrew	.260	40-36	131	20	34	6	0	1	18	14	3	13	3-5
MENDOLIA, AJ	.249	53-53	181	33	45	4	0	1	16	45	8	36	1-2
ARGENTA, Noah	.239	49-47	138	22	33	7	0	4	22	20	17	48	1-2
PEARSON, RJ	.222	51-51	167	26	37	1	0	0	19	19	3	44	5-7
BOWMAN, Reid	.217	26-16	60	5	13	5	1	0	9	4	2	19	1-1
FLAGG, Connor	.200	30-18	70	12	14	0	1	0	3	13	1	10	4-6
CYR, Dylan	.179	21-2	28	5	5	1	0	2	11	6	1	13	0-0
HARRIS, Trey	.173	33-15	52	9	9	0	0	2	9	2	2	21	13-16
WHITE, Cade	.167	6-0	6	0	1	0	0	0	0	0	0	2	0-0
KUEHLER, Brock	.167	4-2	6	0	1	0	0	0	2	1	0	4	0-0
ANGUS, Jack	.000	10-0	8	1	0	0	0	0	0	1	0	4	0-0
WILLIAMS, Avery	.500	6-0	2	0	1	0	0	0	0	0	0	1	0-0
Totals	.260	53	1741	290	453	79	10	39	270	223	97	407	58-80
Opponents	.276	53	1842	313	508	103	9	68	297	170	30	447	43-60

LOB - Team (433), Opp (379). DPs turned - Team (22), Opp (38). IBB - Team (4), HICKS, Hunte 2, MENDOLIA, AJ 1, FLAGG, Conno 1, Opp (4). Picked off - STURGEON, Dr 3, JOHNSON, Kol 3, HARRIS, Trey 2, HICKS, Hunte 1, ARGENTA, Noa 1, PEARSON, RJ 1, EMMET, Conno 1.

Player	era	w-l	арр	gs	cg	sh	sv	ip	h	r	er	bb	so
CLEVELAND, Tyler	2.93	7-2	14	14	4	1	0	95.1	84	36	31	16	101
WALKER, Brady	4.26	0-0	5	0	0	0	0	6.1	8	4	3	2	6
GREGSON, Trent	4.30	6-4	22	2	0	0	4	60.2	54	29	29	18	80
GILBERTSON, Loga	4.61	1-2	3	3	0	0	0	13.2	15	7	7	3	12
SHOULTZ, Andrew	4.87	3-6	20	5	0	0	4	61.0	60	41	33	25	68
BARKER, Jesse	5.27	2-7	16	11	1	1	2	68.1	76	43	40	18	55
NAVARRO, Tyler	6.05	3-2	22	2	0	0	0	38.2	42	26	26	21	40
LAUFMAN, Oliver	6.75	0-0	13	3	0	0	0	26.2	30	20	20	7	16
FENTON, Cade	7.68	1-2	14	10	0	0	0	36.1	43	34	31	24	29
HALEY, Jack	8.27	1-3	19	2	0	0	0	32.2	48	31	30	20	22
NELSON, Spencer	10.80	0-0	7	0	0	0	0	8.1	13	10	10	3	4
JANAK, Dillan	13.50	0-1	12	1	0	0	0	15.1	25	23	23	7	13
BREAUX, John	18.00	0-0	2	0	0	0	0	1.0	5	2	2	0	0
IMMEL, Walker	31.50	0-0	3	0	0	0	0	2.0	5	7	7	6	1
Totals	5.64	24-29	53	53	5	3	10	466.1	508	313	292	170	447
Opponents	4.93	29-24	53	53	2	3	15	467.0	453	290	256	223	407

PB - Team (1), ARGENTA, Noa 1, Opp (10). Pickoffs - Team (5), ARGENTA, Noa 1, FLAGG, Conno 1, LAUFMAN, Oli 1, GREGSON, Tre 1, CLEVELAND, T 1, Opp (12). SBA/ATT - ARGENTA, Noa (34-47), FLAGG, Conno (9-11), CLEVELAND, T (6-10), FENTON, Cade (6-9), SHOULTZ, And (6-9), BARKER, Jess (7-8), GREGSON, Tre (6-8), HALEY, Jack (4-6), LAUFMAN, Oli (4-5), NELSON, Spen (1-2), JANAK, Dilla (2-2), GILBERTSON (1-1).

Score by innings	1	2	3	4	5	6	7	8	9	EX	Total
Central Arkansas	22	25	45	31	29	39	45	34	19	1	290
Opponents	35	20	37	44	52	26	36	43	18	2	313

Win-loss breakouts: Day 15-18; Night 9-11; vs Left 9-3; vs Right 15-26; 1-run games 5-5; 2-run games 4-8; 5+run games 9-10; Extra inns 1-2; Shutouts 3-3. Current streak: Lost 2; Longest winning streak: 5; Longest losing streak: 6. Attendance: Home 8907 (avg 318); Away 35320 (avg 1412); Total 44227 (avg 834).