

2024 AUBURN BASEBALL

AUBURN ATHLETICS COMMUNICATIONS: 392 SOUTH DONAHUE DRIVE || AUBURN, AL 36849 || AUBURNTIGERS.COM || @AUBURN_BASEBALL

20	24 SCH	EDULE	
	Date	Opponent	Time/Result
FRI	FEB. 16	EASTERN KENTUCKY	W, 17-6 (7)
SAT	FEB. 17	EASTERN KENTUCKY	W, 6-1
SUN	FEB. 18 FEB. 20	EASTERN KENTUCKY UAB	W, 9-1
Fri	Feb. 20 Feb 23	vs. #18 lowa	W, 7-2 W, 7-5
Sat	Feb. 24	vs. Wichita State	W, 19-8 (7)
Sun	Feb. 25	vs. #10 Virginia	L, 4-6
TUE	FEB. 27	SAMFORD	W, 12-3
SAT	MAR. 2	UCONN	W, 8-1
SAT SUN	MAR. 2 MAR. 3	UCONN UCONN	L, 4-8 W, 8-2
TUE	MAR. 5	AIR FORCE	CANCELED
WED	MAR. 6	AIR FORCE	W, 8-4
FRI	MAR. 8	AUSTIN PEAY	W, 7-6
SAT	MAR. 9	AUSTIN PEAY	L, 6-15
SUN	MAR. 10	AUSTIN PEAY	W, 24-5 (7)
Tue Fri	Mar. 12 Mar. 15	vs. Troy at #8 Vanderbilt*	W, 8-2 L, 1-11 (8)
Sat	Mar. 16	at #8 Vanderbilt*	L, 1-11 (8)
Sun	Mar. 17	at #8 Vanderbilt*	Ĺ, 6-9
Tue	Mar. 19	vs. South Alabama	W, 2-1
THU	MAR. 21	#1 ARKANSAS*	6 P.M.
FRI	MAR. 22	#1 ARKANSAS*	6 P.M.
SAT TUE	MAR. 23 MAR. 26	#1 ARKANSAS* JACKSONVILLE STATE	2 P.M. 6 P.M.
Thu	Mar. 28	at Texas A&M*	6 p.m.
Fri	Mar. 29	at Texas A&M*	6 p.m.
Sat	Mar. 30	at Texas A&M*	7 p.m.
Tue	Apr. 2	at UAB	6 p.m.
FRI SAT	APR. 5	TENNESSEE*	6 P.M.
SUN	APR. 6 APR. 7	TENNESSEE* TENNESSEE*	3:30 P.M. 1 P.M.
TUE	APR. 9	ALABAMA STATE	6 P.M.
THU	APR. 11	KENTUCKY*	6:30 P.M.
FRI	APR. 12	KENTUCKY*	6 P.M.
SAT	APR. 13	KENTUCKY*	2 P.M.
TUE Fri	APR. 16 Apr. 19	GEORGIA TECH at Mississippi State*	6 P.M. TBA
Sat	Apr. 13	at Mississippi State*	5 p.m.
Sun	Apr. 21	at Mississippi State*	TBA
TUE	APR. 23	FLORIDA A&M	3 P.M.
Fri	Apr. 26	at LSU*	6:30 p.m.
Sat	Apr. 27	at LSU*	6 p.m.
Sun	Apr. 28	at LSU*	1 p.m.
FRI	MAY 3	OLE MISS* OLE MISS*	6 P.M.
SAT SUN	MAY 4 MAY 5	OLE MISS*	7 P.M. 3 P.M.
Tue	May 7	at Georgia Tech	5 p.m.
Fri	May 10	at Missouri*	6 p.m.
Sat	May 11	at Missouri*	3 p.m.
Sun	May 12	at Missouri*	1 p.m.
Tue	May 14	vs. Samford	6 p.m.
THU	MAY 16	ALABAMA*	6 P.M.
FRI SAT	MAY 17 MAY 18	ALABAMA* ALABAMA*	6 P.M. 2 P.M.
			2 P.M.
	OURNAME		TDA
May 2		SEC Tournament	TBA
	TOURNAM		TC 4
	1-June 3	NCAA Regionals NCAA Super Regionals	TBA TBA
June 7 June 1		College World Series	TBA

Home games in $\operatorname{\mathbf{BOLD}}\nolimits\operatorname{\mathbf{CAPS}}\nolimits$

All home games at Plainsman Park | All times central
* SEC game



GAMES 21-23 AUBURN, ALA. (Samford Stadium-Hitchcock Field at Plainsman Park)

#17 AUBURN TIGERS (14-6, 0-3 SEC)

Head Coach: Butch Thompson (Birmingham-Southern, 1992)
Career Record: 309-214-1 (10th season) | Record at Auburn: 270-193-1 (9th season)



VS.

#1 ARKANSAS RAZORBACKS (17-2, 3-0 SEC)

Head Coach: Dave Van Horn (Arkansas, 1984)

Career Record: 1,441-683 (35th season) | Record at Arkansas: 856-443 (22nd Season)

» QUICK HITTERS

- Auburn is 4-3 in SEC home opening series under head coach Butch Thompson with five of the seven series coming against top-10 teams.
- The Tigers are 10-2 at Plainsman Park this season and are outscoring the opponent 116-54.
- The team has held the opponent to four or fewer runs in seven of 12 home games and has turned in a 3.63 ERA at Plainsman Park.
- The pitching staff matched a season low with one run allowed Tuesday and turned in a season-best 13-1 strikeout-to-walk-ratio while throwing 72 percent strikes in the game.
- Auburn has homered in 18 of 20 games this season, including all 12 home games.
- The Tigers have homered multiple times in 10 of 12 home games, including eight straight.
- After this weekend, Auburn will have played the No. 1 team in the country in five of the last six full seasons, including each of the last three at home.
- The Tigers are 49-54 all-time against Arkansas, including 25-20 at Plainsman Park, and are looking for the first series win in the matchup since 2017.

PITCHING MATCHUP		
AUBURN	ARKANSAS	
THU JR RHP Conner McBride	(3-0, 2.41) vs. JR LHP Hagen Smith	(3-0, 1.57)
FRI JR RHP Chase Allsup	(1-1, 7.15) vs. JR RHP Brady Tygart	(3-0, 0.73)
SAT R-JR RHP Joseph Gonzalez	(2-1, 6.92) vs. JR LHP Mason Molina	(3-0, 2.74)

GAME INFO

Streak: 15

Game Times: 6 p.m. | 6 p.m. | 2 p.m. CT
Site: Auburn, Ala. / Plainsman Park (4096)
TV: SEC Network (Thu) / SEC Network + (Fri/Sat)
Talent (Thu): Dave Neal (pxp), Gregg Olson (analyst)
Talent (Fri): Wiley Ballard (pxp), Gregg Olson (analyst)
Talent (Sat): Wiley Ballard (pxp), Mark Fuller (analyst)
Radio: 94.3 FM/100.3 FM | AuburnTigers.com
Talent: Brad Law, Paul Ellen
Live Stats: StatBroadcast.com
Twitter Updates: @AuburnBaseball
Postgame Recap: Auburn Tigers.com
Series History: Auburn trails, 49-54
Auburn: Auburn leads, 25-20
Fayetteville: Auburn trails, 19-29
Neutral: Series tied, 5-5

Date: Thursday-Saturday, March 21-23, 2024

AUBURN 14-6, 0-3 SEC

Team Leaders
Batting Average: R-JR IF Cooper McMurray (.362)

 Runs:
 SO C Ike Irish (23)

 2B:
 R-JR IF Cooper McMurray (7)

 HR:
 R-JR IF Cooper McMurray (8)

 RBI:
 Two tied (28)

 Stolen Bases:
 GR IF Cooper Weiss (16-17)

ARKANSAS 17-2, 3-0 SEC

Team Leaders
Batting Average: FR IF Nolan Souza (.355)
Runs: JR OF Kendall Diggs (18)
2B: JR OF Kendall Diggs (7)
HR: JR OF Kendall Diggs (5)

RBI: SO IF **Wehiwa Aloy** (19) Stolen Bases: JR OF **Will Edmunson** (4-5)

POT	POTENTIAL STARTING LINEUP											
Pos.	#	Player	AVG	AB	R	Н	2B	3B	HR	RBI	SB-SBA	ВВ
С	18	lke Irish	.325	80	23	26	5	1	6	28	2-2	12
1B	26	Cooper McMurray	.362	69	20	25	7	0	8	28	0-0	15
2B	5	Javon Hernandez	.200	45	9	9	1	1	0	5	5-5	9
3B	7	Deric Fabian	.238	63	12	15	2	0	5	21	3-3	15
SS	2	Cooper Weiss	.328	64	21	21	5	0	3	19	16-17	16
LF	21	Mason Maners	.359	64	22	23	5	2	3	7	5-5	12
CF	3	Chris Stanfield	.254	63	14	16	4	1	1	8	5-6	13
RF	27	Bobby Peirce	.242	66	18	16	1	2	4	16	1-2	8
DH	19	Christian Hall	.220	41	7	9	2	0	4	10	0-0	14



AUBURN'S RECORD WHEN...

AUBURN'S RECURD WHEN		
	2024	Under
Overall	2024 14-6	Thompson 270-193-1
SEC	0-3	96-116
Non-Conference	14-3	152-58-1
Postseason	0-0	22-21
Home	10-2	179-85-1
Away	0-3	60-82
Neutral	4-1	27-23
Current streak	W1	W1
Last 5 games	2-3	2-3
Last 10 games	6-4	6-4
Situational:	7 7	170 CF
AU scores first Opp. scores first	7-3 7-3	172-65
AU scores 4+ runs		98-128-1 247-91-1
AU scores 3 runs or less	1-1	23-102
AU leads after 7 innings	13-0	220-18
8 innings	10-0	241-14
AU trails after 7 innings	0-6	21-146
8 innings	0-6	8-155
Game tied after 7 innings	1-0	24-25-1
8 innings	1-0	9-17-1
Extra Innings	0-0	13-20
1-run games	2-0	56-49
2-run games	1-1	6-20
3-run games	0-1	27-27
Games decided by 5+ runs	10-3	124-63
vs. LH Starter	5-3	79-59
vs. RH Starter	9-3	192-133-1
More hits than opponent	9-0	198-34
Fewer hits than opponent	4-6	46-146
Hits are tied	1-0	23-14-1
AU has 10+ hits	8-1	164-69-1
Opp. has 10+ hits	2-6	64-121-1
Hit a home run	13-5	<u> 188-89-1</u>
Opp. hits a home run	10-4	<u>125-128-1</u>
AU quality start	2-0	74-22
Opp. quality start	1-2	29-68
AU commits no errors	6-2	126-51
Opp. commits no error	4-2	79-98
By Day:		
Sunday	3-2	41-37-1
Monday	0-0	3-2
Tuesday	4-0	56-21
Wednesday	1-0	21-8
Thursday	0-0	9-18
Friday	3-1	69-43
Saturday	3-3	67-61
Day Games (first pitch before 6 p.m.)	8-5	144-105-1
Night Games (first pitch after 6 p.m.)	6-1	126-88
Doubleheaders	1-1	32-20
Dy Month.		
By Month:	7-1	E7 1C 1
February March	7-1 7-5	57-16-1
April		94-52
May	<u> </u>	58-60 43-50
lune	0-0	16-12
june	0-0	10-12
By Jersey:		
White	0-0	60-33
Blue	4-1	60-41
Orange	3-2	57-40
Gray	1-1	33-44
Pinstripes	5-0	43-27-1
Cream Throwback	1-2	15-8

UNIVERSITY INFORMATION

Location	Auburn, Ala.
Enrollment	31,526
Founded	October 1, 1856
Nickname	Tigers
Colors	Burnt Orange and Navy Blue
President	Dr. Christopher B. Roberts
Athletics Director	John Cohen
Conference	Southeastern (SEC West)
Stadium / Capacity	Samford Stadium-Hitchcock Field
	at Plainsman Park / 4,403
Ticket Office Phone	855-282-2010

BASEBALL COACHING / SUPPORT STAFF

Head Coach	Butch Thompson (Bir	mingham-Southern, 1992)
Record at Auburn /	/ Seasons	270-193-1 (.583) / 9th
Career Coaching Re	ecord / Seasons	309-214-1 (.591) / 10th
Assistant Coach	Karl Non	emaker (Vanderbilt, 2002)
Assistant Coach		Gabe Gross (Auburn, 2012)
Pitching Coach	Everett T	eaford (Georgia Southern)
Dir. of Player Develop	oment Scott Foxhall (Co	ollege of Charleston, 1994)
Director of Operation	s Greg [Orye (Southern Miss, 1998)
Athletic Trainer	Anthony Sandersen (S	South Dakota State, 2004)
Strength & Condition	ing Chris Joyner (Minnes	sota State - Mankato, 2001)

PROGRAM HISTORY

Modern Era Program Record (sin	ce 1949)	2,077-1,426-5 (.593)
College World Series Appearance	es / Last	6 / 2022
College World Series Record		4-12 (.250)
NCAA Regional Appearances/ La	st	24 / 2023
NCAA Regional Record		54-47 (.535)
NCAA Super Regional Appearance	ces / Last	4 / 2022
NCAA Super Regional Record		5-6 (.455)
Last Postseason Opponent	Arkansas / 2	2022 College World Series
Result		Lost, 11-1

POSTSEASON HISTORY

College World Series Appearances: 6 (1967, 1976, 1994, 1997, 2019, 2022)

Super Regional Appearances: 4 (1999, 2018, 2019, 2022)

NCAA Regional Appearances: 24 (1963, 1967, 1976, 1978, 1987, 1989, 1993-95, 1997-2003, 2005, 2010, 2015, 2017, 2018, 2019, 2022, 2023)

NCAA Regional Titles: 8 (1967, 1976, 1994, 1997, 1999, 2018, 2019, 2022)


MEDIA RELATIONS

Baseball Contact: George Nunnelley, Asst. Director - Athletics Comm.

Cell: 502-609-9982

Email: gnunnelley@auburn.edu

Twitter: @gnunnelley Associate AD: Kirk Sampson







	2024 AUBURN BASEBALL ROSTER							
No.	Name	Pos.	CI.	B/T	Ht.	Wt.	Exp.	Hometown (Previous School)
1	Caden Green	IF	Sr.	R/R	6-0	170		Tulsa, Okla. (Seminole State)
2	Cooper Weiss	IF	Gr.	R/R	5-11	201	TR	Fort Myers, Fla. (Miami [OH])
3	Chris Stanfield	OF	So.	R/R	6-2	195	1L	Tallahassee, Fla. (Chiles)
4	Carter Wright	С	Sr.	R/R	5-10	200	1L	Blairsville, Ga. (Iowa Western)
5	Javon Hernandez	IF	Sr.	R/R	5-7	171	TR	Danbury, Conn. (Jacksonville State)
6	Cale Stricklin	С	Fr.	R/R	5-10	197	HS	Watkinsville, Ga. (North Oconee)
7	Deric Fabian	IF	Jr.	R/R	6-3	190	TR	Ocala, Fla. (Florida)
8	Eric Guevara	IF	Fr.	R/R	5-11	204	HS	Parque Lefevre, Pan. (Georgia Premier)
10	Kaleb Freeman	IF/C	Jr.	B/R	6-0	202	JC	Flowery Branch, Ga. (St. John's River State)
11	Gavin Miller	IF	So.	R/R	5-11	202	1L	Oakdale, Pa. (West Allegheny)
12	Drew Nelson	LHP/OF	So.	L/L	5-11	206	1L	Troy, Ala. (Pike Liberal Arts)
13	Ben Schorr	RHP	R-Jr.	R/R	6-1	209	2L	Columbus, Ga. (Columbus)
14	Cade Belyeu	OF	Fr.	L/R	6-4	209	HS	Auburn, Ala. (Auburn)
16	Cole Edwards	OF	Fr.	R/R	6-5	213	HS	Hoover, Ala. (Spain Park)
18	lke Irish	С	So.	L/R	6-2	203	1L	Hudsonville, Mich. (St. Mary's Prep)
19	Christian Hall	IF	Gr.	L/L	6-2	254	TR	Calera, Ala. (UAB)
20	Dylan Watts	RHP	So.	R/R	6-2	187	JC	Enumclaw, Wash. (Tacoma CC)
21	Mason Maners	OF	Sr.	L/R	6-0	191	TR	Vestavia Hills, Ala. (Jacksonville State)
22	Hayden Murphy	RHP/IF	So.	R/R	6-3	191	1L	Chula, Ga. (Tiftarea Academy)
23	Parker Carlson	RHP	Jr.	R/R	6-1	188	2L	Mobile, Ala. (Faith Academy)
24	Carson Myers	LHP	Jr.	L/L	6-2	204	TR	Bowling Green, Ky. (UAB)
25	Tanner Bauman	LHP	Sr.	L/L	6-4	225	1L	Jacksonville, Fla. (St. John's River State)
26	Cooper McMurray	IF	R-Jr.	L/L	6-3	261	1L	Tulsa, Okla. (Kansas)
27	Bobby Peirce	OF	Gr.	R/R	6-0	187	3L	Scottsdale, Ariz. (South Mountain)
29	Christian Herberholz	RHP	R-Sr.	R/R	5-11	195	1L	Scottsboro, Ala. (Southern Union)
32	Griffin Graves	LHP	Fr.	L/L	5-10	184	HS	Jackson, Tenn. (Trinity Christian)
33	Will Cannon	RHP	Jr.	R/R	6-1	201	1L	Phenix City, Ala. (Northwest Florida State)
38	Conner McBride	RHP	Jr.	R/R	6-1	205	JC	San Diego, Calif. (St. John's River State)
40	Cam Tilly	RHP	Fr.	R/R	6-1	201	HS	Newburgh, Ind. (Castle)
41	John Armstrong	RHP	Jr.	R/R	5-11	223	2L	Marietta, Ga. (Harrison)
43	Alex Petrovic	RHP	Fr.	R/R	6-5	232	HS	Cypress, Texas (Concordia Lutheran)
45	Joseph Gonzalez	RHP	R-Jr.		6-4	233	2L	Humacao, P.R. (Leadership Christian Academy)
46	Chase Allsup	RHP	Jr.	R/R	6-2	235	2L	Dothan, Ala. (Dothan)
47	Cameron Keshock	RHP	So.	R/R	6-5	224	1L	Spanish Fort, Ala. (Spanish Fort)
49	Drew Sofield	LHP	Fr.	L/L	6-2	206	HS	Young Harris, Ga. (Towns County)
51	Ty Mauldin	IF		L/R	5-11	187	RS	Trussville, Ala. (Snead State)
52	Sam Robertson	IF	Fr.	R/R	6-2	176	HS	Oxford, Ala. (Oxford)
53	Konner Keplinger	LHP	Fr.	R/L	6-0	183	HS	Morris, Ala. (Mortimer Jordan)
54	Konner Copeland	LHP	5th	L/L	6-2	181	2L	Mobile, Ala. (Pensacola State)
77	Zach Crotchfelt	LHP	Fr.	L/L	6-2	210	HS	Jackson, N.J. (Jackson Memorial)

COACHES & STAFF

UALE	1E3 & 3 I ALL	
30	Butch Thompson	Head Coach
36	Karl Nonemaker	Assistant Coach
39	Gabe Gross	Assistant Coach
17	Everett Teaford	Pitching Coach
	Scott Foxhall	Director of Player Development
	Greg Drye	Director of Operations
	Sara Elizabeth Jackson	Special Assistant to the Head Coach
	Chris Joyner	Strength & Conditioning
	Anthony Sandersen	Athletic Trainer
	Wyn Grantham	Athletic Trainer Intern

PRONUNCIATION GUIDE

Tanner BAUMAN I	BOW-man (of a boat)
Cade BELYEU	Bah-LOO
Eric GUEVARA	Gwe-VAR-ah
JAVON Hernandez	JAY-von
Konner KEPLINGER	Kep-ling-ER
Cameron KESHOCK	KEY-shock
Mason MANERS	MAY-ners
Ben SCHORR	Shore
Cooper WEISS	WHY-ce (like 'ice')





30

BUTCH THOMPSON

HEAD COACH

THE AUBURN SKIPPER

- NIne College World Series appearances / 19 postseason appearances
- 2013 National Runner-up (Mississippi State)
- · 2001 National Champion (Birmingham-Southern)
- 2014 Baseball America/ABCA National Assistant Coach of the Year
- 2006 FCA Coach of the Year
- · Coached 21 pitchers who went on to pitch in the Major Leagues
- Recruited and coached 39 pitchers who were drafted out of college that weren't drafted out of high school

Butch Thompson enters his ninth season at the helm of the program in 2023, posting a record of 256-187-1 in his first eight seasons. He has led the program to the College World Series in two of the last four postseasons.

Butch Thompson was named Auburn's head baseball coach on October 22, 2015 and enters his ninth season with the Tigers in 2024.

Thompson has returned the Tigers to prominence in seven seasons on The Plains as he has guided the team to a 256-187-1 overall record and has advanced to the NCAA Tournament five of the last six postseasons, including three Super Regional appearances in the last five years and two trips to the College World Series in the last four postseasons.

Thompson, who spent three seasons as an assistant coach and recruiting coordinator at Auburn from 2006-08, returned to The Plains after seven seasons at Mississippi State as both associate head coach and pitching coach.

A native of Amory, Miss., Thompson has coached 33 Division I All-Americans and 46 all-conference performers. He has seen 21 of his former pitchers called up to Major League Baseball, including 15 since 2014. Thompson has also turned 39 pitchers who went undrafted out of high school into MLB draft picks.

Along with his pitching pedigree, Thompson is also considered one of the top recruiters in the country. Since 2003, he has secured 16 recruiting classes that were ranked in the top 10 by either Baseball America or Perfect Game, including the program record No. 4 class in 2017 and No. 5 class in 2022. His classes signed from 2006-08 at Auburn each ranked in the top 18 nationally.

In 31 years of coaching at the collegiate level, including 22 in the Southeastern Conference, Thompson has coached nine College World Series participants, including leading the Tigers to the program's first trip to the College World Series in 22 years in 2019 and taking the team back for the second time in three postseasons in 2022. Thompson became one of five active SEC coaches who have taken their program to a pair of College World Series in a three-year span. Thompson has also coached one national champion and a national runner-up, won nine conference championships and made 19 postseason appearances.

Thompson was named the 2006 Fellowship of Christian Athletes SEC Coach of the Year while at Auburn and the 2014 Baseball America and American Baseball Coaches Association (ABCA) National Assistant Coach of the Year while at Mississippi State.

During his tenure with the Tigers, Thompson led the team to three straight NCAA Tournament appearances from 2017-19 for the first time since 2001-03, including back-to-back super regionals in 2018 and 2019 for the first time in program history, and has now hosted back-to-back regionals for the first time in program history.

Auburn's second straight regional host bid in 2023 came thanks to a secondhalf run for the record books, and the Tigers became one of five programs in the country and two in the SEC to host each of the last two seasons.

Auburn posted a league-best 12-3 record in the final five weeks of conference play and finished the SEC season with 17 wins, the most since winning the SEC West in 2010. The Tigers finished top five in the league in back-to-back seasons for the first time since 2002-03. The 12-3 stretch was the program's best since also going 12-3 in the final 15 games of the 2010 season and the nine-game SEC winning streak at the end of the regular season and first game of the SEC Tournament was the team's longest since 1995.

Auburn has finished six of Thompson's eight seasons in the top 25, including three in the top 10. The No. 5 national ranking to finish 2022 was tied for the second highest mark in program history.

In seven seasons at MSU, Thompson made four NCAA regional trips, two Super Regionals, won the SEC Tournament and advanced to the College World Series



finishing as NCAA runner-up in 2013. In three of his last four seasons in Starkville, the Bulldogs' staff ERA finished no higher than 3.06. Thompson's 2013 pitching staff was one of two nationally to finish in the top 15 in ERA, strikeouts per nine innings and hits allowed per nine innings.

In addition to his experience at Auburn and Mississippi State, Thompson also spent four seasons at Georgia from 2002-05, including a trip to the College World Series in 2004. While there, he guided the development of future Major Leaguers Josh Fields, Mitchell Boggs and Brooks Brown.

Thompson launched his coaching career as pitching coach and top assistant at Huntingdon College (Ala.) in 1993, before returning to his alma mater in Birmingham, where he helped lead the Panthers to back-to-back Southern States Conference Championships and in 1995 coached BSC to its first NAIA World Series berth.

Thompson left BSC briefly to serve as head coach at Jefferson State Community College in Birmingham in 1997. While at ISCC, he was honored as the Regional Tournament Coach of the Year, the ABCA Alabama Junior College Coach of the Year and the Southeast Region Coach of the Year after guiding ISCC to a 39-21 mark, the AJCAA Region 22 State Championship and a thirdplace finish in the NJCAA Division II World Series.

He returned to Birmingham-Southern as top assistant the following season, beginning a four-year run during the most successful span in BSC baseball history. The Panthers won 196 games and four TranSouth Conference Championships and made three-consecutive appearances in the NAIA World Series. BSC's 2001 team posted a school-best 55-11 mark and captured the NAIA National Championship.

In 2002, Thompson joined the SEC baseball coaching fraternity as a pitching coach and recruiting coordinator at Georgia and has been a part of the league for the past 22 seasons.

Thompson currently serves as the large-school representative for the Alabama Baseball Coaches Association and is an All-American committee member representing the South region for the American Baseball Coaches Association.

Thompson prepped at Amory (Miss.) High School and later starred as a pitcher at Itawamba (Miss.) Community College from 1989-90. He is a member of both the ICC Athletic Hall of Fame (Class of 2014) and MACCC Hall of Fame (Class of 2021).

Thompson earned a Bachelor's Degree in History at BSC in 1992 and completed a Master's Degree in Sports Administration at UAB in 1996. He is married to the former Robin Ashe of Birmingham, Ala., and they are the parents of three daughters -- Anna, Olivia and Madelyn Gail -- and the grandparents of Mary Gail Moreman.





THE FUTURE OF PLAINMAN PARK

Auburn Athletics finalized plans for the previously approved \$30 million Plainsman Park renovation project last summer.

The renovations are highlighted by the additions of three new premium experiences – the Hall of Fame Club, First Base Club, and Home Plate Club – as well as a unique general admission space atop the War Eagle Wall in left field.



HALL OF FAME CLUB

A tribute to Auburn, Southeastern Conference and Major League Baseball great Frank Thomas, the Hall of Fame Club will add approximately 100 premium seats at field level and is open for the 2024 season. Divided between two tiered rows, these high-end leather seats will offer a dynamic field-level view behind home plate. Club members will have access to a 3,000-square foot climate-controlled club space featuring food, drinks, televisions, restrooms, and indoor seating.



FIRST BASE CLUB

A new three-story structure that will complement Plainsman Park's classic ballpark architecture, the expanded Plainsman Patio and First Base Club will provide a variety of new fan experience offerings, including indoor and outdoor viewing areas, new concession offerings, expanded restrooms, and more. The space will be completed for the 2025 season.


At inner-concourse level, the new covered Plainsman Patio space will provide expanded standing room space, while offering access to an all-new walk-in concession market.

The third level will feature an all-new upscale ballpark experience with the First Base Club. This area is expected to include approximately 200 new seats ranging in type from cushioned chairback seats to outdoor loge seating options, and will offer elevated food and beverage options, a climate-controlled indoor space, as well as private restrooms.



HOME PLATE CLUB

By relocating the existing press box to a new location on the third level of the First Base Club structure, a new high-end club experience will be developed atop the home plate grandstands. With one of the best views in the ballpark, this area is expected to include approximately 50 high-end seats and a climate-controlled environment with access to food, drinks, restrooms, and more premium amenities. This space will be completed prior to the 2025 season.



WAR EAGLE WALL

The experience Auburn fans love within the Tiger Terrace along the third base line will soon be expanded to provide access to a unique experience atop the War Eagle Wall in left field. A general admission space that will be completed for the 2025 season, this project will add a two-tiered terrace atop the wall to provide a one-of-a-kind experience in college baseball.

ENHANCED STUDENT EXPERIENCE

As Auburn University students continue to pack Plainsman Park, the first phase of renovations prior to the 2024 season will provide an enhancement to the current standing room area beyond the right-center field fence. This portion of the project will provide a multi-tiered, elevated platform to bring students closer to the action while providing expanded standing room capacity.

EXPANDED AND RENOVATED TEAM SPACES

The third phase of the project will include upgrades to the student athlete experience through renovated and expanded team spaces. These upgrades include a renovation and expansion of the Tim Hudson Locker Room, a new bullpen and pitching lab, new weight room and nutrition area, new team meeting room, and new coaches' offices. This phase of the project is scheduled to be completed throughout 2025-26.



NATIONAL POLLS

BASEBALL AMERICA

March 18

- 1. Arkansas*
- 2. Vanderbilt*
- 3. Clemson
- 4. Oregon State
- 5.LSU*
- 6.Duke
- 7. Florida State
- 8. Florida
- 9. Alabama*
- 10. Texas A&M*
- 11. Tennessee* 12. East Carolina
- 13. Virginia*
- 14. Oklahoma
- 15. Wake Forest
- 16. Mississippi State*
- 17. Ole Miss*
- 18. TCU
- 19. UC Irvine
- 20. Dallas Baptist
- 21. South Carolina
- 22. Costal Carolina 23. North Carolina
- 24. Campbell
- 25. Southern Miss

Π1 RΔSFRΔII

March 18

- 1. Arkansas*
- 2. Oregon State
- 3. Vanderbilt*
- 4. Clemson
- 5. I SU³
- 6. Florida
- 7. Texas A&M*
- 8. Tennessee*
- 9 Duke
- 10. East Carolina
- 11. Alabama*
- 12. Florida State
- 13. Costal Carolina
- 14. Virginia*
- 15. Dallas Baptist 16. Wake Forest
- 17. Oklahoma
- 18 TCII
- 19. Virginia Tech
- 20. North Carolina
- 21. Mississippi State
- 22. Campbell
- 23. AUBURN
- 24. UC Irvine
- 25. UC Santa Barbara

USA TODAY

March 18

- 1. Arkansas*
- 2. Oregon State
- 3. Vanderbilt* 4. LSU*
- 5. Clemson
- 6. Texas A&M*
- 7. Tennessee*
- 8. Florida
- 9 Duke
- 10. Alabama*
- 11. Virginia*
- 12. Florida State
- 13. East Carolina
- 14. Wake Forest
- 15. Costal Carolina
- 16. Dallas Baptist
- 17. North Carolina
- 18. TCU
- 19. Campbell
- 20. Oklahoma
- 21. UC Irvine
- 22. UC Santa Barbara
- 23. Virginia Tech
- 24. AUBURN
- 25. Kentucky

PERFECT GAME

NCBWA Mar. 18

- 1. Arkansas*
- 2. Oregon State
- 3. Clemson
- 4. Vanderbilt*
- 5. LSU*
- 6. Texas A&M*
- 7. Tennessee*
- 8. Alabama*
- 9. Duke
- 10. Florida 11. Florida State
- 12. Virginia*
- 13. Coastal Carolina
- 14. East Carolina
- 15. Wake Forest 16. Dallas Baptist
- 17. North Carolina
- 18. TCU
- 19. Campbell
- 20. UC Irvine
- 21. Kentucky
- 22. UC Santa Barbara

25. South Carolina

AUBURN IN THE POLLS

2/19 20 NR 24 22 14 2/26 19 23 20 20 14 22

3/4 18 19 19 20 13 20

3/11 17 18 19 20 12 19

3/18 NR 23 23 NR 17 24

BA D1 CB NC PG USA Pre. 23 NR NR 25 15 NR

23. Oklahoma 24. Mississippi State*

March 18

- 1. Arkansas*
- 2. Oregon State
- 3. Vanderbilt*
- 4. Clemson
- 5. LSU
- 6. Florida
- 7. Texas A&M*
- 8. Florida State
- 9. Duke
- 10. Dallas Baptist
- 11. Alabama
- 12. Tennessee
- 13. East Carolina
- 14 Costal Carolina
- 15. Virginia* 16. Wake Forest
- 17. **AUBURN**
- 18. Oklahoma
- 19. Campbell
- 20. UC Santa Barbara 21. TCU
- 22. North Carolina 23. UC Irvine
- 24. Kentucky 25. Southern Miss

CB FOUNDATION

March 18

- 1. Arkansas*
- 2. Oregon State
- 3. Vanderbilt*
- 4. LSU*
- 5. Texas A&M*
- 6. Tennessee*
- 7. Virginia*
- 8. Clemson 9. Wake Forest
- 10. Florida
- 11. Duke
- 12. Florida State
- 13. Dallas Baptist
- 14. East Carolina
- 15. North Carolina
- 16. TCU
- 17. Coastal Carolina
- 18. Alabama*
- 19. Georgia Tech*
- 20. N.C. State 21. Texas Tech
- 22. Campbell
- 23. AUBURN
- 24. South Carolina 25. Kentucky*

NEWS & NOTES

- SCOUTING THE RAZORBACKS • Arkansas enters the weekend as the unanimous No. 1 team in the country. The Razorbacks have a 17-2 overall record and are coming off a sweep of Missouri to start SEC play last weekend.
- Offensively, the Razorbacks are hitting .287 as a team with six players hitting .300 or better, led by Nolan Souza's .355 clip.
- On the mound, Arkansas leads the country in multiple pitching categories including ERA (2.35), hits allowed per 9.0 innings (5.77), strikeout-to-walk ratio (4.64), strikeouts per 9.0 innings (13.6) and WHIP (0.97).

MIDWEEK RECAP

· Auburn won a 2-1 game against South Alabama in Montgomery Tuesday. The pitching quartet of Herberholz, Petrovic, Carlson and Watts allowed just one run on five hits with one walk and 13 strikeouts.

BOMBS & BAGS

- · Auburn entered the week one of eight teams in the country, including two power five programs, with 35+ home runs and 35+ stolen bases this season.
 - Auburn: 37 HR, 38 SB
 - Campbell: 44 HR, 39 SB
 - Coastal Carolina: 44 HR, 36 SB
 - Dallas Baptist: 39 HR, 37 SB
 - Georgia Tech: 41 HR, 36 SB
 - Memphis: 36 HR, 42 SB - Morehead State: 42 HR: 41 SB - USC Upstate: 42 HR, 40 SB

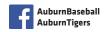
- MR. ALL-AMERICA · After becoming Auburn's 20th Freshman All-American in program history a season ago, including the program's first since 2018, Irish garnered Second Team Preseason
- All-America honors from the NCBWA. • Irish set Auburn's freshman doubles record (24) and led
- freshmen nationally in the category. • He started his sophomore season by going 4-for-5 with a homer and four RBI in the opener vs. EKU and is tied for
- the team lead in RBI (28) and second in homers (six). • Irish has driven in a run in 17 of 20 games this season.

- 100-HIT CLUB • Irish collected his 100th career hit in his 68th career game played with a solo homer in the first inning of game
- two vs. UConn (March 2). · He became the fourth fastest player in program history
 - Scott Pratt (1998): 61 games
 - Todd Faulkner (1998-99): 63 games - Tim Hudson (1996-97): 66 games
 - Ike Irish (2023-pres): 68 games - Gabe Gross (1999-2000): 70 games - Tyler Johnstone (2005-06): 70 games

FLARE FOR THE DRAMATIC

to reach the milestone.

- Two of Mason Maners' three home runs this season have been game-tying or game-winning homers in the seventh inning or later.
 - 7th inning vs. Iowa (2/23)
 - 9th inning vs. Austin Peav (3/8)





DIGGIN' THE LONG BALL

- Auburn has homered in 18 of 20 games this season, including multiple homers 13 times.
- The team homered in 16 straight games to start the season, the longest season-openinghomer streak in program history.
- The team's 37 homers through 20 games are the most in the first 20 games of a season since 2009 (46), and the team ranks 19th in the country in the category.
- Two of the program's top six home run totals have come in the last three seasons 86 (2021) and 84 (2023) and Auburn is one of three programs to have a player hit 20 or more home runs in each of the last two seasons DiChiara (22 in 2022), Ware (24 in 2023).

RUNNING AT A RECORD-SETTING RATE

- Graduate transfer Cooper Weiss has set Auburn's single-game record with four stolen bases twice this season - Feb. 18 vs. EKU and Feb. 27 vs. Samford.
- Weiss ranks second in the country with 16 stolen bases in 17 attempts.
- Auburn has stolen 40 bases through 20 games, marking the most stolen bases through 20 games since 2012 (53).
- The Tigers didn't reach 40 stolen bases last season until the final weekend of the regular season (52 games).

COOP KEEPS CRUSHING

- Since hitting a grand slam and driving in a career-high six runs vs. Wichita State on Feb. 24, Cooper McMurray is hitting .442 (23-for-52) with 7 2B, 7 HR, and 26 RBI in 14 games.
- McMurray hit his 20th HR in an Auburn uniform in his 59th game played last Tuesday.
- He went 4-for-4 with 3 2B, 1 HR and 4 RBI in the finale vs. Austin Peay and became the first player since Cole Foster in 2022 to record four extra-base hits in a game.
- His 14 homers in 2023 were the third most by an Auburn newcomer in the BBCOR era -DiChiara (22 in 2022), Julien (17 in 2018).
- Eleven of McMurray's homers last year came in conference play, tied for the eighth most in the league, and he became Auburn's first player since 2010 with three multi-homer SEC performances.

FABIAN CAUGHT FIRE

- Deric Fabian hit four of his five home runs this season in five games from Mar. 3-10 and is hit .471 (8-for-17) with 10 RBI in the span.
- He turned in his first career multi-homer game vs. Alr Force on Mar. 3 and went 4-for-6 with three homers and six RBI in two games.
- Through 20 games, Fabian is third on the team in home runs (five) and RBI (21).
- He is tied for second on the team with six multi-RBI games and tied for fourth with five multi-hit efforts.

ARMS APLENTY

• Auburn returns nearly 80 percent of its inning pitched from a season ago, including seven of its top eight innings guys.

CARLSON IS COMING ON STRONG

- Parker Carlson has turned in six straight scoreless outings to start the season, including back-to-back 2.0 innings performances at Vandy and vs. South Alabama.
- The junior retired all six batters he faced and matched a career high with four strikeouts en route to earning his first win of the season and third of his career vs. the Jaguars Tuesday.

MR. McBRIDE IS MAKING MOVES

- After making four straight midweek starts to begin the season, Conner McBride will make his first weekend start Thursday vs. Arkansas.
- McBride has earned a win in three striaght midweek starts, going 5.0 innings and allowing two or fewer runs in all three games.

GONZO IS GOOD TO GO

- After pitching in just one game last season, Joseph Gonzalez returned to the starting rotation the first three weeks of the season and earned a win in his first two starts.
- Gonzalez was out of the rotation vs. Austin Peay to work on mechanical issues in his delivery but returned for the series finale at Vanderbilt, allowing one earned run in 3.1 IP.

CANNON THE CLOSER

- Junior right-hander Will Cannon returned to the closer role after ranking tied for fifth in the SEC in the category a season ago.
- Cannon finished the game in 15 of his 20 relief appearances last year, the fourth most games finished in the league, and has done so in five of his six appearances this year.
- He was tabbed to the NCBWA Stopper of the Year Award Preseason Watch List after being named to the midseason list last year.

BAUMAN A KEY TO THE BULLPEN

- After ranking second on the team in innings last season (53.0) and tied for third in appearances (22), Bauman leads the team with eight appearance this season.
- Six of his eight appearances this year have been scoreless outings.
- He fininshed his first game of the season last Tuesday vs. Troy 1.0 IP, 2 H, 1 BB, 2 K.

TILLY TAKES THE HILL

- Freshman right hander Cam Tilly earned a win in three straight appearances against No. 18 Iowa, UConn and Austin Peay.
- Tilly turned in a season-high 4.0 innings against the Huskies and retired 10 of the final 11 batters he faced in the outing.
- Prior to arriving at Auburn, Tilly won gold with the USA Baseball U18 National Team at teh 2022 WBSC baseball World Cup.

TOP-RANKED TRANSFERS

- Auburn was tabbed by D1Baseball.com to have the No. 14 tranfer class in the country.
- The team's five transfers in the top 130 are tied for the sixth most in the nation.
 - Deric Fabian (Florida): No. 29
 - Mason Maners (Jax State): No. 77
 - Javon Hernandez (Jax State): No. 86
 - Cooper Weiss (Miami [OH]): No. 116
 - Carson Myers (UAB): No. 129
- Fabian, Maners, Hernandez and Weiss have made a combined 67 starts while Myers is second on the team with a 4.79 ERA and has been in the starting rotation all five weekends.

STRENGTH OF SCHEDULE

- According to D1Baseball.com's preseason schedule analysis, Auburn will play a league-high 33 quad one games in 2024 home games vs. RPI 1-25, neutral site games vs. 1-40, road games vs. 1-60.
- Five of Auburn's opponents were ranked in the preseason top 10 and seven in the top 20.
- This weekend vs. Arkansas marks Auburn's sixth, seventh and eighth games vs. ranked opponents.
 - vs. No. 18 Iowa: W, 7-5
 - vs. No. 10 Virginia: L, 4-6
 - at No. 8 Vandy: L, 1-11 (8)
 - at No. 8 Vandy: L, 5-13
 - at No. 8 Vandy: L, 6-9
- The Tigers start SEC play with four straight series against top-10 teams at No. 8 Vanderbilt, vs. No. 1 Arkansas, at No. 6 Texas A&M. vs. No. 7 Tennessee.

THOMPSON'S TENURE

- Auburn has hosted back-to-back regionals for the first time in program history and has made a NCAA regional in five of the last six postseasons under Butch Thompson.
- Prior to Thompson's arrival in 2016, Auburn made five tournament appearances in 14 seasons from 2002-15.
- The Tigers have also finished top five in the league in back-to-back years for the first time since 2002-03.
- The team has finished .500 or better in SEC play in four of the last six years under Thompson, and one of the seasons with a sub-.500 SEC record ended in Omaha (2019).
- Prior to Thompson's arrival, the program had turned in just one such season (2010) in 12 years between 2004-15.

SECOND HALF SURGE

- Auburn went a league best 12-3 in the second half of SEC play last year, marking the program's best 15-game stretch in conference play since also going 12-3 in 2010.
- The Tigers won five straight SEC series for the first time since 2010 and were one of two teams (Vanderbilt) to win five straight SEC series at any point during the year.





.330+ HIT CLUB

• The Tigers' quartet of Irish (.361), Bryson Ware (.350), Peirce (.343) and Cole Foster (.336) became the program's first quartet of qualified hitters to hit .330 or higher in a season since 2010 and the SEC's first quartet to accomplish the feat since Kentucky did so in 2017.

CONGRATS GRADS

 Three Auburn players in Christian Hall, Bobby Peirce and Cooper Weiss have earned their bachelor's degree and will wear the SEC graduate patch throughout the season.

ASSISTANTS OF THE YEAR

- Auburn has three coaches on its current staff who have been named the ABCA National Assistant Coach of the Year in their careers.
 - Butch Thompson (2014)
 - Scott Foxhall (2021)
 - Karl Nonemaker (2022)

MLB EXPERIENCE ON STAFF

- The Tigers coaching staff includes three members with big league experience totaling a combined 19 years of experience.
 - Chris Joyner: 8 years
 - Gabe Gross: 7 years
 - Everett Teaford: 4 years

PACK OUT PLAINSMAN PARK

- Auburn has set back-to-back attendance records with attendance totals of 129,948 (2023) and 127,947 (2022) the last two years.
- Prior to the 2022 season, the previous attendance record from 2004 was 111,627.
- The program has again sold out of season tickets for the fourth straight season and has sold a record number of season tickets.
- All 15 SEC games a year ago were sold out, and three have already sold out this year -Mar. 23 vs. Arkansas, Apr. 6 vs. Tennessee and May 18 vs. Alabama.
- The Opening Day crowd of 4,403 was a program record for Opening Day and the 1,091 students in attendance was an all-time high.

MLB DRAFT HISTORY

- With Cole Foster and Bryson Ware being drafted in the third and eighth rounds, respectively, of last year's MLB Draft, it marked the fifth straight year Auburn had multiple top-10 round draft picks, the longest streak in program history.
- Foster and Ware became the highest-drafted inflied duo since 1979. Chase Isbell was also selected in the 15th round.
- Foster became the eighth Auburn player in the last eight years drafted in the top three rounds. Prior to Butch Thompson taking over in 2016, Auburn's last top-three-round pick came in 2007.
- It marked the 49th consecutive year the Tigers had at least one player selected, tied for the longest active streak in the SEC.

PATH TO THE PROS

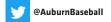
- In eight years under Butch Thompson, Auburn has had 39 draft picks, including 18 in the top 10 rounds and 13 in the top five rounds.
- Both top-10 and top-five rounds totals are good for the most in an eight-year span in program history.

AUBURN IN THE NATIONAL AND SEC RANKINGS

(as of Mar. 20)

TEAM			
	TOTAL	NCAA	SEC
Sacrifice flies	16	9	2
Home runs	37	19	6
Walks	130	20	7
Stolen bases	40	25	3

2 COOPER WEISS	TOTAL	NCAA	SEC
Stolen bases	16	2	1
Sacrifice bunts	5	9	2





never

THE LAST TIME...

BATTING SUPERLATIVES

5 hits in a game 6 hits in a game

Reached base 6 times Reached base 7 times

4 runs in a game 5 runs in a game 6 runs in a game

10-game hitting streak 15-game hitting streak 20-game hitting streak 25-game hitting streak 30-game hitting streak

3 doubles in a game 4 doubles in a game

2 triples in a game 3 triples in a game

2 home runs in one game 3 home runs in one game

7 RBI in a game 8 RBI in a game 9 RBI in a game 10 RBI in a game

Grand slam home run Inside-the-park home run HR to begin game Two HR in one inning HR in consecutive at-bats HR in three consecutive at-bats

HR in consecutive games HR in three consecutive games HR in three consecutive SEC games HR in four consecutive games HR in four consecutive SEC games HR in five consecutive games Walk-off HR Pinch-hit HR

Pinch-hit grand slam HR in first at-bat of season HR in both games of DH

Hit for the cycle

Hit from both sides of plate in same inning Two hits in same inning

Stole home Stole two bases in a game Stole three bases in a game Stole four bases in a game

Hit by a pitch 2 times in a game Hit by a pitch 3+ times in a game

Scored 20 or more runs Scored 25 or more runs Scored 30 or more runs

Scored 5 runs in an Inning Scored 6 runs in an Inning Scored 7 runs in an Inning Scored 8 runs in an Inning Scored 9 runs in an Inning Scored 10+ runs in an Inning Recorded 10+ hits in an Inning Scored in every inning

Recorded 15-19 hits Recorded 20 or more hits

Hit 3 or more home runs in an inning Hit 3 or more home runs in a game Hit 5 or more home runs in a game Hit 7 or more home runs in a game Hit back-to-back home runs Hit back-to-back-to-back home runs

Had 5 doubles Had 6 doubles Had 7 doubles Had 8 doubles Had 9+ doubles

Stole 5 bases in a game Stole 6 bases in a game Stole 7 bases in a game Stole 8 bases in a game

Walked 10+ times Did not strike out in a game Bobby Peirce at Georgia Tech [5-for-5] (4/11/23) Tyler Johnstone vs. Elon [6-for-7, 2B, 3B] (2/25/05)

Kason Howell vs. Florida State [4-5, 2 BB] (6/4/22) Brody Moore vs. Florida State [5-5, 2BB] (6/4/22)

Deric Fabian vs. Austin Peay (3/10/24) Sonny DiChiara vs. Florida State (6/4/22) Bryson Ware vs. Alabama A&M (2/24/21)

Bobby Peirce, 11 games (3/28-4/15/23) Bryson Ware, 18 games (3/14-4/14/23) A. Grier, 22 games, (5/31/15-3/22/16) Justin Fradejas, 27 games (3/23-5/7/10) Casey Dunn, 31 games (2/22 [G1]-4/15/97)

Cooper McMurray vs. Austin Peav (3/10/24) Ken Dempsey vs. Georgia (1971)

Kason Howell vs. #1 LSU (5/7/23)

Ike Irish vs. UConn (3/3/24) Cole Foster vs. Southeastern (6/3/22)

Justin Kirby vs. USC (2/26/23) Justin Bryant at Georgia (3/19/10) Cole Foster vs. Southeastern (6/3/22) Bob Berry vs. Huntington (4/15/82)

Gavin Miller vs. Austin Peay (2/24/24)
Kason Howell vs. Southeastern (3/11/23)
Ryan Bliss vs. #11 0le Miss (5/25/21)
Cole Foster vs. Southeastern [1st] (6/3/22)
[Ke Irish vs. UConn (3/3/24) Edouard Julien (2/20-22/19)
Edouard Julien (2/20-22/19)
Cooper McMurray at #8 Vanderbilt (3/16-17/24)
Bryson Ware (5/23-25/23)
Ike Irish (5/12-19/23)
Cooper McMurray (4/18-23/23)
Mike Bianucci (5/2-9/08) Mine United (3)2-3/60)
Tim Lemons (4/6-10/85)
Mason Maners vs. Austin Peay (3/8/24)
Cade Belyeu vs. Austin Peay (3/10/24)
Edouard Julien vs. BYU (51 - 3/3/18)
Steven Williams vs. Longwood (2/17/18)
Bryson Ware vs. Missouri (5/19/23)

Judd Ward [3B, 1B, HR, 2B] vs. Illinois-Chicago (G1 - 2/15/20)

Cole Foster [1st inn.] vs. Southeastern (6/3/22

Cooper McMurray [2B, HR] vs. Austin Peay [3rd] (3/10/24)

Josh Hall vs. Kansas State (2/20/22) **Cooper Weiss vs. Air Force (3/6/24)** Chris Stanfield vs. Alabama (5/25/23) Cooper Weiss vs. Samford (2/27/24)

Chris Stanfield vs. Austin Peav (3/10/24) Dan Glevenyak at Alabama (4) (4/11/14)

> 24 vs. Austin Peav (3/10/24) 25 vs. Longwood (2/17/18) 33 vs. Alabama A&M (2/24/21)

5, vs. Samford (3rd) (2/27/24) 6, at Ole Miss (5th) (5/13/23) 7, vs. Austin Peay (5th) (3/10/24) 8, vs. Austin Peay (3rd) (3/10/24) 9, vs. Rhode Island (1st) (G1 - 3/5/22) 11, vs. Florida A&M (1st) (3/1/23) 11, vs. Furman (5th) (2/12/00 vs. Austin Peay (3/10/24)

15, vs. Austin Peay (3/10/24) 20, at Ole Miss (5/13/23)

3, vs. Florida A&M [1st] (3/1/23) 4, vs. Austin Peay (3/10/24) 5, at #2 South Carolina (4/30/23) 7, vs. Southeastern (6/3/22 B. Ware & I. Irish vs. Missouri (6th) (5/19/23 Bliss, Miller & Woley vs. Texas A&M (1st) (5/15/21)

> 5, vs. Missouri (5/23/23) 6, vs. Missouri (5/20/21 7, vs. Austin Peay (3/10/24 8, vs. Lipscomb (3/4/23 11, vs. Alabama A&M (2/24/21)

5, vs. UAB (2/20/24) 6, vs. Eastern Kentucky (2/18/24) 7, vs. Presbyterian (5/8/12) 8, vs. Alcorn State (2/22/12)

16, vs. Wichita State (2/24/24) vs. Belmont (3/11/12)

PITCHING SUPERLATIVES

INDIVIDUAL

Casey Mize vs. Northeasterm (3/9/18) (combined) Mike Mueller [2.0], Lee Carter [1.0], Brandon Channell [1.0], Reid Price [1.0], Andrew Skinner [1.0], Arnold Nine-inning no-hitter Nine-inning no-hitter (combined) Hughey [1.0], Ken Clayton [1.0], Cory Dueitt [0.2], Sean Jones [0.1] vs. UAB (3/19/02)

Seven-inning no-hitter Jason Johnson vs. LaGrange College (4/30/91)

Eric Brandon vs. Murray State (3/2/02) Nine-inning perfect game Seven-inning perfect game Jason Johnson vs. LaGrange College (4/30/91)

Nine-inning one-hitter (individual) Keegan Thompson vs. Presbyterian (3/1/14) Tanner Burns [7.0], Cody Greenhill [2.0] vs. Chicago State (3/6/20) Kevin Davis [3.2], Jacob Milliman [1.1], vs. Radford Nine-inning one-hitter (combined) Five-inning one-hitter (2/22/15)

Nine-inning two-hitter Tanner Burns [9.0] vs. Cincinnati (3/1/19)

Complete game Drew Nelson vs. North Alabama [7] (3/28/23) Jack Owen vs. UTSA (3/9/19) K. Thompson vs. Arkansas & LSU (4/4 & 4/11/15) Complete game shutout Consecutive complete games

Struck out 10 batters 10 by Tommy Vail vs. Mississippi State (4/21/23) 11 by Jordan Armstrong vs. Yale (2/25/22) 12 by Casey Mize at Kentucky (3/23/18) Struck out 11 batters Struck out 12 batters Struck out 13 batters 13 by Casey Mize vs. Texas A&M (3/16/18) 15 by Tanner Burns vs. Cincinnati (3/1/19) Struck out 15 batters

TFAM

16, Bright [8], Sheehan [3], Burkhalter [5] vs. Stanford (6/20/22) 20, Fuller [4], Watson [4], Anderson [3], Greenhill [4], Skipper [3], Wade [2] vs. #9 Arkansas (4/5/19) es vs. Ga State, at Missouri (4/5-7/16) Struck out 15+ batters Struck out 20+ batters

Struck out 15 batters consecutive games vs. da State, at Missouri (4/5-7/16) 4-0 vs. Missouri (5/19/23) 16-0 / 12-0 [7] vs. Rhode Island (3/5/22) 2-0 vs. UT Martin / 6-0 vs. UTSA / 5-0 vs. UTSA (3/6-9/19) 4-0 vs. Missouri (5/19/23) ne road 3-0 at Missouri (5/19/23) Shut out an opponent Consecutive shutouts Three straight shutouts

Shut out an SEC opponent
Shut out an SEC opponent on the road
Consecutive SEC shutouts
Consecutive SEC shutouts on the road 5-0 and 4-0 at Miss. State (3/27-28/15) 5-0 and 4-0 at Miss. State (3/27-28/15) 3-0 vs. #1 LSU (5/5/23) Was shut out Was held to one hit vs. #24 Missouri (4/1/18) Was no hit vs. #13 Arkansas (5/25/17)

FIELDING SUPERLATIVES

Deric Fabian/Cooper McMurray vs. Austin Peay (3/9/24) Luke Jarvis vs. Presbyterian (3/11/17) 2 errors in a game 3 errors in a game 4 errors in a game Brett Burnham at Alabama (4/5/00)

3 double plays turned in a game vs. Eastern Kentucky (2/17/24) 4 double plays turned in a game 5 double plays turned in a game at #1 Arkansas (4/3/21)

Triple play (Auburn) Triple play (Opponent) vs. Memphis (5/22/78) at Florida [4th] (3/15/08)

Threw a runner out at HP to end game Bryson Ware at Mississippi State (4/17/22)

MISC. SUPERLATIVES

Won 10 or more consecutive games Won 15 or more consecutive games 15 (2/24-3/22/19) 15 (2/24-3/22/19) Won 8 or more consecutive SEC games 9 (5/6-23/23) 5 (4/2-11/21) Lost 5 or more consecutive games

Home winning streak 21 (1964-66) 14 (1967/1995) Road winning streak Season-opening winning streak 17 (2/7-3/5/97)

7-6, vs. Georgia [11 inn] (3/23/23) Extra-innings victory Extra-innings loss 3-6, vs. Penn [11 inn] (6/2/23)

vs. Eastern Kentucky (2/16-18/24) Swept a 3-game series at Ole Miss (5/12-13/23) at Ole Miss (5/12-13/23) vs. Missouri (5/19-20/23) Swept a road series Swept a road SEC series Swept a SEC series Swept a 4-game series Rhode Island (3/4-6/22) Swept a doubleheader vs. Missouri (5/19/23)

Allowed 3 runs or fewer in a three-game series 2, vs. Chicago State (3/6-8/20) 3, vs. Rhode Island (3/4-6/22) 3, vs. Miss. State (3/27-29/15) Allowed 3 runs or fewer in a four-game series Allowed 3 runs or fewer in a SEC series Allowed 4 runs or fewer in a series 3, vs. UTSA (3/8-9/19) 4, vs. Georgia (4/23-25/15) 3, vs. Miss. State (3/27-29/15) 3, vs. Miss. State (3/27-29/15) Allowed 4 runs or fewer in a SEC series Allowed 3 runs or fewer in a road series Allowed 3 runs or fewer in a SEC road series

Overcome a deficit of 7+ runs 7 runs, [0-7] vs. Mississippi State (4/23/23)

Won a 1-0 game vs. Mercer (5/30/15) [NCAA Regional] vs. Ohio State (2/15/14) Lost a 1-0 game

vs. Austin Peay [9 inn.] (3/8/24) at Georgia Tech [10 inn.] (4/11/23) Walk-off win Walk-off loss





HITTER PROFILES

14 • CADE BELYEU OF

6-4 • 209 • FR • Auburn, AL • Auburn

- · Hit his first career HR last Sunday vs. APSU a pinch-hit, two-run shot to right center
- Made his first career start in RF vs. APSU (3/9)
- Rated by PG as the No. 138 freshman entering the year

CAREE	R ST/	ATISTICS	;							
YEAR	AVG	GP-GS	AB	R	Н	2B	3B	HR	RBI	SB-A
2024	200	10 1	-	2	4	0	0	4	-	0.1

SEASON HIGHS	CAREER HIGHS
AB: 3, vs. APSU (3/9)	3, vs. APSU (3/9/24)
R: 1, two times	1, two times
H: 1, vs. APSU (3/10)	1, vs. APSU (3/10/24)
HR: 1, vs. APSU (3/10)	1, vs. APSU (3/10/24)
RBI: 2, vs. APSU (3/10)	2, vs. APSU (3/10/24)

16 • COLE EDWARDS OF

6-5 • 213 • FR • Hoover, AL • Spain Park

- · Hit a single 110 mph off the bat in his first career at-bat vs. Samford (2/27)
- Has started two games at DH vs. UConn and APSU

CAREER STATISTICS

YEAR	AVG	GP-GS	AB	R	Н	2B	3B	HR	RBI	SB-A
2024	.111	7-2	9	1	1	0	0	0	0	0-0

SEASON HIGHS	CAREER HIGHS
AB: 3, vs. UConn (3/2)	3, vs. UConn (3/2/24)
R: 1, vs. APSU (3/9)	1, vs. APSU (3/9/24)
H: 1. vs. Samford (2/27)	1. vs. Samford (2/27/24)

7 • DERIC FABIAN

6-3 • 190 • JR • Ocala, FL • Florida

- Homered four times in five games from Mar. 3-10, going 8-for-17 with 10 RBI during the span
- Homered twice vs. Air Force and went 4-for-6 with three HR and six RBI in two games vs. UConn/Air Force
- Third on the team with 5 HR and 21 RBI
- Rated by D1 Baseball as the No. 29 transfer entering the season

CAREER STATISTICS

TEAR	AVU	ur-us	AD	ĸ	п	20	30	пк	KDI	30"A
2022*	.218	46-43	142	25	31	4	0	4	22	4-4
2023*	.289	22-10	38	9	11	0	0	2	10	5-5
2024	.238	19-18	63	12	15	2	0	5	21	3-3
TOTAL	.238	87-71	243	46	57	6	0	11	53	12-12

SEASON HIGHS	CAREER HIGHS
AB: 5, at Vandy (3/17)	5, four times
R: 4, vs. APSU (3/10)	4, vs. APSU (3/10/24)
H: 3, two times	3, four times
2B: 1, two times	2, vs. Florida A&M (3/2/22)
HR: 2, vs. Air Force (3/6)	2, vs. Air Force (3/6/24)
RBI: 4. vs. APSU (3/10)	4. two times

10 • KALEB FREEMAN

6-0 • 202 • JR • Flowery Branc, GA • St. John's River

- 2023 NJCAA DII Second Team All-America
- Led NJĆAA in BB (71) and ranked second in 2B (29)

CAREER STATISTICS

YEAR	AVG	GP-GS	AB	R	н	2B	3B	HR	RBI	SB-A
2024	.000	4-0	4	0	0	0	0	0	1	0-0

SEASON HIGHS **CAREER HIGHS** AB: 1. four times 1. four times 1, vs. APSU (3/9/24) RBI: 1, vs. APSU (3/9)

1 • CADEN GREEN

5-11 • 170 • SR • Tulsa, OK • Seminole State

- · Hit a solo HR in the seventh inning of last Tuesday's
- game vs. Troy, marking the third HR of his career Started in 28 of 30 SEC games last season

CAREER STATISTICS										
YEAR	AVG	GP-GS	AB	R	н	2B	3B	HR	RBI	SB-A
2023	.211	51-48	147	23	31	4	0	2	21	2-3
2024	.143	11-6	14	3	2	0	0	1	2	0-0

AD. 2 vs. Trov (2/12)							6 vc	Γ	raia T	och /2 /1/ /	100
SEASO	N HIG	HS						CA	REER HIG	HS	
TOTAL	.205	62-54	161	26	33	4	0	3	23	2-3	
2024	.143	11-6	14	3	2	0	0	1	2	0-0	
2023	.211	31 40	177	23	١ د	-	U	~	21	2-3	

AB: 3, vs. Troy (3/12)	6, vs. Georgia Tech (3/14/23)
R: 1, three times	2, three times
H: 1, two times	2, five times
2B:	1, four times
HR: 1, vs. Troy (3/12)	1, three times
RBI: 2, vs. Troy (3/12)	3, at Ole Miss (5/12/23)

19 • CHRISTIAN HALL

6-2 • 254 • SR • Calera, AL • UAB/UT Martin

- · Hit a game-tying HR in the 8th inning of the walkoff win vs. APSU (3/8) - his 4th of the season
- Hit a 3-run HR on his 23rd birthday vs. Samford (2/27) Ranks top 10 among SEC players in career hits (196), home runs (34), RBI (138) and games played (184)

CAREER STATISTICS YEAR AVG GP-GS AB 2020* .368 15-15 57 3B HR RBI R H 2B SR-A 13 21 Ω 0-0 47-47 170 32 46 2022** .370 53-50 189 38 70 9 11 48 0-0 2023** .258 53-53 194 21 50 0 0-0 10 8 34 2024 .220 TOTAL 302 16-13 41 .302 184-178 651 111 196

101AL .302 104-1/0 031 111 130	32 2 3 4 130 1-1
SEASON HIGHS	CAREER HIGHS
AB: 5, vs. UConn (3/2)	5, 11 times
R: 2, vs. EKU (2/18)	5, at Grambling (3/27/21)
H: 2, two times	5, at Grambling (3/27/21)
2B: 1, two times	2, two times
HR: 1, four times	2, three times
RBI: 3. vs. Samford (2/27)	8. at Arkansas State (2/27/21)

5 • JAVON HERNANDEZ

5-7 • 171 • SR • Danbury, CT • Jax State

- Went 5-for-8 in the last two games at Vanderbilt
- Has struck out just five times in 45 at-bats
- Rated by D1 Baseball as the No. 20 third baseman and No. 87 transfer entering the season

CAREER STATISTICS

ΙF

YEAR	AVG	GP-GS	AB	R	Н	2B	3B	HR	RBI	SB-A
2023*	.397	56-56	224	59	89	11	3	7	49	11-12
2024	.200	18-14	45	9	9	1	1	0	5	5-5
TOTAL	.364	74-70	269	68	98	12	4	7	54	16-17

SEASON HIGHS	CAREER HIGHS
AB: 5, vs. EKU (2/18)	6, vs. Bradley (3/3/23)
R: 2, vs. EKU (2/16)	4, at Bellarmine (3/25/23)
H: 3, at Vandy (3/17)	5, vs. Jacksonville (4/15/23)
2B: 1, at Vandy (3/17)	2, at Liberty (5/5/23)
HR:	1, seven times
RBI: 2, vs. UAB (2/20)	4, two times

18 • **IKE IRISH**

6-2 • 203 • SO • Hudsonville, MI • St. Mary's Prep

- Has driven in a run in 17 of 20 games this season
- Became the fourth fastest player in program history to record his 100th career hit (68 games) NCBWA Second Team Preseason All-America
- First Team Preseason All-SEC (DH/UTL)
- Rated by D1 Baseball as the No. 14 catcher and by PG as the No. 3 sophomore/No. 6 prospect for the 2025 draft

CAREER STATISTICS

YEAR	AVG	GP-GS	AB	R	н	2B	3B	HR	RBI	SB-A
2023	.361	58-58	238	48	88	24	1	6	50	3-3
2024	.325	20-20	80	23	26	5	1	6	28	2-2
TOTAL	.352	78-78	318	71	112	29	2	12	78	5-5

SEASON HIGHS AB: 5, six times R: 4, vs. WSU (2/24) H: 4, vs. EKU (2/16) 2B: 2, vs. Troy (3/12)	CAREER HIGHS 6, vs. Georgia Tech (3/14/23) 4, vs. WSU (2/24) 4, three times 2, five times
HR: 2, vs. UConn (3/3) RBI: 4, two times	2, nve times 2, vs. UConn (3/3/24) 5, vs. North Alabama (3/28/23)

21 • MASON MANERS OF

6-0 • 191 • SR • Vestavia Hills, AL • Jax State

- Ranks 2nd on the team with a .359 average
- Hit a walkoff HR in the 9th inning vs. APSU (3/8) Hit a walkoff HR in the 9th inning vs. APSU (3/8) Hit a game-tying HR in the 7th inning vs. lowa (2/23)

- Rated by D1 Baseball as the No. 63 outfielder and No.
- 78 transfer entering the season

CAREER STATISTICS

RBI: 2. vs. UConn (3/2)

ΙF

YEAR	AVG	GP-GS	AB	R	н	2B	зΒ	HR	RBI	SB-A
2021*	.294	15-9	34	8	10	1	0	0	4	1-1
2022*	.335	49-43	164	37	55	12	2	4	31	5-7
2023*	.346	57-57	217	63	75	12	3	12	45	4-4
2024	.359	20-19	64	22	23	5	2	3	7	5-5
TOTAL	240	1/11 170	470	120	100	20	7	10	07	1E 17

SEASON HIGHS	CAREER HIGHS
AB: 5, at Vandy (3/16)	6, two times
R: 3, vs. APSU (3/10)	3, four times
H: 3, vs. UConn (3/2)	4, at North Alabama (4/28/22)
2B: 1, five times	3, at Bellarmine (5/20/22)
HR: 1. three times	2. two times

mes 6, at Eastern Kentucky (5/8/22)

mes (22) 122)

26 • COOPER McMURRAY

6-3 • 261 • R-JR • Tulsa, OK • Kansas

- Has homered four times in the last six games
- Went 5-for-7 with 2 2B, 2 HR, 4 RBI in last two at Vandy Hit a 1st inning grand slam and drove in a career high six runs vs. Wichita State (2/24) and is hitting .442 (23-for-52) with 7 2B, 7 HR and 26 RBI in 15 games since
- Rated by D1 Baseball as the No. 24 first baseman entering the season

CAREER STATISTICS

ΙF

ΙF

۲

YEAR	AVG	GP-GS	AB	R	н	2B	3B	HR	RBI	SB-A
2022*	.248	42-33	113	16	28	6	0	9	19	0-0
2023	.272	43-41	136	37	37	6	0	14	49	1-1
2024	.362	20-20	69	20	25	7	0	8	28	0-0
TOTAL	.283	105-94	318	73	90	19	Ω	31	96	1-1

SEASON HIGHS	CAREER HIGHS
AB: 5, vs. Troy (3/12)	6, vs. Oklahoma (4/23/22)
R: 3, two times	3, four times
H: 4, vs. APSU (3/10)	4, vs. APSU (3/10/24)
2B: 3, vs. APSU (3/10)	3, vs. APSU (3/10/24)
HR: 1, eight times	2, four times
RBI: 6, vs. WSU (2/23)	6, vs. WSU (2/23/24)

11 • GAVIN MILLER

OF

CAREER HIGHS

OF

5-11 • 202 • SO • Oakdale, PA • West Allegheny

- Hit his first career HR vs. APSU (3/10) a 5th inning
- grand slam and drove in a team-high five in the game Turned in multiple hits in back-to-back games and went 7-for-16 with 3 2B, 1 HR, 6 RBI from 3/2-12

CAREER STATISTICS

YEAR	AVG	GP-GS	AB	R	Н	2B	3B	HR	RBI	SB-A
2023	.273	14-4	22	3	6	2	0	0	2	0-0
2024	.308	12-6	26	8	8	3	0	1	7	0-0
TOTAL	.292	26-10	48	11	14	5	0	1	9	0-0

SEASON HIGHS	CAREER HIGHS
AB: 5, vs. APSU (3/10)	5, two times
R: 2, vs. APSU (3/10)	2, two times
H: 2, two times	2, three times
2B: 1, two times	1, four times
HR: 1, vs. APSU (3/10)	1, vs. APSU (3/10/24)
RBI: 5, vs. APSU (3/10)	5, vs. APSU (3/10/24)

27 • BOBBY PEIRCE

6-0 • 187 • GR • Scottsdale, AZ • S. Mountain

- Named the Jax Classic MVP after hitting two HR, six RBI Hit a go-ahead, two-run HR vs. Iowa (2/23) and hit a
- HR for the second straight day vs. Wichita State (2/24) Second Team Preseason All-SEC (OF)
- Rated by D1 Baseball as the No. 44 outfielder entering the season

CAREER STATISTICS

YEAR	AVG	GP-GS	AB	R	Н	2B	3B	HR	RBI	SB-A
2021	.200	8/2	15	3	3	1	0	0	4	0-0
2022	.284	48-38	162	33	46	7	4	10	31	5-6
2023	.343	46-45	181	43	62	10	2	5	26	4-5
2024	.242	17-17	66	18	16	1	2	4	16	1-2
TOTAL	.300	119-102	424	97	127	19	8	19	77	10-13

SEASON HIGHS AB: 5, four times

5, 20 times R: 3, vs. WSU (2/24) 4. vs. LSU (5/7/23) H: 3, two times 5. at Georgia Tech (4/11/23) 2B: 1, vs. UConn (3/2) HR: 1. four times 1. 19 times RBI: 3, three times 3, seven times

3 • CHRIS STANFIELD

6-2 • 195 • SO • Tallahassee, FL • Chiles

- Hit .400 (6-for-15) in four games last week
- Matched a career high with three hits vs. Troy (3/12)
- Reached four times (2 BB, 2 HBP) and scored three runs in the series finale vs. APSU
- Rated by D1 Baseball as the No. 76 outfielder entering the season

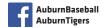
CAREER STATISTICS

YEAR	AVG	GP-GS	AB	R	н	2B	3B	HR	RBI	SB-A
2023	.280	50-40	164	33	46	8	2	3	22	9-11
2024	.254	20-20	63	14	16	4	1	1	8	5-6
TOTAL	.273	70-60	227	47	62	12	3	4	30	14-17

SEASON HIGHS AB: 4, eight times

R: 3, vs. APSU (3/10) H: 3, vs. Troy (3/12) **2B:** 1, four times HR: 1, vs. EKU (2/16) RBI: 4, vs. EKU (2/18)

CAREER HIGHS 6, two times 3. three times 3. two times 1, 12 times 1 four times 4, vs. EKU (2/18/24)





6 • CALE STRICKLIN

5-10 • 197 • FR • Watkinsville, GA • North Oconee

- Made his first start and recorded his first hit vs. WSU
- Started the middle game vs. UConn and walked
- Rated by PG as the No. 233 freshman entering the year

CAREER STATISTICS

H 2B 3B HR RBI YEAR AVG GP-GS AB R 2024 .333 2-2 3 2 1 0 0 0 0

SEASON HIGHS CAREED HIGHS AB: 2. vs. WSU (2/24) 2. vs. WSU (2/24/24) R: 2, vs. WSU (2/24) 2, vs. WSU (2/24/24) H: 1, vs. WSU (2/24) 1, vs. WSU (2/24/24)

2 • COOPER WEISS

- 5-11 201 GR Fort Myers, FL Miami [OH] • Went 2-for-4 in his SEC debut vs. Vanderbilt (3/15) Has set the program record with four stolen bases twice
- this season vs. EKU (2/18) and vs. Samford (2/27) Leads the SEC and is 2nd in the NCAA in stolen bases
- Rated by D1 Baseball as the No. 28 shortstop and No.
- 117 transfer entering the season 2023 MAC Defensive Player of the Year

CA	R	EΕ	R	S	T	AΤ	15	T	ICS

YEAR	AVG	GP-GS	AB	R	н	2B	3B	HR	RBI	SB-A	
2020*	.372	15-12	43	13	16	5	0	2	14	5-6	
2021*	.208	44-44	144	27	30	6	4	3	24	1-2	
2022*	.222	32-19	72	15	16	2	1	1	12	2-2	
2023**	.303	53-53	201	48	61	15	1	12	46	17-18	
2024	.328	19-19	64	21	21	5	0	3	19	16-17	
TOTAL	.274	163-147	525	124	144	33	6	21	115	41-45	

CAREER HIGHS SEASON HIGHS AB: 5. two times 6. three times R: 4, vs. Samford (2/27) 4, two times H: 3, three times 3. 12 times 2, four times **2B:** 2, vs. APSU (3/10) HR: 1, three times 2, at N. Kentucky (4/12/23) RBI: 4, vs. APSU (3/10) 6, at Georgia State (5/2/21)

4 • CARTER WRIGHT

5-10 • 200 • SR • Blairsville, GA • Iowa Western

- Has started three of the last six games at catcher
- Is 3-for-10 with 3 BB, 1 HBP, 4 R during the span
- Went 2-for-4 with 2 R in the finale at Vandy (3/17)

CAREER STATISTICS

YEAR	AVG	GP-GS	AB	R	н	2B	3B	HR	RBI	SB-A
2023	.226	20-7	31	3	7	0	0	0	7	0-0
2024	.273	5-3	11	4	3	0	0	0	0	1-1
TOTAL	.238	25-10	42	7	10	0	0	0	7	1-1

SEASON HIGHS AB: 4, at Vandy (3/17) R: 2. at Vandy (3/17) H: 2, at Vandy (3/17) RBI: --

CAREER HIGHS 4. four times 2, at Vandy (3/17/24) 2, two times

C

2. two times

PITCHER PROFILES

46 • CHASE ALLSUP RHP

6-2 • 235 • JR • Dothan, AL • Dothan

- Leads the team with 27 Ks in 22.2 IP
- Earned the win with 6 Ks in 6.0 IP vs. UConn (3/2) His 48 appearances are T-most among AU pitchers
- Rated by D1 Baseball as the No. 60 starting pitcher and by PG as the No. 82 junior entering the season

YEAR	ERA	W-L	G/S	IP	н	R	ER	BB	K	BAA
2022	3.38	1-0	23/0	29.1	24	15	11	17	36	.226
2023	5.47	1-2	20/8	49.1	53	33	30	33	49	.273
2024	7.15	1-1	5/5	22.2	29	20	18	8	27	.305
TOTAL	5.24	3-3	48/13	101.1	106	68	59	58	112	.268

SEASON HIGHS **CAREER HIGHS** IP: 6.0, vs. UConn (3/2) 7.0, vs. Missouri (5/19/23) H: 9. at Vandy (3/15) 6. vs. UConn (3/2/24) R: 7, at Vandy (3/15) 7, at Vandy (3/15/24) ER: 7. at Vandy (3/15) 7, at Vandy (3/15/24) K: 7, vs. APSU (3/8) 7, three times BB: 3, vs. lowa (2/23) 4, two times PC: 97. vs. APSU (3/8) 101, vs. Missouri (5/19/23)

41 • JOHN ARMSTRONG RHP

5-11 • 223 • JR • Marietta, GA • Harrison

- Struck out two in a 1-2-3 sixth inning vs. Troy (3/12)
- Turned in a season high 2.2 IP vs. APSU (3/8)
- Earned a save with 3.0 scoreless IP vs. UConn (3/2) His 48 appearances the last three seasons are tied with Allsup for the team most on the team

CAREER STATISTICS

YEAR	ERA	W-L	G/S	ΙP	Н	R	ER	BB	K	BAA
2022	4.26	1-0	19/0	19.0	20	13	9	11	21	.294
2023	5.40	6-2	22/1	36.2	38	27	22	20	34	.266
2024	1.46	0-0	7/0	12.1	6	2	2	5	14	.146
TOTAL	4.37	7-2	48/1	68.0	64	42	33	36	69	.254

SEASON HIGHS **CAREER HIGHS** IP: 3.0. vs. UConn (3/2) 3.1. two times **H:** 4, vs. APSU (3/8) 7, at Florida (4/1/23) R: 2, vs. APSU (3/8) 7, at Florida (4/1/23) ER: 2 vs APSII (3/8) 4 two times 5, vs. Texas A&M (4/7/23) K: 3, vs. APSU (3/8) BB: 2, two times 4, vs. Vanderbilt (5/24/23) PC 39 vs APSII (3/8) 65 vs Texas A&M (4/7/23)

25 • TANNER BAUMAN LHP

6-4 • 225 • SR • Jacksonville, FL • St. John's River

- Earned the win in 1.1 IP in the comeback vs. APSU (3/8)
- Matched a career high with 5 Ks in a season-high 2.1 scoreless IP vs. UConn (3/2)
- Six of his team-high eight outings this year are scoreless

CAREER STATISTICS YEAR ERA W-L G/S IP H R ER BB K BAA

SEASON HIGH	ıc					CVI	DEED H	11	
TOTAL 5.46	6-2 30/3	64.1	62	40	39	33	58	.252	
2024 3.97	2-1 8/0	11.1	9	5	5	5	16	.214	
2023 5.77	4-1 22/3	53.0	53	35	34	28	42	.260	

IP: 2.1, vs. UConn (3/2) 4.1, vs. Texas A&M (4/6/23) H: 4, vs. Virginia (2/25) 7, vs. Southeastern (3/10/23) R: 3. at Vandy (3/17) 6. vs. Texas A&M (4/6/23)

ER: 3, at Vandy (3/17) 6, vs. Texas A&M (4/6/23) K: 5, vs. UConn (3/2) 5, two times BB: 2, at Vandy (3/17) 3. three times PC: 53, at Vandy (3/17) 82, vs. Texas A&M (4/6/23)

33 • WILL CANNON RHP

6-1 • 201 • JR • Phenix City, AL • NW Florida State

- Struck out a season-high three in 2.0 IP vs. Troy (3/12)
- Has finished five of six games he has appeared NCBWA Preseason Stopper of the Year Watch List
- T-4th in the SEC in games finished (15) and T-5th in saves (5) in 2023

CAREER STATISTICS

YEAR	ERA	W-L	G/S	IP	н	R	ER	BB	K	BAA
2023	4.41	3-2	23/3	49.0	54	27	24	28	44	.289
2024	5.62	0-0	6/0	8.0	10	5	5	3	13	.294
TOTAL	4.58	3-2	29/3	57.0	64	32	29	31	57	.290

SEASON HIGHS **CAREER HIGHS** IP: 2.0. two times 4.2. at Arkansas (3/19/23) H: 4, at Vandy (3/17) 8, vs. Miss State (4/23/23) R: 2, vs. lowa (2/23) 5, vs. Miss State (4/23/23) ER: 2, vs. lowa (2/23) 5. vs. Miss State (4/23/23) K: 3, two times 4, three times BB: 2. vs. UConn (3/3)

3. three times PC: 42, at Vandy (3/17) 77, at Florida (3/31/23)

23 • P. CARLSON

6-1 • 188 • JR • Mobile, Ala. • Faith Academy

- Has turned in a season-high 2.0 IP in back-to-back outings vs. Vandy and South Alabama
- Retired all six batters and matched a career high with 4 Ks vs. S. Alabama (3/19)
- Has turned in six straight scoreless outings
- Holding opponents to a team-best .074 avg. against

CAREER STATISTICS

YEAR	ERA	W-L	G/S	IP	Н	R	ER	BB	K	BAA
2022	8.59	1-1	5/0	7.1	8	7	7	3	10	.267
2023	4.50	1-1	15/0	16.0	17	10	8	16	20	.266
2024	0.00	1-0	6/0	8.1	2	0	0	3	10	.074
TOTAL	4 26	3-2	26/0	31.2	27	17	15	22	40	223

101AL 4.20 3 2 20/0 31.2	2/ 1/	15	~~	40	.223	
SEASON HIGHS				CAF	REER HI	GHS
IP: 2.0, two times			3.1, \	/s. Tro	oy (4/25	/23)
H: 1, two times				3,	three ti	mes
R:					3, two ti	mes
ER:			3, vs	. MT	SU (3/13	/22
K: 4, vs. S. Alabama (3/19)					4, two ti	
BB: 1, three times					oy (4/25	
PC: 42, at Vandy (3/15)			59, v	/s. Tro	oy (4/25	/23

54 • K. COPELAND

LHP

6-2 • 181 • R-SR • Mobile, AL • Pensacola State

- Made his season debut Sunday vs. APSU
- Earned a win in decisive games against No. 1 LSU and No. 2 South Carolina last season

CAREER STATISTICS

YEAR	ERA	W-L	G/S	IP	н	R	ER	BB	K	BAA
2022	4.20	3-0	9/2	15.0	20	11	7	8	19	.328
2023	7.52	4-2	17/6	40.2	60	36	34	12	39	.349
2024	18.00	0-0	1/0	1.0	2	2	2	2	3	.400
TOTAL	6.83	7-2	27/8	56.2	82	49	43	22	61	.345

SEASON HIGHS IP: 1.0, vs. APSU (3/10)

5.1, vs. Missouri (5/19/23) H: 2, vs. APSU (3/10) 8, vs. Alabama (5/25/23) 5, vs. Georgia Tech (3/14/23) 5, vs. Georgia Tech (3/14/23) R: 2, vs. APSU (3/10) ER: 2, vs. APSU (3/10) K: 3, vs. APSU (3/10) 8, vs. Kennesaw State (4/20/22) BB: 2, vs. APSU (3/10) 3. at UAB (4/4/23)

91, vs. Missouri (5/19/23)

82, vs. Southeastern (3/11/23)

BAA

30 .293

77 • Z. CROTCHFELT

LHP

CAPEED HIGHS

6-3 • 215 • SO • Jackson, N.J. • Jackson Memorial

- Struck out a season high three batters in 1.1 IP vs Wichita State (2/24)
- Rated by Perfect Game as the No. 49 sophomore entering the season

CAREER STATISTICS

PC: 49. vs. WSU (2/24)

PC: 29, vs. APSU (3/10)

YEAR	ERA	W-L	G/S	ΙP	Н	R	ER	BB	К	BAA
2023	5.62	1-2	17/6	41.2	41	32	26	25	45	.253
2024	7.36	0-0	4/0	3.2	7	4	3	4	5	.389
TOTAL	5.76	1-2	21/6	45.1	48	36	29	29	50	.267

SEASON HIGHS CAREER HIGHS IP: 1.1, two times 5.0, vs. Southeastern (3/11/23) H: 3, vs. WSU (2/24) 6, vs. Georgia (3/25/23) R: 2, two times 6, at Arkansas (3/18/23) ER: 2, vs. WSU (2/24) 4, three times K: 3, vs. WSU (2/24) 5, two times **BB:** 2, vs. WSU (2/24) 4, vs. Miss State (4/23/23)

45 • J. GONZALEZ

6-4 • 233 • R-JR • Humacao, PR • Leadership Christian

- · Returned to the rotation at Vandy after missing a start vs. Austin Peay
- Earned a win in each of his first two starts of the
- season and in three straight dating back to 2023 Rated by D1 Baseball as the No. 80 starting pitcher and by PG as the No. 7 senior entering the season

CAREE	R STA	TISTIC	:S						
YEAR	ERA	W-L	G/S	ΙP	Н	R	ER	BB	
2021	6.17	2-3	21/5	42.1	51	30	29	10	
2022	3.22	7-4	15/14	78.1	83	30	28	15	
2023	n nn	1_0	1/1	5.0	7	Π	Π	Π	

54 276 .125 2023 2024 6.92 2-1 4/4 13.0 16 13 10 9 TOTAL 4.35 12-8 41/24 138.2 152 73 67 34 89 .279

SEASON HIGHS **CAREER HIGHS** IP: 5.0, vs. EKU (2/17) 9.0, vs. Vanderbilt (4/10/22)

H: 8, at Vandy (3/17) 9. two times **R:** 6, vs. UConn (3/2) 9, vs. Mississippi State (4/11/21) ER: 6, vs. UConn (3/2) 9, vs. Mississippi State (4/11/21) K: 2. two times 8. two times

5, at Arkansas (4/3/21) BB: 3. two times 110, at Mississippi State (4/16/22) PC: 73, at Vandy (3/17)







32 • GRIFFIN GRAVES LHP

5-10 • 184 • FR • Jackson, TN • Trinity Christian

- · Earned the win and pitched 2.0 scoreless innings in his collegiate debut vs. UAB (2/20) Struck out a pair of batters in 0.2 IP vs. Air Force (3/6)

CAREE	CAREER STATISTICS													
YEAR	ERA	W-L	G/S	IP	Н	R	ER	ВВ	K	BA				
2024	3 00	1-0	3/0	3 0	4	2	1	3	4	31				

2024 3.00 10 3/0 3.0 4	2 1 3 4 .500
SEASON HIGHS	CAREER HIGHS
IP: 2.0, vs. UAB (2/20)	2.0, vs. UAB (2/20/24)
H: 2, vs Air Forice (3/6)	2, vs. Air Force (3/6/24)
R: 2, vs. Samford (2/27)	2, vs. Samford (2/27/24)
ER: 1, vs. Samford (2/27)	1, vs. Samford (2/27/24)
K: 2, two times	2, two times
BB: 2, vs. Samford (2/27)	2, vs. Samford (2/27/24)
PC 26 vs 11AB (2/20)	26 vs IIAB (2/20/24)

29 • C. HERBERHOLZ RHP

5-11 • 195 • R-SR • Scottsboro, AL • Southern Union

- Is second on the team with 21 Ks in 15.1 IP
- Turned in 3.0 scoreless in a midweek start vs. USA
- Struck out the final six batters he faced and earned the
- 3.0-inning save in the series finale opening weekend Pitched a season-high 4.0 innings with 5 Ks vs. UConn
- Led Auburn with a 2.30 ERA in 10 appearances and five starts in SEC play last year

CAREER STATISTICS

YEAR ERA	W-L G/S	IP	H R	ER	BB	K	BAA
2020* 10.43	0-4 5/4	14.2	17 19	17	10	13	.288
2021* 13.50	0-0 1/0	0.2	0 1	1	1	1	.000
2023 4.18	1-3 17/8	47.1	1 26	22	22	41	.283
2024 4.70	0-1 6/2	15.1 1	17 9	8	4	21	.274
TOTAL 5.54	1-8 29/15	78.0 8	6 55	48	37	76	

SEASON HIGHS	CAREER HIGHS
IP: 4.0, vs. UConn (3/2)	5.0, two times
H: 6, vs. UConn (3/2)	6, three times
R: 2, four times	6, at N.C. State (2/23/20)
ER: 2, three times	6, at N.C. State (2/23/20)
K: 6, vs. EKU (2/18)	6, two times
BB: 2, vs. APSU (3/10)	4, two times
PC: 60, vs. APSU (3/10)	92, at S. Carolina (4/29/23)

47 • C. KESHOCK RHP

6-5 • 224 • SO • Spanish Fort, Ala. • Spanish Fort

Turned in a clean 9th inning and ended the game vs. Samford (2/27) with a strikeout

IP H R ER BB K BAA

AREER STATISTICS YEAR ERA W-L G/S

SEASON HIG	HS							CA	REER H
TOTAL 31.15	0-0	7/0	4.1	12	15	15	4	4	.480
2024 20.25	0-0	2/0	1.1	2	3	3	2	1	.333
2023 36.00	0-0	5/0	3.0	10	12	12	2	3	.526

1.1, at S. Carolina (4/30/23) IP: 1.0, vs. Samford (2/27) H: 2. vs. APSU (3/9) 4. vs. Georgia (3/25/23) R: 3, vs. APSU (3/9) 7, vs. Georgia (3/25/23) 7, vs. Georgia (3/25/23 ER: 3, vs. APSU (3/9) K: 1. vs. Samford (2/27) 1. four times 2, vs. APSU (3/9/24) BB: 2, vs. APSU (3/9) PC: 25, vs. APSU (3/9) 25, vs. APSU (3/9/24)

38 • CONNER McBRIDE

RHP

6-1 • 205 • JR • San Diego, CA • St. John's River

- Will make his first weekend start vs. Arkansas (Thu)
- Has made four midweek starts with three straight midweek wins - all of 5.0 IP
- Earned his first win in an Auburn uniform vs. Samford -5.0 IP, 2 H, 1 R, 0 BB, 5 K (63 pitches/44 strikes)
- Allowed 2 R in 5.0 IP with 0 BB and 4 K vs. Air Force
- Allowed just one hit a solo HR in 5.0 IP vs. Troy

YEAR	ERA	W-L	G/S	ΙP	Н	R	ER	ВВ	K	BAA			
2024	2.41	3-0	4/4	18.2	12	5	5	4	15	.185			

2024 2.41 3 0 4/4 10.2	12 3 3 4 13 .103
SEASON HIGHS	CAREER HIGHS
IP: 5.0, three times	5.0, three times
H: 7, vs. Air Forice (3/6)	7, vs. Air Force (3/6/24)
R: 2, vs. Air Forice (3/6)	2, vs. Air Forice (3/6/24)
ER: 2, vs. Air Forice (3/6)	2, vs. Air Forice (3/6/24)
K: 5, vs. Samford (2/27)	5, vs. Samford (2/27/24)
BB: 2, two times	2, two times
PC: 70, two times	70, two times

22 • HAYDEN MURPHY RHP

6-3 • 191 • SO • Chula, GA • Tiftarea Academy

- Finished the run-rule victory vs. Wichita State (2/24) with a strikeout
- Finished the middle game vs. UConn with a scoreless IP

CAREER STATISTICS

	YEAR	ERA	W-L	G/S	ΙP	н	R	ER	BB	K	BAA
	2023	11.00	1-0	12/1	18.0	32	22	22	8	11	.386
	2024	7.36	0-0	5/0	3.2	6	3	3	4	4	.400
	TOTAL	.10.38	1-0	17/1	21.2	38	25	25	12	15	.388

101ALIU.38	1-0	17/1	21.2	38	25	25	IZ	15	.388
SEASON HIGH	IS						CAI	REER HIGHS	
IP: 1.0, three t	imes			3.1, vs. Samford (4/18/23)					
H: 2, two time			7, vs. Texas A&M (4/7/23)						
R: 2, at Vandy)						5, two times		
ER: 2, at Vand	y (3/1	5)							5, two times
K: 1, four time					2, five tir				
BB: 2, vs. APS	1)	2, three time							
PC : 27, at Van	15)	64, vs. Texas A&M (4/7/2				&M (4/7/23)			

24 • CARSON MYERS LHP

6-2 • 204 • JR • Bowling Green, KY • UAB

- Part of the starting rotation the first five weekends Named SEC Co-Pitcher of the Week after throwing 6.0
- scoreless innings with a career-high eight strikeouts opening weekend vs. EKU
- Second on the team in IP (17.2) and is T-3rd in Ks (13) Rated by D1 Baseball as the No. 129 transfer entering the season

CAREER STATISTICS

YEAR	ERA	W-L	G/S	IP	Н	R	ER	BB	K	BAA
2022*	6.99	2-3	25/0	28.1	28	25	22	17	28	.259
2023*	3.52	3-5	14/13	71.2	60	30	28	34	70	.231
2024	4.79	1-2	5/5	20.2	21	11	11	10	15	.259
TOTAL	4 55	6-10	44/18	120 2	109	66	61	61	113	

CEACON INCINC	CAREER WENG
SEASON HIGHS	CAREER HIGHS
IP: 6.0, vs. EKU (2/18)	8.0, at MTSU (5/14/23)
H: 7, vs. APSU (3/9)	10, at FIU (3/26/23)
R: 4, two times	7, vs. UTSA (4/30/23)
ER: 4, two times	7, vs. UTSA (4/30/23)
K: 8, vs. EKU (2/18)	8, vs. EKU (2/18/24)
BB: 4, vs. UConn (3/3)	5, at Charlotte (4/23/23)
PC: 82, vs. Virginia (2/25)	101, at Charlotte (4/23/23)

12 • DREW NELSON

5-11 • 206 • SO • Troy, AL • Pike Liberal Arts

Made his season debut Sunday vs. APSU (3/10)

• 11 of his 18 appearances last year came vs SEC foes

CAREER STATISTICS

YEAR	ERA	W-L	G/S	ΙP	Н	R	ER	BB	K	BAA		
2023	6.34	3-3	18/5	32.2	26	24	23	20	32	.220		
2024	0.00	0-0	1/0	0.2	1	0	0	1	1	.333		
TOTAL	6.21	3-3	19/5	33.1	27	24	23	21	33	.223		

SEASON HIGHS	CAREER HIGHS
IP: 0.2, vs. APSU (3/10)	7.0, vs. North Alabama (3/28/23)
H: 1, vs. APSU (3/10)	4, vs. USC (2/26/23)
R:	4, two times
ER:	4, two times
K•1 vs ΔPSII (3/10)	7 vs North Δlahama (3/28/23)

(3/28/23) BB: 1. vs. APSU (3/10) 3, four times 93. vs. North Alabama (3/28/23) PC: 22. vs. APSU (3/10)

43 • ALEX PETROVIC RHP

6-5 • 232 • FR • Cypress, TX • Concordia Lutheran

- Has made his first two career appearances the last two weeks vs. Austin Peay and South Alabama
- Turned in a season-high 3.0 IP with 4 Ks vs. USA (3/19)
- Allowed a HR to the first batter he faced but responded to retire the next eight batters on 24 pitches (19 strikes)

CAPEED STATISTICS

CHILL										
YEAR	ERA	W-L	G/S	IP	н	R	ER	BB	K	BAA
2024	2.25	0-0	2/0	4.0	3	2	1	1	6	.188

2024 2.2	, 0-0	2/0	4.0	J	2	'		U	.100	
SEASON HI	GHS							CAI	REER HIC	HS
IP: 3.0, vs. 3	5. Alaba	ma (3/	19)		3.	0, vs.	S. Al	abar	na (3/19/	24)
H: 2, vs. S.	Alabama	(3/19)				2, vs.	S. Al	abar	na (3/19/	24)
R: 1, two tir	nes								1, two tir	nes
ER: 1, vs. S.	Alabam	a (3/19)			1, vs.	S. Al	abar	na (3/19/	24)
K: 4, vs. S.	Alabama	a (3/19)				4, vs.	S. Al	abar	na (3/19/	24)
BB: 1, vs. A	ustin Pea	ay (3/9)			1, vs	. Ausi	tin P	eay (3/9/	24)
PC: 37, vs. 9	. Alabar	na (3/1	9)		Ξ	37, vs.	S. Al	abar	na (3/19/	24)

40 · CAM TILLY

RHP

6-1 • 201 • FR • Newburgh, IN • Castle

- Earned a win in three straight outings from 2/23-3/10
- Struck out three batters in 2.0 scoreless IP and earned his first collegiate win in the comeback vs. lowa (2/23)
- Turned in a season-high 4.0 IP in the finale vs. UConn
- Rated by PG as the No. 74 incoming freshman Won gold with the USA Baseball U18 National Team at 2022 WBSC Baseball World Cup

CAREER STATISTICS
YEAR ERA W-L G/S IP H R ER BB 2024 7.50 3-0 6/0 12.0 13 10 10 4

SEASON HIGHS	CAREER HIGHS
IP: 4.0, vs. UConn (3/3)	4.0, vs. UConn (3/3/24)
H: 6, at Vandy (3/16)	6, at Vandy (3/16/24)
R: 7, at Vandy (3/16)	7, at Vandy (3/16/24)
ER: 7, at Vandy (3/16)	7, at Vandy (3/16/24)
K: 3, vs. lowa (2/23)	3, vs. Iowa (2/23/24)
BB: 3, at Vandy (3/16)	3, at Vandy (3/16/24)
PC: 49, two times	49, two times

20 • DYLAN WATTS

RHP

6-2 • 187 • SO • Enumclaw, WA • Tacoma

- Turned in a scoreless 9th inning and earned his first career save vs. South Alabama (3/19)
- Turned in a season-high 2.1 IP in back-to-back appearances vs. Austin Peay and Vandy
- Turned in a 0.23 ERA in 14 app at Tacoma CC in 2023
- Named 2023 NWAC First Team All-Region

CAREER STATISTICS

 YEAR
 ERA
 W-L
 G/S
 IP
 H
 R
 ER
 BB
 K

 2024
 3.86
 0-0
 6/0
 9.1
 14
 7
 4
 1
 10

SEASON HIGHS **CAREER HIGHS** IP: 2.1, two times 2.1. two times **H:** 6, vs. APSU (3/9) **R:** 3, vs. APSU (3/9) 6, vs. APSU (3/9/24) 3, vs. APSU (3/9/24) ER: 2, at Vandy (3/16) 2, at Vandy (3/16/24) **K:** 4, vs. APSU (3/9) **BB:** 1, vs. UAB (2/20) 4, vs. APSU (3/9/24) 1, vs. UAB (2/20/24) PC: 45, vs. APSU (3/9) 45, vs. APSU (3/9/24)



PITCHING CAREERS

CHASE ALLSUP'S AUBURN APPEARANCES													
2022 - FRESHMAN YEAR Date Opp (Res.) DEC QS IP H R ER BB SO HR ERA NP													
		DEC											
2/20	vs. Kansas State (W, 12-1)	-	-	1.0	0	0	0	0	3	0	0.00	14	
/25	YALE (W, 9-0)	-	-	1.0	0	0	0	2	2	0	0.00	25	
/2	UAB (W, 16-1)	-	-	1.0	0	0	0	1	2	0	0.00	20	
/9	vs. Tennessee Tech (W, 4-3)	-	-	2.0	2	0	0	1	3	0	0.00	39	
/13	MIDDLE TENNESSEE-G1 (W, 10-	-7) -	-	1.1	3	1	0	1	3	0	0.00	35	
/18	#1 OLE MISS (W, 19-5)	-	-	1.1	2	4	2	2	2	1	2.35	49	
/26	at Texas A&M (L, 4-5 [11])	-	-	0.1	0	0	0	0	0	0	2.25	1	
/27	at Texas A&M (W, 13-9)	W	-	1.0	0	1	0	1	0	0	2.00	19	
/5	at UAB (W, 6-4)	S	_	2.1	2	1	1	0	2	1	2.38	34	
/12	SAMFORD (W, 4-1)	-	_	2.0	1	0	0	0	5	0	2.03	33	
/19	ALABAMA STATE (W, 6-5 [10])	_	_	0.2	0	0	0	2	0	0	1.93	15	
/22	SOUTH CAROLINA (W, 6-3)	_	_	0.2	0	0	0	0	0	0	1.84	5	
			-	2.2	2	1	1	0	3	1	2.08	31	
/26	at Jax State (W, 8-4)		-			-			ء 1				
/30	at #1 Tennessee (W, 8-6)	-	-	1.1	2	1	1	1		0	2.41	41	
/6	#3 ARKANSAS (L, 8-11)	-	-	1.2	1	0	0	1	0	0	2.21	21	
/8	#3 ARKANSAS (L, 4-7)	-	-	0.2	1	1	1	2	0	0	2.57	22	
/14	ALABAMA (W, 6-4)	S	-	2.0	1	0	0	0	2	0	2.35	21	
/17	at Samford (W, 8-4)	-	-	1.0	1	0	0	1	2	0	2.25	21	
/20	at Kentucky (W, 6-3)	-	-	1.0	1	1	1	0	1	1	2.52	14	
/21	at Kentucky (L, 3-6)	-	-	2.0	2	1	1	0	2	0	2.67	28	
/25	vs. Kentucky (L, 1-3)	_	_	1.0	0	0	0	0	3	0	2.57	20	
/12	at #3 Oregon State (L, 3-4)	_	_	0.2	1	1	1	1	0	0	2.83	11	
/12	vs. Arkansas (L, 1-11)		-	0.2	2	2	2	1	1	0	3.38	21	
				٥.٢	_	_	_	'		3	5.50	_	
023 ate	- <u>SOPHOMORE YEAR</u> Opp (Res.)	DEC	QS	ΙP	Н	R	ER	BR	รถ	HR	ERA	NF	
/17	*INDIANA (W, 8-4)	-	-	2.0	3	2	2	2	4	1	9.00	48	
					5	1	1	2	2	0		72	
/24	*USC (W, 5-3)	-	-	3.2							4.76		
/3	LIPSCOMB (W, 7-3)	S	-	3.0	1	1	1	2	5	1	4.15	55	
/7	UAB (W, 4-1)	S	-	3.1	3	1	1	1	3	0	3.75	46	
/11	SOUTHEASTERN (L, 3-8)	-	-	1.0	4	2	2	0	2	0	4.85	23	
/14	GEORGIA TECH (W, 12-11 [12])	-	-	0.2	4	3	3	0	0	0	6.59	20	
/19	at #3 Arkansas (L, 0-5)	-	-	0.1	4	2	2	0	1	0	7.71	19	
/24	GEORGIA (W, 6-3)	-	-	2.2	1	1	0	1	3	0	6.48	50	
/2	at #2 Florida (L, 8-17)	-	-	0.0	1	1	1	3	0	0	7.02	25	
/4	at UAB (L, 5-6)	-	_	1.0	1	0	0	0	1	0	6.62	13	
/7	TEXAS A&M (W, 10-9)	_	_	0.1	0	0	0	2	0	0	6.50	11	
/11	*at Georgia Tech (L, 8-12 [10])	_	_	3.0	5	6	6	4	3	2	8.14	74	
/16	at Alabama (L, 1-6)			0.1	1	0	0	1	0	0	8.02	12	
			_			3			4	1			
/22	MISS STATE (L, 10-11)			2.0	3		3	2			8.49	49	
/30	at #2 South Carolina (L, 7-8)	-	-	2.2	1	1	0	3	3	0	7.62	64	
/5	*#1 LSU (L, 0-3)	L	-	4.0	3	2	2	2	1	1	7.20	72	
/12	*at Ole Miss (W, 16-4 [8])	-	-	2.1	4	3	2	1	1	0	7.24	52	
/19	*MISSOURI (W, 4-0)	W	Χ	7.0	3	0	0	2	7	0	5.95	101	
/24	*vs. Vanderbilt (L, 4-6)	L	-	5.0	3	3	3	4	2	0	5.89	81	
024	- JUNIOR YEAR												
	Opp (Res.)	DEC	QS	IP	Н	R	ER	BB	50				
/16	*EKU (W, 17-6 [7])	-	-	4.2	5	5	3	0	5	2	5.79	81	
/23	*vs. #18 Iowa (W, 7-5)	-	-	3.1	5	3	3	3	5	0	6.75	80	
/2	*UCONN (W, 8-1)	W	Х	6.0	6	1	1	2	6	1	4.50	85	
/8	*AUSTIN PEAY (W, 7-6)	_	_	4.2	4	4	4	1	7	0	5.30	97	
/15	*at #8 Vanderbilt (L, 1-11)	L	_	4.0	9	7	7	2	4	1	7.15	90	
,									_				
022	<u>JOHN ARMSTRO</u> - FRESHMAN YEAR	NG'5 /	AUB	URN	ΑP	PE/	ARA	NCE	<u>></u>				
ate	Opp (Res.)	DEC	QS	ΙP	Н	R	ER	ВВ	<u>S</u> 0	HR	ERA	NP	
/18	vs. Oklahoma (L, 0-3)	-	-	1.0	0	0	0	0	1	0	0.00	8	
/19	vs. #12 Texas Tech (W, 2-1)	_	_	0.2	0	0	0	1	0	0	0.00	13	
/25	YALE (W, 9-0)	_	_	0.2	0	0	0	0	2	0	0.00	9	
		-	-	0.2	1	0	0	0	1	0	0.00	12	
		-		U.Z	- 1	U	U						
/26	YALE-G2 (L, 4-5 [10])	-		0 7		^	_	_					
/26 /1	YALE-G2 (L, 4-5 [10]) ALABAMA STATE (W, 13-7)	-	-	0.2	1	0	0	0	2	0	0.00		
/26 /1 /9	YALE-G2 (L, 4-5 [10]) ALABAMA STATE (W, 13-7) vs. Tennessee Tech (W, 4-3)	- - -		0.1	1 1	0	0	0	1	0	0.00	5	
/26 /1 /9	YALE-G2 (L, 4-5 [10]) ALABAMA STATE (W, 13-7) vs. Tennessee Tech (W, 4-3) MIDDLE TENNESSEE (L, 8-10)		-		1							5	
/26 /1 /9 /11	YALE-G2 (L, 4-5 [10]) ALABAMA STATE (W, 13-7) vs. Tennessee Tech (W, 4-3)		-	0.1	1 1	0	0	0	1	0	0.00	18	
/26 /1 /9 /11 /17	YALE-G2 (L, 4-5 [10]) ALABAMA STATE (W, 13-7) vs. Tennessee Tech (W, 4-3) MIDDLE TENNESSEE (L, 8-10)	-	-	0.1 0.1	1 1 0	0	0 0	0 2	1 1	0	0.00	18 19	
/26 /1 /9 /11 /17 /22	YALE-G2 (L, 4-5 [10]) ALABAMA STATE (W, 13-7) vs. Tennessee Tech (W, 4-3) MIDDLE TENNESSEE (L, 8-10) #1 OLE MISS (L, 6-13) vs. South Alabama (W, 13-12)	-	- - -	0.1 0.1 0.0	1 1 0 2	0 3	0 0 2	0 2 2	1 1 0	0 0 0	0.00 0.00 4.15 3.86	18 19 2	
/26 /1 /9 /11 /17 /22 /29	YALE-G2 (L, 4-5 [10]) ALABAMA STATE (W, 13-7) vs. Tennessee Tech (W, 4-3) MIDDLE TENNESSEE (L, 8-10) #1 OLE MISS (L, 6-13) vs. South Alabama (W, 13-12) JAX STATE (L, 2-5)	- - - -	-	0.1 0.1 0.0 0.1 1.1	1 0 2 0 1	0 3 3 0 0	0 0 2 0 0	0 2 2 0 1	1 1 0 0	0 0 0 0	0.00 0.00 4.15 3.86 3.00	18 19 4 26	
/26 /1 /9 /11 /17 /22 /29 /8	YALE-G2 (L, 4-5 [10]) ALABAMA STATE (W, 13-7) vs. Tennessee Tech (W, 4-3) MIDDLE TENNESSEE (L, 8-10) #1 OLE MISS (L, 6-13) vs. South Alabama (W, 13-12) JAX STATE (L, 2-5) #3 ARKANSAS (L, 4-7)	- - - -	-	0.1 0.0 0.1 1.1 2.2	1 0 2 0 1	0 3 3 0 0	0 0 2 0 0	0 2 2 0 1	1 1 0 0 0 4	0 0 0 0 0	0.00 0.00 4.15 3.86 3.00 2.08	18 19 4 26 40	
/26 /1 /9 /11 /17 /22 /29 /8 /13	YALE-G2 (L, 4-5 [10]) ALABAMA STATE (W, 13-7) vs. Tennessee Tech (W, 4-3) MIDDLE TENNESSEE (L, 8-10) #1 OLE MISS (L, 6-13) vs. South Alabama (W, 13-12) JAX STATE (L, 2-5) #3 ARKANSAS (L, 4-7) ALABAMA (W, 3-2)	- - - - - W	-	0.1 0.0 0.1 1.1 2.2 2.2	1 0 2 0 1 0	0 3 3 0 0 0	0 0 2 0 0 0	0 2 2 0 1 1	1 1 0 0 0 4 3	0 0 0 0 0	0.00 0.00 4.15 3.86 3.00 2.08 1.59	18 19 4 26 40 29	
/26 /1 /9 /11 /17 /22 /29 /8 /13 /17	YALE-G2 (L, 4-5 [10]) ALABAMA STATE (W, 13-7) vs. Tennessee Tech (W, 4-3) MIDDLE TENNESSEE (L, 8-10) #1 OLE MISS (L, 6-13) vs. South Alabama (W, 13-12) JAX STATE (L, 2-5) #3 ARKANSAS (L, 4-7) ALABAMA (W, 3-2) at Samford (W, 8-4)	- - - - - W		0.1 0.0 0.1 1.1 2.2 2.2 2.1	1 0 2 0 1 0 1	0 3 3 0 0 0	0 0 2 0 0 0 0	0 2 2 0 1 1 0 0	1 0 0 0 4 3 3	0 0 0 0 0 0	0.00 0.00 4.15 3.86 3.00 2.08 1.59 1.32	18 19 4 26 40 29	
/26 /1 /9 /11 /17 /22 /29 /8 /13 /17	YALE-G2 (L, 4-5 [10]) ALABAMA STATE (W, 13-7) vs. Tennessee Tech (W, 4-3) MIDDLE TENNESSEE (L, 8-10) #1 OLE MIS5 (L, 6-13) vs. South Alabama (W, 13-12) JAX STATE (L, 2-5) #3 ARKANSAS (L, 4-7) ALABAMA (W, 3-2) at Samford (W, 8-4) at Kentucky (L, 1-5)	- - - - - W		0.1 0.0 0.1 1.1 2.2 2.2 2.1 0.2	1 0 2 0 1 0 1 1	0 3 3 0 0 0 0	0 0 2 0 0 0 0	0 2 2 0 1 1 0 0	1 0 0 0 4 3 3 2	0 0 0 0 0 0	0.00 0.00 4.15 3.86 3.00 2.08 1.59 1.32 1.26	18 19 4 26 40 29 29	
/26 /1 /9 /11 /17 /22 /29 /8 /13 /17	YALE-G2 (L, 4-5 [10]) ALABAMA STATE (W, 13-7) vs. Tennessee Tech (W, 4-3) MIDDLE TENNESSEE (L, 8-10) #1 OLE MISS (L, 6-13) vs. South Alabama (W, 13-12) JAX STATE (L, 2-5) #3 ARKANSAS (L, 4-7) ALABAMA (W, 3-2) at Samford (W, 8-4) at Kentucky (L, 1-5) at Kentucky (L, 3-6)	- - - - - W		0.1 0.0 0.1 1.1 2.2 2.2 2.1	1 0 2 0 1 0 1	0 3 3 0 0 0	0 0 2 0 0 0 0	0 2 2 0 1 1 0 0	1 0 0 0 4 3 3	0 0 0 0 0 0	0.00 0.00 4.15 3.86 3.00 2.08 1.59 1.32	18 19 4 26 40 29 29	
/26 /1 /9 /11 /17 /22 /29 /8 /13 /17 /20 /21	YALE-G2 (L, 4-5 [10]) ALABAMA STATE (W, 13-7) vs. Tennessee Tech (W, 4-3) MIDDLE TENNESSEE (L, 8-10) #1 OLE MIS5 (L, 6-13) vs. South Alabama (W, 13-12) JAX STATE (L, 2-5) #3 ARKANSAS (L, 4-7) ALABAMA (W, 3-2) at Samford (W, 8-4) at Kentucky (L, 1-5)	- - - - - W		0.1 0.0 0.1 1.1 2.2 2.2 2.1 0.2	1 0 2 0 1 0 1 1	0 3 3 0 0 0 0	0 0 2 0 0 0 0	0 2 2 0 1 1 0 0	1 0 0 0 4 3 3 2	0 0 0 0 0 0	0.00 0.00 4.15 3.86 3.00 2.08 1.59 1.32 1.26	18 19 4 26 40 29 29 10	
/26 /1 /9 /11 /17 /22 /29 /8 /13 /17 /20 /21	YALE-G2 (L, 4-5 [10]) ALABAMA STATE (W, 13-7) vs. Tennessee Tech (W, 4-3) MIDDLE TENNESSEE (L, 8-10) #1 OLE MISS (L, 6-13) vs. South Alabama (W, 13-12) JAX STATE (L, 2-5) #3 ARKANSAS (L, 4-7) ALABAMA (W, 3-2) at Samford (W, 8-4) at Kentucky (L, 1-5) at Kentucky (L, 3-6) FLORIDA STATE (W, 21-7)	- - - - - W		0.1 0.0 0.1 1.1 2.2 2.2 2.1 0.2	1 1 0 2 0 1 0 1 1 1 1 3	0 3 3 0 0 0 0 0 0 2	0 0 2 0 0 0 0 0	0 2 2 0 1 1 0 0	1 0 0 0 4 3 3 2		0.00 0.00 4.15 3.86 3.00 2.08 1.59 1.32 1.26 2.51	18 19 4 26 40 29 29 10 11	
/26 /1 /9 /11 /17 /22 /29 /8 /13 /17 /20 /21 /4	YALE-G2 (L, 4-5 [10]) ALABAMA STATE (W, 13-7) vs. Tennessee Tech (W, 4-3) MIDDLE TENNESSEE (L, 8-10) #1 OLE MISS (L, 6-13) vs. South Alabama (W, 13-12) JAX STATE (L, 2-5) #3 ARKANSAS (L, 4-7) ALABAMA (W, 3-2) at Samford (W, 8-4) at Kentucky (L, 1-5) at Kentucky (L, 1-5) at Kentucky (L, 3-6) FLORIDA STATE (W, 21-7) at #3 Oregon State (W, 7-5)	- - - - - W - - -		0.1 0.0 0.1 1.1 2.2 2.2 2.1 0.2 0.0 2.0 1.0	1 1 0 2 0 1 0 1 1 1 3 3	0 3 3 0 0 0 0 0 0 2 1	0 0 2 0 0 0 0 0 2 1	0 2 2 0 1 1 0 0 0 1 1 1	1 1 0 0 4 3 3 2 0 0		0.00 0.00 4.15 3.86 3.00 2.08 1.59 1.32 1.26 2.51 2.76 2.60	166 55 188 199 440 299 100 111 244 155 9	
/26 /1 /9 /11 /17 /22 /29 /8 /13 /17 /20 /21 /4 /11 /12	YALE-G2 (L, 4-5 [10]) ALABAMA STATE (W, 13-7) vs. Tennessee Tech (W, 4-3) MIDDLE TENNESSEE (L, 8-10) #1 OLE MISS (L, 6-13) vs. South Alabama (W, 13-12) JAX STATE (L, 2-5) #3 ARKANSAS (L, 4-7) ALABAMA (W, 3-2) at Samford (W, 8-4) at Kentucky (L, 1-5) at Kentucky (L, 1-5) at Kentucky (L, 3-6) FLORIDA STATE (W, 21-7) at #3 Oregon State (W, 7-5) at #3 Oregon State (L, 3-4)	- - - - - W		0.1 0.0 0.1 1.1 2.2 2.2 2.1 0.2 0.0 2.0 1.0 0.2	1 1 0 2 0 1 0 1 1 1 1 3 3	0 3 3 0 0 0 0 0 0 2 1	0 0 2 0 0 0 0 0 0	0 2 2 0 1 1 0 0 0 1 1 1	1 0 0 4 3 3 2 0		0.00 0.00 4.15 3.86 3.00 2.08 1.59 1.32 1.26 2.51 2.76 2.60 2.50	5 18 19 40 26 40 29 10 11 24 15	
/26 /1 /9 /11 /17 /22 /29 /8 /13 /17 /20 /21 /4	YALE-G2 (L, 4-5 [10]) ALABAMA STATE (W, 13-7) vs. Tennessee Tech (W, 4-3) MIDDLE TENNESSEE (L, 8-10) #1 OLE MISS (L, 6-13) vs. South Alabama (W, 13-12) JAX STATE (L, 2-5) #3 ARKANSAS (L, 4-7) ALABAMA (W, 3-2) at Samford (W, 8-4) at Kentucky (L, 1-5) at Kentucky (L, 1-5) at Kentucky (L, 3-6) FLORIDA STATE (W, 21-7) at #3 Oregon State (W, 7-5)	- - - - - W - - -		0.1 0.0 0.1 1.1 2.2 2.2 2.1 0.2 0.0 2.0 1.0	1 1 0 2 0 1 0 1 1 1 3 3 0 2	0 3 3 0 0 0 0 0 0 2 1 0	0 0 2 0 0 0 0 0 0 2 1 0	0 2 2 0 1 1 0 0 0 1 1 1	1 0 0 4 3 3 2 0 0 0		0.00 0.00 4.15 3.86 3.00 2.08 1.59 1.32 1.26 2.51 2.76 2.60	19 40 29 29 10 11 24 15	
/26 /1 /9 /11 /17 /22 /29 /8 /13 /17 /20 /21 /4 /11 /12 /21	YALE-G2 (L, 4-5 [10]) ALABAMA STATE (W, 13-7) vs. Tennessee Tech (W, 4-3) MIDDLE TENNESSEE (L, 8-10) #1 OLE MISS (L, 6-13) vs. South Alabama (W, 13-12) JAX STATE (L, 2-5) #3 ARKANSAS (L, 4-7) ALABAMA (W, 3-2) at Samford (W, 8-4) at Kentucky (L, 1-5) at Kentucky (L, 1-5) at Kentucky (L, 3-6) FLORIDA STATE (W, 21-7) at #3 Oregon State (W, 7-5) at #3 Oregon State (L, 3-4) vs. Arkansas (L, 1-11) - SOPHOMORE YEAR	- - - - - W - - - -		0.1 0.0 0.1 1.1 2.2 2.2 2.1 0.2 0.0 1.0 0.2 1.0	1 0 2 0 1 0 1 1 3 3 0 2 4	0 3 3 0 0 0 0 0 2 1 0 4	0 0 2 0 0 0 0 0 0 2 1 0 0 4	0 2 2 0 1 1 0 0 0 1 1 1 1 0 0	1 0 0 4 3 2 0 0 0 1	0 0 0 0 0 0 0 0 0	0.00 0.00 4.15 3.86 3.00 2.08 1.59 1.32 1.26 2.51 2.76 2.60 2.50 4.26	18 19 4 26 40 29 29 10 11 24 15 9	
/26 /1 /9 /11 /17 /22 /29 /8 /13 /17 /20 /21 /4 /11 /12	YALE-G2 (L, 4-5 [10]) ALABAMA STATE (W, 13-7) vs. Tennessee Tech (W, 4-3) MIDDLE TENNESSEE (L, 8-10) #1 OLE MISS (L, 6-13) vs. South Alabama (W, 13-12) JAX STATE (L, 2-5) #3 ARKANSAS (L, 4-7) ALABAMA (W, 3-2) at Samford (W, 8-4) at Kentucky (L, 1-5) at Kentucky (L, 1-5) at Kentucky (L, 3-6) FLORIDA STATE (W, 21-7) at #3 Oregon State (W, 7-5) at #3 Oregon State (L, 3-4) vs. Arkansas (L, 1-11)	- - - - - W - - -		0.1 0.0 0.1 1.1 2.2 2.2 2.1 0.2 0.0 1.0 0.2 1.0	1 0 2 0 1 0 1 1 3 3 0 2 4	0 3 3 0 0 0 0 0 0 2 1 0 4	0 0 2 0 0 0 0 0 0 2 1 0 0 4	0 2 2 0 1 1 0 0 0 1 1 1	1 0 0 4 3 2 0 0 0 1	0 0 0 0 0 0 0 0 0	0.00 0.00 4.15 3.86 3.00 2.08 1.59 1.32 1.26 2.51 2.76 2.60 2.50	18 19 20 40 29 10 11 24 19	

					@ <i>I</i>	١U	BU	RNI	BA9	SEB	ALL	
2/21	vs. North Alabama (W, 13-1)	-	-	1.1	1	0	0	0	2	0	0.00	18
2/24	USC (W, 5-3)	W	-	0.1	0	0	0	0	0	0	0.00	2
2/25	USC (W, 12-6)	W	-	1.2	1	3	3	3	1	0	4.05	34
3/3	LIPSCOMB (W, 7-3)	W	-	2.1	2	1	1	0	4	1	4.00	44
3/5	LIPSCOMB (W.4-3)	W	-	3.0	0	0	0	0	2	0	3.00	43
3/10	SOUTHEASTERN (W, 7-1)	S	-	3.1	0	0	0	1	1	0	2.35	46
3/14	GEORGIA TECH (W, 12-11 [12])	-	-	1.0	3	1	1	0	2	0	2.76	18
3/17	at #3 Arkansas (L, 2-7)	-	-	2.0	5	3	2	1	2	0	3.44	51
3/21	vs. South Alabama (W, 6-5)	-	-	2.0	2	3	3	1	1	2	4.43	33
3/24	GEORGIA (W, 6-3)	W	-	2.2	5	0	0	1	0	0	3.91	39
4/1	*at #2 Florida (L, 5-12)	L	-	2.1	7	7	4	0	1	1	4.97	50
4/4	at UAB (L, 5-6)	-	-	0.0	1	0	0	0	0	0	4.97	2
4/7	TEXAS A&M (W, 10-9)	W	-	2.1	3	2	2	3	5	0	5.20	65
4/11	at Georgia Tech (L, 8-12 [10])	-	-	1.0	1	1	1	1	3	0	5.34	24
4/15	at Alabama (L, 2-4)	-	-	2.0	1	0	0	1	0	0	4.99	40
4/18	SAMFORD (W, 13-3 [8])	S	-	0.2	1	0	0	0	2	0	4.88	11
4/21	MISS STATE (W, 2-1)	-	-	1.2	1	1	1	1	3	0	4.91	26
4/22	MISS STATE (L, 10-11)	L	-	0.1	1	2	2	0	0	1	5.40	7
5/6	#1 LSU (W, 8-6)	-	-	1.0	1	0	0	1	0	0	5.24	29
5/20	MISSOURI (W, 9-7)	-	-	0.1	1	0	0	1	0	0	5.19	10
5/24	vs. Vanderbilt (L, 4-6)	-	-	2.0	1	3	2	4	2	0	5.40	35
<u> 2024 -</u>	- JUNIOR YEAR											
Date	Opp (Res.)	DEC	QS	ΙP	Н	R	ER	BB	50	HR	ERA	NP
2/17	EKU (W, 6-1)	-	-		0	0	0	2	2	0	0.00	28
2/23	vs. Iowa (W, 7-5)	-	-	2.2		0	0	0	2	0	0.00	33
2/25	vs. Virginia (L, 4-6)	-	-	0.2	_	0	0	0	1	0	0.00	6
3/2	UCONN (W, 8-1)	S	-	3.0	_	0	0	1	2	0	0.00	37
3/8	AUSTIN PEAY (W, 7-6)	-	-	2.2	-	2	2	0	3	1	1.69	39
3/12	vs. Troy (W, 8-2)	-	-	1.0		0	0	0	2	0	1.54	15
3/16	at #8 Vanderbilt (L, 5-13)	-	-	0.2	1	0	0	2	2	0	1.46	19
	TANNER BAUM	AN'S A	UBI	JRN /	API	PE#	RA	NCE:	<u>s</u>			
<u> 2023 -</u>	JUNIOR YEAR											

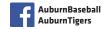
2023 -	JUNIOR YEAR											
<u>Date</u>	Opp (Res.)	DEC	QS	ΙP	Н	R	ER	BB	50	HR	ERA	NP
2/17	INDIANA (W, 8-4)	W	-	2.2	1	2	1	1	3	0	3.38	52
2/24	USC (W, 5-3)	-	-	3.2	1	2	2	3	3	0	4.26	52
3/3	*LIPSCOMB (W, 7-3)	-	-	3.2	4	1	1	1	5	1	3.60	73
3/10	*SOUTHEASTERN (W, 7-1)	-	-	4.0	7	1	1	1	3	0	3.21	75
3/14	GEORGIA TECH (W, 12-11 [12])	-	-	2.0	3	0	0	0	2	0	2.81	33
3/18	at #3 Arkansas (L, 3-9)	-	-	2.0	4	3	3	2	1	0	4.00	47
3/24	*GEORGIA (W, 6-3)	-	-	2.2	4	2	2	2	2	1	4.35	56
3/31	at #2 Florida (W, 10-1)	W	-	4.0	1	0	0	2	4	0	3.65	68
4/6	TEXAS A&M (L, 5-9)	L	-	4.1	4	6	6	3	4	2	4.97	82
4/11	at Georgia Tech (L, 8-12 [10])	-	-	0.0	0	0	0	1	0	0	4.97	5
4/14	at Alabama (W, 8-4)	-	-	1.2	2	4	4	3	2	0	5.87	56
4/16	at Alabama (L, 1-6)			1.2	2	2	2	0	1	0	6.12	29
4/21	MISS STATE (W, 2-1)	W	-	1.1	0	0	0	2	1	0	5.88	23
4/22	MISS STATE (L, 10-11)	-	-	0.1	0	2	2	2	0	0	6.35	12
4/28	at #2 South Carolina (W, 8-3)	-	-	3.0	4	1	1	1	2	0	6.08	49
4/30	at #2 South Carolina (L, 7-8)	-	-	0.1	1	1	1	0	0	1	6.27	14
5/5	vs. #1 LSU (L, 0-3)	-	-	2.1	2	1	1	2	1	0	6.13	41
5/12	at Ole Miss (W,16-4 [8])	W	-	3.1	3	0	0	0	2	0	5.65	65
5/19	MISSOURI (W, 4-0)	-	-	2.0	0	0	0	0	0	0	5.40	26
5/20	MISSOURI (W, 9-7)	-	-	3.2	3	2	2	0	3	1	5.36	54
5/25	vs. Alabama (L, 4-7)	-	-	1.2	4	3	3	1	1	0	5.72	33
2024 -	SENIOR YEAR											
Date	Opp (Res.)	DEC	QS	ΙP	Н	R	ER	BB	50	HR	ERA	NP

Date	Opp (Res.)	DEC	QS	ΙP	Н	R	ER	BB	SO	HR	ERA	NP
2/16	EKU (W, 17-6 [7])	W	-	1.1	0	0	0	0	1	0	0.00	18
2/20	UAB (W, 7-2)	-	-	1.0	0	0	0	0	3	0	0.00	14
2/25	vs. #10 Virginia	-	-	2.0	4	2	2	0	1	0	4.15	26
3/2	UCONN (L, 4-8)	-	-	2.1	0	0	0	1	5	0	2.70	44
3/6	AIR FORCE (W, 8-4)	-	-	0.1	0	0	0	0	0	0	2.57	1
3/8	AUSTIN PEAY (W, 7-6)	W	-	1.1	0	0	0	1	1	0	2.16	19
3/12	vs. Troy (W, 8-2)	-	-	1.0	2	0	0	1	2	0	1.93	23
3/17	at #8 Vanderbilt (L, 6-9)	L	-	2.0	3	3	3	2	3	0	3.97	53

	WILL CANNOR	N'S AU	BUR	N AF	PE	AR	AN	CES				
2023 -	SOPHOMORE YEAR											
Date	Opp (Res.)	DEC	QS	ΙP	Н	R	ER	BB	SO	HR	ERA	NP
2/17	INDIANA (W, 8-4)	-	-	1.0	1	0	0	0	2	0	0.00	23
2/24	USC (W, 5-3)	S	-	1.1	2	0	0	1	1	0	0.00	26
2/25	USC (W, 12-6)	S	-	1.2	2	0	0	1	1	0	0.00	24
3/4	LIPSCOMB (W, 12-11)	W	-	2.0	2	1	1	2	2	0	1.50	36
3/8	at Jacksonville State (W, 6-3)	S	-	2.2	3	2	2	1	4	0	3.12	45
3/11	SOUTHEASTERN (L, 3-8)	-	-	1.0	4	3	1	1	1	1	3.72	30
3/14	GEORGIA TECH (W, 12-11 [12])	-	-	2.1	1	0	0	0	3	0	3.00	41
3/19	at #3 Arkansas (L, 0-5)	-	-	4.2	2	0	0	2	4	0	2.16	58
3/23	GEORGIA (W, 7-6 [11])	W	-	3.0	1	1	1	2	3	0	2.29	50
3/31	*at #2 Florida (W, 10-1)	-	-	4.0	5	1	1	3	2	0	2.28	77
4/6	*TEXAS A&M (L, 5-9)	-	-	3.0	5	2	2	1	3	0	2.70	72
4/11	at Georgia Tech (L, 8-12 [10])	L	-	1.2	2	4	4	3	2	1	3.81	30
4/14	at Alabama (W, 8-4)	-	-	0.2	1	0	0	1	1	0	3.72	23
4/21	MISS STATE (W, 2-1)	S	-	1.0	0	0	0	1	0	0	3.60	15
4/23	MISS STATE (W, 12-11)	-	-	3.0	8	5	5	2	2	1	4.64	68

	2024 AUBURN BASEB	ALL G	AM	IE N	U	E	•					
4/28	at #2 South Carolina (W. 8-3)	_	_	1.0	1	0	0	0	0	0	4.50	29
4/30	*at #2 South Carolina (L, 7-8)	_	_	2.2	3	2	2	3	4	0	4.66	67
5/6	#1 LSU (W, 8-6)	S	-	3.0	2	2	2	2	3	1	4.76	63
5/12	at Ole Miss (W,8-2)	_	-	1.0	2	1	1	0	1	0	4.87	19
5/19	MISSOURI (W, 7-2)	-	-	1.0	0	0	0	0	1	0	4.75	14
5/20	MISSOURI (W, 9-7)	W	-	1.2	0	0	0	0	1	0	4.57	15
5/25	vs. Alabama (L, 4-7)	-	-	3.0	2	0	0	0	0	0	4.27	25
2024	- JUNIOR YEAR											
Date	Opp (Res.)	DEC	QS			R	ER	BB		HR	ERA	NP
2/17	EKU (W, 6-1)	-	-	1.0		0	0	1	3	0	0.00	28
2/23	vs. #18 Iowa (W, 7-5)	-	-	1.0		2	2	0	2	1	9.00	21
3/3	UCONN (W, 8-2)	-	-	1.0			0	2	1	0	6.00	29
3/6	AIR FORCE (W, 8-4)	-	-	1.0		1	1	0	2	0	6.75	21
3/12	vs. Troy (W, 8-2)	-	-	2.0		1	1	0	3	1	6.00	32
3/17	at #8 Vanderbilt (L, 6-9)	-	-	2.0	4	1	1	0	2	0	5.63	42
	PARKER CARLS	ON'S A	AUBI	JRN	ΑP	PE/	ARA	NCE	s			
2022 -	- FRESHMAN YEAR								_			
Date	Opp (Res.)	DEC	QS	ΙP	Н	R	ER	BB	SO	HR	ERA	NP
2/23	TROY (W, 13-1)	-	-	1.0		0	0	0	1	0	0.00	8
2/26	YALE-G2 (L, 4-5 [10])	-	-	1.0		1	1	0	1	1	4.50	17
3/6	RHODE ISLAND (W, 14-1)	_, W	-	3.0		1	1	1	4	1	3.60	40
3/13	MIDDLE TENNESSEE-G1 (W, 10		-	0.2		3	3	0	2	1	7.94	24
3/29	JAX STATE (L, 2-5)	L	-	1.2	1	2	2	2	2	0	8.59	34
2023 -	- SOPHOMORE YEAR											
Date		DEC	QS	ΙP	Н	R	ER	ВВ	SO	HR	ERA	NP
2/19	INDIANA (L, 2-11)	-	-	0.2	3	1	1	0	1	0	13.50	18
2/26	USC (T, 12-12)	-	-	0.1	0	0	0	0	1	0	9.00	6
3/1	FLORIDA A&M (W, 18-8)	-	-	1.0	2	3	1	2	3	0	9.00	27
3/5	LIPSCOMB (W.4-3)	-	-	0.1	0	0	0	1	1	0	7.71	10
3/10	SOUTHEASTERN (W, 7-1)	W	-	1.0	0	0	0	0	2	0	5.40	15
3/11	SOUTHEASTERN (L, 7-8)	-	-	0.2	1	0	0	1	0	0	4.50	18
3/17	at #3 Arkansas (L, 2-7)	-	-	0.1	0	0	0	1	0	0	4.15	7
3/25	GEORGIA (L, 7-24 [8])	-	-	1.2	3	1	1	1	3	0	4.50	40
4/1	at #2 Florida (L, 5-12)	-	-	1.0	2	1	1	1	1	0	5.14	26
4/4	at UAB (L, 5-6)	-	-	1.1	1	0	0	0	2	0	4.32	27
4/7	TEXAS A&M (W, 10-9)	S	-	0.2	1	0	0	1	0	0	4.00	17
4/15	at Alabama (L, 2-4)	-	-	1.2	0		0	2	0	0	3.38	22
4/18	SAMFORD (W, 13-3 [8])	- L	-	1.1 3.1	1	0	0 2	1	2	0	3.00	24
4/23 4/30	TROY (L, 7-8) at #2 South Carolina (L, 7-8)	-	-	0.2	2	2	2	2	1	0	3.52 4.50	59 35
4/30	at #2 South Caronna (E, 7 G)			0.2	_	_	_	2	'	U	4.50	33
2024	- JUNIOR YEAR											
Date	Opp (Res.)	DEC	QS	ΙP	Н	R	ER	ВВ	50	HR	ERA	NP
2/27	SAMFORD (W, 12-3)	-	-	1.0	1	0	0	0	0	0	0.00	17
3/2	UCONN (L, 4-8)	-	-	1.0	0	0	0	1	1	0	0.00	20
3/6	AIR FORICE (W, 8-4)	-	-	1.0	0	0	0	0	1	0	0.00	15
3/9	AUSTIN PEAY (L, 6-15)	-	-	1.1	0	0	0	1	1	0	0.00	22
3/15	at #8 Vanderbilt (L, 1-11)	-	-	2.0	1	0	0	1	3	0	0.00	42
3/19	vs. South Alabama (W, 2-1)	W	-	2.0	0	0	0	0	4	0	0.00	24
	KONNER COPELA	AND'S	AUB	URN	ΔF	PE	AR/	NCE	s			
2022 -	- JUNIOR YEAR											
<u>Date</u>		DEC	_					BB			ERA	NP
3/1	*ALABAMA STATE (W, 13-7)	-	-	2.1		1	0	2	1	0	0.00	52
4/1	at #12 LSU (L, 2-9)	-	-	0.1		0	0	0	0	0	0.00	1
4/15	at Mississippi State (L, 5-9)	-	-	0.1		0	0	0	1	0	0.00	3
4/20	*KENNESAW STATE (W, 14-1)	W	-	4.0			0	1	8	0	0.00	68
4/26	at Jax State (W, 8-4)	W	-	1.1 2.0		2	2	1	1	0	2.16	25
4/30 5/6	at #1 Tennessee (W, 8-6) #3 ARKANSAS (L, 8-11)	W	-	1.1		1	1 4	0	2	1	2.61 5.40	41 32
5/10	at Troy (W, 11-4)	-	-	0.2		0	0	0	1	0	5.40	12
6/3	SOUTHEASTERN (W, 19-7)	-	-	2.2		3	0	2	4	0	4.20	56
0,5	30027.37.2 (11, 13 7,				·	_	Ū	-	·		20	50
2023 -	- SENIOR YEAR											
Date	Opp (Res.)	DEC	QS	ΙP	Н	R	ER	BB	50	HR	ERA	NP
2/21	*vs. North Alabama (W, 13-1)	W	-	3.2		1	1	0	6	0	2.45	66
2/26	USC (T, 12-12)	-	-	2.0			0	0	1	0	1.59	39
3/4	LIPSCOMB (W, 12-11)	-	-	0.2		4	4	0	0	1	7.11	20
3/8	*at Jacksonville State (W, 6-3)	-	-	5.0		0	0	1	6	0	3.97	65
3/14	GEORGIA TECH (W, 12-11 [12])	-	-	1.1		5	5	1	1	0	7.11	43
3/19	*at #3 Arkansas (L, 0-5)	L	-	2.2		3	3	1	2	1	7.63	48
3/25	GEORGIA (L, 7-24 [8])	-	-	1.0		3	3	1	1	0	8.82	24
4/2	at #2 Florida (L, 8-17)	-		0.2		2	2	0	1	0	9.53	20
4/4 4/11	*at UAB (L, 5-6) at Georgia Tech (L, 8-12 [10])	-	-	0.2 2.0		4	4	3	1 1	0	11.21 10.53	39 29
4/11	MISS STATE (W, 12-11)	W	_	4.1	3	2	0	0	2	0	8.62	29 56
4/23	at #2 South Carolina (W, 9-5)	W	-	4.1		2	2	0	4	1	8.04	56 56
5/6	#1 LSU (W, 8-6)	-	-	0.2		2	2	1	2	0	8.48	24
5/12	at Ole Miss (W, 16-4 [8])	-	-	2.1	4	1	1	1	4	0	8.13	45
5/19	*MISSOURI (W, 7-2)	W	_	5.1	3	1	1	1	5	0	7.18	91
5/25	*vs. Alabama (L, 4-7)	L	-	3.1	8	4	4	0	2	1	7.49	65
-												

2024 · Date	- REDSHIRT SENIOR YEAR Opp (Res.)	DEC	ns	ID	ы	D	ED	ВВ	sn	НΒ	ERA	NP
3/10	AUSTIN PEAY (W, 24-5 [7])	-	-	1.0		2	2	2	3	0	18.00	29
2022	ZACH CROTCHFE	LT'S	AUB	URN	AP	PE	ARA	NCE	S			
	- FRESHMAN YEAR Opp (Res.)	DEC	ns	IP	Н	R	FR	ВВ	sn	HR	ERA	NP
2/19	INDIANA (L, 2-11)	-	-	3.2		2	2	1	4	0	4.91	56
2/26	USC (T, 12-12)	-	-	3.2		4	4	2	3	0	7.36	62
3/5	*LIPSCOMB (W.4-3)	-	-	4.0		2	2	3	4	1	6.35	76
3/11	*SOUTHEASTERN (L, 3-8)		-	5.0			0	3	5	0	4.41	82
3/18 3/25	*at #3 Arkansas (L, 3-9) *GEORGIA (L, 7-24 [8])	L L	-	4.0 2.1		6 5	3	1	5 2	1	4.87 5.96	80 47
4/1	at #2 Florida (L, 5-12)	-	-	2.1		4	4	2	2	0	6.75	60
4/6	TEXAS A&M (L, 5-9)	-	-	1.0		1	1	1	1	1	6.84	15
4/7	TEXAS A&M (L, 6-12)	-	-	2.0	2	1	0	2	1	0	6.35	34
4/15	at Alabama (L, 2-4)	-	-	3.0		0	0	1	4	0	5.74	34
4/18 4/23	*SAMFORD (W, 13-3 [8]) *MICC CTATE (M, 13-11)	-	-	1.0 1.2		0	0	2 4	3 1	0	5.57 6.09	29 52
5/6	*MISS STATE (W, 12-11) #1 LSU (W, 8-6)	-	-	0.1		0	0	0	1	0	6.03	52 5
5/13	at Ole Miss (W,13-5)	_	_	2.1		3	3	1	1	0	6.38	35
5/19	MISSOURI (W, 7-2)	-	-	2.0	1	0	0	1	4	0	6.05	35
5/23	vs. Missouri (W, 10-4)	S	-	2.1	1	0	0	0	4	0	5.71	37
2024	CODUMODE VEAD											
	- <u>SOPHMORE YEAR</u> Opp (Res.)	DEC	nc	ΙP	ш	п	ED	DD	cn	uп	ERA	NP
2/17	орр (Res.) EKU (W, 6-1)	-	<u>-</u>	1.1		0	0	0	2	0	0.0	22
2/24		-	-	1.1		2	2	2	3	0	6.75	49
3/8	AUSTIN PEAY (W, 7-6)	-	-	0.1	1	0	0	1	0	0	6.00	14
3/15	at #8 Vanderbilt (L, 1-11)	-	-	0.2	1	2	1	1	0	0	7.36	16
	JOSEPH GONZAL	E7'C /	\ I I D	IIDN	۸ ۵	DE	A D A	NCE	_			
2021 -	FRESHMAN YEAR		100	OKIN			-IVA	IVEL	_			
	Opp (Res.)	DEC	QS	ΙP							ERA	NP
	PRESBYTERIAN (W, 6-1)	-	-	1.0		0	0	0	1	0	0.00	12
2/24 2/26	ALABAMA A&M (W, 33-0) vs. #25 Oklahoma (L, 3-4 [10])	-	-	1.0 1.1	0	0	0	0	2	0	0.00 2.70	11 25
3/9	*at UAB (W, 6-5)	_	_	5.0	1	1	1	0	7	0	2.16	60
3/14	LITTLE ROCK (L, 6-12)	-	-	0.2	2	1	1	0	0	0	3.00	12
3/16	at Lipscomb (W, 9-7)	-	-	1.1	1	0	0	0	1	0	2.61	17
3/19	at #4 Ole Miss (L, 0-1)	L	-	1.0	1	1	1	0	0	1	3.18	16
3/27 4/3	*KENTUCKY (L, 4-6) *at #1 Arkansas (L, 5-6 [10])	L	-	4.0 5.0	8	5 2	5 2	2 5	4	0	5.28 4.87	71 86
4/11	*#4 MISSISSIPPI STATE (L, 10-1		-	0.2	7	9	9	1	9	0	8.57	44
4/17	*at Alabama (L, 9-10)	-	-	1.1	4	3	3	0	0	0	9.27	29
4/21	JAX STATE (W, 8-7 [10])	-	-	3.1	3	0	0	0	3	0	8.06	55
4/25	#10 FLORIDA (W, 10-8 [7])	W	-	2.2	3	2	2	1	0	0	7.94	43
4/30 5/1	at #20 Georgia (W, 10-6 [14]) at #20 Georgia (W, 9-7)	-	-	1.0 2.2	2	0	0	0	0	0	7.67 7.59	16 29
5/7	LSU (L, 6-9)	-	-	3.1	3	1	1	0	4	0	7.13	29 51
5/12	at Samford (L, 1-6)	-	-	1.0	0	0	0	1	1	0	6.94	12
5/14	TEXAS A&M (W, 5-4)	-	-	1.0	0	0	0	0	0	0	6.75	9
5/16	TEXAS A&M (W, 8-5)	W	-	3.2	3	2	1	0	3	0	6.37	40
5/22	at Missouri (L, 6-7)	-	-	1.0		0	0	0	0	0	6.21	14
5/25	vs. #11 Ole Miss (L, 4-7)	-	-	0.1	0	0	0	0	0	0	6.17	3
2022 -	- SOPHOMORE YEAR											
Date	Opp (Res.)	DEC	QS	ΙP	Н	R	ER	ВВ	SO	HR	ERA	NP
2/19	*vs. #12 Texas Tech (W, 2-1)	W	-	5.0	3		0	3	5	0	0.00	81
2/26	*YALE (W, 4-3)	-	-	3.0	7	3	3	0	2	0	3.38	47
3/5 3/13	*RHODE ISLAND-G1 (W, 16-0) *MIDDLE TENNESSEE-G1 (W, 10-	-7) -	-	6.2 1.0	5	0	0	1	8	0	1.84 1.72	89 12
3/29	JAX STATE (L, 2-5)	-	-	1.2	0	0	0	0	0	0	1.56	13
4/2	*at #12 LSU (W, 6-4)	W	Χ	6.0	9	3	3	2	1	0	2.31	92
4/10	*#12 VANDERBILT (W, 8-2)	W	Χ	9.0	8	2	1	0	8	0	1.95	104
4/16	*at Mississippi State (W, 3-2)	W		8.0	7	2	2	0	6	2	2.01	110
4/24 5/1	*SOUTH CAROLINA (W, 2-0) *at #1 Tennessee (L, 3-5)	W L	X -	7.0 7.1	7 7	0 5	0 5	0 1	4	0 2	1.71 2.30	89 91
5/7	*#3 ARKANSAS (L, 4-7)	L	_	2.2	9	5	5	0	0	1	2.98	53
5/21	*at Kentucky (L, 3-6)	-	-	5.0	3		0	2	3	0	2.74	79
6/4	*FLORIDA STATE (W, 21-7)	W	Χ	6.0	4	3	3	3	4	0	2.90	96
6/12	*at #3 Oregon State (L, 3-4)	L	-	5.1	7	3	2	0	5	2	2.95	77
6/18	*vs. Ole Miss (L, 1-5)	L	-	5.0	7	4	4	1	7	1	3.22	73
2023 -	- JUNIOR YEAR											
Date	and the second s	DEC	QS	ΙP	Н	R	ER	ВВ	50	HR	ERA	NP
2/18	*INDIANA (W, 6-1)	W	-	5.0		0	0	0	1	0	0.00	41
	- SENIOR YEAR	DEC	0.5	ID.		_	ED	D.P.	۲۵	LIP	ED 4	NE
nate	Opp (Res.) *EKU (W, 6-1)	W	QS -	<u>IP</u> 5.0		1 1	ER 0	3 BB	2		0.00	<u>NP</u> 69
7/17		vv	-	J.U	4	- 1	U	5		U	0.00	כט
2/17 2/24		W	-	4.0	2	3	3	2	2	1	3.00	70
2/17 2/24 3/2	*vs. Wichita State (W, 19-8 [7]) *UCONN (L, 4-8)		-	4.0 0.2			3 6	2 1	2 0	1 1	3.00 8.38	70 30
2/24	*vs. Wichita State (W, 19-8 [7])	W			4	6						





GRIFFIN GRAVES' AUBURN APPEARANCES 2024 - FRESHMAN YEAR Date Opp (Res.)

DEC QS IP H R ER BB SO HR ERA NP W - 2.0 1 0 0 0 2 0 0.00 26 - - 0.1 1 2 1 2 0 0 3.86 22 2/20 UAB (W, 7-2) 2/27 SAMFORD (W, 12-3) 3/6 AIR FORCE (W, 8-4) $- \quad - \quad 0.2 \quad 2 \quad 0 \quad 0 \quad 1 \quad 2 \quad 0 \quad 3.00 \quad 22$

CHRISTIAN HERBERHOLZ'S AUBURN APPEARANCES

2023 -	REDSHIRT JUNIOR YEAR											
Date	Opp (Res.)	DEC	QS	ΙP	Н	R	ER	BB	50	HR	ERA	NP
2/19	INDIANA (L, 2-11)	-	-	1.1	3	3	3	1	2	0	20.25	39
2/25	*USC (W, 12-6)	-	-	4.0	5	3	2	1	4	1	8.44	68
3/4	*LIPSCOMB (W, 12-11)	-	-	3.0	6	4	4	1	2	2	9.72	60
3/8	at Jacksonville State (W, 6-3)	-	-	0.1	1	1	0	0	1	0	9.35	13
3/11	*SOUTHEASTERN (L, 7-8)	L	-	3.0	6	3	3	1	3	0	9.26	65
3/18	at #3 Arkansas (L, 3-9)	-	-	2.0	0	0	0	0	3	0	7.90	25
3/23	GEORGIA (W, 7-6 [11])	-	-	3.0	2	1	1	0	0	0	7.02	25
3/25	GEORGIA L, 7-24 [8])	-	-	2.0	2	2	1	1	2	0	6.75	25
4/1	at #2 Florida (L, 5-12)	-	-	2.0	5	0	0	1	3	0	6.10	33
4/4	at UAB (L, 5-6)	L	-	2.1	4	2	2	2	1	0	6.26	32
4/7	TEXAS A&M (W, 10-9)	-	-	2.1	2	2	2	3	1	1	6.39	47
4/11	at Georgia Tech (L, 8-12 [10])	-	-	2.0	0	0	0	1	1	0	5.93	32
4/16	*at Alabama (L, 1-6)	L	-	4.0	3	2	2	3	4	0	5.74	55
4/22	*MISS STATE (L, 10-11)	-	-	5.0	3	0	0	1	4	0	4.95	78
4/29	at #2 South Carolina (W, 9-5)	-	-	4.0	3	1	1	4	6	0	4.69	92
5/7	*#1 LSU (W, 12-2 [8])	W	-	5.0	5	2	1	2	4	1	4.37	90
5/13	*at Ole Miss (W, 13-5)	-	-	2.0	1	0	0	0	0	0	4.18	20
2024 -	REDSHIRT SENIOR YEAR											
2024	KEDSHIIKT SEMIOK TEAK											

CAMERON KESHOCK'S ALIBURN APPEARANCES

2/18 EKU (W, 9-1) - - 3.0 1 1 1 1 6 0 3.00 48 2/25 vs. #10 Virginia (L, 4-6) - - 2.0 4 2 2 0 4 0 5.40 46

DEC QS IP H R ER BB SO HR ERA NP

59

60

17

- - 4.0 6 2 2 0 5 1 5.00 - - 2.2 2 2 1 2 2 1 4.63 - 0.2 2 2 2 0 0 0 5.84

- - 3.0 2 0 0 1 4 0 4.70

	CAMERUN RESHUCK'S AUBURN APPEARANCES											
2023 -	- FRESHMAN YEAR											
Date	Opp (Res.)	DEC	QS	ΙP	Н	R	ER	BB	SO	HR	ERA	NP
3/1	FLORIDA A&M (W, 18-8)	-	-	0.0	2	4	4	1	0	0	99.00	10
3/11	SOUTHEASTERN (L, 7-8)	-	-	1.0	1	0	0	0	1	0	36.00	8
3/25	GEORGIA (L, 7-24 [8])	-	-	0.0	4	7	7	1	0	0	99.00	18
4/30	at #2 South Carolina (L, 7-8)	-	-	1.1	2	0	0	0	1	0	42.43	19
5/20	MISSOURI (W, 9-7)	-	-	0.2	1	1	1	0	1	0	36.00	13
2024 -	- SOPHMORE YEAR											
Date	Opp (Res.)	DEC	QS	ΙP	Н	R	ER	BB	50	HR	ERA	NP
2/27	SAMFORD (W, 12-3)	-	-	1.0	0	0	0	0	1	0	0.00	12
3/9	AUSTIN PEAY (L, 6-15)	-	-	0.1	2	3	3	2	0	0	20.25	25

KONNER KEPLINGER'S AUBURN APPEARANCES

2024 -	FRESHMAN YEAR											
Date	Opp (Res.)	DEC	QS	ΙP	Н	R	ER	BB	50	HR	ERA	NP
2/24	vs. Wichita State (W, 19-8 [7])	-	-	0.2	4	3	3	0	0	0	40.50	19
3/9	AUSTIN PEAY (L, 6-15)	-	-	0.2	0	3	0	3	0	0	20.25	33

CONNER McBRIDE'S AUBURN APPEARANCES

NP
59
63
70
70
(

	HAYDEN MURPHY'S AUBURN APPEARANCES											
2023 -	FRESHMAN YEAR											
Date	Opp (Res.)	DEC	QS	ΙP	Н	R	ER	BB	50	HR	ERA	NP
2/19	INDIANA (L, 2-11)	-	-	0.2	1	0	0	0	0	0	0.00	9
2/26	USC (T, 12-12)	-	-	1.1	1	0	0	1	0	0	0.00	21
3/5	LIPSCOMB (W.4-3)	-	-	1.2	3	1	1	0	0	0	2.45	28
3/11	SOUTHEASTERN (L, 3-8)	-	-	0.2	1	0	0	0	0	0	2.08	12
3/21	vs. South Alabama (W, 6-5)	-	-	2.0	3	2	2	1	0	1	4.26	32
4/2	at #2 Florida (L, 8-17)	-	-	1.0	3	5	5	2	2	2	9.82	22
4/7	TEXAS A&M (L, 6-12)	-	-	3.0	7	4	4	1	1	0	10.45	64
4/16	at Alabama (L, 1-6)	-	-	0.2	1	1	1	1	2	0	10.64	18
4/18	SAMFORD (W, 13-3 [8])	W	-	3.1	6	3	3	0	2	0	10.05	41
4/23	*TROY (L, 7-8)	-	-	2.0	5	5	5	2	2	2	11.57	57
5/5	#1 LSU (L, 0-3)	-	-	1.0	0	0	0	0	2	0	10.90	11
5/13	at Ole Miss (W,13-5)	-	-	0.2	1	1	1	0	0	1	11.00	11
2024 -	SOPHOMORE YEAR											
	-											

DEC QS IP H R ER BB SO HR ERA NP - - 0.1 1 0 0 0 1 0 0.00 - - 1.0 1 0 0 1 1 0 0.00

- - 1.0 2 0 0 0 1 0 0.00

l	3/9	AUSTIN PEAY (L, 6-15)	-	-	0.1 0	1	1	2	0	0	3.37	14
	3/15	at #8 Vanderbilt (L, 1-11)	-	-	1.0 2	2	2	1	1	0	7.36	27

	CARSON INTER	<u> </u>	,,,,,,,,,,,,,,,,,,,,,,,,,,,,,,,,,,,,,,,	*** /**		-/-	*****					
2024 -	JUNIOR YEAR											
Date	Opp (Res.)	DEC	QS	ΙP	Н	R	ER	BB	50	HR	ERA	NP
2/18	*EKU (W, 9-1)	W	Χ	6.0	2	0	0	1	8	0	0.00	75
2/24	*vs. #10 Virginia (L, 4-6)	L	-	4.1	3	2	2	3	2	0	1.74	82
3/3	*UCONN (W, 8-2)	-	-	4.0	3	1	1	4	0	1	1.88	60
3/9	*AUSTIN PEAY (L, 6-15)	L	-	3.0	7	4	4	0	3	2	3.63	56
3/16	*at #8 Vanderbilt (L, 5-13)	L	-	3.1	6	4	4	2	2	1	4.79	69

DREW NELSON'S AUBURN APPEARANCES

2023 -	FRESHMAN YEAR											
Date	Opp (Res.)	DEC	QS	ΙP	Н	R	ER	ВВ	50	HR	ERA	NP
2/19	*INDIANA (L, 2-11)	L	-	0.2	2	4	4	3	0	1	54.00	32
2/26	USC (T, 12-12)	-	-	1.2	4	4	4	0	1	0	30.86	26
3/11	SOUTHEASTERN (L, 7-8)	-	-	2.2	2	2	1	1	3	0	16.20	43
3/17	at #3 Arkansas (L, 2-7)	-	-	1.2	0	0	0	1	5	0	12.15	30
3/21	*vs. South Alabama (W, 6-5)	W	-	4.0	1	0	0	1	2	0	7.59	65
3/28	*NORTH ALABAMA (W, 14-1 [7])	W	Χ	7.0	3	1	1	1	7	0	5.09	93
4/2	at #2 Florida (L, 8-17)	L	-	1.0	1	3	3	3	1	0	6.27	29
4/6	TEXAS A&M (L, 5-9)	-	-	0.2	1	0	0	0	1	0	6.05	9
4/7	TEXAS A&M (L, 6-12)	-	-	2.1	0	0	0	3	2	0	5.40	39
4/15	*at Alabama (L, 2-4)	L	-	1.0	2	3	3	3	1	0	6.35	38
4/18	SAMFORD (W, 13-3 [8])	-	-	1.2	1	0	0	0	1	0	5.92	23
4/22	MISS STATE (L, 10-11)	-	-	1.0	1	2	2	2	1	1	6.39	19
4/23	TROY (L, 7-8)	-	-	0.2	1	1	1	1	0	0	6.58	14
4/30	*at #2 South Carolina (L, 7-8)	-	-	0.0	1	1	1	0	0	0	6.92	3
5/7	#1 LSU (W, 12-2 [8])	S	-	3.0	1	0	0	0	3	0	6.21	40
5/13	at Ole Miss (W,13-5)	W	-	2.0	2	0	0	0	1	0	5.81	27
5/20	*MISSOURI (W, 9-7)	-	-	0.2	1	3	3	1	2	1	6.54	27
5/24	vs. Vanderbilt (L, 4-6)	-	-	1.0	2	0	0	0	1	0	6.34	19
2024 -	SOPHOMORE YEAR											
Date	Opp (Res.)	DEC	QS	ΙP	Н	R	ER	BB	50	HR	ERA	NP
3/10	AUSTIN PEAY (W, 24-5 [7])	-	-	0.2	1	0	0	1	1	0	0.00	22

ALEX PETROVIC'S AUBURN APPEARANCES

<u> 2024 - </u>	FRESHMAN YEAR											
Date	Opp (Res.)	DEC	QS	ΙP	Н	R	ER	BB	50	HR	ERA	NP
3/9	AUSTIN PEAY (L, 6-15)	-	-	1.0	1	1	0	1	2	0	0.00	26
3/19	vs. South Alabama (W, 2-1)	-	-	3.0	1	1	1	0	4	1	2.25	37

BEN SCHORR'S AUBURN APPEARANCES

<u> 2024</u>	- REDSHIRT JUNIUR YEAR											
Date	Opp (Res.)	DEC	QS	ΙP	Н	R EF	R BB	50	HR	ERA	NP	
3/10	AUSTIN PEAY (W, 24-5 [7])	-	-	0.1	0	0 (0 (1	0	0.00	3	

CAM TILLY'S AUBURN APPEARANCES

<u> 2024 -</u>	- FRESHMAN YEAR											
Date	Opp (Res.)	DEC	QS	ΙP	Н	R	ER	BB	50	HR	ERA	NP
2/16	EKU (W, 17-6 [7])	-	-	1.0	2	1	1	0	0	0	9.00	10
2/20	UAB (W, 7-2)	-	-	1.0	0	0	0	0	1	0	4.50	7
2/23	vs. #18 Iowa (W, 7-5)	W	-	2.0	1	0	0	0	3	0	2.25	29
3/3	UCONN (W, 8-2)	W	-	4.0	3	1	1	1	2	0	2.25	49
3/10	AUSTIN PEAY (W, 24-5 [7])	W	-	2.1	1	1	1	0	1	0	2.61	37
3/16	at #8 Vanderbilt (L, 5-13)	-	-	1.2	6	7	7	3	2	0	7.50	49

DYLAN WATTS' AUBURN APPEARANCES 2024 - SOPHOMORE VEAR

ı	2024 -	SUPPONIUNE TEAK											
	Date	Opp (Res.)	DEC	QS	ΙP	Н	R	ER	BB	50	HR	ERA	NP
	2/20	UAB (W, 7-2)	-	-	1.0	2	1	1	1	0	0	9.00	16
	2/27	SAMFORD (W, 12-3)	-	-	1.2	0	0	0	0	1	0	3.38	19
	3/6	AIR FORCE (W, 8-4)	-	-	1.0	1	1	1	0	2	0	4.91	22
	3/9	AUSTIN PEAY (L, 6-15)	-	-	2.1	6	3	0	0	4	0	3.00	45
	3/16	at #8 Vanderbilt (L, 5-13)	-	-	2.1	4	2	2	0	2	0	4.32	38
	3/19	vs. South Alabama (W, 2-1)	S	-	1.0	1	0	0	0	1	0	3.86	12

vs. Wichita State (W, 19-8 [7])

Date Opp (Res.)

2/20 UAB (W, 7-2)

2/24

3/2

Date Opp (Res.)

3/2 UCONN (L, 4-8)

3/10 *AUSTIN PEAY (W, 24-5 [7])

3/19 *vs. South Alabama (W, 2-1)

3/17 at #8 Vanderbilt (L, 6-9)



6

17

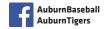


SUPERLATIVES AND MISCELLANEOUS NOTES

STARTS BY POSITION														
STARTING PITCHE	R													
Chase Allsup	5	4-1												
Carson Myers	5	2-3												
Joseph Gonzalez Conner McBride	4 4	2-2 4-0												
Christian Herberho		4-0 2-0												
CATCHER Ike Irish 15 11-4														
Carter Wright Cale Stricklin	3	2-1 1-1												
cale Stricklin	2	1-1												
FIRST BASE														
Cooper McMurray	20	14-6												
SECOND BASE														
Javon Hernandez	14	11-3												
Deric Fabian	3	3-0												
Caden Green	3	0-3												
THIRD BASE														
Deric Fabian	15	9-6												
Gavin Miller	3	3-0												
Caden Green	2	2-0												
SHORTSTOP														
Cooper Weiss	19	13-6												
Caden Green	1	1-0												
LEFT FIELD														
Mason Maners	19	14-5												
Bobby Peirce	1	0-1												
CENTER FIELD														
Chris Stanfield	20	14-6												
RIGHT FIELD														
Bobby Peirce	16	12-4												
lke Irish	3	2-1												
Cade Belyeu	1	0-1												
DESIGNATED HITT	ER													
Christian Hall	13	9-4												
Gavin Miller	3	2-1												
Cole Edwards	2	2-0												
lke Irish	2	1-1												

2024 AUBURN & OPPONENT HIGHS											
TEAM BATTING	AUBURN	OPPONENT									
Runs in a game	24, vs. APSU [7] (3/10)	15, APSU (3/9)									
Runs in an inning	8, vs. APSU [3rd] (3/10)	6, UConn [1st] (3/2-Gm 2)									
Most Hits in a game	15, vs. APSU (3/10)	17, Vandy (3/16-17))									
Fewest Hits in a game	3, vs. UAB (2/20)	3, EKU (2/18)									
Hits in an inning	6, vs. APSU [3rd] (3/10)	5, WSU [5th] (2/24)									
2B in a game	7, vs. APSU (3/10)	4, two times									
-		1, four times									
3B in a game	2, two times	2, four times									
HR in a game	4, vs. APSU (3/10)	'									
SB in a game	6, vs. EKU (2/18)	6, UConn (3/2-Gm 2)									
LOB in a game	14, two times	15, APSU (3/9)									
K in a game	12, two times	14, EKU (2/18)									
BB in a game	16, vs. WSU (2/24)	9, APSU (3/9)									
TEAM PITCHING	AUBURN	OPPONENT									
K in a game	14, vs. EKU (2/18)	12, two times									
BB in a game	9, vs. APSU (3/9)	16, WSU (2/24)									
Pitchers used	7, vs. APSU (3/9)	9, two times									
Total Quality Starts	2	3									
TEAM FIELDING	AUBURN	OPPONENT									
Errors in a game	7, vs. APSU (3/9)	3, two times									
DP turned in a game	3, vs. EKU (2/17)	2, two times									
IND. BATTING	AUBURN	OPPONENT									
Hits in a game	4, two times	4, four times									
Runs in a game	4, three times	4, Bay [APSU] (3/9)									
2B in a game	3, McMurray vs. APSU (3/10)	2, two times									
3B in a game	1, seven times	1, four times									
HR in a game	2, two times	1, 18 times									
RBI in a game	6, McMurray vs. WSU (2/24)	5, Voitik [APSU] (3/9)									
XBH in a game	4, McMurray vs. APSU (3/10)	2, three times									
SB in a game	4, Weiss two times	3, Tammaro [UConn] (3/2-Gm 2)									
BB in a game	4, Weiss vs. Samford (2/27)	3, three times									
HBP in a game	2, two times	2, two times									
K in a game	4, Weiss vs. UConn (3/3)	3, seven times									
Hitting Streak	9, Irish (2/18-3/3)	3, 13 times									
Consec. G w/HR	2, five times	2, Malcolm [UConn] (3/2-3)									
consect a wyrm	z, me imes	2, 1-lateonii [0-comi] (5/2-5/									
IND. PITCHING	AUBURN	1 2 1 5 1 (22)									
K by a starter	8, Myers vs. EKU (2/18)	11, Brecht [lowa] (2/23)									
K by a reliever	6, Herberholz vs. EKU (2/18)	6, Van Emon [Uconn] (3/2-Gm 2)									
BB by a starter	4, Myers vs. UConn (3/3)	4, two times									
BB by a reliever	3, two times	4, Lawson [EKU] (2/16)									
IP by a starter	6.0, two times	7.0, three times									
IP by a reliever	4.0, Herberholz vs. UConn (3/2)	5.1, Van Emon [Uconn] (3/2-Gm 2)									
MISCELLANEOUS	AUBURN										
Biggest comeback win	2, vs. Iowa (2/23)										
Biggest blown lead loss	4, at Vanderbilt (3/17)										
Largest margin of victor	y 19, vs. APSU (3/10)										
Largest margin of defea	t 10, at Vanderbilt (3/15)										
Longest game, Time	3:30, vs. WSU [7] (2/24)										
Longest game, Time (9 i											
Shortest game, Time (9											
Longest game, Innings	9, 16 times										
Largest crowd, Home	4,403, vs. EKU (2/16)										
Largest crowd, Road	3,802, at Vandervilt (3/15-17	7)									
Largest sround Neutral	C 170 vs. Trov (7 /17)	•									

STARTS BY	ORD	R
LEADOFF		
Cooper Weiss	13	9-4
Mason Maners	4	2-2
Javon Hernandez	3	3-0
-ND CDOT		
2ND SPOT Ike Irish	12	8-4
Mason Maners	3	3-0
Cooper Weiss	3	1-2
Deric Fabian	2	2-0
3RD SPOT		
Bobby Peirce	11	8-3
Ike Irish	8	6-2
Deric Fabian	1	0-1
CLEANUP		
Cooper McMurray	13	8-5
Bobby Peirce	5	4-1
Gavin Miller	2	2-0
5TH SPOT		
Deric Fabian	9	6-3
Cooper McMurray	7	6-1
Chris Stanfield	3 1	2-1
Bobby Peirce	ı	0-1
6TH SPOT		
Christian Hall	8	5-3
Chris Stanfield	5	5-0
Carter Wright Deric Fabian	3 1	2-1 0-1
Javon Hernandez	1	1-0
Mason Maners	1	1-0
Gavin Miller	1	0-1
7TH SPOT		
Chris Stanfield	7	5-2
Mason Maners	4	2-2
Cooper Weiss	3	3-0
Christian Hall Cole Edwards	2 1	1-1 1-0
Deric Fabian	1	0-1
Javon Hernandez	1	1-0
Gavin Miller	1	1-0
8TH SPOT		
Mason Maners	7	6-1
Chris Stanfield	4	1-3
Christian Hall	3	3-0
Cade Belyeu	1	0-1
Cole Edwards	1 1	1-0
Caden Green Javon Hernandez	1	0-1 1-0
Gavin Miller	1	1-0
Cale Stricklin	1	1-0
9TH SPOT		
Javon Hernandez	8	5-3
Caden Green	5	3-2
Deric Fabian	4	4-0
Gavin Miller Chris Stanfield	1 1	1-0 1-0
Cale Stricklin	1	0-1
Care Jurekiiii	'	U I



Largest crowd, Neutral



6,138, vs. Troy (3/12)



PITCHING NOTES

2024 BULLPEN BY NU	MBERS
Total App	64
Saves/Opp	3/3
IR/IRS	45/16
BA Against	.267
ERA	4.90

SAVE	S/OPP
John Armstrong	1/1
Christian Herberholz	1/1
Dylan Watts	1/1

INHERITED RUNNERS/S	CORE
John Armstrong	4/1
Tanner Bauman	10/1
Parker Carlson	3/1
Zach Crotchfet	4/3
Griffin Graves	1/1
Christian Herberholz	2/2
Konner Keplinger	2/0
Hayden Murphy	3/1
Drew Nelson	1/1
Alex Petrovic	3/3
Ben Schorr	2/0
Cam Tilly	1/0
Dvlan Watts	9/2

1ST BATTER FACED/RE	CIRED
John Armstrong	7/5
Tanner Bauman	8/7
Will Cannon	6/4
Parker Carlson	6/5
Konner Copeland	1/1
Zach Crotchfelt	4/1
Griffin Graves	3/2
Christian Herberholz	4/1
Konner Keplinger	2/2
Cameron Keshock	2/2
Hayden Murphy	5/2
Drew Nelson	1/0
Alex Petrovic	2/1
Ben Schorr	1/1
Cam Tilly	6/5
Dylan Watts	6/4

R	ELIEF ERA
Parker Carlson	0.00
Drew Nelson	0.00
Ben Schorr	0.00
John Armstrong	1.46
Alex Petrovic	2.25
Griffin Graves	3.00
Tanner Bauman	3.97
Dylan Watts	3.86
Will Cannon	5.62
Christian Herberholz	6.52
Zach Crotchfelt	7.36
Hayden Murphy	7.36
Cam Tilly	7.50
Konner Copeland	18.00
Konner Keplinger	20.25
Cameron Keshock	20.25

2024 Auburn Baseball Team Game-by-Game for Auburn (as of Mar 20, 2024) Pitching (All games)

Date	Opponent	ip	h	Г	ег	bb	SO	2b	3b	hr	wp	bk	hbp	dp	ibb	score	w-l	SV	ега
Feb 16	EKU	7.0	7	6	4	0	6	1	0	2	1	0	0	1	0	17-6	1-0	0	5.14
Feb 17	EKU	9.0	4	1	0	6	9	2	0	0	1	0	2	3	0	6-1	2-0	0	2.25
Feb 18	EKU	9.0	3	1	1	2	14	0	1	0	0	0	0	0	0	9-1	3-0	1	1.80
Feb 20	UAB	9.0	6	2	2	3	11	0	0	0	0	0	1	0	0	7-2	4-0	1	1.85
Feb 23	vs lowa	9.0	9	5	5	3	12	1	1	1	1	0	1	0	0	7-5	5-0	1	2.51
Feb 24	vs Wichita State	7.0	10	8	8	5	6	2	0	1	3	0	5	1	0	19-8	6-0	1	3.60
Feb 25	vs Virginia	9.0	11	6	6	3	8	3	0	0	1	0	2	0	0	4-6	6-1	1	3.97
Feb 27	SAMFORD	9.0	4	3	2	2	7	1	0	0	1	0	0	0	0	12-3	7-1	1	3.71
Mar 02	UCONN	9.0	6	1	1	3	8	2	0	1	1	0	1	2	0	8-1	8-1	2	3.39
Mar 02	UCONN	9.0	12	8	8	3	12	1	0	2	2	0	1	0	0	4-8	8-2	2	3.87
Mar 03	UCONN	9.0	7	2	2	7	3	1	0	1	0	0	0	2	0	8-2	9-2	2	3.69
Mar 06	AIR FORCE	9.0	12	4	4	1	11	3	0	1	0	1	2	0	0	8-4	10-2	2	3.72
Mar 08	AUSTIN PEAY	9.0	9	6	6	3	11	0	0	1	1	0	1	0	0	7-6	11-2	2	3.90
Mar 09	AUSTIN PEAY	9.0	16	15	8	9	10	4	0	2	0	0	3	0	0	6-15	11-3	2	4.20
Mar 10	AUSTIN PEAY	7.0	6	5	4	5	8	1	0	1	3	0	2	0	0	24-5	12-3	2	4.26
Mar 12	vs Troy	9.0	4	2	2	3	9	0	0	2	0	0	1	1	0	8-2	13-3	2	4.11
*Mar 15	at Vanderbilt	7.2	13	11	10	5	8	2	1	1	3	0	0	0	0	1-11	13-4	2	4.51
*Mar 16	at Vanderbilt	8.0	17	13	13	7	8	4	1	1	3	0	3	0	0	5-13	13-5	2	5.04
*Mar 17	at Vanderbilt	8.0	17	9	7	5	5	2	0	0	0	0	2	1	0	6-9	13-6	2	5.18
Mar 19	vs South Alabama	9.0	5	1	1	1	13	2	0	1	0	0	0	0	0	2-1	14-6	3	4.96
Totals	-	170.2	178	109	94	76	179	32	4	18	21	1	27	11	0	168-109	14-6	3	4.96

AUBURN STARTING PITCHER BREAKDOWN

Starter	GS	Quality Starts	Run Support	RS/ Start	Auburn Record
Allsup	5	1	20	4.0	4-1
Myers	5	1	18	3.6	2-3
Gonzalez	4		23	5.8	2-2
McBride	4		24	6.0	4-0
Herberholz	2		5	2.5	2-0

Auburn Ov	rerall Ran	kings	Auburn SEC-Only Rankings									
Category	Rank	No.	Category	Rank	No.							
ERA	11th	4.96	ERA	13th	11.41							
Opp BA	14th	.264	Орр ВА	14th	.398							
Hits Allowed	13th	178	Hits Allowed	14th	47							
Walks	8th	76	Walks	T-10th	17							
Strikeouts	12th	179	Strikeouts	11th	21							

	AUBURN PITCHING BREAKDOWN																					
STARTERS	7-4	5.02	80.2	82	51	45	34	67	13	.260	HOME	10-2	3.63	104.0	92	54	42	44	110	11	.232	
RELIEVERS	7-2	4.90	90.0	96	58	49	42	112	5	.267	ROAD	0-3	11.41	23.2	47	33	30	17	21	2	.398	
TOTALS	14-6	4.96	170.2	178	109	94	76	179	18	.264	NEUT.	4-1	4.60	43.0	39	22	22	15	48	5	.244	







HITTING NOTES

202	4 N	4UL	JI-	ніт	GAMES
	2	3	4	5+	Total
Cooper McMurray	5	1	1	-	7
Cooper Weiss	4	3	-	-	7
Ike Irish	4	1	1	-	6
Mason Maners	5	1	-	-	6
Deric Fabian	3	2	-	-	5
Chris Stanfield	3	1	-	-	4
Bobby Peirce	1	2	-	-	3
Christian Hall	2	-	-	-	2
Javon Hernandez	1	1	-	-	2
Gavin Miller	2	-	-	-	2
Carter Wright	1	-	-	-	1

CAREER AUBUR	NΛ	1UL	II-	HIT	GAMES
	2	3	4	5+	Total
Ike Irish	22	9	3	-	34
Bobby Peirce	18	10	1	1	30
Chris Stanfield	14	2	-	-	16
Cooper McMurray	10	3	1	-	14
Caden Green	7	-	-	-	7
Cooper Weiss	4	3	-	-	7
Mason Maners	5	1	-	-	6
Deric Fabian	3	2	-	-	5
Gavin Miller	3	-	-	-	3
Christian Hall	2	-	-	-	2
Javon Hernandez	1	1	-	-	2
Carter Wright	2	-	-	-	2

202	4 N	1UL	TI-	RBI	GAMES
	2	3	4	5+	Total
Cooper McMurray	3	4	1	1	9
Deric Fabian	1	4	1	-	6
Ike Irish	3	1	2	-	6
Cooper Weiss	2	2	1	-	5
Bobby Peirce	1	3	-	-	4
Christian Hall	2	1	-	-	3
Cade Belyeu	1	-	-	-	1
Caden Green	1	-	-	-	1
Javon Hernandez	1	-	-	-	1
Mason Maners	1	-	-	-	1
Gavin Miller	-	-	-	1	1
Chris Stanfield	-	-	1	-	1

CAREER AUBUR	NΝ	1UL	JI-	RBI	GAMES
	2	3	4	5+	Total
Cooper McMurray	10	8	2	3	23
lke Irish	12	4	3	1	20
Bobby Peirce	9	7	-	-	16
Chris Stanfield	6	-	1	-	7
Deric Fabian	1	4	1	-	6
Caden Green	4	1	-	-	5
Cooper Weiss	2	2	1	-	5
Christian Hall	2	1	-	-	3
Gavin Miller	1	-	-	1	2
Carter Wright	2	-	-	-	2
Cade Belyeu	1	-	-	-	1
Javon Hernandez	1	-	-	-	1
Mason Maners	1	-	-	-	1

CARE	ER AUBU	RN STARTS
	Career	Consec.
Bobby Peirce	102	4
lke Irish	78	78
Cooper McMurr	ay 61	54
Chris Stanfield	60	37
Caden Green	54	-
Cooper Weiss	19	4
Mason Maners	19	10
Deric Fabian	18	15
Javon Hernande	ez 14	3
Christian Hall	13	1
Gavin Miller	10	-
Carter Wright	10	-
Cale Stricklin	2	-
Cole Edwards	2	-
Cade Belyeu	1	-

TEAM NOTES							
	Ι	Auburn Si	EC-Only R	ankings			
	Category	Rank	No.	Ca	tegory	Rank	No.
	Avg.	11th	.281	A۱	/g.	10th	.248
	Hits	T-13th	177	Hi	ts	T-9th	25
	2B	12th	35	2E	}	T-6th	5
	HR	6th	37	HI	₹	T-12th	2
	BB	7th	130	l BE	3	13th	9

	2024 AUBURN HOME RUNS					
No.	Player (#)	Opponent (Date)	On	Ou	ts Inn.	Pitcher
1	Chris Stanfield (1)	EKU (2/16)	2	2	1	Milburn (L)
2	Ike Irish (1)	EKU (2/16)	0	2	4	Lawson (R)
3	Cooper McMurray (1)	EKU (2/17)	1	2	3	Hall (L)
4	Bobby Peirce (1)	EKU (2/17)	0	1	8	Walton (R)
5	Christian Hall (1)	EKU (2/18)	1	1	2	Yates (R)
6	Ike Irish (2)	UAB (2/20)	0	0	3	Shelton (R)
7	Mason Maners (1)	Iowa (2/23)	0	0	7	Whitlock (R)
8	Bobby Peirce (2)	Iowa (2/23)	1	2	7	Whitlock (R)
9	Christian Hall (2)	Iowa (2/23)	0	0	8	Voelker (R)
10	Cooper McMurray (2)	Wichita State (2/24)	3	0	1	LaPour (R)
11	Bobby Peirce (3)	Wichita State (2/24)	1	1	2	LaPour (R)
12	Deric Fabian (1)	Virginia (2/25)	0	1	8	Tonas (L)
13	Cooper McMurray (3)	Samford (2/27)	1	1	1	Malone (R)
14	Christian Hall (3)	Samford (2/27)	2	1	3	Flood (R)
15	Mason Maners (2)	Samford (2/27)	0	1	7	Manley (R)
16	Cooper Weiss (1)	UConn (3/2 - Gm 1)	0	0	3	Coe (L)
17	Bobby Peirce (4)	UConn (3/2 - Gm 1)	1	1	5	Ellisen (R)
18	Ike Irish (3)	UConn (3/2 - Gm 2)	0	1	1	Cooke (R)
19	Cooper McMurray (4)	UConn (3/2 - Gm 2)	1	1	1	Cooke (R)
20	Deric Fabian (2)	UConn (3/3)	2	2	1	Quigley (R)
21	Ike Irish (4)	UConn (3/3)	1	2	6	Carrea (R)
22	Ike Irish (5)	UConn (3/3)	1	2	8	Sullivan (R)
23	Cooper Weiss (2)	Air Force (3/6)	1	1	2	Davidson (R)
24	Deric Fabian (3)	Air Force (3/6)	1	0	3	Dillinger (L)
25	Deric Fabian (4)	Air Force (3/6)	0	1	6	Hebenstreit (L)
26	Christian Hall (4)	Austin Peay (3/8)	0	2	8	Hampu (R)
27	Mason Maners (3)	Austin Peay (3/8)	0	0	9	Hampu (R)
28	Cooper Weiss (3)	Austin Peay (3/9)	1	0	1	Devine (R)
29	Ike Irish (6)	Austin Peay (3/9)	1	0	8 1	Nerriweather (L)
30	Deric Fabian (5)	Austin Peay (3/10)	1	1	2	Robinson (L)
31	Cooper McMurray (5)	Austin Peay (3/10)	1	2	3	Holt (L)
32	Gavin Miller (1)	Austin Peay (3/10)	3	2	5	Scott (L)
33	Cade Belyeu (1)	Austin Peay (3/10)	1	0	6	Oak (R)
34	Caden Green (1)	Troy (3/12)	0	1	7	Schmidt (R)
35	Cooper McMurray (6)	Troy (3/12)	1	1	8	Piperakis (L)
36	Cooper McMurray (7)	Vanderbilt (3/16)	0	0	4 (Cunningham (R)
37	Cooper McMurray (8)	Vanderbilt 93/17)	0	0	5	Futrell (L)

AUBURN CAREER HOME RUN BREAKDOWN								
	1R	2R	3R	GS	Career	Home	Road	Last
Belyeu		1			1	1		3/10/24
Fabian	2	2	1		5	4	1	3/10/24
Green	2	1			3	1	2	3/12/24
Hall	2	1	1		4	3	1	3/8/24
Irish	7	4	1		12	9	3	3/9/24
McMurray	8	9	3	2	22	14	8	3/17/24
Maners	3				3	2	1	3/8/24
Miller				1	1	1		3/10/24
Peirce	12	6	1		19	7	12	3/2/24
Stanfield	1	2	1		4	2	2	2/16/24
Weiss	1	2			3	3		3/9/24

AUBURN HITTING STREAKS					
	Current	'24	Career		
Cade Belyeu	1	1	1		
Cole Edwards	-	1	1		
Deric Fabian	-	5	5		
Caden Green	-	1	4		
Christian Hall	-	2	2		
J. Hernandez	-	3	3		
Ike Irish	7	9	10		
Mason Maners	1	8	8		
Ty Mauldin	-	1	1		
C. McMurray	3	7	7		
Gavin Miller	-	5	5		
Bobby Peirce	1	3	11		
Chris Stanfield	-	6	8		
Cale Stricklin	-	1	1		
Cooper Weiss	-	5	5		
Carter Wright	1	1	2		

AUBURN REAC	HED B	ASE S	TREAKS
Cu	ırrent	'24	Career
Cade Belyeu	2	2	2
Cole Edwards	-	1	1
Deric Fabian	1	8	
Caden Green	-	2	11
Christian Hall	2	10	10
J. Hernandez	-	3	3
lke Irish	8	9	25
Mason Maners	1	8	8
C. McMurray	3	16	28
Gavin Miller	-	5	5
Bobby Peirce	1	8	20
Sam Robertson	1	1	1
Chris Stanfield	3	6	15
Cale Stricklin	2	2	2
Cooper Weiss	8	10	10
Carter Wright	3	3	4

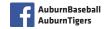
	BUNT HITS
Plaver	No.
Mason Maners	
Javon Hernandez	2
Ike Irish	1
Cooper Weiss	1
TOTAL	9
	SAC BUNTS

	SAC BUNTS
Plaver	No.
Cooper Weiss	5
Deric Fabian	1
Javon Hernandez	1
lke irish	
Mason Maners	1
Chris Stanfield	1
TOTAL	10

	SAC FLIES
Plaver	
Cooper Weiss	3
Christian Hall	2
lke irish	2
Chris Stanfield	2
Cade Belyeu	
Deric Fabian	1
Caden Green	1
Kaleb Freeman	1
Javon Hernandez	1
Mason Maners	1
Cooper McMurray	1
TOTAL	16

	OUTFIELD ASSISTS
Plaver	No.
	3
Chris Stanfield	1
TOTAL	4

	PINCH HITS
Plaver	
Cade Belyeu	1
Cole Edwards	1
Ty Mauldin	1
Gavin Miller	1
TOTAL	4







									@AUE	BURNBASEB	ALL 🐴
			AUBURI	N 2023 G/	AME-BY-GA	ME START	ING LINEU	PS			
DATE	OPP	1	2	3	4	5	6	7	8	9	SP
2/16	Eastern Kentucky	Hernandez	Maners	Irish	Peirce	McMurray	Stanfield	Weiss	Miller	Fabian	Allsup
2/17	Eastern Kentucky	Hernandez	Maners	Irish	Peirce	McMurray	Stanfield	Weiss	Hall	Green	Gonzalez
2/18	Eastern Kentucky	Hernandez	Maners	Irish	Peirce	McMurray	Stanfield	Weiss	Hall	Fabian	Myers
2/20	UAB	Maners	Weiss	Irish	Peirce	McMurray	Stanfield	Miller	Hernandez	Fabian	McBride
2/23	vs. lowa	Weiss	Irish	Peirce	McMurray	Stanfield	Hall	Hernandez	Maners	Green	Allsup
2/24	vs. Wichita State	Weiss	Irish	Peirce	McMurray	Stanfield	Hernandez	Maners	Stricklin	Fabian	Gonzalez
2/25	vs. Virginia	Weiss	Irish	Peirce	McMurray	Stanfield	Hall	Fabian	Maners	Green	Myers
2/27	Samford	Weiss	Irish	Peirce	McMurray	Fabian	Hall	Stanfield	Maners	Hernandez	McBride
3/2	UConn	Weiss	Irish	Peirce	McMurray	Fabian	Stanfield	Maners	Edwards	Hernandez	Allsup
3/2	UConn	Weiss	Irish	Peirce	McMurray	Fabian	Hall	Stanfield	Green	Stricklin	Gonzalez
3/3	UConn	Weiss	Irish	Peirce	McMurray	Fabian	Hall	Stanfield	Maners	Hernandez	Myers
3/6	Air Force	Weiss	Irish	Peirce	McMurray	Fabian	Hall	Stanfield	Maners	Miller	McBride
3/8	Austin Peay	Weiss	Irish	Peirce	McMurray	Fabian	Hall	Stanfield	Maners	Hernandez	Allsup
3/9	Austin Peay	Maners	Weiss	Irish	McMurray	Fabian	Hall	Stanfield	Belyeu	Hernandez	Myers
3/10	Austin Peay	Weiss	Fabian	Irish	Miller	McMurray	Wright	Edwards	Maners	Stanfield	Herberholz
3/12	vs. Troy	Maners	Fabian	Irish	Miller	McMurray	Wright	Hall	Stanfield	Green	McBride
3/15	at Vanderbilt*	Weiss	Irish	Fabian	McMurray	Peirce	Miller	Maners	Stanfield	Green	Allsup
3/16	at Vanderbilt*	Maners	Weiss	Irish	Peirce	McMurray	Fabian	Hall	Stanfield	Hernandez	Myers
3/17	at Vanderbilt*	Weiss	Irish	Peirce	McMurray	Fabian	Wright	Maners	Stanfield	Hernandez	Gonzalez
3/19	vs. South Alabama	Weiss	Irish	Peirce	McMurray	Fabian	Maners	Stanfield	Hall	Hernandez	Herberholz
3/21	Arkansas*										
3/22	Arkansas*										
3/23	Arkansas*										
3/26	Jacksonville State										
3/28	at Texas A&M*										
3/29	at Texas A&M*										
3/30	at Texas A&M*										
4/2	at UAB										
4/5	Tennessee*										
4/6	Tennessee*										
4/7	Tennessee*										

4/9

4/11

4/12

5/4

5/5

5/7

Alabama State

Kentucky*

Kentucky* 4/13 Kentucky* 4/16 Georgia Tech 4/19 at Mississippi State* 4/20 at Mississippi State* 4/21 at Mississippi State* 4/23 Florida A&M* 4/26 at LSU* 4/27 at LSU* 4/28 at LSU* 5/3 Ole Miss*

Ole Miss*

Ole Miss*

at Georgia Tech 5/10 at Missouri* 5/11 at Missouri* 5/12 at Missouri* 5/14 vs. Samford 5/16 Alabama* 5/17 Alabama* 5/18 Alabama*



^{* -} SEC Game

^{# -} SEC Tournament

	AUBURN 2023 GAME-BY-GAME STARTERS														
DATE	OPP	SP	С	1B	2B	3B	SS	LF	CF	RF	DH				
2/16	Eastern Kentucky	Allsup	Irish	McMurray	Hernandez	Fabian	Weiss	Maners	Stanfield	Peirce	Miller				
2/17	Eastern Kentucky	Gonzalez	Irish	McMurray	Hernadez	Green	Weiss	Maners	Stanfeld	Peirce	Hall				
2/18	Eastern Kentucky	Myers	Irish	McMurray	Hernadez	Fabian	Weiss	Maners	Stanfield	Peirce	Hall				
2/20	UAB	McBride	Irish	McMurray	Hernadez	Fabian	Weiss	Maners	Stanfield	Perice	Miller				
2/23	vs. lowa	Allsup	Irish	McMurray	Hernadez	Green	Weiss	Maners	Stanfield	Perice	Hall				
2/24	vs. Wichita State	Gonzalez	Stricklin	McMurray	Hernadez	Fabian	Weiss	Maners	Stanfield	Perice	Irish				
2/25	vs. Virginia	Myers	Irish	McMurray	Green	Fabian	Weiss	Maners	Stanfield	Perice	Hall				
2/27	Samford	McBride	Irish	McMurray	Hernadez	Fabian	Weiss	Maners	Stanfield	Peirce	Hall				
3/2	UConn	Allsup	Irish	McMurray	Hernandez	Fabian	Weiss	Maners	Stanfield	Peirce	Edwards				
3/2	UConn	Gonzalez	Stricklin	McMurray	Green	Fabian	Weiss	Peirce	Stanfield	Irish	Hall				
3/3	UConn	Myers	Irish	McMurray	Hernandez	Fabian	Weiss	Maners	Stanfield	Peirce	Hall				
3/6	Air Force	McBride	Irish	McMurray	Fabian	Miller	Weiss	Maners	Stanfield	Peirce	Hall				
3/8	Austin Peay	Allsup	Irish	McMurray	Hernandez	Fabian	Weiss	Maners	Stanfield	Peirce	Hall				
3/9	Austin Peay	Myers	Irish	McMurray	Hernandez	Fabian	Weiss	Maners	Stanfield	Belyeu	Hall				
3/10	Austin Peay	Herberholz	Wright	McMurray	Fabian	Miller	Weiss	Maners	Stanfield	Irish	Edwards				
3/12	vs. Troy	McBride	Wright	McMurray	Fabian	Miller	Green	Maners	Stanfield	Irish	Hall				
3/15	at Vanderbilt*	Allsup	Irish	McMurray	Green	Fabian	Weiss	Maners	Stanfield	Peirce	Miller				
3/16	at Vanderbilt*	Myers	Irish	McMurray	Hernandez	Fabian	Weiss	Maners	Stanfield	Peirce	Hall				
3/17	at Vanderbilt*	Gonzalez	Wright	McMurray	Hernandez	Fabian	Weiss	Maners	Stanfield	Peirce	Irish				
3/19	vs. South Alabama	Herberholz	Irish	McMurray	Hernandez	Fabian	Weiss	Maners	Stanfield	Peirce	Hall				
3/21	Arkansas*														
3/22	Arkansas*														
3/23	Arkansas*														

^{3/26} Jacksonville State

- SEC Tournament



^{3/28} at Texas A&M*

^{3/29} at Texas A&M*

^{3/30} at Texas A&M*

^{4/2} at UAB

^{4/5} Tennessee*

^{4/6} Tennessee*

^{4/7} Tennessee*

^{4/9} Alabama State

^{4/11} Kentucky*

^{4/12} Kentucky*

^{4/13} Kentucky* 4/16 Georgia Tech

^{4/19} at Mississippi State*

^{4/20} at Mississippi State*

^{4/21} at Mississippi State*

^{4/23} Florida A&M*

^{4/26} at LSU*

^{4/27} at LSU*

^{4/28} at LSU*

^{5/3} Ole Miss*

^{5/4} Ole Miss* Ole Miss*

^{5/5} 5/7 at Georgia Tech

^{5/10} at Missouri*

^{5/11} at Missouri*

^{5/12} at Missouri*

^{5/14} vs. Samford

^{5/16} Alabama*

^{5/17} Alabama*

^{5/18} Alabama*

^{* -} SEC Game



OVERALL STATS



2024 Auburn Baseball Overall Statistics for Auburn (as of Mar 20, 2024) (All games Sorted by Batting avg)



Record: 14-6 Home: 10-2 Away: 0-3 Neutral: 4-1 SEC: 0-3

Player	avg	gp-gs	ab	r	h	2b	3b	hr	rbi	tb	slg%	bb	hp	so g	Jdp	ob%	sf	sh	sb-att	ро	а	е	fld%
26 McMurray, Cooper	.362	20-20	69	20	25	7	0	8	28	56	.812	15	4	17	0	.494	1	0	0-0	139	4	4	.973
21 Maners, Mason	.359	20-19	64	22	23	5	2	3	7	41	.641	12	4	15	2	.481	1	1	5-5	30	0	1	.968
2 Weiss, Cooper	.328	19-19	64	21	21	5	0	3	19	35	.547	16	3	16	0	.465	3	5	16-17	12	42	1	.982
18 Irish, Ike	.325	20-20	80	23	26	5	1	6	28	51	.638	12	2	11	0	.417	2	1	2-2	143	8	2	.987
3 Stanfield, Chris	.254	20-20	63	14	16	4	1	1	8	25	.397	13	3	9	1	.395	2	1	5-6	39	1	1	.976
27 Peirce, Bobby	.242	17-17	66	18	16	1	2	4	16	33	.500	8	5	17	2	.367	0	0	1-2	51	3	1	.982
7 Fabian, Deric	.238	19-18	63	12	15	2	0	5	21	32	.508	15	1	14	2	.388	1	1	3-3	13	40	5	.914
19 Hall, Christian	.220	16-13	41	7	9	2	0	4	10	23	.561	14	0	11	1	.404	2	0	0-0	0	0	0	.000
5 Hernandez, Javon	.200	18-14	45	9	9	1	1	0	5	12	.267	9	0	6	1	.327	1	1	5-5	24	29	2	.964
51 Mauldin, Ty	.500	2-0	2	0	1	0	0	0	0	1	.500	0	0	0	0	.500	0	0	0-0	0	0	0	.000
6 Stricklin, Cale	.333	2-2	3	2	1	0	0	0	0	1	.333	4	0	0	0	.714	0	0	0-0	15	1	0	1.000
11 Miller, Gavin	.308	12-6	26	8	8	3	0	1	7	14	.538	6	0	5	0	.438	0	0	0-0	7	7	1	.933
4 Wright, Carter	.273	5-3	11	4	3	0	0	0	0	3	.273	3	1	0	0	.467	0	0	1-1	26	1	0	1.000
14 Belyeu, Cade	.200	10-1	5	2	1	0	0	1	3	4	.800	1	2	2	0	.444	1	0	0-1	5	0	0	1.000
1 Green, Caden	.143	11-6	14	3	2	0	0	1	2	5	.357	1	1	4	0	.235	1	0	0-0	5	9	0	1.000
16 Edwards, Cole	.111	7-2	9	1	1	0	0	0	0	1	.111	1	0	3	0	.200	0	0	0-0	0	0	1	.000
10 Freeman, Kaleb	.000	4-0	4	0	0	0	0	0	1	0	.000	0	0	1	0	.000	1	0	0-0	0	2	0	1.000
52 Robertson, Sam	.000	5-0	0	2	0	0	0	0	0	0	.000	0	1	0	0	1.000	0	0	2-2	0	0	0	.000
Totals	.281	20	629	168	177	35	7	37	155	337	.536	130	27	131	9	.416	16	10	40-44	512	166	21	.970
Opponents	.264	20	674	109	178	32	4	18	104	272	.404	76	27	179	9	.359	5	7	27-30	481	152	21	.968

LOB - Team (163), Opp (168). DPs turned - Team (11), Opp (10). IBB - Team (1), Hall, C. 1. Picked off - Stanfield, C 1.

(All games Sorted by Earned run avg)

Player	era	w-l	app gs	cg	sho	sv	ip	h	r	er	bb	so	2b	3b	hr l	b/avg	wp	hp	bk s	sfa s	sha
38 McBride, Conner	2.41	3-0	4 4	0	0/0	0	18.2	12	5	5	4	15	2	0	2	.185	1	2	1	1	1
29 Herberholz, Christia	4.70	0-1	6 2	0	0/0	1	15.1	17	9	8	4	21	4	1	2	.274	3	2	0	0	3
24 Myers, Carson	4.79	1-2	5 5	0	0/0	0	20.2	21	11	11	10	15	2	0	4	.259	0	3	0	1	0
46 Allsup, Chase	7.15	1-1	5 5	0	0/0	0	22.2	29	20	18	8	27	5	1	4	.305	4	2	0	1	1
23 Carlson, Parker	0.00	1-0	6 0	0	0/0	0	8.1	2	0	0	3	10	1	0	0	.074	1	1	0	0	0
12 Nelson, Drew	0.00	0-0	1 0	0	0/0	0	0.2	1	0	0	1	1	0	0	0	.333	2	0	0	0	0
13 Schorr, Ben	0.00	0-0	1 0	0	0/0	0	0.1	0	0	0	0	1	0	0	0	.000	0	0	0	0	0
41 Armstrong, John	1.46	0-0	7 0	0	0/0	1	12.1	6	2	2	5	14	0	0	1	.146	1	1	0	0	0
43 Petrovic, Alex	2.25	0-0	2 0	0	0/0	0	4.0	3	2	1	1	6	2	0	1	.188	0	0	0	0	0
32 Graves, Griffin	3.00	1-0	3 0	0	0/0	0	3.0	4	2	1	3	4	1	0	0	.308	0	0	0	1	0
20 Watts, Dylan	3.86	0-0	6 0	0	0/0	1	9.1	14	7	4	1	10	4	0	0	.341	0	2	0	1	0
25 Bauman, Tanner	3.97	2-1	8 0	0	0/0	0	11.1	9	5	5	5	16	1	0	0	.214	0	1	0	0	1
33 Cannon, Will	5.62	0-0	6 0	0	0/0	0	8.0	10	5	5	3	13	1	0	2	.294	1	2	0	0	0
45 Gonzalez, Joseph	6.92	2-1	4 4	0	0/0	0	13.0	16	13	10	9	4	3	0	2	.302	0	4	0	0	0
77 Crotchfelt, Zach	7.36	0-0	4 0	0	0/0	0	3.2	7	4	3	4	5	0	1	0	.389	2	1	0	0	0
22 Murphy, Hayden	7.36	0-0	5 0	0	0/0	0	3.2	6	3	3	4	4	0	0	0	.400	1	1	0	0	1
40 Tilly, Cam	7.50	3-0	6 0	0	0/0	0	12.0	13	10	10	4	9	1	1	0	.271	4	3	0	0	0
54 Copeland, Konner	18.00	0-0	1 0	0	0/0	0	1.0	2	2	2	2	3	1	0	0	.400	0	0	0	0	0
53 Keplinger, Konner	20.25	0-0	2 0	0	0/0	0	1.1	4	6	3	3	0	2	0	0	.500	1	1	0	0	0
47 Keshock, Cameron	20.25	0-0	2 0	0	0/0	0	1.1	2	3	3	2	1	2	0	0	.333	0	1	0	0	0
Totals	4.96	14-6	20 20	0	0/0	3	170.2	178	109	94	76	179	32	4	18	.264	21	27	1	5	7
Opponents	8.48	6-14	20 20	0	0/0	3	160.1	177	168	151	130	131	35	7	37	.281	16	27	8	16	10

PB - Team (4), Irish, I. 3, Wright, C. 1. Pickoffs - Team (0), Opp (1). SBA/ATT - Irish, I. (17-20), Stricklin, C (6-6), Myers, C. (6-6), Gonzalez, J. (5-5), Allsup, C. (5-5), Wright, C. (4-4), Carlson, P. (1-3), McBride, C. (3-3), Cannon, W. (2-2), Murphy, H. (2-2), Crotchfelt, Z (2-2), Bauman, T. (1-1), Watts, D. (0-1).







SEC STATS



2024 Auburn Baseball Conference statistics for Auburn (as of Mar 17, 2024) (SEC games only Sorted by Batting avg)



Record: 0-3 Home: 0-0 Away: 0-3 SEC: 0-3

Player	avg	gp-gs	ab	r	h	2b	3b	hr	rbi	tb	slg%	bb	hp	so g	jdp	ob%	sf	sh	sb-att	ро	а	e fld%
5 Hernandez, Javon	.625	3-2	8	2	5	1	0	0	1	6	.750	0	0	1	0	.625	0	0	1-1	5	6	0 1.000
26 McMurray, Cooper	.455	3-3	11	2	5	2	0	2	4	13	1.182	2	0	3	0	.538	0	0	0-0	17	0	1 .944
18 Irish, Ike	.308	3-3	13	2	4	1	0	0	2	5	.385	1	0	0	0	.357	0	0	1-1	17	0	0 1.000
2 Weiss, Cooper	.273	3-3	11	2	3	0	0	0	1	3	.273	2	0	3	0	.357	1	0	2-2	2	7	0 1.000
3 Stanfield, Chris	.273	3-3	11	1	3	0	0	0	1	3	.273	0	0	1	1	.273	0	0	0-0	6	0	0 1.000
21 Maners, Mason	.182	3-3	11	0	2	1	0	0	0	3	.273	0	0	3	1	.182	0	1	0-0	6	0	1 .857
27 Peirce, Bobby	.083	3-3	12	1	1	0	0	0	1	1	.083	1	0	2	0	.154	0	0	0-0	8	0	0 1.000
7 Fabian, Deric	.000	3-3	12	0	0	0	0	0	0	0	.000	1	0	5	0	.077	0	0	0-0	4	7	1 .917
4 Wright, Carter	.500	1-1	4	2	2	0	0	0	0	2	.500	0	0	0	0	.500	0	0	0-0	5	0	0 1.000
19 Hall, Christian	.000	2-1	3	0	0	0	0	0	0	0	.000	2	0	2	0	.400	0	0	0-0	0	0	0 .000
1 Green, Caden	.000	1-1	2	0	0	0	0	0	0	0	.000	0	0	1	0	.000	0	0	0-0	0	1	0 1.000
11 Miller, Gavin	.000	1-1	2	0	0	0	0	0	0	0	.000	0	0	2	0	.000	0	0	0-0	0	0	0 .000
16 Edwards, Cole	.000	1-0	1	0	0	0	0	0	0	0	.000	0	0	1	0	.000	0	0	0-0	0	0	0 .000
Totals	.248	3	101	12	25	5	0	2	10	36	.356	9	0	24	2	.306	1	1	4-4	71	22	4 .959
Opponents	.398	3	118	33	47	8	2	2	31	65	.551	17	5	21	1	.493	0	0	5-5	78	24	2 .981

LOB - Team (22), Opp (36). DPs turned - Team (1), Opp (2).

(SEC games only Sorted by Earned run avg)

Player	era	w-l	app gs	cg	sho	sv	ip	h	r	er	bb	so	2b	3b	hr	b/avg	wp	hp	bk s	sfa :	sha
45 Gonzalez, Joseph	2.70	0-0	1 1	0	0/0	0	3.1	8	3	1	3	0	0	0	0	.471	0	0	0	0	0
20 Watts, Dylan	7.71	0-0	1 0	0	0/0	0	2.1	4	2	2	0	2	2	0	0	.364	0	1	0	0	0
24 Myers, Carson	10.80	0-1	1 1	0	0/0	0	3.1	6	4	4	2	2	1	0	1	.375	0	0	0	0	0
46 Allsup, Chase	15.75	0-1	1 1	0	0/0	0	4.0	9	7	7	2	4	1	0	1	.429	1	0	0	0	0
23 Carlson, Parker	0.00	0-0	1 0	0	0/0	0	2.0	1	0	0	1	3	1	0	0	.125	1	0	0	0	0
41 Armstrong, John	0.00	0-0	1 0	0	0/0	0	0.2	1	0	0	2	2	0	0	0	.333	1	0	0	0	0
33 Cannon, Will	4.50	0-0	1 0	0	0/0	0	2.0	4	1	1	0	2	0	0	0	.400	0	0	0	0	0
25 Bauman, Tanner	13.50	0-1	1 0	0	0/0	0	2.0	3	3	3	2	3	0	0	0	.333	0	1	0	0	0
77 Crotchfelt, Zach	13.50	0-0	1 0	0	0/0	0	0.2	1	2	1	1	0	0	1	0	.333	0	0	0	0	0
22 Murphy, Hayden	18.00	0-0	1 0	0	0/0	0	1.0	2	2	2	1	1	0	0	0	.400	1	0	0	0	0
29 Herberholz,Christia	27.00	0-0	1 0	0	0/0	0	0.2	2	2	2	0	0	2	0	0	.500	0	1	0	0	0
40 Tilly, Cam	37.80	0-0	1 0	0	0/0	0	1.2	6	7	7	3	2	1	1	0	.545	2	2	0	0	0
Totals	11.41	0-3	3 3	0	0/0	0	23.2	47	33	30	17	21	8	2	2	.398	6	5	0	0	0
Opponents	2.77	3-0	3 3	0	0/0	1	26.0	25	12	8	9	24	5	0	2	.248	3	0	0	1	1

PB - Team (2), Wright, C. 1, Irish, I. 1. SBA/ATT - Irish, I. (3-3), Allsup, C. (2-2), Wright, C. (2-2), Cannon, W. (1-1), Murphy, H. (1-1), Gonzalez, J. (1-1).



GAME SUMMARY



2024 Auburn Baseball Games Summary for Auburn (as of Mar 20, 2024) (All games)



Score by innings	1	2	3	4	5	6	7	8	9	Total
Auburn	31	22	29	13	16	18	19	17	3	168
Opponents	18	15	6	8	17	15	8	14	8	109

- 1- 1			_	_					_		
	ľ	Co Non-Co Hon Aw No Do Nig Vs Le	when Over onferen onferen ay gam eutral s ay gam ht gam eft start	all ce ce es es es es	14-6 0-3 14-3 10-2 0-3 4-1 8-5 6-1 5-3			After	6 leadi traili 7 leadi traili ti 8 leadi traili	ng ed ng ng ed ng	12-0 2-6 0-0 10-0 0-6 1-0 10-0 0-5 1-0
		1-Ri 2-Ri 5+Ri	ht start un gam un gam un gam a innin	es es es gs	9-3 2-0 1-1 10-3 0-0			1 2+ h		un ins	1-1 2-3 11-2
			0-2 ru 3-5 ru 6-9 ru 10+ ru	ns ns ns	0-0 1-1 0-3 9-2 4-0			Mad		run Rs ors	4-2 8-2 2-2 6-2 7-1
	Op		0-2 ru 3-5 ru 6-9 ru 10+ ru	ns ns	7-0 4-0 3-3 0-3		Ор	p. mad 	2+ erro e 0 erro 1 erro 2+ erro	ors ror	1-3 4-2 6-3 4-1
		pp. sco So	1st inni red in 1 cores fii cores fii	.st st	9-5 5-3 7-3 7-3			Out-hit -hit by Hit		ent	9-0 4-6 1-0
Record Runs W-L	0 0-0	team 1 0-1	scores 2 1-0	3 0-0	4 0-2	5 0-1	6 1-2	7 3-0	8 4-0	9 1-0	10+ 4-0
Record Runs W-L	0 0-0	oppor 1 4-0	ent sc 2 3-0	ores: 3 1-0	4 1-0	5 2-0	6 2-1	7 0-0	8 1-1	9 0-1	10+ 0-3

W-L 0-

Record	d when	оррог	nent sc	ores:							
Runs					4	5	6	7	8	9	10+
\A/ I	\cap	4 0	2 0	1 0	1 0	2 0	2 1	\cap	1 1	Λ 1	$^{\circ}$

Record when leading after:

Inn.	1	2	_ 3	4	5	6	7	8
W-L	7-2	10-1	12-1	12-2	12-1	12-0	10-0	10-0

Record when trailing after:

Inn.	1	2	3	4	5	6	7	8
W-L	2-3	1-4	1-4	2-4	2-4	2-6	0-6	0-5

Record when tied after:

Inn.	1	2	3	4	5	6	7	8
W-L	5-1	3-1	1-1	0-0	0-1	0-0	1-0	1-0

Current winning streak: 1 Longest winning streak: 6 Longest losing streak: 3

Home attendance : 46521 (12 dates avg = 3876) Away attendance : 30513 (8 dates avg = 3814) Total attendance: 77034 (20 dates avg = 3851)









Individual Career History (conference-only)



								Alls	up,	Cha	se													
Year	avq	qp-qs	ab	r	h	2b	3b	hr	rbi	tb s	la%	bb h	nbp	SO (qdp	ob%	sf s	sh sb	-att		ро	а	е	fld%
2023	.000	0-0	0	0	0		0	0	0		000	0	0	0	0	.000	0)-O		0	0	1	.000
TOTAL	.000	0-0	0	0	0	-	0	0	0		000	0	0	0	0	.000	0		-0		0	0		.000
Year	era	w-l	арр	gs	cg	sho	SV	ip	h	r	er	bb	S0	2b	3b	hr	b	f bav	g	wp	hbp	bk	sfa	sha
2022	4.50	1-0	10	0	0	0/0	1	12.0	10	9	6	7	7	2	0	2	54	.23	8	2	3	0	2	0
2023	4.15	1-1	10	3	0	0/1	0	21.2	21	13	10	17	20	1	1	2	108	.24	4	3	3	0	1	1
2024	15.75	0-1	1	1	0	0/0	0	4.0	9	7	7	2	4	1	0	1	23	.42	9	1	0	0	0	0
TOTAL	5.50	2-2	21	4	0	0/1	1	37.2	40	29	23	26	31	4	1	5	185	.26	8	6	6	0	3	1
							F	Arms	tron	g, J	ohn													
Year	avg	gp-gs	ab	r	h	2b	3b	hr	rbi	tb s	ilg%	bb l	nbp	SO (gdp	ob%	sf s	sh sb	-att		ро	а	е	fld%
2022	.000	0-0	0	0	0	0	0	0	0	0 .	000	0	0	0	0	.000	0	0 0	-0		0	2	1	.667
2023	.000	0-0	0	0	0	0	0	0	0	0 .	000	0	0	0	0	.000	0	0 0	0-0		1	0	0 1	.000
TOTAL	.000	0-0	0	0	0	0	0	0	0	0 .	000	0	0	0	0	.000	0	0 0	0-0		1	2	1	.750
Year	era	w-l	арр	gs	cg	sho	SV	ip	h	r	er	bb	SO	2b	3b	hr	b	f bav	g	wp	hbp	bk	sfa	sha
2022	6.00	1-0	5	0	0	0/0	0	6.0	7	5	4	4	9	1	0	0	27	7 .31	8	1	0	0	1	0
2023	6.75	2-2	9	1	0	0/0	0	14.2	25	15	11	9	11	3	0	2	81	.38	5	1	5	2	2	0
2024	0.00	0-0	1	0	0	0/0	0	0.2	1	0	0	2	2	0	0	0	5	.33	3	1	0	0	0	0
TOTAL	6.33	3-2	15	1	0	0/0	0	21.1	33	20	15	15	22	4	0	2	113	.36	7	3	5	2	3	0
								Baum	nan,	Tan	iner													
Year	avg	gp-gs	ab	r	h	2b	3b	hr	rbi	tb s	ilg%	bb l	nbp	SO (gdp	ob%	sf s	sh sb	-att		ро	а	е	fld%
2023	.000	0-0	0	0	0	0	0	0	0	0 .	000	0	0	0	0	.000	0	0 0	0-0		1	3	1	.800
TOTAL	.000	0-0	0	0	0	0	0	0	0	0 .	000	0	0	0	0	.000	0	0 0	0-0		1	3	1	.800
Year	era	w-l	арр	gs	cg	sho	SV	ip	h	r	er	bb	S0	2b	3b	hr	b	f bav	g	wp	hbp	bk	sfa	sha
2023	6.61	3-1	14	1	0	0/1	1	32.2	30	24	24	19	23	6	0	5	152	.24	2	4	8	1	1	0
2024	13.50	0-1	1	0	0	0/0	0	2.0	3	3	3	2	3	0	0	0	12	.33	3	0	1	0	0	0
TOTAL	7.01	3-2	15	1	0	0/1	1	34.2	33	27	27	21	26	6	0	5	164	.24	8	4	9	1	1	0
								Car	nnor	1, W	ill													
Year	avg	gp-gs	ab	r	h	2b	3b	hr	rbi	tb s	ilg%	bb l	nbp	S0 (gdp	ob%	sf s	sh sb	-att		ро	а	е	fld%
2023	.000	0-0	0	0	0	0	0	0	0	0 .	000	0	0	0	0	.000	0	0 0	0-0		0	7	1	.875
TOTAL	.000	0-0	0	0	0	0	0	0	0	0 .	000	0	0	0	0	.000	0	0 0	0-0		0	7	1	.875
Year	era	W -	арр	gs	cg	sho	SV	ip	h	r	er	bb	SO	2b	3b	hr	b	f bav	g	wp	hbp	bk	sfa	sha
2023	4.25	2-0	13	3	0	0/0	2	29.2	30	14	14	17	25	9	0	2	136	.27	3	4	6	0	2	1
2024	4.50	0-0	1	0	0	0/0	0	2.0	4	1	1	0	2	0	0	0	10	.40	0	0	0	0	0	0
TOTAL	4.26	2-0	14	3	0	0/0	2	31.2	34	15	15	17	27	9	0	2	146	.28	3	4	6	0	2	1







Individual Career History (conference-only)



								Carl	sor	ı, P	ark	er													
Year	avo	ap-as	ab	r	h	ı 2b	3b	hr	rbi	th	sl,	or 0/.	bb I	hhn	S0 C	ıdp	ob%	sf	sh	sb-at	+	DO	а	0	fld%
2024	.000	0-0	0	0	0		0	0	0	0		00	0	0	0	0	.000	0	0	0-0	l .	0	1		.000
TOTAL	.000	0-0	0	0	0		0	0	0	0		00	0	0	0	0	.000	0	0	0-0		0	1		.000
<u>Year</u>	ега	W -	арр	gs	cg	sho	SV	i	р	h	r	er	bb	S0	2b	3b	hr	ı	of	bavg	wp	hbp	bk	sfa	sha
2023	6.00	0-0	6	0	0	0/0	1	6.	0	8	4	4	8	5	0	0	0	3	3	.320	0	0	0	0	0
2024	0.00	0-0	1	0	0	0/0	0	2.	0	1	0	0	1	3	1	0	0		9	.125	1	0	0	0	0
TOTAL	4.50	0-0	7	0	0	0/0	1	8.	0	9	4	4	9	8	1	0	0	4	2	.273	1	0	0	0	0
							C	cope	land	d, k	<or< td=""><td>iner</td><td>-</td><td></td><td></td><td></td><td></td><td></td><td></td><td></td><td></td><td></td><td></td><td></td><td></td></or<>	iner	-												
Year	avg	gp-gs	ab	r	h	2b	3b	hr	rbi	tb	sl	g %	bb I	hbp	so g	jdp	ob%	sf	sh	sb-at	t	ро	а	е	fld%
<u>Year</u>	ега	W -	арр	gs	cg	sho	SV	i	р	h	r	er	bb	S0	2b	3b	hr	ı	of	bavg	wp	hbp	bk	sfa	sha
2022	11.25	1-0	4	0	0	0/0	0	4.	0	5	5	5	2	4	0	0	3	1	8	.333	0	1	0	0	0
2023	6.00	3-1	8	2	0	0/0	0	21.	0 2	4	16	14	5	21	6	0	2	9	3	.286	0	3	0	1	0
TOTAL	6.84	4-1	12	2	0	0/0	0	25.	0 2	9	21	19	7	25	6	0	5	11	1	.293	0	4	0	1	0
								Crot	chf	elt,	, Za	ch													
Year	avg	gp-gs	ab	r	h	2 b	3b	hr	rbi	tb	sl ₂	g %	bb I	hbp	so c	jdp	ob%	sf	sh	sb-at	t	ро	а	е	fld%
2023	.000	0-0	0	0	0	0	0	0	0	0	0. (00	0	0	0	0	.000	0	0	0-0		0	2	1	.667
TOTAL	.000	0-0	0	0	0	0	0	0	0	0	0. (00	0	0	0	0	.000	0	0	0-0		0	2	1	.667
Year	era	w -l	арр	gs	cg	sho	SV	i	р	h	r	er	bb	SO	2b	3b	hr	ı	of	bavg	wp	hbp	bk	sfa	sha
2023	7.59	1-2	10	3	0	0/0	0	21.	1 2	7	24	18	14	22	5	1	4	10	5	.300	1	1	0	0	0
2024	13.50	0-0	1	0	0	0/0	0	0.:	2	1	2	1	1	0	0	1	0		4	.333	0	0	0	0	0
TOTAL	7.77	1-2	11	3	0	0/0	0	22.	0 2	8	26	19	15	22	5	2	4	10	9	.301	1	1	0	0	0
							(Sonz	alez	z, J	los	eph													
Year	avg	gp-gs	ab	r	h	2b	3b	hr	rbi	tb	sl,	g %	bb I	hbp	so g	jdp	ob%	sf	sh	sb-at	t	ро	а	е	fld%
2021	.000	0-0	0	0	0	0	0	0	0	0	0. (00	0	0	0	0	.000	0	0	0-0		0	3	1	.750
2022	.000	0-0	0	0	0	0	0	0	0	0	0. (00	0	0	0	0	.000	0	0	0-0		3	6	0 1	.000
2024	.000	0-0	0	0	0	0	0	0	0	0	0. (00	0	0	0	0	.000	0	0	0-0		1	0	0 1	.000
TOTAL	.000	0-0	0	0	0	0	0	0	0	0	0. (00	0	0	0	0	.000	0	0	0-0		4	9	1	.929
Year	era	W-l	арр	gs	cg	sho	SV	İ	р	h	r	er	bb	S0	2b	3b	hr	ŀ	of	bavg	wp	hbp	bk	sfa	sha
2021	8.56	2-3	12	4	0	0/0	0	27.	1 3	8	27	26	9	15	6	1	2	13	0	.330	5	5	0	1	0
2022	3.20	4-2	7	7	1	0/1	0	45.	0 5	0	17	16	5	24	8	0	5	19	0	.275	2	1	1	2	0
2024	2.70	0-0	1	1	0	0/0	0	3.	1	8	3	1	3	0	0	0	0	2	0	.471	0	0	0	0	0

TOTAL



5.11 6-5 20 12 1 0/1 0 75.2 96 47 43 17 39 14 1 7 340 .306 7 6 1 3 0





Individual Career History (conference-only)



								Gr	een	, Ca	iden				Ī									
Voor	0)/0	an ac	ah			2h	2 h	hr	rhi	+h	cla 9/	hh	hhn	6.0	adn	o b 9/	c.f	ch	ch att	no			o fld	0/
<u>Year</u> 2023	.210	gp-gs 28-28	81	10	17	2b 1	3b 0	<u>hr</u>	<u>rbi</u> 16	24	.296	11	hbp 3	22	gdp 2	.320	sf 2	sh 4	sb-att 1-1	90 48	52		e fld? 1 .99	
2024	.000	1-1	2	0	0		0	0	0	0	.000	0	0	1	0	.000	0	0	0-0	0	1		0 1.00	
TOTAL		29-29	83	10	17	1	0	2	16	24		11	3	23	2	.313	2	4	1-1	48	53		1 .99	
							Не	rhe	rhol	7 (hristi	ian			I									
							110	100	11101	2,0	11113(1	IUII												
Year	avg	gp-gs	ab	r	h	2b	3b	hr	rbi	tb	slg%	bb	hbp	S0	gdp	ob%	sf	sh	sb-att	ро	а		e fld	%
2023	.000	0-0	0	0	0	0	0	0	0	0	.000	0	0	0	0	.000	0	0	0-0	0	2		1 .66	7
2024	.000	0-0	0	0	0	0	0	0	0	0	.000	0	0	0	0	.000	0	0	0-0	0	0		1 .00	0
TOTAL	.000	0-0	0	0	0	0	0	0	0	0	.000	0	0	0	0	.000	0	0	0-0	0	2	2	2 .50	0
Year	era	W -	арр	gs	cg	sho	SV		ip	h	r e	er bb) S0	21	b 3b	hr		bf	bavg	wp hb	o b	k s	fa sh	а
2023	2.30	1-1	10	5	0	0/0	0	31.	.1 2	26	10	8 15	5 27		7 0) 2	13	30	.234	0	2)	0	2
2024	27.00	0-0	1	0	0	0/0	0	0.	2	2	2	2 (0 (- 2	2 0	0		5	.500	0	1	0	0	0
TOTAL	2.81	1-1	11	5	0	0/0	0	32.	.0 2	8	12 1	0 15	5 27		9 0) 2	13	35	.243	0	3	0	0	2
									Irist	ı, Ik	i.e													
Year	avg	qp-qs	ab	r	h	2b	3b	hr	rbi	tb	slg%	hh	hbp	S O	gdp	ob%	c f	sh	sb-att	ро	а		e flds	2/.
2023	.275	30-30	120	23	33		0	5	24	55		12	4	25	3	.353	3	0	1-1	60	a		3 .95	
2023	.275	3-3	13	23	აა 4		0	0	24	55 5	.385	12	0	25	0	.353	0	0	1-1	17	0		3 .95 0 1.00	
TOTAL		33-33	133	25	37		0	5	26	60		13	4	25	3	.353	3	0	2-2	77	1		3 .96	
							K	esh	ock	, Ca	merc	n												
Year	avg	qp-qs	ab	r	h	2b	3b	hr	rbi	tb	slq%	bb	hbp	S 0	adp	ob%	sf	sh	sb-att	ро	а		e flds	%
	.,										.,													_
Year	era	W - l	app	gs	сg	sho	SV		ip	h	r e								bavg	wp hb			sfa sh	
2023	36.00	0-0	3	0	0	0/0	0	2.		7		8 1			1 0				.538)		0
TOTAL	36.00	0-0	3	0	0	0/0	0	2.	.0	7	8	8 1	1 2		1 0	0	1	6	.538	1 :	2	0	0	0
							V	1сМі	urra	у, С	Coope	er												
Year	avg	gp-gs	ab	r	h	2b	3b	hr	rbi	tb	slg%	bb	hbp	S O	gdp	ob%	sf	sh	sb-att	ро	а		e flds	%_
2023	.310	26-24	84	22	26	4	0	11	35	63	.750	25	2	32	0	.469	2	0	1-1	145	7	(0 1.00	0
2024	.455	3-3	11	2	5	2	0	2	4	13	1.182	2	0	3	0	.538	0	0	0-0	17	0		1 .94	4
TOTAL	.326	29-27	95	24	31	6	0	13	39	76	.800	27	2	35	0	.476	2	0	1-1	162	7	•	1 .99	4
								Mi	ller	, Ga	avin													
Year	avg	qp-qs	ab	r	h	2b	3b	hr	rbi	tb	slg%	bb	hbp	S O	adp	ob%	sf	sh	sb-att	po	а		e flds	%
2023	.111	8-1	9	0	1		0	0	0	2		0	2	4	0	.273	0	0	0-0	1	3		0 1.00	
2024	.000	1-1	2	0	0		0	0	0	0	.000	0	0	2	0	.000	0	0	0-0	0	0		00. 0	
TOTAL	.091	9-2	11	0	1	1	0	0	0	2		0	2	6	0	.231	0	0	0-0	1	3		0 1.00	
	.001	-		J			·	v	٠	-		•	-	•	v	01	٠	٠			5	,		-







Individual Career History (conference-only)



								Mur	phy	, На	ayder)											
Year	avg	gp-gs	ab	r	h	2b	3b	hr	rbi	tb	slg%	bb	hbp	S 0	gdp	ob%	sf s	h sb-a	tt	ро	а	е	fld%
Year	era	w-l	арр	gs	cg	sho	SV	i	ip	h	r e	er b) SO	2b) 3b	hr	bf	bavg	wp	hbp	bk	sfa	sha
2023	15.63	0-0	5	0		0/0	0	6.			11 1		4 7				34	.414	2	0	0	1	0
2024	18.00	0-0	1	0		0/0	0	1.		2		_	1 1	(6	.400	1	0	0	0	0
TOTAL	15.95	0-0	6	0	0	0/0	0	7.	.1 1	4	13 1	3	5 8	3	3 0) 3	40	.412	3	0	0	1	0
								Ne	lsor	1, D	rew												
Year	avg	gp-gs	ab	r	h	2b	3b	hr	rbi	tb	slg%	bb	hbp	S 0	gdp	ob%	sf s	h sb-a	tt	ро	а	е	fld%
Year	era	w-l	арр	gs	cg	sho	SV	i	ip	h	r e	er b	o so	2b) 3b	hr	bf	bavg	wp	hbp	bk	sfa	sha
2023	8.10	1-2	10	2	0	0/0	1	13.	.1 1	0	12 1	2 1	3 17	4	. 0	2	65	.213	1	3	1	2	0
TOTAL	8.10	1-2	10	2	0	0/0	1	13.	.1 1	0	12 1	2 1	3 17	4	. 0	2	65	.213	1	3	1	2	0
								Pei	irce	, Вс	bby												
Year	avg	gp-gs	ab	r	h	2b	3b	hr	rbi	tb	slg%	bb	hbp	S0	gdp	ob%	sf s	h sb-a	tt	ро	а	е	fld%
2021	.333	2-1	3	0	1	0	0	0	1	1	.333	0	0	0	0	.333	0	0 0-0)	0	0	0	.000
2022		24-21	84	15	25	2	2	6	15	49		5	1	20	3	.344		0 2-2		41	2		.977
2023		27-27	110	27	35	6	1	4	11	55		10	6	27	1	.402		0 3-4		57	4		.968
2024	.083	3-3	12	1	1	0	0	0	1	1	.083	1	0	2	0	.154		0 0-0		8	0		.000
TOTAL	.297	56-52	209	43	62	8	3	10	28	106	.507	16	7	49	4	.365	1	0 5-6	Ó	106	6	3	.974
								Star	nfie	ld, (Chris												
Year	avg	gp-gs	ab	r	h	2b	3b	hr	rbi	tb	slg%	bb	hbp	S0	gdp	ob%	sf s	h sb-a	tt	ро	а	е	fld%
2023	.248	29-25	101	21	25	4	0	1	9	32	.317	14	1	32	0	.342	1	2 4-6	6	54	3	1	.983
2024	.273	3-3	11	1	3	0	0	0	1	3		0	0	1	1	.273	0	0 0-0)	6	0		.000
TOTAL	.250	32-28	112	22	28	4	0	1	10	35	.313	14	1	33	1	.336	1	2 4-6	6	60	3	1	.984
								\//r	ight	C /	arter												
								VVI	igiii	, 00	ai tei												
Year	avg	gp-gs	ab	r	h	2b	3b	hr	rbi	tb	slg%	bb	hbp	S0	gdp	ob%	sf_s	h sb-a	tt	ро	а	е	fld%
2023	.273	7-3	11	1	3	0	0	0	4	3	.273	2	1	0	0	.400	1	0 0-0)	32	6	0 1	.000
2024	.500	1-1	4	2	2	0	0	0	0	2	.500	0	0	0	0	.500	0	0 0-0)	5	0	0 1	.000
TOTAL	.333	8-4	15	3	5	0	0	0	4	5	.333	2	1	0	0	.421	1	0 0-0)	37	6	0 1	.000





CAREER vs. ARKANSAS



Individual Career History vs Arkansas



								Allst	ир, С	has	se												
Year	avg	gp-gs	ab	r	h	2b	3b	hr r	bi t	b sl	lg%	bb h	nbp	S0 (gdp	ob%	sf sh	n sb-a	tt	ро	а	е	fld%
Year	era	w-l	app	qs	cq	sho	SV	ip	h	r	er	bb	SO	2b	3b	hr	hf	bavg	wp	hbp	bk	sfa	sha
2022 2023	9.00 54.00	0-0 0-0	3	0	0	0/0 0/0	0	3.0	4	3 2	3 2	4 0	1	1	0	0	15 5	.400	1 0	1 0	0	0	0
TOTAL	13.50	0-0	4	0	0	0/0	0	3.1	8	5	5	4	2	2	0	0	20	.533	1	1	0	0	0
							ŀ	Armst	rong	ı, J(ohn												
Year	avg	gp-gs	ab	r	h	2b	3b	hr r	bi t	b sl	lg%	bb h	nbp	S0 (gdp	ob%	sf sh	n sb-a	tt	ро	а	е	fld%
2022 TOTAL	.000 .000	0-0 0-0	0	0	0	0	0	0 0			000	0	0	0 0	0	.000	0 (0 0	1 1		.000.
TOTAL	.000	0-0	U	U	U	U	U	U	U	0 .0	000	U	U	U	U	.000	0 (J U-0	,	U	'	UI	.000
Year	era	W -l	арр	gs	cg	sho	SV	ip	h	r	er	bb	S 0	2b	3b	hr	bf		wp	hbp	bk	sfa.	
2022 2023	9.82	0-0 0-0	2 1	0 0	0	0/0 0/0	0	3.2	4	4	4 2	2	5 2	2	0	1	16 14	.308	0	0	0	1	0
TOTAL	9.00 9.53		3	0	0	0/0	0	2.0 5.2	5 9	3 7	6	3	7	2	0	1	30	.455 .375	0	1 1	0	1 2	0
								Daum	00 7	[on	nor												
								Baum	all, I	「an	пег												
Year	avg	gp-gs	ab	r	h	2b	3b	hr r	bi t	b sl	lg%	bb h	nbp	SO (gdp	ob%	sf sh	n sb-a	tt	ро	а	е	fld%
Year	era	W -	арр	gs	cg	sho	SV	ip	h	r	er	bb	S0	2b	3b	hr	bf	bavg	wp	hbp	bk	sfa	sha
2023	13.50	0-0	1	0	0	0/0	0	2.0	4	3	3	2	1	1	0	0	12	.444	0	0	0	1	0
TOTAL	13.50	0-0	1	0	0	0/0	0	2.0	4	3	3	2	1	1	0	0	12	.444	0	0	0	1	0
								Can	non,	Wi													
<u>Year</u>	avg	gp-gs	ab	r	h	2b	3b	hr r	bi t	b sl	lg%	bb h	nbp	S0 (gdp	ob%	sf sh	n sb-a	tt	ро	а	е	fld%
2023	.000	0-0	0	0	0	0	0	0			000	0	0	0	0	.000	0 (0	1		.000
TOTAL	.000	0-0	0	0	0	0	0	0	0). 0	000	0	0	0	0	.000	0 (0-0)	0	1	0 1	.000
Year	era	W -	арр	gs	cg	sho	SV	ip	h	r	er	bb	S0	2b	3b	hr	bf	bavg	wp	hbp	bk	sfa	sha
2023	0.00	0-0	1	0	0	0/0	0	4.2	2	0	0	2	4	0	0	0	16	.154	0	1	0	0	0
TOTAL	0.00	0-0	1	0	0	0/0	0	4.2	2	0	0	2	4	0	0	0	16	.154	0	1	0	0	0
								Carls	on, F	Park	cer												
<u>Year</u>	avg	gp-gs	ab	r	h	2b	3b	hr r	bi t	b sl	lg%	bb l	nbp	S0 (gdp	ob%	sf sh	n sb-a	tt	ро	а	е	fld%
<u>Year</u>	era	w-l	арр	gs	cg	sho	SV	ip	h	r	er	bb	SO	2b	3b	hr	bf	bavg	wp	hbp	bk	sfa	sha
2023	0.00	0-0	1	0	0	0/0	0	0.1	0	0	0	1	0	0	0	0	2	.000	0	0	0	0	0
TOTAL	0.00	0-0	1	0	0	0/0	0	0.1	0	0	0	1	0	0	0	0	2	.000	0	0	0	0	0





CAREER vs. ARKANSAS



Individual Career History vs Arkansas



							С	opel	and,	Κc	onne	ſ											
Year	avg	gp-gs	ab	r	h	2b	3b	hr	rbi	tb	slg%	bb	hbp	SO (gdp	ob%	sf sl	h sb-a	ıtt	ро	а	е	fld%
Year	era	w -l	арр	αs	cg	sho	SV	ip	h		r er	bb	SO	2b	3b	hr	hf	bavg	wp	hbp	bk	cfa	sha
2022	27.00	0-0	1	gs 0	0	0/0	0	1.1			4 4	2		0	0	2	9	.333	0	1	0	0	0
2023	10.12		1	1	0	0/0	0	2.2			3 3	1			0	1	12	.333	0	2	0	0	0
TOTAL	15.75		2	1	0	0/0	0	4.0			7 7	3			0	3	21	.333	0	3	0	0	0
								Croto	chfel	t, Z	Zach												
Year	avg	gp-gs	ab	r	h	2b	3b	hr	rbi	tb	slg%	bb	hbp	SO (qdp	ob%	sf sl	n sb-a	ıtt	ро	а	е	fld%_
2023	.000	0-0	0	0	0	0	0	0	0	0	.000	0	0	0	0	.000	0 (0-0)	0	1	0 1	.000
TOTAL	.000	0-0	0	0	0	0	0	0	0	0	.000	0	0	0	0	.000	0 (0-0)	0	1		.000
Year	era	w-l	арр	gs	cg	sho	SV	ip	h		r er	bb	S0	2b	3b	hr	bf	bavg	wp	hbp	bk	sfa	sha
2023	6.75	0-1	1	1	0	0/0	0	4.0	5	(6 3	1	5	2	0	1	20	.278	0	1	0	0	0
TOTAL	6.75	0-1	1	1	0	0/0	0	4.0			6 3	1	5	2	0	1	20	.278	0	1	0	0	0
							(-	onza	alez,	Jo	seph												
Voor	0.110	an ac	ab		b	Ωh	26	br	rh!	+ lo	0100/	bb	bbn		a d n	a b 0/	of ol	n ob a	. + +				f1.d.0/
Year 2021	avg	<u>gp-gs</u> 0-0	<u>ab</u> •	r	h O	2b	3b			0	slg%		hbp	SO (gdp 0	00%	sf sh			po 0	a		fld%
2021 2022	.000	0-0	0	0	0	0	0	0 0	0	0	.000	0	0	0	0	.000	0 (0 0	1 1		.000
TOTAL	.000	0-0	0	0	0		0	0	0	0	.000	0	0	0	0	.000	0 (0	2		.000
Year	era	W - l	app	qs	cq	sho	SV	ip	h		r er	bb	S0	2b	3b	hr	bf	bavq	wp	hbp	bk	sfa	sha
2021	3.60	0-0	1	1	0	0/0	0	5.0			2 2	5		0	0	0		.133	0	1	0	0	0
2022	16.88	0-1	1	1	0	0/0	0	2.2			 5 5	0		3	0	1	17	.529	0	0	0	0	0
TOTAL	8.22	0-1	2	2	0	0/0	0	7.2	11		7 7	5	1	3	0	1	38	.344	0	1	0	0	0
								Gre	en, (Cac	den												
Year	avg	gp-gs	ab	r	h	2b	3b	hr	rbi	th	slg%	bb	hhn	SO (qdp	ob%	sf sl	h sb-a	.++	ро	а	Δ	fld%
2023	.000	1-1	1	0	0	0	0	0	1	0	.000	1	0	0	0	.333	1 (0	1		.000
TOTAL	.000	1-1	1	0	0	0	0	0	1	0	.000	1	0	0	0	.333		0-0		0	1		.000
							Не	rbert	nolz,	Ch	ristia	an											
Year	avg	gp-gs	ab	r	h	2b	3b	hr	rbi	tb	slg%	bb	hbp	SO (gdp	ob%	sf st	h sb-a	ıtt	ро	а	е	fld%
Year	era	w-l	app	gs	cg	sho	SV	ip	h		r er	bb	S0	2b	3b	hr	bf	bavg	wp	hbp	bk	sfa	sha
2023	0.00	0-0	1	0	0	0/0	0	2.0	0	(0 0	0	3	0	0	0	6	.000	0	0	0	0	0
TOTAL	0.00	0-0	1	0	0	0/0	0	2.0	0		0 0	0	3	0	0	0	6	.000	0	0	0	0	0
								lr	ish,	lk∈	9												
Year	avg	gp-gs	ab	r	h	2b	3b	hr	rbi	tb	slg%	bb	hbp	SO (gdp	ob%	sf sl	h sb-a	ıtt	ро	а	е	fld%_
2023	.091	3-3	11	0	1		0	0	0		.091	0	1	3		.167	0 (19	1		.952
TOTAL	.091	3-3	11	0	1	0	0	0	0		.091	0	1	3		.167				19	1		.952







CAREER vs. ARKANSAS



Individual Career History vs Arkansas



								М	iller,	Ga	vin													
Year	avg	gp-gs	ab	r	h	2b	3b	hr	rbi	tb	slg%	bb	hbp	S 0	gdp	ob%	sf	sh	sb-att		ро	а	е	fld%
2023 TOTAL	.000	3-1 3-1	4 4	0	0	0	0	0	0	0	.000	0	2	2 2	0	.333 .333	0	0 0	0-0 0-0		1	3 3		.000
								Ne	elsor	1, D	rew													
Year	avg	gp-gs	ab	r	h	2b	3b	hr	rbi	tb	slg%	bb	hbp	S 0	gdp	ob%	sf	sh	sb-att	-	ро	а	е	fld%
Year	era	w-l	арр	gs	cg	sho	SV		ip	h	r e	er bl) SC) 21	b 3t) hr		bf	bavg	wp	hbp	bk	sfa	sha
2023 TOTAL	0.00 0.00	0-0 0-0	1	0 0		0/0 0/0	0 0	1		0	-	0 1	l 5		0 (6 6	.000	0	0 0	0	0	0
								Pe	irce,	Во	bby													
Year	avg	gp-gs	ab	r	h	2b	3b	hr	rbi	tb	slg%	bb	hbp	S 0	gdp	ob%	sf	sh	sb-att		ро	а	е	fld%
2022 TOTAL	.188 .188	4-4 4-4	16 16	2 2	3 3	0	0	2 2	4	9 9	.563 .563		0	3 3	2 2	.235 .235	0	0	1-1 1-1		8	2 2		.000
								Sta	nfiel	d, (Chris)												
<u>Year</u>	avg	gp-gs	ab	r	h	2b	3b	hr	rbi	tb	slg%	bb	hbp	S O	gdp	ob%	sf	sh	sb-att		ро	а	е	fld%
2023 TOTAL	.091 .091	3-3 3-3	11 11	0	1	0	0	0	1 1	1 1	.091 .091	1 1	0	2	0	.167 .167	0	0	0-0 0-0		3	1 1		.000
								Wr	ight	, Ca	arter													
Year	avg	gp-gs	ab	r	h	2b	3b	hr	rbi	tb	slg%	bb	hbp	S 0	gdp	ob%	sf	sh	sb-att		ро	а	е	fld%
2023 TOTAL	.000	1-0 1-0	1 1	0	0	0	0	0	0	0 0	.000		0 0	0	0 0	.000	0	0	0-0 0-0		0	0		.000



A

TV/RADIO ROSTER



1 CADEN GREEN



2 COOPER WEISS



3 CHRIS STANFIELD



4 CARTER WRIGHT



5 JAVON HERNANDEZ



6 CALE STRICKLIN



7 DERIC FABIAN




8 ERIC GUEVARA



10 KALEB FREEMAN



11 GAVIN MILLER



12 DREW NELSON



13 BEN SCHORR



14 CADE BELYEU



16 COLE EDWARDS



18 IKE IRISH



19 CHRISTIAN HALL



20 DYLAN WATTS



21 MASON MANERS



22 HAYDEN MURPHY



23 PARKER CARLSON



24 CARSON MYERS



25 TANNER BAUMAN



26 COOPER MCMURRAY



27 BOBBY PEIRCE



29 CHRISTIAN HERBERHOLZ



32 GRIFFIN GRAVES



33 WILL CANNON



38 CONNER MCBRIDE



40 CAM TILLY



41 JOHN ARMSTRONG



43 ALEX PETROVIC



45 JOSEPH GONZALEZ



46 CHASE ALLSUP



47 CAMERON KESHOCK



49 DREW SOFIELD



51 TY MAULDIN



52 SAM ROBERTSON



53 KONNER KEPLINGER



54 KONNER COPELAND



77 ZACH CROTCHFELT



30 BUTCH THOMPSON



39 GABE GROSS



17 EVERETT TEAFORD

