

2024 GAME NOTES

Ole Miss Athletics Communications | 908 All-American Drive | Oxford, MS 38655 BSB Contact: Kyle Birnbrauer | Email: kyleb@olemiss.edu | Phone: 662-816-3671 Web: OleMissSports.com/sports/baseball | Twitter: @OleMissBSB | Instagram: @olemissbsb Facebook: Facebook.com/OleMissBaseball | TikTok: @olemissbsb

APRIL 4-6 // FAYETTEVILLE, ARK.

GAME INFO

First Pitch (CT): 6 p.m. / 6:30 p.m.

Location: Fayetteville, Ark.

TV: SEC Network / SECN+

Analyst: Brad Henderson

All-Time: 53-59 (.473) Last Series: April 7-8

(L, 2-11; W, 7-4; L, 4-6)

Live Stats: OleMissStats.com

SERIES HISTORY

NUMBERS TO KNOW

Mike Bianco needs just three

wins to reach 1,000 total for

his career. He has 897 wins at

PxP: David Kellum

PxP: Dave Neal / Josh Haley

Analyst: Chris Burke / Troy Eklund

Radio: Ole Miss Radio Network

Venue: Baum-Walker Stadium

	n(i	DECODD -	RANKING-	
REGURI		7REGURD	RANKING	
18-12		3-6	N/A	
HEAD COACH —	-RECORD-	-YEAR-	—OM RECORD —	-YEAR
Mike Bianco	997-597-1	27th	897-526-1	94th

2024 SCHEDULI

DATE		
DATE	OPPONENT	RESULT/TIME (CT)
Feb. 16 Feb. 17	at Hawaii	W, 5-4 (13)
Feb. 17	at Hawaii	W, 5-4 (7)
Feb. 17	at Hawaii	L, 1-9 (7)
Feb. 18	at Hawaii Arkansas State	L, 4-13
Feb. 21	Arkansas State	L, 2-4
Feb. 23	High Point High Point	L, 3-7 W 12 2 (7)
Feb. 24 Feb. 25	High Point High Point	W, 12-2 (7) W, 25-2 (7)
Feb. 27	Little Rock	W, 23-2 (7) W, 12-6
Feb. 28	Missouri State	W, 12-0 W, 12-3
Mar. 1	lowa	L, 7-13
Mar. 2	lowa	W, 12-5
Mar. 3	lowa	W, 8-3
Mar. 6	Memphis	W, 5-3
Mar. 8	Morehead State	W, 10-3
Mar. 9	Morehead State	W, 13-1 (7)
Mar. 10	Morehead State	W, 6-5
Mar. 12	at ULM	W. 5-3
Mar. 15	#20 South Carolina*	W, 5-3 W, 5-4
Mar. 16	#20 South Carolina*	W, 12-3
Mar. 17	#20 South Carolina*	L, 2-6 W, 8-3
Mar. 19	#25 Southern Miss&	W, 8-3
Mar. 22	at #7 Tennessee*	L, 3-15 (7)
Mar. 23	at #7 Tennessee*	W, 8-5
Mar. 24	at #7 Tennessee*	L, 4-15 (7)
Mar. 26	Austin Peay	W, 13-9
Mar. 29	#15 Kentucky*	L, 3-5
Mar. 30	#15 Kentucky*	L, 9-17
Mar. 31	#15 Kentucky*	L, 1-15 (7)
Apr. 2	at Memphis	L, 4-9
Apr. 4	at #1 Arkansas*	6 p.m.
Apr. 5	at #1 Arkansas*	6:30 p.m.
Apr. 6	at #1 Arkansas*	2 p.m.
Apr. 9	Murray State	6:30 p.m.
Apr. 12	Mississippi State*	7 p.m.
Apr. 13	Mississippi State*	7:30 p.m.
Apr. 14 Apr. 16	Mississippi State* at Arkansas State	1:30 p.m.
Apr. 19	at Georgia*	6 p.m. 5 p.m.
Apr. 20	at Georgia*	1 p.m.
Apr. 21	at Georgia*	Noon
Apr. 23	North Alabama	11 a.m.
Apr. 25	Alabama*	6:30 p.m.
Apr. 26	Alabama*	6:30 p.m.
Apr. 27	Alabama*	2 p.m.
May 1	Mississippi State&	6 p.m.
May 3	at Auburn*	6 p.m.
May 4	at Auburn*	7 p.m.
May 5	at Auburn*	3 p.m.
May 10	Texas A&M*	7:30 p.m.
May 11	Texas A&M*	4 p.m.
May 12	Texas A&M*	5 p.m.
May 14	at Southern Miss	6 p.m.
May 16	at LSU*	7 p.m.
May 17	at LSU*	6 p.m.
May 18	at LSU*	1 p.m.
May 21-26	SEC Baseball Tournament%	
	3 NCAA Regionals	
Jun. 7-10	NCAA Super Regionals	
Jun. 14-24	College World Series	

& - Pearl. Miss.

% - Hoover, Alabama
* - Southeastern Conference game







Dates: April 4-6

/ 2 p.m.

LEADING OFF

Ole Miss is in the midst of a four-game losing streak after dropping a series to Kentucky last weekend and Tuesday's road midweek to Memphis.

• Freshman Trenton Lyons got his first career start behind the plate on Tuesday, going 1-for-3 with a walk and a stolen base.

· The Rebels hit a season-high seven doubles on Tuesday, five of them coming off the bats off Ethan Lege and Judd Utermark.

- This is the first series against an SEC West opponent for the Rebels after opening conference play with three-straight series against foes from the East.
- The Rebels are ranked 13th in the nation in strikeouts per nine, averaging 10.8 punchouts per game.

• Ole Miss has hit 45 home runs this season, the 32nd-highest mark in the NCAA.

• Ole Miss is fourth in the NCAA in walks drawn (196), averaging 6.53 per game. They are one of three SEC teams in the top five.

• The Rebels are tied for second in the country in sacrifice flies with 23. The next closest SEC team has 19 (Alabama).

· Ethan Lege is the hardest hitter to strikeout in the SEC, striking out just five times in 101 at bats this season.

· Connor Spencer has five saves this season, tied at the top of the SE with Arkansas' Gabe Gaeckle.

EC	State		s and 100	at Mcl	Veese
	3	Andrew multi-hon this seas in his car	ne run ga on. He ha	ames	so far

PROJECTED STARTING LINEUP

POS	POSITION PLAYERS																	
Pos.	No.	Name	Yr.	B/T	GP-GS	Avg.	R	Н	2 B	3B	HR	RBI	SLG%	BB	HBP	SO	OBP	SB-ATT
С	34	Eli Berch	So.	R/R	20-13	.220	8	9	0	0	1	4	.293	5	3	7	.347	0-0
1B	20	Jackson Ross	Sr.	R/R	30-30	.320	33	33	5	0	7	30	.573	31	2	25	.478	4-4
2B	14	Brayden Randle	Fr.	L/R	22-15	.255	11	13	2	1	2	11	.451	8	5	13	.406	3-4
3B	3	Andrew Fischer	So.	L/R	29-29	.295	27	31	5	2	11	30	.695	22	3	21	.424	1-2
SS	7	Luke Hill	So.	R/R	29-29	.250	18	25	3	1	1	15	.330	22	1	15	.381	9-10
LF	9	Ethan Lege	Sr.	R/R	29-29	.366	32	37	8	0	8	31	.683	17	7	5	.469	3-3
CF	10	Ethan Groff	Sr.	R/R	30-30	.304	28	35	5	0	5	16	.478	19	2	25	.406	10-10
RF	1	Treyson Hughes	Jr.	L/R	28-26	.271	17	26	3	1	0	19	.323	10	2	19	.339	4-5
DH	35	Will Furniss	So.	L/R	25-19	.235	13	12	3	0	4	15	.529	18	0	17	.423	0-0

ON THE MOUND

Pos.	No.	Name	Yr.	App-GS	W-L	ERA	IP	Н	R	ER	BB	S0	2 B	3 B	HR	Avg.	WP	HBP
RHP	2	Riley Maddox	Jr.	7-6	2-2	4.02	31.1	30	21	14	9	25	6	0	1	.248	2	6
LHP	19	Liam Doyle	So.	8-4	2-1	6.04	22.1	19	16	15	9	38	2	0	5	.232	0	3

WEEK 8 | AT ARKANSAS

QUICK FACTS
UNIVERSITY NameUniversity of Mississippi (Ole Miss)
LocationOxford, Miss. FoundedNov. 6, 1848
Enrollment
NicknameRebels
Colors Cardinal Red & Navy Blue
ConferenceSoutheastern (West) ChancellorDr. Glenn Boyce
Athletics Director
Faculty Athletics RepresentativeRon Rychlak
STADIUM INFO Home Stadium Oxford-University Stadium/Swayze Field
Capacity 11.477
Dimensions LF-330, LC -365, CF-390
RC-365, RF-330
COACHING STAFF
Head Coach
Alma MaterLSU, 1989
Record at Ole Miss
Overall Record (26th Season)
Assistant CoachCarl Lafferty
Alma MaterOle Miss, 2004
Year at Ole Miss
Alma Mater
Year at Ole Miss 10th
Volunteer Assistant CoachChris Cleary Alma MaterMenlo, 2012
Year at Ole Miss 6th
PROGRAM HISTORY
First Year
All-Time SEC Record
NCAA National Championships 1 (2022)
SEC Regular Season Championships
SEC Tournament Championships
(1977, 2006, '18)
SEC West Championships
(1954, '56, '59, '60, '63, '64, '67, '69, '72, '77, '82, 2005, '09, '14, '18)
(1954, '56, '59, '60, '63, '64, '67, '69, '72, '77, '82, 2005, '09, '14, '18) NCAA Tournament Appearances
NCAA Tournament Record72-54 (.571)
NCAA Regional Championships
(1956, '64, '69, '72, 2005 '06, '07, '09, '14, '19, '21, '22)
NCAA Super Regional Appearances
NCAA Super Regional Appearances
College World Appearances
All-America Selections
All-SEC Selections
MLB Draft Selections
TEAM INFORMATION
Letterwinners Returning/Lost
Position Starters Returning/Lost
Pitchers Returning/Lost
10 WCONICI 5

DAILY SCHEDULE										
TUESDAY	WEDNESDAY	THURSDAY	FRIDAY	SATURDAY	SUNDAY					
• at Memphis 6 p.m.	• Travel day	• at Arkansas 6 p.m.	• at Arkansas 6:30 p.m.	• at Arkansas 2 p.m.	• Off day					
	* All times central and subject to change									

ATHLETICS COMMUNICATIONS: Ole Miss Assistant Director of Athletic Communications Kyle Birnbrauer handles all communications duties for the Ole Miss baseball program. For any questions or special requests, contact him on his cell at (662) 816-3671 or reach him by email at kyleb@olemiss.edu.

PRACTICES/INTERVIEWS: The Rebels practice throughout the week at Oxford-University Stadium/Swayze Field, with practice typically occurring from 2-5 p.m. CT. All practices are open to the media. Media wishing to arrange interviews with coaches or players either in person or remotely should contact Assistant Director of Athletic Communications Kyle Birnbrauer. All interview requests must be made at least 24 hours in advance. Media availability for players is subject to the team's time management plan.

CREDENTIALS: Requests for credentials must be sent to Kyle Birnbrauer (kyleb@olemiss.edu) at least 24 hours prior to each game. Please only submit credential requests for games you are sure to attend. Priority will be given to media outlets and members who regularly cover Ole Miss baseball.

CREDENTIAL PICKUP/STADIUM ENTRANCE: Credentials can be picked up on gameday at the Oxford-University Stadium will call window to the left of the main gate. Gates open one hour prior to first pitch for midweek games and two hours prior to weekend games, including Thursday games of weekend series. Outside of ADA considerations, media members are not permitted to utilize the elevator or enter the Diamond Club area. Media members can access the press box using the stairs between Section M and N.

PARKING: Media parking will once again be in Lot A, adjacent to the Main Athletics Building off of Gertrude Ford Blvd. When you are approved for single-game credentials, you will also be added to the pass list for Lot A.

PHOTOGRAPHY/VIDEOGRAPHY: Still photographers may shoot from the film deck behind home plate or inside the camera wells down both base lines. Photographers are not allowed to shoot from within the dugout area. Any photographer not following the guidelines may have their credentials revoked at any time. Credentials must be clearly and properly displayed at all times. To request a credential, please contact Kyle Birnbrauer in the Ole Miss Athletics Communications office.

VISITING RADIO: Please contact the Kyle Birnbrauer in the Ole Miss Athletics Communications Office for credentials. The visiting radio booth is behind home plate on the first base side of the plate. Space for a crew of four is allowed for each broadcasting medium. As required by the SEC, Ole Miss provides phone lines for visiting radio.

POSTGAME MEDIA: Both team locker rooms are <u>CLOSED</u> to the media following the game, by facility policy. Selected players will be brought to the media down the first base line following a 10-minute cooling off period. Ole Miss head coach Mike Bianco will address the media approximately 10 minutes after the game following player interviews. On some occasions, the selected players and coach may also be requested for radio interviews with the Ole Miss Radio Network or national television, and will meet those obligations for interviews first.

TELEVISION INFORMATION: All Ole Miss home games not already scheduled for national television are broadcasted live on SEC Network+ via WatchESPN.com and the ESPN app. Links for these broadcasts are made available on the schedule page at OleMissSports.com, as well as in each week's preview. All other games scheduled on the ESPN family of networks can be found on the schedule page online.

LIVE STATS: Live stats are available for each Ole Miss baseball game. Links to follow will be made available online at OleMissSports. com, and can generally be found specifically in game previews or game notes. For all Rebel home games, live stats are available via StatBroadcast on the schedule page at OleMissSports.com or by visiting olemiss.statbroadcast.com.

FTP: Ole Miss offers free FTP downloads of game highlights and interviews with coaches and players for television stations to use during regularly scheduled news/sportscasts. To access the Ole Miss FTP site, please contact Jake Hromada at 440-242-1262 or jahromad@olemiss.edu. Press conferences, media opportunities, practices and any form of competition may not be broadcast live without prior consent of the athletics department. Content attained via FTP should be credited to Ole Miss Sports Productions.



McMiss.

WEEK 8 | AT ARKANSAS

PRONUNCIATION

BEE-ain-co

ALPHABETICAL NO. NAME

Berch, Eli

Bianco, Mike

Braun, Corey Burford, Reagan

34

5

31

6

2024 ROSTER

NO.	NAME	POS.	B/T	HT./WT.	YREXP.	HOMETOWN/PREVIOUS SCHOOL
1	Treyson Hughes	OF	L/R	6-3/180	JrTR	Warner Robins, Ga./Mercer
2	Riley Maddox	RHP	R/R	6-1/205	Jr2L	Pearl, Miss./Jackson Prep
3	Andrew Fischer	IF	L/R	6-1/205	SoTR	Manasquan, N.J./Duke
4	Seth Farni	OF	S/L	6-0/195	FrHS	Gulfport, Miss./St. Stanislaus
6	Reagan Burford	IF	R/R	6-0/205	Sr2L	Germantown, Tenn./Northwest Florida S
7	Luke Hill	IF	R/R	6-0/195	SoTR	Baton Rouge, La./Arizona State
8	Bo Gatlin	IF	R/R	5-11/185	Sr1L	Oxford, Miss./Meridian CC
9	Ethan Lege	IF	R/R	6-1/215	Sr1L	Abbeville, La./Delgado CC
10	Ethan Groff	OF	R/R	6-0/200	Sr1L	Orlando, Fla./Tulane
12	Campbell Smithwick	С	L/R	6-0/195	FrHS	Oxford, Miss./Oxford
13	Kyler Carmack	RHP	R/R	6-2/180	SoTR	Cabot, Ark./Arkansas State
14	Brayden Randle	IF	L/R	5-9/175	FrHS	Rockwall, Texas/Rockwall
16	Drew Markle	IF/OF	R/R	6-4/170	FrHS	Katy, Texas/Tompkins
17	John Kramer	OF	L/L	6-1/220	Jr2L	Wildwood, Mo./Lafayette
18	Mitch Murrell	RHP	R/R	6-4/210	Sr4L	Ocean Springs, Miss./Ocean Springs
19	Liam Doyle	LHP	L/L	6-2/220	SoTR	Derry, N.H./Coastal Carolina
20	Jackson Ross	IF/OF	R/R	6-2/210	SrTR	Lakeland, Fla./Florida Atlantic
21	JT Quinn	RHP	R/R	6-6/215	So1L	Tampa, Fla./Berkeley Prep
22	Connor Spencer	RHP	R/R	6-2/220	Sr.*-TR	Hernando, Miss./Southeastern Louisian
23	Josh Mallitz	RHP	R/R	6-3/210	Jr2L	Tampa, Fla./Tampa Jesuit
24	Trenton Lyons	C/UT	S/R	6-3/185	FrHS	Memphis, Tenn./Christian Brothers
25	Grayson Saunier	RHP	L/R	6-4/210	So1L	Memphis, Tenn./Collierville
26	Hunter Elliott	LHP	L/L	6-3/205	So2L	Tupelo, Miss./Tupelo
27	Judd Utermark	IF	R/R	6-5/250	So1L	Charlotte, N.C./Charlotte Christian
28	Connor Chisolm	OF	L/R	5-10/175	JrJC	Madison, Miss./Hinds CC
29	Ryne Rodriguez	LHP	L/L	6-2/185	SoJC	Fort Worth, Texas./Weatherford College
31	Corey Braun	LHP	L/L	6-2/195	JrJC	Seminole, Fla./Santa Fe College
32	Gunnar Dennis	LHP	L/L	6-3/220	JrJC	Pearl, Miss./Meridian CC
33	Xavier Rivas	LHP	L/L	6-4/235	Sr1L	Portage, Ind./Indianapolis
34	Eli Berch	С	R/R	6-0/215	SoJC	Bixby, Okla./Chipola College
35	Will Furniss	IF	L/R	6-4/255	So1L	Nacogdoches, Texas/Nacogdoches
37	Mason Morris	RHP/IF	R/R	6-4/220	So1L	Tupelo, Miss./Tupelo
38	Patrick Galle	RHP	R/R	6-2/215	FrRS	Biloxi, Miss./Biloxi
39	Gabe Smith	RHP	L/R	6-5/240	FrHS	Edwardsville, III./Father McGivney Catho
40	Wes Mendes	LHP/OF	R/L	6-1/195	FrHS	Tampa, Fla./Tampa Jesuit
43	Cole Ketchum	RHP	R/R	6-1/205	So1L	West Point, Miss./Heritage Academy
44	Cole Tolbert	RHP	R/R	6-4/200	Jr1L	Laurel, Miss./Pearl River CC
45	Mason Nichols	RHP	R/R	6-5/220	Jr2L	Jackson, Miss./Jackson Prep
46	Brayden Jones	RHP	R/R	6-0/205	So1L	Madison, Miss./Madison-Ridgeland Aca
47	Sam Tookoian	RHP	R/R	6-5/265	So1L	Fresno, Calif./Buchanan
50	Taylor Rabe	RHP	R/R	6-5/210	FrHS	Greenville, S.C./Greenville Senior
51	Hudson Calhoun	RHP	R/R	6-4/195	FrHS	Tupelo, Miss./McCallie
		DUD "T	D (D		E 110	

6	buriord, Reagan	
51	Calhoun, Hudson	
13	Carmack, Kyler	
28	Chisolm, Connor	
30	Clement, Mike	CLEM-et
32	Dennis, Gunnar	
19	Doyle, Liam	
26	Elliott, Hunter	
4	Farni, Seth	
3	Fischer, Andrew	"Fisher"
35	Furniss, Will	
38	Galle, Patrick	GAL-ay
8	Gatlin, Bo	
10	Groff, Ethan	
7	Hill, Luke	
1	Hughes, Treyson	
46	Jones, Brayden	
43	Ketchum, Cole	
17	Kramer, John	
9	Lege, Ethan	LAY-jay
24	Lyons, Trenton	
2	Maddox, Riley	
23	Mallitz, Josh	MAL-its
16	Markle, Drew	
52	Mattox, Hudson	
40	Mendes, Wes	MEN-dez
37	Morris, Mason	
18	Murrell, Mitch	
45	Nichols, Mason	
21	Quinn, JT	
50	Rabe, Taylor	
14	Randle, Brayden	
33	Rivas, Xavier	REE-vas
29	Rodriguez, Ryne	"Ryan"
20	Ross, Jackson	
25	Saunier, Grayson	SAWN-yay
54	Simmons, Austin	
39	Smith, Gabe	
12	Smithwick, Campbell	
22	Spencer, Connor	
44	Tolbert, Cole	
47	Tookoian, Sam	TWO-koy-ahn
27	Utermark, Judd	YOU-ter-mark

LHP \ast - Has an additional year of eligibility due to COVID-19 pandemic

RHP/UT

R/R

L/L

6-3/210

6-4/215

COACHING AND SUPPORT STAFF

52 Hudson Mattox

54 Austin Simmons

NO.	NAME	POSITION	AT OLE MISS	ALMA MATER (YEAR)
5	Mike Bianco	Head Coach	24th Season	LSU (1989)
15	Carl Lafferty	Assistant Coach	18th Season	Ole Miss (2004)
30	Mike Clement	Assistant Coach	10th Season	Morningside (2002)
36	Chris Cleary	Volunteer Assistant Coach	6th Season	Menlo (2012)
	Sam Slavik	Director of Operations	4th Season	Cincinnati (2011)
	Chris Goudoras	Director of Analytics	7th Season	Bentley (2015)
	Josh Porter	Senior Athletic Trainer	12th Season	UNCG (2007)
	John Carello	Strength and Conditioning	3rd Season	Kean University (2019)

Fr.-HS

Fr.-HS

BY STATE								
NO.	STATE	NO.	STATE					
1	Arkansas	1	Missouri					
1	California	1	New Hampshire					
7	Florida	1	New Jersey					
1	Georgia	1	North Carolina					
1	Illinois	1	Oklahoma					
1	Indiana	1	South Carolina					
2	Louisiana	3	Tennessee					
17	Mississippi	4	Texas					



Grenada, Miss./Kirk Academy

Pinecrest, Fla./True North Classical Academy

SCOUTING REPORT

Dave Van Horn is in his 22nd year as head coach for Arkansas. The three-time SEC coach of the year has led the Razorbacks to seven College World Series appearances, 19 NCAA Tournament berths, and three overall SEC titles. Coach Van Horn and Coach Bianco are two of only five coaches in college baseball history who have 300 or more SEC wins in their career.

Arkansas finished the 2023 season with an overall record of 43-18. The Razorbacks made it to round three of the SEC tournament beating Texas A&M and LSU but fell to Texas A&M in an elimination game. They then made a run in the NCAA College World Series, beating Santa Clara but fell to TCU which concluded their postseason run.

Arkansas is unanimously ranked No.1 in all five college baseball polls and holds a 24-3 (8-1 SEC) overall record. The Razorbacks are coming off a 3-0 sweep of LSU and a Tuesday night win over Arkansas State.

The Rebels head to Fayetteville for the 74th meeting between the two SEC foes. Last season, the opponents played in a three-game series in Oxford. Arkansas walked away with the 2-1 series win to move the overall series record to 37-36, Razorbacks.

SATURDAY FISCH FRY

Andrew Fischer is hitting .387 (12-for-31) with eight home runs, 14 RBI, and 13 runs scored in games played on Saturdays this season. He has hit at least one home run on four of this season's seven Saturdays and has hit two or more on three Saturdays. Over the first two Saturdays of SEC play, Fischer hit five total home runs and drove in seven total runs.

DOYLE RULES

Liam Doyle struck out 10 batters in each of his first two SEC starts, becoming the first Rebel since Dylan DeLucia in 2022 to post multiple double-digit strikeout games in a season. He is also the first Rebel since Doug Nikhazy in 2021 to have double-digit strikeouts in consecutive outings.

STEALING YOUR HEART

The Rebels have stolen 38 bases so far this season, just four short of their entire season total from 2023 and already four more than 2022. Since setting a new single-season program record in 2019 (93), Ole Miss has not stolen more than 44 bases in a season. They are currently averaging 1.27 stolen bases per game.

Ethan Groff has stolen 10 bases in 2024, having not been caught yet. Luke Hill is 9-for-10 in stolen base attempts.

THE ROAD TO 1,000

Head coach Mike Bianco needs just three more wins to reach 1,000 victories in his career. He currently sits at 997 career wins, with 897 coming at Ole Miss. His first 100 wins came from his three seasons at McNeese State.

Once Bianco reaches the milestone, he would be the 21st active coach with 1,000 wins under his belt. He would also become the 98th head coach in NCAA history to reach the mark.

In 24 seasons leading the program, Bianco has delivered 18 postseason appearances, including eight Super Regional berths and a pair of trips to the College World Series. He is the winningest-coach in Ole Miss history and ranks second all-time in wins by an SEC head coach.

CAPTAIN CLUTCH

Ethan Lege has been the Rebels' most clutch hitter, hitting .412 (14-for-34) with two outs in an inning. He has 14 two-out RBI, is hitting .357 with runners in scoring position, and is 8-for-11 when hitting with a runner on third base and less than two outs.

GETTING THEIR STEPS IN

Ole Miss has drawn the fourth-highest number of walks in the nation with 196 free passes in 30 games. The Rebels are averaging 6.53 walks per game and are one of three teams from the SEC in the top five (South Carolina, Texas A&M, Ole Miss). Their 196



Mike Bianco Mound Visits/Dugout



Carl Lafferty Bullpen/Dugout



3rd Base/Dugout



Chris Cleary 1st Base/Dugout

WEEK 8 | AT ARKANSAS

THE REBELS' RECORD WHEN		
Category	Overall	SEC
Overall Home	18-12 13-7	3-6 2-4
Away	4-5	1-2
Neutral	1-0	0-0
vs. Ranked teams	4-6	3-6
Day games	9-6	1-4
Night (5 p.m. or later) games	9-6	2-2
L. Estancia	C 4	0.0
In February In March	6-4 12-7	0-0 3-6
In April	0-1	0-0
In May	0-0	0-0
In June	0-0	0-0
vs. Left-handed starters	3-6	0-2
vs. Right-handed starters	16-5	3-4
One-run games	2-0	0-0
Two-run games	1-3	0-2
5+ run games	15-8	2-4
In extra innings	1-0	0-0
Shutouts	0-0	0-0
Scoring first	11-4	2-1
Scoring in 1st inning	10-3	2-1
Scoring 0-2 runs	0-4	0-2
Scoring 3-5 runs	5-6	1-3
Scoring 6-9 runs	4-2	1-1
Scoring 10 or more runs	9-0	1-0
Leading after six innings	13-0	3-0
Tied after six innings	2-0	0-0
Trailing after six innings	0-12	0-6
Leading after seven innings	15-0	2-0
Tied after seven innings	3-0	1-0
Trailing after seven innings	0-12	0-6
Leading after eight innings Tied after eight innings	11-0 1-1	2-0 0-0
Trailing after eight innings	2-8	1-4
fraining after eight innings	2-0	1-4
Outhitting the opponent	15-2	3-1
Outhit by the opponent	2-9	0-5
Same number of hits as opponent	1-1	0-0
Hitting a home run	14-8	2-4
Not hitting a home run	4-5	1-2
Allowing a home run	7-10	2-6
Not allowing a home run	11-2	1-0
Making no errors	6-5	1-2
Making one error	9-3	2-2
Making two or more errors	3-4	0-2
Opponent makes no errors	8-5	1-2
Opponent makes one error	4-5	2-4
Opponent makes two or more errors	7-2	0-0
In navy jerseys	2-2	0-0
In red jerseys	4-3	2-2
In pinstripe jerseys	8-2	0-0
In powder blue jerseys	2-3	0-3
In cream jerseys	2-2	1-1

— Ole Miss

walks come out to 17,640 total feet or 3.34 miles of free bases.

Jackson Ross is ninth in the NCAA and leads the SEC with 31 total walks himself. He is averaging 1.03 walks per game.

During their series against High Point, the Rebels set a new single-game program record for walks with 19 in game three.

BOMB SQUAD

The Rebels hit 10 home runs in their three-game series against High Point, doing something that has only been done once before in the Mike Bianco Era. The last time an Ole Miss team hit 10 or more home runs in a three-game series was in 2020 against Princeton just before the season was canceled due to the COVID-19 pandemic. Prior to 2020, the feat had not been accomplished since 1998.

POWER CYCLE

In their 25-2 win over High Point, the Rebels accomplished the incredibly rare feat of completing the home run cycle in just the first inning. Ethan Groff led off the inning with a solo home run followed by a grand slam by Will Furniss. With one out in the inning, Reagan Burford hit a two-RBI home run and then Jackson Ross completed the cycle with a two-out, three-RBI shot five batters later.

RUNNING AWAY WITH IT

Ole Miss scored 25 runs against High Point in the series finale, falling just three runs short of the single-game record set in 1989. Their 25 runs were the most scored in one game since March 20, 2019 against Arkansas-Pine Bluff (W, 25-0). It was just the sixth time in the last six seasons that the Rebels have broken the 20-run mark in a game.

They scored 11 runs in just the first inning of play, the most in a single inning since April 26, 2018 against LSU. In total, 15 hitters came to the plate, seven had hits in the inning, five drew walks, and five drove in runs.

WELCOME TO THE SHOW

Eight freshmen made their collegiate debut over the Rebels' opening weekend in Hawaii. Trenton Lyons, Drew Markle and Campbell Smithwick all tallied their first career hits at the plate. Seth Farni and Brayden Randle also saw action as pinch hitters for Ole Miss. On the mound, Patrick Galle, Wes Mendes and Austin Simmons combined for 4.1 innings without surrendering a hit. Mendes struck out four batters in 3.0 innings of work, picking up the save in Saturday's victory over the Rainbow Warriors. Simmons, a standout dual-sport athlete with the Ole Miss football team, pitched a perfect inning, striking out two of the three batters he faced.

ALL-AMERICAN IN THE OUTFIELD

Treyson Hughes was named a 2024 Preseason All-American by the NCBWA, making the Third Team in the outfield.

Hughes is a junior transfer who played his first two seasons at Mercer where he played in 115 games for the Bears. The Georgia native boasts a career .352 batting average with 105 total RBI and 127 runs scored over two seasons.

Last season, he hit .387 and set a new single-season runs scored record at Mercer, crossing the plate 74 times in 58 games. Hughes led the Southern Conference in on-base percentage and runs scored, earning 2023 First Team All-SoCon and SoCon All-Tournament team honors.

BIG MAL IS BACK

Josh Mallitz was named to the 2024 Stopper of the Year Watch List, opening the season among the nation's best in the bullpen.

Malllitz returns to the mound this season after sitting out the entirety of the 2023 season recovering from injury.

In 2022, the Florida native was an integral part of the team's national championship run, posting a 1.45 ERA

WEEK 8 | AT ARKANSAS

REBELS IN THE SEC/NCAA							
TEAM	VALUE		NCAA				
Base on Balls	181	3	3				
Doubles	34	14	229				
Earned Run Average	4.99	11	81				
Hits	234	8	88				
Hits Allowed Per Nine Innings	8.59	11	61				
Home Runs	42	8	27				
Home Runs Per Game	1.62	8	34				
On Base Percentage	.423	7	41				
Runs	202	7	47				
Sacrifice Flies	21	1	2				
Scoring	7.8	9	71				
Shutouts							
Slugging Percentage	.492	9	52				
Stolen Bases	37	4	72				
Strikeout-to-Walk Ratio	2.50	10	39				
Strikeouts Per Nine Innings	11.3	4	9				
Triples	6	6	78				
WHIP	1.46	11	77				
W/L Percentage	.692	10	46				
Walks Allowed Per Nine Innings	4.54	12	108				
INDIVIDUAL							
J. Ross: Base on Balls	28	1	7				
J. Ross: Base on Balls Per Game	1.08	1	28				
A. Fischer: Home Runs	11	8	21				
A. Fischer: Home Runs Per Game	0.44	10	34				
E. Lege: Sac Flies	4	1	18				
T. Hughes: Sac Flies	4	1	18				
C. Spencer: Saves	5	1	7				
A. Fischer: Slugging %	.800	9	32				
A. Fischer: Total Bases	72	9	36				
E. Lege: Toughest to Strikeout	17.0	1	14				
A. Fischer: Triples	2	2	65				

RANKINGS ROUNDUP																	
	Preseason	1	2	3	4	5	6	7	8	9	10	11	12	13	14	15	Final
Baseball America							17	22									
D1Baseball							RV										
NCBWA							RV	RV									
Perfect Game																	
USA Today							RV										



over 31 innings of work. He held opponents to a .171 batting average while racking up 48 strikeouts.

Mallitz made five appearances during the team's postseason run, allowing just one run while striking out 18 over 10.2 innings. In game one of the College World Series Final, Mallitz worked two innings and struck out four Sooners.

TRANSFER TO THE SIP

D1Baseball ranked Ole Miss' 2024 transfer class the No. 7 class in the country and No. 5 in the SEC back in January. Five new Rebels were ranked in the top-70 in the publication's 2024 Impact Transfer rankings including Treyson Hughes (No. 11), Andrew Fischer (No. 17), and Luke Hill (No. 20) who were all ranked in the top 20.

Jackson Ross and Kyler Carmack were also included on the list at No. 25 and No. 65 respectfully.

WHAT SOPHOMORE SLUMP?

Ole Miss has five sophomores ranked in D1Baseball's Top-100 2025 MLB Draft Prospects, something that no other program in the country can claim.

JT Quinn leads the way coming in at No. 27, followed by Luke Hill (No. 38), Andrew Fischer (No. 40), Grayson Saunier (No. 57), and Liam Doyle (No. 91).

YOUNG GUNS

220.2 innings (48 percent) of Ole Miss' innings on the mound in 2023 were thrown by freshmen. Seven freshmen pitched at least seven innings and five pitched 25 or more innings. JT Quinn lead the youngsters with 55.1 innings worked, followed by Grayson Saunier who pitched 46.

Both Quinn and Saunier, along with Brayden Jones, Sam Tookoian, and Mason Morris return to the staff this season and will play integral parts on the Rebels' pitching staff.

MISSISSIPPI MADE

Of the 44 players on Ole Miss' roster in 2024, 17 of

(No Miss

THE LAST TIME..

Ole Miss	
Shut out an Opponent	February 18, 2023 vs. Delaware, (W, 10-0, 8 inn.)
Completed a three-game sweep	March 8-10, 2024 vs. Morehead State (W, 10-3, 13-1 (7), 6-5)
	May 13-15 2022 at LSU (W, 5-3, 11-1, 8-5)
Scored 15+ Runs	February 25, 2024 vs. High Point (W, 25-2)
Scored 20+ Runs	February 25, 2024 vs. High Point (W, 25-2)
Scored 25+ Runs	February 25, 2024 vs. High Point (W, 25-2)
Scored 9 runs in one inning	February 25, 2024 vs. High Point (1st inning, 11 runs, W, 25-2)
Scored 10 runs in one inning	February 25, 2024 vs. High Point (1st inning, 11 runs, W, 25-2)
Had 20+ Hits	June 2, 2019 vs. Jacksonville State (W, 19-4, 20 hits)
Hit 2+ home runs in one inning	March 16, 2024 vs. South Carolina (A. Fischer, E. Lege, 8th inning)
Defeated a No. 1 ranked team	April 10, 2021 vs. #1 Arkansas (W, 13-6)
Defeated a Top 5 ranked team	April 7, 2023 vs. #5 Arkansas (W, 7-4)
Defeated a Top 10 ranked team	March 23, 2024 vs. #7 Tennessee (W, 8-5)
Won a series over a Top 5 ranked team	
Won a series over Top 10 ranked team	
Every starter recorded at least one hit, one RBI and on	e run April 21, 2015 vs. Central Arkansas (W, 18-4)
Had a walk-off victory	April 30, 2023 vs. Georgia (W, 8-7, 9 inn.)
Rallied from a 5-run deficit for a victory	May 2, 2023 vs. Little Rock (Trailed 7-2, Won 12-10)
Rallied in the ninth for a victory	March 23, 2024 at #7 Tennessee (Trailed 4-5, Won 8-5)

A Rebel

7110001	
Hit two home runs in a game	Andrew Fischer, March 23, 2024 at Tennessee (2) Nick Fortes, May 2, 2017 vs. ULM (6th inning)
Hit two home runs in the same inning	Nick Fortes, May 2, 2017 vs. ULM (6th inning)
Hit three home runs in a game	Andrew Fischer, March 16, 2024 vs. South Carolina (3)
Hit a grand slam	Calvin Harris, May 6, 2023 at Missouri
Teammates hit a grand slam in the same game	Kevin Graham and Tim Elko, March 2, 2022 vs. ULM
Hit a lead-off home run to begin the game	Ethan Groff, February 25, 2024 vs. High Point Judd Utermark, March 24, 2024 at Tennessee
Hit a pinch-hit home run	Judd Utermark, March 24, 2024 at Tennessee
Had five hits in a game	
Had six hits in a game	
Had six RBI in a game	Calvin Harris, May 6, 2023 at Missouri (10)
Had eight RBI in a game	Calvin Harris, May 6, 2023 at Missouri (10)
Had 10 RBI in a game	
Hit back-to-back HRs	Ethan Groff & Andrew Fischer, March 16, 2024 vs. South Carolina
Had a walk-off hit/plate appearance	TJ McCants, April 30, 2023 vs. Georgia (W. 8-7)
Hit a walk-off HR	Kemp Alderman, March 11, 2023 vs. Purdue (W, 7-6)
Struck out 10 hitters in a game	Liam Doyle, March 23, 2024 at Tennessee (10)
Struck out 10 hitters in his debut	Will Ethridge, Feb. 21, 2017 vs. Arkansas State
Reliever recorded at least 10 strikeouts	
Threw a nine-inning complete game	Dylan DeLucia, June 23, 2022 vs. Arkansas (W, 2-0)
Threw a perfect game	None
Threw a no-hitterDoug Nikha	zy, Drew McDaniel and Jackson Kimbrell, Feb. 21, 2020 vs. Xavier (W, 13-0)
Threw a two-hitter Gunr	nar Hoglund, Austin Miller and Cole Baker, Feb. 22, 2020 vs. Xavier (W, 9-0)
	5

•

WEEK 8 | AT ARKANSAS

REBEL RECOGNITION

KYLER CARMACK

D1Baseball 2024 Impact Transfer (65)

LIAM DOYLE

- Perfect Game Top-100 Sophomores (84)
- D1 Baseball Top-100 2025 MLB Draft Prospects (91)

HUNTER ELLIOTT

• D1 Baseball Top-200 2024 MLB Draft Prospects (134)

ANDREW FISCHER

- D1Baseball 2024 Impact Transfer (17)
- Perfect Game Top-100 Sophomores (33)
- D1 Baseball Top-100 2025 MLB Draft Prospects (40)

LUKE HILL

- D1Baseball 2024 Impact Transfer (20)
- Perfect Game Top-100 Sophomores (51)
- D1 Baseball Top-100 2025 MLB Draft Prospects (38)

TREYSON HUGHES

- D1Baseball 2024 Impact Transfer (11)
- NCBWA Preseason All-America Third Team
- D1 Baseball Top-200 2024 MLB Draft Prospects (190)

JOSH MALLITZ

• 2024 Stopper of the Year Watch List

WES MENDES

Perfect Game Top-75 Freshmen (25)

JT QUINN

- Perfect Game Top-100 Sophomores (13)
- D1 Baseball Top-100 2025 MLB Draft Prospects (27)

XAVIER RIVAS

D1 Baseball Top-200 2024 MLB Draft Prospects (196)

JACKSON ROSS

• D1Baseball 2024 Impact Transfer (25)

GRAYSON SAUNIER

- Perfect Game Top-100 Sophomores (44)
- D1 Baseball Top-100 2025 MLB Draft Prospects (57)

CAMPBELL SMITHWICK

• Perfect Game Top-75 Freshmen (18)

WEEK 8 | AT ARKANSAS

them hail from the state of Mississippi (38.6 percent).	AROUND THE SEC
Overall, 16 different states are represented on the	SEC STANDINGS
roster, ranging from California to New Hampshire.	(Week 8)
REBS ON THE NATIONAL STAGE	East SEC Pct. Overall Pct. Last 10 Streak
	Kentucky 8-1 .889 24-4 .857 9-1 W5
The Rebels are scheduled to appear on SEC Network	Florida 6-3 .667 16-11 .593 5-5 W1 Vanderbilt 6-3 .667 23-6 .793 7-3 W4
eight times, ESPNU twice, and ESPN2 once during the	Vanderbilt 6-3 .667 23-6 .793 7-3 W4 South Carolina 5-4 .556 21-7 .750 7-3 W1
2024 campaign. Ole Miss' first game on national TV	Tennessee 5-4 .556 24-5 .828 6-4 W2
will be March 16 as they host South Carolina for game	Georgia 4-5 .444 22-6 .786 5-5 L2
two of their three game series. The Rebels can then	Missouri 1-8 .111 10-18 .357 1-9 L5
be seen on the national stage five times in April and	
five times in May.	West SEC Pct. Overall Pct. Last 10 Streak Arkansas 8-1 .889 23-3 .885 9-1 W4
	Arkansas 8-1 .889 23-3 .885 9-1 W4 Texas A&M 6-3 .667 25-3 .893 8-2 W5
National TV Games	Alabama 4-5 .444 21-7 .750 6-4 L1
	Mississippi State 4-5 .444 19-10 .655 5-5 L1
March 16 vs. South Carolina (1 p.m. CT) — SEC	Ole Miss 3-6 .333 18-11 .621 4-6 L3
Network	LSU 2-7 .222 20-10 .667 3-7 L4
April 4 at Arkansas (6 p.m. CT) — SEC Network	Auburn 1-8 .111 16-11 .593 3-7 L3
April 12 vs. Mississippi State (7 p.m. CT) — SEC	PLAYER OF THE WEEK
Network	Week 1 Slate Alford, Georgia Hayden Travinski, LSU
April 13 vs. Mississippi State (7:30 p.m. CT) – ESPN2	Week 2 Charlie Condon, Georgia
April 25 vs. Alabama (6:30 p.m. CT) — ESPNU	Week 3 Billy Amick, Tennessee Week 4 Dakota Jordan, Mississippi State
April 27 vs. Alabama (2 p.m. CT) — SEC Network	Charlie Condon, Georgia
May 1 vs. Mississippi State (Governor's Cup) (6 p.m.	Week 5 Alan Espinal, Vanderbilt Week 6 Corey Collins, Georgia
	Week 7 Braden Montgomery, Texas A&M
CT) — ESPNU	PITCHER OF THE WEEK
May 4 at Auburn (7 p.m. CT) — SEC Network	Week 1 Carson Myers, Auburn AJ Causey, Tennessee
May 5 at Auburn (3 p.m. CT) — SEC Network	Week 2 Hagen Smith, Arkansas
May 10 vs. Texas A&M (7:30 p.m. CT) — SEC Network	Week 3 Luke Holman, LSU Jac Caglianone, Florida
May 12 vs. Texas A&M (5 p.m. CT) — SEC Network	Week 4 Devin Futrell, Vanderbilt
	Week 5 Brandon Neely, Florida Week 6 Hagen Smith, Arkansas
	Justin Lampkin, Texas A&M
	Week 7 Bryce Cunningham, Vanderbilt

MISCELLANEOUS STAT	S

Multiple Hit Cames	2	3	4	5†	Tatal
3 Andrew Fischer	7	3	-	-	1D
9 Ethan Lege	6	4	-	-	1D
10 Ethan Groff	5	4	-	-	9
20 Jackson Ross	7	2	-	-	9
1 Treyson Hughes	- 4	2	-	-	6
7 Luke Hill	4	1	-	-	5
8 Bo Gatlin	3	-	-	-	3
6 Reagan Burford	3	-	-	-	3
14 Brayden Randle	1	1	-	-	2
35 Will Furniss	2	-	-	-	2
27 Judd Utermark	-	1	-	-	1
12 Campbell Smithwic	1	-	-	-	1
34 Eli Berch	-	1	-	-	1
TEAM	43	19	D	D	62

Hitting Streaks	Longest	Correct
10 Ethan Groff	8	1
20 Jackson Ross	8	1
7 Luke Hill	7	-
3 Andrew Fischer	6	-
1 Treyson Hughes	6	1
9 Ethan Lege	5	2
14 Brayden Randle	4	-
27 Judd Utermark	4	4
35 Will Furniss	Э	-
8 Bo Gatlin	Э	-
34 Eli Berch	Э	-
12 Campbell Smithwic	Э	2
24 Trenton Lyons	2	2
6 Reagan Burford	2	-
16 Drew Maride	1	-
4 Seth Farni	1	-

Multiple RBI Carnes	2	Э	4	5+	Total
3 Andrew Fischer	6	-	1	2	9
9 Ethan Lege	6	З	-	-	9
20 Jackson Ress	5	2	-	1	8
1 Treyson Hughes	6	1	-	-	7
10 Ethan Groff	- 4	1	-	-	5
14 Brayden Randle	Э	-	-	-	Э
7 Luke Hill	2	1	-	-	Э
35 Will Furniss	1	1	-	1	Э
6 Reagan Burford	1	1	-	-	2
27 Judd Utermark	1	-	-	-	1
8 Bo Gatlin	-	1	-	-	1
TEAM	35	11	1	- 4	51

Reached Base Streaks	Longest	Current
20 Jackson Ress	20	7
10 Ethan Groff	18	1
3 Andrew Fischer	15	-
7 Luke Hill	13	-
27 Judd Utermark	13	13
9 Bihan Lege	12	12
14 Brayden Randle	10	-
1 Treyson Hughes	9	1
12 Campbell Smithwic	В	2
35 Will Furniss	7	2
8 Bo Gatlin	6	-
6 Reagan Burford	6	-
24 Trenton Lyons	4	2
34 Ei Berch	3	-
16 Drew Marke	2	-
4 Seth Fami	1	-
17 John Kramer	1	-

Bryce Cunningham, Vanderbilt FRESHMAN OF THE WEEK Justin Lebron, Alabama

	FRESHPIAN OF THE WEEK
Week 1	Justin Lebron, Alabama
Week 2	Colin Fisher, Arkansas
	Liam Peterson, Florida
Week 3	Camden Kozeal, Vanderbilt
Week 4	Dean Curley, Tennessee
Week 5	Nolan Stevens, Mississippi State
Week 6	Tyler Pitzer, South Carolina
Week 7	Luke McNeillie, Florida

MIKE BIANCO

Ole Miss named Mike Bianco head coach of the Rebel baseball program on June 7, 2000. Since then, Bianco has become the winningest coach in program history, led the Rebels to the only national championship in program history and established Ole Miss as one of the premier programs in college baseball.

In 23 seasons leading the program, Bianco has delivered 18 postseason appearances, including eight Super Regional berths and a pair of trips to the College World Series. He has racked up 879 victories, holding a 879-514-1 (.631) record. Those wins are the most in Rebel baseball history and rank second all-time among coaches in the SEC. He also stands as the winningest and longestactive coach in the SEC among the sports of baseball, men's basketball and football. The Rebels have reached the 30-win plateau in all but one of Bianco's 22 full Rebels don't rebuild under Bianco—they reload.

To become the all-time winningest coach in Ole Miss history, Bianco passed Rebel legend Jake Gibbs with his 486th win on March 9, 2013, against Lipscomb in nonconference action. When his Rebels defeated Texas A&M 13-3 on Friday, April 26, Bianco won his 739th game as the head coach in Oxford, moving him to third all-time in SEC history ahead of South Carolina's Ray Tanner.

A road SEC win at Texas A&M on May 8, 2021 gave Bianco 900 for his career, including 800 in a Rebel uniform to become one of 16 active head coaches with 900 career victories and one of just two in the SEC alongside LSU's Paul Mainieri and Arkansas' Dave Van Horn. The SEC's winningest active coach joined Ron Polk and Skip Bertman as the only coaches in conference bictory with 800 wins as the only coaches in conference history with 800 wins.

The winning tradition has led to a wealth of success in the nation's strongest baseball conference. Under Bianco, the Rebels have won four SEC Western Division titles, two SEC Tournament titles and one SEC regular-season championship, coming in 2009. Ole Miss captured the SEC Tournament title in 2006 and again in 2018. The Rebels also won the SEC West crown in 2018, becoming just the second in program history to win both a divisional and tournament title in the same season.

National Champion Rebels

In a career that has been filled with memorable seasons, the pinnacle without a doubt came during the 2022 campaign. Once sitting at 7-14 in the SEC and left for dead by fans and media across the country, Bianco's Rebels responded with one of the most miraculous turnarounds in college baseball history to not only right the ship, but finish on top.

Ole Miss finished 7-2 over its last three SEC series, including its first-ever sweep over LSU in Baton Rouge, to bolster its resume and ultimately garner the very last bid into the NCAA Tournament.

Despite Rebel captain Tim Elko's warning of "don't let the Rebs get hot," the college baseball world did just that. Once in the postseason, the Rebels never looked back, cruising through three-straight wins to claim the Coral Gables Regional and topping Southern Miss in the Hattiesburg Super Regional to advance to Omaha for the second time under Bianco.

Even at the College World Series, the Rebels couldn't be cooled down as Ole Miss defeated Auburn and took down Arkansas twice to advance to the championship series against Oklahoma. After Bianco's bunch eased bast the Sooners in game one, an eighth-inning rally sealed the deal, securing the program's first national championship.

Following the triumphant season, the longtime Rebel skipper was tabbed the National Coach of the Year by D1Baseball, USA Baseball, the ABCA, and Collegiate Baseball. It was the second season in which Bianco was named the national coach of the year, receiving the honor from Collegiate Baseball after leading Ole Miss to a 16-1 start to the 2020 season prior to the halting of play due to the COVID-19 pandemic.

MLB Rebs

The excellence on the field has not gone unnoticed over the past 22 seasons under Bianco. The Rebels have seen 126 Major League Baseball draft picks in that time, including a combined 27 in the past five seasons.

At least three Rebels have been selected in each of the past 18 full seasons of the Bianco Era. Prior to Bianco's arrival, Ole Miss eclipsed four draftees just three times.

In the Bianco Era, Rebel pitchers have accounted for 71 selections in the MLB Draft, including three first-rounders. Drew Pomeranz was selected fifth overall in 2010, becoming the highest-selected Rebel ever, part of a class becoming the highest-selected Kebel ever, part of a class that featured five Ole Miss pitchers taken in the top 100 picks. Ryan Rolison joined Pomeranz as a first-round selection in 2018 when he was taken 22nd overall by the Colorado Rockies. Gunnar Hoglund became the third Rebel pitcher coached by Bianco selected in the first round, earning the No. 19 pick from the Toronto Blue Jays.

Bianco has also tutored 19 catchers who have gone on to sign professional contracts. In 2018 and 2019, three Rebels were drafted as catchers in the top six rounds. Nick Fortes signed with the Miami Marlins after they chose him in the fourth round in 2018, while Thomas Dillard (5th Round - Milwaukee Brewers) and Cooper Johnson (6th Round - Detroit Tigers) were quickly taken off the board in 2019. Hayden Dunhurst added to the recent run of Rebel backstops drafted highly in 2022, being selected in the sixth round by the Kansas City Royals.

In his 28 years as either an assistant or head coach at Northwestern State, LSU, McNeese State and Ole Miss, Bianco has coached 166 players who have gone on to sign professional contracts. Among those 166 players, 32 have made Major League rosters, including 21 Rebels in the past 22 seasons.

TJ. Beam (New York Yankees) was the first player from the Bianco Era to be called up in 2006, followed by Seth Smith (Colorado) in 2007 and Matt Tolbert (Minnesota) in 2008. Chris Coghlan (Florida) was named the 2009 National League Rookie of the Year, while Matt Maloney (Cincinnal) made his MLB debut that same season. Alex Presley (Pittsburgh) became the sixth Bianco-coached Rebel to get the call to the majors in 2010.

Right-hander Lance Lynn (St. Louis), shortstop Zack Cozart (Cincinnati) and left-hander Drew Pomeranz Cozart (Cincinnati) and left-hander' Drew Pomeranz (Colorado) became the next crop of player to make their Major League debuts, getting the call to the big leagues in 2011. Those call ups gave the Rebels eight players active in the Majors in the 2011 season, the second most of any Southeastern Conference team that season. Seven players appeared on Major League rosters in the 2013 season, including the call up of right-hander Phillip Irwin (Pittsburgh) that year. Right-hander Aaron Barrett (Washington) made his Major League debut on March 31, 2014.

Matt Tracy was called up to the big leagues by the New York Yankees, April 11, 2015, and made his debut later that day Just over one month later, another former Rebel pitcher made his Major League debut as David Goforth began pitching out of the bullpen for the Milwaukee Brewers. In 2016, Mike Mayers (St. Louis) became the 14th Bianco-coached Rebel to see his big league dream come true, earning a start for the Cardinals against the Los Angeles Dodgers on Sunday Night Baseball

Johnny Bench Award winner Stuart Turner saw his dream



	OLIMITOLL, I LA.
ALMA MATER	LSU, 1989
CAREER RECORD	997-597-1 (27 SEASONS)
OLE MISS RECORD	897-526-1 (24 SEASONS)

come true when he made the Cincinnati Reds roster to start the 2017 season. Less than a month into the season, the Oakland Athletics called up Bobby Wahl as the next Rebel to make his MLB debut. Braxton Lee earned MLB Reb when he earned a spot on the 2018 Opening Day roster for the Miami Marlins. Two more Rebels added Ellis (Kansas City) and Jacob Waguespack (Toronto) toed the rubber in the bigs and former backstop Nick Fortes reached the majors in 2021, clobbering a home run in his debut with the Marlins. Chad Smith became the latest Rebel to make it to the "big leagues" in 2022, debuting for the Colorado Rockies.

Award-Winning Rebels On the field, Bianco has established a tradition of developing some of the nation's top players, as the Rebels have seen a combined 92 selections to All-America and Freshman All-America teams over the past 22 seasons.

Three Rebels received All-American nods during Ole Miss' national championship campaign in 2022. College World Series Most Outstanding Player Dylan DeLucia was named a Third Team All-American by Baseball America, while three-time Rebel captain Tim Elko landed on the NCBWA's Third Team All America anuad Deakin buttor hunter Elliot Third Team All-America squad. Rookie hurler Hunter Elliott received three different Freshman All-American designations, receiving plaudits from Collegiate Baseball, Perfect Game and D1Baseball.

During the 2021 campaign, Doug Nikhazy became the



program's fourth two-time All-American and its third unanimous All-American. Taylor Broadway and Jacob Gonzalez joined Nikhazy on the All-American teams, Gonzalez being just the second true freshman in program history, alongside Stephen Head, to be named an All-American. Gonzalez was also tabbed as a freshman All-American along with TJ McCants, giving Ole Miss two or more Freshman All-Americans for six consecutive seasons, a total of 14 in that span a total of 14 in that span.

Ole Miss also became the first school to produce two different finalists for the Johnny Bench Award in consecutive seasons when Stuart Turner and Will Allen were named as finalists in 2013 and 2014, respectively. Turner claimed the award in 2013, becoming the first catcher in program history to be tabbed as the national catcher of the year. Nick Fortes and Hayden Dunhurst carried on the tradition in 2018 and 2021, earning Johnny Bench Award semifinalist nods.

Grae Kessinger added to the award-winning tradition in 2019. The Rebel legacy was named the Brooks Wallace Award Winner, given annually to the nation's top shortstop, becoming the first player in program history to win the award.

Another Rebel shortstop made history in 2021 when Jacob Gonzalez became the program's first National Freshman of the Year, bestowed by D1Baseball.

The Rebels have totaled 73 All-SEC nods under Bianco. Most recently, Gonzalez was the shortstop selection on the All-SEC First Team, while Elko's final collegiate season landed him on the All-SEC Second Team. Giving opposing hitters problems from the left side all season long, Hunter Elliott earned a Freshman All-SEC nod.

Bianco's Rebels have brought home a number of awards from the league office as well, including Stephen Head's SEC Player of the Year laurel in 2004, Drew Pomeranz earning SEC Pitcher of the Year honors in 2010 and the Rebels' trio of SEC Freshman of the Year winners: Seth Smith in 2002, Head in 2003 and Jordan Henry in 2007. In 2021, Tim Elko became the program's first SEC Scholar-Athlete of the Year.

Bianco has also coached five C Spire Ferriss Trophy winners, given annually to the best college baseball player in Mississippi. Head won it in 2004, followed by Brian Pettway in 2005, Scott Bittle in 2008, Pomeranz in 2010 and Auston Bousfield in 2014.

The Rebels have also celebrated great academic success under Bianco. Five of his Rebels have been named CoSIDA Academic All-District. The SEC's First-Year Academic Honor Roll has included 93 Bianco-coached Rebels, while 251 student-athletes have been selected to the SEC Academic Honor Roll.

National Treasure

Bianco's on-field accomplishments have been recognized nationally, as the Rebel skipper was tapped as the manager of the USA Collegiate National Team before the start of the 2022 season. Under Bianco, the boys in Red, White and Blue earned the Bronze Medal at Honkbalweek in Haarlem, Netherlands.

Three Rebel players joined Bianco on the Collegiate National Team, with Jacob Gonzalez and Hunter Elliott making the travel squad that competed in The Netherlands and Mason Nichols earning a spot on the initial Collegiate National Team training camp roster that competed in the Stars vs. Stripes intrasquad series in North Carolina.

Ole Miss has a strong history with Team USA. 12 Rebels have competed internationally for USA Baseball in the Bianco Era. Seth Smith and Stephen Head both competed for the 2003 edition of the Collegiate National Team. Zack Cozart made the national squad in 2006, and Cody Satterwhite and Lance Lynn kept that going in 2007.

Drew Pomeranz became the sixth Rebel to sport the American flag uniform in 2009, followed by Bobby Wahl in 2012 and Dallas Woolfolk in 2017. Parker Caracci carried on the tradition in 2018, earning a spot on the Team USA roster, where he posted a perfect 0.00 ERA with two saves and opposing batting average of .094 in 9.2 innings of work. Doug Nikhazy made it three straight seasons with a Rebel arm wearing the Stars and Stripes, earning a spot on the 24-man roster for the 2019 summer.

Top Recruiter

Not only have fans and the media covering college baseball noticed Ole Miss' resurgence under Bianco, some of the top talent in the country is also taking a close look at the Rebels.

Seventeen of Bianco's 22 recruiting classes at Ole Miss have garnered top-20 national rankings, including 10 that have placed in the top-10. His first recruiting class was rated as one of the nation's 10 best by both Collegiate Baseball and Baseball America, including a No. 6 ranking by Collegiate Baseball.

The 2003 recruiting class was ranked No. 10 by Collegiate Baseball, while the 2011 class was ranked third nationally by Collegiate Baseball and fifth by Baseball America. It marked the first top-5 recruiting class for Bianco at Ole Miss. In the fall of 2016, Rebel Baseball earned the No. 1 ranking in national recruiting rankings by both Baseball America and D1Baseball.com. The top ranking was the first No. 1 recruiting class in the history of not only the baseball program but all of Ole Miss athletics.

Just when that 2016 class cycled through, the Rebels reloaded with another elite class. The 2019 Ole Miss class ranked No. 2 in the nation, highlighted by four prospects who were taken in the MLB Draft but chose instead to play in Oxford. The 2019 group included four of Perfect Game's top 50 prospects—the only class in the country of its kind. Bianco brought in another top-five class in 2022 with Perfect Game's No. 4 ranked recruiting class.

Foundation of Success

Bianco's winning ways can be traced back to his playing days. After spending two seasons at Indian River (Fla.) Community College, he played two seasons for Skip Bertman at perennial national-power LSU in 1988 and 1989. He was the starting catcher and team captain for the Tigers' 1989 team that finished third at the College World Series in Omaha, Nebraska. He homered in LSU's 6-3 win over Miami (Fla.) in the 1989 CWS to help advance the Tigers to the semifinals.

While working behind the plate for LSU, Bianco caught major league pitchers Ben McDonald, Russ Springer, Curtis Leskanic, John O'Donoghue, Chad Ogea and Paul Byrd.

His time behind the plate as a player would later benefit him as he served as LSU's pitching coach during three World Series championship teams in the 1990s. Bianco also worked with the pitchers during his three years as head coach at McNeese State, and continues to serve in that same capacity with the Rebels.

Omaha Experience Following his playing career, he joined Jim Wells' (former head coach at Alabama) coaching staff at Northwestern State, where he served two seasons from 1991-1992 as a graduate assistant. He helped coach Northwestern State to a 1991 Southland Conference (SLC) championship and an appearance in the 1991 NCAA South I Regional.

He then returned to Baton Rouge where he joined Bertman's staff at LSU. In five seasons at LSU (1993-1997), the Tigers advanced to the College World Series four times and claimed three national championships. LSU also won three Southeastern Conference crowns and two SEC Tournament titles in that five-year span.

After the Tigers' 1997 College World Series title run, Bianco was named the head coach at McNeese State in July of that year.

Bianco Earns Head Coaching Experience

After seven seasons as an assistant at Northwestern (La.) State and LSU, Bianco received his first head coaching opportunity, taking over the reins of McNeese State.

He quickly displayed his abilities to develop a competitive program. In his first season with the Cowboys in 1998, he engineered an 11-game improvement from 1997, posting a 30-26 record - the first of three 30-win seasons. The

OleMiss -

1998 season also saw the Cowboys rise to third in the conference standings and qualify for the SLC Tournament.

Following a 31-25 campaign in 1999, Bianco's 2000 team produced one of the most successful seasons in McNeese State history. The Cowboys finished 39-20, including winning a school-record 20 SLC games en route to claiming their first conference title since 1988, and making their third-ever appearance in the NCAA Regionals. In recognition, Bianco was named the SLC's Coach of the Year

Bianco's 2000 McNeese State team raked in the individual postseason awards. Four Cowboys were named to the SLC's first team, including the conference's Hitter and Newcomer of the Year in Chris Williamson, and the SLC's Pitcher of the Year in Chris Howay.

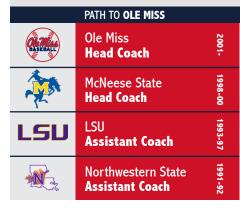
Power hitting was the Cowboys' trademark under Bianco, as they hit 212 home runs in his three seasons, including a school-record 81 in 1999. His 2000 team batted .305 and set a new school standard for hits in a season with 600.

Personal Background

Bianco, 55, was born May 3, 1967, and is a native of Seminole, Florida. He is married to the former Camille Marguette, and the couple has five children: sons, Michael, Benjamin, Andrew and Samuel, and one daughter, Catherine.

Bianco was inducted into the Indian River Community College Hall of Fame in 2003. He was also named to the All-Alex Box Omaha Era Team by LSU in 2008. In 2010, Bianco was inducted into the Seminole High School Hall of Fame.

	YEAR-	BY-YEAR	RECORD	
Year	School	W-L	Conf.	NCAA
1998	McNeese State	30-26		
1999	McNeese State	31-25		
2000	McNeese State			Regional
2001	Ole Miss	39-23-1	17-13	Regional
2002	Ole Miss	37-19	14-16	
2003	Ole Miss	35-27	17-13	Regional
2004	Ole Miss	39-21	18-12	Regional
2005	Ole Miss	48-20	18-12	Super Regional
2006	Ole Miss	44-22	17-13	Super Regional
2007	Ole Miss	40-25	16-14	Super Regional
2008	Ole Miss	39-26	15-15	Regional
2009	Ole Miss	44-20	20-10	Super Regional
2010	Ole Miss	39-24	16-14	Regional
2011	Ole Miss	30-25	13-17	
2012	Ole Miss	37-26	14-16	Regional
2013	Ole Miss	38-24	15-15	Regional
2014	Ole Miss	48-21	19-11	CWS
2015	Ole Miss	30-28	15-14	Regional
2016	Ole Miss	43-19	18-12	Regional
2017	Ole Miss	32-25	14-16	
2018	Ole Miss	48-17	18-12	Regional
2019	Ole Miss	41-27	16-14	Super Regional
2020	Ole Miss	16-1	0-0	N/A
2021	Ole Miss	44-20	18-12	Super Regional
2022	Ole Miss	42-23	14-16	National Champ
2023	Ole Miss	25-29	6-24	
2024	Ole Miss	18-12	3-6	
Total	26 Seasons	997-597-1	352-31/	



WEEK 8 | AT ARKANSAS



										IIU	unes	UANLLN	SIMI	ง											
Year	Avg.	GP	GS	AB	R	H	2 B	3B	HR	RBI	TB	SLG%	BB	HBP	SO	GDP	OB %	SF	SH	SB	ATT	PO	A	E	FLD%
2022	.317	57	57	224	53	71	12	2	14	53	129	.576	28	5	44	3	.403	1	2	5	5	95	3	4	.961
2023	.387	58	58	222	74	86	15	0	11	52	134	.604	47	7	35	5	.504	2	1	9	11	133	5	1	.993
2024	.271	28	26	96	17	26	3	1	0	19	31	.323	10	2	19	1	.339	4	0	4	5	44	4	2	.960
TOTAL	.338	143	141	543	144	183	30	3	25	124	294	.542	85	14	98	9	.435	7	3	18	21	272	12	7	.976




JR RHP PEARL, MI	
SEASON HIGHS	CAREER HIGHS
▶ IP (Start): 6.0, 2x, MR vs. Southern Miss (3/19/24)	▶ IP (Start): 6.0, 2x, MR vs. Southern Miss (3

- ▶ IP (Relief): 3.2, vs. High Point (2/23/24)
- Strikeouts: 6, 2x, MR vs. Southern Miss (3/19/24) ▶
- ER Allowed: 3, 2x, MR at ULM (3/12/24) ▶
- Runs Allowed: 5, at Hawaii (2/18/24) ▶
- Walks: 2, 3x, MR vs. Kentucky (3/29/24)
- Hits Allowed: 6, 2x, MR at ULM (3/12/24)

- 3/19/24)
- IP (Relief): 3.2, vs. High Point (2/23/24)
- Strikeouts: 6, 2x, MR vs. Southern Miss (3/19/24)
- ▶ ER Allowed: 3, 3x, MR at ULM (3/12/24)
- Runs Allowed: 5, at Hawaii (2/18/24)
- Walks: 3, vs. Southern Miss (4/5/22)
- Hits Allowed: 6, 2x, MR at ULM (3/12/24)

										MAD	DOX'S	CARE	ER STAT	rs											
Year	ERA	W	L	Арр	GS	CG	SHO	CBO	SV	IP	Н	R	ER	BB	SO	2 B	3 B	HR	BF	B/Avg	WP	HBP	BK	SFA	SHA
2022	5.24	2	1	14	0	0	0	0	0	22.1	26	13	13	9	16	7	1	1	101	.289	2	2	0	0	0
2023	39.00	0	0	5	0	0	0	0	0	3.0	12	14	13	4	3	1	1	2	26	.571	1	1	0	0	0
2024	4.02	2	2	7	6	0	0	0	0	31.1	30	21	14	9	25	6	0	1	137	.248	2	6	0	0	1
TOTAL	6.35	4	3	26	6	0	0	0	0	56.2	68	48	40	22	44	14	2	4	264		5	9	0	0	1



3 ANDREW FISCHER SO IF MANASQUAN, N.J. DUKE **SEASON HIGHS CAREER HIGHS**


- Runs: 4, vs. High Point (2/25/24)
- ▶ Hits: 3, 3x, MR vs. South Carolina (3/16/24)
- ▶ Home Runs: 3, vs. South Carolina (3/16/24)
- ▶ **RBI**: 5, 2x, MR vs. South Carolina (3/16/24)
- Walks: 4, at Hawaii (2/16/24) ▶
- Stolen Bases: 1, vs. Little Rock (2/27/24)
- Assists: 3, 3x, MR vs. Kentucky (3/29/24)

- Runs: 4, vs. High Point (2/25/24)
- ▶ Hits: 3, 5x, MR vs. South Carolina (3/16/24)
- Home Runs: 3, vs. South Carolina (3/16/24) RBI: 5, 2x, MR vs. South Carolina (3/16/24)
- Walks: 4, at Hawaii (2/16/24)
- Stolen Bases: 1, 2x, MR vs. Little Rock (2/27/24)
- Assists: 5, at North Carolina (3/24/23)

										FISC	CHER'S	S CAREE	R STA	TS											
Year	Avg. G	P	GS	AB	R	H	2 B	3 B	HR	RBI	TB	SLG%	BB	HBP	SO	GDP	0B%	SF	SH	SB	ATT	PO	Α	E	FLD%
2023	.289 4	7	47	173	38	50	12	4	11	33	103	.595	29	5	53	2	.404	1	0	1	1	20	27	1	.979
2024	.295 2	9	29	105	27	31	5	2	11	30	73	.695	22	3	21	3	.424	2	0	1	2	18	39	5	.919
TOTAL	.291 7	6	76	278	65	81	17	6	22	63	176	.633	51	8	74	5	.412	3	0	2	3	38	66	6	.945



WEEK 8 | AT ARKANSAS




4 SETH	FARNI		
FR OF	GULFPORT, M	ISS. S	T. STANISLAUS
SEASON H	IGHS		CAREER HIGHS
 Runs: Hits: 1, vs. High Point (2/25/24) Home Runs: 		 Runs: Hits: 1, vs. Home Runs 	High Point (2/25/24) s :

- ▶ RBI: --
- Walks: --۲
- Stolen Bases: --
- Assists: --

- Home Runs: -
- ▶ RBI: --
- Walks: --
- Stolen Bases: --
- Assists: --

										FA	RNI'S	CAREER	STAT	S										
Year	Avg.	GP	GS	AB	R	H	2 B	3 B	HR	RBI	TB	SLG%	BB	HBP	SO	GDP	0B%	SF	SH	SB	ATT	PO	A	E FLD%
2024	.167	6	0	6	0	1	0	1	0	0	3	.500	0	0	2	0	.167	0	0	0	0	1	0	0 1.000
TOTAL	.167	6	0	6	0	1	0	1	0	0	3	.500	0	0	2	0	.167	0	0	0	0	1	0	0 1.000



6 REAGAN BU	RFORD
SR IF GERMANTOWN, TE	NN. NORTHWEST FLORIDA
SEASON HIGHS	CAREER HIGHS
• Runs: 3, vs. High Point (2/25/24)	▶ Runs: 3, 3x, MR vs. High Point (2/25/24)

- ▶ Hits: 2, 3x, MR at Tennessee (3/24/24)
- Home Runs: 1, 3x, MR vs. Memphis (3/6/24)
- **RBI:** 3, vs. Little Rock (2/27/24)
- Walks: 2, 2x, MR vs. Little Rock (2/27/24)
- Stolen Bases: --
- Assists: 3, 3x, MR at ULM (3/12/24)

- ▶ Hits: 3, 2x, MR vs. Memphis (3/23/22)
- ▶ Home Runs: 1, 7x, MR vs. Memphis (3/6/24)
- ▶ **RBI**: 3, 4x, MR vs. Little Rock (2/27/24)
- Walks: 2, 4x, MR vs. Little Rock (2/27/24)
- Stolen Bases: 1, 3x, MR at Texas A&M (4/1/23)
- Assists: 4, vs. Alabama (4/10/22)

									BURI	FORD'	S CAREE	R STA	TS										
Year	Avg. GF	° GS	S AB	R	H	2 B	3 B	HR	RBI	TB	SLG%	BB	HBP	SO	GDP	0B%	SF	SH	SB	ATT	PO	A	E FLD%
2022	.260 38	3 30) 104	24	27	8	0	3	19	44	.423	11	1	30	3	.322	5	0	2	3	21	33	11 .831
2023	.180 32	2 14	4 50	10	9	3	0	1	7	15	.300	6	1	20	1	.276	1	1	2	3	3	8	0 1.000
2024	.196 22	2 15	5 51	8	10	2	0	3	10	21	.412	11	1	15	3	.349	0	0	0	0	12	24	3.923
TOTAL	.224 92	2 59	205	42	46	13	0	7	36	80	.390	28	3	65	7	.318	6	1	4	6	36	65	14 .878



UKEHII SO IF BATON ROUGE, LA. ARIZONA STATE **SEASON HIGHS CAREER HIGHS**

- ▶ Runs: 2, 3x, MR vs. Austin Peay (3/26/24)
- ▶ Hits: 3, vs. Southern Miss (3/19/24)
- ▶ Home Runs: 1, vs. High Point (2/24/24)
- ▶ **RBI**: 3, vs. Morehead State (3/9/24)
- Walks: 2, 6x, MR vs. Kentucky (3/29/24)
- Stolen Bases: 2, 2x, MR vs. South Carolina (3/16/24)
- Assists: 5, 3x, MR vs. Kentucky (3/30/24)

- Runs: 4, vs. UC Davis (3/12/23)
- Hits: 3, 5x, MR vs. Southern Miss (3/19/24)
- ▶ Home Runs: 1, 7x, MR vs. High Point (2/24/24)
- ▶ **RBI**: 5, at Grand Canyon (4/11/23)
- ▶ Walks: 3, at Washington (4/14/23)
- Stolen Bases: 2, 2x, MR vs. South Carolina (3/16/24)
- Assists: 7, at Oregon (4/30/23)


									H	ILL'S C	AREER	STATS												
Year	Avg. GP	GS	AB	R	H	2 B	3B	HR	RBI	TB	SLG%	BB	HBP	SO	GDP	0B%	SF	SH	SB	ATT	PO	A	EF	FLD%
2023	.314 54	54	204	43	64	11	0	6	42	93	.456	23	4	42	3	.389	3	1	3	5	78	148	15	.938
2024	.250 29	29	100	18	25	3	1	1	15	33	.330	22	1	15	1	.381	3	0	9	10	28	55	5	.943
TOTAL	.293 83	83	304	61	89	14	1	7	57	126	.414	45	5	57	4	.386	6	1	12	15	106	203	20	.939



OLEMISSSPORTS.COM



	GAILIN S CAREER STATS																								
Year	Avg.	GP	GS	AB	R	H	2 B	3 B	HR	RBI	TB	SLG%	BB	HBP	SO	GDP	0B%	SF	SH	SB	ATT	PO	A	E	FLD%
2023	.250	8	3	12	4	3	2	0	0	2	5	.417	0	3	3	1	.400	0	0	0	0	0	0	0	.000
2024	.269	19	7	26	3	7	1	0	1	7	11	.423	4	5	9	0	.432	2	0	1	1	0	0	0	.000
TOTAL	.263	27	10	38	7	10	3	0	1	9	16	.421	4	8	12	1	.423	2	0	1	1	0	0	0	.000



9 ETH					
SR	IF AB	BEVILLE	, LA.	DELGADO	CC
SEASON	HIGHS			CAREER	HIGHS
D	24)				(2)20

- Runs: 3, vs. Austin Peay (3/26/24)
- ▶ Hits: 3, 3x, MR vs. Morehead State (3/9/24)
- Home Runs: 1, 8x, MR vs. Kentucky (3/29/24)
- RBI: 3, 3x, MR vs. Southern Mississippi (3/19/2024) ▶
- ▶ Walks: 2, 3x, MR vs. South Carolina (3/15/24)
- Stolen Bases: 3, 3x, MR vs. Tennessee (3/23/2024)
- Assists: 4, at Hawaii (2/17/24)

- Runs: 3, 3x, MR vs. Austin Peay (3/26/24)
- Hits: 3, 4x, MR vs. Morehead State (3/9/24)
- ▶ Home Runs: 1, 11x, MR vs. Kentucky (3/29/24)
- RBI: 4, 2x, MR vs. Arkansas (4/7/23)
- Walks: 2, 4x, MR vs. South Carolina (3/15/24)
- Stolen Bases: 1, 6x, MR vs. Tennessee (3/23/2024)
- Assists: 4, 4x, MR at Hawaii (2/17/24)

										LE	GE'S	CAREER	STATS	i 1											
Year	Avg.	GP	GS	AB	R	Η	2 B	3B	HR	RBI	TB	SLG%	BB	HBP	SO	GDP	0B%	SF	SH	SB	ATT	PO	Α	Ε	FLD%
2023	.243	51	49	181	30	44	10	1	3	20	65	.359	12	14	16	4	.332	4	0	3	4	35	76	9	.925
2024	.366	29	29	101	32	37	8	0	8	31	69	.683	17	7	5	5	.469	5	0	3	3	36	4	0	1.000
TOTAL	.287	80	78	282	62	81	18	1	11	51	134	.475	29	21	21	9	.384	9	0	6	7	71	80	9	.944



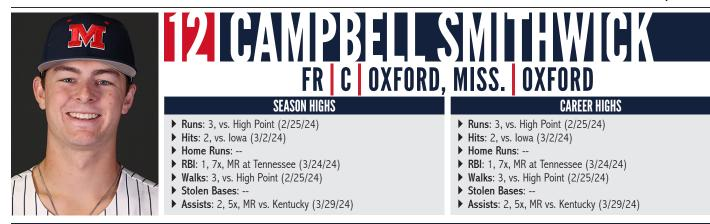
10 ETHAN GROFF SR OF ORLANDO, FLA. TULANE **SEASON HIGHS**

- ▶ Runs: 4, 2x, MR vs. South Carolina (3/16/24)
- ▶ Hits: 3, 4x, MR vs. South Carolina (3/16/24) ▶ Home Runs: 1, 5x, MR vs. Kentucky (3/30/24)
- **RBI**: 3, at Hawaii (2/16/24)
- Walks: 3, vs. Memphis (3/6/24)
- Stolen Bases: 2, 2x, MR vs. Missouri State (2/28/24)
- Assists: 1, 2x, MR at Tennessee (3/23/24)

- **CAREER HIGHS**
- Runs: 5, 2x, MR at Southern University (4/6/22)
- ▶ Hits: 5, vs. Southeastern (3/1/22)
- ▶ Home Runs: 1, 25x, MR vs. Kentucky (3/30/24)
- **RBI**: 4, 5x, MR vs. Nebraska (3/5/23)
- Walks: 3, 3x, MR vs. Memphis (3/6/24)
- Stolen Bases: 2, 4x, MR vs. Missouri State (2/28/24)
- Assists: 1, 9x, MR at Tennessee (3/23/24)

										GR	OFF'S	CAREER	STAT	S											
Year	Avg.	GP	GS	AB	R	H	2 B	3 B	HR	RBI	TB	SLG%	BB	HBP	SO	GDP	0B %	SF	SH	SB	ATT	PO	A	E	FLD%
2020	.250	13	8	36	5	9	2	1	1	8	16	.444	1	0	10	1	.263	1	0	0	0	15	0	0	1.000
2021	.190	48	40	147	30	28	6	0	5	17	49	.333	15	10	37	4	.306	1	3	7	11	79	2	2	.976
2022	.404	41	39	151	49	61	15	2	9	35	107	.709	24	8	26	1	.503	2	1	7	12	72	4	1	.987
2023	.272	53	53	206	47	56	12	1	6	42	88	.427	29	9	36	4	.379	4	0	16	19	134	1	1	.993
2024	.304	30	30	115	28	35	5	0	5	16	55	.478	19	2	25	1	.406	2	2	10	10	62	2	1	.985
TOTAL	.289	185	170	655	159	189	40	4	26	118	315	.481	88	29	131	11	.391	10	6	40	52	362	9	5	.987





										SMITH	IWIC	K'S CARE	ER ST	ATS											
Year	Avg. (GP	GS	AB	R	H	2 B	3 B	HR	RBI	TB	SLG%	BB	HBP	SO	GDP	0B%	SF	SH	SB	ATT	PO	A	E	FLD%
2024	.200	17	16	45	7	9	3	0	0	7	12	.267	15	3	20	0	.422	1	0	0	0	155	12	2	.988
TOTAL	.200	17	16	45	7	9	3	0	0	7	12	.267	15	3	20	0	.422	1	0	0	0	155	12	2	.988



13 KYLER CAR	MACK
SO RHP CABOT, AR	K. ARKANSAS STATE
SEASON HIGHS	CAREER HIGHS
 IP (Start): 1.0, vs. Austin Peay (3/26/24) IP (Relief): 2.2, vs. South Carolina (3/17/24) Strikeouts: 3, vs. South Carolina (3/17/24) 	 IP (Start): 6.1, 2x MR vs. Troy (4/8/23) IP (Relief): 2.2, 2x, MR vs. South Carolina (3/17/24) Strikeouts: 7, vs. Old Dominion (5/6/23)

- ▶ ER Allowed: 5, at App State (5/13/23)
- Runs Allowed: 5, 2x, MR at App State (5/13/23)
- ▶ Walks: 6, at Georgia State (4/15/23)
- ▶ Hits Allowed: 8, vs. Old Dominion (5/6/23)

										CARN	IACK'	S CARE	ER STA	TS											
Year	ERA	W	L	Арр	GS	CG	SHO	CBO	SV	IP	Η	R	ER	BB	SO	2 B	3 B	HR	BF	B/Avg	WP	HBP	BK	SFA	SHA
2023	3.23	5	3	16	12	0	0	0	0	69.2	63	37	25	37	60	9	1	5	309	-	7	7	1	4	1
2024	9.00	0	0	6	1	0	0	0	0	8.0	10	9	8	9	8	0	1	3	42	.313	0	0	1	0	1
TOTAL	3.82	5	3	22	13	0	0	0	0	77.2	73	46	33	46	68	9	2	8	351		7	7	2	4	2



14 BRAYDEN RANDLE FR IF ROCKWALL, TEXAS ROCKWALL **SEASON HIGHS CAREER HIGHS**

- Runs: 3, vs. Missouri State (2/28/24)
- ▶ Hits: 3, vs. South Carolina (3/15/24)
- ▶ Home Runs: 1, 2x, MR vs. Tennessee (3/23/24)
- ▶ RBI: 2, 3x, MR vs. Tennessee (3/22/24)

▶ ER Allowed: 4, vs. Austin Peay (3/26/24)

Walks: 4, at Hawaii (2/18/24)

Runs Allowed: 5, vs. Austin Peay (3/26/24)

Hits Allowed: 6, vs. Austin Peay (3/26/24)

- Walks: 1, 8x, MR vs. Kentucky (3/29/24)
- Stolen Bases: 1, 3x, MR vs. Austin Peay (3/26/24)
- Assists: 6, vs. High Point (2/23/24)

- Runs: 3, vs. Missouri State (2/28/24)
- ▶ Hits: 3, vs. South Carolina (3/15/24)
- ▶ Home Runs: 1, 2x, MR vs. Tennessee (3/23/24)
- ▶ RBI: 2, 3x, MR vs. Tennessee (3/22/24)
- Walks: 1, 8x, MR vs. Kentucky (3/29/24)
- Stolen Bases: 1, 3x, MR vs. Austin Peay (3/26/24)
- Assists: 6, vs. High Point (2/23/24)

										RAN	IDLE':	S CAREEI	R STAT	TS												
Year	Avg.	GP	GS	AB	R	Н	2B	3 B	HR	RBI	TB	SLG%	BB	HBP	SO	GDP	0B%	SF	SH	SB	ATT	PO	Α	E	FLD%	
2024	.255	22	15	51	11	13	2	1	2	11	23	.451	8	5	13	0	.406	0	2	3	4	27	38	4	.942	
TOTAL	.255	22	15	51	11	13	2	1	2	11	23	.451	8	5	13	0	.406	0	2	3	4	27	38	4	.942	



OLEMISSSPORTS.COM



6 DREW M	ARK		
FR IF/OF	KATY, '	TEXAS	TOMPKINS
SEASON HIGHS			CAREER HIGHS
Runs: 2, vs. Missouri State (2/28/24)		• Runs: 2, vs	. Missouri State (2/28/24)

Hits: --Home Runs: --

RBI: 1, vs. lowa (3/1/24)

Stolen Bases: --

Assists: --

Walks: 1, vs. lowa (3/1/24)

▶

- IGHS 8/24)
- ▶ Hits: 1, at Hawaii (2/16/24)
- Home Runs: --
- ▶ RBI: --
- Walks: 1, 2x, MR vs. Missouri State (2/28/24)
- Stolen Bases: 1, vs. Missouri State (2/28/24)
- Assists: --

										MAR	RKLE	S CAREE	R STA	TS											
Year	Avg.	GP	GS	AB	R	H	2 B	3 B	HR	RBI	TB	SLG%	BB	HBP	SO	GDP	0B%	SF	SH	SB	ATT	PO	A	EI	FLD%
2024	.200	12	0	5	3	1	0	0	0	0	1	.200	2	0	1	0	.429	0	0	1	1	0	0	0	.000
TOTAL	.200	12	0	5	3	1	0	0	0	0	1	.200	2	0	1	0	.429	0	0	1	1	0	0	0	.000



17 JOHN KRAM	ER
JR OF WILDWOOI	D, MO. LAFAYETTE
SEASON HIGHS	CAREER HIGHS
► Runs:	▶ Runs: 1, 4x, MR vs. Delaware (2/18/23)

- ▶ Hits: 1, 5x, MR vs. Memphis (4/11/23)
- ▶ Home Runs: 1, 2x, MR vs. SEMO (4/19/22)
- ▶ RBI: 1, 4x, MR vs. Iowa (3/1/24)
- Walks: 1, 6x, MR vs. Iowa (3/1/24)
- Stolen Bases: --
- Assists: --

										KRA	MER	S CAREE	R STA	ſS										
Year	Avg.	GP	GS	AB	R	H	2B	3 B	HR	RBI	TB	SLG%	BB	HBP	SO	GDP	0B%	SF	SH	SB	ATT	PO	Α	E FLD%
2022	.214	12	2	14	3	3	0	0	2	2	9	.643	3	1	6	0	.389	0	0	0	0	0	0	0 1.000
2023	.265	24	14	49	8	13	2	0	2	8	21	.429	12	1	9	0	.419	0	0	0	0	8	2	0 1.000
2024	.000	8	1	7	0	0	0	0	0	1	0	.000	1	0	5	0	.125	0	0	0	0	0	0	0 .000
TOTAL	.229	44	17	70	11	16	2	0	4	11	30	.429	16	2	20	0	.386	0	0	0	0	8	2	0 1.000



MITCH MURRELL 181 SR RHP OCEAN SPRINGS, MISS. OCEAN SPRINGS **SEASON HIGHS CAREER HIGHS**

- ▶ IP (Start): --
- ▶ IP (Relief): 2.0, 4x, MR vs. Kentucky (3/29/24)
- Strikeouts: 3, vs. Morehead State (3/8/24)
- ▶ ER Allowed: 2, at Hawaii (2/17/24)
- Runs Allowed: 2, at Hawaii (2/17/24)
- ▶ Walks: 1, 2x, MR vs. Austin Peay (3/26/24)
- Hits Allowed: 3, at Hawaii (2/17/24) •

- ▶ IP (Start): --
- ▶ IP (Relief): 2.1, vs. Maryland (2/26/23)
- Strikeouts: 4, at Vanderbilt (3/16/23)
- ▶ ER Allowed: 3, vs. Arkansas State (5/4/21)
- ▶ Runs Allowed: 5, at Texas A&M (3/31/23)
- Walks: 2, 5x, MR vs. Arkansas (4/7/23)
- ▶ Hits Allowed: 4, at Texas A&M (3/31/23)

										MUR	RELL'S	S CARE	ER STA	TS											
Year	ERA	W	L	Арр	GS	CG	SHO	CBO	SV	IP	H	R	ER	BB	SO	2 B	3 B	HR	BF	B/Avg	WP	HBP	BK	SFA	SHA
2020	0.00	0	0	1	0	0	0	0	0	1.0	1	0	0	0	1	0	0	0	5	.250	0	1	0	0	0
2021	6.35	0	0	5	0	0	0	0	0	5.2	3	4	4	4	6	1	0	0	25	.143	2	0	1	0	0
2022	3.52	0	0	9	0	0	0	0	0	7.2	8	4	3	5	11	2	0	1	38	.276	4	2	0	0	1
2023	4.64	2	2	22	0	0	0	0	1	33.0	28	21	17	15	39	5	0	8	147	.222	6	3	0	2	1
2024	2.84	2	1	9	0	0	0	0	0	12.2	10	5	4	2	12	3	0	0	48	.222	3	1	0	0	0
TOTAL	4.20	4	3	46	0	0	0	0	1	60.0	50	34	28	26	69	11	0	9	263		15	7	1	2	2



OLEMISSSPORTS.COM

M	19 LIAM DOYLE	
	SO LHP DERRY, N.H.	COASTAL CAROLINA
	SEASON HIGHS	CAREER HIGHS
		 IP (Start): 7.0, vs. Marshall (5/19/23) IP (Relief): 4.2, vs. Southern Miss (4/23/23) Strikeouts: 10, 2x, MR at Tennessee (3/23/24) ER Allowed: 6, vs. Kentucky (3/30/24) Runs Allowed: 6, vs. Kentucky (3/30/24) Walks: 4, vs. Kentucky (3/30/24) Hits Allowed: 6, vs. South Carolina (3/16/24)
	DOYLE'S CAREER STATS	, (, , , ,
Year ERA W L App		SO 2B 3B HR BF B/Avg WP HBP BK SFA SHA

Year	ERA	W	L	Арр	GS	CG	SHO	CBO	SV	IP	H	R	ER	BB	SO	2 B	3 B	HR	BF	B/Avg	WP	HBP	BK	SFA	SHA
2023	4.15	3	1	23	7	0	0	0	1	56.1	43	28	26	20	69	11	2	6	236	.206	5	7	0	0	0
2024	6.04	2	1	8	4	0	0	0	0	22.1	19	16	15	9	38	2	0	5	96	.232	0	3	1	0	2
TOTAL	4.69	5	2	31	11	0	0	0	1	78.2	62	44	41	29	107	13	2	11	332		5	10	1	0	2



2011 ACKSON ROSS SR IF/OF LAKELAND, FLA. FLORIDA ATLANTIC SEASON HIGHS **CAREER HIGHS**

- ▶ Runs: 4, vs. High Point (2/25/24)
- ▶ Hits: 3, 2x, MR vs. Little Rock (2/27/24)
- Home Runs: 2, vs. High Point (2/24/24)
- **RBI**: 5, vs. High Point (2/25/24)
- Walks: 3, 2x, MR vs. Iowa (3/2/24)
- Stolen Bases: 1, 4x, MR vs. Morehead State (3/9/24)
- Assists: 2, 3x, MR vs. South Carolina (3/17/24)

- ▶ Runs: 4, 2x, MR vs. High Point (2/25/24)
- ▶ Hits: 5, at WKU (4/22/23)
- Home Runs: 2, 2x, MR vs. High Point (2/24/24)
- ▶ RBI: 6, 2x, MR vs. FGCU (5/16/23)
- Walks: 4, vs. Monmouth (2/19/23)
- Stolen Bases: 1, 6x, MR vs. Morehead State (3/9/24)
- Assists: 5, 2x, MR at WKU (4/22/23)

									R	DSS' C	AREER	STATS												
Year	Avg. GP	GS	AB	R	H	2 B	3 B	HR	RBI	TB	SLG%	BB	HBP	SO	GDP	0B%	SF	SH	SB	ATT	PO	Α	EF	FLD%
2022	.283 57	56	219	37	62	16	2	7	32	103	.470	25	4	49	3	.364	2	1	1	2	49	67	5	.959
2023	.345 59	59	238	54	82	20	0	14	58	144	.605	40	3	28	4	.437	5	1	3	3	51	73	7	.947
2024	.320 30	30	103	33	33	5	0	7	30	59	.573	31	2	25	1	.478	2	0	4	4	184	13	4	.980
TOTAL	.316 146	145	560	124	177	41	2	28	120	306	.546	96	9	102	8	.418	9	2	8	9	284	153	16	.965



21IJT QUINN	
SO RHP TAMPA, FLA.	BERKELEY F
SEASON HIGHS	
 IP (Start): 3.1, 2x, MR vs. High Point (2/23/24) IP (Relief): Strikeouts: 6, 2x, MR vs. High Point (2/23/24) 	 IP (Start): 5.0, 2x, MR IP (Relief): 1.0, 3x, MF Strikeouts: 8, vs. Arkar

- ▶ ER Allowed: 3, at Hawaii (2/16/24)
- Runs Allowed: 3, at Hawaii (2/16/24)
- Walks: 3, at Hawaii (2/16/24)
- Hits Allowed: 3, at Hawaii (2/16/24)

PREPATORY

CAREER HIGHS

- 8 vs. Arkansas (4/8/23)
- R vs. Purdue (3/12/23)
- ansas (4/8/23)
- ▶ ER Allowed: 4, 2x, MR at Texas A&M (4/2/23)
- Runs Allowed: 4, 3x, MR at Texas A&M (4/2/23)
- ▶ Walks: 4, vs. Arkansas State (2/21/23)
- ▶ Hits Allowed: 6, at Texas A&M (4/2/23)

										QUI	NN'S I	CAREE	R STATS	S											
Year	ERA	W	L	Арр	GS	CG	SHO	CBO	SV	IP	Η	R	ER	BB	SO	2 B	3 B	HR	BF	B/Avg	WP	HBP	BK	SFA	SHA
2023	6.83	3	4	17	12	0	0	0	0	55.1	62	53	42	36	63	7	2	10	267	.281	6	8	0	2	0
2024	6.75	0	1	3	3	0	0	0	0	9.1	14	13	7	10	14	1	0	1	52	.350	4	0	0	1	0
TOTAL	6.82	3	5	20	14	0	0	0	0	64.2	76	66	49	46	77	8	2	11	319		10	8	0	3	0



WEEK 8 | AT ARKANSAS



Hits Allowed: 5, vs. Samford (2/26/23)

										SPEN	ICER'S	S CARE	ER STA	TS											
Year	ERA	W	L	Арр	GS	CG	SHO	CBO	SV	IP	Η	R	ER	BB	SO	2 B	3 B	HR	BF	B/Avg	WP	HBP	BK	SFA	SHA
2023	5.65	1	0	14	0	0	0	0	3	14.1	13	10	9	10	23	6	0	1	63	.250	2	0	0	0	1
2024	7.36	0	1	8	0	0	0	0	5	7.1	6	6	6	3	14	0	0	0	33	.214	0	2	0	0	0
TOTAL	6.23	1	1	22	0	0	0	0	8	21.2	19	16	15	13	37	6	0	1	96		2	2	0	0	1



2310 S	H	ALL	
			TAMPA JESUIT
SEASC	IN HIGHS		CAREER HIGHS

- IP (Start): --
- IP (Relief): 2.2, vs. Kentucky (3/31/24)
- Strikeouts: 4, vs. High Point (2/25/24)
- ER Allowed: 3, vs. Morehead State (3/10/24)
- Runs Allowed: 3, vs. Morehead State (3/10/24)
- Walks: 3, vs. Kentucky (3/31/24)
- Hits Allowed: 3, 2x, MR vs. Morehead State (3/10/24)

- IP (Start): 4.0, 2x, MR vs. La Tech (3/16/21)
- IP (Relief): 4.2, vs. Alabama (4/8/22)
- •
- Strikeouts: 7, vs. Alabama (4/8/22) ER Allowed: 5, vs. Arkansas (4/11/21) •
- Runs Allowed: 5, vs. Arkansas (4/11/21)
- Walks: 4, vs. Alabama (4/8/22)
- ▶ Hits Allowed: 5, 3x, MR vs. Alabama (4/8/22)

										MAL	LITZ'S	CARE	ER STAT	[S											
Year	ERA	W	L	Арр	GS	CG	SHO	CBO	SV	IP	Н	R	ER	BB	SO	2 B	3 B	HR	BF	B/Avg	WP	HBP	BK	SFA	SHA
2021	7.33	4	1	17	6	0	0	0	0	27.0	41	25	22	10	35	10	0	2	135	.339	3	0	0	3	1
2022	1.45	1	0	17	0	0	0	0	2	31.0	19	6	5	12	48	3	0	3	124	.171	2	1	1	0	0
2024	3.60	0	0	8	0	0	0	0	0	15.0	13	6	6	10	18	6	0	0	67	.228	1	0	0	0	0
TOTAL	4.07	5	1	42	6	0	0	0	2	73.0	73	37	33	32	101	19	0	5	326		6	1	1	3	1



24 TRENTON LYONS FR C/UT MEMPHIS, TENN. CHRISTIAN BROTHERS

SEASON HIGHS

- ▶ Runs: 1, 2x, MR vs. Austin Peay (3/26/24)
- ▶ Hits: 1, 4x, MR vs. Kentucky (3/31/24)
- ▶ Home Runs: --
- **RBI:** 1, vs. High Point (2/25/24)
- Walks: 1, 2x, MR vs. Austin Peay (3/26/24)
- Stolen Bases: --Assists: 1, vs. Missouri State (2/28/24)

- **CAREER HIGHS** • Runs: 1, 2x, MR vs. Austin Peay (3/26/24)
- ▶ Hits: 1, 4x, MR vs. Kentucky (3/31/24)
- Home Runs: --
- **RBI**: 1, vs. High Point (2/25/24) •
- Walks: 1, 2x, MR vs. Austin Peay (3/26/24)
- Stolen Bases: --
- Assists: 1, vs. Missouri State (2/28/24)

										LY	DNS'	CAREER	STATS	5										
Year	Avg.	GP	GS	AB	R	H	2 B	3B	HR	RBI	TB	SLG%	BB	HBP	SO	GDP	0B%	SF	SH	SB	ATT	PO	Α	E FLD%
2024	.545	10	1	11	2	6	1	0	0	1	7	.636	3	0	2	1	.643	0	0	1	1	13	1	1 .933
TOTAL	.545	10	1	11	2	6	1	0	0	1	7	.636	3	0	2	1	.643	0	0	1	1	13	1	1 .933



WEEK 8 | AT ARKANSAS



Year	ERA	W	L	Арр	GS	CG	SHO	CBO	SV	IP	Н	R	ER	BB	SO	2B	3B	HR	BF	B/Avg	WP	HBP	BK	SFA	SHA
2022	6.85	2	4	12	12	0	0	0	0	46.0	53	38	35	27	52	11	1	13	221	.290	2	9	0	1	1
2024	7.16	3	3	7	6	0	0	0	0	27.2	34	24	22	10	20	6	0	6	128	.296	1	1	0	0	2
TOTAL	6.96	5	7	19	18	0	0	0	0	73.2	87	62	57	37	72	17	1	19	349		3	10	0	1	3



	TUPELO		TUPELO
SEASON HIGHS		7	CAREER HIGH
 IP (Start): IP (Relief): 			7.0, at Southern Miss (6/ 4.0, vs. Tennessee (3/26

- 5/12/22)
- ▶ IP (Relief): 4.0, vs. Tennessee (3/26/22)
- Strikeouts: 10, at Southern Miss (6/12/22) •
- ▶ ER Allowed: 4, vs. Texas A&M (5/20/22)
- Runs Allowed: 4, 2x, MR vs. Texas A&M (5/20/22)
- Walks: 5, 2x, MR at Miami (6/5/22)
- ▶ Hits Allowed: 6, 2x, MR vs. Arkansas (6/20/22)

										ELLI	OTT'S	CAREE	R STAT	S											
Year	ERA	W	L	Арр	GS	CG	SHO	CBO	SV	IP	H	R	ER	BB	SO	2 B	3 B	HR	BF	B/Avg	WP	HBP	BK	SFA	SHA
2022	2.70	5	3	20	12	0	0	0	0	80.0	57	29	24	34	102	10	0	4	332	.201	6	10	0	1	4
2023	10.50	1	1	2	2	0	0	0	0	6.0	5	7	7	6	12	0	0	2	29	.217	0	0	0	0	0
2024																									
TOTAL	3.24	6	4	22	14	0	0	0	0	86.0	62	36	31	40	114	10	0	6	361	.203	6	10	0	1	4



27 JUDD UTERMARK SO IF CHARLOTTE, N.C. CHARLOTTE CHRISTIAN SEASON HIGHS **CAREER HIGHS**

▶ Runs: 2, vs. High Point (2/25/24)

Strikeouts: --

ER Allowed: --

Walks' ---

•

Runs Allowed: --

Hits Allowed: --

- ▶ Hits: 1, 8x, MR vs. Kentucky (3/31/24)
- ▶ Home Runs: 1, 2x, MR vs. Tennessee (3/24/24)
- **RBI**: 2, vs. High Point (2/25/24)
- Walks: 2, vs. High Point (2/23/24)
- Stolen Bases: 1, vs. Little Rock (2/27/24)
- Assists: 3, at Hawaii (2/16/24)

- Runs: 2, 2x, MR vs. High Point (2/25/24) ▶ Hits: 1, 12x, MR vs. Kentucky (3/31/24)
- Home Runs: 1, 4x, MR vs. Tennessee (3/24/24)
- RBI: 3, vs. Delaware (2/18/23) •
- Walks: 2, vs. High Point (2/25/24) •
- Stolen Bases: 1, 2x, MR vs. Little Rock (2/27/24)
- Assists: 3, at Hawaii (2/16/24)

									UTER	MARK	('S CARE	ER ST	ATS										
Year																E FLD%							
2023	.135 17	9	37	8	5	0	0	2	6	11	.297	1	1	17	1	.179	0	0	1	1	4	0	0 1.000
2024	.282 18	10	39	9	11	2	0	2	5	19	.487	8	1	14	0	.417	0	0	1	2	28	3	1.969
TOTAL	.211 35	19	76	17	16	2	0	4	11	30	.395	9	2	31	1	.310	0	0	2	3	32	3	1 .972



WEEK 8 | AT ARKANSAS

28 CONNOR CH	ISOLM
JR OF MADISON SEASON HIGHS	, MISS. HINDS CC CAREER HIGHS
 Runs: Hits: Home Runs: RBI: Walks: Stolen Bases: Assists: 	 Runs: Hits: Home Runs: RBI: Walks: Stolen Bases: Assists:

									CHIS	ULM	'S CAREE	R SIA	15											
Year	Avg. GP	GS	AB	R	Н	2 B	3 B	HR	RBI	TB	SLG%	BB	HBP	SO	GDP	0B%	SF	SH	SB	ATT	PO	A	E	FLD%
2024	.000 1	0	1	0	0	0	0	0	0	0	.000	0	0	0	1	.000	0	0	0	0	0	0	0	.000
TOTAL	.000 1	0	1	0	0	0	0	0	0	0	.000	0	0	0	1	.000	0	0	0	0	0	0	0	.000

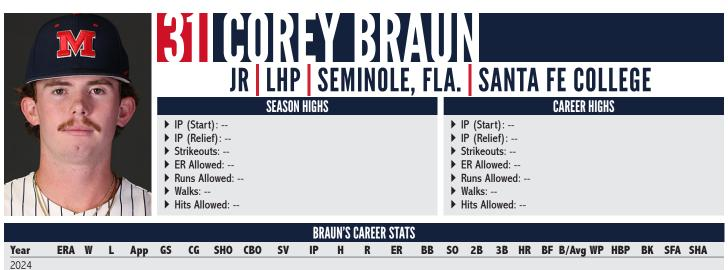


29	RY	NE RODR		UEZ
SO	LHP	FORT WORTH, TEX	(AS	WEATHERFORD COLLEGE
	SE	ASON HIGHS		CAREER HIGHS
			N II) (Chamb) .

- IP (Start): --
- ▶ IP (Relief): 0.2, 2x, MR vs. Austin Peay (3/26/24)
- Strikeouts: 2, at Tennessee (3/22/24)
- ER Allowed: 1, at Hawaii (02/18/24)
- Runs Allowed: 4, at Hawaii (02/18/24)
- Walks: 3, at Hawaii (02/18/24)
- Hits Allowed: 2, at Hawaii (02/18/24)

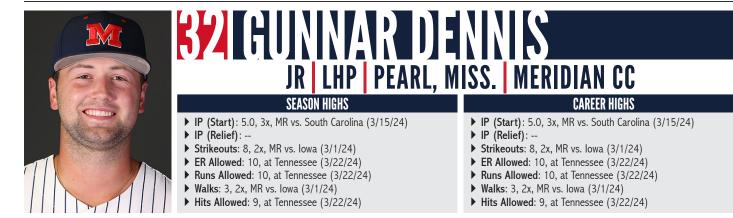
- IP (Start): --
- ▶ IP (Relief): 0.2, 2x, MR vs. Austin Peay (3/26/24)
- Strikeouts: 2, at Tennessee (3/22/24)
- ER Allowed: 1, at Hawaii (02/18/24)
- ▶ Runs Allowed: 4, at Hawaii (02/18/24)
- ▶ Walks: 3, at Hawaii (02/18/24)
- ▶ Hits Allowed: 2, at Hawaii (02/18/24)

										RODR	GUEZ	S CAR	EER ST/	ATS											
Year	ERA	W	L	Арр	GS	CG	SHO	CBO	SV	IP	Η	R	ER	BB	SO	2B	3 B	HR	BF	B/Avg	WP	HBP	BK	SFA	SHA
2024	2.45	0	0	7	0	0	0	0	0	3.2	5	5	1	4	6	0	0	0	22	.313	0	0	1	1	1
TOTAL	2.45	0	0	7	0	0	0	0	0	3.2	5	5	1	4	6	0	0	0	22	.313	0	0	1	1	1



OleMiss

TOTAL



										DEI	NNIS"	CAREE	R STATS	S											
Year	ERA	W	L	Арр	GS	CG	SHO	CBO	SV	IP	Н	R	ER	BB	SO	2B	3 B	HR	BF	B/Avg	WP	HBP	BK	SFA	SHA
2024	9.21	3	2	8	7	0	0	0	0	28.1	38	32	29	16	35	6	0	5	144	.322	3	8	1	1	1
TOTAL	9.21	3	2	8	7	0	0	0	0	28.1	38	32	29	16	35	6	0	5	144	.322	3	8	1	1	1

SR LHP		S ND.	INDIANAPOLIS
SEASON HIGHS IP (Start): IP (Relief): Strikeouts: ER Allowed: Runs Allowed: Walks: Hits Allowed:		 IP (Re Striked ER All Runs A 	CAREER HIGHS art): 7.0, at Alabama (5/18/23) elief): outs: 12, at Alabama (5/18/23) lowed: 6, 2x, MR vs. Auburn (5/12/23) Allowed: 6, 3x, MR vs. Auburn (5/12/23) : 4, 6x, MR at Alabama (5/18/23)
RI	AS' CAREER STATS		

										KIN	IAS' C	AKEEK	SIAIS												
Year	ERA	W	L	Арр	GS	CG	SHO	CBO	SV	IP	Н	R	ER	BB	SO	2B	3 B	HR	BF	B/Avg	WP	HBP	BK	SFA	SHA
2023	6.35	5	5	14	14	0	0	0	0	68.0	65	51	48	40	89	11	1	15	316	.248	6	9	0	4	1
2024																									
TOTAL	6.35	5	5	14	14	0	0	0	0	68.0	65	51	48	40	89	11	1	15	316	.248	6	9	0	4	1



34 EL	B	ERCH	
SO	C	BIXBY, OKLA.	CHIPOLA COLLEGE
SEASO	N HIO	iHS	CAREER HIGHS

- ▶ Runs: 2, 2x, MR vs. Morehead State (3/9/24)
- Hits: 3, vs. Iowa (3/3/24)
- Home Runs: 1, vs. lowa (3/3/24)
- ▶ **RBI**: 1, 4x, MR vs. Austin Peay (3/26/24)
- Walks: 2, vs. Morehead State (3/9/24)
- Stolen Bases: --
- Assists: 2, 3x, MR vs. Kentucky (3/31/24)

- Runs: 2, 2x, MR vs. Morehead State (3/9/24)
- ▶ Hits: 3, vs. lowa (3/3/24)
- ► Home Runs: 1, vs. lowa (3/3/24)
 ► BPL 1 Av. MP.vs. Avetic Deev (2/2)
- RBI: 1, 4x, MR vs. Austin Peay (3/26/24)
 Walks: 2, vs. Morehead State (3/9/24)
- Walks: 2, vs. Morenead State (3/9/24

 State Press)
- Stolen Bases: --
- Assists: 2, 3x, MR vs. Kentucky (3/31/24)

										BEF	RCH'S	CAREER	STAT	S											
Year	Avg.	GP	GS	AB	R	H	2 B	3 B	HR	RBI	TB	SLG%	BB	HBP	SO	GDP	0B%	SF	SH	SB	ATT	PO	Α	EI	FLD%
2024	.220	20	13	41	8	9	0	0	1	4	12	.293	5	3	7	2	.347	0	0	0	0	135	10	2	.986
TOTAL	.220	20	13	41	8	9	0	0	1	4	12	.293	5	3	7	2	.347	0	0	0	0	135	10	2	.986



OLEMISSSPORTS.COM



										run	พเวง	GANEER	I SIAI	ა											
Year	Avg.	GP	GS	AB	R	H	2 B	3 B	HR	RBI	TB	SLG%	BB	HBP	SO	GDP	0B%	SF	SH	SB	ATT	PO	A	E	FLD%
2023	.298	48	38	131	18	39	4	0	3	15	52	.397	13	2	33	4	.367	1	0	1	1	35	1	2	.947
2024	.235	25	19	51	13	12	3	0	4	15	27	.529	18	0	17	0	.423	2	0	0	0	0	0	0	.000
TOTAL	.280	73	57	182	31	51	7	0	7	30	79	.434	31	2	50	4	.385	3	0	1	1	35	1	2	.947



37IMAS	ON	MOR	RIS	
SO	RHP/IF	TUPELO	, MISS.	TUPELO
SEASON	HIGHS			CAREER HIGHS

- ▶ IP (Start): 3.0, vs. Arkansas State (2/21/24)
- IP (Relief): 3.0, vs. Little Rock (2/27/24)
- Strikeouts: 3, 2x, MR vs. Arkansas State (2/21/24)
- ER Allowed: 3, at Tennessee (3/24/24) ▶
- Runs Allowed: 3, 3x, MR vs. Kentucky (3/30/24)
- Walks: 2, vs. Little Rock (2/27/24)
- Hits Allowed: 4, vs. Arkansas State (2/21/24)

- ▶ IP (Start): 3.0, vs. Arkansas State (2/21/24)
- IP (Relief): 3.0, vs. Little Rock (2/27/24)
- Strikeouts: 3, 3x, MR vs. Arkansas State (2/21/24)
- ▶ ER Allowed: 3, at Tennessee (3/24/24)
- Runs Allowed: 3, 3x, MR vs. Kentucky (3/30/24)
- Walks: 3, vs. LSU (4/22/23)
- Hits Allowed: 4, vs. Arkansas State (2/21/24)

										MO	RRIS'	CAREE	R STATS	S											
Year	ERA	W	L	Арр	GS	CG	SHO	CBO	SV	IP	Η	R	ER	BB	SO	2B	3 B	HR	BF	B/Avg	WP	HBP	BK	SFA	SHA
2023	5.87	0	0	9	0	0	0	0	0	7.2	11	5	5	7	8	3	0	1	42	.344	2	2	0	1	0
2024	5.94	1	1	10	1	0	0	0	0	16.2	16	13	11	7	15	3	0	3	74	.262	1	3	0	2	1
TOTAL	5.92	1	1	19	1	0	0	0	0	24.1	27	18	16	14	23	6	0	4	116		3	5	0	3	1



38 PATRICK GALLE FR RHP BILOXI, MISS. BILOXI **SEASON HIGHS CAREER HIGHS**

- ▶ IP (Start): --
- ▶ IP (Relief): 1.0, vs. Morehead State (3/9/24)
- Strikeouts: 2, vs. Morehead State (3/9/24)
- **ER Allowed**: 3, at Tennessee (3/22/24)
- Runs Allowed: 4, at Tennessee (3/22/24)
- ▶ Walks: 2, 2x, MR at Tennessee (3/22/24)
- ▶ Hits Allowed: 2, at Tennessee (3/22/24)

- ▶ IP (Start): --
- ▶ IP (Relief): 1.0, vs. Morehead State (3/9/24)
- Strikeouts: 2, vs. Morehead State (3/9/24)
- **ER Allowed**: 3, at Tennessee (3/22/24)
- Runs Allowed: --
- Walks: 2, 2x, MR at Tennessee (3/22/24) ▶ Hits Allowed: 2, at Tennessee (3/22/24)

										GA	LLE'S (CAREEI	R STATS	S											
Year	ERA	W	L	Арр	GS	CG	SHO	CBO	SV	IP	Н	R	ER	BB	SO	2B	3 B	HR	BF	B/Avg	WP	HBP	BK	SFA	SHA
2024	11.57	0	0	4	0	0	0	0	0	2.1	4	4	3	4	2	0	0	0	14	.400	0	0	0	0	0
TOTAL	11.57	0	0	4	0	0	0	0	0	2.1	4	4	3	4	2	0	0	0	14	.400	0	0	0	0	0



WEEK 8 | AT ARKANSAS

	SHIGABE SMITH
	FR RHP EDWARDSVILLE, ILL. FATHER MCGIVNEY CATHOLIC
ALCON	SEASON HIGHS CAREER HIGHS
13/1	IP (Start): IP (Start): IP (Relief): IP (Relief): Strikeouts: Strikeouts:
	ER Allowed: ER Allowed: Runs Allowed: Runs Allowed: Walks: Walks: Hits Allowed: Hits Allowed:
	SMITH'S CAREER STATS
Year ERA W L App	GS CG SHO CBO SV IP H R ER BB SO 2B 3B HR BF B/Avg WP HBP BK SFA SHA

2024



										MEI	NDES"	CAREE	R STAT	S											
Year	ERA	W	L	Арр	GS	CG	SHO	CBO	SV	IP	Н	R	ER	BB	SO	2 B	3 B	HR	BF	B/Avg	WP	HBP	BK	SFA	SHA
2024	6.61	0	0	8	2	0	0	0	1	16.1	18	12	12	9	24	2	0	4	77	.281	1	3	0	1	0
TOTAL	6.61	0	0	8	2	0	0	0	1	16.1	18	12	12	9	24	2	0	4	77	.281	1	3	0	1	0



43 COLE KETCHUM SO RHP WEST POINT, MISS. HERITAGE ACADEMY SEASON HIGHS **CAREER HIGHS**

- ▶ IP (Start): --
- ▶ IP (Relief): --
- Strikeouts: --
- ER Allowed: --Runs Allowed: --•
- Walks: --►
- Hits Allowed: -

- ▶ IP (Start): --▶ IP (Relief): 3.2, 2x, MR at Alabama (5/19/23) Strikeouts: 3, vs. Little Rock (5/2/23) ER Allowed: 4, 2x, MR vs. Auburn (5/13/23)
 - ▶ Runs Allowed: 4, 2x, MR vs. Auburn (5/13/23)
 - Walks: 3, at Alabama (5/19/23)
 - ▶ Hits Allowed: 4, 4x, MR vs. Auburn (5/13/23)

										KETC	HUM'S	S CARE	ER STA	TS											
Year	ERA	W	L	Арр	GS	CG	SHO	CBO	SV	IP	H	R	ER	BB	SO	2 B	3 B	HR	BF	B/Avg	WP	HBP	BK	SFA	SHA
2023	7.11	0	1	15	0	0	0	0	0	19.0	28	15	15	9	13	6	1	4	89	.359	2	1	0	1	0
2024																									
TOTAL	7.11	0	1	15	0	0	0	0	0	19.0	28	15	15	9	13	6	1	4	89	.359	2	1	0	1	0



OLEMISSSPORTS.COM



- Hits Allowed: 1, 3x, MR vs. Morehead State (3/9/24)
- Hits Allowed: 6, vs. Auburn (5/13/23)

										TOLE	BERT'S	CARE	ER STAT	rs											
Year	ERA	W	L	Арр	GS	CG	SHO	CBO	SV	IP	Η	R	ER	BB	SO	2 B	3 B	HR	BF	B/Avg	WP	HBP	BK	SFA	SHA
2023	4.73	1	0	10	0	0	0	0	0	13.1	19	8	7	6	18	0	0	3	69	.317	0	3	0	0	0
2024	0.00	0	0	4	0	0	0	0	0	3.1	3	1	0	3	4	0	0	0	19	.214	1	2	0	0	0
TOTAL	3.78	1	0	14	0	0	0	0	0	16.2	22	9	7	9	22	0	0	3	88		1	5	0	0	0



45 MASO	NNC	S	
	JACKSON, N		PREP
SEASON HIGHS		CAREER	HIGHS

- IP (Start): --
- IP (Relief): 4.1, at Hawaii (2/16/24)
- Strikeouts: 5, 2x, MR vs. Morehead State (3/9/24/24)
- ER Allowed: 3, vs. Kentucky (3/31/24)
 - Runs Allowed: 3, vs. Kentucky (3/31/24)
- Walks: 3, 2x, MR vs. Kentucky (3/31/24)
- Hits Allowed: 2, at Tennessee (3/24/24)

- ▶ IP (Start): --
- IP (Relief): 4.1, at Hawaii (2/16/24)
- Strikeouts: 5, 7x, MR vs. Morehead State (3/9/24)
- ▶ ER Allowed: 4, 2x, MR vs. Memphis (4/11/23)
- Runs Allowed: 4, 2x, MR vs. Memphis (4/11/23)
- Walks: 3, 3x, MR vs. Kentucky (3/31/24)
- Hits Allowed: 4, 4x, MR at Missouri (5/6/23)

										NIC	HOLS'	CAREE	R STAT	S											
Year	ERA	W	L	Арр	GS	CG	SHO	CBO	SV	IP	Η	R	ER	BB	SO	2 B	3 B	HR	BF	B/Avg	WP	HBP	BK	SFA	SHA
2022	2.84	1	0	21	0	0	0	0	0	31.2	22	12	10	12	41	4	0	4	130	.193	1	3	1	1	0
2023	5.45	4	3	23	0	0	0	0	4	38.0	35	25	23	16	45	2	1	12	171	.236	2	5	0	1	1
2024	4.30	3	0	11	0	0	0	0	0	14.2	8	7	7	10	24	3	0	2	62	.163	1	2	0	0	1
TOTAL	4.27	8	3	55	0	0	0	0	4	84.1	65	44	40	38	110	9	1	18	363		4	10	1	2	2



5 BRAYDEN JONES SO RHP MADISON, MISS. MADISON-RIDGELAND ACADEMY **SEASON HIGHS CAREER HIGHS**

- ▶ IP (Start): --
- ▶ IP (Relief): 3.0, vs. Arkansas State (2/21/24)
- Strikeouts: 4, vs. Memphis (3/6/24)
- ER Allowed: 3, 2x, MR vs. Kentucky (3/30/24)
- Runs Allowed: 4, vs Austin Peay (3/26/24)
- Walks: 3, vs. Kentucky (3/30/24) •
- Hits Allowed: 3, 2x, MR vs Austin Peay (3/26/24)
- IP (Start): --
- IP (Relief): 4.2, vs. LSU (4/21/23)
- Strikeouts: 6, vs. LSU (4/21/23)
- ▶ ER Allowed: 4, vs. Little Rock (5/2/23)
- Runs Allowed: 4, vs. Little Rock (5/2/23)
- Walks: 3, vs. Kentucky (3/31/24)
- Hits Allowed: 4, 2x, MR at Mississippi State (4/15/23)

										JOI	NES' C	AREER	STATS												
Year	ERA	W	L	Арр	GS	CG	SHO	CBO	SV	IP	Н	R	ER	BB	SO	2 B	3 B	HR	BF	B/Avg	WP	HBP	BK	SFA	SHA
2023	4.36	1	1	19	0	0	0	0	2	33.0	31	17	16	20	29	6	0	3	151	.252	8	6	0	1	1
2024	6.75	0	0	11	0	0	0	0	0	13.1	13	11	10	9	16	1	0	4	63	.265	2	1	0	1	3
TOTAL	5.05	1	1	30	0	0	0	0	2	46.1	44	28	26	29	45	7	0	7	214		10	7	0	2	4



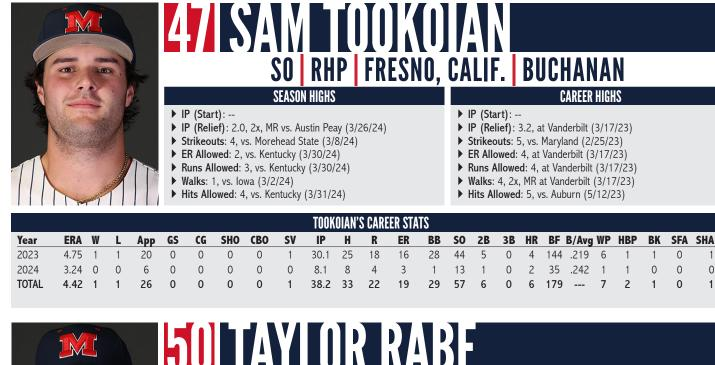
1

0

1

0

OLEMISSSPORTS.COM



	FR RHP GREENVILLE, S	.C. GREENVILLE SENIOR
	SEASON HIGHS	CAREER HIGHS
A COMP	 IP (Start): IP (Relief): 	 IP (Start): IP (Relief):
	 Strikeouts: ER Allowed: 	 Strikeouts: ER Allowed:
	 Runs Allowed: Walks: 	 Runs Allowed: Walks:
	 Hits Allowed: 	 Hits Allowed:
	RABE'S CAREER STATS	
Year ERA W L App	GS CG SHO CBO SV IP H R ER BB	SO 2B 3B HR BF B/Avg WP HBP BK SFA SHA

2024



ERA W

0.00

0.00 0 0

0

Year

2024

TOTAL

51 HUDSON CA	HMUN
FR RHP TUPELO,	
SEASON HIGHS	CAREER HIGHS
 IP (Start): IP (Relief): 1.0, vs. High Point (2/23/24) Strikeouts: ER Allowed: 	 IP (Start): IP (Relief): 1.0, vs. High Point (2/23/24) Strikeouts: ER Allowed:

Runs Allowed: --

Walks: 1, vs. High Point (2/23/24)

•

0 0 0 0 3 .000 0 0 0 0

1

- ER Allowed: --
- Runs Allowed: --
- Walks: 1, vs. High Point (2/23/24)

0

0

0

1.0 0

Hits Allowed: --

0

1

0

Hits Allowed: --**CALHOUN'S CAREER STATS** GS CG SHO CBO SV IP ER BB **SO** 2**B** 3**B BF B/Avg WP HBP** BK SFA SHA L Арр H R HR 0 0 0 0 0 0 1.0 0 0 0 0 0 0 .000 0 0 0 0 0 3 0 1 1

0



0

	52 FR	RHP/UT	GRENAD	A, MISS.	KIRK A	CADEMY	
	 IP (Start): IP (Relief): Strikeouts: ER Allowed: Runs Allowed: 	SEASON HIGHS		 IP (Start): IP (Relief) Strikeouts: ER Allowed Runs Allow 	: : d:	R HIGHS	
Year ERA W L App	 Walks: Hits Allowed: 		X'S CAREER STATS	 Walks: Hits Allowed B SO 2B 3E 	ed:	g WP HBP BK	SFA SHA

2024



54 AUSTIN SIM	MONS
FR LHP PINECRE	ST, FLA. PAHOKEE
SEASON HIGHS	CAREER HIGHS
▶ IP (Start):	▶ IP (Start):
▶ IP (Relief): 2.0, 2x, MR vs. Iowa (3/2/24)	IP (Relief): 2.0, 2x, MR vs. lowa (3/2/24)
Strikeouts: 3, 2x, MR vs. Austin Peay (3/26/24)	Strikeouts: 3, 2x, MR vs. Austin Peay (3/26/24)
► ER Allowed: 2, vs. Morehead State (3/10/24)	▶ ER Allowed: 2, vs. Morehead State (3/10/24)
Runs Allowed: 2, vs. Morehead State (3/10/24)	• Runs Allowed: 2, vs. Morehead State (3/10/24)
Walks: 2, 2x, MR vs. Morehead State (3/10/24)	Walks: 2, 2x, MR vs, Morehead State (3/10/24)

Walks: 2, 2x, MK vs. Morehead State (3/10/24)
 Hits Allowed: 3, vs. Morehead State (3/10/24)

										SIM	NONS	CARE	ER STAT	.2											
Year	ERA	W	L	Арр	GS	CG	SHO	CBO	SV	IP	Н	R	ER	BB	SO	2 B	3 B	HR	BF	B/Avg	WP	HBP	BK	SFA	SHA
2024	2.38	2	1	11	0	0	0	0	0	11.1	7	5	3	7	17	3	0	0	49	.171	3	1	0	0	0
TOTAL	2.38	2	1	11	0	0	0	0	0	11.1	7	5	3	7	17	3	0	0	49	.171	3	1	0	0	0

WEEK 8 | AT ARKANSAS

			GAME-	BY-GAME STAR	ERS BY POSI	TION				
Opponent	С	1B	2B	3B	SS	LF	CF	RF	DH	Р
Feb. 16 - Hawaii	Smithwick	Utermark	Burford	Fischer	Hill	Lege	Groff	Hughes	Ross	Quinn
Feb. 17 - Hawaii	Berch	Ross	Lege	Fischer	Hill	Utermark	Groff	Hughes	Gatlin	Dennis
Feb. 17 - Hawaii	Smithwick	Ross	Burford	Fischer	Hill	Utermark	Groff	Hughes	Furniss	Saunier
Feb. 18 - Hawaii	Smithwick	Ross	Burford	Fischer	Hill	Lege	Groff	Utermark	Gatlin	Maddox
Feb. 21 - Arkansas State	Berch	Utermark	Burford	Fischer	Hill	Lege	Groff	Hughes	Ross	Morris
Feb. 23 - High Point	Smithwick	Ross	Randle	Burford	Hill	Lege	Groff	Utermark	Gatlin	Quinn
Feb. 24 - High Point	Smithwick	Ross	Lege	Fischer	Hill	Kramer	Groff	Hughes	Furniss	Dennis
Feb. 25 - High Point	Smithwick	Ross	Burford	Fischer	Hill	Lege	Groff	Hughes	Furniss	Saunier
Feb. 27 - Little Rock	Berch	Ross	Burford	Fischer	Hill	Lege	Groff	Utermark	Furniss	Mendes
Feb. 28 - Missouri State	Smithwick	Ross	Burford	Fischer	Randle	Lege	Groff	Hughes	Furniss	Maddox
Mar. 1 - Iowa	Smithwick	Ross	Randle	Fischer	Hill	Lege	Groff	Hughes	Furniss	Dennis
Mar. 2 - Iowa	Smithwick	Ross	Randle	Fischer	Hill	Lege	Groff	Hughes	Furniss	Quinn
Mar. 3 - Iowa	Berch	Ross	Burford	Fischer	Hill	Lege	Groff	Utermark	Gatlin	Saunier
Mar. 6 - Memphis	Smithwick	Ross	Burford	Fischer	Hill	Lege	Groff	Hughes	Furniss	Maddox
Mar. 8 - Morehead State	Smithwick	Ross	Randle	Fischer	Hill	Lege	Groff	Hughes	Furniss	Dennis
Mar. 9 - Morehead State	Berch	Ross	Randle	Utermark	Hill	Lege	Groff	Hughes	Fischer	Doyle
Mar. 10 - Morehead State	Smithwick	Ross	Burford	Fischer	Hill	Lege	Groff	Hughes	Furniss	Saunier
Mar. 12 - ULM	Berch	Ross	Burford	Fischer	Hill	Lege	Groff	Hughes	Furniss	Maddox
Mar. 15 - South Carolina	Berch	Ross	Randle	Fischer	Hill	Lege	Groff	Hughes	Furniss	Dennis
Mar. 16 - South Carolina	Berch	Ross	Burford	Fischer	Hill	Lege	Groff	Hughes	Gatlin	Doyle
Mar. 17 - South Carolina	Berch	Ross	Randle	Fischer	Hill	Lege	Groff	Hughes	Furniss	Saunier
Mar. 19 - Southern Miss	Smithwick	Ross	Randle	Fischer	Hill	Lege	Groff	Hughes	Furniss	Maddox
Mar. 22 - Tennessee	Berch	Ross	Randle	Fischer	Hill	Lege	Groff	Hughes	Furniss	Dennis
Mar. 23 - Tennessee	Smithwick	Ross	Randle	Fischer	Hill	Lege	Groff	Hughes	Furniss	Doyle
Mar. 24 - Tennessee	Smithwick	Ross	Burford	Fischer	Hill	Lege	Groff	Hughes	Gatlin	Saunier
Mar. 26 - Austin Peay	Berch	Ross	Randle	Fischer	Hill	Lege	Groff	Hughes	Furniss	Carmack
Mar. 29 - Kentucky	Smithwick	Ross	Randle	Fischer	Hill	Lege	Groff	Hughes	Furniss	Maddox
Mar. 30 - Kentucky	Berch	Ross	Randle	Fischer	Hill	Lege	Groff	Hughes	Gatlin	Doyle
Mar. 31 - Kentucky	Berch	Ross	Randle	Fischer	Hill	Lege	Groff	Hughes	Furniss	Dennis
Apr. 2 - Memphis	Lyons	Utermark	Burford	Fischer	Hill	Lege	Groff	Hughes	Ross	Mendes

WEEK 8 | AT ARKANSAS

			GAME-BY-	GAME STARTER	S BY BATTING	ORDER			
Opponent	1	2	3	4	5	6	7	8	9
Feb. 16 - Hawaii	Hill	Utermark	Ross	Fischer	Lege	Groff	Hughes	Burford	Smithwick
Feb. 17 - Hawaii	Groff	Hill	Fischer	Ross	Lege	Hughes	Utermark	Gatlin	Berch
Feb. 17 - Hawaii	Hill	Fischer	Ross	Hughes	Groff	Smithwick	Utermark	Furniss	Burford
Feb. 18 - Hawaii	Hill	Groff	Ross	Fischer	Lege	Utermark	Gatlin	Burford	Smithwick
Feb. 21 - Arkansas State	Hill	Lege	Ross	Utermark	Groff	Fischer	Burford	Hughes	Berch
Feb. 23 - High Point	Hill	Groff	Lege	Utermark	Ross	Gatlin	Smithwick	Burford	Randle
Feb. 24 - High Point	Groff	Fischer	Lege	Ross	Hughes	Furniss	Hill	Kramer	Smithwick
Feb. 25 - High Point	Groff	Fischer	Lege	Ross	Furniss	Hill	Hughes	Burford	Smithwick
Feb. 27 - Little Rock	Groff	Fischer	Lege	Ross	Furniss	Hill	Utermark	Burford	Berch
Feb. 28 - Missouri State	Groff	Fischer	Ross	Furniss	Lege	Smithwick	Burford	Hughes	Randle
Mar. 1 - Iowa	Groff	Fischer	Ross	Furniss	Lege	Smithwick	Hill	Hughes	Randle
Mar. 2 - Iowa	Groff	Fischer	Ross	Furniss	Lege	Hughes	Hill	Smithwick	Randle
Mar. 3 - Iowa	Groff	Fischer	Ross	Lege	Utermark	Hill	Gatlin	Burford	Berch
Mar. 6 - Memphis	Groff	Fischer	Ross	Lege	Furniss	Hill	Hughes	Burford	Smithwick
Mar. 8 - Morehead State	Groff	Fischer	Ross	Lege	Hughes	Hill	Furniss	Smithwick	Randle
Mar. 9 - Morehead State	Groff	Fischer	Ross	Lege	Hughes	Hill	Utermark	Randle	Berch
Mar. 10 - Morehead State	Groff	Fischer	Ross	Lege	Hughes	Hill	Furniss	Burford	Smithwick
Mar. 12 - ULM	Groff	Fischer	Ross	Lege	Hill	Hughes	Burford	Furniss	Berch
Mar. 15 - South Carolina	Groff	Fischer	Ross	Lege	Hughes	Hill	Furniss	Berch	Randle
Mar. 16 - South Carolina	Groff	Fischer	Ross	Lege	Hill	Gatlin	Hughes	Burford	Berch
Mar. 17 - South Carolina	Groff	Fischer	Ross	Lege	Hughes	Hill	Furniss	Berch	Randle
Mar. 19 - Southern Miss	Groff	Ross	Fischer	Lege	Hughes	Hill	Furniss	Smithwick	Randle
Mar. 22 - Tennessee	Groff	Fischer	Ross	Lege	Hughes	Hill	Furniss	Berch	Randle
Mar. 23 - Tennessee	Ross	Fischer	Lege	Groff	Hughes	Hill	Furniss	Smithwick	Randle
Mar. 24 - Tennessee	Ross	Fischer	Lege	Groff	Hughes	Hill	Gatlin	Burford	Smithwick
Mar. 26 - Austin Peay	Hill	Fischer	Ross	Lege	Groff	Furniss	Hughes	Berch	Randle
Mar. 29 - Kentucky	Hill	Fischer	Ross	Lege	Groff	Hughes	Furniss	Smithwick	Randle
Mar. 30 - Kentucky	Hill	Fischer	Ross	Lege	Groff	Gatlin	Hughes	Berch	Randle
Mar. 31 - Kentucky	Hill	Fischer	Ross	Lege	Hughes	Groff	Furniss	Berch	Randle
Apr. 2 - Memphis	Groff	Ross	Lege	Fischer	Hill	Hughes	Utermark	Lyons	Burford

SEASON STATISTICS

Flavor	-			F			*	hr	ebi		-		ho	*	oto	0016	đ			80		•	-
9 Ethen Lege	.866		101	82	87	8	٥	8	81	69	.683	17	7	5	5	.469	\$	٥	3-3	36	4		1.00
20 Jackson Ross	.320	30-30	103	33	33	5	0	7	30	59	.573	31	2	25	1	.478	2	0	4-4	184	13	4	.980
10 Ethan Groff	.804	30-30	115	28	85	5	٥	5	16	65	.478	19	2	25	1	.406	2	2	10-10	62	2	1	.985
3 Andrew Fischer	.295	29-29	105	27	31	5	2	11	30	73	.695	22	3	21	3	.424	2	0	1-2	18	39	5	.919
27 Judd Utermork	.282	38-30	89	9	11	Ż	٥	Ż	S	19	.487	8	1	14	۰	.417	¢.	٥	1-2	20	3	1	.969
1 Treyson Hughes	.271	28-26	96	17	26	3	1	0	19	31	.323	10	2	19	1	.339	4	0	4-5	44	4	2	.960
14 Broydes Rondle	.265	22-15	61	11	13	2	1	2	11	23	.461	÷.	5	13	•	,406	Ú.	2	3-4	27	30	4	.942
7 Luke Hill	.250	29-29	100	18	25	3	1	1	15	33	.330	22	1	15	1	.381	3	0	9-10	28	55	5	.943
35 Will Pumles	.285	25-19	61	13	12	3	٥	4	15	27	.629	18	٥	17	•	.423	2	٥	0-0				,000
34 Eli Berch	.220	20-13	41	8	9	0	0	1	4	12	.293	5	3	7	2	.347	0	0	0-0	135	10	2	.986
12 Complet Suilwick	.200	17-15	45	7	9	3	õ	Ó	7	12	.267	15	3	20	ō	,422	ž	ŏ	0-0	155	12	2	.900
6 Reagan Burford	.196	22-15	51	8	10	2	0	3	10	21	.412	11	1	15	3	.349	0	0	0-0	12	24	3	.923
	10111			-		-		-							-		+					-	
24 Trenton Lyons	.545	10-1	11	2	6	1	0	0	1	7	.636	3	0	2	1	.643	0	0	1-1	13	1	1	.933
6 Bo Gotlin	.269	19-7	26	3	7	1	٥	1	7	11	.423	4	5	9	ð.	432	Ż	٥	1-1				,000
16 Drew Markle	.200	12-0	5	3	1	0	0	0	0	1	.200	2	0	1	0	.429	0	0	1-1	0	0	0	.000
4 Seth Femi	.167	6-0	6	Ó	1	Ó	1	Ó	Ó	3	.600	Ó	٥	2	٥	.167	Ó	٥	0-0	1			1.000
17 John Kramer	.000	8-1	7	ō	0	Ō	0	Ó	1	0	.000	1	Ō	5	ō	.125	Ó	0	0-0	0	0	Ō.	.000
28 Connor Chieoim	,000	1-0	1	Ó	Ó	Ď	٥	Ó	Ó	Ó	.000	Ó	ð	ð	1	.000	Ď	٥	0-0				,000
Totals	.279	30	954	219	266	43	6	45	202	456	.478	196	35	215	19	.411	23	4	38-43	759	234	34	.967
Opponents	.262	30	977	194	256	43	1	36	171	409	.419	133	34	305	11	.368	7	14	32-42	732	257	30	.971

LOB - Team (261), Opp (212), OPs tarmed - Teom (19), Opp (21).

(All games Sorted by Earned run avg)

Player	-	**-1	-	•		ett e0	-			r	•		-		*	hr	b/eng	-	hp I	bit:	-	she
2 Riley Heddox	4.02	2-2	7	6	Ō	0/0	Q	81.1	30	24	14	9	25	6	¢	1	.248	Ż	6	¢	-	1
44 Cole Telbert	0.00	0-0	- 4	٥	٥	0/0	Ø	3.1	3	1	۰	3	4	¢	¢	¢	.214	1	2	¢	٥	٥
51 Hudson Calhoun	0.00	0-0	1	0	0	0/0	0	1.0	0	0	0	1	0	0	0	0	.000	0	0	0	0	0
54 Austin Simmons	2,38	2-0	9	۰	۰	0/0	0	11.1	7	5	3	7	17	3	Û,	Û,	.171	3	1	¢	۰	۰
29 Ryne Rodriguez	2.45	0-0	7	0	0	0/0	0	3.2	5	5	1	4	6	0	0	0	.313	0	0	1	1	1
18 Mitch Murrell	2.84	2-1	9	۰	٥	0/0	0	12.2	10	5	4	2	12	3	Û,	Û,	.222	3	1	¢	۰	۰
47 Sam Tookoian	3.24	0-0	6	0	0	0/0	0	8.1	8	4	3	1	13	1	0	2	.242	1	1	0	0	0
23 Josh Hollitz	3.60	0-0	8	۰	٥	0/0	- 1	15.0	13	6	6	10	18	6	Û.	Û.	.228	1	٥	Û.	۰	۰
45 Mason Nichols	4.30	3-0	11	Ö	0	0/0	0	14.2	8	7	7	10	24	3	0	2	.163	1	2	0	0	1
37 Meeon Monte	5.94	1-1	10	1	٥	0/0	Û	16.2	16	13	11	7	15	3	Ó	3	.262	1	3	Ó	2	1
19 Liam Doyle	6.04	2-1	8	4	0	0/0	0	22.1	19	16	15	9	38	2	Ó	5	.232	0	3	1	0	2
40 Wes Mendes	6.61	0-0	Û.	2	٥	0/0	1	16.1	18	12	12	9	24	2	Ó	4	.261	1	3	Ó	1	•
46 Brayden Jones	6.75	0-0	11	ō	Ō	0/0	0	13.1	13	11	10	9	16	1	Ó	4	.265	2	1	0	1	3
21 JT Quinn	6.75	0-1	3	3	٥	0/0	O	9.1	14	13	7	10	14	1	Ó	1	.860	4	٥	Ó	1	1
25 Grayson Saunier	7.16	3-3	7	6	0	0/0	0	27.2	34	24	22	10	20	6	Ó	6	.296	1	1	0	0	2
22 Connor Speacer	7.36	0-1	8	۰	۰	0/0	8	7.1	6	6	6	3	14	Û,	Û.	Û.	.214	Û.	2	Û.	۰.	•
13 Kyler Carmack	9.00	0-0	6	1	0	0/0	0	8.0	10	9	8	9	8	0	1	3	.313	0	0	1	0	1
32 Gussar Dennis	9,21	3-2	ė.	7	٥	0/0	Ó	28.1	38	82	29	16	35	6	Ó	S	.822	3	8	1	1	1
38 Patrick Galle	11.57	0-0	4	0	Ō	0/0	Ó	2.1	4	4	3	4	2	Ó	Ó	0	.400	0	0	0	0	0
Totals	5.73	18-12	30	30	0	0/0	7	253.0	256	194	161	133	305	43	1	36	.262	24	34	4	7	14
Opponents	7.38	12-18	30	30	0	0/0	з	244.0	266	219	200	195	215	43	6	45	.279	40	35	3	23	4

PB - Team (13), C. Smithelick 10, E. Berch 2, T. Lyone 1, Opp (5). Pickoffe - Teora (5), A. Simmone 1, J. Quinn 1, W. Mendes 1, B. Jones 1, M. Norris 1, Opp (2).

SEASON STATISTICS - SEC ONLY

Record: 8-6 Home: 2-4 Avey: 1-2 SEC: 3-6

Fierer			*	r		*	*	hr	et l		-		h0	*	ofic.	00%	ø		e-e tt	80		•	-
10 Etkan Groff	.824	9-9	87	Ş	12	2	٥	Ż	6	20	.641	1	٥		1	.342	¢	٥	3-3	25	1	1	.964
14 Brayden Randle	.316	8-7	19	3	6	1	0	2	4	13	.684	3	0	6	0	.409	0	2	1-2	15	14	2	.935
35 Will Pumles	.808	8-6	13	2	- 4	2	٥	¢	1	6	.462	5	٥	3	٠	.500	¢	٥	0-0				,000
9 Ethan Lege	.300	9-9	30	8	9	0	0	2	4	15	.500	6	0	0	1	.405	1	0	1-1	10	0	0	1.000
7 Luice Hill	.261	9-9	82	- 4	9	1	٥	¢	5	10	.813	- 4	٥		٥	.351	1	٥	3-4	11	34	3	,693
3 Andrew Fischer	.273	9-9	33	8	9	0	0	5	7	24	.727	7	0	4	0	.400	0	0	0-0	4	17	0	1.000
20 Jackson Ross	.285	9-9	84	6		1	٥	Ż	6	15	.441	s	٥		٥	.333	¢	٥	0-0	54	7	2	.969
1 Treyson Hughes	.226	9-9	31	4	7	0	1	0	6	9	.290	4	0	7	1	.314	0	0	2-2	14	0	0	1.000
34 Ell Berch	.105	8-6	19	2	2	¢	٥	¢	1	2	.105	¢	1	4	1	.150	¢	٥	0-0	56	6	2	.969
27 Judd Utermork	1.000	4-0	2	ź	ź	¢	۰	1	1	s	2,500	1	٥	۰	٥	1.000	¢	٥	0-0				.000
24 Trenton Lyons	.667	3-0	3	0	2	0	0	0	0	2	.667	0	0	1	0	.667	0	0	0-0	0	0	1	.000
6 Reagon Burford	.260	5-2		1	2	¢	٥	¢	¢	2	.260	1	٥	4	٥	.333	¢	٥	0-0		1		1.000
12 Campbell Smithwick	.250	3-3	8	1	2	0	0	0	1	2	.250	0	0	4	0	.250	0	0	0-0	23	2	0	1.000
8 Bo Gettin	.000	8-3	11	Û,	Û,	Û,	٥	¢	1	Û,	.000	2	2	7	٥	.267	¢	٥	0-0				,000
16 Drew Markle	.000	2-0	2	1	0	0	0	0	0	0	.000	0	0	1	0	.000	0	0	0-0	0	0	0	.000
17 John Kramer	.000	1-0	1	¢	O	¢	٥	¢	¢	O	.000	¢	٥	•	٥	.000	¢	٥	0-0				,000
Totals	.261	9	283	47	74	7	1	14	43	125	.442	39	3	61	4	.355	2	2	10-12	219	73	13	.957
Opponents	.312	9	298	85	93	16	0	21	76	172	.577	45	11	80	3	.419	2	4	15-22	219	76	6	.980

LOB - Team (63), Opp (56). DPs turned - Team (6), Opp (4).

(SEC games only Sorted by Earned run avg)

Flatter	-	**-	-	•			-			r					*	hr I	e/end	-	h0	bi tte	.	de.
19 Llam Doyle	7.71	1-1	3	3	٥	0/0	¢	14.0	13	13	12	6	21	1	¢	4	.265	¢	2	1	٥	2
25 Grayson Saunier	15.30	0-2	3	2	0	0/0	0	10.0	22	18	17	2	5	4	0	6	.423	0	0	0	0	0
32 Gunnar Dennis	17.36	0-2	3	3	٥	0/0	Q	9.1	17	18	18	6	12	4	¢	4	.405	¢	4	¢	1	1
18 Mitch Murrell	0.00	1-0	3	٥	٥	0/0	O	4.1	2	¢	۰	1	5	1	¢	¢	.183	Ż	٥	¢	٠	٥
29 Ryne Rodriguez	0.00	0-0	3	0	0	0/0	0	2.0	3	1	0	1	- 4	0	0	0	.333	0	0	0	0	0
22 Connor Speacer	0.00	0-0	2	٥	۰	0/0	2	2.0	•	Û,	۰	1	2	¢	¢.	¢	.000	Û,	٥	¢	۰	٥
54 Austin Simmons	0.00	0-0	1	0	0	0/0	0	0.2	0	0	0	1	0	0	0	0	.000	0	0	0	0	0
2 Riley Hoddox	1.59	0-1	1	1	۰	0/0	O	5.2	3	- 4	1	Ż	4	¢.	¢	¢.	.168	1	2	¢.	٥	1
13 Kyler Carmack	2.25	0-0	2	0	0	0/0	0	4.0	2	1	1	4	5	0	0	1	.154	0	0	1	0	0
23 Josh Holitz	4.76	0-0	3	٥	۰	0/0	Û,	5.2	5	3	3	6	5	1	¢	¢.	.260	1	٥	¢	۰	٥
40 Wes Mendes	8.31	0-0	3	0	0	0/0	0	4.1	8	4	4	3	5	1	0	1	.400	0	0	0	0	0
46 Broydes Jones	11.57	0-0	2	٥	۰	0/0	O	2.1	2	3	3	3	2	¢	¢	1	.222	Û,	٥	¢.	٥	٥
45 Mason Nichols	13.50	1-0	5	0	0	0/0	0	4.2	5	7	7	5	7	2	0	2	.263	0	1	0	0	0
37 Meeon Monte	16,88	0-0	3	٥	۰	0/0	O	2.2	5	6	5	2	2	1	¢	1	.417	0	2	¢	1	٥
47 Sam Tookoian	18.00	0-0	1	0	0	0/0	0	1.0	4	3	2	0	1	1	0	1	.571	0	0	0	0	0
38 Petrick Galle	81.00	0-0	1	٥	•	0/0	Û,	0.1	2	4	3	2	•	O	¢	Q.	1.000	0	٥	¢	٥.	٥
Totals	9.37	3-6	9	9	0	0/0	2	73.0	93	85	76	45	80	16	0	21	.312	4	11	2	2	4
Opponents	5.30	6-3	9	9	0	0/0	1	73.0	74	47	43	39	61	7	1	14	.261	7	з	0	2	2

PB - Team (4), C. Smithwick 3, E. Berch 1. Pickelle - Team (3), W. Mendes 1, M. Mante 1, A. Simmons 1.

WEEK 8 | AT ARKANSAS

				RESULT	ſS				
Dete	Casonest		acere.	Inne	Overell	58 C	Plicities of record	Attend	
Feb 16, 2024	at Hawaii	w	5-4	(13)	1-0-0	0-0-0	M. Nichols (W 1-0)	4633	4:53
Feb 17, 2024	at Howall-1	W	6-2	7	2-0-0	0-0-0	0. Deanle (W 1-0)	-	2:01
Feb 17, 2024	at Hawaii-2	L	1-9	7	2-1-0	0-0-0	G. Saunier (L 0-1)	-	2:14
Feb 18, 2024	at Howall	ι	4-13	9	2-2-0	0-0-0	R. Meddex (L 0-1)	3712	3:32
Feb 21, 2024	ARKANSAS STATE	L	2-4	9	2-3-0	0-0-0	M. Morris (L 0-1)	10189	2:43
Feb 23, 2024	HEGH POINT	ι	8-7	9	2-4-0	0-0-0	J. Quian (L 0-1)	10128	2:39
Feb 24, 2024	HIGH POINT	w	12-2	7	3-4-0	0-0-0	G. Dennis (W 2-0)	9764	2:36
Feb 25, 2024	HIGH POINT	W.	25-2	7	4-4-0	0-0-0	0. Sounier (W 1-1)	9161	2:50
Feb 27, 2024	LITTLE ROCK	w	12-6	9	5-4-0	0-0-0	M. Morris (W 1-1)	8905	3:05
Feb 28, 2024	MISSOURI STATE	W	12-3	9	6-4-0	0-0-0	A. Simmons (W 1-0)	8694	3:18
Mar 01, 2024	IOWA	L	7-13	9	6-5-0	0-0-0	C. Spencer (L 0-1)	9295	4:10
Her 02, 2024	ICWA	W.	12-5	9	7-5-0	0-0-0	A. Simmons (W 2-0)	11226	3:26
Mar 03, 2024	IOWA	w	8-3	9	8-5-0	0-0-0	G. Saunier (W 2-1)	9293	3:14
Hor 06, 2024	MEMPHIIS	W	6-3	9	9-5-0	0-0-0	R. Maddax (W 1-1)	9168	2:58
Mar 08, 2024	MOREHEAD STATE	w	10-3	9	10-5-0	0-0-0	G. Dennis (W 3-0)	8778	2:31
Her 09, 2024	NOREHEAD STATE	W.	13-1	7	11-5-0	0-0-0	L. Dovie (W 1-0)	8996	2:30
Mar 10, 2024	MOREHEAD STATE	w	6-5	9	12-5-0	0-0-0	G. Saunier (W 3-1)	8854	2:44
Hor 12, 2024	at ULM	W	6-3	9	13-5-0	0-0-0	M. Nichola (W 2-0)	2028	2:26
* Mar 15, 2024	#20 SOUTH CAROLINA	w	5-4	9	14-5-0	1-0-0	M. Murrell (W 1-0)	8941	2:54
* Hor 16, 2024	#20 SOUTH CAROLINA	W.	12-3	9	15-5-0	2-0-0	L. Dovie (W 2-0)	9468	2:56
* Mar 17, 2024	#20 SOUTH CAROLINA	L	2-6	9	15-6-0	2-1-0	G. Saunier (L 3-2)	9225	2:57
Hor 19, 2024	vs #25 Southern Miss	W	8-3	9	16-6-0	2-1-0	R. Maddax (W 2-1)	3269	3:04
* Mar 22, 2024	at #7 Tennessee	L	3-15	7	16-7-0	2-2-0	G. Dennis (L 3-1)	5489	2:36
* Hor 23, 2024	at #7 Tennessee	W	8-5	9	17-7-0	3-2-0	M. Nichola (W 3-0)	5586	3:12
* Mar 24, 2024	at #7 Tennessee	L	4-15	7	17-8-0	3-3-0	G. Saunier (L 3-3)	5677	2:27
Mor 26, 2024	AUSTIN PEAY	W	13-9	9	18-8-0	3-3-0	N. Murrell (W 2-0)	9066	3:13
* Mar 29, 2024	#15 KENTUCKY	L	3-5	9	18-9-0	3-4-0	R. Maddox (L 2-2)	9650	3:00
* Nor 30, 2024	#15 KENTUCKY	L	9-17	9	18-10-0	3-5-0	L. Dovie (L 2-1)	10149	3:27
* Mar 31, 2024	#15 KENTUCKY	L	1-15	7	18-11-0	3-6-0	G. Dennis (L 3-2)	9040	2:42
Apr 02, 2024	at Memphie	L	4-9	9	18-12-0	3-6-0	N. Murrell (L.2-1)	1426	3:04

() extra insing game

TEAM GAME-BY-GAME STATISTICS Team Game-by-Came for Ole Niss (as of Apr 02, 2024) Batting (All games)

Date	Company and		г	- b		2	3				24	a de		بريانا		đ	-	k		а	e		
Feb 16	al. Haveañ	- 47	- 5	- 5	5	2	Ð	1	- 14	1∎	1	a	Ð	- 5	Ð	1	1	12		11	1	15	. 191
Feb 17	at Hawaii	27	5	7	5	3	0	2	16	2	0	0	1	0	0	0	0	4	21	8	0	3	.216
Feb 17	al. Haveañ	25	1	3	1		Ð	a	- 3	3	Ð	a.	Ð	a	Ð	a	Ð	11	ъ	7	1	7	. 190
Feb 18	at Hawaii	31	4	5	4	1	0	0	6	4	0	1	0	2	0	2	0	5	24	9	6	8	.183
Feb 21	ARONSAS STATE	25	Z	- 5	Z	1	Ð	1		5	Ð	1	Ð	Z	Ð	a	3	- 5	22	11	Ð	7	.181
Feb 23	HIGH POINT	33	3	9	3	1	0	1	13	4	0	0	0	2	0	0	2	5	27	10	2	9	.197
Feb 24	HIGH POINT	24	12	Ē	Z	1	1	4	21	12	Ð	a	Ð	a.	Ð	1	Ð	- 5	21		1	E.	204
Feb 25	HIGH POINT	29	25	16	25	3	1	5	36	19	0	0	0	1	0	3	2	2	21	3	0	9	.245
Feb 27	LITTLE ROCK	35	12	- 14	T	2	Ð	4	25		1	-5	Ð	1	Ð	Z	Ð	5	77	5	Ð	12	25
Feb 28	MISSOURI STATE	34	12	9	8	2	1	0	13	8	0	4	0	2	1	0	1	9	27	7	1	9	.263
Mar D1	KONON.	33	7	- 4	7	1	Ð	1	Z	13	Ð	a	Ð	Z	1	Z	Ð	14	22	5	Ð	17	.251
Mar 02	IOWA	32	12	11	12	1	0	2	18	10	0	1	0	4	0	3	0	10	27	7	1	13	.268
Mar 0 8	KNMA	2		- 5	7		Ð	1			Ð	3	Ð	4	Ð	Z	Ð	7	77		Z	1	377
Mar 06	MEMPHIS	31	5	9	5	2	0	3	20	9	0	1	0	1	0	0	1	7	27	7	0	12	.264
Mar 06	NOREHEAD STATE	S4	10	13	Ð	- 4	Ð	1	20	5	Ð	Z	1	a	Ð	a	Ð	- 5	77	- 4	Z	5	273
Mar 09	MOREHEAD STATE	29	13	11	11	1	0	0	12	9	0	2	0	1	0	1	0	5	21	2	0	9	.279
Mar 10	NOREHEAD STATE	- 90	6	7	6		Ð	3	- 16	7	Ð	a.	Ð	a	Ð	a	Ð	5	27	13	1	7	27
Mar 12	at ULM	37	5	12	4	2	1	0	16	3	0	2	0	2	0	1	2	7	27	12	0	11	.279
15	SOUTHCAROLINA	25	- 5	- 5	3	1	Ð	a	Ð	7	Ð	3	1	a	Ð	a	3	3	22		1	7	261
Mar 16	SOUTH CAROLINA	36	12	13	12	1	0	5	29	4	0	3	0	2	0	0	1	10	27	4	0	6	.285
4 6 1 7	SOUTHCAROLINA	32	2	- 5	2		1	a	7	E.	Ð	a.	Ð	a	Ð	a	Ð	7	22	1	1		\mathbf{Z}
Mar 19	vs Southern Miss	34	8	10	7	2	0	1	15	5	0	3	0	1	0	1	1	8	27	9	1	9	.280
14 2 2 2	al Terresse	- 27	3	Ē	- 3	2	Ð	1	11	3	Ð	a	1	a	Ð	a	Ð	- 4	ъ.	E	1	E	2R
Mar 23	at Tennessee	35	8	9	7	1	0	3	19	6	1	3	0	0	1	0	0	8	27	6	1	7	.277
14 - 24	al Terresse	- 31	- 4	11	- 4		Ð	Z	17	1	Ð	1	Ð	a	Ð	a	Ð	- 9	- 16	2	Ð	7	380
Mar 26	AUSTIN PEAY	32	13	12	10	0	1	1	17	9	0	2	0	2	0	2	1	8	27	8	2	8	.284
14 2 29	KENTUCKY	33	- 3	7	Z	1	Ð	1	11		Ð	a	Ð	1	1	a	Ð	7	22	- 14	3	11	261
Mar 30	KENTUCKY	35	9	10	9	1	0	2	17	3	0	0	0	C	0	2	0	6	27	16	6	4	.281
46ar 31	KENTUCKY	25	1	4	1		Ð	a	- 4	3	Ð	a	Ð	a.	Ð	a	Ð	3	21	7	Ð	5	27
Apr 02	at Memphis	36	4	11	3	7	0	0	18	3	0	1	1	0	0	0	1	5	24	6	0	8	.279
Totals		954	Z1 9	25	702	43	6	45	66	155	3		5	Æ	4	23	15	215	738	724	34	Z 61	273

WEEK 8 | AT ARKANSAS



1 • Treyson Hughes Jr. • OF • TR Warner Robins, Ga. Mercer



10 • Ethan Groff Sr. • OF • 1L Orlando, Fla. Tulane



20 • Jackson Ross Sr. • IF/OF • TR Lakeland, Fla. Florida Atlantic



28 • Connor Chisolm Jr. • OF • JC Madison, Miss. Hinds CC



38 • Patrick Galle Fr. • RHP • RS Biloxi, Miss. Biloxi



50 • Taylor Rabe Fr. • RHP • HS Greenville, S.C. Greenville Senior



12 • Campbell Smithwick

Fr. • C • HS

Oxford, Miss.

Oxford

21 • JT Quinn

So. • RHP • 1L

Tampa, Fla.

Berkeley Prep

29 • Ryne Rodriguez

So. • LHP • JC

Fort Worth, Texas

Weatherford College

39 • Gabe Smith

Fr. • RHP • HS

Edwardsville, Ill.

Father McGivney Cath.

51 • Hudson Calhoun

Fr. • RHP • HS

Tupelo, Miss.

McCallie

3 • Andrew Fischer So. • IF • TR Manasquan, N.J. Duke

13 • Kyler Carmack

So. • RHP • TR

Cabot, Ark.

Arkansas State

22 • Connor Spencer

Sr.* • RHP • TR

Hernando, Miss.

SE Louisiana

31 • Corey Braun

Jr. • LHP • JC

Seminole, Fla.

Santa Fe College

40 • Wes Mendes

Fr. • LHP/OF • HS

Tampa, Fla.

Tampa Jesuit

52 • Hudson Mattox

Fr. • RHP/UT • HS

Grenada, Miss.

Kirk Academy



4 • Seth Farni $\mathsf{Fr.}\, \bullet\, \mathsf{OF}\, \bullet\, \mathsf{HS}$ Gulfport, Miss. St. Stanislaus



14 • Brayden Randle Fr. • IF • HS Rockwall, Texas Rockwall



23 • Josh Mallitz Jr. • RHP • 2L Tampa, Fla. Tampa Jesuit



32 • Gunnar Dennis Jr. • LHP • JC Pearl, Miss. Meridian CC



43 • Cole Ketchum So. • RHP • 1L West Point, Miss. Heritage Academy



54 • Austin Simmons Fr. • LHP • HS Pinecrest, Fla. Pahokee



RADIO/TV ROSTER

6 • Reagan Burford Sr. • IF • 2L Germantown, Tenn. NW Florida State



16 • Drew Markle Fr. • IF/OF • HS Katy, Texas Tompkins



24 • Trenton Lyons Fr. • C/UT • HS Memphis, Tenn. Christian Brothers



33 • Xavier Rivas Sr. • LHP • 1L Portage, Ind. Indianapolis



44 • Cole Tolbert Jr. • RHP • 1L Laurel, Miss. Pearl River CC



OleMiss



5 • Mike Bianco Head Coach 24th Season



7 • Luke Hill So. • IF • TR Baton Rouge, La. Arizona State



17 • John Kramer Jr. • OF • 2L Wildwood, Mo. Lafayette



25 • Grayson Saunier So. • RHP • 1L Memphis, Tenn. Collierville



34 • Eli Berch So. • C • JC Bixby, Okla. Chipola College





18 • Mitch Murrell

Sr. • RHP • 4L

Ocean Springs, Miss.

Ocean Springs

26 • Hunter Elliott

Jr. • LHP • 2L

Tupelo, Miss.

Tupelo

Sr. • IF • 1L Abbeville, La. Delgado CC

9 • Ethan Lege



19 • Liam Doyle So. • LHP • TR Derry, N.H. Coastal Carolina



27 • Judd Utermark So. • IF • 1L Charlotte, N.C. Charlotte Christian



37 • Mason Morris So. • IF/RHP • 1L Tupelo, Miss. Tupelo



47 • Sam Tookoian So. • RHP • 1L Fresno, Calif. Buchanan



30 • Mike Clement

Assistant Coach

10th Season



36 • Chris Cleary Assistant Coach 6th Season



So. • IF • 1L

Nacogdoches, Texas

Nacogdoches

















