

# **2025 GAME NOTES**

Ole Miss Athletics Communications | 908 All-American Drive | Oxford, MS 38655 BSB Contact: Kyle Birnbrauer | Email: kyleb@olemiss.edu | Phone: 662-816-3671 Web: OleMissSports.com/sports/baseball | Twitter: @OleMissBSB | Instagram: @olemissbsb Facebook: Facebook.com/OleMissBaseball | TikTok: @olemissbsb

# MARCH 14-16 // OXFORD, MISS.

RECOR	D	RECORD -	RANKING-	
14-2		0-0	13/15/15/23/	23
HEAD COACH	-RECORD-	-YEAR-	—OM RECORD —	-YEAR
Mike Bianco	1,020-616-1	<b>28</b> th	920-545-1	25th

### 2025 SCHEDULE

	2023 3011200	LL
DATE	OPPONENT	RESULT/TIME (CT)
Feb. 14 Feb. 15	#21 Arizona\$	W, 2-1
Feb. 15	#19 Texas\$	L, 0-10 (7)
Feb. 16	#15 Clemson\$	W, 15-5 (7)
Feb. 18	Arkansas State	W, 4-2 (10)
Feb. 21	Eastern Kentucky	W, 4-2 (10) W, 8-0
Feb. 22	Eastern Kentucky	W, 9-4
Feb. 23	Eastern Kentucky	W, 9-3
Feb. 25	#22 Southern Miss	W, 15-8
Feb. 28	Wright State	W, 9-1
March 1	Wright State	W, 8-3
March 2	Wright State	W, 7-3
March 4	SE Louisiana	Canceled (Weather)
March 5	Murray State	W, 8-7 (10)
March 7	Jacksonville State	W, 7-4
March 8	Jacksonville State	W, 12-4
March 9 March 11	Jacksonville State at South Alabama	W, 13-2 (8)
March 14	#3 Arkansas*	L, 5-14
March 14 March 15	#3 Arkansas*	2 p.m.
March 16	#3 Arkansas*	1:30 p.m. 1:30 p.m.
March 18	Southern Miss&	
March 21	at Missouri*	6 p.m. 6 p.m.
March 22	at Missouri*	4 p.m.
March 23	at Missouri*	4 p.m.
March 25	Memphis	6:30 p.m.
March 27	Florida*	7 p.m.
March 28	Florida*	6:30 p.m.
March 29	Florida*	1:30 p.m.
April 1	Jackson State	4 p.m.
April 3	at Kentucky*	6 p.m.
April 4	at Kentucky*	5:30 p.m.
April 5	at Kentucky*	1 p.m.
April 8	at Memphis	6 p.m.
April 9	Alcorn State	4 p.m.
April 11	Tennessee*	6:30 p.m.
April 12	Tennessee*	4 p.m.
April 13	Tennessee*	2 p.m.
April 15	Little Rock	11 a.m.
April 17	at South Carolina*	5:30 p.m.
April 18	at South Carolina*	6 p.m.
April 19	at South Carolina*	1 p.m.
April 22	Mississippi State&	6 p.m.
April 25	Vanderbilt*	6:30 p.m.
April 26	Vanderbilt*	5 p.m.
April 27	Vanderbilt*	1:30 p.m.
April 29	Austin Peay	6:30 p.m.
May 2	at Oklahoma*	6:30 p.m.
May 3	at Oklahoma*	4 p.m.
May 4	at Oklahoma*	2 p.m.
May 9 May 10	at Mississippi State*	7:30 p.m.
May 10	at Mississippi State *	
May 11 May 13	at Mississippi State* <b>UT Martin</b>	6:30 p.m.
May 13 May 15	Auburn*	6:30 p.m.
May 16	Auburn*	6:30 p.m.
May 17	Auburn*	1:30 p.m.
May 20-25		1.50 p.m.
	2 NCAA Regionals	
Jun. 6-9	NCAA Super Regionals	
Jun. 13-23		
	5	
Bold indica	ates home game	

### Bold indicates home game

- Southeastern Conference game

\$ - Shriners Children's College Showdown (Arlington, TX) & - Pearl, Miss.





### LEADING OFF

• Ole Miss dropped their midweek matchup to South Alabama 14-5 on the road.

• The Rebels won 13 games in a row from February 16 to March 9,

their longest winning streak since they won 16 in a row during the 2020 season.

• Ryan Moerman has hit .457 (21-for-46) with 21 RBI, 17 runs scored, and six home runs during his 11-game hitting streak.

• Moerman hit two home runs in Sunday's win over Jacksonville State, including a walk-off grand slam, the first grand slam from an Ole Miss player since Calvin Harris in 2023.

• Mason Nichols, Will McCausland, and Landon Waters combined to two-hit Jacksonville State on Sunday, the first two-hitter since February of 2020.

· Ole Miss was ranked in all five polls this week with the highest being

No. 13 by D1Baseball. The Rebels were also slotted at No. 15 in both the Baseball America and USA Today coaches' poll and No. 23 in the Perfect Game and NCBWA polls.

· Riley Maddox has allowed just one run and struck out 14 batters over his last three starts.

· Ole Miss' offense comes into the week ranked fifth in the NCAA in home runs per game, averaging 2.07 long balls per game. They are also ranked ninth in total home runs with 31.

• The Rebels' ERA of 3.48 is the 25th best in the country and they are also ranked 10th in strikeouts per nine innings at 11.7.

• Ryan Moerman is now top 40 in the NCAA in doubles, doubles per game, total bases, slugging percentage, home runs, and home runs per

### PROJECTED STARTING LINEUP

Pos.	No.	Name	Yr.	B/T	GP-GS	Avg.	R	Н	2 <b>B</b>	3B	HR	RBI	SLG%	BB	HBP	SO	OBP	SB-ATT
С	12	Campbell Smithwick	So.	L/R	10-10	.176	2	6	1	0	1	7	.294	4	4	9	.333	0-0
1B	36	Will Furniss	Jr.	L/R	11-11	.250	6	9	0	0	2	8	.417	9	0	11	.400	0-0
2B	7	Luke Hill	Jr.	R/R	15-15	.358	20	19	0	1	3	11	.566	13	3	9	.493	3-4
3B	27	Judd Utermark	Jr.	R/R	16-16	.283	13	17	3	0	7	17	.683	8	2	20	.386	3-6
SS	6	Owen Paino	Fr.	L/R	12-11	.194	6	7	0	0	1	3	.278	3	2	10	.286	0-1
LF	18	Ryan Moerman	Sr.	R/R	16-16	.397	18	25	8	0	7	24	.857	8	3	16	.486	3-3
CF	51	Isaac Humphrey	Sr.	R/R	15-15	.314	17	16	6	0	3	13	.608	14	2	12	.478	4-5
RF	4	Mitchell Sanford	Sr.	L/R	16-16	.281	16	16	3	0	2	14	.439	12	1	14	.408	5-5
DH	9	Hayden Federico	Fr.	S/R	13-12	.333	14	16	2	0	1	7	.438	10	5	3	.492	4-6

# ON THE MOUND

POSITION PLAYERS

game.

		NOUND																
Pos.	No.	Name	Yr.	App-GS	W-L	ERA	IP	Н	R	ER	BB	S0	2B	3B	HR	Avg.	WP	HBP
LHP	26	Hunter Elliott	R-Jr.	4-4	3-0	1.86	19.1	11	4	4	11	25	2	0	1	.177	0	4
RHP	2	Riley Maddox	Sr.	4-4	3-1	3.44	18.1	14	7	7	8	20	2	0	0	.219	0	2
RHP	45	Mason Nichols	Sr.	4-4	1-0	4.20	15.0	13	7	7	5	22	3	0	2	.232	3	1

Dates: March 14-16	
First Pitch (CT): 2 p.m. / 1:30 p.m.	,
1:30 p.m.	
Location: Oxford, Miss.	
Venue: Swayze Field	
TV: SECN+	
PxP: Jake Hromada	
Analyst: Keith Kessinger	
Radio: Ole Miss Radio Network	
PxP: Gary Darby / David Kellum	
Analyst: Brad Henderson	

GAME INFO

# **SERIES HISTORY**

vs. ARK .: Arkansas leads, 62-53. Last meeting was April 6, 2024. No. 1 Arkansas defeated Ole Miss 7-4. (Swept series)

### NUMBERS TO KNOW



the RPI, the second-highest ranked SEC team, trailing only Tennessee who is ranked 5th.

Three ranked wins in February are the most by the Rebels since the 2021 season

# WEEK 5 | ARKANSAS

QUICK FACTS
UNIVERSITY NameUniversity of Mississippi (Ole Miss)
LocationOxford, Miss.
FoundedNov. 6, 1848 Enrollment22,951
Nickname
Colors Cardinal Red & Navy Blue
ConferenceSoutheastern (West)
ChancellorDr. Glenn Boyce Athletics DirectorKeith Carter
Faculty Athletics RepresentativeRon Rychlak
STADIUM INFO Home Stadium Oxford-University Stadium/Swayze Field
Capacity
Dimensions LF-330, LC -365, CF-390
COACHING STAFF
Head Coach
Alma MaterLSU, 1989
Record at Ole Miss
Year at Ole Miss
Assistant Coach
Alma MaterOle Miss, 2004
Year at Ole Miss
Assistant Coach
Alma MaterMorningside College, 2002 Year at Ole Miss11th
Assistant Coach
Alma Mater Mississippi College, 2005
Year at Ole Miss1st
PROGRAM HISTORY
First Year 1893
All-Time Record
All-Time SEC Record
SEC Regular Season Championships
SEC Regular Season Championships
SEC Tournament Championships
(1977, 2006, '18) SEC West Championships 15
(1954, '56, '59, '60, '63, '64, '67, '69,
(1954, '56, '59, '60, '63, '64, '67, '69, '72, '77, '82, 2005, '09, '14, '18) NCAA Tournament Appearances
NCAA Tournament Appearances
NCAA Tournament Record72-54 (.571) NCAA Regional Championships12
(1956, '64, '69, '72, 2005
(1956, '64, '69, '72, 2005 '06, '07, '09, '14, '19, '21, '22)
NCAA Super Regional Appearances
NCAA Super Regional Appearances
(1956, '64, '69, '72, 2014, '22)
All-America Selections
All-SEC Selections
TEAM INFORMATION Letterwinners Returning/Lost
Position Starters Returning/Lost
Pitchers Returning/Lost
Newcomers

DAILY SCHEDULE									
TUESDAY WEDNESDAY THURSDAY FRIDAY SATURDAY SUNDAY									
• at South Alabama 4 p.m.	• Off Day	• Practice	• vs. Arkansas 6:30 p.m.	• vs. Arkansas 1:30 p.m.	• vs. Arkansas 1:30 p.m.				
	* All times central and subject to change								

ATHLETICS COMMUNICATIONS: Ole Miss Assistant Director of Athletic Communications Kyle Birnbrauer handles all communications duties for the Ole Miss baseball program. For any questions or special requests, contact him on his cell at (662) 816-3671 or reach him by email at kyleb@olemiss.edu.

**PRACTICES/INTERVIEWS**: The Rebels practice throughout the week at Oxford-University Stadium/Swayze Field, with practice typically occurring from 2-5 p.m. CT. All practices are open to the media. Media wishing to arrange interviews with coaches or players either in person or remotely should contact Assistant Director of Athletic Communications Kyle Birnbrauer. All interview requests must be made at least 24 hours in advance. Media availability for players is subject to the team's time management plan.

**CREDENTIALS:** Requests for credentials must be sent to Kyle Birnbrauer (kyleb@olemiss.edu) at least 24 hours prior to each game. Please only submit credential requests for games you are sure to attend. Priority will be given to media outlets and members who regularly cover Ole Miss baseball.

**CREDENTIAL PICKUP/STADIUM ENTRANCE**: Credentials can be picked up on gameday at the Oxford-University Stadium will call window to the left of the main gate. Gates open one hour prior to first pitch for midweek games and two hours prior to weekend games, including Thursday games of weekend series. Outside of ADA considerations, media members are not permitted to utilize the elevator or enter the Diamond Club area. Media members can access the press box using the stairs between Section M and N.

PARKING: Media parking will once again be in Lot A, adjacent to the Main Athletics Building off of Gertrude Ford Blvd. When you are approved for single-game credentials, you will also be added to the pass list for Lot A.

PHOTOGRAPHY/VIDEOGRAPHY: Still photographers may shoot from the film deck behind home plate or inside the camera wells down both base lines. Photographers are not allowed to shoot from within the dugout area. Any photographer not following the guidelines may have their credentials revoked at any time. Credentials must be clearly and properly displayed at all times. To request a credential, please contact Kyle Birnbrauer in the Ole Miss Athletics Communications office.

VISITING RADIO: Please contact the Kyle Birnbrauer in the Ole Miss Athletics Communications Office for credentials. The visiting radio booth is behind home plate on the first base side of the plate. Space for a crew of four is allowed for each broadcasting medium. As required by the SEC, Ole Miss provides phone lines for visiting radio.

**POSTGAME MEDIA**: Both team locker rooms are <u>CLOSED</u> to the media following the game, by facility policy. Selected players will be brought to the media down the first base line following a 10-minute cooling off period. Ole Miss head coach Mike Bianco will address the media approximately 10 minutes after the game following player interviews. On some occasions, the selected players and coach may also be requested for radio interviews with the Ole Miss Radio Network or national television, and will meet those obligations for interviews first.

**TELEVISION INFORMATION:** All Ole Miss home games not already scheduled for national television are broadcasted live on SEC Network+ via WatchESPN.com and the ESPN app. Links for these broadcasts are made available on the schedule page at OleMissSports.com, as well as in each week's preview. All other games scheduled on the ESPN family of networks can be found on the schedule page online.

LIVE STATS: Live stats are available for each Ole Miss baseball game. Links to follow will be made available online at OleMissSports. com, and can generally be found specifically in game previews or game notes. For all Rebel home games, live stats are available via StatBroadcast on the schedule page at OleMissSports.com or by visiting olemiss.statbroadcast.com.

FTP: Ole Miss offers free FTP downloads of game highlights and interviews with coaches and players for television stations to use during regularly scheduled news/sportscasts. To access the Ole Miss FTP site, please contact Jake Hromada at 440-242-1262 or jahromad@olemiss.edu. Press conferences, media opportunities, practices and any form of competition may not be broadcast live without prior consent of the athletics department. Content attained via FTP should be credited to Ole Miss Sports Productions.



McMiss.

NUMERICAL

# WEEK 5 | ARKANSAS

PRONUNCIATION

# 2025 ROSTER

		POS.	B/T	HT./WT.	YREXP.	HOMETOWN/PREVIOUS SCHOOL
	Brayden Randle	IF	L/R	5-9/175	So1L	Rockwall, Texas/Rockwall
2	Riley Maddox	RHP	R/R	6-1/210	Sr3L	Pearl, Miss./Jackson Prep
;	Luke Cheng	IF	R/R	6-0/185	SrTR	Olney, Md./Illinois State
ŀ	Mitchell Sanford	OF	L/R	6-2/210	SrTR	Berwick, La./New Orleans
5	Owen Paino	IF	L/R	6-3/225	FrHS	Poughkeepsie, N.Y./Roy C. Ketcham
7	Luke Hill	IF	R/R	6-1/200	Jr1L	Baton Rouge, La./Arizona State
5	Tate Sirmans	UT	R/R	6-2/190	FrHS	Valdosta, Ga./Lowndes
)	Hayden Federico	IF	S/R	5-11/195	FrHS	West Monroe, La./West Monroe
0	Cade Townsend	RHP	R/R	6-1/185	FrHS	Aliso Viejo, Calif./Santa Margarita Catholic
2	Campbell Smithwick	С	L/R	6-0/190	So1L	Oxford, Miss./Oxford
4	Cooper Johnson	LHP/1B	L/L	6-4/220	FrHS	Jefferson, Ga./Mountain View
6	Brayden Jones	RHP	R/R	6-0/200	Jr2L	Madison, Miss./Madison-Ridgeland Academy
7	Will McCausland	RHP	R/R	6-0/190	JrTR	Harleysville, Pa./Saint Joseph's
8	Ryan Moerman	OF	R/R	6-0/210	SrTR	Lockport, III./IIIinois
9	Walker Hooks	LHP	L/L	6-4/265	FrHS	Brandon, Miss./Brandon
20	Collin Reuter	C/IF	R/R	6-2/235	JrTR	Olive Branch, Miss./BYU
1	Mason Morris	RHP	R/R	6-4/225	Jr2L	Tupelo, Miss./Tupelo
2	Connor Spencer	RHP	R/R	6-2/225	Sr1L	Hernando, Miss./Southeastern Louisiana
3	Hudson Calhoun	RHP	R/R	6-4/210	So1L	Tupelo, Miss./McCallie
24	Austin Fawley	С	R/R	6-1/205	SoTR	West Palm Beach, Fla./Kentucky
5	Ethan Surowiec	IF	R/R	6-1/220	FrHS	Gulfport, Miss./Gulfport
26	Hunter Elliott	LHP	L/L	6-3/215	RJr2L	Tupelo, Miss./Tupelo
27	Judd Utermark	IF	R/R	6-5/250	Jr2L	Charlotte, N.C./Charlotte Christian
28	Connor Chisolm	OF	L/R	5-10/180	Sr1L	Madison, Miss./Hinds CC
29	Ryne Rodriguez	LHP	L/L	6-2/190	Jr1L	Fort Worth, Texas/Weatherford College
32	Gunnar Dennis	LHP	L/L	6-3/220	Sr1L	Pearl, Miss./Meridian CC
34	Landon Waters	RHP	R/R	6-1/210	JrJC	Grenada, Miss./Meridian CC
35	Owen Hancock	RHP	R/R	6-5/205	FrHS	Sylvester, Ga./Worth County
36	Will Furniss	IF	L/R	6-4/240	Jr2L	Nacogdoches, Texas/Nacogdoches
37	Brett Moseley	OF	L/R	6-3/195	FrHS	Trussville, Ala./Trussville
38	Patrick Galle	RHP	R/R	6-2/215	So1L	Biloxi, Miss./Biloxi
39	Jackson Miller	OF	R/R	6-0/195	FrHS	Palm Beach, Fla./Benjamin
10	JP Robertson	RHP	R/R	6-0/190	SoJC	Madison, Miss./Pearl River CC
13	Cole Ketchum	RHP	R/R	6-1/210	RSo1L	West Point, Miss./Heritage Academy
4	Jake Reigert	RHP	R/R	6-6/238	FrHS	Cottage Grove, Minn./East Ridge
5	Mason Nichols	RHP	R/R	6-5/220	Sr3L	Jackson, Miss./Jackson Prep
17	Sam Tookoian	RHP	R/R	6-5/240	Jr2L	Fresno, Calif./Buchanan
50	Taylor Rabe	RHP	R/R	6-5/200	RFrHS	Greenville, S.C./Greenville Senior
51	Isaac Humphrey	OF	L/L	6-2/215	SrTR	Livermore, Ky./Louisville

### 5 Bianco, Mike BEE-ain-co 23 Calhoun, Hudson Canney, Alex 55 3 Cheng, Luke "Chang" 28 Chisolm, Connor Clement, Mike CLEM-et 30 Dennis, Gunnar 32 26 Elliott, Hunter Fawley, Austin 24 9 Federico, Hayden 36 Furniss, Will FERN-iss Galle, Patrick 38 GAL-ay 35 Hancock, Owen Hill, Luke 7 Hooks, Walker 19 51 Humphrey, Isaac Johnson, Cooper 14 16 Jones, Brayden 43 Ketchum, Cole Maddox, Riley 2 McCausland, Will 17 Miller, Jackson 39 Moerman, Ryan MORE-man 18 21 Morris, Mason 37 Moseley, Brett Nichols, Mason 45 6 Paino, Owen "Rayb" 50 Rabe, Taylor Randle, Brayden 1 44 Reigert, Jake RYE-gurt 20 Reuter, Collin ROOT-er 40 Robertson, JP "Ryan" 29 Rodriguez, Ryne 4 Sanford, Mitchell Sirmans, Tate 8 Smithwick, Campbell 12 sur-OH-wick 25 Surowiec, Ethan 47 Tookoian, Sam TWO-koy-ahn Townsend, Cade 10 YOU-ter-mark 27 Utermark, Judd 34 Waters, Landon

**ALPHABETICAL** 

NO. NAME

# **COACHING AND SUPPORT STAFF**

NO.	NAME	POSITION	AT OLE MISS	ALMA MATER (YEAR)
5	Mike Bianco	Head Coach	25th Season	LSU (1989)
15	Carl Lafferty	Assistant Coach/Recruiting Coordinator	19th Season	Ole Miss (2004)
30	Mike Clement	Assistant Coach	11th Season	Morningside (2002)
31	Joel Mangrum	Assistant Coach	1st Season	Mississippi College (2005)
13	Tyler Keenan	Student Assistant Coach	1st Season	Ole Miss (2020)
	Chris Cleary	Director of Operations	7th Season	Menlo (2012)
	Chris Goudoras	Director of Analytics	8th Season	Bentley (2015)
	Josh Porter	Senior Athletic Trainer	13th Season	UNCG (2007)
	John Carello	Strength and Conditioning	4th Season	Kean University (2019)

BY STATE							
NO.	STATE	NO.	STATE				
1	Alabama	1	Minnesota				
2	California	17	Mississippi				
3	Florida	1	New York				
3	Georgia	1	North Carolina				
1	Illinois	1	Pennsylvania				
1	Kentucky	1	South Carolina				
3	Louisiana	3	Texas				
1	Maryland						



### IT JUST MEANS MORE, MAN

Ryan Moerman is currently riding an 11-game hitting streak and is hitting .457 (21-for-46) with 21 RBI, 17 runs scored, and six home runs during that stretch. He hit .529 (9-for-17) with 10 RBI and two home runs over four games last week.

The Illinois transfer has been personally responsible for 32.1 percent of the Rebels runs scored this season. Moerman has driven in 24 and scored 18 of the 131 runs Ole Miss has scored on the season.

### **RETURN TO FORM**

Over his last three starts Riley Maddox has a 3-0 record, allowing just one run and striking out 14 batters while working five innings in all three outings. He has held opponents to three or fewer hits in each outing and has not allowed an extra-base hit during that time.

### **RETURN OF THE KING**

Hunter Elliott was named the Dick Howser Trophy National Pitcher of the Month by the National Collegiate Baseball Writers Association for the month of February.

Elliott made three starts in the opening month of the season, working at least five innings and picking up the win in each. He only allowed six total hits and did not allow a run, earned or otherwise, to score.

Elliott was one of 17 qualified pitchers in the NCAA to not allow an earned run this season and one of just four to not allow an earned run while working 16+ innings. He was also just one of 11 to not allow a run at all, earned or unearned.

On February 14, Elliott made his first start since April of 2023 shutting out No. 21 Arizona over five innings in Texas. He allowed just two hits and struck out three Wildcats on the way to his first win since February of 2023.

The following weekend Elliott had everything working against Eastern Kentucky in his first start at Swayze Field in almost 700 days. He tied his career-high with

### 10 strikeouts over six innings, allowed just three hits and not issuing a single free pass. He faced just one batter over the minimum as he picked off two of the three baserunners he allowed.

### **POWER SURGE**

Judd Utermark hit two home runs in the Rebels' win over Murray State, giving him his first multi-home run game of his career. He hit four home runs in four-consecutive games from February 28 to March 5, hitting five total during that time. He joins Andrew Fischer, Logan Power, and Michael Rosamond as the only Rebels to hit a home run in four-straight games since 1997.

### **GET US STARTED**

Ole Miss' starting rotation of Hunter Elliott, Riley Maddox, and Mason Nichols are sporting a combined ERA of 3.08 through the first four weeks of the season. They have allowed just 18 total runs and struck out 67 batters over 52.2 innings of work. Elliott and Nichols have each reached the 10 punchout mark in a start this season, tying or setting new career-highs.

### WASTE NO TIME

The Rebels are outscoring opponents 23-6 in the first inning and 43-9 over the first two innings of games this season, jumping on opponents early. They are 9-0 when scoring in the first inning and 12-0 when they score the first run of a game.

### NEVER SAFE

The Rebel pitching staff has picked off eight runners this season, surpassing its totals from each of the last two seasons already. Hunter Elliott leads the team with four pick offs, Riley Maddox has two, and Mason Nichols and Walker Hooks each have one.

THE REBELS' RECORD WHEN		
Category	Overall	SEC
Overall	14-2	0-0
Home	12-0	0-0
Away Neutral	0-1 2-1	0-0 0-0
vs. Ranked teams	3-1	0-0
Day games	12-1	0-0
Night (5 p.m. or later) games	2-1	0-0
In February	8-1	0-0
In March	6-1	0-0
In April	0-0	0-0
In May	0-0	0-0
In June	0-0	0-0
vs. Left-handed starters	6-1	0-0
vs. Right-handed starters	8-1	0-0
One-run games	2-0 1-0	0-0 0-0
Two-run games 5+ run games	9-2	0-0
In extra innings	2-0	0-0
Shutouts	1-1	0-0
	42.0	0.0
Scoring first Scoring in 1st inning	12-0 9-0	0-0 0-0
Scoring 0-2 runs	1-1	0-0
Scoring 3-5 runs	1-1	0-0
Scoring 6-9 runs	8-0	0-0
Scoring 10 or more runs	4-0	0-0
Leading after six innings	14-0	0-0
Tied after six innings	0-0	0-0
Trailing after six innings	0-2	0-0
Leading after seven innings	13-0	0-0
Tied after seven innings	0-0	0-0
Trailing after seven innings	1-2 12-0	0-0 0-0
Leading after eight innings Tied after eight innings	0-0	0-0
Trailing after eight innings	1-1	0-0
Outhitting the opponent	11-0	0-0
Outhit by the opponent Same number of hits as opponent	1-2 2-0	0-0 0-0
Same number of firs as opponent	2-0	0-0
Hitting a home run	14-1	0-0
Not hitting a home run	0-1	0-0
Allowing a home run	6-1	0-0
Not allowing a home run	8-1	0-0
Making no errors	6-1	0-0
Making one error	5-0	0-0
Making two or more errors	3-1	0-0
Opponent makes no errors	9-0 2-1	0-0
Opponent makes one error Opponent makes two or more errors	2-1 3-1	0-0 0-0
opponent makes two of more errors	5-1	0-0
In navy jerseys	4-2	0-0
In red jerseys	3-0	0-0
In pinstripe jerseys In powder blue jerseys	4-0 1-0	0-0
In powder blue jerseys In cream jerseys	1-0 2-0	0-0 0-0
s. cum jer sejs	20	00

WEEK 5 | ARKANSAS



Mike Bianco Pitching Changes



Carl Lafferty Dugout



3rd Base/Dugout

FIFIT



Joel Mangrum Mound Visits/Dugout

<u>OleMiss</u>

### HOOK 'EM

Walker Hooks picked up his first career win and first career save last week, making appearances against both Murray State and Jacksonville State. The freshman has made six appearances already in his young career allowing just seven baserunners, one of whom he picked off, over 10 innings of work. He made his debut on February 15 against No. 19 Texas, coming out of the bullpen with the bases loaded and just one out. He struck out the first two hitters he faced and would go on to retire all eight he saw. The freshman is up to 16 total strikeouts and is holding opponents to a .143 batting average against.

### **FEDERICO SUAVE**

13 games into Hayden Federico's career, the freshman is currently top five on the team in multiple offensive categories including batting average and on base percentage. He is one of only three Rebels with a three-hit game this season.

Federico hit a walk-off single last Wednesday night against Murray State and hit what would prove to be the game-winning home run Friday night against Jacksonville State.

### PRESEASON ALL-SEC

Hunter Elliott was named to the 2025 Preseason All-SEC Team as one of five starting pitchers named to the Second Team.

Elliott is the first Rebel to be named to the Preseason All-SEC Team since Jacob Gonzalez in 2023 and the first Rebel pitcher to earn the honor since Parker Caracci in 2019.

Since being named a three-time Freshman All-American in 2022, Elliott has been sidelined for nearly two full seasons with an elbow injury. In 2022, Elliott set an Ole Miss freshman record for strikeouts in a season with 102. He finished second on the team with a 2.70 ERA over 20 appearances.

### FRESHMEN READY TO MAKE AN IMPACT

The 2025 freshman class was named the No. 4 class in the country by three different publications: D1Baseball, Baseball America, and Perfect Game. They are one of five SEC classes in the top 10 and the third-highest ranked in the conference.

The class includes Hayden Federico, Owen Hancock, Walker Hooks, Cooper Johnson, Jackson Miller, Brett Moseley, Owen Paino, Jake Reigert, Tate Sirmans, Ethan Surowiec, and Cade Townsend.

Owen Paino is arguably the most heralded on the list as he was also named the No. 48 overall shortstop in the country by D1Baseball, No. 6 on Perfect Game's 2027 MLB Draft Board, No. 7 on Perfect Game's Fresh Arrivals On Campus, No. 8 on Perfect Game's Top 75 Collegiate Freshmen, and No. 12 on Baseball America's Top 25 College Baseball Freshmen.

### TRANSFER TO THE SIP

Ole Miss' 2025 roster features 10 new transfers from Division I, Division II, and JUCO ranks.

Mitchell Sanford, a transfer from New Orleans, and Isaac Humphrey, a transfer from Louisville, were both ranked on D1Baseball's Top 50 Transfer Impact Hitters. D1Baseball also named them as two of the Top 35 outfielders in the country.

Sanford is the reigning Southland Hitter of the Year and was also named to the All-Southland First Team and All-Defensive Team in 2024 after hitting .381 with New Orleans last year. Humphrey played three seasons at Louisville where he hit .300 in 166 games in his career.

Will McCausland, a transfer from Saint Joseph's, was named to D1Baseball's Top 85 Transfer Impact Pitchers after playing two seasons for the Hawks. Ryan Moerman, an outfielder from Illinois, is a two-time All-Big Ten Second Team honoree who has played in 129 career games.

Alex Canney, a pitcher from Division II National Champions Tampa, is a three-time All-American and six-time

# WEEK 5 | ARKANSAS

<b>REBELS IN THE SEC/NCAA</b>								
TEAM	VALUE		NCAA					
Base on Balls	79	6	21					
Batting Average	.289	14	21 99					
Earned Run Average	2.98	5	18					
Hit By Pitch	21	8	74					
Hits Allowed/9 Inn.	7.50	13	45					
Home Runs	22	6	15					
Home Runs/Game	1.83	5	16					
On Base Percentage	.433	8	37					
Runs	94	12	73					
Slugging Percentage	.509	10	46					
Stolen Bases	22	8	67					
Stolen Bases/Game	1.83	6	70					
Strikeouts/9 Inn.	12.4	5	7					
WHIP	1.35	14	70					
INDIVIDUAL								
Isaac Humphrey								
Base On Balls	11	21	121					
Base On Balls/Game	1.00	11	82					
Ryan Moerman								
Doubles	6	3	34					
Doubles Per Game	0.50	4	63					
Hits	18	21	119					
Slugging Percentage	.783	16	87					
Total Bases	36	13	60					
ludd Utermark	7	2	c					
Home Runs Home Runs/Game	7 0.58	2 3	6 16					
Slugging Percentage	.800	5 13	67					
Total Bases	.800	13	60					
Hunter Elliott	50	15	00					
Hits Allowed/9 Inn.	3.38	3	19					
Strikeouts	20	15	89					
WHIP	0.88	14	87					
Hayden Federico	0100							
Toughest to Strike Out	34.0	3	9					
On Base Percentage	.545	16	88					
Batting Average	.412	16	138					
Luke Hill								
Runs	17	12	62					
Runs/Game	1.55	6	34					
On Base Percentage	.538	19	106					
Batting Average	.421	13	112					

							RANKIN	GS ROUN	IDUP								
	Preseason	1	2	3	4	5	6	7	8	9	10	11	12	13	14	15	Final
Baseball America				19	15												
D1Baseball			24	17	13												
NCBWA	RV	RV	RV	RV	23												
Perfect Game		RV		RV	23												
USA Todav	RV		RV	19	15												



All-South Region award winner.

The combined newcomer class of both transfers and freshmen was ranked No. 10 in the country by Baseball America.

### **TOP OF THE HILL**

Luke Hill was ranked as the No. 29 third baseman in the country according to D1Baseball's Preseason Top 50 Third Basemen List.

He was the ninth-highest ranked third baseman from the SEC and the eighth-highest ranked junior on the list.

Hill is coming off a sophomore campaign in which he hit .291 with 36 runs scored, 35 walks drawn, and 12 stolen bases. The Louisiana native really turned things up in SEC play, hitting .321 with an on-base percentage of .414 and 19 runs scored in 29 conference games.

### **BACK BEHIND THE DISH**

Campbell Smithwick was ranked No. 22 on D1Baseball's Preseason Top 50 Catchers list ahead of the 2025 season. Smithwick was the third-highest ranked sophomore and the seventh-highest ranked catcher from the SEC on the list that looks at every backstop in the country.

He was also ranked No. 60 on Perfect Game's Top 100 Collegiate Sophomores List.

Smithwick is coming off a freshman season in which he played in 30 games and led the Rebels in on-base percentage at .449. His .266 batting average was also the fifth-highest on the team in 2024.

### **NEW FACE IN THE DUGOUT**

Joel Mangrum was hired as the newest Ole Miss Baseball assistant coach on June 13 and will be heading into his first season as the team's pitching coach.

A native of Brandon, Mississippi, Mangrum came to Oxford after professional and college coaching stints

OleMiss.

Ole Miss	
Shut out an Opponent	February 21, 2025 vs. Eastern Kentucky, (W, 8-0)
Completed a three-game sweep	March 7-9, 2025 vs. Jacksonville State (W, 7-4, 12-4, 13-2 (8))
Swept a Ranked Opponent	May 13-15 2022 at LSU (W, 5-3, 11-1, 8-5)
Scored 15+ Runs	February 25, 2025 vs. #22 Southern Miss (W, 15-8)
Scored 20+ Runs	February 25, 2024 vs. High Point (W, 25-2)
Scored 25+ Runs	February 25, 2024 vs. High Point (W, 25-2)
Scored 9 runs in one inning	February 25, 2024 vs. High Point (1st inning, 11 runs, W, 25-2)
Scored 10 runs in one inning	February 25, 2024 vs. High Point (1st inning, 11 runs, W, 25-2)
Had 20+ Hits	June 2, 2019 vs. Jacksonville State (W, 19-4, 20 hits)
Hit 2+ home runs in one inning	March 8, 2025 vs. Jacksonville State (M. Sanford & A. Fawley, 2nd inning)
	April 10, 2021 vs. #1 Arkansas (W, 13-6)
Defeated a Top 5 ranked team	May 11, 2024 vs. #2 Texas A&M (W, 10-2)
Defeated a Top 10 ranked team	May 11, 2024 vs. #2 Texas A&M (W, 10-2)
Won a series over a Top 5 ranked team	
Won a series over Top 10 ranked team	May 10-12, 2024 vs. #2 Texas A&M
	and one run April 21, 2015 vs. Central Arkansas (W, 18-4)
Had a walk-off victory	March 9, 2025 vs. Jacksonville State (W, 13-2, 8 inn.)
Rallied from a 5-run deficit for a victory	May 2, 2023 vs. Little Rock (Trailed 7-2, Won 12-10)
Rallied in the ninth for a victory	May 4, 2024 at Auburn (Tied 4-4, Won 5-4)

A Rebel

71110001	
Hit two home runs in a game	Ryan Moerman, March 9, 2025 vs. Jacksonville State (2)
Hit two home runs in the same inning	Nick Fortes, May 2, 2017 vs. ULM (6th inning)
Hit three home runs in a game	Andrew Fischer, March 16, 2024 vs. South Carolina (3)
Hit a grand slam	Ryan Moerman, March 9, 2025 vs. Jacksonville State
Teammates hit a grand slam in the sam	Ryan Moerman, March 9, 2025 vs. Jacksonville State e game Kevin Graham and Tim Elko, March 2, 2022 vs. ULM
Hit a lead-off home run to begin the ga	ameEthan Groff, February 25, 2024 vs. High Point Treyson Hughes, May 8, 2024 vs. Murray State
Hit a pinch-hit home run	Treyson Hughes, May 8, 2024 vs. Murray State
Had five hits in a game	Kevin Graham, May 8, 2022 vs. Missouri (5)
Had six hits in a game	
Had six RBI in a game	Ryan Moerman, March 9, 2025 vs. Jacksonville State (7)
Had eight RBI in a game	Calvin Harris, May 6, 2023 at Missouri (10)
Had 10 RBI in a game	Calvin Harris, May 6, 2023 at Missouri (10)
Hit back-to-back HRs	Austin Fawley & Will Furniss, March 7, 2025 vs. Jacksonville State
Had a walk-off hit/plate appearance	Ryan Moerman, March 9, 2025 vs. Jacksonville State (W, 13-2 (8)
Hit a walk-off HR	Ryan Moerman, March 9, 2025 vs. Jacksonville State (W, 13-2 (8)
Struck out 10 hitters in a game	Mason Nichols, March 2, 2025 vs. Wright State (10)
Struck out 10 hitters in his debut	Will Ethridge, Feb. 21, 2017 vs. Arkansas State
Reliever recorded at least 10 strikeouts	Will Ethridge, Feb. 21, 2017 vs. Årkansas State 5Will Ethridge (10), April 12, 2018 vs. Arkansas
Threw a nine-inning complete game	
Threw a perfect game	None
Threw a no-hitterD	oug Nikhazy, Drew McDaniel and Jackson Kimbrell, Feb. 21, 2020 vs. Xavier (W, 13-0)
Threw a one-hitter	Doug Nikhazy, Apr. 17, 2021 at #3 Mississippi State (W, 9-0)
Threw a two-hitter Mason Nichol	s. Will McCausland and Landon Waters. March 9. 2025 vs. Jacksonville State (W. 13-2)

### HUNTER ELLIOTT

- Preseason All-SEC Second Team
- D1Baseball Top 150 Starting Pitchers (26)

### LUKE HILL

- D1Baseball Top 50 Third Basemen (29)
- D1Baseball 2025 MLB Draft Top 150 Prospects (72)

REBEL RECOGNITION

### ISAAC HUMPHREY

- D1Baseball Top 50 Transfer Impact Hitters (42)
- Baseball America Top College Baseball Transfers (57)
- Perfect Game Top 75 Collegiate Seniors (44) D1Baseball Top 100 Outfielders (35)

### **RILEY MADDOX**

• D1Baseball Top 150 Starting Pitchers (62)

### WILL MCCAUSLAND

• D1 Baseball Top 85 Transfer Impact Pitchers (66)

### MASON NICHOLS

- Perfect Game Top 75 Collegiate Seniors (61)
  D1Baseball Top 150 Starting Pitchers (117)

### OWEN PAINO

- Perfect Game Fresh Arrivals On Campus (7)
- Perfect Game Top 75 Collegiate Freshmen (8)
  Perfect Game 2027 MLB Draft Board (6)
- Baseball America Top 25 College Baseball Freshmen (12)
  D1Baseball Top 50 Shortstops (48)

### MITCHELL SANFORD

- D1Baseball Top 50 Transfer Impact Hitters (30)
- D1Baseball Top 100 Outfielders (24)

### CAMPBELL SMITHWICK

- Perfect Game Top 101 Collegiate Sophomores (60)
  D1Baseball Top 50 Catchers (22)

### CONNOR SPENCER

• D1 Baseball Top 100 Relievers (37)



with the Cleveland Guardians, ULM, New Mexico State, Austin Peay, Milligan College, and Hinds Community College.

Mangrum spent six seasons with the Guardians, four of them as Minor League Pitching Coordinator. He was promoted to Pitching Coordinator in 2020 after serving as a Minor League Pitching Coach in 2018 and 2019.

During his time as Minor League Pitching Coordinator, Cleveland's Double-A team posted the second-best ERA and batting average against in the Eastern League three of the four seasons. Mangrum worked with and helped develop former Rebels Doug Nikhazy and Dylan DeLucia as pitchers in the Guardians organization.

Prior to professional baseball, Mangrum spent time at ULM, Austin Peay, New Mexico State, and Milligan College.

### **AROUND THE SEC** SEC STANDINGS (Week 5) Team SEC Pct. Overall Pct. Last 10 Streak W17 Tennessee 0-0 17-0 1.000 10-0 0-0 19-1 0.950 10-0 W16 Georgia 0-0 17-1 0.944 9-1 W1 Alabama LSU 0-0 17-1 0.944 10-0 W12 Arkansas 0-0 16-1 0.941 10-0 W12 Oklahoma 14-1 0-0 0.933 9-1 W3 Texas 14-1 0.933 10-0 W14 0-0 Florida 0-0 16-2 0.889 8-2 W5 Ole Miss 0-0 14-2 0.875 9-1 L1 Kentucky 0-0 13-2 0.867 9-1 W2 Auburn 0-0 14-2 0.824 8-2 W2 South Carolina 0-0 14-3 0.824 7-3 W5 Vanderbilt 0-0 14-3 0.824 8-2 W5 Missisippi State 0-0 12-4 0.750 7-3 W5 Texas A&M 10-6 0.625 5-5 W1 0-0

### PLAYER OF THE WEEK

8-8

0.500

5-5

L1

Week 1	Brody Donay, Florida
Week 2	Wehiwa Aloy, Arkansas
	Will Hodo, Álabama
Week 3	Gavin Kilen, Tennessee
Week 4	Riland Zaborowski, Georgia
	Wehiwa Aloy, Arkansas
	<b>,</b>

0-0

Missouri

Wee Wee Wee

Wee Wee Wee

Wee

### PITCHER OF THE WEEK

ek 1	Luke Harrison, Texas
ek 2	Kyson Witherspoon, Oklahoma
ek 3	Aidan King, Florida
ek 4	Liam Doyle, Tennessee

### FRESHMAN OF THE WEEK

k 1	Adrian Rodriguez, Texas
	Terrance Kiel II, Texas A&M
k 2	Brendan Lawson, Florida
	Bub Terrell, Auburn
k 3	Casan Evans, LSU
	Chris Rembert, Auburn
k 4	Levi Clark, Tennessee
	Brodie Johnston, Vanderbilt

				MI	SCELLANEO
<b>Multiple Hit Cames</b>	2	3	4	5+	Total
Ryan Moerman	5	3	-	-	B
Lukæ Hill	3	2	-	-	5
Mitchell Sanford	5	-	-	-	5
Isaac Humphrey	4	-	-	-	4
Judd Utermark	4	-	-	-	4
Hayden Federico	1	2	-	-	3
Will Furniss	2	-	-	-	2
Owen Paino	1	-	-	-	1
Collin Reuter	1	-	-	-	1
Campbell Smithwick	1	-	-	-	1
TEAM	27	7	D	D	34

Hitting Streaks	Longest	Corrent
Hayden Federico	11	-
Ryan Moerman	11	11
Lukæ Hill	11	-
Isaac Humphrey	10	10
Judd Utermark	7	-
Will Furniss	6	6
Owen Paino	5	-
Mitchell Sanford	5	-
Brayden Randle	4	-
Campbell Smithwick	Э	2
Austin Fawley	Э	Э
Collin Reuter	1	1
Bhan Surowiec	1	1
Luke Cheng	1	-

Multiple RBI Cames	2	З	4	5+	Total
Judd Utermark	6	1	-	-	7
Ryan Moerman	4	2	-	1	7
Mitchell Sanferd	Э	2	-	-	5
Hayden Federico	Э	-	-	-	3
Isaac Humphrey	2	1	-	-	3
Austin Fawley	2	-	1	-	3
Will Furniss	2	-	-	-	2
Luke Hil	1	-	-	1	2
Campbel Smithwick	1	1	-	-	2
Owen Paino	1	-	-	-	1
TEAM	25	7	1	2	35

Reached Base Streaks	Longest	Current
Hayden Federico	13	13
Mitchell Sanfard	13	-
Isaac Humphrey	13	13
Luke Hill	12	-
Ryan Moerman	12	1 <b>Z</b>
Will Furniss	9	9
Judd Utermark	9	-
Brayden Randle	7	-
Owen Paino	7	7
Luke Cheng	6	6
Campbel Smithwick	5	3
Austin Fawley	3	3
Ethan Surowiec	1	1
Conner Chiselm	1	-
Colin Reuter	1	1

OleMiss.

WEEK 5 | ARKANSAS

# MIKE BIANCO

Ole Miss named Mike Bianco head coach of the Rebel baseball program on June 7, 2000. Since then, Bianco has become the winningest coach in program history, led the Rebels to the only national championship in program history and established Ole Miss as one of the premier programs in college baseball.

In 24 seasons leading the program, Bianco has delivered 18 postseason appearances, including eight Super Regional berths and a pair of trips to the College World Series. He has racked up 906 victories, holding a 906-543-1 (.625) record. Those wins are the most in Rebel baseball history and rank fourth all-time among active coaches in the SEC. He also stands as the winningest and longest-active coach in the SEC among the sports of baseball, men's basketball and football. The Rebels have reached the 30-win plateau in all but two of Bianco's 23 the Rebels don't rebuild under Bianco—they reload.

To become the all-time winningest coach in Ole Miss history, Bianco passed Rebel legend Jake Gibbs with his 486th win on March 9, 2013, against Lipscomb in non-conference action. A road SEC win at Texas A&M on May 8, 2021 gave Bianco 900 for his career, including 800 in a Rebel uniform to become one of 27 active head coaches with 900 career victories and one of five in the SEC alongside LSU's Paul Mainieri, Arkansas' Dave Van Horn, Vanderbilt's Tim Corbin, and Texas' Jim Schlossnagle. He joined Ron Polk and Skip Bertman as the only coaches in conference history with 800 wins.

Bianco earned the 1,000th win of his career in the second game of a doubleheader against Georgia on April 20, 2024. He is one of only 18 active NCAA baseball coaches with over 1,000 wins in their career.

The winning tradition has led to a wealth of success in the The winning tradition has led to a wealth of success in the nation's strongest baseball conference. Under Bianco, the Rebels have won four SEC Western Division titles, two SEC Tournament titles and one SEC regular-season championship, coming in 2009. Ole Miss captured the SEC Tournament title in 2006 and again in 2018. The Rebels also won the SEC West crown in 2018, becoming just the greated in program bittery to win both a divisional and second in program history to win both a divisional and tournament title in the same season.

### National Champion Rebels

In a career that has been filled with memorable seasons, the pinnacle without a doubt came during the 2022 campaign. Once sitting at 7-14 in the SEC and left for dead by fans and media across the country, Bianco's Rebels responded with one of the most miraculous turnarounds in college baseball history to not only right the ship, but finish on top.

Ole Miss finished 7-2 over its last three SEC series, including its first-ever sweep over LSU in Baton Rouge, to bolster its resume and ultimately garner the very last bid into the NCAA Tournament.

Despite Rebel captain Tim Elko's warning of "don't let the Rebs get hot," the college baseball world did just that. Once in the postseason, the Rebels never looked back, cruising through three-straight wins to claim the Coral Gables Regional and topping Southern Miss in the Hattiesburg Super Regional to advance to Omaha for the corand time under Pierce second time under Bianco.

Even at the College World Series, the Rebels couldn't be cooled down as Ole Miss defeated Auburn and took down Arkansas twice to advance to the championship series against Oklahoma. After Bianco's bunch eased past the Sooners in game one, an eighth-inning rally sealed the deal, securing the program's first national championship.

Following the triumphant season, the longtime Rebel skipper was tabbed the National Coach of the Year by D1Baseball, USA Baseball, the ABCA, and Collegiate Baseball. It was the second season in which Bianco was named the national coach of the year, receiving the honor from Collegiate Baseball after leading Ole Miss to a 16-1 start to the 2020 season prior to the halting of play due to the COVID-19 pandemic.

### MLB Rebs

The excellence on the field has not gone unnoticed over the past 24 seasons under Bianco. The Rebels have seen 137' Major League Baseball draft picks in that time, including a combined 38 in the past seven seasons

At least three Rebels have been selected in each of the past 20 full seasons of the Bianco Era. Prior to Bianco's arrival, Ole Miss eclipsed four draftees just three times.

In the Bianco Era, Rebel pitchers have accounted for 76 selections in the MLB Draft, including three first-rounders. Drew Pomeranz was selected fifth overall in 2010, becoming the highest-selected Rebel ever, part of a class that featured five Ole Miss pitchers taken in the top 100 picks. Ryan Rolison joined Pomeranz as a first-round selection in 2018 when he was taken 22nd overall by the Colorado Rockies. Gunnar Hoglund became the third Rebel pitcher coached by Bianco selected in the first round, earning the No. 19 pick from the Toronto Blue Jays.

Bianco has also tutored 20 catchers who have gone on to Bianco has also tutored 20 catchers who have gone on to sign professional contracts. In 2018 and 2019, three Rebels were drafted as catchers in the top six rounds. Nick Fortes signed with the Miami Marlins after they chose him in the fourth round in 2018, while Thomas Dillard (5th Round - Milwaukee Brewers) and Cooper Johnson (6th Round - Detroit Tigers) were quickly taken off the board in 2019. Hayden Dunhurst and Calvin Harris have added to the recent run of Rebel backstops drafted highly with to the recent run of Rebel backstops drafted highly, with Dunhurst being selected in the sixth round by the Kansas City Royals in 2022 and Harris going to the Chicago White Sox in the fourth round in 2023.

In his 29 years as either an assistant or head coach at Northwestern State, LSU, McNeese State and Ole Miss, Bianco has coached 171 players who have gone on to sign professional contracts. Among those 171 players, 34 have made Major League rosters, including 23 Rebels in the past 23 seasons.

T.J. Beam (New York Yankees) was the first player from the Bianco Era to be called up in 2006, followed by Seth Smith (Colorado) in 2007 and Matt Tolbert (Minnesota) in 2008. Chris Coghlan (Florida) was named the 2009 National League Rookie of the Year, while Matt Maloney (Cincinnati) made his MLB debut that same season. Alex Presley (Pittsburgh) became the sixth Bianco-coached Rebel to get the call to the majors in 2010.

Right-hander Lance Lynn (St. Louis), shortstop Zack Cozart (Cincinnati) and left-hander Drew Pomeranz (Colorado) became the next crop of player to make their Major League debuts, getting the call to the big leagues in 2011. Those call ups gave the Rebels eight players active in the Majors in the 2011 season, the second most of any Southeastern Conference team that season. Seven players appeared on Major League rosters in the 2013 season, including the call up of right-hander Phillip Irwin (Pittsburgh) that year. Right-hander Aaron Barrett (Washington) made his Major League debut on March 31, 2014. 2014.

Matt Tracy was called up to the big leagues by the New York Yankees, April 11, 2015, and made his debut later that day. Just over one month later, another former Rebel pitcher made his Major League debut as David Goforth began pitching out of the bullpen for the Milwaukee Brewers. In 2016, Mike Mayers (St. Louis) became the 14th Bianco-coached Rebel to see his big league dream come true, earning a start for the Cardinals against the



### Los Angeles Dodgers on Sunday Night Baseball.

Johnny Bench Award winner Stuart Turner saw his dream come true when he made the Cincinnati Reds roster to start the 2017 season. Less than a month into the season, the Oakland Athletics called up Bobby Wahl as the next Rebel to make his MLB debut. Braxton Lee earned MLB Reb when he earned a spot on the 2018 Opening Day roster for the Miami Marlins. Two more Rebels added Day roster for the Miami Marins. Iwo more keepels added their names to the MLB ranks in 2019 as pitchers Chris Ellis (Kansas City) and Jacob Waguespack (Toronto) toed the rubber in the bigs and former backstop Nick Fortes reached the majors in 2021, clobbering a home run in his debut with the Marlins. Chad Smith became the latest Rebel to make it to the "big leagues" in 2022, debuting the the Calenda Pacific for the Colorado Rockies.

920-545-1 (24 SEASONS)

**OLE MISS RECORD** 

Award-Winning Rebels On the field, Bianco has established a tradition of developing some of the nation's top players, as the Rebels have seen a combined 94 selections to All-America and Freshman All-America teams over the past 24 seasons.

Three Rebels received All-American nods during Ole Miss' national championship campaign in 2022. College World Series Most Outstanding Player Dylan DeLucia was named a Third Team All-American by Baseball America, while three-time Rebel captain Tim Elko landed on the NCBWA's Third Team All-America squad. Rookie hurler Hunter Elliott received three different Freshman All-American designations, receiving plaudits from Collegiate Baseball,



### Perfect Game and D1Baseball.

During the 2021 campaign, Doug Nikhazy became the program's fourth two-time All-American and its third unanimous All-American. Taylor Broadway and Jacob Gonzalez joined Nikhazy on the All-American teams, Gonzalez being just the second true freshman in program history, alongside Stephen Head, to be named an All-American Conzolae was also tabled as a fractman All American. Gonzalez was also tabbed as a freshman All-American along with TJ McCants, giving Ole Miss two or more Freshman All-Americans for six consecutive seasons, a total of 14 in that span.

Ole Miss also became the first school to produce two different finalists for the Johnny Bench Award in consecutive seasons when Stuart Turner and Will Allen were named as finalists in 2013 and 2014, respectively. Turner claimed the award in 2013, becoming the first catcher in program history to be tabbed as the national catcher of the year. Nick Fortes and Hayden Dunhurst carried on the tradition in 2018 and 2021, earning Johnny Bench Award semifinalist nods.

Grae Kessinger added to the award-winning tradition in 2019. The Rebel legacy was named the Brooks Wallace Award Winner, given annually to the nation's top shortstop, becoming the first player in program history to win the award.

Another Rebel shortstop made history in 2021 when Jacob Gonzalez became the program's first National Freshman of the Year, bestowed by D1Baseball.

The Rebels have totaled 73 All-SEC nods under Bianco. Most recently, Gonzalez was the shortstop selection on the All-SEC First Team, while Elko's final collegiate season landed him on the All-SEC Second Team. Giving opposing hitters problems from the left side all season long, Hunter Elliott earned a Freshman All-SEC nod.

Bianco's Rebels have brought home a number of awards from the league office as well, including Stephen Head's SEC Player of the Year laurel in 2004, Drew Pomeranz earning SEC Pitcher of the Year honors in 2010 and the Rebels' trio of SEC Freshman of the Year winners: Seth Smith in 2002, Head in 2003 and Jordan Henry in 2007. In 2021, Tim Elko became the program's first SEC Scholar-Athlete of the Year.

Bianco has also coached five C Spire Ferriss Trophy winners, given annually to the best college baseball player in Mississippi. Head won it in 2004, followed by Brian Pettway in 2005, Scott Bittle in 2008, Pomeranz in 2010 and Auston Bousfield in 2014.

The Rebels have also celebrated great academic success under Bianco. Five of his Rebels have been named CoSIDA Academic All-District. The SEC's First-Year Academic Honor Roll has included 93 Bianco-coached Rebels, while 251 student-athletes have been selected to the SEC Academic Honor Roll.

### National Treasure

Bianco's on-field accomplishments have been recognized nationally, as the Rebel skipper was tapped as the manager of the USA Collegiate National Team before the start of the 2022 season. Under Bianco, the boys in Red, White and Blue earned the Bronze Medal at Honkbalweek in Haarlem, Netherlands.

Three Rebel players joined Bianco on the Collegiate National Team, with Jacob Gonzalez and Hunter Elliott making the travel squad that competed in The Netherlands and Mason Nichols earning a spot on the initial Collegiate National Team training camp roster that competed in the Stars vs. Stripes intrasquad series in North Carolina.

Ole Miss has a strong history with Team USA. 12 Rebels have competed internationally for USA Baseball in the Bianco Era. Seth Smith and Stephen Head both competed for the 2003 edition of the Collegiate National Team. Zack Cozart made the national squad in 2006, and Cody Satterwhite and Lance Lynn kept that going in 2007.

Drew Pomeranz became the sixth Rebel to sport the American flag uniform in 2009, followed by Bobby Wahl in 2012 and Dallas Woolfolk in 2017. Parker Caracci carried on the tradition in 2018, earning a spot on the Team USA

roster, where he posted a perfect 0.00 ERA with two saves and opposing batting average of .094 in 9.2 innings of work. Doug Nikhazy made it three straight seasons with a Rebel arm wearing the Stars and Stripes, earning a spot on the 24-man roster for the 2019 summer.

### Top Recruiter

Not only have fans and the media covering college baseball noticed Ole Miss' resurgence under Bianco, some of the top talent in the country is also taking a close look at the Rebels.

Seventeen of Bianco's 22 recruiting classes at Ole Miss have garnered top-20 national rankings, including 10 that have placed in the top-10. His first recruiting class was rated as one of the nation's 10 best by both Collegiate Baseball and Baseball America, including a No. 6 ranking by Collegiate Baseball.

The 2003 recruiting class was ranked No. 10 by Collegiate Baseball, while the 2011 class was ranked third nationally by Collegiate Baseball and fifth by Baseball America. It marked the first top-5 recruiting class for Bianco at Ole Miss. In the fall of 2016, Rebel Baseball earned the No. 1 ranking in national recruiting rankings by both Baseball America and D1Baseball.com. The top ranking was the first No. 1 recruiting class in the history of not only the baseball program but all of Ole Miss athletics.

Just when that 2016 class cycled through, the Rebels reloaded with another elite class. The 2019 Ole Miss class ranked No. 2 in the nation, highlighted by four prospects who were taken in the MLB Draft but chose instead to play in Overat. The 2019 group included in Oxford. The 2019 group included four of Perfect Game's top 50 prospects—the only class in the country of its kind. Bianco brought in another top-five class in 2022 with Perfect Game's No. 4 ranked recruiting class.

### Foundation of Success

Bianco's winning ways can be traced back to his playing days. After spending two seasons at Indian River (Fla.) Community College, he played two seasons for Skip Bertman at perennial national-power LSU in 1988 and 1989. He was the starting catcher and team captain for the Tigers' 1989 team that finished third at the College World Series in Omaha, Nebraska. He homered in LSU's 6-3 win over Miami (Fla.) in the 1989 CWS to help advance the Tigers to the semifinals.

While working behind the plate for LSU, Bianco caught major league pitchers Ben McDonald, Russ Springer, Curtis Leskanic, John O'Donoghue, Chad Ogea and Paul Byrd.

His time behind the plate as a player would later benefit him as he served as LSU's pitching coach during three World Series championship teams in the 1990s. Bianco also worked with the pitchers during his three years as head coach at McNeese State, and continues to serve in that same capacity with the Rebels.

**Omaha Experience** Following his playing career, he joined Jim Wells' (former head coach at Alabama) coaching staff at Northwestern State, where he served two seasons from 1991-1992 as a graduate assistant. He helped coach Northwestern State to a 1991 Southland Conference (SLC) championship and an appearance in the 1991 NCAA South I Regional.

He then returned to Baton Rouge where he joined Bertman's staff at LSU. In five seasons at LSU (1993-1997), the Tigers advanced to the College World Series four times and claimed three national championships. LSU also won three Southeastern Conference crowns and two SEC Tournament titles in that five-year span.

After the Tigers' 1997 College World Series title run, Bianco was named the head coach at McNeese State in July of that year.

### Bianco Earns Head Coaching Experience

After seven seasons as an assistant at Northwestern (La.) State and LSU, Bianco received his first head coaching opportunity, taking over the reins of McNeese State.

He quickly displayed his abilities to develop a competitive

program. In his first season with the Cowboys in 1998, he engineered an 11-game improvement from 1997, posting a 30-26 record - the first of three 30-win seasons. The 1998 season also saw the Cowboys rise to third in the conference standings and qualify for the SLC Tournament.

Following a 31-25 campaign in 1999, Bianco's 2000 team produced one of the most successful seasons in McNeese State history. The Cowboys finished 39-20, including winning a school-record 20 SLC games en route to claiming their first conference title since 1988, and making their third-ever appearance in the NCAA Regionals. In recognition, Bianco was named the SLC's Coach of the Year.

Bianco's 2000 McNeese State team raked in the individual postseason awards. Four Cowboys were named to the SLC's first team, including the conference's Hitter and Newcomer of the Year in Chris Williamson, and the SLC's Pitcher of the Year in Chris Howay.


Power hitting was the Cowboys' trademark under Bianco, as they hit 212 home runs in his three seasons, including a school-record 81 in 1999. His 2000 team batted .305 and set a new school standard for hits in a season with 600

### Personal Background

Bianco, 55, was born May 3, 1967, and is a native of Seminole, Florida. He is married to the former Camille Marquette, and the couple has five children: sons, Michael, Benjamin, Andrew and Samuel, and one daughter, Catherine.

Bianco was inducted into the Indian River Community College Hall of Fame in 2003. He was also named to the

YEAR-BY-YEAR RECORD					
Year 1998 1999 2000 2001 2002 2003 2004 2005 2006 2007 2008 2009 2010 2011 2012 2013 2014 2015 2016 2017 2018 2019 2020 2021 2022 2023 2024 2025 Total	School McNeese McNeese Ole Miss Ole Miss	State State State	W-L 30-26 31-25 39-20 35-27 39-21 48-20 44-22 44-22 44-22 39-26 44-22 39-26 39-26 39-24 30-25 37-26 38-24 48-21 30-25 37-26 38-24 48-21 30-25 37-26 38-24 48-21 16-1 44-20 42-23 25-25 48-17 116-1 44-20 42-23 25-25 48-17 116-1 44-20 42-23 25-25 27-29 114-2 1020-616-	Conf. 17-13 14-16 17-13 18-12 17-13 16-14 15-15 20-10 16-14 15-15 19-11 13-17 14-16 15-15 19-11 15-14 18-12 14-16 18-12 16-14 18-12 14-16 14-16 18-12 14-16 14-16 18-12 14-16 14	NCAA  Regional Regional Super Regional Super Regional Super Regional Super Regional Regional Regional Regional Regional Regional Regional Regional Super Regional N/A Super Regional Regional N/A Super Regional N/A Super Regional N/A Super Regional N/A Super Regional Regional Super Regional Regional Super Regional Regional Super Regional Super R
		PATH	1 TO <b>ole</b>	MISS	
<b>Ok</b> i BASI	BALL		Miss ad Coad	:h	2001-





**Methiss** 

2024

2025

TOTAL

.291 54 54 196 36

.358 15 15 53 20

57

19

6

0

1

1

3

3

	<ul> <li>A DEPART OF DEPAR</li></ul>
Year         Avg.         GP         GS         AB           2020         .250         9         4         12           2021         .268         36         12         71           2022         .167         4         3         6           2023         .324         60         59         213           2024         .381         57         57         226           2025         .281         16         16         57           TOTAL         .332         182         151         585	R       H       2B       3B       HR       RBI       TB       SLG%       BB       HBP       SO       GDP       OB%       SF       SH       SB       ATT       PO       A       E FLD%         5       3       0       0       0       2       3       .250       2       1       3       0       .400       0       1       1       1       2       0       0       1.000         13       19       2       1       1       11       26       .366       6       0       .24       0       .325       0       1       1       1       1       1       .970         0       1       0       0       0       3       1       .167       0       0       .111       3       0       0       0       0       0       1.000         35       69       10       3       8       60       109       .512       24       4       53       2       .398       3       0       6       8       13       4       1       .992         59       86       21       4       15       68       160       .708
	<ul> <li>6 DOBAGES PARAGO</li> <li>6 DOBAGES PARAGO</li> <li>7 DOBAGES PARAGO</li> <li>8 Runs: 1, 5x, MR vs. Wright State (2/28/25)</li> <li>9 Hits: 1, 5x, MR vs. Murray State (3/5/25)</li> <li>9 Home Runs: 1, vs. Southern Miss (2/25/25)</li> <li>9 Kalks: 1, 2x, MR vs. Eastern Kentucky (2/23/25)</li> <li>9 Kalks: 1, 2x, MR vs. Eastern Kentucky (2/23/25)</li> <li>9 Kalks: 1, 2x, MR vs. Southern Miss (2/25/25)</li> <li>9 Kalks: 1, 2x, MR vs. Eastern Kentucky (2/23/25)</li> <li>9 Kalks: 1, 2x, MR vs. Southern Miss (2/25/25)</li> <li>9 Kalks: 1, 2x, MR vs. Eastern Kentucky (2/23/25)</li> <li>9 Kalks: 1, 2x, MR vs. Southern Miss (2/25/25)</li> <li>9 Kalks: 1, 2x, MR vs. Southern Miss (2/25/25)</li> <li>9 Kalks: 1, 2x, MR vs. Eastern Kentucky (2/23/25)</li> <li>9 Kalks: 1, 2x, MR vs. Eastern Kentucky (2/23/25)</li> <li>9 Kalks: 1, 2x, MR vs. Eastern Kentucky (2/23/25)</li> <li>9 Kalks: 1, 2x, MR vs. Eastern Kentucky (2/23/25)</li> <li>9 Kalks: 1, 2x, MR vs. Eastern Kentucky (2/23/25)</li> <li>9 Kalks: 1, 2x, MR vs. Eastern Kentucky (2/23/25)</li> <li>9 Kalks: 1, 2x, MR vs. Eastern Kentucky (2/23/25)</li> <li>9 Kalks: 1, 2x, MR vs. Eastern Kentucky (2/23/25)</li> <li>9 Kalks: 1, 2x, MR vs. Eastern Kentucky (2/23/25)</li> <li>9 Kalks: 1, 2x, MR vs. Eastern Kentucky (2/23/25)</li> <li>9 Kalks: 1, 2x, MR vs. Eastern Kentucky (2/23/25)</li> <li>9 Kalks: 1, 2x, MR vs. Eastern Kentucky (2/23/25)</li> <li>9 Kalks: 1, 2x, MR vs. Eastern Kentucky (2/23/25)</li> <li>9 Kalks: 1, 2x, MR vs. Eastern Kentucky (2/23/25)</li> <li>9 Kalks: 1, 2x, MR vs. Eastern Kentucky (2/23/25)</li> <li>9 Kalks: 1, 2x, MR vs. Eastern Kentucky (2/23/25)</li> <li>9 Kalks: 1, 2x, MR vs. Eastern Kentucky (2/23/25)</li> <li>9 Kalks: 1, 2x, MR vs. Eastern Kentucky (2/23/25)</li> <li>9 Kalks: 1, 2x, MR vs. Eastern Kentucky (2/23/25)</li> <li>9 Kalks: 1, 2x, MR vs. Eastern Kentucky (2/23/25)</li> <li>9 Kalks: 1, 2x, MR vs. Eastern Kentucky (2/23/25)</li> <li>9 Kalks: 1, 2x, MR vs. Eastern Kentucky (2/23/25)</li> <li>9 Kalks: 1, 2x, MR vs. Eastern Kentucky (</li></ul>
Year         Avg. GP         GS         AB           2025         .194         12         11         36           TOTAL         .194         12         11         36	R         H         2B         3B         HR         RBi         TB         SLG%         BB         HBP         SO         GDP         OB%         SF         SH         SB         ATT         PO         A         E FLD%           6         7         0         0         1         3         10         .278         3         2         10         1         .286         1         0         0         1         19         17         5         .878           6         7         0         0         1         3         10         .278         3         2         10         1         .286         1         0         0         1         19         17         5         .878           6         7         0         0         1         3         10         .278         3         2         10         1         .286         1         0         0         1         19         17         5         .878
	Image: Second Highs       Second Highs       Second Highs       Second Highs         1       Runs: 4, vs. Clemson (2/16/25)       Runs: 4, vs. Clemson (2/16/25)       Runs: 4, vs. Clemson (2/16/25)         1       Hits: 3, 2x, MR vs. Eastern Kentucky (2/22/25)       Hits: 3, 8x, MR vs. Eastern Kentucky (2/22/25)         1       Runs: 2, vs. Clemson (2/16/25)         2       Rules: 2, 2x, MR vs. Southern Miss (2/25/25)         3       Stolen Bases: 2, vs. Eastern Kentucky (2/21/25)         4       Vs. Eastern Kentucky (2/21/25)         5       Stolen Bases: 2, vs. Eastern Kentucky (2/22/25)         4       Vs. Eastern Kentucky (2/21/25)         5       Stolen Bases: 2, vs. Eastern Kentucky (2/21/25)         6       Stolen Bases: 2, 3x MR vs. Eastern Kentucky (2/21/25)         6       Stolen Bases: 2, 3x MR vs. Eastern Kentucky (2/21/25)         6       Stolen Bases: 2, 3x MR vs. Eastern Kentucky (2/21/25)         7       Assists: 4, vs. Eastern Kentucky (2/22/25)         6       Stolen Bases: 2, 3x MR vs. Eastern Kentucky (2/21/25)         7       Assists: 7, at Oregon (4/30/23)
Year         Avg. GP         GS         AB           2023         .314         54         54         204	R         H         2B         3B         HR         RBI         TB         SLG%         BB         HBP         SO         GDP         OB%         SF         SH         SB         ATT         PO         A         E FLD%           43         64         11         0         6         42         93         .456         23         4         42         3         .389         3         1         3         5         78         148         15         .938

- Ole Miss -

.309 123 123 448 99 140 17 2 12 80 197 .435 71 12 78 6 .409 9 2 18 24 156 283 25 .946

11 30 .566 13

27 74 .378 35 5 27 2 .404 4 1

9

1 .493 2 0

3

3

12 15 68 108 9 .951


30

1 .977

4 13



TOTAL



<b>9 HAYDEN FED</b>	)ERICO
FR IF WEST MONROI	E, LA. WEST MONROE
SEASON HIGHS	CAREER HIGHS
Runs: 3, vs. Clemson (2/16/25)	<ul> <li>Runs: 3, vs. Clemson (2/16/25)</li> <li>Hite: 3, 2x MB vs. Eastern Kentucky (2/23/25)</li> </ul>

- Hits: 3, 2x MR vs. Eastern Kentucky (2/23/25)
- Home Runs: 1, vs. Jax State (3/7/25)
- **RBI**: 2, 3xvs. Jax State (3/7/25) ▶ ▶
  - Walks: 2, 2x, MR vs. Wright State (2/28/25)
- Stolen Bases: 3, vs. Eastern Kentucky (2/23/25)
- Assists: 3, vs. Arkansas State (2/18/25)

- Hits: 3, 2x MR vs. Eastern Kentucky (2/23/25)
- Home Runs: --
- RBI: 2, 2x MR vs. Eastern Kentucky (2/22/25)
- Walks: 2, vs. Southern Miss (2/25/25)
- Stolen Bases: 3, vs. Eastern Kentucky (2/23/25)

▶ IP (Relief): 2, 2x, MR vs. South Alabama (3/11/25)

Runs Allowed: 3, 2x, MR vs. Murray State (3/5/25)

Strikeouts: 3, 2x, MR vs. Wright State (2/28/25)

▶ ER Allowed: 3, vs. Eastern Kentucky (2/22/25)

Assists: 3, vs. Arkansas State (2/18/25)

											CAR	EER STA	TS											
Year	Avg.	GP	GS	AB	R	H	2B	3 <b>B</b>	HR	RBI	TB	SLG%	BB	HBP	<b>SO</b>	GDP	<b>0B%</b>	SF	SH	SB	ATT	PO	A	E FLD%
2025	.333	13	12	48	14	16	2	0	1	7	21	.438	10	5	3	1	.492	0	0	4	6	10	4	0 1.000
TOTAL	.333	13	12	48	14	16	2	0	1	7	21	.438	10	5	3	1	.492	0	0	4	6	10	4	0 1.000



# **10 CADE TOWNSEND** FR RHP ALISO VIEJO, CALIF. SANTA MARGARITA CATHOLIC **SEASON HIGHS CAREER HIGHS** IP (Start): --IP (Start): --

- ▶ IP (Relief): 2, 2x, MR vs. South Alabama (3/11/25)
- Strikeouts: 3, 2x, MR vs. Wright State (2/28/25)
- ER Allowed: 3, vs. Eastern Kentucky (2/22/25)
- Runs Allowed: 3, 2x, MR vs. Murray State (3/5/25)
- Walks: 3, vs. Murray State (3/5/25) Hits Allowed: 3, vs. South Alabama (3/11/25)
- Walks: 3, vs. Murray State (3/5/25) ▶ Hits Allowed: 3, vs. South Alabama (3/11/25)

•

											CARE	ER ST/	ATS												
Year	ERA	W	L	Арр	GS	CG	SHO	CBO	SV	IP	H	R	ER	BB	<b>SO</b>	2 <b>B</b>	3 <b>B</b>	HR	BF	B/Avg	WP	HBP	BK	SFA	SHA
2025	8.44	0	0	4	0	0	0	0	0	5.1	5	7	5	6	7	2	1	0	27	.250	0	1	0	0	0
TOTAL	8.44	0	0	4	0	0	0	0	0	5.1	5	7	5	6	7	2	1	0	27	.250	0	1	0	0	0





										GAN	EEK 914	119												
Avg.	GP	GS	AB	R	H	2 <b>B</b>	3 <b>B</b>	HR	RBI	TB	SLG%	BB	HBP	<b>SO</b>	GDP	<b>0B%</b>	SF	SH	SB	ATT	PO	A	Ε	FLD%
.266	30	24	79	13	21	5	0	1	12	29	.367	21	6	29	0	.449	1	0	0	0	159	13	2	.989
.176	10	10	34	2	6	1	0	1	7	10	.294	4	4	9	1	.333	0	0	0	0	80	8	0	1.000
.239	40	34	113	15	27	6	0	2	19	39	.345	25	10	38	1	.416	1	0	0	0	239	21	2	.992
	.266 .176	.266 30 .176 10	.266 30 24 .176 10 10	.266 30 24 79 .176 10 10 34	.266 30 24 79 13 .176 10 10 34 2	.266 30 24 79 13 21	.266 30 24 79 13 21 5 .176 10 10 34 2 6 1	.266         30         24         79         13         21         5         0           .176         10         10         34         2         6         1         0	.266         30         24         79         13         21         5         0         1           .176         10         10         34         2         6         1         0         1	.266         30         24         79         13         21         5         0         1         12           .176         10         10         34         2         6         1         0         1         7	Avg.         GP         GS         AB         R         H         2B         3B         HR         RBI         TB           .266         30         24         79         13         21         5         0         1         12         29           .176         10         10         34         2         6         1         0         1         7         10	Avg.         GP         GS         AB         R         H         2B         3B         HR         RBI         TB         SLG%           .266         30         24         79         13         21         5         0         1         12         29         .367           .176         10         10         34         2         6         1         0         1         7         10         .294	Avg.         GP         GS         AB         R         H         2B         3B         HR         RBI         TB         SLG%         BB           .266         30         24         79         13         21         5         0         1         12         29         .367         21           .176         10         10         34         2         6         1         0         1         77         10         .294         4	Avg.         GP         GS         AB         R         H         2B         3B         HR         RBI         TB         SLG%         BB         HBP           .266         30         24         79         13         21         5         0         1         12         29         .367         21         6           .176         10         10         34         2         6         1         0         1         7         10         .294         4         4	Avg.         GP         GS         AB         R         H         2B         3B         HR         RBI         TB         SLG%         BB         HBP         SO           .266         30         24         79         13         21         5         0         1         12         29         .367         21         6         29           .176         10         10         34         2         6         1         0         1         77         10         .294         4         4         9	Avg.         GP         GS         AB         R         H         2B         3B         HR         RBI         TB         SLG%         BB         HBP         SO         GDP           .266         30         24         79         13         21         5         0         1         12         29         .367         21         6         29         0           .176         10         10         34         2         6         1         0         1         7         10         .294         4         4         9         1 <td>Avg.         GP         GS         AB         R         H         2B         3B         HR         RBI         TB         SLG%         BB         HBP         SO         GDP         OB%           .266         30         24         79         13         21         5         0         1         12         29         .367         21         6         29         .449           .176         10         10         34         2         6         1         0         1         71         10         .294         4         4         9         1         .333</td> <td>Avg.         GP         GS         AB         R         H         2B         3B         HR         RBI         TB         SLG%         BB         HBP         SO         GDP         OB%         SF           .266         30         24         79         13         21         5         0         1         12         29         .367         21         6         29         0         .449         1           .176         10         10         34         2         6         1         0         1         77         10         .294         4         4         9         1         .333         0</td> <td>Avg.         GP         GS         AB         R         H         2B         3B         HR         RBJ         TB         SLG%         BB         HBP         SO         GDP         OB%         SF         SH           .266         30         24         79         13         21         5         0         1         12         29         .367         21         6         29         0         .449         1         0           .176         10         34         2         6         1         0         1         71         10         .294         4         4         9         1         .333         0         0</td> <td>Avg.         GP         GS         AB         R         H         2B         3B         HR         RBI         TB         SLG%         BB         HBP         SO         GDP         OB%         SF         SH         SB           .266         30         24         79         13         21         5         0         1         12         29         .367         21         6         29         .44         1         0         0           .176         10         10         34         2         6         1         0         1         7         10         .294         4         4         9         1         .333         0         0         0</td> <td>Avg.         GP         GS         AB         R         2B         3B         HR         RBi         TB         SLG%         BB         HBP         SO         GDP         OB%         SF         SH         SB         ATT           .266         30         24         79         13         21         5         0         1         12         29         .367         21         6         29         0         .449         1         0         0         0         0         .176         10         10         34         2         6         1         0         1         .294         4         4         9         1         .333         0         0         0         0         0</td> <td>.266       30       24       79       13       21       5       0       1       12       29       .367       21       6       29       0       .449       1       0       0       0       159         .176       10       10       34       2       6       1       0       1       7       10       .294       4       4       9       1       .333       0       0       0       80</td> <td>Avg.         GP         GS         AB         R         H         2B         3B         HR         RBi         TB         SLG%         BB         HBP         SO         GDP         OB%         SF         SH         SB         ATT         PO         A           .266         30         24         79         13         21         5         0         1         12         29         .367         21         6         29         0         .449         1         0         0         10         15         13           .176         10         34         2         6         1         0         1         70         10         .294         4         4         9         1         .333         0         0         0         0         80</td> <td>Avg.         GP         GS         AB         R         H         2B         3B         HR         RBI         TB         SLG%         BB         HBP         SO         GDP         OB%         SF         SH         SB         ATT         PO         A         E           .266         30         24         79         13         21         5         0         1         12         29         .367         21         6         29         0         .449         1         0         0         0         159         13         21           .176         10         34         2         6         1         0         10         29         4         4         9         1         .333         0         0         0         80         88</td>	Avg.         GP         GS         AB         R         H         2B         3B         HR         RBI         TB         SLG%         BB         HBP         SO         GDP         OB%           .266         30         24         79         13         21         5         0         1         12         29         .367         21         6         29         .449           .176         10         10         34         2         6         1         0         1         71         10         .294         4         4         9         1         .333	Avg.         GP         GS         AB         R         H         2B         3B         HR         RBI         TB         SLG%         BB         HBP         SO         GDP         OB%         SF           .266         30         24         79         13         21         5         0         1         12         29         .367         21         6         29         0         .449         1           .176         10         10         34         2         6         1         0         1         77         10         .294         4         4         9         1         .333         0	Avg.         GP         GS         AB         R         H         2B         3B         HR         RBJ         TB         SLG%         BB         HBP         SO         GDP         OB%         SF         SH           .266         30         24         79         13         21         5         0         1         12         29         .367         21         6         29         0         .449         1         0           .176         10         34         2         6         1         0         1         71         10         .294         4         4         9         1         .333         0         0	Avg.         GP         GS         AB         R         H         2B         3B         HR         RBI         TB         SLG%         BB         HBP         SO         GDP         OB%         SF         SH         SB           .266         30         24         79         13         21         5         0         1         12         29         .367         21         6         29         .44         1         0         0           .176         10         10         34         2         6         1         0         1         7         10         .294         4         4         9         1         .333         0         0         0	Avg.         GP         GS         AB         R         2B         3B         HR         RBi         TB         SLG%         BB         HBP         SO         GDP         OB%         SF         SH         SB         ATT           .266         30         24         79         13         21         5         0         1         12         29         .367         21         6         29         0         .449         1         0         0         0         0         .176         10         10         34         2         6         1         0         1         .294         4         4         9         1         .333         0         0         0         0         0	.266       30       24       79       13       21       5       0       1       12       29       .367       21       6       29       0       .449       1       0       0       0       159         .176       10       10       34       2       6       1       0       1       7       10       .294       4       4       9       1       .333       0       0       0       80	Avg.         GP         GS         AB         R         H         2B         3B         HR         RBi         TB         SLG%         BB         HBP         SO         GDP         OB%         SF         SH         SB         ATT         PO         A           .266         30         24         79         13         21         5         0         1         12         29         .367         21         6         29         0         .449         1         0         0         10         15         13           .176         10         34         2         6         1         0         1         70         10         .294         4         4         9         1         .333         0         0         0         0         80	Avg.         GP         GS         AB         R         H         2B         3B         HR         RBI         TB         SLG%         BB         HBP         SO         GDP         OB%         SF         SH         SB         ATT         PO         A         E           .266         30         24         79         13         21         5         0         1         12         29         .367         21         6         29         0         .449         1         0         0         0         159         13         21           .176         10         34         2         6         1         0         10         29         4         4         9         1         .333         0         0         0         80         88



		JEFFERSON,		NUN MOUNTAIN VIEW
S	EASON HIGH	S		CAREER HIGHS
▶ IP (Start):			► IP (S	tart):
▶ IP (Relief): 1.0, vs. Sou	uth Alabama	(3/11/25)	► IP (R	Relief): 1.0, vs. South Alabama (3/11/25)

- Strikeouts: 1, vs. Murray State (3/5/25)
- ▶ ER Allowed: 2, vs. South Alabama (3/11/25)
- ▶ Runs Allowed: 3, vs. South Alabama (3/11/25)
- Walks: 2, vs. South Alabama (3/11/25) ▶
- Hits Allowed: 2, vs. Murray State (3/5/25)

- Strikeouts: 1, vs. Murray State (3/5/25)
- ▶ ER Allowed: 2, vs. South Alabama (3/11/25)
- ▶ Runs Allowed: 3, vs. South Alabama (3/11/25)
- ▶ Walks: 2, vs. South Alabama (3/11/25)
- Hits Allowed: 2, vs. Murray State (3/5/25)

											CARE	ER ST	ATS										
Year	ERA	W	L	Арр	GS	CG	SHO	CBO	SV	IP	H	R	ER	BB	SO	2 <b>B</b>	3 <b>B</b>	HR	BF B/Avg V	IP HB	P BK	SFA	SHA
2025	20.25	0	0	2	0	0	0	0	0	1.1	3	4	3	2	1	1	0	0	.429	D 1	0	0	0
TOTAL	20.25	0	0	2	0	0	0	0	0	1.1	3	4	3	2	1	1	0	0	.429	D 1	0	0	0



<b>6 BRAYDEN JO</b>	INES
JR RHP MADISON, MISS	S.   MADISON RIDGELAND
SEASON HIGHS	CAREER HIGHS
IP (Start):	▶ IP (Start):

- IP (Relief): 1.2, vs. Southern Miss (2/25/25)
- Strikeouts: 3, vs Eastern Kentucky (2/22/25)
- ER Allowed: --
- Runs Allowed: --
- Walks: 1, vs. Arkansas State (2/18/25)
- Hits Allowed: 1, 3x, MR vs. Wright State (3/1/25)
- IP (Relief): 4.2, vs. LSU (4/21/23)
- Strikeouts: 6, vs. LSU (4/21/23)
- ▶ ER Allowed: 4, vs. Little Rock (5/2/23) ▶ Runs Allowed: 4, 2x MR vs. Austin Peay (3/26/24)
- Walks: 3, vs. Kentucky (3/30/24)
- ▶ Hits Allowed: 4, 2x, MR at Mississippi State (4/15/23)

											CAR	ER ST/	ATS												
Year	ERA	W	L	Арр	GS	CG	SHO	CBO	SV	IP	H	R	ER	BB	SO	2 <b>B</b>	3B	HR	BF	B/Avg	WP	HBP	BK	SFA	SHA
2022	-	-	-	-	-	-	-	-	-	-	-	-	-	-	-	-	-	-	-	-	-	-	-	-	-
2023	4.36	1	1	19	0	0	0	0	2	33.0	31	17	16	20	29	6	0	3	151	.252	8	6	0	1	1
2024	5.54	1	0	21	0	0	0	0	1	26.0	28	17	16	14	26	5	0	6	121	.277	3	2	0	1	3
2025	0.00	1	0	5	0	0	0	0	0	5.1	7	3	0	1	8	2	0	0	25	.292	0	0	0	0	0
TOTAL	4.48	3	1	45	0	0	0	0	3	64.1	66	37	32	35	63	13	0	9	297	.263	11	8	0	2	4
												M													



																							• I ···	
				<ul> <li>I</li> <li>S</li> <li>E</li> <li>F</li> <li>V</li> </ul>	P (Relie Strikeou R Allov Runs All Valks: 2	t): 3.1, ef): 3.2 ts: 8, v ved: 3, owed: c, vs. Jac	vs. Sou , vs. Cle s. Clem vs. Sou 4, vs. S x State	SEASO season son (2, thern f outher (3/9/2	N HIGHS Miss (2/ (2/16/2 /16/25) Miss (2/ n Miss (2/	AR (25/25 (25) (25) (25) (25) (25) (25)	5) (LE) (5)			►,   ►   ►   ►   ►   ►	P (Sta P (Sta P (Rel Striked ER Allo Runs A Nalks:	art): 7. lief): 3 outs: 1 owed: 3 llowed 4, at [	0, 2x 3.2, v: 1, 2x 8, 2x d: 8, David	MR v MR v MR v 3x MF		HIGH ss (4, 2/16/2 achus : Louis cknell 4)	<b>S</b> 25) setts (4 s (5/24 (3/2/2	) /27/24 ŀ/23)	)	
										CAR	EER ST/	ATS												
Year	ERA W	L	Арр	GS	CG	SHO	CBO	SV	IP	Н	R	ER	BB	SO	2 <b>B</b>	3B	HR	BF	B/Avg	WP	HBP	BK	SFA	SHA
2023	5.42 5	3	14	14	0	0	0	0	74.2	87	46	45	21	68	15	1	9			4	7	0	3	0
2024	4.78 4	4	15	15	0	0	0	0	81.0	105	49	43	20	91	23	0	14	364	.315	6	5	1	2	4
2025	4.91 1	0	4	1	0	0	0	0	11.0	11	7	6	4	18	1	0	2	48	.250	3	0	0	0	0
TOTAL	5.08 10	7	33	30	0	0	0	0	166.2	203	102	94	45	177	39	1	25	742	.304	13	12	1	5	4
				<ul> <li>+</li> <li>+&lt;</li></ul>	lits: 3, 3 lome R RBI: 7, v Valks: 2	2x, MR uns: 2, s. Jax S 2, 2x, M Bases:	R vs. Jax vs. Jax vs. Jax itate (3 R vs Ea	SEASO State State ( State ( /9/25) stern k	<b>R</b> (3/9/25) (3/9/25) (3/9/25) (3/9/25) (3/9/25) (3/9/25) (3/9/25) (3/9/25) (3/9/25) (3/9/25) (3/9/25)	5) ) / (2/2	3/25)	ĊK	POI	<ul> <li>F</li> <li>F</li> <li>F</li> <li>F</li> <li>V</li> <li>S</li> </ul>	Runs: Hits: 4 Home RBI: 9, Nalks: Stolen	3, 6x N , vs. In Runs: vs. Inc 3, 2x Bases	IR vs diana 3, vs diana MR a :: 1, !	C. Sout a State . India State t India 5x MR	AREER thern M e (4/30) ana Stat (4/30) ana (3/i vs. Sou titate (3)	HIGH liss (2 )/24) te (4/ /24) 22/24 utherr	2/25/2! 30/34) 1) n Miss		/25)	
										CAR	EER ST/	ATS												
Year	Avg. GP	GS	AB	R	Н	2 <b>B</b>	3 <b>B</b>	HR	RBI		SLG%		HBP	SO	GDP	<b>0B%</b>	SF	SH	SB	ATT	PO	A	EF	LD%
2022	.246 26	15	61	10	15	4	0	0	7	19	.311	9	4	20	0	.378	0	1	0	0	22	0	0	1.000
2023	.300 49	49	190	39	57	11	0	12	44	104	.547	16	8	53	4	.372	4	0	3	3	103	7	2	.982
2024	.259 53	52	193	47	50	5	0	19	53	112		20	14	48	5	.370	0	1	1	1	97	4	1	.990
2025	.397 16	16	63	18	25	8	0	7	24	54	.857	8	3	16	1	.486	0	0	3	3	14	0		1.000
TOTAL	.290 144		507	<ul> <li>II</li> <li>S</li> <li>E</li> <li>F</li> <li>V</li> </ul>	etrikeou R Allov Runs All Valks: 2	ef): 3.0 Its: 6, v ved: 1, owed: , vs. Mi	, vs. Jax s. Jax S vs. Sou 1, vs. S urray S	x State State (3 Sthern 1 Souther State (3,	N HIGHS (3/8/25) Miss (2/ n Miss (	5) 25/25 2/25/ 5)	<b>BR</b>			<ul> <li>I</li> <li>I&lt;</li></ul>	P (Sta P (Re Striked ER Allo Runs A Walks:	art): lief): 3 outs: 6 owed: Illowed 2, vs.	5.0, v , vs 1, vs. <b>1</b> : 1, <sup>,</sup> Murr	s. Jax Jax Sta South vs. So ay Sta	7 AREER State ( ate (3/8 hern Mi outhern ate (3/5 c State (	HIGH 3/8/2 8/25) iss (2 Miss 5/25)	<b>S</b> (25/25 (2/25/		3	.988
										CAR	EER ST/	AIS												

CAREER STATS App GS CG SHO CBO SV ER BB SO 2B 3B HR BF B/Avg WP HBP BK SFA SHA ERA W L R Year IP Н 2025 0.90 1 0 6 0 0 0 0 1 10.0 5 1 1 2 16 1 0 1 20 .143 0 0 0 0 0 TOTAL 0.90 1 0 0 0 0 0 1 10.0 5 1 1 2 16 1 0 1 20 .143 0 0 0 0 0 6

- Ole Miss -

2025

TOTAL

0.00 0 0 5 0

5.12 1 2 37 0 0

0 0 0

0

0

1

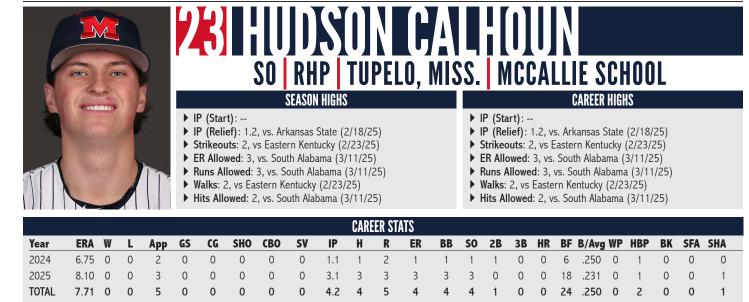
2

					<ul> <li>R</li> <li>H</li> <li>H</li> <li>R</li> <li>W</li> <li>S</li> </ul>	uns: 2, lits: 2, v lome Ri Bl: /alks: 1 tolen B	vs. Cle vs. Clen u <b>ns</b> : , vs. Cl <b>ases</b> : -	emson ( nson (2 emson 	SEASO 2/16/25 2/16/25 (2/16/25	<b>R</b> ( N HIGH 5) ) 25)	C C	DLI	VE	BRA		Runs: Hits: 3 Home RBI: 5 Walks: Stolen	<b>N</b> <b>N</b> <b>N</b> <b>N</b> <b>N</b> <b>N</b> <b>N</b> <b>N</b> <b>N</b> <b>N</b>	MR at Texa 3, at as (4 Hous : 1, 3	Texas s (4/6 Texas 4/6/24 ston (3 3x MR	5/24) 5 (4/6/ 1) 3/16/2 vs. Hor	24) 24) 24) uston	(3/16/			
		<b>6 P</b>										EER ST													
Year 2022	<b>Avg.</b> .244		<b>GS</b> 43	<b>AB</b> 135	<b>R</b> 28	<b>H</b> 33	<b>2B</b> 9	<b>3B</b> 0	<b>HR</b> 6	<b>RBI</b> 24	<b>TB</b> 60	.444	• <b>BB</b> 18	<b>HBP</b> 6	<b>SO</b> 53	GDP 3	.348	<b>SF</b> 5	<b>SH</b> 2	<b>SB</b> 2	<b>ATT</b>	<b>PO</b> 370	<b>A</b> 26	<b>E</b> I	FLD% .997
2022	-	-	-	-	-	-	-	-	-	-	-	-	-	-	-	-	-	-	-	-	-	-	-	-	-
2024	.265		48	181	29	48	8	1	10	37	88	.486	28	5	68	2	.379	0	0	1	4	379	40	3	.993
2025 <b>TOTAL</b>	.300 . <b>258</b>	3 <b>97</b>	2 93	10 <b>326</b>	3 60	3 <b>84</b>	0 17	0 1	1 17	1 62	6 <b>154</b>	.600 . <b>472</b>	1 <b>47</b>	0 11	3 125	0 5	.364 . <b>365</b>	0 5	0 2	0 3	0 6	14 <b>763</b>	1 67	5	.938 . <b>993</b>
					<ul> <li>II</li> <li>S</li> <li>E</li> <li>R</li> <li>W</li> </ul>	trikeou R Allow uns All /alks 3,	e <b>f)</b> : 4.2 ts: 7, v ved: 1, owed: vs Jax	vs Jax S vs. Ariz 1, vs. A State (	tate (3/ tate (3/ zona (2) arizona 3/7/25 izona (	7/25) /14/25 (2/14/3 )	) 25)					IP (Re Strike ER All Runs / Walks:	art): 3 elief): 4 outs: 7 owed: Allowed : 3, 3x llowed	1.2, v , vs J 4, at d: 4, MR v	s Jax Sta ax Sta Georg at Geo s Jax S	State ( ite (3/ jia (4/ orgia ( State (	3/7/2 7/25) 19/24 4/19/ 3/7/2	5) 24) 5)			
			_									EER ST													
Year 2023	<b>ERA</b> 5.87	<b>W</b> 0	L 0	<b>Арр</b> 9	<b>GS</b> 0	<b>CG</b> 0	SHO 0	<b>CBO</b>	<b>SV</b> 0	<b>IP</b> 7.2	<u>H</u> 11	<b>R</b> 5	<b>ER</b> 5	<b>BB</b> 7	<b>SO</b> 8	<b>2B</b> 3	<b>3B</b> 0	<b>HR</b> 1	<b>BF</b> 42	B/Avg .344	<b>j WP</b> 2	<b>HBP</b> 2	<b>BK</b> 0	<b>SFA</b>	SHA 0
2024	6.55	1	2	23	1	0	0	0	1	33.0	29	26	24	21	37	6	0	4	155	.240	4	7	0	4	2
2025 <b>TOTAL</b>	0.68 <b>5.00</b>	2	0 2	4 36	0 1	0 0	0 0	1	1 2	13.1 <b>54.0</b>		1 32	1 30	6 <b>34</b>	16 <b>61</b>	2 11	0 0	1 6	49 246	.116 . <b>261</b>	2	0 9	0 0	0 5	0 2
				)	<ul> <li>IF</li> <li>IF</li> <li>IF</li> <li>S</li> <li>E</li> </ul>	trikeou R Allow	t): ef):1.1 ts:2,v ved:	, vs. Ar vs Wrigh	<b>SEASO</b> izona (i it State arkansa:	N HIGH 2/14/2 (3/2/2 s State	<b>S</b> 5) 25)		MI	P SS.		IP (Sta IP (Re Strike ER All Runs /	art): elief): 3 outs: 4 owed: Allowed	8.2, v , vs. 6, vs.	C s. Mis Murra . Iowa	AREER sissipp y State (3/1/2	<b>HIGH</b> i State e (5/8 24)	<b> S</b> e (4/13 8/24)		IAI	NA
			A. C.		► W	lalks: 3 lits Allo	, vs. Ar		2/14/2	5)		·					: 4, at / llowed			11/23)	)				
			And and a second		► W	<b>lalks</b> : 3	, vs. Ar		2/14/2	5)	CAR	EER ST	AT <u>s</u>							11/23)	)				
Year 2023	ERA 5.65		<b>L</b> 0	<b>Арр</b> 14	► W	<b>lalks</b> : 3	, vs. Ar		2/14/2 <b>SV</b> 3	5) <b>IP</b> 14.1	H	EER ST R 10	ATS ER 9	<b>BB</b> 10					s. Sar	11/23)	) 2/26/ <b>; WP</b>	/23)	<b>BK</b>	<b>SFA</b> 0	<b>SHA</b>



2 5.1 0 2 0 4 5 0 0 0 22 .000 0 1 0 1

12 38.2 27 25 22 24 56 6 0 4 169 .218 4 3 0 1





<b>24 AUSTIN FAV</b>	VLEY
	EACH, FLA. KENTUCKY
SEASON HIGHS	CAREER HIGHS
<b>Runs:</b> 1, 6x, MR vs. Jax State (3/8/25)	<b>Buns:</b> 1, 9x MR vs. Jax State (3/8/25)

- ▶ Hits: 1, 4x, MR vs. Jax State (3/8/25)
- Home Runs: 1, 4x, MR vs. Jax State (3/8/25) ▶
- RBI: 4, vs. Southern Miss (2/25/25)
- Walks: 3, 2x, MR vs. Jax State (3/8/25)
- Stolen Bases: --
- Assists: 1, 3x, MR vs. Jax State (3/8/25)

- Hits: 1, 8x MR vs. Jax State (3/8/25)
- ▶ Home Runs: 1, 6x MR vs. Jax State (3/8/25)
- ▶ RBI: 4, vs. Southern Miss (2/25/25)
- Walks: 3, 2x, MR vs. Jax State (3/8/25)
- Stolen Bases: --
- Assists: 1, 3x, MR vs. Jax State (3/8/25)

										CAR	EER STA	TS											
Year	Avg. GP	GS	AB	R	H	2 <b>B</b>	3B	HR	RBI	TB	SLG%	BB	HBP	SO	GDP	<b>0B%</b>	SF	SH	SB	ATT	PO	A	E FLD%
2024	.222 10	4	18	3	4	1	0	2	5	11	.611	1	0	7	1	.263	0	1	0	0	42	0	0 1.000
2025	.167 8	8	24	6	4	0	0	4	10	16	.667	10	1	10	0	.429	0	0	0	0	101	3	0 1.000
TOTAL	.190 18	12	42	9	8	1	0	6	15	27	.643	11	1	17	1	.370	0	1	0	0	143	3	0 1.000



<b>1 HAN</b>	SUR	DWI	EC
FRIF	GULFPORT,	MISS.	GULFPOR
SEASON HIGHS			CAREER HIG

Runs: --

- Hits: 1, vs. South Alabama (3/11/25)
- Home Runs: --►
  - RBI: --Walks: --
- Stolen Bases: --
- Assists: --

Runs: --

- Hits: 1, vs. South Alabama (3/11/25)
- Home Runs: --
- ▶ RBI: --
- Walks: -
  - Stolen Bases: --
- Assists: --

											CAR	EER STA	TS											
Year	Avg.	GP	GS	AB	R	H	2B	3 <b>B</b>	HR	RBI	TB	SLG%	BB	HBP	<b>SO</b>	GDP	<b>0B%</b>	SF	SH	SB	ATT	PO	A	E FLD%
2025	.333	3	0	3	0	1	0	0	0	0	1	.333	0	0	2	0	.333	0	0	0	0	1	0	0 1.000
TOTAL	.333	3	0	3	0	1	0	0	0	0	1	.333	0	0	2	0	.333	0	0	0	0	1	0	0 1.000



# WEEK 5 | ARKANSAS


# **OLEMISSSPORTS.COM**

		T			* * * *	IP (Rel Striked ER Alld Runs A Walks:	lief): outs: 10, owed: 4, Nlowed: 5, vs. W	vs. Easte , vs. Eas vs. Jax 4, vs. Ja 'right Sta	<b>SEASO</b> ern Ker stern K State ( ax State ate (2/	HIGHS ntucky (2 entucky 3/7/25) e (3/7/2	/21/2 (2/21, 5)	<b>IP</b>	TU		<ul> <li>II</li> <li>II</li> <li>S</li> <li>F</li> <li>V</li> </ul>	P (Sta P (Re Striked ER Allo Runs <i>I</i> Valks:	art): 7 lief): outs: 1 owed: Allowe 5, 3x	7.0, at 4.0, v 10, 2x 4, 2x d: 4, , MR	t South vs. Ten k, MR v k, MR v 3x, MI vs. Wi	AREER hern Mi inessee vs. Eas vs. Jax S R vs. Ja right St	HIG iss (6 e (3/2 tern State x Sta ate (	<b>HS</b> 5/12/22	/ 5) /25) 5)	21/25)	
											CAR	EER ST	TATS												
Year	ERA	W	L	Арр	GS	CG	SHO	CBO	SV	IP	H	R	ER	BB	<b>SO</b>	2 <b>B</b>	3 <b>B</b>	HR	BF	B/Avg	WP	HBP	BK	SFA	SHA
2022	2.70	5	3	20	12	0	0	0	0	80.0	57	29	24	34	102	10	0	4	332	.201	6	10	0	1	4
2023	10.50	1	1	2	2	0	0	0	0	6.0	5	7	7	6	12	0	0	2	29	.217	0	0	0	0	0
2024	-	-	-	-	-	-	-	-	-	-	-	-	-	-	-	-	-	-	-	-	-	-	-	-	-
2025	1.86	-	0	4	4	0	0	1	0	19.1	11	4	4	11	25	2	0	1	78	.177	0	4	0	0	1
TOTAL	2.99	9	4	26	18	0	0	1	0	105.1	73	40	35	51	139	12	0	7	439	.203	6	14	0	1	5
					►	Hits: 2	<b>JR</b> 2, 2x, Mi , 4x, MR	R vs Mu vs. Jax	SEASO rray St State (	HAF HAF NHIGHS ate (3/5, 3/9/25) ate (3/5,	<b>RL(</b>		E, N			Runs: lits: 3	2, 4x , at M	MR vs emph	0 s Murr iis (4/3	AREER ay Stat	<b>HIG</b> e (3/	<b>HS</b> /5/25)	IAI	N	

- ▶ RBI: 3, vs. Wright State (2/28/25) Walks: 2, vs. Southern Miss (2/25/25)
- ▶ Stolen Bases: 1, 3x, MR vs. Wright State (3/1/25)
- Assists: 4, vs. Jax State (3/8/25)

- ▶ RBI: 3, 2x, MR vs. Wright State (2/28/25)
- Walks: 2, 2x, MR vs. Southern Miss (2/25/25)
- Stolen Bases: 1, 6x MR vs. Wright State (3/1/25)
- Assists: 4, 2x, MR vs. Jax State (3/8/25)

											CAR	EER STA	TS												
Year	Avg. G	iP	GS	AB	R	H	2 <b>B</b>	3 <b>B</b>	HR	RBI	TB	SLG%	BB	HBP	<b>SO</b>	GDP	<b>0B%</b>	SF	SH	SB	ATT	PO	A	E	FLD%
2023	.135 1	7	9	37	8	5	0	0	2	6	11	.297	1	1	17	1	.179	0	0	1	1	4	0	0	1.000
2024	.230 3	86	27	100	16	23	6	0	5	12	44	.440	10	2	46	0	.313	0	0	2	3	65	24	3	.967
2025	.283 1	6	16	60	13	17	3	0	7	17	41	.683	8	2	20	2	.386	0	0	3	6	30	22	2	.980
TOTAL	.228 6	59	52	197	37	45	9	0	14	35	96	.487	19	5	83	3	.312	0	0	6	10	99	44	5	.972



# 28 CONNORCHISON, MISS. HINDS CC SEASON HIGHS **CAREER HIGHS**

- ▶ Runs: 1, vs. Eastern Kentucky (2/23/25)
- Hits: --
- Home Runs: --
- ▶ RBI: --
- Walks: 1, vs. Eastern Kentucky (2/23/25)
- Stolen Bases: --
- Assists: --

▶ Runs: 1, vs. Eastern Kentucky (2/23/25) Hits: --Home Runs: --

- ▶ RBI: --
- Walks: 1, vs. Eastern Kentucky (2/23/25)
- Stolen Bases: --
- Assists: --

											CAR	EER STA	TS												
Year	Avg.	GP	GS	AB	R	H	2B	3B	HR	RBI	TB	SLG%	BB	HBP	SO	GDP	<b>0B%</b>	SF	SH	SB	ATT	PO	A	E	FLD%
2024	.000	1	0	1	0	0	0	0	0	0	0	.000	0	0	0	1	.000	0	0	0	0	0	0	0	.000
2025	.000	4	0	2	1	0	0	0	0	0	0	.000	2	0	1	0	.500	0	0	0	0	0	0	0	.000
TOTAL	.000	5	0	3	1	0	0	0	0	0	0	.000	2	0	1	1	.400	0	0	0	0	0	0	0	.000



# WEEK 5 | ARKANSAS



<b>29 RYNE RODR</b>	
	AS WEATHERFORD COLLEGE
SEASON HIGHS	CAREER HIGHS
<ul> <li>IP (Start):</li> <li>IP (Relief): 1.2, vs. Murray State (3/5/25)</li> <li>Strikeouts: 2, 3x, MR. vs. South Alabama (3/11/25)</li> </ul>	<ul> <li>IP (Start):</li> <li>IP (Relief): 3.0, vs. Alabama (4/25/24)</li> <li>Strikeouts: 3, at Southern Miss (5/14/24)</li> </ul>

- ER Allowed: 1, 2x, MR vs. South Alabama (3/11/25)
- Runs Allowed: 1, 3x, MR vs. South Alabama (3/11/25)
- Walks: 1, 2x, MR vs. Jax State (3/8/25) •
- Hits Allowed: 2, 2x, MR vs. South Alabama (3/11/25)
- ▶ ER Allowed: 1, 6x MR vs. South Alabama (3/11/25)
- Runs Allowed: 4, at Hawaii (2/18/24)
- Walks: 3, at Hawaii (2/18/24)
- ▶ Hits Allowed: 2, 6x MR vs. South Alabama (3/11/25)

											CAKI	EER SI <i>I</i>	AIS												
Year	ERA	W	L	Арр	GS	CG	SHO	CBO	SV	IP	H	R	ER	BB	SO	2 <b>B</b>	3 <b>B</b>	HR	BF	B/Avg	WP	HBP	BK	SFA	SHA
2024	2.45	0	0	14	0	0	0	0	0	14.2	13	8	4	7	15	0	0	2	64	.236	1	0	1	1	1
2025	3.18	0	0	7	0	0	0	0	0	5.2	8	3	2	2	8	1	0	0	28	.333	1	1	1	1	0
TOTAL	2.66	0	0	21	0	0	0	0	0	20.1	21	11	6	9	23	0	0	2	92	.236	2	1	1	2	1




<b>32</b> GUN	NA	R DE	NN	S
				<b>MERIDIAN CC</b>
SFASON HI	GHS			CARFFR HIGH

- ▶ IP (Start): --
- IP (Relief): 1.0, 3x, MR vs. Wright State (3/1/25)
- Strikeouts: 2, vs. Wright State (3/1/25) ▶
- ▶ ER Allowed: 1, vs. Southern Miss (2/25/25)
- ▶ Runs Allowed: 2, vs. Southern Miss (2/25/25)
- Walks: 2, vs. Wright State (3/1/25)
- Hits Allowed: 3, vs. Southern Miss (2/25/25)

- ▶ IP (Start): 5.0, 3x MR vs. S Carolina (3/15/24)
- ▶ IP (Relief): 2.1, 2x MR vs. Alabama (4/26/24)
- Strikeouts: 8, 2x MR vs. Iowa (3/1/24)
- ER Allowed: 10, at Tennessee (3/22/24)
- Runs Allowed: 10, at Tennessee (3/22/24)
- Walks: 3, 2x MR vs. lowa (3/1/24)
- ▶ Hits Allowed: 9, at Tennessee (3/22/24)

											CAR	ER ST/	ATS												
Year	ERA	W	L	Арр	GS	CG	SHO	CBO	SV	IP	Н	R	ER	BB	<b>SO</b>	2 <b>B</b>	3 <b>B</b>	HR	BF	B/Avg	WP	HBP	BK	SFA	SHA
2024	7.88	4	2	16	8	0	0	0	0	40.0	55	39	35	21	46	12	0	5	202	.325	3	9	1	2	1
2025	1.93	1	0	5	0	0	0	0	0	4.2	7	3	1	5	8	1	0	1	27	.333	1	0	0	1	0
TOTAL	7.25	5	2	21	8	0	0	0	0	44.2	62	42	36	26	54	13	0	6	229	.325	4	9	1	3	1



# **34 LANDON WATERS** JR RHP GRENADA, MISS. MERIDIAN CC **SEASON HIGHS CAREER HIGHS**

- ▶ IP (Start): --
- ▶ IP (Relief): 2, vs. Jax State (3/9/25)
- Strikeouts: 2, MR vs. Wright State (3/1/25)
- ▶ ER Allowed: 3, vs. Texas (2/15/25)
- Runs Allowed: 3, vs. Texas (2/15/25) ▶
- Walks: 1, 3x, MR vs. Jax State (3/9/25)
- Hits Allowed: 2, vs. Texas (2/15/25)

- ▶ IP (Start): --
- ▶ IP (Relief): 2, vs. Jax State (3/9/25)
- Strikeouts: 2, MR vs. Wright State (3/1/25)
- ER Allowed: 3, vs. Texas (2/15/25)
- Runs Allowed: 3, vs. Texas (2/15/25)
- Walks: 1, 3x, MR vs. Jax State (3/9/25)
- ▶ Hits Allowed: 2, vs. Texas (2/15/25)

											CAR	ER ST/	ATS												
Year	ERA	W	L	Арр	GS	CG	SHO	CBO	SV	IP	Н	R	ER	BB	<b>SO</b>	2B	3 <b>B</b>	HR	BF	B/Avg	WP	HBP	BK	SFA	SHA
2025	7.20	1	0	4	0	0	0	0	0	5.0	4	4	4	3	4	1	1	1	10	.222	0	1	0	0	0
TOTAL	7.20	1	0	4	0	0	0	0	0	5.0	4	4	4	3	4	1	1	1	10	.222	0	1	0	0	0





											CAR	ER ST	ATS												
Year	ERA	W	L	Арр	GS	CG	SHO	CBO	SV	IP	H	R	ER	BB	<b>SO</b>	2 <b>B</b>	3 <b>B</b>	HR	BF	B/Avg	WP	HBP	BK	SFA	SHA
2025	13.50	0	0	2	0	0	0	0	0	1.1	1	2	2	3	2	0	0	1	8	.400	0	1	0	0	0
TOTAL	13.50	0	0	2	0	0	0	0	0	1.1	1	2	2	3	2	0	0	1	8	.400	0	1	0	0	0



<b>36</b> WILL FURNI	SS
JR IF NACOGDOCHES,	TEXAS NACOGDOCHES
SEASON HIGHS	CAREER HIGHS
<ul> <li>Runs: 2, vs. Jax State (3/7/25)</li> <li>Hits: 2, 2x, MR vs. Jax State (3/8/25)</li> <li>Home Runs: 1, 2x, MR vs. Jax State (3/7/25)</li> <li>RBI: 2, 2x, MR vs. Jax State (3/8/25)</li> <li>Walks: 2, vs. Jax State (3/7/25)</li> <li>Stolen Bases:</li> </ul>	<ul> <li>Runs: 3, 2x MR vs. High Point (2/24/24)</li> <li>Hits: 4, vs. Alabama (4/26/24)</li> <li>Home Runs: 1, 12x, MR vs. Miss. St. (5/21/24)</li> <li>RBI: 5, vs. High Point (2/25/24)</li> <li>Walks: 2, 7x, MR vs. Jax State (3/7/25)</li> <li>Stolen Bases: 1, vs. Delaware (2/19/23)</li> </ul>

Assists: 2, 3x, MR vs. Wright State (3/2/25)

											CAR	EER STA	TS												
Year	Avg. GF	• 6	iS	AB	R	H	2 <b>B</b>	3 <b>B</b>	HR	RBI	TB	SLG%	BB	HBP	SO	GDP	<b>0B%</b>	SF	SH	SB	ATT	PO	Α	Ε	FLD%
2023	.298 48	3	38	131	18	39	4	0	3	15	52	.397	13	2	33	4	.367	1	0	1	1	35	1	2	.947
2024	.236 51	4	13	148	27	35	8	0	9	31	70	.473	27	0	46	3	.350	2	0	0	0	106	8	1	.991
2025	.250 11	1	1	36	6	9	0	0	2	8	15	.417	9	0	11	1	.400	0	0	0	0	61	9	2	.985
TOTAL	.263 11	0 9	93	315	51	83	12	0	14	54	136	.435	49	2	90	8	.363	3	0	1	1	202	18	5	.980
					_										_			_							

Assists: 2, 2x, MR vs. Wright State (3/2/25)



Ole Miss.

# TOTAL

# WEEK 5 | ARKANSAS

0 .000

0

0 0 .000

# **OLEMISSSPORTS.COM**



											CARE	ER ST	ATS												
Year	ERA	W	L	Арр	GS	CG	SHO	CBO	SV	IP	H	R	ER	BB	SO	2 <b>B</b>	3B	HR	BF	B/Avg	WP	HBP	BK	SFA	SHA
2024	6.75	0	0	6	0	0	0	0	0	4.0	5	4	3	4	6	0	0	0	20	.313	0	0	0	0	0
2025	10.80	0	0	4	0	0	0	0	0	3.1	6	4	4	2	3	1	0	1	18	.429	1	0	0	2	0
TOTAL	8.59	0	0	10	0	0	0	0	0	7.1	11	8	7	6	9	1	0	1	38	.313	1	0	0	2	0

	FR OF PALM BEAU	CH, FLA. BENJAMIN
	SEASON HIGHS  Runs: Hits: Home Runs: RBI: Walks: Stolen Bases: Assists:	CAREER HIGHS   Runs: Hits: Home Runs: RBI: Walks: Stolen Bases: Assists:
	CAREER STATS	
Year Avg. GP GS AB	R H 2B 3B HR RBI TB SLG% BB HBP	SO GDP OB% SF SH SB ATT PO A E FLD%

	4 () ) P ROBERISON So RHP MADISON, MISS. PEARL RIVER CC
	SEASON HIGHSCAREER HIGHS> IP (Start):> IP (Start):> IP (Relief):> IP (Relief):> Strikeouts:> Strikeouts:> ER Allowed:> ER Allowed:> Runs Allowed:> Runs Allowed:> Walks:> Walks:> Hits Allowed:> Hits Allowed:
Year ERA W L App	CAREER STATS GS CG SHO CBO SV IP H R ER BB SO 2B 3B HR BF B/Avg WP HBP BK SFA SHA

**OleMiss** 

### 2025 TOTAL

2025

TOTAL

.000 3

.000 3

0

0

3 0

3 0

0

0

0

0

0

0

0

0

0

0

0.000

0.000

0

0

0 0 0

0 0 0

.000 0

.000 0

0 0 0 0

0 0 0 0





# MASON NICHOLS SR RHP JACKSON, MISS. JACKSON PREP SEASON HIGHS **CAREER HIGHS** ▶ IP (Start): 4.0, 3x, MR vs. Jax State (3/9/25) ▶ IP (Start): 6.1, vs. Mississippi State (4/14/24) IP (Relief): -IP (Relief): 4.1, at Hawaii (2/16/24)

- Strikeouts: 10, vs. Wright State (3/2/25)
- ▶ ER Allowed: 3, 2x, MR vs. Wright State (3/2/25)
- Runs Allowed: 3, 2x, MR vs. Wright State (3/2/25)
- Walks: 2, vs. Jax State (3/9/25)
- Hits Allowed: 5, vs. Clemson (2/16/25)

- Strikeouts: 10, vs. Wright State (3/2/25)
- ▶ ER Allowed: 4, 3x, MR at LSU (5/18/24) Runs Allowed: 4, 4x, MR at LSU (5/18/24)
- Walks: 3, 5x MR at LSU (5/18/24)
- Hits Allowed: 6, at Auburn (5/5/24)

											CARE	ER ST/	ATS												
Year	ERA	W	L	Арр	GS	CG	SHO	CBO	SV	IP	H	R	ER	BB	SO	2 <b>B</b>	3 <b>B</b>	HR	BF	B/Avg	WP	HBP	BK	SFA	SHA
2022	2.84	1	0	21	0	0	0	0	0	31.2	22	12	10	12	41	4	0	4	130	.193	1	3	1	1	0
2023	5.45	4	3	23	0	0	0	0	4	38.0	35	25	23	16	45	2	1	12	171	.236	2	5	0	1	1
2024	4.15	4	2	17	6	0	0	0	0	39.0	31	20	18	21	42	7	0	5	168	.217	2	3	0	0	1
2025	4.20	1	0	4	4	0	0	0	0	15.0	13	7	7	5	22	3	0	2	64	.232	3	1	1	1	1
TOTAL	4.22	10	5	65	10	0	0	0	4	123.2	101	64	58	54	150	16	1	23	533	.217	8	12	2	3	3



# WEEK 5 | ARKANSAS

					<ul> <li>↓</li> <li>↓</li></ul>	P (Star P (Reli Strikeou R Allor Runs Al Valks: S		, 2x, MI s. Easte MR vs. 1, MR v xas (2/	R vs. Wr ern Ken Wright S s. Wrigh 15/25)	RH HIGHS ight Sta tucky (a State (3 state (3 nt State	P ate (3/ 2/23/2 3/1/25) (3/1/2 ate (3/	<b>FR</b> 1/25) 5) 25) 1/25)	ESI	<b>( </b> ) NO,		P (Sta P (Rel Strikec ER Allo Runs A Nalks:	art): lief): 3 outs: 5 owed: Allower 4, 2x,	3.2, a 5, vs. 4, at d: 4, MR a	t Vano Maryla Vande at Var at Van	derbilt ( and (2/ erbilt (3 nderbilt derbilt derbilt purn (5	(3/17 /25/2 3/17/2 : (3/1 (3/17	/23) 3) 23) 7/23) 7/23)			
											CARE	ER ST	TATS												
Year	ERA	W	L	Арр	GS	CG	SHO	CBO	SV	IP	H	R	ER	BB	<b>SO</b>	2 <b>B</b>	3 <b>B</b>	HR	BF	B/Avg	WP	HBP	BK	SFA	SHA
2023		1	1	20	0	0	0	0	1	30.1	25	18	16	28	44	5	0	4	144	.219	6	1	1	0	1
2024		0	0	9	0	0	0	0	0	9.2	10	7	5	4	16	2	0	2	45	.250	1	1	0	0	0
2025 <b>TOTAL</b>	9.00 <b>4.93</b>	0 1	0	4 33	0 0	0 0	0 0	0 0	0 1	2.0 <b>42.0</b>	3 <b>38</b>	2 <b>27</b>	2 23	5 37	6 66	2 9	0 0	0 6	15 204	.300 . <b>227</b>	1	0 2	0 1	0 0	0 1
					<ul> <li>II</li> <li>S</li> <li>E</li> <li>F</li> <li>V</li> </ul>	P (Star P (Reli trikeou R Allo Runs Al Valks:	<b>R-F</b> t): 2.0, ef):	vs. Mur vs. Sou 4, vs. S uth Ala	RHF SEASON rray Sta th Alaba outh Ala bama (	<b>HIGHS</b> tte (3/5 ama (3/ abama (3/ 3/11/25	/25) /11/25 (3/11/2 5) 5/25)	<b>EN</b> ) 25)	VIL	LE,	S.(	P (Sta P (Rel Strikec ER Allc Runs A Valks:	urt): 2 lief): - outs: owed: Illowe 1, vs.	, vs. I - - 1, vs. d: 4, Sout	C Murra . Soutl vs. So h Alab	AREER y State h Alaba uth Ala ama (3 cray Sta	(3/5) (3/5) ama (: abama 3/11/2	<mark>(</mark> 25) 3/11/2 ↓ (3/11 25)	5) /25)	DR	
											CARE	ER ST	TATS												
Year	ERA	W	L	Арр	GS	CG	SHO	CBO	SV	IP	H	R	ER	BB	<b>SO</b>	2 <b>B</b>	3 <b>B</b>	HR	BF	B/Avg	WP	HBP	BK	SFA	SHA
2024	-	-	-	-	-	-	-	-	-	-	-	-	-	-	-	-	-	-	-	-	-	-	-	-	-
2025 <b>TOTAL</b>	3.00 3.00	0 0	1	2 2	2 2	0 0	0 0	0 0	0	3.0 3.0	4 4	4 4	1	1	0	1	0	0 0	15 15	.333 .333	0 0	1	0	1	0 0
IUIAL	5.00		-	2						5.0	4	4								.333	0	I	0	I	U



<b>511SAACHUM</b>		
SR OF LIVERMOR	E, KY.	LOUISVILLE
SEASON HIGHS		CAREER HIGHS

- **Buns**: 3 5x MB vs
  - Runs: 3, 5x MR vs. Kentucky (4/16/24)
     Hits: 3, 11x MR at Boston College (5/3/2)
  - Hits: 3, 11x MR at Boston College (5/3/24)
     Home Runs: 1, 21x MR vs. Jax State (3/9/25)
  - ▶ **RBI**: 4, 2x MR vs. Virginia (4/13/24)
  - Walks: 3, 5x MR vs. Eastern Kentucky (2/23/25)
  - Stolen Bases: 2, 2x MR vs. Youngstown St. (3/1/24)
  - ► Assists: 2, 2x MR vs. NC State (4/7/24)

										CAR	EER ST/	ITS												
Year	Avg. GP	GS	AB	R	H	2 <b>B</b>	3 <b>B</b>	HR	RBI	TB	SLG%	BB	HBP	SO	GDP	<b>0B%</b>	SF	SH	SB	ATT	PO	A	E	FLD%
2022	.328 61	58	198	44	65	15	1	5	38	97	.490	41	10	50	1	.458	4	5	11	16	136	7	5	.966
2023	2023 .246 51 41 134 35 33 5 3 3 24 53 .396 31 7 31 2 .406 3 3 6 7 100 6 3 .972															.972								
2024	.310 54	50	184	46	57	13	2	10	39	104	.565	27	7	32	1	.412	3	0	9	10	106	7	4	.966
2025	.314 15	15	51	17	16	6	0	3	13	31	.608	14	2	12	1	.478	0	0	4	5	24	1	0	1.000
TOTAL	.302 181	164	567	142	171	36	6	21	114	285	.503	113	26	125	5	.433	10	8	30	38	366	21	12	.969
										- 01	le Mis	<u>s</u> —												

• Runs: 2, 4x, MR vs. Jax State (3/9/25)

▶ **RBI**: 3, vs. Jax State (3/8/25)

Assists: --

Hits: 2, 3x, MR vs. Murray State (3/5/25)
 Home Runs: 1,3x, MR vs. Jax State (3/9/25)

Walks: 3, 2x, MR vs. Eastern Kentucky (2/23/25)

Stolen Bases: 2, vs. Eastern Kentucky (2/21/25)



											CARE	ER ST	ATS												
Year	ERA	W	L	Арр	GS	CG	SHO	CBO	SV	IP	H	R	ER	BB	SO	2B	3B	HR	BF E	B/Avg	WP	HBP	BK	SFA	SHA
2022	1.60	1	0	12	7	0	0	0	0	39.1	31	8	7	11	43	1	0	1	162	.214	3	4	0	2	0
2023	2.44	9	0	17	12	0	0	0	1	76.0	77	25	21	14	53	16	0	3	308	.269	1	5	0	3	0
2024	3.21	14	3	19	19	1	0	0	0	106.2	105	48	38	21	99	11	0	2	456	.259	3	16	0	4	10
2025	1.29	0	0	4	1	0	0	0	0	7.0	8	2	1	3	10	2	1	0	35	.258	1	1	0	0	0
TOTAL	2.60	24	3	52	39	1	0	0	1	230.1	221	81	67	49	205	30	1	6	961	.255	8	26	0	9	10

# WEEK 5 | ARKANSAS

			GAME-	BY-GAME START	ERS BY POSI	TION				
Opponent	С	1B	2B	3B	SS	LF	CF	RF	DH	Р
Feb. 14 - #21 Arizona	Smithwick	Furniss	Randle	Hill	Paino	Utermark	Humphrey	Sanford	Moerman	Elliott
Feb. 15 - #19 Texas	Fawley	Furniss	Hill	Utermark	Paino	Moerman	Sanford	Humphrey	Smithwick	Maddox
Feb. 16 - #15 Clemson	Fawley	Reuter	Hill	Utermark	Cheng	Moerman	Humphrey	Sanford	Federico	Nichols
Feb. 18 - Arkansas State	Smithwick	Furniss	Randle	Hill	Paino	Utermark	Humphrey	Sanford	Moerman	Canney
Feb. 21 - Eastern Kentucky	Smithwick	Furniss	Randle	Hill	Paino	Utermark	Sanford	Humphrey	Moerman	Elliott
Feb. 22 - Eastern Kentucky	Fawley	Reuter	Hill	Utermark	Cheng	Moerman	Humphrey	Sanford	Federico	Maddox
Feb. 23 - Eastern Kentucky	Smithwick	Furniss	Hill	Utermark	Paino	Federico	Sanford	Humphrey	Moerman	Nichols
Feb. 25 - #22 Southern Miss	Fawley	Furniss	Hill	Utermark	Paino	Moerman	Humphrey	Sanford	Federico	McCausland
Feb. 28 - Wright State	Fawley	Utermark	Paino	Hill	Cheng	Federico	Sanford	Moerman	Smithwick	Elliott
March 1 - Wright State	Smithwick	Utermark	Randle	Hill	Paino	Moerman	Humphrey	Sanford	Federico	Maddox
March 2 - Wright State	Fawley	Furniss	Hill	Utermark	Cheng	Federico	Sanford	Humphrey	Moerman	Nichols
March 5 - Murray State	Smithwick	Furniss	Randle	Utermark	Paino	Federico	Humphrey	Sanford	Moerman	Rabe
March 7 - Jax State	Fawley	Furniss	Hill	Utermark	Cheng	Moerman	Sanford	Humphrey	Federico	Elliott
March 8 - Jax State	Fawley	Furniss	Hill	Utermark	Cheng	Federico	Humphrey	Sanford	Moerman	Maddox
March 9 - Jax State	Smithwick	Utermark	Randle	Hill	Paino	Moerman	Sanford	Humphrey	Federico	Nichols
March 11 - South Alabama	Smithwick	Furniss	Hill	Utermark	Paino	Federico	Humphrey	Sanford	Moerman	Rabe
Manal H.A. Aulanaaa										

March 14 - Arkansas March 15 - Arkansas

March 16 - Arkansas

March 18 - Southern Miss

March 21 - Missouri

March 22 - Missouri

March 23 - Missouri

March 25 - Memphis

March 27 - Florida

March 28 - Florida

March 29 - Florida

April 1 - Jackson State April 3 - Kentucky April 4 - Kentucky

April 5 - Kentucky

April 8 - Memphis

April 9 - Alcorn State

April 11 - Tennessee April 12 - Tennessee

April 13 - Tennessee

April 15 - Little Rock

April 17 - South Carolina April 18 - South Carolina

April 19 - South Carolina April 22 - Mississippi State April 25 - Vanderbilt

April 26 - Vanderbilt April 27 - Vanderbilt April 29 - Austin Peay May 2 - Oklahoma May 3 - Oklahoma May 4 - Oklahoma

May 9 - Mississippi State May 10 - Mississippi State May 11 - Mississippi State

May 13 - UT Martin

May 15 - Auburn

May 16 - Auburn

May 17 - Auburn



			GAME-BY-	GAME STARTE	RS BY BATTING	ORDER			
Opponent	1	2	3	4	5	6	7	8	9
Feb. 14 - #21 Arizona	Smithwick	Hill	Humphrey	Sanford	Utermark	Furniss	Moerman	Paino	Randle
Feb. 15 - #19 Texas	Sanford	Moerman	Hill	Humphrey	Utermark	Smithwick	Fawley	Furniss	Paino
Feb. 16 - #15 Clemson	Federico	Hill	Utermark	Moerman	Humphrey	Fawley	Sanford	Reuter	Cheng
Feb. 18 - Arkansas State	Smithwick	Hill	Humphrey	Utermark	Sanford	Moerman	Furniss	Paino	Randle
Feb. 21 - Eastern Kentucky	Sanford	Hill	Humphrey	Utermark	Moerman	Smithwick	Furniss	Paino	Randle
Feb. 22 - Eastern Kentucky	Federico	Hill	Utermark	Moerman	Humphrey	Fawley	Sanford	Reuter	Cheng
Feb. 23 - Eastern Kentucky	Federico	Hill	Humphrey	Moerman	Sanford	Utermark	Furniss	Smithwick	Paino
Feb. 25 - #22 Southern Miss	Federico	Hill	Humphrey	Moerman	Sanford	Utermark	Furniss	Fawley	Paino
Feb. 28 - Wright State	Federico	Hill	Moerman	Sanford	Utermark	Smithwick	Fawley	Paino	Cheng
March 1 - Wright State	Federico	Hill	Sanford	Moerman	Humphrey	Utermark	Smithwick	Randle	Paino
March 2 - Wright State	Federico	Hill	Moerman	Sanford	Utermark	Humphrey	Fawley	Furniss	Cheng
March 5 - Murray State	Federico	Sanford	Moerman	Humphrey	Utermark	Furniss	Smithwick	Randle	Paino
March 7 - Jax State	Federico	Hill	Moerman	Sanford	Utermark	Humphrey	Fawley	Furniss	Cheng
March 8 - Jax State	Federico	Hill	Moerman	Sanford	Utermark	Humphrey	Fawley	Furniss	Cheng
March 9 - Jax State	Federico	Hill	Sanford	Moerman	Humphrey	Utermark	Smithwick	Randle	Paino
March 11 - South Alabama	Federico	Hill	Sanford	Moerman	Humphrey	Utermark	Furniss	Smithwick	Paino
March 14 - Arkansas									
March 15 - Arkansas									
March 16 - Arkansas									
March 18 - Southern Miss									

March 22 - Missouri March 23 - Missouri March 25 - Memphis March 27 - Florida

March 21 - Missouri

- March 28 Florida March 29 - Florida
- April 1 Jackson S
- April 1 Jackson State April 3 - Kentucky
- April 4 Kentucky
- April 5 Kentucky
- April 8 Memphis
- April 9 Alcorn State
- April 11 Tennessee April 12 - Tennessee
- April 13 Tennessee April 15 - Little Rock April 17 - South Carolina April 18 - South Carolina April 19 - South Carolina
- April 22 Mississippi State April 25 - Vanderbilt April 26 - Vanderbilt April 27 - Vanderbilt April 29 - Austin Peay May 2 - Oklahoma May 3 - Oklahoma May 4 - Oklahoma May 9 - Mississippi State May 10 - Mississippi State
- May 11 Mississippi State
- May 13 UT Martin
- May 15 Auburn
- May 16 Auburn
- May 17 Auburn



# SEASON STATISTICS

				. – .																			
	even		*	r			80	hr	et el		-		hp	*	oto	0016	ef		de-ett	80		•	-
Ryan Moerman	.897	36-36	63	18	25	Û	٥	7	24	64	.867	ŧ	3	16	1	,496				34	1	-	1.00
Luke Hill	.358	15-15	53	20	19	0	1	3	11	30	.566	13	3	9	1	.493	2	0	3-4	13	30	1	.977
Hoydes Federico	.883	13-12	48	-14	16	2	٥	1	- 7	21	.488	10	5	3	1	,492	¢	٥	4-6	10	4		1.00
Isaac Humphrey	.314	15-15	51	17	16	6	0	3	13	31	.608	14	2	12	1	.478	0	0	4-5	24	1	0	1.000
Judd Utermark	.283	36-36	60	13	17	3	٥	7	17	41	.683	8	2	20	2	,386	¢	٥	3-6	30	22	2	.963
Mitchell Sanford	.281	16-16	57	16	16	3	0	2	14	25	.439	12	1	14	0	.408	1	0	5-5	26	0	2	.929
Will Furnies	.260	11-11	86	6	9	¢	٥	2	8	15	.417	9	٥	11	1	.400	¢	٥	0-0	61		2	.972
Owen Paino	.194	12-11	36	6	7	0	0	1	3	10	.278	3	2	10	1	.286	1	0	0-1	19	17	5	.878
Compiled Saidbailds	.176	30-30	84	Ż	6	1	٥	1	- 7	10	.294	- 4	4	- 9	1	,333	¢	٥	0-0				1.00
Austin Fawley	.167	8-8	24	6	4	0	0	4	10	16	.667	10	1	10	0	.429		0	0-0	101	3	0	1.000
Ethan Surowiec	.333	3-0	3	0	1	0	0	0	0	1	.333	0	0	2	0	.333	0	0	0-0	1	0	0	1.000
Collin Renter	.800	3-2	10	3	3	Ú,	٥	1	1	6	.600	1	٥	3	•	.364	¢	٥	0-0	34	1	1	.936
Brayden Randle	.250	10-6	20	4	5	1	0	0	1	6	.300	3	0	1	0	.348	0	1	1-1	9	7	2	.889
Lake Chesa	.164	7-6	13	5	Ż	¢	٥	¢	2	2	.164	- 4	5	- 4	۰	,478	1	1	0-0		7	1	.941
Jackson Miller	.000	3-0	3	0	0	0	0	0	0	0	.000	0	0	0	0	.000	0	0	0-0	0	0	0	.000
Connor Chisoim	.000	4-0	2	1	Q.	Ó,	٥	¢.	Q.	Q.	.000	2	٥	1	•	.500	¢	٥	0-0				,000
Totals	.285	16	513	131	146	24	1	32	118	268	.522	101	28	125	9	.425	5	2	23-31	419	127	17	.970
Opponents	.229	16	519	71	119	26	3	11	65	184	.355	78	15	182	10	.342	8	4	6-10	389	132	14	.974

LOB - Team (129), Opp (184), DPs turned - Team (11), Opp (10), IBB - Team (1), J. Utermark 1, Opp (1), Picked off - I. Humphrey 1, J. Utermark 1, C. Reuter 1, L. Hill 1.

### (All games Sorted by Earned run avg)

Flavor	-	<b>**-</b> 1	-	-		<b>ei</b> teo				F	*		-			hr I	b/end	-	h0	bik e	<b>i</b> 1	ihe i
Hunter Ellistt	1.86	3-0	4	4	٥	0/1	Ó	19.1	11	4	4	11	25	Ż	¢	1	.177	¢	4	¢	٥	1
Riley Maddox	3.44	3-1	- 4	4	0	0/0	0	18.1	14	7	7	8	20	2	0	0	.219	0	2	0	1	0
Brayden Jones	0.00	1-0	5	0	0	0/0	0	5.1	7	3	0	1	8	2	0	0	.292	0	0	0	0	0
Connor Souncer	0.00	0-0	5	۰	•	0/0	2	5.1	•	2	•	- 4	- 5	Ū.	¢	¢	.000	¢.	1	¢	1	1
Cole Ketchum	0.00	0-0	1	0	0	0/0	0	0.0	1	1	0	2	0	1	0	0	1.000	0	0	0	0	0
Meson Norris	0.68	2-0	- 4	۰	۰	0/1	1	13.1	5	1	1	6	16	2	¢.	1	.116	2	٥	Û.	۰	۰
Walker Hooks	0.90	1-0	6	0	0	0/0	1	10.0	5	1	1	2	16	1	0	1	.143	0	0	0	0	0
Alex Canney	1.29	0-0	- 4	1	۰	0/0	0	7.0		Ż	1	3	10	2	1	Û,	.268	1	1	¢.	٥	۰
Gunnar Dennis	1.93	1-0	5	0	0	0/0	0	4.2	7	3	1	5	8	1	0	1	.333	1	0	0	1	0
Toylor Rabe	3.00	0-1	2	2	۰	0/0	0	3.0	- 4	- 4	1	1	•	1	¢	Û,	.883	¢	1	¢	1	۰
Ryne Rodriguez	3.18	0-0	7	0	0	0/0	0	5.2	8	3	2	2	8	1	0	0	.333	1	1	1	1	0
Meson Michole	4,20	1-0	- 4	4	۰	0/0	0	15.0	13	- 7	- 7	s	22	3	¢.	2	.282	3	1	1	1	1
Will McCausland	4.91	1-0	4	1	0	0/0	0	11.0	11	7	6	4	18	1	0	2	.250	3	0	0	0	0
Landon Woters	7.20	1-0	- 4	۰	۰	0/0	0	5.0	4	- 4	4	3	4	1	1	1	.222	¢	1	¢	۰	۰
Hudson Calhoun	8.10	0-0	3	0	0	0/0	0	3.1	3	3	3	3	3	0	0	0	.231	0	1	0	0	1
Cade Townsend	8,44	0-0	- 4	۰	۰	0/0	0	5.1	5	7	5	6	- 7	2	1	Û,	.260	¢	1	¢	۰	۰
Sam Tookoian	9.00	0-0	4	0	0	0/0	0	2.0	3	2	2	5	6	2	0	0	.300	1	0	0	0	0
Petrick Galle	10,80	0-0	- 4	۰	۰	0/0	0	3.1	- 6	- 4	4	2	3	1	Û.	1	.429	1	٥	¢.	2	۰
Owen Hancock	13.50	0-0	2	0	0	0/0	0	1.1	1	2	2	3	2	0	0	1	.200	0	0	0	0	0
Cooper Johnson	20.25	0-0	2	٥	٠	0/0	0	1.1	- 3	4	3	2	1	1	0	Û,	.429	Û,	1	¢	۰.	٥
Totals	3.48	14-2	16	16	0	1/1	4	139.2	119	71	54	78	182	26	3	11	.229	13	15	2	8	4
Opponents	8.40	2-14	16	16	0	1/1	1	129.2	146	131	121	101	125	24	1	32	.285	19	28	3	5	2

PS - Team (1), A. Fowley 1, Opp (4). Pickoffs - Team (6), H. Elliott 4, R. Maddox 2, W. Hooks 1, M. Nichols 1, Opp (3). SBA/ATT - H. Elliott (2-5), C. Smithwick (3-6), A. Fowley (8-3), R. Maddox (2-2), A. Conney (1-1), C. Johnson (1-1), R. Rodrignez (0-1).

# SEASON STATISTICS - SEC ONLY

OleMiss\_

# WEEK 5 | ARKANSAS

					RESULT	S				
_	Dete	Casonest		-	Inne	Overell	58C	Plicities of record	Attend	Tine
	Feb 14, 2025	vs #21 Arizona	w	2-1	9	1-0-0	0-0-0	H. Elliott (W 1-0)	0	2:34
	Feb 15, 2025	va #19 Texas	ι	0-10	7	1-1-0	0-0-0	R. Meddex (L 0-1)	13289	2:25
	Feb 16, 2025	vs #15 Clemson	w	15-5	7	2-1-0	0-0-0	W.McCausland (W 1-0)	0	3:04
	Feb 18, 2025	ARKANSAS STATE	W	4-2	(10)	3-1-0	0-0-0	0. Dennie (W 1-0)	8794	3:32
	Feb 21, 2025	EASTERN KENTUCKY	w	8-0	9	4-1-0	0-0-0	H. Elliott (W 2-0)	8882	2:53
	Feb 22, 2025	EASTERN KENTUCKY	W	9-4	9	5-1-0	0-0-0	R. Maddax (W 1-1)	9172	3:18
	Feb 23, 2025	EASTERN KENTUCKY	w	9-3	9	6-1-0	0-0-0	M. Nichols (W 1-0)	8824	3:18
	Feb 25, 2025	#22 SOUTHERN MISS	W	15-8	9	7-1-0	0-0-0	B. Jones (W 1-0)	10455	3:29
	Feb 28, 2025	WRIGHT STATE	w	9-1	9	8-1-0	0-0-0	H. Elliott (W 3-0)	9792	3:08
	Mor 01, 2025	WRESHT STATE	W	8-3	9	9-1-0	0-0-0	R. Maddex (W 2-1)	10099	2:50
	Mar 02, 2025	WRIGHT STATE	w	7-3	9	10-1-0	0-0-0	M. Morris (W 1-0)	8819	2:39
	Mor 05, 2025	MURRAY STATE	W	8-7	(10)	11-1-0	0-0-0	W. Hooks (W 1-0)	8504	3:38
	Mar 07, 2025	JACKSONVILLE STATE	w	7-4	9	12-1-0	0-0-0	M. Morris (W 2-0)	8827	2:56
	Mar 08, 2025	JACKSONVILLE STATE	W.	12-4	9	13-1-0	0-0-0	R. Maddex (W 8-1)	8972	3:30
	Mar 09, 2025	JACKSONVILLE STATE	w	13-2	8	14-1-0	0-0-0	L. Waters (W 1-0)	8596	2:56
	Mor 11, 2025	at South Alabamo	L	5-14	9	14-2-0	0-0-0	T. Robe (L 0-1)	2898	3:10

O extra insing game



# TEAM GAME-BY-GAME STATISTICS Team Came-by-Game for Ole Miss (as of Mar 11, 2025) Batting (All games)

Date	Company and		r	- <b>b</b>		2	3		-		11	di.		جلنا		đ	-	k	-	а	e		
Feb 14	as Arizana	2	Z	E.	Z	1	Ð	1	Ð	5	Ð	1	Ð	1	Ð	1	1	7	Z	Ē	Ð	5	214
Feb 15	vs Texas	23	0	2	0	1	0	0	3	1	0	0	1	2	0	0	0	6	20	5	0	5	.157
Feb 16	is Carson	23	15	13	ъ	1	1	4	25	7	Ð	1	1	Z	1	1	1	7	21	5	1	4	32
Feb 18	ARKAN5A5 STATE	30	- 4	5	2	0	0	1	8	9	0	2	0	1	0	0	3	8	30	8	1	7	.236
Feb 21	EASTERN KENTUCKY	<b>34</b>	- 6	- 5	6		Ð	1	Z	5	Ð	4	Ð	a	Ð	a	Ð	13	22	11	Ð	11	.263
Feb 22	EASTERN KENTUCKY	34	9	11	9	1	0	3	21	7	0	2	0	3	0	0	0	11	27	7	2	11	.258
Feb 28	EASTERN KENTUCKY	32	. 5	11	- B-		Ð	1	- 14		Ð	5	1	3	Ð	1	1	- 5	22		Ð	11	271
Feb 25	SOUTHERN MISS	37	15	12	14	2	0	4	26	11	1	2	0	5	0	C	1	10	27	11	4	14	.279
Feb 28	<b>WIGGHT STATE</b>	33		12		- 4	Ð	1	- 19	- 4	Ð	a	1	1	Ð	1	Ð	12	22	7	1		286
Mar 01	WRIGHT STATE	31	8	9	6	2	0	2	17	4	0	3	2	1	0	0	0	9	27	7	1	4	.289
<b>Mar</b> 02	<b>HIGGHT STATE</b>	31	7	- 4	6	1	Ð	Z	ъ	7	Ð	1	Ð	Z	Ð	a	Z	- 5	22	7	Ð	5	387
Mar 05	MURRAY STATE	39	8	12	8	3	0	2	21	7	0	1	0	0	0	C	0	7	30	9	1	10	.289
Mar 87	<b>INCREMENTE</b> STATE	33	7	10	7	2	Ð	4	24	3	Ð	a	Ð	1	Ð	a	Ð	- 9	22	1	Ð		290
Mar 08	JACKSONVILLE STATE	33	12	9	12	2	0	2	17	11	0	0	1	4	0	0	0	8	27	9	0	12	.289
Mar 09	<b>INCREMINE STATE</b>	32	13	11	Z	1	Ð	3	21	5	Ð	1	1	Z	1	a	Ð	Z	24		Z	4	222
Mar 11	at South Alabama	34	5	6	4	3	0	1	12	3	0	0	0	0	0	1	0	6	24	11	4	6	.285
Totals		513	131	145	18	2	1	Ŧ	26	101	1	<b>Z</b> 3	•	2	Z	5	•	125	418	127	17	12	385

### 2025 (Do Uño Bantal) Tuan Cano by Cano for Cio Uño (a. of Uar 11, 2025) Pilching (Al yana)

Date	Cypercent .	i i	h	r	•	-	-	2	3		-	H.	iii ye	÷.	24		Tel I	57	-
Feb 14	es Arizana	- 91	5	1	1	B.	E	1		1	1	a	1	1	1	21	14	1	1.00
Feb 15	vs Texas	6.2	11	10	10	4	11	3	1	1	0	C	2	0	0	0-10	1-1	1	6.32
Feb 16	is Carson	7.	10	5	- 5	3	11	Z		0	2	a	1	1	Ð	15-5	2-1	1	135
Feb 18	ARKANSAS STATE	10.0	4	2	0	4	10	0	0	0	0	C	2	1	0	4-2	3-1	1	4.41
Feb 21	EASTERN KENTUCKY	- 98	4		a	Ð	13	Ð		0	1	a	Ð	a	Ð	40	4-1	Z	16
Feb 22	EASTERN KENTUCKY	9.0	6	4	4	3	15	0	1	1	0	C	1	2	0	9-4	5-1	2	3.55
Feb 28	EASTERN KENTUCKY	- 98	7	3	3	6	14	1		2	3	a	Ð	1	Ð	93	6-1	Z	14
Feb 25	SOUTHERN MISS	9.0	12	8	5	2	9	1	0	4	1	C	0	1	0	15-8	7-1	2	3.67
Feb 28	<b>HIGGHT STATE</b>	- 93	6	1	a	- 6	14	3		0		a	1	1	Ð	9-1	<b>6-1</b>	Z	124
Mar 01	WRIGHT STATE	9.0	5	3	2	8	13	2	0	0	1	1	0	1	0	8-3	9-1	2	3.12
Mar 02	<b>HIGGHT STATE</b>	- 58	5	3	3	Z	17	Z		1		a	Ð	a	Ð	7-3	10-1	Z	110
Mar 05	MURRAY STATE	10.0	13	7	2	7	13	3	0	0	0	C	1	0	0	8-7	11-1	2	2.98
Mar 17	<b>INCREMINALLE STATE</b>	- 11	6	4	4	6	13	Z		1		a	3	1	Ð	74	12-1	з	3.05
Mar 08	JACKSONVILLE STATE	9.0	9	4	4	4	10	2	0	0	1	C	1	0	0	12-4	13-1	4	3.13
Mar 09	<b>INCREMINE STATE</b>	- 44	2	2	z	5	- 4	Ð		0	2	1	Ð	a	Ð	13-2	14-1	4	3.05
Mar 11	at South Alabama	8.0	14	14	9	8	5	4	1	0	1	0	2	1	0	5-14	14-2	4	3.48
Totals		1312	119	71	54	76	HZ	25	3	11	13	Z	15	11	1	131-71	1 <b>4-</b> 2	4	16

1 • Brayden Randle So. • IF • 1L Rockwall, Texas Rockwall





So. • C • 1L

Oxford, Miss.

Oxford

22 • Connor Spencer

Sr. • RHP • 1L

Hernando, Miss.

SE Louisiana

32 • Gunnar Dennis

Sr. • LHP • 1L

Pearl, Miss.

Meridian CC

2 • Riley Maddox

Sr. • RHP • 3L

Pearl, Miss.

Jackson Prep

10 · Cade Townsend Fr. • RHP • HS Aliso Viejo, Calif. Santa Margarita



21 • Mason Morris Jr. • RHP • 2L Tupelo, Miss. Tupelo



29 • Ryne Rodriguez Jr. • LHP • 1L Fort Worth, Texas Weatherford College



40 • JP Robertson So. • RHP • JC Madison, Miss. Pearl River CC



44 • Jake Reigert 43 • Cole Ketchum R-So. • RHP • 1L West Point, Miss. Cottage Grove, Minn. Heritage Academy



3 • Luke Cheng

Sr. • IF • TR

Olney, Md.

Illinois State

14 • Cooper Johnson

Fr. • LHP • HS

Jefferson, Ga.

Mountain View

23 • Hudson Calhoun

So. • RHP • 1L

Tupelo, Miss.

McCallie School

34 • Landon Waters

Jr. • RHP • JC

Grenada, Miss.

Meridian CC

Fr. • RHP • HS

East Ridge

5 • Mike Bianco

Head Coach

25th Season

4 • Mitchell Sanford Sr. • OF • TR Berwick, La. New Orleans



16 • Brayden Jones Ir. • RHP • 21 Madison, Miss. Madison-Ridgeland



24 • Austin Fawley So. • C/IF • TR West Palm Beach, Fla. Kentucky



35 • Owen Hancock Fr. • RHP • HS Sylvester, Ga. Worth County



45 • Mason Nichols Sr. • RHP • 3L Jackson, Miss. Jackson Prep



15 • Carl Lafferty Assistant Coach 19th Season





17 • Will McCausland Ir. • RHP • TR Harleysville, Pa. Saint Joseph's



Fr. • IF • HS Gulfport, Miss. Gulfport



36 • Will Furniss Ir. • IF • 2L Nacogdoches, Texas Nacogdoches

47 • Sam Tookoian

Jr. • RHP • 2L

Fresno, Calif.

Buchanan

30 • Mike Clement

Assistant Coach

11th Season

**OleMiss** 



37 • Brett Moseley

Fr. • OF • HS

Trussville, Ala.

Trussville

50 • Taylor Rabe R-Fr. • RHP • RS Greenville, S.C. Greenville Senior



31 • Joel Mangrum Assistant Coach 1st Season



7 • Luke Hill

Jr. • IF • 1L

Baton Rouge, La.

Arizona State

18 • Ryan Moerman

Sr. • OF • TR

Lockport, III.

Illinois

26 • Hunter Elliott

R-Jr. • LHP • 2L

Tupelo, Miss.

Tupelo

8 • Tate Sirmans Fr. • UT • HS Valdosta, Ga. Lowndes



Brandon

20 • Collin Reuter

Fr. • I HP • HS Jr. • C • TR Olive Branch, Miss. Brandon, Miss. BYU



28 • Connor Chisolm Sr. • OF • 1L Madison, Miss. Hinds CC



So. • RHP • 1L

Biloxi, Miss

Biloxi

Jr. • IF • 2L

Charlotte, N.C.

Charlotte Christian

39 • Jackson Miller Fr. • OF • HS Palm Beach, Fla. Benjamin



51 • Isaac Humphrey Sr. • OF • TR Livermore, Ky. Louisville



Tampa







Fr. • IF • HS

West Monroe, La.

West Monroe



**RADIO/TV ROSTER** 





























