## 2025 TCU HORNED FROGS BASEBALL

## #13 TCU Horned Frogs (4-0, 0-0 Big 12) at Amegy College Baseball Showdown

#### **GAME DAY INFORMATION**

Location: Arlington, Texas Field: Globe Life Field TV: FloSports.TV

Audio: KTCU 88.7 FM/Varsity App Live Stats: TCU.Statbroadcast.com

Live Video: FloCollege.com			
Twitt	ter: @TCU_Baseball Instagram: @T	CUBaseball	
Facel	book: www.facebook.com/TCUBaseba	all	
	2025 SCHEDULE (All times central	1)	
FEBRU	ARY (4-0, 0-0 Big 12)		
14	at San Diego (ESPN+)	W, 5-4 (10)	
15	at San Diego (ESPN+)	W, 9-2	
16	at San Diego (ESPN+)	W, 13-5	
17	at San Diego (ESPN+)	W, 7-6	
21	vs. #25 Michigan! (FloSports.TV)	3 p.m.	
22	vs. #4 Arkansas! (FloSports.TV)	6 p.m.	
23	vs. Kansas State! (FloSports.TV)	3 p.m.	
25	Tarleton State (ESPN+)	6 p.m.	
28	Southern Miss (ESPN+)	6 p.m.	
MARCI	H (0-0, 0-0 Big 12)		
1	Southern Miss (ESPN+)	1 p.m.	
2	Southern Miss (ESPN+)	1 p.m.	
4	Air Force (ESPN+)	5 p.m.	
5	Air Force (ESPN+)	3 p.m.	
7	Fresno State (ESPN+)	6 p.m.	
8	Fresno State (ESPN+)	2 p.m.	
9	Fresno State (ESPN+)	1 p.m.	
11	at Texas State	6 p.m.	
14	Arizona State* (ESPN+)	6 p.m.	
15	Arizona State* (ESPN+)	2 p.m.	
16	Arizona State* (ESPN+)	1 p.m.	
18	at Dallas Baptist (ESPN+)	6 p.m.	
21	at Texas Tech* (ESPN+)	6:30 p.m.	
22	at Texas Tech* (ESPN+)	2 p.m.	
23	at Texas Tech* (ESPN+)	1 p.m.	
25	UTRGV (ESPN+)	6 p.m.	
26	UTRGV (ESPN+)	6 p.m.	
28	at Houston* (ESPN+)	6:30 p.m.	
29	at Houston* (ESPN+)	6:30 p.m.	
30	at Houston* (ESPN+)	1 p.m.	

#### APRIL (0-0, 0-0 Big 12) 1 UTSA (ESPN+)

3	BYU* (ESPN+)	
4	BYU* (ESPN+)	
5	BYU* (ESPN+)	
8	at UT Arlington	
11	Kansas* (ESPN+)	
12	Kansas* (FSPN+)	

13 Kansas\* (ESPN+) 15 Dallas Baptist (ESPN+) at UCF\* (ESPN+) at UCF\* (ESPN+) 18

at UCF\* (ESPN+) Baylor\* (ESPN+) Baylor\* (ESPN+) Baylor\* (ESPN+) 27

UT Arlington (ESPN+)

was to	D-O. O-O Big 12)	
-	, ,	
2	at Arizona* (ESPN+)	8 p.m.
3	at Arizona* (ESPN+)	8 p.m.
4	at Arizona* (ESPN+)	2 p.m.
9	Cincinnati* (ESPN+)	W, 8-2
10	Cincinnati* (ESPN+)	L, 5-9
11	Cincinnati* (ESPN+)	CCD
15	at Utah* (ESPN+)	7 p.m.
16	at Utah* (ESPN+)	7 p.m.
17	at Utah* (ESPN+)	3 p.m.

- Big 12 game
- ! Amegy Bank College Baseball Series Arlington, Texas
- ^ Phillips 66 Big 12 Championships Arlington, Texas All times Central

#### TCU HORNED FROGS

Head Coach: Kirk Saarloos

Record: 4-0 Neutral Record: 0-0 Big 12: 0-0

#### **MICHIGAN** WOLVERINES

Record: 4-0 UM Starter: D. Vigue TCU Starter: C. Parker Head Coach: Tracy Smith

#### **ARKANSAS** RAZORBACKS

Record: 4-0 **UA Starter:** Z. Root TCU Starter: T. LaPour Head Coach: Dave Van Horn

#### KANSAS STATE WILDCATS

Record: 1-4 KSU Starter: L. Sheffield TCU Starter: T. Baumler Head Coach: Pete Hughes

#### **TCU NOTABLES**

- · TCU swept its season-opening series for the second straight year.
- · The Horned Frogs are off to a 4-0 start for the second
- TCU is now ranked in all five major polls, coming in as high as No. 13 in the Perfect Game poll.
- · TCU debut six true freshmen on the mound and three in the field.
- · TCU hit 11 home runs over the weekend, which ranks fourth in the NCAA.
- · Two of TCU's victories have seen it rally from a multirun deficit (4 runs on Friday, 3 runs on Monday).
- Cole Cramer was named the Big 12 Newcomer of the Week after hitting .412 with two home runs and six RBIs at San Diego.
- · Noah Franco and Cramer both have a multi-home run game this season.
- · Karson Bowen hit TCU's first inside the park home run since 2021 in Friday's win.
- Cohen Feser made his return to the mound for the first time since June of 2023.

#### **NEUTRAL SITE/GLOBE LIFE FIELD**

- · TCU has played at least one regular season game in Globe Life since it opened.
- The Horned Frogs have played 24 games in Globe Life over the last four seasons.
- TCU is 17-7 all-time at Globe Life Field.

6 p.m.

6 p.m.

6 p.m.

2 n.m. 6 p.m.

6 p.m.

2 p.m.

1 p.m.

6 p.m.

5 p.m.

5 p.m.

Noon

6 p.m.

2 p.m.

1 n.m.

6 n.m.

- TCU is 6-3 in regular season tournaments at Globe Life.
- TCU owns a record of 42-27 in Major League Ballparks.
- TCU is 25-11 in neutral site contests under the guidance of head coach Kirk Saarloos.
- TCU is 32-14 in MLB parks under Saarloos.

Tommy LaPour, So.

Trever Raumler, Fr.

24

1-0

1-0

0.00

3.60

6.0 6 0

5.0 5 3

Since Kirk Saarloos' arrival on campus, TCU is 75-39 (.657) in neutral site contests.

#### MICHIGAN NOTABLES

- Michigan is off to a 4-0 start after defeating Virginia, Rice, Villanova and Stetson in Puerto Rico.
- The Wolverines outscored their opponents 35-7 over the weekend.

#### **ARKANSAS NOTABLES**

- · Arkansas swept Washington State to open the season.
- The Razorbacks put up 34 and boast a 1.91 ERA.

#### **KANSAS STATE NOTABLES**

- Kansas State is off to a 1-4 start to the season, going 1-3 in a tournament at Coastal Carolina and dropping a midweek tilt at North Carolina.
- The Wildcats have been outscored 45-28.

#### **SERIES NOTABLES**

- TCU and Michigan will be meeting for the second time
- The two squads lone contest came in 2023 at the Houston College Classic with TCU winning 6-0.
- TCU Assistant Coach John DiLaura is a Michigan alum, playing from 2010-13. He was a volunteer assistant in
- TCU and Arkansas have played 73 times previously, with Arkansas leading the series 47-26.
- TCU and Arkansas met three times in 2023, with the Frogs winning all three matchups.
- TCU eliminated Arkansas in the Fayetteville Regional in 2023 en route to a CWS appearance, outscoring the Razorbacks 32-9 in the regional.
- TCU and Kansas State will be meeting for the 49th time in series history.
- TCU holds a 35-14 lead in the series.
- TCU and K-State are meeting in a non-conference game for the firs time since the 1987 season.

Tossed six shutout frames in TCU debut

Earned win in collegiate debut

#### PROBABLE STARTING LINEUP Pos. No. Name BA **GP-GS** R Н HR RRI SB Notes 14 Karson Bowen, Jr. .500 4-2 3 4 4 Π Hit an inside the park home run Friday 1 OR 2 16 Nolan Traeger, Fr. .143 5-5 1 1 1 Homered in first collegiate at-bat 1R Isaac Cadena, So. Hit safely in all four games at USD 8 .400 4-4 5 ĥ 2 5 1 2B 7 Cole Cramer, Sr. .412 4-4 3 7 2 6 0 Big 12 Newcomer of the Week 3B 11 Colton Griffin, So. .300 3-3 3 3 Tallied TCU's first hit of the season 0 OR Preston Gamster, Jr. .250 2-2 0 2 Π Hit safely in both games played 2 Π Π SS 5 Anthony Silva, Jr. .143 4-3 1 2 0 1 0 2025 Preseason All-Conference LF 13 Sam Myers, So. .125 3-3 3 0 0 Reached safely in 20 straight games 1 CF 7 15 Chase Brunson, So. .278 4-4 5 5 2 Has three multi-RBI games this season Π RF Sawyer Strosnider, Fr. .143 4-3 1 2 0 1 Had two hits in Monday's win DH ĥ 2 Noah Franco, Fr. .231 4-4 3 3 4 All three hits have been extra base hits **Potential Starters** W-L ERA BB Name ΙP H R ER K Caedmon Parker, Jr. 11th round draft pick in 2024 (Milwaukee) 0-0 6.23 4.1 5 4 3 3

0

1 5

1



### **Head Coach Kirk Saarloos**

### 4th Season/13th Overall 119-67 (.640) - 4th Season

- · Named head coach on June 15, 2021, becoming program's 20th head coach
- Reached 100 wins faster than any coach in program history (153 games)
- Named the 2016 D1Baseball.com National Assistant Coach of the Year
- Joined the program in the summer of 2012; Named recruiting coordinator in summer of 2013
- $\boldsymbol{\cdot}$  Spent two seasons as an assistant coach at Cal State Fullerton (2011-12)
- Played seven seasons in Major League Baseball (2002-08)
- · Eight TCU players have made their Big League debuts
- TCU advanced to the 2023 College World Series in just his second year as head coach
- Saarloos is the 21st head coach to lead a team to the CWS after playing in the event. Saarloos helped Cal State Fullerton to the 1999 MCWS.
- 2022 Big 12 Coach of the Year (First-ever 1st-year coach to win the award)
- TCU is 10-7 against top-10 teams under the guidance of head coach Kirk Saarloos.

#### 2024 Notes (33-21, 14-16 Big 12)

- Led TCU to its best-ever start to a season at 13-0
- TCU fanned 606 batters, tying for the second-higest mark in program history
- Ben Abledt and Payton Tolle were named All-Americans

#### 2023 Notes (44-24, 13-11 Big 12) • College World Series

- TCU won the NCAA Fayetteville Regional, its second road regional championship, eliminating the No. 3 National Seed Arkansas
- Guided TCU to the Big 12 Tournament Championship
- Karson Bowen, Kole Klecker and Anthony Silva were named Freshmen All-Americans

#### 2022 Notes (38-22, 16-8 Big 12) • NCAA Regional Appearance

- Led TCU to the Big 12 Regular Season Championship Four pitchers (Caleb Bolden, Riley Cornelio, Austin Krob and Marcelo Perez) were drafted
- Became the fastest coach to pick up 20 wins, doing so in 29 games
- Won his head coaching debut on Feb. 18 against San Diego State

#### 2021 Notes (41-19, 17-7 Big 12) • NCAA Regional Appearance

- The pitching staff racked up over 600 strikeouts (606) for the second time in program history
- Haylen Green was named an All-American for the second straight season
- River Ridings earned Freshman All-American accolades
- Five pitchers were drafted at the conclusion of the season

#### 2020 Notes (11-4, 0-0 Big 12)

- TCU ranked 15th nationally in ERA (5.40) and 17th nationally in WHIP (1.08)
- Haylen Green was named an All-American

#### 2019 Notes (34-28, 11-13 Big 12) • NCAA Regional Appearance

- Nick Lodolo became the program's all-time highest draft pick, going No. 7 overall to Cincinnati
- Lodolo was tabbed a 2nd-team All-American
- In total, four pitchers were drafted at the conclusion of the season
- TCU ranked 21st nationally in K:BB ratio and 30th K/9

#### 2018 Notes (33-23, 10-13 Rig 12)

- Durbin Feltman was voted a 2nd-team All-American
- Augie Mihlbauer was named a Freshman All-American
- Three pitchers were drafted at the conclusion of the season
- Ranked 21st nationally with a 3.45 ERA and led the league with a 2.79 K:BB ratio

#### 2017 Notes (50-18, 16-8 Big 12) • College World Series

- TCU set a school record with 643 strikeouts and ranked sixth nationally in K:BB ratio (3.09)
- Jared Janczak was named a 2nd-team All-American
- Brian Howard ranked second nationally with 12 wins
- Durbin Feltman set a school record with 17 saves
- Sean Wymer was selected to the USA Baseball Collegiate National Team
- Two pitchers were drafted at the conclusion of the season

#### 2016 Notes (49-18, 15-9 Big 12) • College World Series

- Named the D1Baseball.com Assistant Coach of the Year
- TCU led the Big 12 and ranked third in the Big 12 in ERA (3.16)
- Two pitchers (Dylan Horton and Durbin Feltman) were named Freshmen All-Americans
- Five pitchers were drafted at the conclusion of the season

## **2015 Notes (51-15, 18-5 Big 12) • College World Series**• TCU ranked second nationally with a 2.45 ERA

- TCU led the nation in WHIP (1.04) and ranked second with 10 shutouts and a 3.94 K:BB ratio
- Three pitchers (Riley Ferrell, Preston Morrison and Alex Young) were named All-Americans
- Six pitchers were drafted at the conclusion of the season

#### 2014 Notes (48-18, 17-7 Big 12) • College World Series

- TCU led the nation with a 2.22 ERA and ranked in the top six of all major pitching categories
- Set a school and Big 12 record with 14 shutouts
- Preston Morrison was named the Big 12 Pitcher of the Year
- Morrison, Brandon Finnegan and Riley Ferrell were tabbed All-Americans
- Tyler Alexander was named a Freshman All-American
- Brandon Finnegan was the program's second-ever first round draft pick (17th overall, Kansas City)
- In the fall of 2014, Finnegan became the first-ever player to appear in the College World Series and the Major League World Series in the same year

#### 2013 Notes (29-28, 12-12 Big 12)

- Ranked in the top 15 nationally of all major pitching categories
- Brandon Finnegan, Riley Ferrell and Preston Morrison were named to the USA Baseball Collegiate National Team
- Ferrell was named a Freshman All-American

#### The Saarloos File .. Long Beach, Calif. Alma Mater......Cal State Fullerton (2001) Public Relations ....Kristen Children ...... Brady, Emery, Lane **Coaching Career Assistant Coach** Cal State Fullerton (2011-12)...... ....87-35 (.713) TCU (2013-21) .......346-171 (.669) Totals ..... .....433-206 (.678) **Playing Career** Vear Team Level 2001 Lexington Houston Low A 5005 Round Rock Houston AA Houston AAA 5005 New Orleans 5005 MLB Houston 2003 New Orleans Houston AAA 2003 Houston MLB 2004 **New Orleans Houston AAA** 2004 Oakland MLB 2004 Oakland AAA Sacramento 2005 Oakland MLB 5008 Oakland MLB 2007 Louisville Cincinnati AAA 2007 Cincinnati MLB 2008 Oakland AAA Sacramento 2008 MLB Nakland Columbus Cleveland AAA

#### FROG TRENDS UNDER SAARLOOS The Opposition Non-conference. 76-32 Big 12 Conference 43-35 Home .. .62-26 Away. 32-30 ..25-11 Neutral .. NCAA Postseason.. ...9-4 .25-15 vs. Ranked Teams Day of the Week 3-0 Tuesday 23-9 Wednesday ..5-3 .....6-3 .27-20 Thursday. Friday .. 32-17 Saturday .23-15 Sunday. 24-4 March .34-20 55-58 April 30-11 9-4 Statistical Breakdown Leading after six...... 102-6 Trailing after six .. ..11-55 Tied after six.. ..6-6 Leading after seven 98-4 Trailing after seven.. 8-55 Tied after seven. Leading after eight. 98-4 Trailing after eight.. 3-57 Tied after eight...

#### **2025 BROADCAST NOTES**

#### 1 JACK BELL · INF · 6-0 · 180 · SO · CORPUS CHRISTI, TEXAS

- First hit at TCU was a grand slam at San Diego (Feb. 15, 2025)
- Played freshman season at Texas A&M
  Received an invite to the 2023 MLB Draft Combine in Phoenix
- Sister, Grace, played volleyball at Wesleyan University in Connecticut

#### <u> 2 Preston gamster • Inf • 6-3 • 190 • Jr • Dallas, Texas</u>

- Earned second-team all-conference accolades as a sophomore at Paris College
- Tabbed a first-team all-region performer as a sophomore
- Was the runner-up Region 14 Player of the Year in 2024
- Hit .346 with nine home runs and 57 RBIs to go along with 24 stolen bases as a sophomore

#### 3 CAEDMON PARKER • RHP • 6-4 • 190 • RJR • MONTGOMERY, TEXAS

- Drafted in the 11th Round of the 2024 MLB Draft Milwaukee Brewers (335)
- 2024 MLB Draft Combine Participant
- Missed the entirety of the 2023 season with an injury
- Participated in the 2021 MLB Draft Combine

#### <u>5 anthony silva • inf • 6-2 • 200 • JR • San antonio, texas</u>

- 2025 Preseason All-Big 12 Conference
- Ranked by D1Baseball as the No. 8 Big 12 prospect for the 2025 draft
- 2023 USA Baseball Collegiate National Team Invite and Freshman All-American (NCBWA, CB)
- Brother, Jacob, is a freshman on the team

#### 6 NOAH FRANCO · LHP/1B · 6-3 · 205 · FR · DOWNEY, CALIF.

- Voted preseason Big 12 Freshman of the Year
- Named Preseason Big 12 Freshman/Newcomer of the Year by D1 and Baseball America
- Two-time member of the 18U USA Baseball National Team (2022, 2023)
- Moved to IMG Academy in Florida from California at age 14

#### 7 COLE CRAMER • INF • 6-1 • 190 • SR • ARLINGTON, WASH.

- Spent junior season at Washington State
- Earned 2024 Pac-12 All-Conference accolades
- Played two seasons at Linn-Benton Community College in Oregon
- Tabbed a second-team All-NWAC honoree as a sophomore

#### 8 ISAAC CADENA • UT • 5-10 • 197 • SO • PLACENTIA, CALIF.

- Played his freshman season for Bill Mosiello at Ohio State
- Named an Ohio State Scholar Athlete in his lone season with the Buckeyes
- Started 20 games as part of 30 appearances with the Buckeyes
- Brother, Nathan, plays baseball at Long Beach State

#### 9 BRODY GREEN · INF · 6-4 · 190 · SR · OWASSO, OKLA.

- First career hit was a home run at Kansas (May 14, 2022)
- 2022 Big 12 Academic All-Rookie Team
- Has played everywhere on the infield except for shortstop
- Has a twin sister, Taylor

#### 10 SAWYER STROSNIDER • OF • 6-2 • 200 • FR • BROCK, TEXAS

- Attended the 2024 MLB Draft Combine
- Was the 8-3A MVP and earned first-team all-district honors
- Named the Texas High School Hitter of the Year as a senior
- Ranked as the No. 209 top prospect in the 2024 Draft by Baseball America

#### 11 COLTON GRIFFIN • INF • 5-10 • 195 • SO • SPRING, TEXAS

- Spent freshman season at Stephen F. Austin Was the Lumberjacks leading hitter with a .303 average
- Was successful in 21-of-24 stolen base attempts
- Led SFA with six three-hit games in 2024

#### 12 BEN ABELDT • LHP • 6-3 • 210 • JR • MCKINNEY, TEXAS

- Will miss the season with an injury
- Preseason All-American and unanimous preseason All-Big 12
- USA Baseball Golden Spikes Award Watch List
- Two-time USA Baseball Collegiate National Team Member (2023, 2024)

## 13 SAM MYERS • OF • 5-9 • 190 • SO • CYPRESS, TEXAS • 2024 Honorable Mention All-Big 12

- Named to the Big All-Freshman team
- Led the team and ranked sixth in the Big 12 with a .353 batting average as a freshman
- Played all three outfield positions in making 42 starts in 2024

#### 14 KARSON BOWEN • C • 5-11 • 215 • JR • ANAHEIM HILLS, CALIF.

- Tabbed the No. 7 prospect for the 2025 draft in the Big 12 by D1Baseball.com
- 2023 Freshman All-American, Honorable Mention All-Big 12 and Big 12 All-Freshman Team
- Has represented USA Baseball four times (12U, 15U, 15U, and 18U)
- High school teammates with fellow Horned Frog Louis Rodriguez

## 15 CHASE BRUNSON • OF • 6-3 • 200 • SO • SAN CLEMENTE, CALIF. • Tabbed the No. 7 prospect for the 2026 draft in the Big 12 by D1Baseball.com

- Homered in his first two collegiate games
- Member of the 2024 Big 12 All-Freshman team
- Drafted in the 18th round of the 2023 MLB First-Year Player Draft by the Toronto Blue Jays

#### 16 NOLAN TRAEGER • C • 6-0 • 205 • FR • SPRING, TEXAS

- First career hit was a home run at San Diego (Feb. 15, 2025)
- Two-time USA Baseball National Team participant (2021 15U; 2023 18U) Selected as the district MVP and the Texas Private High School MVP as a senior
- · Brother, Jax, is a junior on the baseball team

#### 17 KOLE KLECKER • RHP • 6-2 • 205 • JR • CHANDLER, ARIZ.

- Totaled 8 quality starts in his career
- 2024 first-team Academic All-Big 12
- Unanimous 2023 Freshman All-American
- 2023 Honorable Mention All-Big 12 and Big 12 All-Freshman Team

#### 18 ZACK JAMES • RHP • 6-3 • 183 • FR • FLOWER MOUND, TEXAS

- Was a first-team all-district performer as a senior
- Named Texas 6A All-State performer as a junior
- Was the winning pitcher in the 2023 Texas 6A State Championship game
- Selected as the 2022 District Newcomer Of The Year

#### 20 JACK ARTHUR • 0F • 6-1 • 200 • SR • FLOWER MOUND, TEXAS

- Hit TCU's lone grand slam (at Baylor) in 2024
- Named a 1st-team All-American while at Weatherford
- $\ \, \text{Key component to Weatherford winning its first-ever JUCO World Series game in 2023} \\$
- Began his collegiate career at Texas where he redshirted in 2022

#### 21 TYLER PHENOW • RHP • 6-6 • 205 • FR • CHAMPLIN, MINN.

- Ranked as the No. 8 overall prospect in the state of Minnesota by Perfect Game
- Was a two-time all-conference performer
- Posted a 1.21 ERA with 132 strikeouts over 92 1/3 innings of work in high school
- Graduated with the highest of honors

#### 22 LOUIS RODRIGUEZ • RHP • 6-1 • 200 • JR • LONG BEACH, CALIF.

- Earned Big 12 Co-Newcomer of the Week (March 6, 2023)
- 2023 Honorable Mention All-Big 12
- USA Baseball National Team participant (12U, 15U, 18U)
- · High school teammates with fellow Horned Frog Karson Bowen

#### 23 MASON BRASSFIELD • LHP • 6-4 • 190 • FR • BAKERSFIELD, CALIF.

- Attended the 2024 MLB Draft Combine
- Named a high school All-American as a senior by various publications
- Tabbed the 2024 NCSAA Large School National Player of the Year
- Member of the 2022 USA Baseball 18U National Team

#### 24 TREVER BAUMLER • RHP/OF • 6-3 • 185 • FR • URBANDALE, IOWA

- Ranked as the No. 3 overall player in the state of Iowa by Perfect Game
- Named the 2022-23 Gatorade Iowa Baseball Player of the Year · Selected to the All-State super team three times
- · Helped lead high school bowling squad to first-ever state appearance

- 25 JAX TRAEGER RHP 6-1 215 JR SPRING, TEXAS
   Named to the Big 12 Academic All-Rookie team in 2023
- Won a pair of WWBA Championships during high school
- Graduated from high school in the top 8% of his class · Brother, Nolan, is a freshman on the baseball team

- 26 CAMDEN SOS INF 6-3 200 SO ALPINE, CALIF.
- Earned a spot on the 2024 Academic All-Big 12 Rookie Team
   Selected as the Petco High School All-Star MVP in 2022
- · Participated in the 13U National Team Identification Series · Named a scholar athlete every year of high school

### 27 CARSON CORMIER • RHP • 6-6 • 230 • RFR • WESTFORD, MASS.

- Redshirted in his first season on campus
- Participated in a Dude Perfect video in 2024
- · Awarded the Emerging Leader Award along with the All-Scholastic Award
- Participated in the 2022 Perfect Game 17U National Elite Championship

#### <u>28 COHEN FESER • RHP • 6-2 • 200 • RJR • SAN ANTONIO, TEXAS</u>

- Missed the entirety of the 2024 campaign with an injury
- Member of the 2022 Big 12 Academic All-Rookie Team
- Made nine appearances as a true freshman in 2022 · Did not issue a walk in his debut campaign, spanning 16 1/3 innings

- 29 MASON BIXBY RHP 6-7 240 SO SAN ANTONIO, TEXAS
- Was a unanimous first-team all-district selection at Johnson High School Ranked as the No. 8 right handed pitcher in Texas by Perfect Game
- Had a 1.34 ERA and 7-2 record his junior year Participated in the 2022 MLB/USA Prospect Game

- 30 JACOB SILVA C 5-10 203 FR SAN ANTONIO, TEXAS
   Ranked by Perfect Game as the No. 21 catching prospect in the state of the Texas
- Was a unanimous first-team all-district catcher as a junior and senior
- Named the 2024 6A Texas Student Athlete of the Year
- · Brother, Anthony, is a junior on the baseball team

#### **2025 BROADCAST NOTES**

#### 31 ANDREW CARTER • RHP • 6-2 • 192 • FR • RANCHO CUCAMONGA, CALIF.

- Threw a trio of no-hitters in his prep career
- Named Team MVP as a junior
- Earned first-team all-conference honors as a junior and senior
- · Ranked as the No. 26 right-handed pitcher in the state of California by Perfect Game.

#### 32 BRAEDEN SLOAN • LHP • 6-4 • 215 • JR • ROSEVILLE, CALIF.

- Big 12 Pitcher of the Week (March 4, 2024)
- Named to the Big 12 Academic All-Rookie team in 2023
- Ranked as the No. 3 left-handed pitcher in California and No. 25 nationally by Perfect Game
- Threw a no-hitter his senior year of high school

#### 33 KADE DURNIN • RHP • 6-3 • 215 • FR • LINN CREEK, MO.

- Was the 10th ranked prospect in the state of Missouri and the No. 3 right-handed pitcher by Perfect Game
- Named the 2023 Missouri High School Baseball Coaches Association Player of the Year
- Tabbed the O-Zone and Ozark Conference Baseball Player of the Year as a junior
- Was a two-time all-state and all-district performer

#### 34 TREY NEWMANN • RHP • 6-6 • 190 • SO • MEDFORD, ORE.

- Ranked as the No. 76 impact transfer by D1Baseball
- Sprent freshman season at Cal
- Earned Pac-12 Pitcher of the Week honors (April 22, 2024) after beating No. 5 Oregon State
- Father, Michael, played baseball at UC Davis

#### 36 GIANLUCA SHINN · LHP · 6-2 · 210 · RSR · MENLO PARK, CALIF.

- Played three seasons at Washington
- Coached by current Director of Program Developement, Jake Silverman
- Made 42 relief appearances and posted a 5.86 ERA with the Huskies
- Also spent one season at Folsom Lake College where he redshirted

#### 39 COLE EATON • OF • 6-0 • 185 • RFR • ELKHORN, NEB.

- Ranked by Perfect Game as the No. 21 catching prospect in the state of the Texas
- Was a unanimous first-team all-district catcher as a junior and senior
- Earned second-team all-district accolades as a sophomore
- Named the 2024 6A Texas Student Athlete of the Year

#### 41 TOMMY BRIDGES • RHP • 5-11 • 190 • FR • LOS ANGELES, CALIF.

- Participated in the 2023 Area Code games with the Nationals squad
- Earned CIF-SS 1st-team all-league honors as a junior
- A participant in the USA Prospect Development Pipeline League
- Member of the 17U USA Prime National Detroit Tigers Scout Team

#### 43 KADE EUDY • RHP • 6-1 • 200 • FR • CROSBY, TEXAS

- Earned first team-all-district performer as a pitcher, outfielder and third baseman
- Also selected to the all-state squad
- Racked up over 200 strikeouts in high school career
- Made the 15U PG South World Series all-tournament team

#### 44 KADEN SMITH • RHP • 6-2 • 195 • FR • OCALA, FLA.

- Ranked as the No. 11 right-handed pitcher prospect in Florida by Perfect Game
- Tabbed the No. 56 overall prospect in Florida by Perfect Game
- Represented the Blue Jays Scout Team for Power Baseball
- Member of numerous Perfect Game all-tournament teams reprepresenting Power Baseball

#### 47 BLAKE ROGERS • RHP • 6-5 • 215 • RSO • MOUNTAIN VIEW, CALIF.

- Suffered an injury prior to the start of the 2024 campaign
- Spent the 2023 season at Baylor University
- Missed the majority of the season with an injury
- Named to President's Honor Roll with a 4.0 GPA

#### 48 NATE STERN • RHP • 6-4 • 195 • FR • LOS ANGELES, CALIF.

- · Earned second-team all-Mission League
- Led the Mission League with 62 strikeouts as a senior
- Two-time California All-Region team honoree
- Participated in a rock-climbing contest in the summer of 2024

#### 49 TOMMY LAPOUR • RHP • 6-4 • 230 • SO • BLUE SPRINGS, MO.

- Spent freshman campaign at Wichita State
- Named the American Athletic Conference Newcomer of the Year
- Also earned second-team All-Conference accolades
- Mother, Jane, and sisters, Hannah and Aubrey, played collegiate volleyball

### TCU RECORD WHEN...

	All
All Opponents	4-0
at Home	0-0
on the Road	
at Neutral Sites	0-0
Ranked Teams	
Left-handed starter	1-0
Right-handed starter	3-0
Day Games	2-0
Night Games	2-0
TCU has 10+ hits	
TCU has 15+ hits	
Out-hit opponents	
Out-hit by opponents	
Equal number of hits	
Opponent has < 10 hits	
Opponent has > 10 hits	
Horned Frogs hits HR	
Horned Frog doesn't hit HR	U-U
TCU scores 0-5 runs	
TCU scores 10+ runs	
Opponent scores 0-5 runs	
Opponent scores 6-9 runs	
Opponent scores 10+ runs	
TCU starters pitch 5+ innings	2-N
TCU starters pitch < 5 innings	2-N
TCU staff posts 10+ Ks	4-N
TCU commits no errors	0-0
TCU commits 1-2 errors	
TCU commits 3+ errors	
One-run games	
Two-run games	
Five+ run games	
Extra innings	
Scored first	
Opponent scored first	
Score in first inning	
Opponent scored in first inning	
Leading after six	3-U
Trailing after six	I-U
Tied after six Leading after seven	
Trailing after seven	
Tied after seven	
Leading after eight	
Trailing after eight	
Tied after eight	
On Monday	
On Tuesday	
On Wednesday	
On Thursday	
On Friday	1-0
On Saturday	1-0
On Sunday	1-0
In February	4-0
In March	
In April	
In May	
In June	0-0

## **2025 QUICK FACTS**

בחבם לחז	CN FAC15
GENERAL INFORMATION	
	Fort Worth, Texas
	12,423
	1873
	Horned Frogs
	Purple & White
	Big 12
	Dr. Victor J. Boschini, Jr.
	Mike Buddie
_	Dr. Rhonda Hatcher
	(817) 257-5658
	(617) 257-FROG (3764)
Ticket office Filone	(011) E31 11(00 (3104)
STADIUM INFORMATION	
NameCharlie and Marie Lupto	on Stadium at Williams-Reilly Field
	4,500
	2003
	490-170
	Natural Grass
Dimensions	330 Lines; 375 LC, 370 RC, 395 CF
	,
COACHING STAFF	
	Kirk Saarloos
	Cal State Fullerton, 2001
	119-67/4th Year
	k.saarloos@tcu.edu
	Bill Mosiello
	b.mosiello@tcu.edu
	John DiLaura
	j.dilaura@tcu.eduj.dilaura
	Dave Lawn
	d.lawn@tcu.edu
	Meredith Montgomery
_	m.montgomery@tcu.edu
	Cooper Sholder
<del>-</del>	cooper.sholder@tcu.edu
	<del>-</del>
	j.wheat@tcu.edu
	Brad Andrews
E-111911	b.j.andrews@tcu.edu
TEAM INFORMATION	
	33-21
	14-16 (9th)
_	2-2
•	N/A
	15/22
•	st4/5
_	<b>51</b>
_	23
	7
a acut aturidicid	f
MEDIA RELATIONS	
	Brandie Davidson
	(817) 257-7479
	(817) 343-2050
	b.i.davidson@tcu.edu
	TCU Box 297600
	Fort Worth, Texas 76129
Wehsite	www.gofrogs.com
TTONOICO	

## **LUPTON STADIUM**



## **ATTENDANCE MARKS**

TOP	<u>10 CROWDS</u>				
1.	6/10/23	Indiana State	6-4	W	8,894
2.	6/9/23	Indiana State	4-1	W	8,812
3.	6/7/15	Texas A&M	1-2 (10)	L	7,383
4.	6/8/15	Texas A&M	5-4 (16)	W	7,294
5.	6/6/15	Texas A&M	13-4	W	7,199
6.	4/30/16	Texas Tech	13-6	W	6,451
7.	4/28/18	Texas Tech	0-6	L	6,302
8.	4/15/22	Texas Tech	4-3	W	6,280
9.	2/18/11	Kansas	8-2	W	6,099
10.	2/17/12	Ole Miss	4-7	L	5,912

#### **TOP 5 SERIES CROWDS**

1.	6/6-8/15	Texas A&M	21,876
2.	6/9-10/23	Indiana State	17,806
3.	4/14-16/22	Texas Tech	17,461
4.	4/27-29/18	Texas Tech	17,269
5.	4/29-5/1/16	Texas Tech	16,814

#### YEAR BY -YEAR ATTENDANCE

<u>YEAR BY -YI</u>	YEAR BY -YEAR ATTENDANCE						
Year	Dates	Att.	Avg.	Record			
2003	28	38,581	1,377	21-9			
2004	28	34,657	1,237	20-9			
2005	30	46,848	1,561	24-6			
2006	27	40,158	1,487	18-9			
2007	29	51,373	1,712	27-3			
2008	34	64,049	1,883	28-8			
2009	32	69,290	2,165	23-9			
2010	29	90,687	3,127	26-4			
2011	36	149,334	4,148	24-12			
2012	32	131,610	4,112	23-9			
2013	30	107,117	3,570	16-14			
2014	34	121,957	3,586	27-8			
2015	36	147,335	4,092	33-4			
2016	31	132,796	4,283	24-7			
2017	32	153,139	4,785	28-4			
2018	31	137,086	4,422	22-9			
2019	27	118,221	4,378	16-11			
5050	9	34,496	3,832	8-1			
2021	28	72,750	2,598	20-8			
5055	25	102,774	4,111	19-7			
2023	33	141,632	4,291	22-11			
2024	29	124,096	4,279	21-8			
2025							
Totals	650	2,109,986	3,246	490-170			

FROGS IN THE POLLS						
Week	PG	BA	USA	D1	NCBWA	
Preseason	18	_	23	23	23	
Feb. 17	13	24	NP	55	21	

#### TRACKING THE OPPONENTS

INACMING THE OFFUNENTS					
School	Last Week	2025			
Air Force	0-4	0-4			
Arizona	0-3	0-3			
Arizona State	4-0	4-0			
Arkansas	4-0	4-0			
Baylor	3-0	3-0			
BYU	5-5	5-5			
Cincinnati	2-1	2-1			
Dallas Baptist	3-0	3-0			
Fresno State	5-5	5-5			
Houston	2-1	2-1			
Kansas	4-0	4-0			
Kansas State	1-3	1-3			
Michigan	4-0	4-0			
San Diego	0-4	0-4			
Southern Miss	4-0	4-0			
Tarleton State	3-1	3-1			
Texas State	3-0	3-0			
Texas Tech	0-3	0-3			
UCF	3-0	3-0			
UT Arlington	2-1	2-1			
Utah	4-0	4-0			
UTRGV	2-1	2-1			
UTSA	1-2	1-2			

#### **FROG HOPS**

- With four regular season crowns and four tournament trophies, TCU's eight Big 12 championships are the most of any program in the league since TCU joined in 2013.
- $\boldsymbol{\cdot}$   $\,$  The eight total championships are the second most in league history.
- $\boldsymbol{\cdot}$  TCU was ranked in the preseason for the 16th straight season.
- Bill Mosiello returns to TCU after spending two seasons at Ohio State as the head coach where he put together a 60-51 record.
- From 2014-22, Saarloos and Mosiello guided TCU to a 355-165 (.683) record, four regular season titles, three Big 12 tournament titles, seven postseason appearances and four CWS appearances (2014-17).
- D1Baseball ranked the incoming freshman class No. 8. The group features 14 members.
- TCU has a pair of juniors that hail from the same high school in California. Karson Bowen and Louis Rodriguez both played at Orange Lutheran.
- $\bullet~$  TCU has two sets of brothers on the squad Anthony and Jacob Silva along with Jax and Nolan Traeger.

#### **SWINGING FOR THE FENCES**

TCU club 11 home runs in the opening weekend of the season. It's tied for the fourth-most in the NCAA. There are seven teams in the NCAA that have double-digit home runs.

Seven Horned Frogs have contributed to the home run total and four of those Frogs have two home runs each. Noah Franco and Cole Cramer each have a multihome run game.

Karson Bowen's home run was of the inside the park variety. It's the first one since Phillip Sikes hit an inside the park home run against Texas Southern on Feb. 23, 2001.

#### **FRESH FACES**

TCU debuted nine true freshmen over the weekend, three in the lineup and six on the mound.

At the plate, the trio of Noah Franco, Sawyer Strosnider and Nolan Traeger contributed on double, three home runs and six RBIs.

On the mound, Trever Baumler and Zack James started, while Kade Eudy and Mason Brassfield each made two appearances. Nate Stern retired all three batters he faced in his debut and Kade Smith also made his debut. Collectively, they have a 5.26 ERA in 13 2/3 innings pitched with only three walks and 12 strikeouts.

#### **IMPACT TRANSFERS**

Nine transfers made their TCU debut between the field and the mound. The seven hitters combined to hit .351 (20-for-57) with five doubles, five home runs and 15 RBIs. Cole Cramer (.412) and Isaac Cadena (.400) were the Frogs' leading hitters over the weekend.

On the mound, Tommy LaPour and Gianluca Shinn debuted. LaPour tossed six shutout frames in his TCU debut. Shinn took over in a sticky situation and stranded two runners to keep the deficit at three runs.

#### WELCOME HOME

Coach Mosiello is highly regarded as one of the top offensive minds in baseball. In his previous stint with TCU, the Frogs had three All-Americans, three Big 12 Freshmen of the Year, two Big 12 Players of the Year and five freshmen All-Americans. Additionally, TCU produced 45 all-conference selections and 17 draft picks.

Under his tutelage, TCU twice led the league in batting average. Four times the Frogs surpassed the 100-stolen base mark. They ranked in the top 50 nationally in runs per game in six of nine campaigns.

In nine seasons under the direction of Coach Mosiello, the Horned Frogs hit .276 and averaged 6.48 runs per game. Six times the squad ranked in the top 23 nationally in stolen bases.

#### **SPEED FACTOR**

TCU continues to be one of the most prolific base-stealing teams in the nation. The Frogs have stolen 100 or more bases in three of the last four seasons. Since 2015, TCU has ranked in the top 10 nationally in stolen bases four times.

The Frogs are one of just 12 teams to have stolen at least 1,000 bases over the last 12 years. The 1,078 stolen bases rank eighth in the nation and third among Power 4 teams.

It's not just raw numbers that are impressive, the Horned Frogs have produced at a high success rate, converting on 80% of their attempts over the last eight years (1078-of-1353). No base is safe with the Frogs around. Over the last 12 seasons, TCU is 195-of-236 (83%) in stealing third.

#### NATIONWIDE

The United States is well-represented on the Horned Frogs rosters. The 40 athletes hail from 12 states spanning the continental USA.

There are 16 players from the state of Texas. California is represented by 13 athletes. Missouri is the only other state with multiple representatives with two.

Nine other states have one representative in Arizona, Florida, Iowa, Massachusetts, Minnesota, Nebraska, Oklahoma, Oregon and Washington.

#### **INSIDE THE ROSTER**

TCU returns eight players on offense and 10 members of the pitching staff. Additionally, TCU welcomed 23 newcomers, featuring 12 pitchers, nine position players and a pair of two-way players.

Five of the Division I transfers came from Power-5 programs (Jack Bell, Texas AGM; Isaac Cadena, Ohio State; Cole Cramer, Washington State; Colton Griffin, SFA; Tommy LaPour, Wichita State; Trey Newmann, Cal; Gianluca Shinn, Washington). Preston Gamster (Paris College) is the lone junior college transfer.

#### **STINGY STAFF**

The Frogs' 3.67 ERA since 2013 is fourth nationally. TCU led the nation with a 2.22 ERA in 2014 and ranked second in 2015 with a 2.45 ERA. The TCU pitching staff has produced four of the top 10 lowest ERAs in program history. Additionally, the TCU pitching staff is tied for the seventh-most shutouts (63) nationally over the last 12 years.

TCU has limited opponents to two or fewer runs 258 times in the 703 games played since Saarloos' arrival on campus. The staff has surrendered 5+ runs just 277 times in those contests.

#### K-ZONE

Over the last 13 seasons, TCU pitchers have struck out batters at a high rate. In 703 games, they have tallied double-digit strikeouts 301 times. TCU set a school record with 36 double-digit strikeout games in 2024.

They have produced seven of the top 10 season strikeout totals and boast a 9.12 strikeouts per nine average with Saarloos on staff.

The Frogs have ranked in the top 25 nationally in strikeouts per nine seven times. On three occasions, they have ranked in the top 10.

#### EXTRA, EXTRA

TCU has played 45 extra inning games since Kirk Saarloos arrived in 2013 and holds a 27-18 mark in those games. TCU is 8-1 in extra inning games with Saarloos as the head coach.

TCU played in three extra-inning games last season and went 3-0 in those contests. The Horned Frogs have won five straight extra inning games dating back to 2023.

The Frogs' longest extra inning game was 22 innings in the 2014 NCAA Regional against Sam Houston State.

2025 BIG 12 STANDINGS
(Feb. 19)

	Big 12 Games				Overall			
Team	W-L	Pct.	<u>GB</u>	W-L	Pct.	Streak		
TCU	0-0	.000	-	4-0	1.000	W4		
Arizona State	0-0	.000	-	4-0	1.000	W4		
Baylor	0-0	.000	_	4-0	1.000	W4		
Kansas	0-0	.000	-	4-0	1.000	W4		
Utah	0-0	.000	_	4-0	1.000	W4		
UCF	0-0	.000	-	3-0	1.000	W3		
West Virginia	0-0	.000	-	3-0	1.000	W3		
Cincinnati	0-0	.000	_	2-1	.667	Wl		
Houston	0-0	.000	-	2-1	.667	M5		
BYU	0-0	.000	-	2-3	.400	L1		
Arizona	0-0	.000	_	1-3	.250	Wl		
Oklahoma State	0-0	.000	-	1-3	.250	L2		
Kansas State	0-0	.000	_	1-4	.200	L2		
Texas Tech	0-0	.000	_	0-3	.000	L3		

#### THIS WEEK'S GAMES

#### MONDAY, FEB. 17

BYU at Fresno State - BYU wins 6-4
TCU at San Diego - TCU wins 7-6
K-State at Coastal Carolina - CCU wins 9-2
Austin Peay at Arizona State - ASU wins 5-3
Utah at Pepperdine - Utah wins 6-1
Kansas at TAMU-CC - Kansas wins 16-0

### TUESDAY, FEB. 18

Bowling Green at Cincinnati - Cancelled UTSA at Baylor - Baylor wins 5-0 Kansas State at North Carolina - UNC wins 12-9 New Mexico at Arizona - Arizona wins 10-0 (7) Houston at Texas - Cancelled Oklahoma State at Texas State - TXST wins 4-2 BYU at UCLA - UCLA wins 15-4

#### WEDNESDAY, FEB. 19

Oregon State at Houston - Cancelled

#### THURSDAY, FEB. 20

Missouri at UCF BYU at Cal State Northridge

#### FRIDAY, FEB. 21

UT Arlington at Oklahoma State
Kansas at Tarleton
Gonzaga at Baylor
West Virginia at Lipscomb
Michigan vs. TCU
Bryant at UCF
UC Irvine at Texas Tech
BYU at Cal State Northridge
Arkansas vs. Kansas State
San Diego at Arizona
Oral Roberts at Arizona State
Houston at California
Utah vs. San Diego State
Cincinnati at UNLV

#### SATURDAY, FEB. 22

UT Arlington at Oklahoma State
Kansas at Tarleton
Gonzaga at Baylor
West Virginia at Lipscomb
Michigan vs. Kansas State
Bryant at UCF
UC Irvine at Texas Tech
BYU at Cal State Northridge
Arkansas vs. TCU
San Diego at Arizona
Oral Roberts at Arizona State
Houston at California
Utah vs. Seattle
Cincinnati at UNLV

### SUNDAY, FEB. 23

UT Arlington at Oklahoma State
Kansas at Tarleton
Gonzaga at Baylor
West Virginia at Lipscomb
Bryant at UCF
UC Irvine at Texas Tech
Kansas State vs. TCU
San Diego at Arizona
Oral Roberts at Arizona State
Houston at California
Utah vs. UC San Diego
Cincinnati at UNLV

	Statistical Comp	arisons
	-	UM
	_	
		51
		35
8.5	Runs Per Game	8.8
		10
		1
		7
		32
		12
.394	On-base Pct	
6-9	.Stolen Bases	4-5
8	Hit-By-Pitch	3
	-	
TCU	Pitching	UM
		1.42
45	Strikeouts	42
11	Walks	12
.264	Opp. BA	
		8
	_	
TCU	Fielding	UM
.956	Fielding Pct	
7	Errors	2
42	Assists	40
Leaders		Leaders
Cole Cramer (.412)	BA	Jonathan Kim (.500)
Chase Brunson (7)	RBI	Mitch Voit (7)
Four with (2)	HR	Voit/Ladehoff (2)
Colton Griffin (2)	SB	Jonathan Kim (2)
Six with (0.00)	ERA	Ten (0.00)
Sloan/Rodriguez (8)	Ks	Gavin DeVooght (9)
Kade Eudy (1)	Saves	Will Rogers (1)

#### **2025 BIG 12 PRESEASON POLL**

	SCHOOL (1st Place Votes)	POINTS
1.	Oklahoma State Cowboys (9)	163
2.	Arizona Wildcats (4)	152
3.	TCU Horned Frogs (1)	149
4.	West Virginia Mountaineers	115
5.	Texas Tech Red Raiders	111
6.	Arizona State Sun Devils	96
7.	UCF Knights	93
8.	Kansas State Wildcats	88
9.	Kansas Jayhawks	85
10.	Cincinnati Bearcats	73
11.	Houston Cougars	45
12.	Utah Utes	44
13.	Baylor Bears	39
14.	BYU Cougars	21

### **STARTING LINEUPS** Griffin (3); Gamster (1) 1. Brunson (2); Cadena (2) Brunson (2); Cadena (2) Cramer (3); Franco (1) Strosnider (2); Bowen (1); Cramer (1) 2/25 Franco (3); N. Traeger (1) 2/28 3/1 Silva (3); Bell (1) 7. 3/2 Myers (3); Gamster (1) 3/5 Strosnider (1); Bowen (1); Arthur (1); N. Traeger (1) 3/7

INNING RUNS											
Inn. TCU Opp.	1	2	3	4	5	6	7	8	9	Ex.	Tot
TCU	3	0	1	13	2	2	4	2	6	1	34
Орр.	2	4	0	3	3	0	3	0	2	0	17

#### **HOME RUN BREAKDOWN At Home**......0 1st Inning..... On the road......11 **2nd Inning** ...... 0 **Neutral** ...... 0 3rd Inning ...... 4th Inning ...... 3 **vs. RHP**......9 5th Inning .....2 **vs. LHP**.....2 6th Inning **vs. Big 12**.....0 8th Inning...... vs. Non-conf.....119th Inning...... **Dav** ...... 5 **Night**.....6 Count **0-0**...... With 0 outs......5 **0-1**.....2 With 1 out.....2 0-2 With 2 outs......4 **1-0**...... Freshmen.....4 1-2 Sophomore.....4 **2-0**......0 **Junior**.....1 2-1 **Senior** .....2 2-2 **3-0** ...... Lead-off.....2 3-1 **Solo HR** ......3 3-2 **Two-run HR**......7 Three-run HR .....0 Grand Slam.....1

#### STARTING LINEUPS BY GAME

Date	Opp.	C	1B	2B	3B	SS	LF	CF	RF	DH
2/14	USD	Bowen	Cadena	Cramer	Griffin	Silva	Myers	Brunson	Strosnider	Franco
2/15	USD	N. Traeger	Cadena	Cramer	Griffin	Silva	Myers	Brunson	Strosnider	Franco
2/16	USD	Bowen	Cadena	Cramer	Gamster	Silva	Myers	Brunson	Franco	Arthur
2/17	USD	N. Traeger	Cramer	Bell	Griffin	Gamster	Cadena	Brunson	Strosnider	Franco
2/21	UM									
5/55	ARK									
2/23	KSU									

	3/8	FSU
	3/9	FSU
	3/11	TXST
	3/14	ASU
<u>ot</u>	3/15	ASU
4	3/16	ASU
1	3/18	DBU

TSII

USM USM

USM

AFA

AFA

FSU

	3/21	TTU	
	3/22	TTU	
1	3/23	TTU	
J	3/25	UTRGV	
) )	3/26	UTRGV	
_	3/28	UH	
3	3/29	UH	
i 1	3/30	UH	
) T	4/1	UTSA	
_	4/3	BYU	
)	4/4	BYU	
<u> </u>	4/5	BYU	
J	4/8	UTA	
	4/11	KU	
)	4/12	KU	
	4/13	KU	
= 1	4/15	DBU	
)	4/17	UCF	
3	4/18	UCF	
) ]	4/19	UCF	
J	4/25	BU	
) ]	4/26	BU	
1	4/27	BU	
)	4/29	UTA	
	5/2	UA	
l 1	5/3	UA	
I	5/4	UA	
	5/9	UC	
	5/10	UC	
	5/11	UC	
	5/15	Utah	

5/16

5/17

Utah

Utah

CARE	ER MULI	II-HIT G	AMES	
PLAYER	2023	2024	2025	Career
Jack Arthur		3		3
Trever Baumler				0
Jack Bell				0
Karson Bowen	24	12	1	37
Chase Brunson		10	2	12
Isaac Cadena		3	2	5
Cole Cramer		19	2	21
Cole Eaton				0
Noah Franco			1	1
Preston Gamster				0
Brody Green	1	6		7
Colton Griffin		17	1	18
Sam Myers		17		17
Anthony Silva	20	16		36
Jacob Silva				0
Camden Sos		1		1
Sawyer Strosnider			1	1
Nolan Traeger				0

CAREE	R MUL	ri-rbi g <i>i</i>	AMES	
PLAYER	5053	2024	2025	Career
Jack Arthur		2		2
Trever Baumler				0
Jack Bell			1	1
Karson Bowen	13	7	2	22
Chase Brunson		7	3	10
Isaac Cadena		6	2	8
Cole Cramer		9	1	10
Cole Eaton				0
Noah Franco			1	1
Preston Gamster				0
Brody Green	1	3		4
Colton Griffin		5		5
Sam Myers		9		9
Anthony Silva	14	9		23
Jacob Silva				0
Camden Sos				0
Sawyer Strosnider				0
Nolan Traeger				0

STREAKS										
PLAYER	HITTING	CAREER	ON-BASE	CAREER						
Jack Arthur	2	11	2	13						
Trever Baumler										
Jack Bell	1	1	1	1						
Karson Bowen	5	12	13	13						
Chase Brunson	3	7	4	14						
Isaac Cadena	4	7	4	7						
Cole Cramer	4	8	6	12						
Cole Eaton										
Noah Franco		2	4	4						
Preston Gamster	2	2	2	2						
Brody Green		5		6						
Colton Griffin		5	6	10						
Sam Myers		13	20	20						
Anthony Silva		14		55						
Jacob Silva										
Camden Sos		1		1						
Sawyer Strosnider	1	1	1	1						
Nolan Traeger		1	2	2						
ĺ										

	GAMES STARTI	aD
PLAYER	CAREER	CONSECUTIVE
Jack Arthur	14	
Trever Baumler		
Jack Bell	4	1
Karson Bowen	108	
Chase Brunson	46	9
Isaac Cadena	21	4
Cole Cramer	56	10
Cole Eaton		
Noah Franco	4	4
Preston Gamster	2	2
Brody Green	20	
Colton Griffin	52	1
Sam Myers	45	
Anthony Silva	115	
Jacob Silva		
Camden Sos	5	
Sawyer Strosnider	3	1
Nolan Traeger	2	1

HITTING BREAKDOWN														
MULTI-HIT GAMES MULTI HR HOME RUN BREAKDOWN														
PLAYER Jack Arthur	TOTAL	2	3	4	5+	RBI	TOTAL	HOME	AWAY	SOLO	2	3	GS	LAST HOME RUN 5/3/24 at Baylor
Trever Baumler														
Jack Bell						1	1		1				1	2/15/25 at San Diego
Karson Bowen	1		1			5	1		1		1			2/14/25 at San Diego
Chase Brunson	2	5				3	2		2		2			2/17/25 at San Diego
Isaac Cadena	2	2				2	2		2		2			2/16/25 at San Diego
Cole Cramer	2	1	1			1	5		5	2				2/17/25 at San Diego
Cole Eaton														
Noah Franco	1	1				1	2		2		2			2/16/25 at San Diego
Preston Gamster														
Brody Green														5/21/24 vs. West Virginia
Colton Griffin	1	1												4/26/24 at UTRGV
Sam Myers														3/9/24 at Kansas
Anthony Silva														5/16/24 vs. West Virginia
Jacob Silva														
Camden Sos														
Sawyer Strosnid	er l	1												
Nolan Traeger							1		1	1				2/15/25 at San Diego

	HOME RUN BREAKDOWN											
No.	Player	Date	Opponent	Pitcher	On	Inn.	Out	Count	Exit Velo	Dist.		
1.	Isaac Cadena	2/14	at San Diego	Aidan Gonzalez	.1	6	1	2-1	104.8	350		
2.	Karson Bowen	2/14	at San Diego	Aidan Gonzalez	.1	7	2	1-1	98.7	ITP		
3.	Chase Brunson	2/15	at San Diego	Logan Reddemann	.1	1	0	0-1	96.2	365		
4.	Nolan Traeger	2/15	at San Diego	Logan Redeemann	0	5	2	1-2	100.0	361		
5.	Jack Bell	2/15	at San Diego	AJ Beltre	3	9	0	1-1	100.8	375		
6.	Noah Franco	2/16	at San Diego	Austin Smith	.1	4	0	0-5	93.3	374		
7.	Noah Franco	2/16	at San Diego	Porter Rovin	.1	4	2	0-1	110.9	450		
8.	Isaac Cadena	2/16	at San Diego	AJ Frausto	.1	7	1	3-2	107.8	421		
9.	Chase Brunson	2/17	at San Diego	Andrew Mosiello	.1	4	2	1-1	96.7	362		
10.	Cole Cramer	2/17	at San Diego	Fernando Placencia	*0	5	0	5-5	102.1	382		
11.	Cole Cramer	2/17	at Sa Diego	Hayden Cody	*0	9	0	3-1	105.3	390		

Opp. W-L ERA at USD 0-0

6.23

4.1 

### **STARTING PITCHERS**

### 3 - CAEDMON PARKER • JR. • THE WOODLANDS, TEXAS

#### **CAREER STATS AS A STARTER** Year W-L ERA ΙP Н R ER BB SO QS Team 2-2 5.18 24.1 Π 4-3 3.48 10.1 3-1 0-0 6.23 4.1 1-0 Total 5-3 4.85 39.0 8-4 RUNS ALLOWED BY INNING Year Total Total **RUNS SUPPORT BY INNING** 9+ Total Year Π Total 2025 GAME LOG AS A STARTER

### 18 - ZACK JAMES • FR. • FLOWER MOUND, TEXAS

CAREER STATS AS A STARTER													
Year	W-L	ERA	GS	IP	H	R	ER	BB	SO	QS	Team		
2025	0-0	13.50	1	2.2	6	4	4	1	5	0	1-0		
RUNS A	LLOWEI	D BY INN	ING										
Year	1	2	3	4	5		6	7	8	9	Total		
2025	1	3	0	0	0		0	0	0	0	4		
RUNS S	UPPOR1	BY INN	ING										
Year	1	2	3	4	5		6	7	8	9	Total		
2025	1	0	0	4	1		0	0	0	1	7		
2025 G <i>I</i>	AME LO	G AS A S'	TARTE	R									
Орр.	W-L	ERA	IP	H	R	ER	BB	SO	BF	NP	Team		
at USD	0-0	13.50	2.2	6	4	4	1	2	15	44	1-0		

### 24 - TREVER BAUMLER • FR. • URBANDALE, IOWA

 1-0

CAREER STATS AS A STARTER													
Year	W-L	ERA	GS	IP	H	R	ER	BB	SO	QS	Team		
2025	1-0	3.60	1	5.0	5	3	2	1	5	0	1-0		
RUNS A	LOWED	BY INN	ING										
Year	1	2	3	4	5		6	7	8	9	Total		
2025	0	0	0	2	1		0	0	0	0	3		
RUNS SI	JPPORT	BY INN	ING										
Year	1	2	3	4	5		6	7	8	9	Total		
2025	0	0	1	9	0		0	5	1	0	13		
2025 GA	ME LOG	AS A S	TARTE	R									
Орр.	W-L	ERA	IP	H	R	ER	BB	SO	BF	NP	Team		
at USD	1-0	3.60	5.0	5	3	2	1	5	22	67	1-0		

### 49 - TOMMY LAPOUR • SO. • BLUE SPRINGS, MO.

CAREER	R STATS	AS A ST	ARTE	₹ .							
Year	W-L	ERA	GS	IP	H	R	ER	BB	SO	QS	Team
2024	6-3	4.25	16	78.1	65	45	37	37	69	4	9-7
2025	1-0	0.00	1	6.0	6	0	0	1	5	1	1-0
Total	6-3	3.95	17	84.1	71	45	37	38	74	5	10-7
RUNS A	LLOWEI	BY INN	ING								
Year	1	2	3	4	5		6	7	8	9	Total
2024	12	7	5	12	4		5	0	0	0	45
2025	0	0	0	0	0		0	0	0	0	0
Total	12	7	5	12	4		5	0	0	0	45
RUNS S	UPPORT	BY INN	ING								
Year	1	2	3	4	5		6	7	8	9+	Total
2024	10	10	9	4	55	í	22	20	19	6	122
2025	5	0	0	0	1		0	0	1	5	9
Total	12	10	9	4	53	í	55	50	50	11	131
2025 C <i>l</i>	ZWE LUC	. 46 4 6	LVBLE								
2025 G <i>I</i> Opp.	AME LOG W-L	AS A S' ERA	IARTE IP	K H	R	ER	BB	SO	BF	NP	Team

BULLPEN STATISTICS													
Pitcher	W-L-S	App.	ERA	IP	H	R	ER	BB	K	B/Avg.	H-AB	Avg.	
Mason Bixby	0-0-0	1	0.00	2.0	1	1	0	1	4	.143	0-1	.000	
Mason Brassfield	1-0-0	2	4.50	2.0	2	1	1	0	1	.286	0-0	.000	
Kade Eudy	0-0-1	2	0.00	2.0	0	0	0	0	2	.000	0-2	.000	
Cohen Feser	0-0-0	1	0.00	1.0	1	1	0	0	2	.200	1-1	1.000	
Louis Rodriguez	1-0-0	2	1.93	4.2	4	1	1	2	8	.267	0-2	.000	
Gianluca Shin	0-0-0	1	6.75	1.1	2	1	1	0	1	.500	0-1	.000	
Braeden Sloan	0-0-0	1	0.00	4.0	3	0	0	1	8	.200	1-1	1.000	
Kade Smith	0-0-0	1	9.00	1.0	2	1	1	1	1	.500	0-0	.000	
Nate Stern	0-0-0	1	0.00	1.0	0	0	0	0	1	.000	0-1	.000	
Total	2-0-1		1.89	19.0	16	6	4	5	28	.227	2-9	.222	

SAVE OP	PORTUNITIES	5
Pitcher	2025	Career
Ben Abeldt	0/0	10/13
Kade Eudy	1/1	1/1
Cohen Feser	0/0	1/1
Kole Klecker	0/0	1/1
Caedmon Parker	0/0	1/1
Louis Rodriguez	0/0	5/5
Braeden Sloan	0/0	1/1

	BULLPEN GAME-BY-GAME														
Opponent	Date	W-L-S	Pitchers	Inn.	IΡ	Н	R-ER	BB-SO							
at San Diego	2/14	1-0-0	Sloan, Rodriguez	5th	5.2	4	0-0	1-9							
at San Diego	2/15	0-0-0	Brassfield, Eudy, Feser	7th	3.0	3	2-1	0-5							
at San Diego	2/16	0-0-0	Bixby, Stern, Smith	6th	4.0	3	2-1	2-6							
at San Diego	2/17	1-0-1	Shinn, Rodriguez, Brassfield, Eudy	3rd	6.1	5	5-5	2-8							

INHERI'	red runners	5
Pitcher	2025	Career
Ben Abeldt	0/0	22/49
Kade Eudy	0/3	0/3
Cohen Feser	0/0	9/25
Kole Klecker	0/0	5/10
Caedmon Parker	0/0	8/20
Louis Rodriguez	0/1	12/20
Blake Rogers	0/0	1/3
Gianluca Shinn	0/2	12/39
Braeden Sloan	2/2	2/15
Jax Traeger	0/0	6/10

					- 1													
			T	CU	В	AT"	ľIN	[G/]	PIT	CHII	NG	SU	MI	ЛAF	{Y			
SERIES	W-L	AVG.	AB	R	Н	2B	3B	HR	RBI	SLG%	BB	НВР	SO	OB%	SF	SH	SB-A	FLD%
USD	4-0	.273	143	34	39	9	1	11	33	.580	55	8	51	.394	5	0	6-9	.956
KBS																		
USM																		
AFA																		
FSU																		
ASU																		
TTU																		
UTRGV																		
UH																		
BYU																		
KU																		
UCF																		
BU																		
UA																		
UC																		
UU																		
SERIES	BY	SERI	ES P	ITC	HIN	IG:												
SERIES	W-L	ERA	IP	Н	R	ER	BB	SO	AB	B/AVG	2B	3B	HR	WP	HBP	Bl	K SF	SH
USD	4-0	3.16	37.0	37	17	13	11	45	140	.264	4	5	4	4	8	1	1	3
KBS																		
USM																		
AFA																		
FSU																		

		CO	MEBA	CKS	
		Final			
		Deficit			
2/14		4 runs		5-4	
2/15	USD	3 runs	5	7-6	

## MONTH BY MONTH BATTING:

 MONTH
 W-L
 AVG
 RB
 R
 BB
 BB
 RB
 <th

April May

ASU
TTU
UTRGV
UH
BYU
KU
UCF
BU
UA

Inne

#### **MONTH BY MONTH PITCHING:**

 MONTH
 W-L
 ERA.
 IP
 H
 R
 ER
 BB
 SO
 AB
 B/AVG
 2B
 BB
 HR
 WP
 HBP
 BK
 SF
 SH

 February
 4-0
 3.16
 37.0
 37
 17
 13
 11
 45
 140
 .264
 4
 2
 4
 4
 8
 1
 1
 3

March

April May

June

Neutral

#### HOME-AWAY-NEUTRAL BATTING:

 VENUE
 W-L
 AVG.
 AB
 R
 H
 2B
 BB
 RB
 RB
 BB
 BB
 BB
 BB
 BB
 BB
 SB
 SB-A
 FLD%

 Home

 Away
 4-0
 .273
 143
 34
 39
 9
 1
 11
 33
 .580
 22
 8
 51
 .394
 2
 0
 6-9
 .956

#### HOME-AWAY-NEUTRAL PITCHING:

VENUE	W-L	ERA.	IP	Н	R	ER	BB	SO	AB	B/AVG	2B	3B	HR	WP	HBP	BK	SF	SH
Home																		
Away	4-0	3.16	37.0	37	17	13	11	45	140	.264	4	5	4	4	8	1	1	3
Neutral																		

### 2025 PINCH HITTING BREAKDOWN

Player AVG. AB-H-RBI 2B-3B-HR BB-HP-SO


## 2025 SEASON RESULTS/NOTES

Overall: 4-0 • Home: 0-0 • Away: 4-0 • Neutral: 0-0 • Big 12: 0-0

			TCU	Opp					
Date	Opponent	Score	R-H-E	R-H-E	Inns	Attend.	Time	TCU Decision	Notes
2/14	at San Diego	W, 5-4	5-5-1	4-9-0	(10)	1,104	3:42	Rodriguez (W, 1-0)	Frogs rally from four down; Bowen hits inside the park homer
2/15	at San Diego	W, 9-2	9-10-3	2-9-0	9	1,013	3:08	LaPour (W, 1-0)	Brunson homers; LaPour throughs six shutout innings
2/16	at San Diego	W, 13-5	13-13-2	5-8-0	9	1,213	3:26	Baumler (W, 1-0)	TCU scores nine in the fourth; Franco homers twice
2/17	at San Diego	W, 7-6	7-11-1	6-11-1	9	556	3;29	Brassfield (W, 1-0)	Cramer homers twice, including go-ahead homer in 9th

## **2025 LINE SCORES**

Feb. 14, 2025 at #18 TCU San Diego WP-Rodriguez, Lo HR TCU-Cadena, I HR USD-Gurevitch T-3:42 A- 1,104	000 0 110 0 iuis (1-0) saac (1);	02 20 <u>20 00</u> ; LP-Pa Bower	0 1 <u>0 0</u> lencia,	Fern		9	1 0	(1-0) (0-1)
Feb 15, 2025 at #18 TCU San Diego WP-LaPour, Tomm HR TCU-Bell, Jack T-3:08 Ā-1,013	200 000 ny (1-0);	010 000 LP-Red	015 <u>101</u> deman	. Log	2 an (0	-1)	0	(2-0) (0-2)
Feb 16, 2025 at #18 TCU San Diego WP-Baumler, Trev HR TCU-Cadena, I HR USD-Gurevitch T-3:26 A-1,213	001 000 ver (1-0); saac (2)	900 210 LP-Smi Franco	210 <u>101</u> ith, Aus	- stin (	13 <u>5</u> D-1)	13 8	<u>0</u>	(3-0) (0-3)
Feb 17, 2025 at 3 #18 TCU San Diego WP-Brassfield, M SV TCU-Eudy, Kad HR TCU-Brunson, HR USD-Gurevitch T-3:29 A-556	100 <u>130</u> ason (1-0 le (1) Chase (2	410 100 1); LP-C	001 100 ody, Ha ner, Col	- ayder le 2(2	6 n (0-1		1 1	(4-0) (0-4)



## #1 JACK BELL INF • 6-0 • 180 • L/R • SO CORPUS CHRISTI, TEXAS TEXAS A&M

	BELL'S CAREER STATS												
Yr.	Avg	GP-GS	AB	R	Н	2B	3B	HR	RBI	SLG	BB	SO	SB-A
'24*	.250	19-3	16	7	4	1	0	1	4	.500	8	5	3-3
'25	.286	3-1	7	2	2	1	0	1	4	.857	0	3	0-0
Tot	261	55-П	23	9	6	2	Π	2	8	609	8	8	3-3

Season Highs								
Hits	1, twice							
Runs	1, twice							
RBI	4 at San Diego 2/15							
HR	1 at San Diego 2/15							
SB	N/A							
Last HR	at San Diego 2/15							

Career Highs									
Hits	1, six times								
Runs	2, twice								
RBI	4 at San Diego 2/15/24								
	1, twice								
SB	1. three times								

#### Career Highlights:

- Appeared in 22 games (10 as a defensive replacement, 7 as a pinch hitter, 4 as a starter and 1 as a pinch runner)
- Started 4 games (4 at second base)
- · Recorded a hit in 6 games and reached safely in 10 games
- Has one multi-RBI game



#2 PRESTON GAMSTER
INF • 6-3 • 190 • R/R • JR
DALLAS, TEXAS
PARIS COLLEGE

	GAMSTER'S CAREER STATS												
Yr.	Avg	GP-GS	AB	R	Н	2B	3B	HR	RBI	SLG	BB	SO	SB-A
'25	.250	5-5	8	0	2	1	0	0	0	.375	0	4	0-0

Season Highs	Career Highs			
Hitsl, twice	Hitsl, twice			
RunsN/A	Runs			
<b>RBI</b> N/A	<b>RBI</b>			
HRN/A	<b>HR</b>			
SBN/A	SBN/A			
Last HRN/Ā				

#### Career Highlights:

- · Appeared in 2 games (2 as a starter)
- Started 2 games (1 at third base, 1 at shortstop)
- Recorded a hit in 2 games and reached safely in 2 games



# #5 ANTHONY SILVA INF • 6-2 • 200 • R/R • JR SAN ANTONIO, TEXAS CLARK HS

	SILVA'S CAREER STATS												
Yr.	Avg	GP-GS	AB	R	H	2B	3B	HR	RBI	SLG	BB	SO	SB-A
'23	.330	61-61	227	53	75	11	0	7	50	.471	23	33	17-19
'24	.268	51-51	190	36	51	10	0	4	33	.384	26	42	13-16
'25	.143	4-3	14	1	2	1	0	0	1	.214	0	7	0-0
Tot	.297	116-115	431	90	128	55	0	11	84	.425	49	82	30-35

	Season Highs	Career Highs			
	1, twice	Hits	4 vs. FGCU 2/16/24		
Runs	1 at San Diego 2/15	Runs			
RBI	1 at San Diego 2/15	RBI	5, twice		
HR	N/A	HR	2. twice		
SB	N/A	SB	2. six times		
Last HR	.vs. New Mexico State 5/10/24		,		

#### Career Highlights:

- · Appeared in 116 games (115 as a starter, 1 as a defensive replacement)
- Started 115 games (115 at shortstop)
- $\boldsymbol{\cdot}$  Reached base safely in 96 games and hit safely in 83
- Has 36 multi-hit games and 23 multi-RBI contests



#6 NOAH FRANCO

1B • 6-3 • 205 • L/L • FR

DOWNEY, CALIF.

IMG ACADEMY (FLA.)

	FRANCO'S CAREER STATS												
Yr.	Avg	GP-GS	AB	R	Н	2B	3B	HR	RBI	SLG	BB	SO	SB-A
'25	.231	4-4	13	3	3	1	0	2	4	.769	5	7	0-0

Se	eason Highs
Hits	2 at San Diego 2/16
Runs	2 at San Diego 2/16
RBI	4 at San Diego 2/16
HR	2 at San Diego 2/16
SB	N/A
Last HR	at San Diego 2/16

Career Highs								
Hits	2 at San Diego 2/16/25							
Runs	2 at San Diego 2/16/25							
	2 at San Diego 2/16/25							
SB	N/A							

- Appeared in 4 games (4 as a starter)
- Started 4 games (3 as the designated hitter, 1 in right field)
- · Reached base safely in 4 games and hit safely in 2
- ${\boldsymbol{\cdot}}$  Has 1 multi-hit game and 1 multi-RBI contest



# #7 COLE CRAMER INF • 6-1 • 190 • R/R • SR ARLINGTON, WASH. WASHINGTON STATE

	CRAMER'S CAREER STATS													
Yr.	Avg	GP-GS	AB	R	H	2B	3B	HR	RBI	SLG	BB	SO	SB-A	
'24*	.345	53-52	197	42	68	15	2	3	37	.487	25	40	7-7	
'25	.412	4-4	17	3	7	2	0	2	6	.882	2	5	0-1	
Tot	320	57-56	21/1	45	75	17	2	5	ΠЗ	510	27	45	7-0	i

Season Highs								
Hits	3 at San Diego 2/17							
Runs	2 at San Diego 2/17							
RBI	3 at San Diego 2/17							
HR	2 at San Diego 2/17							
SB	N/A							
Last HR	at San Diego 2/17							

Career Highs										
Hits	4 vs. USC 5/10/24									
Runs	4 vs. USC 5/10/24									
RBI										
HR	2 at San Diego 2/17/25									
SB	1, three times									

#### Career Highlights:

- · Appeared in 57 games (56 as a starter, 1 as a pinch hitter)
- Started 56 games (51 at third base, 4 at second base, 1 at first base)
- · Recorded a hit in 44 games and reached safely in 48 games
- · Tallied 21 multi-hit games and 10 multi-RBI contests



## #8 ISAAC CADENA UT • 5-10 • 197 • L/R • SO PLACENTIA, CALIF. OHIO STATE

	CADENA'S CAREER STATS													
Yr.	Avg	GP-GS	AB	R	H	2B	3B	HR	RBI	SLG	BB	SO	SB-A	
'24*	.263	27-17	80	14	21	10	1	3	20	.525	6	18	4-5	
'25	.400	4-4	15	5	6	1	0	2	5	.867	5	3	1-1	
Tot	.284	31-21	95	19	27	11	1	5	25	.579	11	21	5-6	

S	eason Highs	
Hits	2, twice	Hits
Runs	3 at San Diego 2/16	Runs
RBI	2, three times	RBI
HR	1, twice	HR
SB	1 at San Diego 2/16	SB
Last HR	at San Diego 2/16	

2, five times 3, twice
3, twice
n State 5/8/24
1, five times
1, five times

#### **Career Highlights:**

- · Appeared in 31 games (21 as a starter, 10 as a pinch hitter)
- Started 21 games (10 in left field, 6 as the designated hitter, 2 at catcher, 3 at first base)
- · Recorded a hit in 22 games and reached safely in 23 games
- · Tallied 5 multi-hit games and 8 multi-RBI contests



# #9 BRODY GREEN INF • 6-4 • 190 • R/R • SR OWASSO, OKLA. OWASSO HS

	GREEN'S CAREER STATS												
Yr.	Avg	GP-GS	AB	R	Н	2B	3B	HR	RBI	SLG	BB	SO	SB-A
,55	.143	8-1	7	2	1	0	0	1	1	.571	2	5	0-0
'23	.125	16-2	16	2	2	1	0	0	2	.188	1	7	0-0
'24.	.303	19-17	66	9	20	4	1	2	12	.485	3	22	1-2
'25													
Tot	.258	43-20	89	13	23	5	1	3	15	.438	6	34	1-2

Season Highs		Career Highs				
Hits	N/A I	lits	3, twice			
Runs	N/A   I	Runs	2, three times			
RBI	n/a   I	RBI	2. four times			
HR	N/A I	łR				
SB	N/A   S	5B	.1 vs. New Mexico State/5/10/24			
Last HRvs. West Virginia 5/2	/24					

#### Career Highlights:

- Played in 43 games (20 as a starter, 16 as a defensive replacement, 4 as a pinch hitter and 3 as a pinch runner)
- Started 20 games (10 at third base, 5 at second base, 4 at first base and 1 as the designated hitter)
- · Recorded a hit in 14 games and reached safely in 20 games
- · Tallied 7 multi-hit games and 4 multi-RBI contests



# #10 SAWYER STROSNIDER OF • 6-2 • 200 • L/L • FR BROCK, TEXAS BROCK HS

I	STROSNIDER'S CAREER STATS													
ı	Yr.	Avg	GP-GS	AB	R	H	2B	3B	HR	RBI	SLG	BB	SO	SB-A
I	'25	.143	4-3	14	1	5	0	0	0	1	.143	1	8	0-0

Season	Highs	Career Highs				
Hits	N/A	Hits	N/A			
Runs	N/A	Runs				
RBI	N/A	RBI	N/i			
HR	N/A	HR	N/A			
SB	N/A	SB	N/2			
Last HR	N/A					

- Played in 4 games (3 as a starter, 1 as a defensive replacement)
- Started 3 games (3 in right fielder)
- Recorded a hit in 1 game and reached safely in 2 games
- $\cdot \ \, \text{Tallied 1 multi-hit games}$



## #11 COLTON GRIFFIN INF • 5-10 • 195 • L/R • SO SPRING, TEXAS STEPHEN F. AUSTIN

100			SYCHAL III										
	GRIFFIN'S CAREER STATS												
Yr.	Avg	GP-GS	AB	R	H	2B	3B	HR	RBI	SLG	BB	SO	SB-A
'24*	.303	50-49	185	37	56	13	3	5	22	.486	18	34	21-24
'25	.300	3-3	10	3	3	0	0	0	0	.300	2	4	2-3
Tot	303	53-52	195	ΔN	59	13	3	5	22	Д77	อบ	38	23-27

# Season Highs Hits 2 at San Diego 2/14 Runs 2 at San Diego 2/15 RBI N/A HR N/A SB 1, twice Last HR vs. Northwestern 5/11/24

Career Highs									
Hits	3, six times								
Runs	4 vs. TAMU-CC 2/17/24								
RBI	4 vs. Utah Tech 5/4/24								
HR	2 vs. TAMU-CC 2/17/24								
SB	3 vs. Central Michigan 2/16/24								

#### Career Highlights:

- · Appeared in 53 games (52 as a starter, 1 as a pinch hitter)
- Started 52 games (19 at shortstop, 15 at second base, 12 as the designated hitter, 3 at third base, 2 in center field and 1 in left field)
- · Recorded a hit in 35 games and reached safely in 37 contests
- Tallied 18 multi-hit games and 5 multi-RBI contests



## #13 SAM MYERS OF • 5-9 • 190 • L/L • SO CYPRESS, TEXAS CYPRESS WOODS HS


	MYERS' CAREER STATS												
Yr.	Avg	GP-GS	AB	R	Н	2B	3B	HR	RBI	SLG	BB	SO	SB-A
'24	.353	48-42	173	31	61	12	3	2	24	.491	9	25	2-8
'25	.125	3-3	8	3	1	0	0	0	0	.125	4	2	2-2
Tot	.343	51-45	181	34	62	12	3	2	24	.475	13	27	4-10

Season Highs	
Hits1 at SAn Diego 2/15	Hi
Runsl, three times	Rı
<b>RBI</b> N/A	RI
HRN/A	H
<b>SB</b> 2 at San Diego 2/16	SI
Last HR at Baylor 5/3/24	

times								
4 at Baylor 5/5/24								
3. twice								
twice								
/16/25								
_								

#### **Career Highlights:**

- Appeared in  $\overline{51}$  games (45 as a starter, 2 as a pinch hitter, 2 as a pinch runner and 2 as a defensive replacement)
- · Started 45 games (19 in left field, 13 in center field and 13 in right field)
- · Recorded a hit in 38 games and reached safely in 41 contests
- · Tallied 17 multi-hit games and 9 multi-RBI contests



# #14 KARSON BOWEN C • 5-11 • 215 • R/R • JR ANAHEIM HILLS, CALIF. ORANGE LUTHERAN HS

	BOWEN'S CAREER STATS												
Yr.	Avg	GP-GS	AB	R	H	2B	3B	HR	RBI	SLG	BB	SO	SB-A
,53	.350	56-55	217	49	76	15	0	6	46	.502	25	49	9-11
'24	.235	51-51	183	32	43	7	0	6	38	.372	26	42	8-8
'25	.500	4-2	8	3	4	1	1	1	4	1.250	1	2	0-0
Tot	.301	111-108	408	84	123	23	1	13	88	.458	52	93	17-19

Season Highs									
Hits3 at San Diego									
Runs	2 at San Diego 2/16								
RBI	2, twice								
HR									
SB	N/A								
Last HR	at San Diego 2/14/25								

	Career Highs
Hits	4 vs. Kansas State 5/24/23
Runs	
RBI	5, twice
HR	1, 13 times
SB	2 vs. Kansas State 5/27/23

### Career Highlights:

- · Appeared in 111 games (108 as a starter and 3 as a defensive replacement)
- Started 108 games (82 as the catcher, 25 at first base and 1 as the designated hitter)
- Recorded a hit in 72 games and reached safely in 89 contests
- · Tallied 37 multi-hit games and 22 multi-RBI contests



## #15 CHASE BRUNSON OF • 6-3 • 200 • R/R • SO SAN CLEMENTE, CALIF. SAN CLEMENTE HS

	BRUNSON'S CAREER STATS												
Yr.	Avg	GP-GS	AB	R	H	2B	3B	HR	RBI	SLG	BB	SO	SB-A
'24	.291	43-42	148	36	43	8	0	4	25	.426	20	26	5-6
'25	.278	4-4	18	5	5	0	0	2	4	.611	1	4	0-0
Tot	.289	47-46	166	41	48	8	0	6	29	.446	21	30	5-6

eason Highs
2, twice
2 at San Diego 2/17
3 at San Diego 2/16
N/A
at San Diego 2/17

C	areer Highs
Hits	3, three times
Runs	3, three times
RBI	3, four times
HR	1, six times
SB	1. five times

- Appeared in 47 games (46 as a starter and 1 as a defensive replacement)
- Started 46 games (45 in center field and 1 as the designated hitter)
- Recorded a hit in 33 games and reached safely in 39 contests
- Tallied 12 multi-hit games and 10 multi-RBI contests



'25 .14

# #16 NOLAN TRAEGER C • 6-0 • 205 • L/R • FR SPRING, TEXAS CONCORDIA LUTHERAN

	TRAEGER'S CAREER STATS											
g	GP-GS	AB	R	H	2B	3B	HR	RBI	SLG	BB	SO	SB-A
13	5-5	7	2	1	0	0	1	1	.571	0	1	0-0

Seas	on Highs
Hits	1 at San Diego 2/15
Runs	2 at San Diego 2/15
RBI	1 at San Diego 2/15
HR	
SB	N/A
Last HR	at San Diego 2/15

Career Highs							
Hits	1 at San Diego 2/15/25						
Runs	2 at San Diego 2/15/25						
RBI	1 at San Diego 2/15/25						
	1 at San Diego 2/15/25						
SB	N/A						
	,						

#### Career Highlights:

- · Started 2 games (2 at catcher)
- · Recorded a hit in 1 games and reached safely in 2 contests



## #20 JACK ARTHUR OF • 6-1 • 200 • R/R • RJR FLOWER MOUND, TEXAS WEATHERFORD COLLEGE

	ARTHUR'S CAREER STATS												
Yr.	Avg	GP-GS	AB	R	Н	2B	3B	HR	RBI	SLG	BB	SO	SB-A
'24	.308	21-13	52	13	16	3	2	1	8	.500	6	13	2-3
'25	.250	2-1	4	3	1	1	0	0	0	.500	1	1	1-1
Tot	.304	23-14	56	16	17	4	2	1	8	.500	7	14	3-4

Season Highs								
1 at San Diego 2/16								
2 at San Diego 2/16								
N/A								
N/A								
1 at San Diego 2/16								
at Baylor 5/3/24								

	Career Highs
Hits	2, three times
Runs	2, three times
RBI	4 at Baylor 5/3/24
HR	1 at Baylor 5/3/24
	2 vs. New Mexico State 5/10/24
	, ,

#### Career Highlights:

- Appeared in 23 games (14 as a starter, 5 as a pinch runner, 3 as a defensive replacement and 1 as a pinch hitter)
- · Started 22 games (12 in left field and 2 as the designated hitter)
- · Recorded a hit in 14 games and reached safely in 14 contests
- Tallied 3 multi-hit games and 2 multi-RBI contests



# #24 TREVER BAUMLER OF • 6-3 • 185 • R/R • FR URBANDALE, IOWA DOWLING CATHOLIC HS

BAUMLER'S CAREER STATS

Yr. Avg GP-GS AB R H 2B 3B HR RBI SLG BB SO SB-A

Season Highs										
Hits	N/A									
Runs	N/A									
RBI	N/A									
HR	N/A									
SB	N/A									
Last HR	N/A									

Career High 	
Runs	
RBI	N/A
HR	N/A
SB	N/A

#### Career Highlights:

- · Ranked as the No. 3 overall player in the state of Iowa by Perfect Game
- · Named the 2022-23 Gatorade Iowa Baseball Player of the Year
- · Selected to the All-State super team three times
- Tabbed a first-team all-district team performer three times



## #26 CAMDEN SOS INF • 6-3 • 200 • R/R • SO ALPINE, CALIF. GRANITE HILLS HS

	SOS' CAREER STATS													
Yr.	Avg	GP-GS	AB	R	H	2B	3B	HR	RBI	SLG	BB	SO	SB-A	
'24	.158	9-5	19	3	3	1	0	0	0	.211	1	9	0-0	
'25	.000	1-0	0	0	0	0	0	0	0	.000	0	0	0-0	
Tot	.158	10-5	19	3	3	1	0	0	0	.211	1	9	0-0	

Season Highs										
Hits	N/A									
Runs	N/A									
RBI	N/A									
HR	N/A									
SB	N/A									
Last HR	N/A									

areer Highs
2 vs. Houston 3/28/24
2 vs. Houston 3/28/24
N/A
N/A
N/A

- Appeared in 10 games (5 as a starter, 3 as a defensive replacement, 1 as a pinch runner and 1 as a pinch hitter)
- Started 5 games (2 as the designated hitter, 2 at third base and 1 at second base)
- · Recorded a hit in 2 games and reached safely in 2 contests
- · Tallied 1 multi-hit game



## **#30 JACOB SILVA** C • 5-10 • 203 • S/R • FR **SAN ANTONIO, TEXAS CLARK HS**

AB R H 2B 3B HR RBI SLG BB SO SB-A

**SILVA'S CAREER STATS** 

Season Highs	Career Highs
Hits	Hits
RunsN/A	Runs
RBIN/A	RBI
HRN/A	НВ
SBN/A	SB
Last HRN/A	00
2001 2221	

#### **Career Highlights:**

 $\boldsymbol{\cdot}$  Ranked by Perfect Game as the No. 21 catching prospect in the state of the Texas

N/A

N/A N/A

..N/A

- · Was a unanimous first-team all-district catcher as a junior and senior
- · Earned second-team all-district accolades as a sophomore
- · Named the 2024 6A Texas Student Athlete of the Year



## **#39 COLE EATON** OF • 6-0 • 185 • R/R • FR ELKHORN, NEB. **TENNESSEE**

SILVA'S CAREER STATS														
Yr.	Avg	GP-GS	AB	R	Н	2B	3B	HR	RBI	SLG	BB	SO	SB-A	
'25	.000	2-0	0	0	0	0	0	0	0	.000	0	0	0-1	

Season Highs	Career Highs					
HitsN/A	HitsN/A					
Runs	RunsN/A					
RBIN/A	RBIN/A					
HRN/A	HRN/A					
<b>SB</b>	SBN/A					
Last HRN/A						

#### Career Highlights:

· Appeared in 2 games (2 as a pinch runner)



## **#3 CAEDMON PARKER** RHP • 6-4 • 190 • R/R • RJR **MONTGOMERY, TEXAS** THE WOODLANDS CHRISTIAN

	PARKER'S CAREER STATS													
Yr.	ERA	W-L	G-GS	CG	SH/CB	SV	IP	H	R	ER	BB	SO	WP	HP
,55	5.19	5-5	9-7	0	0/0	0	26.0	24	17	15	20	55	3	2
,53	'23 Redshirted													
'24	4.11	3-1	17-4	0	0/0	1	35.0	28	19	16	20	42	1	3
'25	6.23	0-0	1-1	0	0/0	0	4.1	5	4	3	3	5	0	0
Tot.	4.68	5-3	27-12	0	0/0	1	65.1	57	40	34	43	69	4	5

#### **Career Highlights:**

- · Team owns a 17-10 record in games he pitched
- · Team is 8-4 in games he started
- · Held opponents scoreless in 7 of 15 relief appearances
- · Allowed 8 of 20 inherited runners to score

	Season	Highs	Career Highs											
SO		5 at San Di	ego 2/14	<b>SO</b> 7 vs. West Virginia 5/21/24										
Walks	S	3 at San Di	Walks4, three times											
Hits											mate Word 5/10/22			
IP		4.1 at San Di	ego 2/14	IP	<b>IP</b> 5.0 vs. West Virginia 5/21/24									
ER		3 at San Di	ego 2/14	EF	ł		.5 vs. F	lorida	Gulf Co	oast 2/1	16/24			
<u>Date</u>	<u>Opponent</u>	W-L-SV	ERA	ΙP	H	R	ER	BB	<u>S0</u>	HP	BF			
2/14	at San Diego*	0-0-0	6.23	4.1	5	4	3	3	5	0	21			



## **#6 NOAH FRANCO** LHP • 6-3 • 205 • L/L • FR DOWNEY, CALIF. **IMG ACADEMY (FLA.)**

FRANCO'S CAREER STATS Yr. ERA W-L G-GS CG SH/CB SV IP H R ER BB SO WP HP **'25** 

- Ranked as the No. 7 prospect nationally by Perfect Game and No. 14 by Baseball America
- Two-time member of the 18U USA Baseball National Team (2022, 2023)
- · Played for the USA Prospect Development Pipeline.
- · Honored as a high school All-American by MLB, Baseball America, Under Armour and Perfect Game

	Seaso	n Highs	1	Career Highs								
SO			N/A	SC	)						N/A	
Walk	S		N/A	l w	alks						N/A	
Hits			N/A	Hi	ts						N/A	
IP			N/A	IP							N/A	
ER			N/A	EF	ł						N/A	
				<u> </u>								
Nate	Onnonent	W-L-SV	ERA	ΤP	н	R	EB	RR	SN	HР	RF	



# #17 KOLE KLECKER RHP • 6-2 • 205 • R/R • JR CHANDLER, ARIZ. HAMILTON HS

		The same of	1/1											
					KLECKI	ER'S	CARE	ER ST	'ATS					
Yr.	ERA	W-L	G-GS	CG	SH/CB	SV	IP	H	R	ER	BB	SO	WP	HP
,53	3.72	10-4	19-17	0	0/0	0	96.2	78	42	40	30	72	3	7
'24	5.96	1-3	14-9	0	0/0	1	48.1	60	34	32	16	54	1	4
'25														
Tot.	4.47	11-7	33-26	0	0/0	1	145.0	138	76	72	46	126	4	11

#### Season Highs Career Highs SO. N/A SO.. .... 9 vs. Indiana State 6/9/23 Walks N/A Walks ...4, twice Hits. N/A Hits... .9 vs. Louisville 3/4/23 ΙP N/A IP. .... 7.0, five times ER. .. N/A ER. ..6, twice <u>Date</u> Opponent W-L-SV <u>ERA</u> ER <u>S0</u> HP BB

#### Career Highlights:

- Team is 20-13 in games he pitches
- · Team is 16-10 in games he starts
- Totaled 8 quality starts in his career
- ${\boldsymbol{\cdot}}$  Held opponents scoreless in four of seven relief appearances
- · Has stranded five of 10 inherited runners



# #18 ZACK JAMES RHP • 6-3 • 183 • R/R • FR FLOWER MOUND, TEXAS FLOWER MOUND HS

					JAME	S' C <i>i</i>	REEF	R STA	TS					
Yr.	ERA	W-L	G-GS	CG	SH/CB	SV	ΙP	H	R	ER	BB	SO	WP	HP
'25	13.50	0-0	1-1	0	0/0	0	2.2	6	4	4	1	2	0	0

#### Career Highlights:

• Team is 1-0 in games he starts

	Season 1	Highs					Care	er Hig	hs		
SO		2 at San Di	ego 2/17	SO	1			2 at	San D	iego 2/	17/25
Walks	S	1 at San Di	ego 2/17	Wa	alks			1 at	San D	iego 2/	17/25
Hits		6 at San Di	ego 2/17	Hi	ts			6 at	San D	iego 2/	17/25
IP		. 2.2 at San Di	ego 2/17	IP				2.2 at	San D	iego 2/	17/25
ER		4 at San Di	ego 2/17	EF	ł			4 at	San D	iego 2/	17/25
<b>Date</b> 2/17	<b>Opponent</b> at San Diego*	<u>W-L-SV</u> 0-0-0	<b>ERA</b> 13.50	<b>IP</b> 2.2	<u>н</u> 6	<u>R</u> 4	<u>ER</u> 4	<u>BB</u>	<b><u>SO</u></b> 2	<b>HP</b> 0	<b>BF</b> 15



# #21 TYLER PHENOW RHP • 6-6 • 205 • R/R • FR CHAMPLIN, MINN. CHAMPLIN PARK HS

PHENOW'S CAREER STATS

Yr. ERA W-L G-GS CG SH/CB SV IP H R ER BB SO WP HP

- $\cdot$  Ranked as the No. 4 right-handed pitcher and the No. 8 overall prospect in the state of Minnesota by Perfect Game
- · Was a two-time all-conference performer
- · Posted a 1.21 ERA with 132 strikeouts over 92 1/3 innings of work in high school
- Graduated with the highest of honors

	Season	n Highs		Τ			Care	er Hig	hs		
SO			N/A	SC	)						N/A
Walk	S		N/A	l w	alks						N/A
Hits			N/A								
IP			N/A	l IP							N/A
ER			N/A	EF	ł						N/A
Date	Opponent	W-L-SV	ERA	IP	Н	R	ER	BB	SO	HP	BF



# #22 LOUIS RODRIGUEZ RHP • 6-1 • 200 • R/R • JR LONG BEACH, CALIF. ORANGE LUTHERAN HS

				F	RODRIGI	JEZ'	S CARI	EER S	TAT	S				
Yr.	ERA	W-L	G-GS	CG	SH/CB	SV	IP	H	R	ER	BB	SO	WP	HP
'23	4.53	2-1	17-5	0	0/1	3	47.2	50	26	24	12	49	5	8
'24	4.13	4-3	19-8	0	0/0	2	52.1	51	24	24	17	54	5	5
'25	1.93	1-0	2-0	0	0/0	0	4.2	4	1	1	2	8	0	0
Tot	4.21	7-4	38-13	0	0/1	5	104.2	105	51	49	31	111	4	13

	Season	Highs		1			Care	er Hig	hs		
SO		7 at San Di	ego 2/17	SO	)			10 vs	s. Hous	ton 3/2	28/24
Walks	S	2 at San Di	ego 2/17	Wa	alks					3, t	wice
Hits		3 at San Di	ego 2/17	Hi	ts					7, t	wice
IP		3.0 at San Di	eao 2/17	l IP				. 8.0 vs	s. Hous	ton 3/2	28/24
			-							nati 4,	
<u>Date</u>	Opponent	W-L-SV	ERA	<u>IP</u>	<u>H</u>	R	ER	BB	<u>S0</u>	HP	BF
2/14	at San Diego	1-0-0	0.00	1.2	1	0	0	0	1	0	4
2/17	at San Diego	1-0-0	1.93	3.0	3	1	1	2	7	0	13

#### Career Highlights:

- Team is 23-15 in games he pitches
- Team is 5-8 in games he starts
- $\bullet$  Held opponents scoreless in 15 of 25 relief appearances
- Has stranded 8 of 20 inherited runners



#23 MASON BRASSFIELD
LHP • 6-4 • 190 • L/L • FR
BAKERSFIELD, CALIF.
BAKERSFIELD CHRISTIAN HS

				В	RASSFI	ELD'S	S CAR	EER S	STAT	'S				
Yr.	ERA	W-L	G-GS	CG	SH/CB	SV	IP	H	R	ER	BB	SO	WP	HP
'25	4.50	1-0	2-0	0	0/0	0	2.0	2	1	1	0	1	0	3

#### Career Highlights:

- Team is 2-0 in games he pitches
- Held opponents scoreless in 1 of 2 relief appearances

	Season	Highs		Τ			Care	er Hig	hs		
SO		1 at San Di	ego 2/15	SO	l			1 at	San Di	ego 2/1	15/25
Walks	S		N/A	Wa	alks						N/A
Hits		2 at San Di	ego 2/15	Hit	ts			2 at	San Di	ego 2/1	15/25
IP		1.1 at San Di	ego 2/17	IP.				1.1 at	San Di	iego 2/	17/25
ER		1 at San Di	ego 2/15	ER	l			1 at	San Di	ego 2/1	15/25
				<u></u>							
<u>Date</u>	<u>Opponent</u>	<u>W-L-SV</u>	<u>ERA</u>	<u>IP</u>	<u>H</u>	<u>R</u>	ER	<u>BB</u>	<u>SO</u>	HP	BF
2/15	at San Diego	0-0-0	13.50	0.2	2	1	1	0	1	2	6
2/17	at San Diego	1-0-0	4.50	1.1	0	0	0	0	0	1	5



#24 TREVER BAUMLER
RHP • 6-3 • 185 • R/R • FR
URBANDALE, IOWA
DOWLING CATHOLIC HS

					BAUML	ER'S	CARE	ER S	<b>CATS</b>					
Yr.	ERA	W-L	G-GS	CG	SH/CB	SV	ΙP	H	R	ER	BB	SO	WP	HP
'25	3.60	1-0	1-1	0	0/0	0	5.0	5	3	2	1	5	0	1

Career Highlights:

• Team is 1-0 in games he starts

	Season	Highs					Care	er Hig	hs		
SO		5 at San Di	ego 2/16	SO	1			5 at	San Di	iego 2/1	16/25
Walks	S	1 at San Di	ego 2/16	Wa	alks			1 at	San Di	iego 2/3	16/25
Hits		5 at San Di	ego 2/16	Hi	ts			5 at	San Di	iego 2/1	16/25
IP		.5.0 at San Di	ego 2/16	IP				5.0 at	San Di	iego 2/1	16/25
ER		2 at San Di	ego 2/16	EF	ł			2 at	San Di	iego 2/1	16/25
				<u> </u>							
Date	<u>Opponent</u>	W-L-SV	ERA	IP	H	R	ER	BB	SO	HP	BF
2/16	at San Diego*	1-0-0	3.60	5.0	5	3	2	1	5	1	22




# #25 JAX TRAEGER RHP • 6-1 • 215 • R/R • JR SPRING, TEXAS CONCORDIA LUTHERAN

					TRAEG	ER'S	CARE	ER ST	TATS					
Yr.	ERA	W-L	G-GS	CG	SH/CB	SV	ΙP	Н	R	ER	BB	SO	WP	HP
'23	4.63	2-0	7-0	0	0/0	0	11.2	14	6	6	6	12	2	0
'24	9.00	0-0	4-0	0	0/0	0	2.0	3	2	2	1	3	1	0
'25														
Tot	5.27	5-0	11-0	0	0/0	0	13.2	17	8	8	7	15	3	0

Seaso	n Highs			Care	er Hig	hs		
SO	N/A	SO					4, t	wice
Walks	N/A	Walks		4	vs. Kar	ısas St	tate 5/2	24/23
Hits	N/A	Hits			5 vs.	San Di	ego 3/1	10/23
IP	N/A	IP			5.0 vs.	San Di	ego 3/1	10/23
ER	N/A							
Nate Onnonent	W-L-SV FRA	ID H	R	FR	RR	SU	НР	RF

#### Career Highlights:

- Team is 5-6 in games he pitches
- · Held opponents scoreless in 5 of 11 appearances
- · Has stranded 4 of 10 inherited runners



# #27 CARSON CORMIER RHP • 6-6 • 230 • R/R • RFR WESTFORD, MASS. PHILLIPS ACADEMY

					CORMII	ER'S	CARE	ER ST	ATS					
Yr.	ERA	W-L	G-GS	CG	SH/CB	SV	IP	H	R	ER	BB	SO	WP	HP
'24						]	Redsh	irted –						
'25														
Tot														

#### Career Highlights:

- · Selected by Perfect Game as a Preseason All-American as a senior
- Named to the 2022 WWBA World Championship all-tournament team
- · Awarded the Emerging Leader Award along with the All-Scholastic Award
- Participated in the 2022 Perfect Game 17U National Elite Championship

	Season	n Highs					Care	er Hig	hs		
SO			N/A	SC	)						N/A
Walk	S		N/A	l w	alks						N/A
Hits			N/A	Hi	ts						N/A
IP			N/A	l IP							N/A
ER			N/A	EF	₹						N/A
<u>Date</u>	Opponent	W-L-SV	ERA	IP	Н	R	ER	BB	<u>S0</u>	HP	BF


# TCD

# #28 COHEN FESER RHP • 6-2 • 200 • R/R • RJR SAN ANTONIO, TEXAS REAGAN H.S.

					FESEI	R'S C	AREEI	RSTA	TS					
Yr.	ERA	W-L	G-GS	CG	SH/CB	SV	IP	H	R	ER	BB	SO	WP	HP
,55	3.86	1-0	9-0	0	0/0	0	16.1	21	8	7	0	11	0	1
'23	2.56	1-0	20-0	0	0/0	1	31.2	26	10	9	8	28	1	0
'24							Redshi	rted –						
'25	0.00	0-0	1-0	0	0/0	0	1.0	1	1	0	0	2	0	0
Tot	2.94	2-0	30-0	0	0/0	1	49.0	48	19	16	8	41	1	1
					-,-									

- Team is 22-8 in games he pitches
- · Held opponents scoreless in 19 of 30 relief appearances
- · Has stranded 16 of 25 inherited runners

	Season	Highs					Care	er Hig	hs		
SO		2 at San Die	ego 2/15	SO	1					4, t	wice
Walks	S		N/A	Wa	alks					2, t	wice
Hits		1 at San Die	ego 2/15	Hi	ts				.5 vs. T	exas 5	/1/23
IP		1.0 at San Die	ego 2/15	IP				4.	O vs. A	rmy 3/1	15/55
ER			N/A	EF	l				.4 vs. T	exas 5	/1/23
				<u> </u>							
<b><u>Date</u></b> 2/15	<u>Opponent</u> at San Diego	<u><b>W-L-SV</b></u> 0-0-0	<b>ERA</b> 0.00	<u>IP</u> 1.0	<u><b>H</b></u> 1	<b>R</b> 0	<u><b>ER</b></u>	<b>BB</b>	<b>SO</b> 2	<b>HP</b> 0	<b>BF</b> 5




## #29 MASON BIXBY RHP • 6-7 • 240 • R/R • SO SAN ANTONIO, TEXAS JOHNSON HS

					BIXB	r's c	AREEF	RSTA	TS					
Yr.	ERA	W-L	G-GS	CG	SH/CB	SV	IP	Н	R	ER	BB	SO	WP	HP
'24	4.50	1-1	8-3	0	0/0	0	18.0	13	9	9	15	26	1	3
'25	0.00	0-0	1-0	0	0/0	0	2.0	1	1	0	1	4	2	1
Tot	4.05	1:1	9-3	0	0/0	0	20.0	14	10	9	16	30	3	4

#### Season Highs Career Highs SO. ..4 at San Diego 2/16 SO... .... 8 at Cincinnati 4/6/24 Walks .....1 at San Diego 2/16 Walks ..... 3, three times Hits. ....1 at San Diego 2/16 Hits... .5 vs. Texas Tech 4/14/24 ΙP .2.0 at San Diego 2/16 IP. . 4.2 at Cincinnati 4/6/24 ER. .... N/A .3 vs. Texas Tech 4/14/24 <u>Date</u> **Opponent** W-L-SV **ERA** <u>BB</u> <u>S0</u> 2/16 at San Diego 0-0-0

### Career Highlights:

- · Team is 4-5 in games he pitches
- $\cdot$  Team is 2-1 in games he starts
- · Has held opponents scoreless in the three of six relief appearances



# #31 ANDREW CARTER RHP • 6-2 • 192 • R/R • FR RANCHO CUCAMONGA, CALIF. DAMIEN HS

				CARTE	R'S C	AREI	ER ST	ATS					
ERA	W-L	G-GS	CG	SH/CB	SV	IP	H	R	ER	BB	SO	WP	HP

#### Career Highlights:

'25

- Threw a trio of no-hitters in his prep career
- Named Team MVP as a junior
- · Earned first-team all-conference honors as a junior and senior
- $\cdot$  Ranked as the No. 26 right-handed pitcher in the state of California by Perfect Game.

Season	n Highs		Т			Care	er Hig	hs		
SO		N/A	SC	)						N/A
Walks		N/A	l w	alks						N/A
Hits		N/A	Hi	ts						N/A
IP		N/A								
ER		N/A	EF	ł						N/A
Date Opponent	W-L-SV	ERA	IP	H	R	ER	BB	<u>S0</u>	HP	BF



# #32 BRAEDEN SLOAN LHP • 6-4 • 215 • L/L • JR ROSEVILLE, CALIF. WOODCREEK HS

					SLUAI	N'S C	AREE	K 51/	ATS					
Yr.	ERA	W-L	G-GS	CG	SH/CB	SV	IP	H	R	ER	BB	SO	WP	HP
,53	6.63	2-3	11-10	0	0/0	0	38.0	44	30	28	14	28	1	4
'24	5.93	4-4	16-4	0	0/0	0	27.1	30	22	18	17	43	5	4
'25	0.00	0-0	1-0	0	0/0	0	4.0	3	0	0	1	8	1	0
Tot	5.97	6-7	28-14	0	0/0	0	69.1	77	52	46	32	78	7	8

- Team is 16-12 in games he pitches
- Team is 9-5 in games he started
- · Posted two quality starts
- $\cdot$  Held opponents scoreless in 8 of 14 relief appearances
- · Has allowed 2 of his 15 inherited runners to score

	Season	Highs					Care	er Hig	jhs		
SO		8 at San Di	ego 2/14	SI	)			13	vs. Āriz	zona 2/	28/24
Walk	S	1 at San Di	ego 2/14	W	alks .			4 at T	'exas S	tate 3/	14/23
Hits.		3 at San Di	ego 2/14	Hi	ts				6,	three	times
IP		4.0 at San Di	ego 2/14	IF						6.0,	twice
ER			N/A	El	₹					5,	twice
<b>Date</b> 2/14	<b>Opponent</b> at San Diego	<u>W-L-SV</u> 0-0-0	<b>ERA</b> 0.00	<u>IP</u> 4.0	<u>н</u> 3	<u>R</u> 0	<u><b>ER</b></u>	<u>BB</u>	<u><b>SO</b></u> 8	<b>HP</b>	<u>BF</u> 16



# #33 KADE DURNIN RHP • 6-3 • 215 • R/R • FR LINN CREEK, MO. CAMDENTON HS

DURNIN'S CAREER STATS

Yr. era w-l g-gs cg sh/cb sv ip h r er bb so wp hp
'25

#### **Career Highlights:**

- Was the 10th ranked prospect in the state of Missouri and the No. 3 right-handed pitcher by Perfect Game
- · Named the 2023 Missouri High School Baseball Coaches Association Player of the Year
- ${\boldsymbol \cdot}$  Tabbed the O-Zone and Ozark Conference Baseball Player of the Year as a junior
- · Was a two-time all-state and all-district performer

	Season H	lighs		T			Care	er Hig	hs		
SO			N/A	SC	)						N/A
Walks			N/A	l w	alks						N/A
Hits			N/A	Hi	ts						N/A
IP			N/A	IP							N/A
ER			N/A	EF	ł						N/A
Date Oppo	<u>nent</u>	W-L-SV	ERA	<u>IP</u>	<u>H</u>	R	ER	BB	<u>so</u>	HP	BF



# #34 TREY NEWMANN RHP • 6-6 • 190 • R/R • SO MEDFORD, ORE. CALIFORNIA

				]	NEWMA	NN'S	CARE	ER S	TATS	3				
Yr.	ERA	W-L	G-GS	CG	SH/CB	SV	IP	Н	R	ER	BB	SO	WP	HP
'24	6.14	4-6	15-11	0	0/0	0	61.2	56	49	42	35	60	10	10
'25														
Tot	6.14	4-6	15-11	0	0/0	0	61.2	56	49	42	35	60	10	10

#### Career Highlights:

- Team is 9-6 in games he pitches
- Team is 7-4 in games he starts
- $\boldsymbol{\cdot}$  Has allowed a run in all four relief appearances
- Has stranded all 10 of his inherited runners

	Seasor	n Highs		П				er Hig			
SO			N/A	SC	)		9 at V	Vashin	gton S	tate 4/	14/24
Walks			N/A	l w	alks		7	at Ariz	zona St	ate 3/2	9/24
Hits			N/A	Hi	ts					7, t	wice
IP			N/A	l IP				5.2 a	t Stani	ord 4/a	28/24
ER			N/A	EF	ł		7 v	s. San	Jose S	tate 5/.	12/24
Date	Opponent	W-L-SV	ERA	ΙP	H	R	ER	BB	SO	HP	BF



# #36 GIANLUCA SHINN LHP • 6-2 • 210 • L/L • RSR MENLO PARK, CALIF. WASHINGTON

					SHIND	15 C	AKEEI	K 51A	T5					
Yr.	ERA	W-L	G-GS	CG	SH/CB	SV	IP	H	R	ER	BB	SO	WP	HP
,55	18.00	0-0	2-0	0	0/0	0	1.0	1	2	2	1	0	0	0
'23	5.06	1-0	18-0	0	0/0	0	10.2	8	6	6	6	8	1	0
'24	5.74	2-1	55-0	0	0/0	1	31.1	37	20	20	16	25	1	5
'25	6.75	0-0	1-0	0	0/0	0	1.1	2	1	1	0	1	0	0
Tot	5.89	3-1	43-0	0	0/0	1	44.1	48	29	29	23	34	2	6

- Team is 12-29-1 in games he pitches
- · Held opponents scoreless in 26 of 43 relief appearances
- · Has stranded 14 of 39 inherited runners

	Season	Highs					Care	er Hig	hs		
SO		1 at San Di	ego 2/17	SO	1			4 at Ar	izona S	State 5,	/3/24
Walks	S		N/A	Wa	alks		3 at I	ong Be	each S	tate 2/1	18/24
Hits		2 at San Di	ego 2/17	Hi	ts					4, t	wice
IP		1.1 at San Di	IP				4	.1 at Te	exas 3/	17/24	
ER		1 at San Di	ego 2/17	EF	l				. 4 at I	Jtah 4/a	21/24
<b>Date</b> 2/17	Opponent at San Diego	<u>W-L-SV</u> 0-0-0	<b>ERA</b> 6.75	<u>IP</u> 1.1	<b>H</b> 2	<u>R</u> 1	<u>ER</u>	<b>BB</b>	<b>SO</b>	<b>HP</b> 0	<b>BF</b> 5



## **#41 TOMMY BRIDGES** RHP • 5-11 • 190 • R/R • FR LOS ANGELES, CALIF. HARVARD-WESTLAKE HS

					BRIDG	ES' C.	AREE	R ST	ATS					
Yr.	ERA	W-L	G-GS	CG	SH/CB	SV	IP	H	R	ER	BB	SO	WP	HP
'25														

#### **Career Highlights:**

- $\boldsymbol{\cdot}$  Participated in the 2023 Area Code games with the Nationals squad
- Earned CIF-SS 1st-team all-league honors as a junior
- A participant in the USA Prospect Development Pipeline League
- Member of the 17U USA Prime National Detroit Tigers Scout Team

Sea	son Highs					Care	er Hig	hs		
SO		N/A	SC	)						N/A
Walks		N/A	l w	alks						N/A
Hits		N/A	Hi	ts						N/A
IP		N/A	IP							N/A
ER		N/A	EF	ł						N/A
Date Opponent	<u>W-L-SV</u>	<u>ERA</u>	<u>IP</u>	H	R	ER	BB	<u>S0</u>	HP	BF

	TCT	
	F	
A		

**#43 KADE EUDY** RHP • 6-1 • 200 • R/R • FR **CROSBY, TEXAS CROSBY HS** 

					EUDY	'S C <i>l</i>	AREEF	R STA	TS					
Yr.	ERA	W-L	G-GS	CG	SH/CB	SV	ΙP	Н	R	ER	BB	SO	WP	HP
'25	0.00	0-0	2-0	0	0/0	1	2.0	0	0	0	0	2	0	1

#### **Career Highlights:**

- Team is 2-0 in games he pitches
- Held opponents scoreless in 2 of 2 relief appearances
- · Has stranded 3 of 3 inherited runners

	Season	Highs					Care	er Hig	hs		
SO		2 at San Die	ego 2/15	So	l			2 at	San Di	ego 2/1	5/25
Walks	S		N/A	Wa	alks						N/A
Hits			N/A	Hi	ts						N/A
IP		ego 2/15	l IP				1.1 at	San Di	.ego 2/1	5/25	
ER			N/A	ER	l						N/A
<u>Date</u>	Opponent	W-L-SV	ERA	IP	Н	R	ER	BB	<u>S0</u>	HP	BF
2/15	at San Diego	0-0-0	0.00	1.1	0	0	0	0	2	1	5
2/17	at San Diego	N-N-1	n.nn	ИS	Π	Π	Π	0	Π	Π	2



**#44 KADEN SMITH** RHP • 6-2 • 195 • R/R • FR OCALA, FLA. **FOREST HS** 

					SMITI	H'S C	AREE	R ST <i>I</i>	TS					
Yr.	ERA	W-L	G-GS	CG	SH/CB	SV	ΙP	Н	R	ER	BB	SO	WP	HP
'25	9.00	0-0	0-0	0	0/0	0	1.0	5	1	1	1	1	0	1

#### **Career Highlights:**

- Team is 1-0 in games he pitches

	Season	Highs					Care	er Hig	hs		
SO		1 at San Di	ego 2/16	SC	)			1 at	San Di	iego 2/1	6/25
Walks	S	1 at San Di	ego 2/16	W	alks			1 at	San Di	iego 2/1	6/25
Hits		2 at San Di	ego 2/16	Hi	ts			2 at	San Di	iego 2/1	6/25
IP		1.0 at San Di	ego 2/16	IP.				.1.0 at	San Di	iego 2/1	6/25
ER		1 at San Die	ego 2/16	EF	ł			1 at	San Di	iego 2/1	.6/25
<u>Date</u>	Opponent	W-L-SV	ERA	ΙP	H	R	ER	BB	<u>S0</u>	HP	BF
2/16	at San Diego	0-0-0	0.00	1.0	2	1	1	1	1	1	6



# #47 BLAKE ROGERS RHP • 6-5 • 215 • R/R • RSO MOUNTAIN VIEW, CALIF. BAYLOR

	400	1	. / 1											
					ROGEI	RS' C	AREE	R STA	ITS					
Yr.	ERA	W-L	G-GS	CG	SH/CB	SV	IP	Н	R	ER	BB	SO	WP	HP
'23*	7.71	0-1	4-1	0	0/0	0	7.0	13	13	6	3	8	1	0
'24						]	Redshi	rted –						
'25														
Tot	7.71	0-1	4-1	0	0/0	0	7.0	13	13	6	3	8	1	0

	Seaso	n Highs					Care	er Hiç	jhs		
SO			N/A	SI	J		3 vs.	Centra	l Mich	igan 2/	18/23
Walk	S		N/A	W	alks .		2 vs.	Centra	l Mich	igan 2/	18/23
Hits			N/A	Hi	its				5 vs. U	TSA 2/i	28/23
IP			N/A	IP				3	1 vs. U	TSA 2/	28/23
ER			N/A	El	R				4 vs. U	TSA 2/i	28/23
<u>Date</u>	Opponent	W-L-SV	ERA	<u>IP</u>	H	R	ER	BB	<u>50</u>	HP	BF

#### Career Highlights:

- · Team is 1-3 in games he pitches
- Team is 0-1 in games he starts
- Has stranded 2 of 3 inherited runners



#48 NATE STERN
RHP • 6-4 • 195 • R/R • FR
LOS ANGELES, CALIF.
LOYOLA HS

					STERI	N'S C	AREE	R STA	TS					
Yr.	ERA	W-L	G-GS	CG	SH/CB	SV	ΙP	H	R	ER	BB	SO	WP	HP
'25	0.00	0-0	0-0	0	0/0	0	1.0	0	0	0	0	1	0	0

#### Career Highlights:

- Team is 1-0 in games he pitches
- ${\boldsymbol{\cdot}}$  Held opponents scoreless in lone relief appearance

	Season	Highs		Career Highs													
SO		1 at San Die	ego 2/16	SO	<b>SO</b> 1 at San Diego 2/1												
Walks	S		N/A	Wa	Walks												
Hits			N/A	Hi	Hits												
IP		1.0 at San Die	ego 2/16	IP	<b>IP</b> 1.0 at San Diego 2/16/												
ER			N/A	EF	<b>ER</b>												
<b>Date</b> 2/16	<b>Opponent</b> at San Diego	<u><b>W-L-SV</b></u> 0-0-0	<b>ERA</b> 0.00	<u>IP</u> 1.0	<b><u>H</u></b>	<b>R</b> 0	<b>ER</b> 0	<b>BB</b>	<u><b>SO</b></u>	<b>HP</b> 0	<b>BF</b>						



#49 TOMMY LAPOUR
RHP • 6-4 • 230 • R/R • SO
BLUE SPRINGS, MO.
WICHITA STATE

	LAPOUR'S CAREER STATS														
Yr.	ERA	W-L	G-GS	CG	SH/CB	SV	IP	H	R	ER	BB	SO	WP	HP	
'24	4.25	6-3	16-16	0	0/0	0	78.1	65	45	37	37	69	3	10	
'25	0.00	1-0	1-1	0	0/0	0	6.0 6 0		0	0	1	5	1	1	
Tot	3.95	7-3	17-17	0	0/0	0	84.1	71	45	37	38	74	4	11	

- Team is 10-7 in games he starts
- Has 5 quality starts

	Season	Highs		Career Highs											
SO		5 at San Di	ego 2/15	SO	1					9, t	wice				
Walks	S	1 at San Di	ego 2/15	<b>Walks</b> 5 vs. Charlotte 5/10/24											
Hits		6 at San Di	ego 2/15	Hits											
IP		6.0 at San Di	ego 2/15	IP			6.2	vs. Eas	t Caro	lina 5/2	23/24				
ER			N/A	EF	<b>ER</b> 7 vs. Auburn 2/24/24										
Date	<u>Opponent</u>	W-L-SV	ERA	ΙP	H	R	ER	BB	<u>S0</u>	HP	BF				
2/15	at San Diego*	1-0-0	0.00	6.0	6	0	0	1	5	1	26				

#### 2025 TV/RADIO PHOTO ROSTER



BELL IF | 6-0 | 180 | L/R | So. Corpus Christi, Texas



PRESTON 2 GAMSTER RHP | 6-2 | 190 | R/R | Jr. Dallas, Texas



3 CAEDMON PARKER RHP | 6-4 | 190 | R/R | RJr. Montgomery, Texas



5 ANTHONY SILVA IF | 6-2 | 200 | R/R | Jr. San Antonio, Texas



6 FRANCO P/1B | 6-3 | 205 | L/L | Fr. Downey, Calif.



COLE 7 CRAMER IF | 6-1 | 190 | R/R | Sr. Arlington, Wash



ISAAC CADENA 8 UT | 5-10 | 197 | L/R | So. Placentia, Calif.



RRODY 9 GREEN IF | 6-4 | 190 | R/R | Sr. Owasso, Okla.



SAWYER 10 STROSNIDER OF | 6-2 | 200 | L/L | Fr. Brock, Texas




11 GRIFFIN IF | 5-10 | 195 | L/R | So. Spring, Texas



12 BEN ABELDT LHP | 6-3 | 210 | R/L | Jr. McKinney, Texas



13 MYERS OF | 5-9 | 190 | L/L | So. Cypress, Texas



14 BOWEN C | 5-11 | 215 | R/R | Jr. Anaheim Hills, Calif.



15 CHASE BRUNSON OF | 6-3 | 200 | R/R | So. San Clemente, Calif.



NOT.AN 16 TRAEGER C | 6-0 | 205 | L/R | Fr. Spring, Texas



KOLE 17 KLECKER RHP | 6-2 | 205 | R/R | Jr. Chandler, Ariz.



18 ZACK JAMES RHP | 6-3 | 183 | R/R | Fr. Flower Mound, Texas



20 JACK OF | 6-1 | 200 | R/R | RJr. Flower Mound, Texas



21 TYLER PHENOW RHP | 6-6 | 205 | R/R | Fr. Champlin, Minn



22 LOUIS RODRIGUEZ RHP | 6-1 | 200 | R/R | Jr. Long Beach, Calif.



23 MASON BRASSFIELD LHP | 6-4 | 190 | L/L | Fr. Bakersfield, Calfi.



24 TREVER BAUMLER P/OF | 6-3 | 185 | R/R | Fr. Urbandale, Iowa



25 JAX TRAEGER RHP | 6-1 | 215 | R/R | Jr. Spring, Texas



26 CAMDEN IF | 6-3 | 200 | R/R | So.



27 CARSON CORMIER RHP | 6-6 | 230 | R/R | RFr. Westford, Mass



28 COHEN FESER RHP | 6-2 | 200 | R/R | RJr. San Antonio, Texas



29 MASON RHP | 6-7 | 240 | R/R | So. San Antonio, Texas



30 JACOB C | 5-10 | 203 | S/R | Fr. Temecula, Calif.



31 ANDREW CARTER RHP | 6-2 | 192 | R/R | FR. Rancho Cucamonga, Calif.



32 BRAEDEN SLOAN LHP | 6-4 | 215 | L/L | Jr. Roseville, Calif.



33 KADE RHP | 6-3 | 215 | R/R | Fr. Linn Creek, Mo.



34 TREY NEWMANN RHP | 6-6 | 190 | R/R | So. Medford, Ore.



36 GIANLUCA SHINN LHP | 6-2 | 210 | L/L | RSr. Menlo Park, Calif.



39 COLE EATON OF | 6-0 | 185 | R/R | RFr. Elkhorn, Neb.



41 TOMMY BRIDGES RHP | 5-11 | 190 | R/R | Fr. Los Angeles, Calif.



43 KADE EUDY RHP | 6-1 | 200 | R/R | Fr. Crosby, Texas



44 KADEN SMITH RHP | 6-2 | 195 | R/R | Fr. Ocala, Fla.



47 BLAKE ROGERS RHP | 6-5 | 215 | R/R | RSo. Mountain View, Calif.



48 NATE STERN RHP | 6-4 | 195 | R/R | Fr. Los Angeles, Calif.



49 TOMMY LAPOUR RHP | 6-4 | 230 | R/R | So. Blue Springs, Mo.



SAARLOOS Head Coach 4th Season/13th Overall



MOSIELLO Associate Head Coach 10th Season



40 JOHN DILAURA Assistant Coach 4th Season/7th Overal



19 DAVE LAWN **Assistant Coach** 2nd Season



45 EVAN SKOUG Student Assistant Coach 2nd Season

## 2025 TCU HORNED FROGS BASEBALL ROSTER

±	Name	Pos.	Ht.	Wt.	B/T	Yr.	Hometown/Previous School
# 1	Jack Bell	INF	6-0	180	<u><b>B/ 1</b></u> L/R	So.	Corpus Christi, Texas/Texas A&M
5	Preston Gamster	INF	6-3	190	R/R	Jr.	Dallas, Texas/Paris College
3	Caedmon Parker	RHP	6-4	190	R/R	RS-Jr.	The Woodlands, Texas/The Woodlands Christian Aca
5	Anthony Silva	INF	6-2	200	R/R	Jr.	San Antonio, Texas/Clark H.S.
6	Noah Franco	LHP/1B	6-3	205	L/L	Fr.	Downey, Calif./IMG Academy, Fla.
7	Cole Cramer	INF	6-1	190	R/R	Sr.	Arlington, Wash./Washington State
8	Isaac Cadena	UT	5-10	197	L/R	So.	Placentia, Calif./Ohio State
9	Brody Green	INF	6-4	190	R/R	Sr.	Owasso, Okla./Owasso H.S.
10	Sawyer Strosnider	OF	6-2	200	L/L	Fr.	Brock, Texas/Brock H.S.
11	Colton Griffin	INF	5-10	195	L/R	So.	Spring, Texas/Stephen F. Austin
12	Ben Abeldt	LHP	6-3	210	R/L	Jr.	McKinney, Texas/McKinney Boyd H.S.
13	Sam Myers	OF	5-9	190	L/L	So.	Cypress, Texas/Cypress Woods H.S.
13 14	Karson Bowen	C	5-11	215	R/R	Jr.	
15		OF	6-3			So.	Anaheim Hills, Calif./Orange Lutheran H.S.
16	Chase Brunson			200 205	R/R	Su. Fr.	San Clemente, Calif./San Clemente H.S.
	Nolan Traeger	C	6-0 6-2	205 205	L/R		Spring, Texas/Concordia Lutheran
17	Kole Klecker	RHP			R/R	Jr. ∵	Chandler, Ariz./Hamilton H.S.
18	Zack James	RHP	6-3	183	R/R	Fr.	Flower Mound, Texas/Flower Mound H.S.
20	Jack Arthur	OF	6-1	500	R/R	RS-Jr.	Flower Mound, Texas/Weatherford College
21	Tyler Phenow	RHP	6-6	205	R/R	Fr.	Champlin, Minn./Champlin Park H.S.
22	Louis Rodriguez	RHP	6-1	200	R/R	Jr.	Long Beach, Calif./Orange Lutheran H.S.
23	Mason Brassfield	LHP	6-4	190	L/L	Fr.	Bakersfield, Calif./Bakersfield Christian H.S.
24	Trever Baumler	RHP/OF	6-3	185	R/R	Fr.	Urbandale, Iowa/Dowling Catholic H.S.
25	Jax Traeger	RHP	6-1	215	R/R	Jr.	Spring, Texas/Concorida Lutheran
26	Camden Sos	INF	6-3	200	R/R	So.	Alpine, Calif./Granite Hills H.S.
27	Carson Cormier	RHP	6-6	230	R/R	RS-Fr.	Westford, Mass./Phillips Academy
28	Cohen Feser	RHP	6-2	200	R/R	RS-Jr.	San Antonio, Texas/Reagan H.S.
29	Mason Bixby	RHP	6-7	240	R/R	So.	San Antonio, Texas/Johnson H.S.
30	Jacob Silva	C	5-10	203	S/R	Fr.	San Antonio, Texas/Clark H.S.
31	Andrew Carter	RHP	6-2	192	R/R	Fr.	Rancho Cucamonga, Calif./Damien H.S.
32	Braeden Sloan	LHP	6-4	215	L/L	Jr.	Roseville, Calif./Woodcreek H.S.
33	Kade Durnin	RHP	6-3	215	R/R	Fr.	Linn Creek, Mo./Camdenton H.S.
34	Trey Newmann	RHP	6-6	190	R/R	So.	Medford, Ore./Cal
35	Zach Wadas	UT	6-4	190	L/L	So.	Chandler, Ariz./Hamilton H.S.
36	Gianluca Shinn	LHP	6-2	210	L/L	RS-Sr.	Menlo Park, Calif./Washington
38	Landon Young	INF	6-2	190	R/R	Fr.	Redlands, Calif./Aquinas H.S.
39	Cole Eaton	OF	6-0	185	R/R	RS-Fr.	Elkhorn, Neb./Tennessee
41	Tommy Bridges	RHP	5-11	190	R/R	Fr.	Los Angeles, Calif./Harvard-Westlake H.S.
43	Kade Eudy	RHP	6-1	500	R/R	Fr.	Crosby, Texas/Crosby H.S.
44	Kaden Smith	RHP	6-2	195	R/R	Fr.	Ocala, Fla./Forest H.S.
47	Blake Rogers	RHP	6-5	215	R/R	RS-So.	Mountain View, Calif./Baylor
48	Nate Stern	RHP	6-4	195	R/R	Fr.	Los Angeles, Calif./Loyola H.S.
49	Tommy LaPour	RHP	6-4	230	R/R	So.	Blue Springs, Mo./Wichita State

- 2 Kirk Saarloos Head Coach (4th Season, 13th Overall), Cal State Fullerton, 2001
- 4 Bill Mosiello Associate Head Coach (10th Season), Fresno State, 1986
- 40 John DiLaura Assistant Coach (7th Season), Michigan, 2013
- 19 Dave Lawn Assistant Coach (2nd Season), San Francisco State, 1987
- 45 Evan Skoug Student Assistant (2nd Season)

Meredith Montgomery - Assistant AD for Baseball Operations (16th Season), TCU, 2009

Cooper Sholder - Director of Baseball Operations (10th Season), San Diego State, 2014

Colton Lovelace - Director of Player Personnel (2nd Season), Kansas, 2020

Jake Silverman - Director of Program Development (1st Season), Cal State Fullerton, 2009

Danny Wheat - Athletic Trainer (21st Season), Texas, 1975

Zach Dechant - Assistant AD for Sports Science (17th Season), Missouri State, 2003

### 2025 TCU Baseball Overall Statistics for TCU (as of Feb 17, 2025) (All games Sorted by Batting avg)

Record: 4-0 Home: 0-0 Away: 4-0 Big 12: 0-0

Player	avg	gp-gs	ab	r	h	2b	3b	hr	rbi	tb	slg%	bb	hp	so g	gdp	ob%	sf	sh	sb-att	ро	а	e fld%
Cramer, Cole	.412	4-4	17	3	7	2	0	2	6	15	.882	2	0	5	0	.450	1	0	0-1	11	11	1 .957
Cadena, Isaac	.400	4-4	15	5	6	1	0	2	5	13	.867	5	1	3	1	.571	0	0	1-1	23	1	3 .889
Griffin, Colton	.300	3-3	10	3	3	0	0	0	0	3	.300	2	2	4	0	.500	0	0	2-3	2	3	1 .833
Brunson, Chase	.278	4-4	18	5	5	0	0	2	7	11	.611	1	0	4	0	.300	1	0	0-0	11	0	0 1.000
Franco, Noah	.231	4-4	13	3	3	1	0	2	4	10	.769	5	0	7	0	.444	0	0	0-0	3	0	0 1.000
Silva, Anthony	.143	4-3	14	1	2	1	0	0	1	3	.214	0	1	7	0	.200	0	0	0-0	5	8	2 .867
Strosnider, Sawyer	.143	4-3	14	1	2	0	0	0	1	2	.143	1	0	8	0	.200	0	0	0-0	2	0	0 1.000
			i								i											
Bowen, Karson	.500	4-2	8	3	4	1	1	1	4	10	1.250	1	0	2	0	.556	0	0	0-0	23	2	0 1.000
Bell, Jack	.286	3-1	7	2	2	1	0	1	4	6	.857	0	0	3	0	.286	0	0	0-0	2	5	0 1.000
Gamster, Preston	.250	2-2	8	0	2	1	0	0	0	3	.375	0	1	4	0	.333	0	0	0-0	2	1	0 1.000
Arthur, Jack	.250	2-1	4	3	1	1	0	0	0	2	.500	1	0	1	0	.400	0	0	1-1	0	0	0 .000
Traeger, Nolan	.143	2-2	7	2	1	0	0	1	1	4	.571	0	2	1	0	.333	0	0	0-0	19	4	0 1.000
Myers, Sam	.125	3-3	8	3	1	0	0	0	0	1	.125	4	1	2	1	.462	0	0	2-2	5	0	0 1.000
Sos, Camden	.000	1-0	0	0	0	0	0	0	0	0	.000	0	0	0	0	.000	0	0	0-0	2	0	0 1.000
Eaton, Cole	.000	2-0	0	0	0	0	0	0	0	0	.000	0	0	0	0	.000	0	0	0-1	0	0	0 .000
Totals	.273	4	143	34	39	9	1	11	33	83	.580	22	8	51	2	.394	2	0	6-9	111	42	7 .956
Opponents	.264	4	140	17	37	4	2	4	13	57	.407	11	8	45	4	.350	1	3	11-12	111	33	1 .993

LOB - Team (30), Opp (35). DPs turned - Team (5), Opp (2).

### (All games Sorted by Earned run avg)

Player	era	w-I	app gs	cg	sho	sv	ip	h	r	er	bb	so	2b	3b	hr I	o/avg	wp	hp	bk s	sfa s	sha_
LaPour, Tommy	0.00	1-0	1 1	0	0/0	0	6.0	6	0	0	1	5	0	0	0	.261	1	1	1	0	1
Sloan, Braeden	0.00	0-0	1 0	0	0/0	0	4.0	3	0	0	1	8	0	0	0	.200	1	0	0	0	0
Rodriguez, Louis	1.93	1-0	2 0	0	0/0	0	4.2	4	1	1	2	8	1	0	0	.267	0	0	0	0	0
Baumler, Trever	3.60	1-0	1 1	0	0/0	0	5.0	5	3	2	1	5	1	0	1	.250	0	1	0	0	0
Parker, Caedmon	6.23	0-0	1 1	0	0/0	0	4.1	5	4	3	3	5	1	1	1	.294	0	0	0	1	0
	1					i															
Eudy, Kade	0.00	0-0	2 0	0	0/0	1	2.0	0	0	0	0	2	0	0	0	.000	0	1	0	0	0
Bixby, Mason	0.00	0-0	1 0	0	0/0	0	2.0	1	1	0	1	4	0	0	0	.143	2	1	0	0	0
Feser, Cohen	0.00	0-0	1 0	0	0/0	0	1.0	1	1	0	0	2	0	0	0	.200	0	0	0	0	0
Stern, Nate	0.00	0-0	1 0	0	0/0	0	1.0	0	0	0	0	1	0	0	0	.000	0	0	0	0	0
Brassfield, Mason	4.50	1-0	2 0	0	0/0	0	2.0	2	1	1	0	1	0	0	0	.286	0	3	0	0	1
Shinn, Gianluca	6.75	0-0	1 0	0	0/0	0	1.1	2	1	1	0	1	0	0	0	.500	0	0	0	0	1
Smith, Kade	9.00	0-0	1 0	0	0/0	0	1.0	2	1	1	1	1	0	0	0	.500	0	1	0	0	0
James, Zach	13.50	0-0	1 1	0	0/0	0	2.2	6	4	4	1	2	1	1	2	.429	0	0	0	0	0
Totals	3.16	4-0	4 4	0	0/0	1	37.0	37	17	13	11	45	4	2	4	.264	4	8	1	1	3
Opponents	8.27	0-4	4 4	0	0/0	0	37.0	39	34	34	22	51	9	1	11	.273	5	8	1	2	0

SBA/ATT - Traeger, N (6-7), Bowen (5-5), LaPour (2-3), Sloan (2-2), Baumler (2-2), James (2-2), Rodriguez (1-1), Eudy (1-1), Parker (1-1).