TEXAS BASEBALL GAME NOTES 78)

2025 SCHEDULE (38-5)	, 19-2 SEC) G	AME	S 44-46 at #11	1 ARKA	NSA:	SIBA	٩UN	1-WA	LKEB	R STA	DIU	IML	FAYE	TTE	VILLE	. ARK
FEBRUARY (7-1)																
14 vs. Louisville^	L, 4-3 (10)											- 1				
15 vs. Ole Miss^	W, 10-0 (7)															
16 vs. #17 Oklahoma State^	W, 14-8															
18 HOUSTON	CANCELED										1	7				
21 DARTMOUTH	W, 4-3															
22 DARTMOUTH	W, 3-2															
23 DARTMOUTH	W, 4-1															
25 INCARNATE WORD	W, 6-0															
28 vs. Washington#	W, 10-9		#1 TEXAS LOI		NS				#1		κδΝ	عمعا	RAZ		ΔΟΚS	
MARCH (16-2)	••••	•••••				• • • • • • •	•••••	•••••								• • • • • • •
1 vs. Texas Tech#			CORD													
2 vs. Illinois#	W, 15-6 RA	NKIN	G D1BASEBALL				1	RANK	ING D	1BASI	EBAL	L				
4 A&M-CORPUS CHRISTI	W, 15-5 (8) HE	AD CO	DACH J	im Schloss	snagle	(Elon	'92)	HEAD	COA	СН			Dan Va	an Hoi	rn (Arka	ansas '
7 SANTA CLARA	W, 4-2 CA	REER	RECORD		60 (24 [.]	th sea	son)	CARE	ER RE	CORD			1,5	505-7	06 (37t	h seas
8 SANTA CLARA	W, 8-3 RF		@ TEXAS													
9 SANTA CLARA	W, 6-1	• • • • • •	• • • • • • • • • • • • • • • • • • • •													
11 UT ARLINGTON	W, 7-3															
14 at Mississippi State*	W, 8-7	E MAT	CHUP – Longtime co	onference	foes, T	exas a	nd	ITJU	ST ME	ANS N	MOR	E – Te	xas is (one of	fthree	progra
16 at Mississippi State*	VV, 5-5(7)		face off in its first se												en the	
16 at Mississippi State*	^{VV, 4-1} (7):100		e two sides first met in												anderb	
18 UTSA 21 #2 LSU*			easons as members o												orns' 19	
21 #2 LSU* 22 #2 LSU*			ginning in 1974. This v												confere	
22 #2 LSU* 23 #2 LSU*			st trip to Baum-Walk												pi Stat	
23 #2 LSU" 25 SAM HOUSTON			15 contests, Texas boa												C team	
			ne series.												ence ro	
28 at Missouri* 29 at Missouri*	W, 7-4														SU was	
29 at Missouri*		ORCH	ING START - In its in	augural ca	ampai	an un	der								March 1	
APRIL (15-2)			ch Jim Schlossnagle,												er Geo	
1 TEXAS STATE			irt in 21 years. The Lo												top-3 d	
4 #3 GEORGIA*			pest start to a season												2019. T	
5 #3 GEORGIA*			-4) in 2017. After ar												von all	
6 #3 GEORGIA*			Day, the Longhorns r						series							0010.
B HOUSTON CHRISTIAN			m Feb. 15 - March 1					then	501105	mole		y •				
11 at Kentucky*			arked the longest sinc					NFW	FRA	SAME	= STA		RD - 4	A 24-v	ear hea	ad coa
12 at Kentucky*	L, 5-4 (15) a ro	w in '	2010. Overall, Texas' f	five losses	have	come	by								ational	
13 at Kentucky*	W, 5-4 a c	mbir	ed 11 runs, dropping	three one	-run c	ontest	's								ge Wo	
15 UTRGV	W, 11-4	/1110111	ea i i i ans, aropping		- run e	0111001									ed only	
17 #8 AUBURN*	W, 3-2 TH	E EYE	S OF TEXAS ARE UP		- For	the th	ird								1911. S	
18 #8 AUBURN*	W 8-3 stra	ight v	veek, Texas checked i	n as the c	onsens		5 1								10 sea	
19 #8 AUBURN*		m in 1	he country. The Long	horns are		ad ac	tha								s 50 NC	
22 at Texas State	W, 14-11	toom	nationally in back-to			vooka	for					-			best of	
25 TEXAS A&M*	· lop		ime in three years. Tex												amer ra	
26 TEXAS A&M*	W 22		onsecutive weeks, as t												amer ra ches, ar	
27 TEXAS A&M*	W, 6-5	nne c	onsecutive weeks, as t o. 19, according to D1	Bacaball	UTIS D	egan	me		ng win 460 (.6				VISION	1 0000	cites, ar	nassir
29 PRAIRIE VIEW A&M	W, 11-2 ^{yea}	ı dt IV	0. 17, according to D1	DaseDall.				704-	+00 (.0	o i) re	cord	•				
MAY (0-0)																
1 at No. 11 Arkansas*	6 p.m. 🏼 🔊	FRIE	S vs. ARKANSAS)												
2 at No. 11 Arkansas*	7 p.m.		ALL-TIME SERIES	Texas lead	ds, 76-	39 L	AST	NEETIN	IG : Fe	b. 17.	2023	– Arl	kansas	won.	3-2	
3 at No. 11 Arkansas*	2 p.m.		AUSTIN Texas leads,													
5 LAMAR	6:30 p.m.		-													
9 FLORIDA*	6:30 p.m. 🎴	ROB	ABLE PITCHERS													
10 FLORIDA*	1 p.m.		Thursday – Texas RHI		ioiae (8-1 2	98 =	RAINS	Arkan	isas I L	-IP 7 -	ch Po	ot (5	3 4 5	0 FRA1	
11 FLORIDA*	1 p.m.		Friday – Texas LHP Lu													
15 at Oklahoma*	6:30 p.m.							TBA vs.			cuy		0.00	5, 4.0		
16 at Oklahoma*	6:30 p.m.						.,									
17 at Oklahoma*	2 p.m. 🏼 P	OTE	NTIAL STARTING	<u>g line</u> u	P											
All times Central Home games in BC	DLD *SEC Game Po	5. No	Name	GP-GS	AVG	AB	R	Н	2B	3B	HR	RBI	BB	SO	OPS	SB-A
^Globe Life Field #Las Vega	s Ballpark Dł		Ethan Mendoza	42-41	.353	167	44	59	7	3	5	31	28	30	.973	9-10
	C		Rylan Galvan	41-38			43	42	11	0	12	38	36	39	1.180	7-9
FOLLOW ALONG	SS		Jalin Flores	41-30		174	37	42	18	0	10	45	15	42	.889	4-5
	CI		Will Gasparino	43-43			37	40	12	2	12	45	22	42	.945	3-3
TV/STREAM: ESPN2/SEC Network		0		40-42									- LL			

TV/STREAM: ESPN2/SEC Network/SEC Network+ Karl Ravech & Kyle Peterson (Thursday & Friday) Brett Dolan & Troy Eklund (Saturday)

1B

3B

RF

LF

2B

С

С

INF

OF

OF

OF

OF

0

9

10 Kimble Schuessler

43 Tommy Farmer IV

24 Adrian Rodriguez

52 Cole Chamberlain

Easton Winfield

42 Oliver Service

35 Jaquae Stewart

55 Jonah Williams

44 Max Belyeu

37 Matt Scott II

Jayden Duplantier

31 Casey Borba

43-43

36-31

43-37

34-34

23-10

17-8

5-1

18-13

24-24

20-19

7-3

5-0

.327 171

.269

.302 129

.179 39 7 7 3 0 0 4 9

.147 34

.000. 3

.167 42

.358 95

.265 49 11 13 4 0

.462 13 3 6 0 0 0

.000 3

.241 112

134

37 56

16

25

9

1 0

5 7

22 34 7

0

36 10

39

5 2

0 0 0

15 0

7 1

9 0

0 0 0

2

32

21

0

5

3

6

8 29 21

1

7 17

1

1 8 5 20

0 0

0

0 0 2

0

1 6 22 14 27

21

14 23

11 14

0 2

6

16 24

2 4

0 3

34

46

13

15

.901

.913

.766

.919

.603

.576

.000

.586

1.107

.741

1.025

.250

3-5

2-2

5-10

11-12

3-6

0-0

0-0

0-0

3-6

1-1

2-2

0-0

RADIO: The Zone AM-1300/103.1 FM Craig Way & Keith Moreland

LIVE STATS: texas.statbroadcast.com

POSTGAME RECAP: texaslonghorns.com

NU	JMERICAL ROSTE	IERICAL ROSTER						ALPHABETICAL ROSTER			
#	NAME	POS.	<u>B/T</u>	HT.	WT.	YR.	HOMETOWN / HIGHSCHOOL // PREVIOUS SCHOOL	#	Name	Pos.	
0	Jayden Duplantier	INF/OF	R/R	6-0	195	Jr.	Humble, Texas / Summer Creek	44	Max Belyeu	OF	
1	Jalin Flores	INF	R/R	6-2	210	Jr.	San Antonio, Texas / Brandeis	11	Kade Bing	LHP	
4	Jason Flores	RHP	R/R	6-1	245	Fr.	Wylie, Texas / Naaman Forest	31	Casey Borba	INF	
5	Ethan Mendoza	INF	R/R	5-10	185	So	Bedford, Texas / Southlake Carroll // Arizona State	45	Thomas Burns	RHP	
6	Rylan Galvan	С	R/R	6-0	215	Jr.	Sinton, Texas / Sinton	52	Cole Chamberlain	C/INF	
7	Bryce Navarre	LHP	L/L	6-1	210	Fr.	Montgomery, Texas / Montgomery	57	Chance Covert II	LHP	
8	Will Gasparino	OF	R/R	6-6	225	So.	Los Angeles, Calif. / Harvard-Westlake	0	Jayden Duplantier	INF/OF	
9	Easton Winfield	OF	L/R	6-0	215	So.	Alvin, Texas / Alvin // Louisiana Monroe	88	André Duplantier I	I RHP	
10	Kimble Schuessler	C/INF	R/R	6-2	215	Gr.	Llano, Texas / Llano // Texas A&M	43	Tommy Farmer IV	OF	
11	Kade Bing	LHP	L/L	6-1	185	So.	West, Texas / West // McLennan	1	Jalin Flores	INF	
12	Jared Spencer	LHP	L/L	6-3	210	Sr.	Centreville, Mich. / Centreville // Indiana State	4	Jason Flores	RHP	
13	Ruger Riojas	RHP	R/R	6-0	192	Jr.	Wimberley, Texas / Wimberley // UTSA	6	Rylan Galvan	С	
15	Drew Rerick	RHP	R/R	6-5	250	Fr.	Fargo, N.D. / Fargo Davies	8	Will Gasparino	OF	
17	Easton Tumis	RHP	R/R	6-4	165	So.	Friendswood, Texas / Friendswood	38	Max Grubbs	RHP	
19	Donovan Jordan	OF	R/R	6-1	230	Fr.	Humble, Texas / Summer Creek	48	Hudson Hamilton	RHP	
24	Adrian Rodriguez	INF	S/B	6-2	210	Fr.	Flower Mound, Texas / Flower Mound	53	Luke Harrison	LHP	
27	Grayson Saunier	RHP	L/R	6-4	222	Jr.	Memphis, Tenn. / Collierville // Ole Miss	41	Cody Howard	RHP	
28	Ace Whitehead	LHP	L/L	5-11	208	Sr.	Lampasas, Texas / Lampasas	19	Donovan Jordan	OF	
29	Blake Peterson	OF	R/R	6-0	208	R-Fr.	Austin, Texas / Westlake	36	Carson Luna	INF	
31	Casey Borba	INF	R/R	6-1	210	So.	Santa Ana, Calif. / Orange Lutheran	33	Connor McCreery	RHP	
32	Aiden Moffett	RHP	R/R	6-3	230	Jr.	Mount Olive, Miss. / Taylorsville // LSU	5	Ethan Mendoza	INF	
33	Connor McCreery	RHP	R/R	6-6	238	Jr.	Williston Park, N.Y. / Saint Anthony's // South Carolina	34	Will Mercer	LHP	
34	Will Mercer	LHP	R/L	6-1	230	R-Sr.		32	Aiden Moffett	RHP	
35	Jaquae Stewart	INF	L/L	5-10	227	So.	Sinton, Texas / Sinton // Northwest Florida	7	Bryce Navarre	LHP	
36	Carson Luna	INF	R/R	6-1	187	Fr.	Houston, Texas / St. John's School	29	Blake Peterson	OF	
37	Matt Scott II	OF	R/R	6-4	210	Fr.	Spring, Texas / Klein Oak	15	Drew Rerick	RHP	
38	Max Grubbs	RHP	R/R	6-1	218	Jr.	Arlington, Texas / Martin	50	Sam Richardson	INF/OF	
41	Cody Howard	RHP	R/R	6-1	215	R-Jr.	The Woodlands, Texas / The Woodlands // Baylor	13	Ruger Riojas	RHP	
42	Oliver Service	С	R/R	6-0	208	So.	Detroit, Mich. / University Liggett	24	Adrian Rodriguez	INF	
43	Tommy Farmer IV	OF	R/R	6-3	208	So.	Santa Monica, Calif. / Oaks Christian	27	Grayson Saunier	RHP	
44	Max Belyeu	OF	L/R	6-2	215	Jr.	Aledo, Texas / Aledo	10	Kimble Schuessler	C/INF	
45	Thomas Burns	RHP	R/R	6-3	230	So.	Hortonville, Wisc. / Hortonville // Arizona State	37	Matthew Scott II	OF	
46	Ethan Walker	LHP	L/L	6-0	207	R-So.	Ashburn, Va. / Broad Run // Walters State	42	Oliver Service	С	
48	Hudson Hamilton	RHP	R/R	6-1	225	So.	Spring, Texas / Grand Oaks	12	Jared Spencer	LHP	
50	Sam Richardson	INF/OF	R/R	6-1	215		Senatobia, Miss. / Lewisburg	35	Jaquae Stewart	INF	
52	Cole Chamberlain	C/IF	L/R	6-2	215	Fr.	Novato, Calif. / San Marin	17	Easton Tumis	RHP	
53	Luke Harrison	LHP	L/L	6-2	215	R-Jr.	Friendswood, Texas / Lutheran South Academy	99	Dylan Volantis	LHP	
55	Jonah Williams	OF/LHP	L/L	6-3	200	Fr.	Galveston, Texas / Ball	46	Ethan Walker	LHP	
57	Chance Covert II	LHP	L/L	6-2	213		Austin, Texas / Westlake	28	Ace Whitehead	LHP	
88	André Duplantier II	RHP	R/R	6-2		R-Sr.		55	Jonah Williams	OF/LHP	
99	Dylan Volantis	LHP	L/L	6-6	212		Thousand Oaks, Calif. / Westlake	9	Easton Winfield	OF	
99	Dylan volantis	LHP	L/L	0-0	212	⊢r.	i nousand Oaks, Calif. / Westlake	7	Laston winnerd	0	

COACHING STAFF
22 Jim Schlossnagle Head Coach
39 Nolan CainAssociate Head Coach
40 Max WeinerAssistant Coach
2 Troy TulowitzkiAssistant Coach
77 Michael Cantu Student Assistant Coach
Drew Bishop Dir. of Baseball Operations
Chuck BoxDir. of Program Development
Gehrig Mosiello Dir. of Player Development
Matt CouchAthletic Performance
Sam Myers Athletic Trainer
Sami Fuhrmann Sports Dietitian
Josh WhiteCommunications

ROSTER BREAKDOWN Position Starters Returning/Lost: 5/4 Pitching Returning/Lost: 8/12 Letterwinners Returning/Lost: 14/13 Newcomers: 23 (12 freshmen / 11 transfers)

COACH BREAKDOWN

First Base Coach: Michael Cantu Third Base Coach: Nolan Cain Mound Visits: Max Weiner Pitching Changes: Jim Schlossnagle

PRONUNCIATION GUIDE

<u>r nui</u>	
0	Jayden DuplantierDoo-PLAN-tee-ay
2	Troy Tulowitzki too-low-WIT-ski
6	Rylan Galvangal-VAHN
7	Bryce Navarrenuh-VAAR
10	Kimble SchuesslerSHOO-sler
13	Ruger Riojas ROO-grr ree-OH-hahss
15	Drew Rerick RARE-rick
17	Easton TumisTOO-miss
22	Jim SchlossnagleSHLOSS-nay-gull
27	Grayson SaunierSAWN-yay
35	Jaquae Stewartjuh-KWAY
40	Max Weiner wee-NER
44	Max Belyeubuh-LOO
88	Andre Duplantier IIDoo-PLAN-tee-ay
99	Dylan Volantis vuh-LAN-tiss



HEAD COACH CHLOSSNAGLE <mark>22</mark>

FULL NAME James Mark Schlossnagle DATE OF BIRTH August 12, 1970 HOMETOWN Hagerstown, Maryland

HIGH SCHOOL Smithsburg High School ALMA MATER Elon University, 1992 (B.A. Physical Education)

DATE ANNOUNCED AS HEAD COACH June 25, 2024

New Orleans, 1995 (M.S. Human Performance/Health Promotion)

@CoachSchloss

Jim Schlossnagle, one of the nation's premier baseball coaches who took programs at Texas A&M and TCU to historic heights over the last 21 years, has been named head coach at The University of Texas, UT Vice President and Lois and Richard Folger Athletics Director Chris Del Conte announced. A 23-year head coaching veteran who was twice named National Coach of the Year and led his team to the College World Series seven times, he becomes just the sixth Longhorn head baseball coach since 1911 (with the exception of the war years of 1943-45 when assistant football coach Blair Cherry was at the helm). He is the 14th head coach in 123 years of Texas Baseball.

During his combined 21-year tenure as head coach at TCU (2004-21) and Texas A&M (2022-24), Schlossnagle has led his teams to the CWS in six of the last 10 seasons. That includes trips to Omaha in two of the last three seasons with the Aggies, including earning A&M's first-ever spot in the championship series this year. His six CWS appearances in the last 10 seasons are tied for the most of any coach (Kevin O'Sullivan, Florida), while his 50 (50-22/.694) NCAA Tournament wins during that stretch are the best of any coach. The programs he has built make it even more impressive as his six wins in two CWS appearances at Texas A&M tripled the Aggies' all-time total of two CWS victories in the history of the program. Meanwhile at TCU, five of the Horned Frogs' six CWS appearances came under Schlossnagle, and he led them to the final four at the CWS four times (2010, 2015, 2016 and 2017), the furthest that program has ever advanced. All totaled, his squads have been to the CWS seven times (all in the last 14 years), at least the final four on five occasions, and in 23 years as a head coach, his teams have earned NCAA Tournament bids 20 times. The resurgences of his programs all began in his first head coaching job at UNLV, where he led a struggling Rebels program to a Mountain West Conference Championship (regular season & tourney) and back to the NCAA Tournament in just his second year in 2003.

"Everywhere Coach Schlossnagle has been he's built winners at the highest level, had a first-class program in every way and is an absolutely perfect fit to lead our baseball program," said Kevin Eltife, Chairman of the UT System Board of Regents. "He had a historic run at TCU, took Texas A&M to heights they'd never seen, and the way he develops his players and works with his coaches and team is really something special. I couldn't be more excited to watch him work his magic on the Forty Acres."

Schlossnagle's Texas A&M program reached historic levels in short order, leading the Aggies to the CWS his first year (2022) and again in 2024. What he did on the biggest stage for Texas A&M was significant, posting a 6-4 record in the two CWS appearances for a program that had just two CWS wins in its history. Before he arrived, the Aggies had six CWS appearances in program history with the most recent coming in 2017. The Aggies' 53 wins in 2024 were tied for the second-most in school history. He took the Aggies to their best-ever NCAA runner-up finish with his patented squad built around outstanding pitching (fourth-best nationally in ERA at 3.86/nation-leading 12 shutouts/school-record 715 strikeouts), great fielding, reliable big bats (fourth-best nationally in home runs with 136) and clutch hitting. And they overcame a rash of injuries, adversity and challenges while still managing to advance to the CWS championship series. The Aggies outscored their CWS opponents 14-3 in the first three games to earn their spot in the championship series before dropping a closely contested series to No. 1-seed Tennessee, 2-1, including a 6-5 deciding final game. A&M had an all-time program-best five players earn All-America honors on the year, catcher Jackson Appel; outfielders Braden Montgomery and Jace LaViolette; reliever Evan Aschenbeck and starter Ryan Prager.

"What a home run hire," said Jay Hartzell, UT President. "Coach Schlossnagle is the best in the business, his long list of accomplishments is incredible, and his track record of building great programs is well documented. We are the premier baseball program in the country with legendary coaches, our six national championships and record 38 College World Series appearances, so it's certainly fitting that we hired a coach of his caliber to lead us. We're looking forward to great days ahead with Coach Schloss leading our Longhorns."

In Schlossnagle's three seasons in College Station, the Aggies' rise to dom-

PLAYING CAREER

1986-89

COACHING CAREER

Elon

1990-92	Elon	Assistant Coach
1993	Clemson	Assistant Coach
1994-2001	Tulane	Associate Head Coach
2002-03	UNLV	Head Coach
2004-21	TCU	Head Coach
2022-24	Texas A&M	Head Coach
2025-present	Texas	Head Coach

YEAR-BY-YEAR COACHING RECORD

	AK-DI-IEA	N COAC	I III NC		,	
Yr.	School	Record	Pct.	Conf.	Pct.	Postseason
2002	UNLV	30-30	.500	13-17 (5 th)	.433	-
2003	UNLV	47-17	.734	24-6 (1 st)	.800	Regional
2004	TCU	39-26	.600	19-11 (T4 th)	.633	Regional
2005	TCU	41-20	.672	20-10 (T2 nd)	.667	Regional
2006	TCU	39-23	.629	17-5 (1 st)	.772	Regional
2007	TCU	48-14	.774	20-3 (1 st)	.870	Regional
2008	TCU	44-19	.698	19-5 (1 st)	.792	Regional
2009	TCU	40-18	.690	15-5 (1 st)	.750	Super Regional
2010	TCU	54-14	.794	19-5 (1 st)	.792	World Series
2011	TCU	43-19	.694	20-3 (1 st)	.870	Regional
2012	TCU	40-22	.645	18-6 (T1 st)	.750	Super Regional
2013	TCU	29-28	.509	12-12 (T6 th)	.500	
2014	TCU	48-18	.727	17-7 (2 nd)	.708	World Series
2015	TCU	51-15	.773	18-5 (1 st)	.783	World Series
2016	TCU	49-18	.731	15-9 (3 rd)	.625	World Series
2017	TCU	50-18	.735	16-8 (T1 st)	.666	World Series
2018	TCU	33-23	.589	10-13 (6 th)	.435	-
2019	TCU	34-28	.548	11-13 (T6 th)	.458	Regional
2020	TCU	11-4	.733	-	-	Canceled
2021	TCU	41-19	.683	17-7 (1 st)	.708	Regional
2022	Texas A&M	44-20	.688	19-11 (1 st)	.633	World Series
2023	Texas A&M	38-27	.585	14-16 (5 th)	.466	Regional
2024	Texas A&M	53-15	.779	19-11 (2 nd)	.633	World Series
2025	Texas	38-5	.884	19-2 (1 st)	.905	-
Total	24 seasons	984-460	.681	391-190	.673	

inance was marked by winning nearly 70 percent (135-62) of their games under his leadership. And the success was immediate as Texas A&M went 44-20 and advanced to the CWS in his first year at the helm in 2022. The Aggies were one of the final four teams remaining that year and won their first games in Omaha in 20 years (since 1993) that season. That was the first A&M squad to reach the final four in Omaha, and he matched the total number of CWS wins in program history in just year one. Texas A&M also won the SEC Western Division title with a 19-11 mark with Jacob Palisch and Dylan Rock earning All-America recognition, and Micah Dallas, Joseph Menefee and Rock getting selected in the MLB Draft.

Schlossnagle's Aggies followed a trip to Omaha in his first season by pushing to the title games of both the SEC Tournament and the Stanford Regional in year two, finishing with a 38-27 mark.

Before his move to College Station, Schlossnagle built one of college baseball's elite programs during his 18 years at TCU. He guided the Horned Frogs to the CWS five times, making their Omaha debut in 2010 and adding four consecutive CWS trips from 2014-17. TCU was one of just three schools to earn five trips to Omaha in a 10-year stretch (2010-19). The Horned Frogs posted an 11-10 CWS mark, including being one of the last four teams standing in 2010, 2016 and 2017. He left Fort Worth as TCU's all-time winningest coach with a 734-346 (.680) record. It was a dramatic turnaround for the Frogs, as prior to his arrival, TCU had made just two NCAA Tournament appearances. He responded by guiding the team to 15 tournaments, including nine consecutive NCAA postseasons from 2004-12. The success included all seven of TCU's NCAA regional titles, which began in 2009.

Schlossnagle navigated TCU to success in three different conferences, claiming 19 total conference titles between the Big 12, Mountain West and Conference USA with 10 in the regular season (7 MWC/3 Big 12) and nine in tournaments (2 C-USA/4 MWC/3 Big 12). The Horned Frogs claimed tournament titles in their last two seasons in Conference USA, entering the 2004 tournament as the number four seed before surging to the crown, then repeating as the postseason champs in 2005. They proceeded to win both the regular season and postseason championships in each of their first three years in the Mountain West. They left the Mountain West after the 2012 season with 11 league titles (7 regular season/4 tournament). Schlossnagle wasted little time in the move to the Big 12, finishing second in the regular season, winning the postseason tourney and advancing to the CWS in year two. He topped his time in Fort Worth by sweeping the Big 12 regular season and tournament championships in his final year in 2021. All totaled, TCU won six Big 12 Championships under his leadership, the 2015, '17 and '21 regular-season crowns and the 2014, '16 and '21 tournament titles. That nearly tripled the all-time conference title total TCU won prior to his arrival of seven, all of which came in the Southwest Conference (1933, 1956, 1963, 1966, 1967, 1972, 1994), before he took over and led them to their first league title in 11 years in just year one (2004).

Additionally, Schlossnagle taking over at Texas reunites him with Del Conte, who was TCU's athletics director for eight seasons (2010-17) of his tenure as the Horned Frogs' baseball coach. During their time teaming up together, TCU advanced to the CWS five times and won four Big 12 Championships (2 regular season/2 tourneys). That memorable run was one for the record books as TCU had earned an NCAA Tournament berth just twice (1956, 1994) and won just one NCAA Tournament game before Schlossnagle arrived.

"What a great day it is to be a Longhorn," said Del Conte. "We are absolutely thrilled to have Coach Schlossnagle joining our Longhorn Family, and like everything we do, we couldn't have made this happen without the incredible leadership in our chairman of the board of regents and our president. Chairman Eltife and President Hartzell are a critical piece in every decision we make, they are such great friends and counsel, and together help us make great days like today happen for Longhorn Nation. I can't thank them enough."

"I've known Coach Schlossnagle for a long time, and there's no better coach, program builder, and leader in the game, and the best part is he's an even better person," Del Conte added. "When we were looking for our next baseball coach, we knew Schloss would be the perfect choice, and we are beyond thrilled that he's joining our Longhorn family. He's a guy who obviously knows our state so well, is very familiar with our program's rich and proud history and everything Texas Baseball is all about, and absolutely checks all the boxes for this critical position. He really understands every level of building a team, develops and gets the best out of his players and coaches, recruits with the best of them and is totally dialed into the holistic growth of the student-athletes in his program. Our players, our staff, the UT community and Longhorn Nation will absolutely love him. I can't wait to get him started and for everyone to have a chance to meet him. The future of our program is in great hands, and I'm so excited to have Coach Schloss joining our elite group of coaches as we prepare to head into the Southeastern Conference."

Schlossnagle's ability to turn programs' fortunes around, and in quick fashion, was evident from his first head coaching job at UNLV. He took over a Rebels program in 2002 that had six losing campaigns in the nine years prior to his arrival, never won a MWC Championship, and had not been to an NCAA Tournament in six seasons (since 1996). In his first season, he guided them to the semifinals of the conference tournament as a 5 seed, and by the end of his second and final season, he led a high-scoring UNLV squad that posted a 47-17 record, won the MWC regular season and tournament championships, and advanced to the NCAA Tournament.

The Hagerstown, Maryland native has enjoyed tremendous success during his 23-year career as a head coach at Texas A&M, TCU and UNLV, amassing an 946-455 (.675) mark. Schlossnagle is just the fourth coach to win multiple CWS games at different programs, joining Longhorn Legend Augie Garrido, Larry Cochell, and Andy Lopez. He is also one of just 11 coaches to win a game in the CWS as skipper of multiple programs.

A leader in his sport on the collegiate level, Schlossnagle served as president of the American Baseball Coaches Association (ABCA) in 2023. He has been an ABCA member for 33 years and has consistently been involved in advancing the profession. Elected to the ABCA board in 2017, he is integral in shaping the association's legislative efforts and crafting the agenda for each year's convention. He served as the ABCA's Division I chairman in 2018, and in 2019, he began a string of four one-year stints as vice president, capped off by serving as president in 2023.

The Schlossnagle coaching tree has been extremely fruitful, as well. Eight NCAA Division I baseball coaches during the 2024 season sharpened their craft under his tutelage, including Derek Matlock (UTRGV), Randy Mazey (West Virginia), Bill Mosiello (Ohio State), Kirk Saarloos (TCU), Ryan Shotzberger (UIW), Steven Trout (Texas State), Tony Vitello (Tennessee) and Todd Whitting (Houston).

Schlossnagle earned national recognition for his efforts, being named National Coach of the Year by the National Collegiate Baseball Writers Association in 2010 and Baseball America in 2016. He also served a stint as the USA Baseball Collegiate National Team head coach in 2013 and as a Team USA assistant coach in 2016.

He has been recognized as a conference coach of the year on eight occasions as well, earning Mountain West honors in 2003 and 2006-11, and Big 12 recognition in 2015.


TCU players enjoyed MLB success during his 21 years there, including a school-record nine players drafted in 2019, highlighted by Nick Lodolo picked by the Cincinnati Reds with the No. 7 overall pick, the highest in school history. Sixteen players mentored by Schlossnagle have appeared in the Major Leagues since 2008, including 2015 NL Cy Young Award winner Jake Arrieta and three-time MLB All-Star Matt Carpenter.

Before life as a head coach, he spent eight years as associate head coach and recruiting coordinator at Tulane. He was an integral part of the Green Wave's success, helping Tulane to six NCAA Regional appearances during his tenure. He served as the Green Wave's recruiting coordinator for his last five years and garnered three nationally-ranked recruiting classes, which helped produce two 48-win seasons and a No. 1 NCAA Regional seed.

In 1993, he served as the pitching coach at Clemson. The Tigers finished that campaign with a 45-20 record, an Atlantic Coast Conference Championship and a third-place finish in the NCAA Midwest Regional. Seven members of that pitching staff were drafted.

After graduation, his coaching career began with three seasons as an assistant at Elon College (N.C.) where he helped lead his alma mater to a 99-41 mark, picking up two South Atlantic Conference Championships, one District 26 title and one regional appearance.

As a player, he was a pitcher on the 1989 Elon squad that finished 39-7 and appeared in the NAIA World Series. He graduated magna cum laude from Elon with a bachelor's degree in physical education in 1992 and earned a Master of Education degree in human performance and health promotion from the University of New Orleans in 1995. He has a son, Jackson Lambert, and a daughter, Kathleen Grace.



105			
SEC	PCT.	OVERALL	PCT.
19-2	.905	38-5	.884
14-7	.667	37-9	.804
14-7	.667	37-9	.804
13-8	.619	36-9	.800
12-9	.571	35-10	.778
12-9	.571	36-11	.766
12-9	.571	32-13	.711
12-9	.571	32-13	.711
11-10	.524	31-14	.689
11-10	.524	30-13	.698
10-11	.476	25-17	.595
8-13	.381	30-16	.652
8-13	.381	25-19	.568
e 7-14	.333	26-19	.578
5-16	.238	26-20	.565
0-21	.000	13-31	.295
	SEC 14-7 14-7 13-8 12-9 12-9 12-9 12-9 11-10 11-10 11-10 8-13 8-13 8-13 e 7-14 5-16	SEC PCT. 19-2 .905 14-7 .667 13-8 .619 12-9 .571 12-9 .571 12-9 .571 12-9 .571 12-9 .571 12-9 .571 10-10 .524 10-11 .476 8-13 .381 \$-7.14 .333 5-16 .238	SEC PCT. OVERALL 19-2 .905 38-5 14-7 .667 37-9 13-8 .619 36-9 12-9 .571 35-10 12-9 .571 36-11 12-9 .571 32-13 12-9 .571 32-13 12-9 .571 32-13 12-9 .571 32-13 11-10 .524 31-14 11-10 .524 30-13 10-11 .476 25-17 8-13 .381 30-16 8-13 .381 25-19 2-7-14 .333 26-19 5-16 .238 26-20

QUICK FACTS

SEC STANDINGS

	UNIVERSITY	& ATHLETICS
--	------------	------------------------

SCHOOLThe University of Tex	xas
CITY, STATE Austin,	ТΧ
FOUNDED18	83
ENROLLMENT	73
NICKNAMELongho	rns
SCHOOL COLORS Burnt Orange(Pantone 7585) & W	hite
HOME FIELD (CAPACITY)UFCU Disch-Falk Field (7,3	73)
SURFACE Field1	urf
DIMENSIONS LF-340', CF-400', RF-325', LCF-370', RCF-3	65′
AFFILIATIONNCAA Divisio	on l
CONFERENCES	EC
INTERIM PRESIDENTJim Da	vis
VICE PRESIDENT & ATHLETICS DIRECTOR Chris Del Co	nte

BASEBALL HISTORY

FIRST YEAR OF BASEBALL
All-Time Collegiate Record 3,642-1299-28 (.736
All-Time Overall Record
All-Time Conference Record1,495-592-13 (.715
NATIONAL CHAMPIONSHIPS
COLLEGE WORLD SERIES APPEARANCES/LAST38/202
SUPER REGIONAL APPEARANCES/LAST 13/2023
NCAA REGIONAL APPEARANCES/LAST 61/2024
TOTAL NCAA TOURNAMENT APPEARANCES 6

COACHES & SUPPORT STAFF

HEAD COACH	Jim Schlossnagle
ALMA MATER, YEAR	0
RECORD AT TEXAS/YEARS	38-5 (.884)/first Season
CAREER RECORD/YEARS 984	4-460 (.681)/24th season
ASSOCIATE HEAD COACH	Nolan Cain
ALMA MATER, YEAR	LSU '09
ASSISTANT COACH	Max Weiner
ALMA MATER, YEAR	
ASSISTANT COACH	Troy Tulowitzki
ALMA MATER, YEAR	Long Beach State '06
STUDENT ASSISTANT COAC	HMichael Cantu
DIR. OF BASEBALL OPERATION	ONS Drew Bishop
DIR. OF PROGRAM DEVELO	PMENT Chuck Box
DIR. OF PLAYER DEVELOPM	ENTGehrig Mosiello
ATHLETIC PERFORMANCE	Matt Couch
ATHLETIC TRAINER	Sam Myers
SPORTS DIETITIAN	Sami Fuhrmann

2025 PREVIEW

ZVZJ PREVIEW
2024 RECORD
2024 BIG 12 RECORD20-10
POSITION STARTERS RETURNING/LOST5/4
PITCHERS RETURNING/LOST
LETTERMEN RETURNING/LOST14/13
NEWCOMERS

LONGHORNS NOTES

OOH, BARRACUDA - After splitting time behind the plate a year ago, Rylan Galvan has solidified himself as Texas' everyday catcher in 2025. Among SEC hitters, Galvan ranks fourth in OPS (1.180), sixth in slugging (.695) and on-base percentage (.485), while checking in seventh in walks (36). The junior tallied 12 home runs in his first 114 at-bats, matching his total from his first two seasons combined. Galvan is averaging a homer once every 10.7 at-bats. The 6-foot, 215-pound backstop posted a 32-game on-base streak from Feb. 25 to April 25, notching a team-high .366 average and 12 blasts across that stretch. In the Longhorns' sweep of No. 3 Georgia, Galvan punctuated the series with a walk-off solo shot to lift the Longhorns to a 4-3 victory. His game-winning swing marked Texas' first walk-off homer since Garret Guillemette on March 26, 2023.

HUM YOU, DV – Left-hander Dylan Volantis has made a name for himself in his freshman campaign. The 6-foot-6, 212-pound hurler's 0.98 ERA leads all SEC hurlers (min. 35 inn.). Volantis has yielded only four earned runs in 36 2/3 innings. The Thousand Oaks, Calif., native has notched a 3-0 ledger with 11 saves, which sits fourth nationally. Over his last 16 outings, Volantis has allowed just two earned runs across 34 2/3 innings. In league play, the rookie has allowed one tally over 21 2/3 frames. Volantis has posted a 1-0 mark with 10 saves, while issuing only three walks and 36 strikeouts across his first 13 SEC appearances. He has been named SEC Freshman of the Week twice since March 24.

WELCOME HOME, DOZA – A lifelong Longhorn fan, second baseman Ethan Mendoza transferred to The Forty Acres after one season at Arizona State. In his first campaign in burnt orange, Mendoza has totaled a .353/.452/.521 slash line. Heading into the series, Mendoza paces Texas in average, runs (44), hits (59), triples (3) and multi-hit performances (21). The 5-foot-10, 185-pound second baseman homered four times in his first 34 at-bats, after hammering only three blasts in 203 at-bats a year ago. Prior to the Longhorns' series against then-No. 2 LSU, Mendoza strung together a 14-game hitting streak, mounting nine multi-hit efforts along the way. During that run, the sophomore hit a team-high .456 with four homers and 15 RBI.

SUPER MAX – One year after emerging as the Longhorns' ace, right-handed pitcher Max Grubbs has shifted into a key bullpen arm for Texas. In 2024, Grubbs made 18 appearances, earning 12 starts in an All-Big 12 Honorable Mention worthy campaign. Across his first 15 outings this season, Grubbs has allowed only six earned runs over 38 2/3 innings. The junior's 1.40 ERA is third among all SEC hurlers (min. 35 inn.), trailing only teammate Dylan Volantis (0.98) and LSU's Zac Cowan (1.13). Grubbs has limited opposing hitters to a .213 average, recording a 6-0 ledger and five saves.

ALL GAS, NO BRAKES – Sophomore Will Gasparino has blossomed into a force to be reckoned with for the Longhorns. Through 43 contests, the 6-foot-6, 225-pound slugger is batting .268 with a co-teambest 12 homers and 45 RBI. During Texas' 4-0 week against Sam Houston and Missouri, the center fielder registered a .533/.588/1.600 slash line, leaving the yard in three of the four wins. In the series opener at Missouri on March 28, Gasparino socked a pair of three-run blasts and drove in eight runs, becoming just the fourth Longhorn with eight RBI in a game since 2008, matching Brandon Belt (2008), Porter Brown (2023) and Eric Kennedy (2023). Following his historic week, Gasparino was named SEC Player of the Week on March 31 and the Dick Howser Trophy National Co-Hitter of the Week on April 1. He registered a 34-game on-base streak from February 28 to April 26. Over that stretch, Gasparino hit nine homers. SWISS ARMY KNIFE – Right-hander Ruger Riojas' glove says it perfectly: 'SAY WHEN.' Riojas – who joined the program after two years at UTSA – has done a little bit of everything for the Longhorns on the mound. Overall, the 6-foot, 192-pound hurler is 8-1 with a 2.98 ERA over 14 appearances, including six starts. As of April 30, Riojas is tied for sixth nationally in wins. In his six starting nods, the Wimberley, Texas, native has notched a 2.38 ERA across 34 innings. At Missouri, Riojas pitched a career-long seven shutout frames. He faced one batter over the minimum, retiring 16 of the first 17 Tigers. On March 31, he was tabbed SEC Co-Pitcher of the Week.

MUSTACHE YOU A QUESTION – After only making two starts across his first three years at Texas, redshirt junior Luke Harrison has become a stalwart for the Longhorns in the rotation. As a freshman in 2022, Harrison made a team-high 32 appearances, registering a 3.06 ERA and two saves. Over the next two seasons, the left-hander would only pitch in 13 games, missing the 2023 campaign due to injury. This year, Harrison has posted a 4-0 ledger and a 2.81 ERA. As of April 30, the 6-foot-2, 215-pound hurler sits fourth in the SEC in ERA (min. 1.0 IP/G). In 2025, Texas is 10-1 when Harrison draws the start, with its lone loss coming in a 15-inning affair at Kentucky on April 12.

SCHUESS IS LOOSE - Despite growing up an Aggie fan and spending his first year at Texas A&M, graduate student Kimble Schuessler bleeds burnt orange. After playing just three games for the rivals from College Station, Schuessler has become a constant presence in the Longhorns' lineup since 2022. The 6-foot-2, 215-pound slugger has totaled at least a .323 average in all three of his seasons at Texas. As a full-time starter last year, Schuessler mounted a .343/.420/.601 slash line, posting the second-best average on the club. Following a slow start to his final go-around in college baseball, Schuessler has become one of the hottest hitters for the Longhorns as of late. This year, all six of his home runs have come since March 28, highlighted by SEC Co-Player of the Week honors on April 21. Against UTRGV and No. 8 Auburn, Schuessler reached safely in 13 of his 17 plate appearances. As part of his career-week, the first baseman notched a two-homer, eight-RBI performance in Texas' 14-2 run-rule win over the Tigers. Schuessler became just the fifth Longhorn with eight RBI in a game since 2008. Heading into the weekend, the Llano, Texas, native is tied for the fourth-most doubles (15) among all SEC hitters. Over Texas' 10game winning streak, Schuessler is batting .500 with three home runs and 15 RBI.

NEW KID ON THE BLOCK – Third baseman Adrian Rodriguez has burst onto the college baseball scene. Rodriguez left the yard in two of his first three career games, highlighted by a go-ahead solo shot against Louisville in the 10th inning on Opening Day. The 6-foot-2, 210-pound switch hitter began his freshman campaign with an 11-game on-base streak, posting a .404 average over that stretch. At the Las Vegas Classic, Rodriguez was the lone rookie tabbed to the All-Tournament Team.

GOING WITH THE FLO – A consensus All-American a year ago, Jalin Flores cemented himself as one of the best shortstops nationally. Flores paced the Longhorns in doubles (22), RBI (56) and hit by pitches (10), while also tying for the club lead in homers (18), total bases (158), multi-hit games (26). In 2025, Flores ranks second in the SEC in doubles (18), trailing only Florida's Colby Shelton (19). The 6-foot-2, 210-pound slugger is tied for the seventh-most career home runs (32) in program history, matching Danny Peoples (1994-96). Throughout his time at Texas, Flores has had a flair for the dramatic, tallying five grand slams, including the go-ahead shot in the ninth inning at Texas State on April 22.

SEC PRESEASON POLL

1. Texas A&M (10) – 228 2. Tennessee (1) – 215 3. Arkansas (3) – 214 4. LSU (1) - 204 5. Florida (1) – 183 6. Georgia – 165 7. Vanderbilt – 156 8. Texas – 146 9. Mississippi State – 112 10. Kentucky – 102 11. Oklahoma – 101 12. Auburn – 100 13. Alabama – 98 14. South Carolina – 61 15. Ole Miss – 60 16. Missouri – 31

HONORS & RANKINGS

MIDSEASON WATCH LISTS

JALIN FLORES Brooks Walla	ce Award
RYLAN GALVANBuster Posey Catcher of the Y	ear Award
MAX GRUBBS National Pitcher of the Ye	ar Award
MAX GRUBBSStopper of the Ye	ar Award
DYLAN VOLANTIS National Pitcher of the Ye	ar Award
DYLAN VOLANTISStopper of the Ye	ar Award

MIDSEASON D1BASEBALL POSITION RANKINGS

RYLAN GALVAN	No. 4 Catcher
MAX BELYEU	No. 4 Outfielder
ETHAN MENDOZA	No. 7 Second Baseman
DYLAN VOLANTIS	No. 9 Relief Pitcher
JALIN FLORES	No. 16 Shortstop
MAX GRUBBS	No. 18 Relief Pitcher
RUGER RIOJAS	No. 21 Relief Pitcher
JARED SPENCER	No. 23 Starting Pitcher
ADRIAN RODRIGUEZ	No. 41 Third Baseman

PRESEASON ALL-AMERICANS

MAX BELYEU First Team, Perfect Game
Second Team, Baseball America
Second Team, NCBWA
Third Team, D1Baseball
JALIN FLORES First Team, NCBWA
First Team, Perfect Game
Third Team, D1Baseball
RUGER RIOJAS Second Team, NCBWA

PRESEASON ALL-SEC

MAX BELYEU	First Team
RYLAN GALVAN	econd Team

PERFECT GAME CLASS RANKINGS

FRESHMENDrew Rerick, No. 22
Adrian Rodriguez, No. 30
Jason Flores, No. 37
Dylan Volantis, No. 64
SOPHOMORES Will Gasparino, No. 11
Easton Winfield, No. 36
JUNIORS Max Belyeu, No. 18
Aiden Moffett, No. 70
Jalin Flores, No. 80
SENIORSJared Spencer, No. 4
Kimble Schuessler, No. 26

D1BASEBALL TOP SEC PROSPECTS

2025 DRAFT	Max Belyeu, No. 7
	Jalin Flores, No. 17
	Jared Spencer, No. 53
	Aiden Moffett, No. 92
2026 DRAFT	Will Gasparino, No. 7
	Easton Winfield, No. 15
	Kade Bing, No. 41
IMPACT FRESHMEN	Adrian Rodriguez, No. 24
	Jason Flores, No. 26
	Dylan Volantis, No. 37
	Cole Chamberlain, No. 48

LONGHORNS NOTES

LONG HAIR, DON'T CARE – Jared Spencer was selected in the 14th round of the 2024 MLB First-Year Player Draft by the Philadelphia Phillies, but elected to transfer to Texas instead. Despite making 59 appearances in three years at Indiana State, Spencer arrived on The Forty Acres with only 11 collegiate starts under his belt. As the Longhorns' ace, the 6-foot-3, 210-pound lefty has staked his claim as one of the top arms in the SEC. Against then-No. 3 Georgia, he struck out a career-high 11 batters in the longest outing during his time as a collegian, tossing 7 2/3 innings. Spencer limited the Bulldogs to a season-low one run on two hits in a 111-pitch effort, becoming the first Longhorn to pitch into the eighth this year.

MAX POWER – Junior Max Belyeu entered 2025 as one of the most prolific hitters in the country. Belyeu brings his big bat back to the heart of Texas' lineup after pacing the club in slugging (.667), OPS (1.090) and multi-RBI performances (15), while matching the team lead in home runs (18). The outfielder totaled a .329 average and drove in 53 RBI, earning Big 12 Player of the Year honors last season. This year, Belyeu has reached safely in 23 of his 24 games played, slashing .358/.465/.642 with six homers and 22 RBI. The 2024 Second Team All-American has been sidelined with a thumb injury since March 29.

PATIENCE IS A VIRTUE – Throughout his time as a head coach, Jim Schlossnagle's teams have been touted as some of the best offensive units nationally. At the forefront of their approach, Schlossnagle's clubs have been known for working lengthy at-bats. Over the last four full seasons, Schlossnagle's squad has led the country in pitches per plate appearance. As of April 30, Texas (4.7) paces the nation in that category, checking in ahead of Notre Dame (4.07), and Jacksonville State (4.06).

DOMINATE THE ZONE – Under first-year pitching coach Max Weiner, the Longhorns have adopted the identity of 'Dominate the Zone.' Weiner puts an emphasis on overall strike percentage, winning the 0-0 and 1-1 counts, and maximizing strikeout-to-walk ratio. Across its first 43 games, Texas has thrown 64 percent of its pitches for strikes, while totaling a 59 percent clip in 0-0 counts and a 63 percent mark in 1-1 counts. The Longhorns also boast a 2.7 strikeoutto-walk ratio. As a result, Texas has lowered its ERA by nearly two runs. The Longhorns rank second in the country in ERA (3.07) and WHIP (1.16).

U

Struck Out 19 Batters

THE LAST TIME A LONGH	IORN		
Led Off Game with HR	Ethan Mendoza	March 4, 2025	vs. A&M-Corpus Christi
Had Six Hits in a Game	Ruben Ortega	March 30, 1946	at McMurray College
Had Five Hits in a Game	Rylan Galvan	March 29, 2024	at Kansas State
Had Two Hits in One Inning	Max Belyeu	March 2, 2025	vs. Illinois
Hit Three Home Runs in a Game	Max Belyeu	March 24, 2024	vs. Baylor
Hit Two Home Runs in a Game	Kimble Schuessler	April 19, 2025	vs. Auburn
Hit Pinch Hit HR	Jack O'Dowd	May 5, 2024	vs. Oklahoma State
Hit Walk-off HR	Rylan Galvan	April 6, 2025	vs. Georgia
Hit Inside the Park Home Run	Zach Zubia	Feb. 26, 2021	vs. BYU
Hit Grand Slam	Jalin Flores	April 22, 2025	at Texas State
Hit for the Cycle	C.J. Hinojosa	April 19, 2015	at Kansas
Scored Five Runs in a Game	Jalin Flores	March 29, 2024	at Kansas State
Stole Four Bases in a Game	Mike Antico	June 6, 2021	vs. Fairfield
Stole Five Bases in a Game	MacGregor Byers	Feb. 13, 1996	vs. St Mary's (Texas)
Recorded Six RBI in a Game	Max Belyeu	March 24, 2024	vs. Baylor
Recorded Eight RBI in a Game	Kimble Schuessler	April 19, 2025	vs. Auburn
Recorded 10 RBI in a Game	Ron Gardenhire	March 5, 1978	Arkansas
Threw Complete Game Shutout	Pete Hansen	April 8, 2022	TCU
Threw No-Hitter (non-Perfect Game)	Brandon Workman	March 1, 2009	vs. Penn State
Threw Combined No-Hitter	Dillion Peters/Morgan Cooper	May 16, 2014	vs. Kansas State
Threw Perfect Game	James Street	April 3, 1970	vs. Texas Tech
Struck Out 10 Batters	Ruger Riojas	March 23, 2025	at Missouri
Struck Out 11 Batters	Jared Spencer	April 4, 2025	vs. Georgia
Struck Out 12 Batters	LeBarron Johnson Jr.	May 6, 2023	at Kansas
Struck Out 13 Batters	Pete Hansen	June 6, 2021	vs. Fairfield
Struck Out 14 Batters	Ty Madden	March 5, 2021	at Houston
Struck Out 15 Batters	Taylor Jungman	March 15, 2010	vs. Iowa

Eric Stone

TEXAS FIGHT - Heading into the weekend, Texas has notched 18 come-from-behind wins, which marks its most in a season in three years. The Longhorns have tallied five victories trailing after six innings, which is more than double their win total in those situations from 2024. On April 22, Texas overcame a five-run deficit at Texas State, scoring 10 runs over the final three innings. In one-run games, the Longhorns have posted a 7-3 record.

SCORING IN BUNCHES - Texas has shown its ability to put crooked numbers on the scoreboard. The Longhorns scored at least seven runs in an inning on six different occasions over their first 11 contests. highlighted by a season-high nine-spot against Illinois on March 2. Through its first 43 games, has mounted at least five runs in a frame on 13 different instances. Overall, the Longhorns have notched double-digit runs 13 times, tallying six run-rule victories over Ole Miss (Feb. 15), Texas A&M-Corpus Christi (March 4), Sam Houston (March 25), Missouri (March 28), Houston Christian (April 10) and Auburn (April 19).

OWN THE DISCH - Since UFCU Disch-Falk Field opened in 1975, Texas has gone 1,653-423-3 (.796) at home thanks in large part to Longhorn Nation. In 2025, Texas has drawn 192,329 fans at home, including a season-best 7,942 fans against Texas A&M on April 25. Across the weekend with the Aggies, the Longhorns set a new three-game series attendance record at UFCU Disch-Falk Field, with 23,680 fans watching Texas' sweep over its rival. With the exception of the 2021 campaign because of limited capacity due to the COVID-19 pandemic, the Longhorns led the Big 12 in attendance for 16 consecutive seasons. Last year, Texas posted the fifth-highest average attendance (7,476) in the country.

THE UNIVERSITY OF TEXAS AT OMAHA - The winningest NCAA Division I college baseball program of all time has become very familiar with the restaurants in Omaha, Neb. Texas holds the record for most appearances in the College World Series (38), most individual CWS games won (88), most overall NCAA Tournament games won (258) and most NCAA Tournament appearances (63). The Longhorns have won six national championships, trailing only USC (12) and LSU (7).

March 18, 1988 vs. Southwestern Louisiana

ICIM	E RUN					-
Galvan, I	Rylan	50LO	2R 5	3R 2	GS	TOTAL 12
alvan, l Gasparir	-	6	3	2		12
lores, J		5	3	1	- 1	10
Borba, C		3	2	3	-	8
0	ez, Adrian	6	1	-	-	7
Belyeu, I		2	4	-	-	6
	er, Kimble	3	1	2	-	6
	a, Ethan	4	-	1	-	5
	V, Tommy	1	-	-	-	1
itewart,	Jaquae , Easton	-	1	-	-	1
otals	, Easton	35	21	12	1	69
	IE RUN			VED	DUNG	
DATE 2/14	OPPOI Louis			YER barino	2R	<u>INN.</u> T2
2/14	Louis			riguez	Solo	T10
2/15	Ole N			lyeu	2R	B7
2/16	Oklahom	a State	Rodi	riguez	Solo	B1
2/16	Oklahom	a State	Be	lyeu	Solo	B1
2/16	Oklahom			barino	2R	B5
2/23	Dartm			ndoza	Solo	B7
2/25	Incarnate			lvan	2R Solo	B7
2/25 2/28	Incarnate Washir			ndoza pres	Solo Solo	B7 B2
<u>2/28</u> 2/28	Washir			ores ores	Solo	B2 B5
2/28	Washir			lvan	3010 3R	B6
3/1	Texas			ndoza	3R	T2
3/1	Texas	Tech	Gas	parino	Solo	T2
3/1	Texas			riguez	Solo	T5
3/4	A&M-Corp			ndoza	Solo	B1
3/4	A&M-Corp			lvan	2R	B2
3/4	A&M-Corp A&M-Corp			<u>parino</u> orba	<u>3R</u> Solo	B4 B5
3/4	A&M-Corp			lvan	2R	B7
3/7	Santa (orba	Solo	B6
3/9	Santa (ores	Solo	B3
3/14	Mississip			lvan	2R	T2
3/14	Mississip			orba	3R	T7
	Mississippi			lyeu	2R	T7
	Mississippi			lvan	Solo	T2
<u>3/18</u> 3/18	UTS			lyeu riguez	<u>Solo</u>	B1 B5
3/18	UTS			lyan	Solo	B8
3/21	LSI			lvan	Solo	B6
3/22	LSI			lvan	3R	B5
3/22	LSU	J		ores	Solo	B7
3/23	LSU			lyeu	2R	B4
3/25	Sam Ho			ores	3R	B3
3/25	Sam Ho			riguez	2R	B5
3/25	Sam Ho Misso			oarino ores	Solo	<u>B5</u> T1
<u>3/28</u> 3/28	Misso			ores Iessler	Solo Solo	T2
<u>3/20</u> 3/28	Misso			lyeu	2R	T3
3/28	Misso			parino	3R	T4
3/28	Misso			parino	3R	T5
3/29	Missour			ores	2R	Т3
3/29	Missour			barino	Solo	T3
3/29	Missour			oarino	Solo	T8 T2
3/29 3/29	Missour Missour			orba	Solo 2R	T2 T4
<u>3/29</u> 4/1	Texas S			i <u>essler</u> barino	Solo	14 B4
4/4	Geor			orba	2R	B4
4/4	Geor			parino	2R	B5
4/5	Geor			wart	2R	B5
4/6	Geor	gia		ores	2R	B6
4/6	Geor			lvan	Solo	B10
4/8	Houston C			lessler	Solo	B3
4/12	Kentu			lvan	Solo 2P	T4
<u>4/12</u> 4/17	Kentu Aubi			ores Iessler	2R Solo	T4 B7
4/17	Aubi			lessler	3010 3R	B1
4/19	Aubi			riguez	Solo	B1
4/19	Aubi			rba	2R	B7
4/19	Aubi		Schu	lessler	3R	B7
4/22	Texas			orba	3R	Τ7
4/22	Texas S			lvan	2R	Т8
4/22	Texas S			ores	GS	<u>T9</u>
4/25	Texas /			ner IV	Solo	B7
4/26 4/27	Texas / Texas /			ndoza riguez	<u>Solo</u> Solo	B3 B8
4/27 4/29	Prairie Vie			nguez Darino	Solo	<u>в</u> 8 В4
	Prairie Vie				3010 3R	B5
4/29	Fidilie vie	W A&IVI	BC	orba	JIC	DO

HITTING STREAKS		
	LONGEST	CURRENT
Mendoza, Ethan	14	1
Gasparino, Will	13	1
Flores, Jalin	12	1
Belyeu, Max	11	3
Galvan, Rylan	11	-
Schuessler, Kimble	8	3
Rodriguez, Adrian	7	4
Borba, Casey	5	1
Farmer IV, Tommy	5	-
Stewart, Jaquae	5	-
Duplantier, Jayden	4	4
Williams, Jonah	3	3
Winfield, Easton	2	2
Chamberlain, Cole	2	-

MULTIPLE-HIT GAMES

	2	3	4	5+	TOT
Mendoza, Ethan	14	7	-	-	21
Schuessler, Kimble	15	3	-	-	18
Flores, Jalin	7	4	-	-	11
Galvan, Rylan	11	-	-	-	11
Rodriguez, Adrian	7	3	1	-	11
Belyeu, Max	5	2	2	-	9
Farmer IV, Tommy	8	1	-	-	9
Gasparino, Will	7	2	-	-	9
Borba, Casey	6	-	-	-	6
Williams, Jonah	1	1	-	-	2
Winfield, Easton	1	-	1	-	2
Duplantier, Jayden	1	-	-	-	1
TEAM	83	23	4	0	110

W-L BY POSITION (STARTS)

W-LBYP	051110	JN (STAI	KIS)						
	С	1B	2B	SS	3B	LF	CF	RF	DH
Belyeu								21-2	0-1
Borba			1-0		26-4				
Chamberlain	4-1								3-0
Duplantier			5-0			4-1			
Farmer IV						15-1	1-0	17-3	
Flores				38-5					
Galvan	33-4								0-1
Gasparino							37-5		
Mendoza			28-5						8-0
Rodriguez			4-0		12-1	4-1			10-2
Schuessler		38-5							
Service	1-0								
Stewart									12-1
Williams						3-0			
Winfield						12-2			5-0
W-L BY B	ATTIN			οτςι					
		GORDE	K (STAI	(13)					
	1	2	3	4	5	6	7	8	9
Belyeu		19-2		2-1					
Borba				0-1	4-0	12-2	6-1	4-0	1-0
Chamberlain						2-0	4-1	1-0	
Duplantier									9-1
Farmer IV			1-0		1-1	5-0	7-0	14-1	5-2
Flores		3-1	28-3	2-0	2-0	3-1			
Galvan		12-1	3-1	5-1	2-1		1-0	3-1	7-0
Gasparino			5-1	14-1	8-0	2-1	4-1	4-1	
Mendoza	32-4								4-1
Rodriguez		2-1		15-1	5-2	4-0	1-0	3-0	
Schuessler	6-1	2-0	1-0		16-1	9-1	2-0	1-1	1-1
Service									1-0
Stewart						1-0	8-1	2-0	1-0
Williams								2-0	1-0
Winfield							5-1	4-1	8-0

SEASON/CAREER SINGLE-GAME HIGHS - HITTERS

	SEASON-HIGH ('25) – H	CAREER-HIGH – H	SEASON-HIGH ('25) - RBI	CAREER-HIGH – RBI
Belyeu	4, 2x-last 3/2 vs. Illinois	4, 5x-last 3/2/25 vs. Illinois	4, 3/23 vs. LSU	6, 3/24/24 vs. Baylor
Borba	2, 6x-last 4/22 at Texas State	3, 4/20/24 vs. TCU	5, 4/22 at Texas State	5, 4/22/25 at Texas State
Chamberlain	1, 5x-last 4/1 vs. Texas State	1, 5x-last 4/1/25 vs. Texas State	2, 2/28 vs. Washington	2, 2/28/25 vs. Washington
Duplantier	2, 4/1 vs. Texas State	2, 4/1/25 vs. Texas State	2, 4/1 vs. Texas State	2, 4x-last 4/1/25 vs. Texas State
Farmer IV	3, 3/23 vs. LSU	3, 3/23/25 vs. LSU	2,4x-last 4/8 vs. Houston Christian	2,5x-last4/8/25 vs. Houston Christian
Flores	3, 5x-last 4/22 at Texas State	4, 2x-last 4/2/24 vs. ACU	5, 4/22 at Texas State	6, 2/27/24 vs. St. John's
Galvan	2, 11x-last 4/27 at Texas A&M	5, 3/29/24 at Kansas State	4, 3/4 vs. A&M-CC	5, 3/29/24 at Kansas State
Gasparino	3, 2x-last 4/13 at Kentucky	5, 3/8/24 at Texas Tech	8, 3/28 at Missouri	8, 3/28/25 at Missouri
Mendoza	3, 7x-last 4/26 at Texas A&M	5, 2/18/24 vs. Santa Clara	5, 4/8 vs. Houston Christian	5, 4/8/25 vs. Houston Christian
Rodriguez	4, 2/16 vs. Oklahoma State	4, 2/16/25 vs. Oklahoma State	2, 3x-last 3/25 vs. Sam Houston	2, 3x-last 3/25/25 vs. Sam Houston
Schuessler	3, 3x-last 4/19 vs. Auburn	4, 4/30/24 vs. Sam Houston	8, 4/19 vs. Auburn	8, 4/19/25 vs. Auburn
Service	-	2, 4/16/24 vs. UTRGV	-	3, 4/16/24 vs. UTRGV
Stewart	1, 6x-last 4/8 vs. Georgia	1, 6x-last 4/8/25 vs. Georgia	2, 4/7 vs. Georgia	2, 4/7/25 vs. Georgia
Williams	3, 4/19 vs. Auburn	3, 4/19/25 vs. Auburn	3, 4/18 vs. Auburn	3, 4/18/25 vs. Auburn
Winfield	4, 4/29 vs. Prairie View A&M	4,3x-last4/29/25vs.PrairieViewA&M	2, 3x-last 4/29 vs. Prairie View A&M	5, 5/1/24 vs. Alcorn

ON-BASE STREAKS

Gasparino, Will

, odopanno/ min			<u> </u>					
Galvan, Rylan			32		2			
Farmer IV, Tommy			17		-			
Belyeu, Max	15		8					
Mendoza, Ethan	Mendoza, Ethan							
Flores, Jalin			13		1			
Borba, Casey			12		2			
Schuessler, Kimble			12		3			
Rodriguez, Adrian			11		10			
Chamberlain, Cole			9		-			
Stewart, Jaquae			9		-			
Duplantier, Jayden			6		6			
Williams, Jonah			3		3			
Winfield, Easton			2	2				
Scott II, Matt			1		-			
		AFC						
MULTIPLE-RB								
	2	3	4	5+	TOT			
Flores, Jalin	12	-	1	1	14			
Galvan, Rylan	6	4	1	-	11			
Gasparino, Will	6	2	2	1	11			
Borba, Casey	4	3	-	1	8			
Mendoza, Ethan	4	-	2	1	7			
Belyeu, Max	2	3	1	-	6			
Rodriguez, Adrian	5	-	-	-	5			
Schuessler, Kimble	2	2	-	1	5			
Farmer IV, Tommy	4		-	-	4			
Winfield, Easton	3	-	-	-	3			
Chamberlain, Cole Stewart, Jaquae	1		-	-	1			
Williams, Jonah	1	-	-	-	1			
TEAM	50	15	7	5	77			
I Inf 1111	30	15	-	5				

LONGEST CURRENT

1

34

BY THE NUMBERS

Current streak: W10	
Current record: 38-5	
Home/Road/Neutral: 24-3/9-1/5-1	
Day/Night: 18-1/20-4	
SEC record: 19-2	
Series W-L-T (home): 6-0	
Series W-L-T (road): 3-0	
vs. LH/RH starters: 11-1/27-4	:
White/Orange/Gray/Pin: 7-1/17-1/6-1/9-1	
Ahead after 6-7-8: 29-2/27-2/28-2	
Behind after 6-7-8: 5-1/1-2/1-2	
Tied after 6-7-8: 4-2/3-1/1-1	- ÷
1-run games: 10-3	
2-run games: 2-1	
Extra innings: 1-3	
Collect 10 or more hits: 20-1	
Opp. 10 or more hits: 5-4	÷
Come-from-behind wins: 18	
Opp. come-from-behind wins: 5	
Hit homer: 29-5	-
Homer with men on: 20-2	
Score first: 25-2	
Score 5 or more: 29-1	
Score less than 5: 9-4	
Outhit opponents: 29-2	
Outhit by opponents: 7-3	

MISCELLANEOUS

Game-Tying & Go-Ahead RBI (78): Flores (23), Galvan (9),	
Gasparino (9), Mendoza (8), Schuessler (6), Rodriguez (6),	1
Belyeu (5), Borba (3), Winfield (3), Duplantier (2), Farmer	1
IV (2), Stewart (2)	1

2-Out RBI (108): Galvan (15), Gasparino (15), Borba (14), Flores (14), Mendoza (12), Farmer IV (11), Schuessler (11), Belyeu (9), Winfield (3), Rodriguez (2), Stewart (1) Duplantier (1)

Bunt Singles (11): Mendoza (3), Gasparino (3), Duplantier (2), Schuessler (1), Williams (1), Winfield (1)

Outfield Assists (3): Belyeu (1), Farmer IV (1), Gasparino (1)

Batted Around (9): 2/15 vs. Ole Miss (4th inn.), 2/16 vs. #17 Oklahoma State (5th inn.), 2/28 vs. Washington (6th inn.), 3/1 vs. Texas Tech (2nd inn.), 3/2 vs. Illinois (6th inn.), 3/4 vs. A&M-Corpus Christi (4th inn.), 3/28 at Missouri (3rd inn.), 4/8 vs. Houston Christian (2nd inn.), 4/29 vs. Prairie View A&M (5th inn.)

Weekly Awards (7): Luke Harrison, SEC Pitcher of the Week (2/18), Adrian Rodriguez, SEC Co-Freshman of the Week (2/18), Dylan Volantis, SEC Freshman of the Week (3/24), Will Gasparino, SEC Player of the Week (3/31), Ruger Riojas, SEC Co-Pitcher of the Week (3/31), Will Gasparino, Dick Howser Trophy National Co-Hitter of the Week (4/1), Dylan Volantis, SEC Freshman of the Week (4/7), Kimble Schuessler, SEC Co-Player of the Week (4/21)

RANK	NGS V	VEEKI	LY SUM	ΛAR	/
POLL	D1	BA	NCBWA	PG	COACHES
Pre	19	14	17	7	13
Feb. 17	16	12	16	7	-
Feb. 24	15	12	15	6	14
Mar. 3	12	12	15	6	9
Mar. 10	11	9	10	6	9
Mar. 17	8	5	9	6	7
Mar. 24	7	3	7	5	7
Mar. 31	5	3	6	5	5
Apr. 7	2	2	2	2	2
Apr. 14	1	1	1	1	1
Apr. 21	1	1	1	1	1
Apr. 28	1	1	1	1	1
May 5					
May 12					
May 19					
May 26					

SCORELESS STREAKS (IP)

	LONGEST	CURRENT
Volantis, Dylan	17	5.1
Duplantier II, Andre	11	0.1
Spencer, Jared	10.0	-
Bing, Kade	10.0	0.1
Riojas, Ruger	9.2	8.0
Grubbs, Max	8.2	1.0
Flores, Jason	8.0	-
Howard, Cody	6.2	6.2
Harrison, Luke	6.2	6.0
Burns, Thomas	5.1	-
Navarre, Bryce	4.2	0.1
Saunier, Grayson	4.1	2.2
Moffett, Aiden	4.0	4.0
Hamilton, Hudson	3.1	3.1
Rerick, Drew	2.2	-
Mercer, Will	1.0	1.0
Walker, Ethan	1.0	1.0
McCreery, Connor	1.0	-

PITCHING BY THE NUMBERS

	W-L-S	G	ERA	IP	Н	ER	BB	SO	HR
Totals	38-5-20	43	3.07	381.2	294	130	149	395	29
SEC	19-2-13	21	2.98	187.0	148	62	69	202	16
Starters	18-1	43	3.12	187.1	152	65	67	186	15
Relievers	20-4-20	43	3.01	194.1	142	65	82	209	14
Home	24-3-11	27	2.44	240.0	165	65	90	237	15
Road	9-1-7	10	3.84	89.0	76	38	39	97	10
Neutral	5-1-2	6	4.61	52.2	53	27	20	61	4
February	7-1-3	8	3.31	70.2	52	26	29	74	3
March	16-2-9	18	3.17	156.0	128	55	65	159	10
April	15-2-8	17	2.85	155.0	114	49	55	162	16
May	0-0	0	0.00	0.0	0	0	0	0	0
June	0-0	0	0.00	0.0	0	0	0	0	0

SEASON/CAREER SINGLE-GAME HIGHS – PITCHERS

	V GANEER SINGE	E-GAME Ingits -		
	SEASON-HIGH - IP	CAREER-HIGH – IP	SEASON-HIGH – K	CAREER-HIGH – K
Bing	5.0, 3/18 vs. UTSA	5.0, 3/18/25 vs. UTSA	4, 2x-last 3/25 vs. Sam Houston	4, 2x-last 3/25/25 vs. Sam Houston
Burns	4.0, 4/12 at Kentucky	7.0, 3/15/24 at Arizona	4, 4/12 at Kentucky	8, 2x-last 3/8/24 vs. Oregon
Duplantier II	5.2, 4/27 vs. Texas A&M	6.0, 3/1/22 at Sam Houston	4, 3/14 at Mississippi State	6, 5/21/24 vs. Texas Tech
Flores	3.2, 3x-last 4/19 vs. Auburn	3.2, 3x-last 4/19/25 vs. Auburn	3, 3x-last 4/19 vs. Auburn	3, 3x-last 4/19/25 vs. Auburn
Grubbs	4.1, 2x-last 4/17 vs. Auburn	7.0, 3/24/24 vs. Baylor	6, 4/11 at Kentucky	6, 4/11/25 at Kentucky
Hamilton	3.0, 4/29 vs. Prairie View A&M	4.1, 3/28/24 at Kansas State	3, 4/29 vs. Prairie View A&M	3,2x-last4/29/25vs. Prairie View A&M
Harrison	6.1, 2/15 vs. Ole Miss	6.1, 2/15/25 vs. Ole Miss	9, 4/7 vs. Georgia	9, 4/7/25 vs. Georgia
Howard	2.0, 3/21 vs. LSU	5.0, 2/25/24 vs. Cal Poly	3, 3/18 vs. UTSA	3, 5x-last 4/12/24 at Houston
McCreery	1.0, 2/25 vs. Incarnate Word	2.2, 2x-last 5/23/24 vs. LSU	-	5, 4/9/24 at North Carolina
Mercer	1.0,2x-last 2/16 vs. Oklahoma State	7, 6/5/21 at UConn	2, 2/14 vs. Louisville	6, 5/16/23 at Northwestern
Moffett	1.1, 4/12 at Kentucky	3.1, 5/5/24 vs. Texas A&M	3, 4/8 vs. Houston Christian	6, 5/5/24 vs. Texas A&M
Navarre	2.2, 3/11 vs. UT Arlington	2.2, 3/11/25 vs. UT Arlington	2, 4/22 at Texas State	2, 4/22/25 at Texas State
Rerick	2.2, 3/11 vs. UT Arlington	2.2, 3/11/25 vs. UT Arlington	2, 2x-last 3/11 vs. UT Arlington	2, 2x-last 3/11/25 vs. UT Arlington
Riojas	7.0, 3/29 at Missouri	7.0, 3/29/25 at Missouri	10, 3/29 at Missouri	10, 3/29/25 at Missouri
Saunier	3.0, 4/22 at Texas State	6.0, 4/30/23 vs. Georgia	2, 4/22 at Texas State	11, 3/4/23 at Minnesota
Spencer	7.2, 4/6 vs. Georgia	7.2, 4/6/25 vs. Georgia	11, 4/6 vs. Georgia	11, 4/6/25 vs. Georgia
Tumis	-	3.1, 4/10/24 vs. Texas State	-	4, 2/20/24 vs. Houston Christian
Volantis	5.1, 3/9 vs. Santa Clara	5.1, 3/9/25 vs. Santa Clara	8, 4/8 vs. Georgia	8, 4/8/25 vs. Georgia
Walker	1, 4/29 vs. Prairie View A&M	1,4/29/25 vs. Prairie View A&M	2, 4/15 vs. UTRGV	2, 4/15/25 vs. UTRGV
Whitehead	-	9, 3/23/24 vs. Baylor	-	7, 3/8/24 at Texas Tech

THE LAST TIME THE LONGHORNS

Won on Walk-off	April 6, 2025	vs. Georgia (4-3)
Lost on Walk-off	April 12, 2025	at Kentucky (5-4)
Won 20 Consecutive Games	2010	21 Games
Won 30 Consecutive Games	1982	33 Games
Scored 20 Runs (or more) in a Game	March 24, 2024	vs. Kansas State (21)
Allowed 20 Runs (or more) in a Game	April 11, 2008	at Missouri (31)
Had 20 Hits (or more) in a Game	March 29, 2024	vs. Kansas State (22)
Had 25 Hits (or more) in a Game	March 10, 1998	vs. Southern Illinois (25)
Allowed 20 Hits (or more) in a Game	April 11, 2008	at Missouri (26)
Hit Five (or more) HR in a Game	March 28, 2025	at Missouri (5)
Tossed Shutout in a Game	February 25, 2025	vs. Incarnate Word (6-0)
Was Shutout in a Game	April 19, 2024	vs. TCU (5-0)
Turned Four Double Plays in a Game	May 2, 2017	vs. UT Arlington (4)
Turned Five Double Plays in a Game	May 19, 2012	vs. Baylor (5)
Turned Triple Play in a Game	May 7, 1987	vs. Washington State (1)
Won 50 Games in a Season	2021	50-17
Hit 60 Home Runs in a Season	2025	66
Scored 600 Runs in a Season	1989	610
Had 700 Hits in a Season	2022	753
Had 35 Triples in a Season	2003	37
Had 150 Doubles in a Season	2002	157
Had Team Average of .315 or Better	2007	.316
Stole 100 Bases in a Season	2005	103

SCORELESS STREAKS (APP)

	LONGEST	CURRENT
Volantis, Dylan	8	3
Duplantier II, Andre	6	-
Moffett, Aiden	5	5
Grubbs, Max	4	2
Howard, Cody	4	4
Saunier, Grayson	3	1
Walker, Ethan	3	-
Mercer, Will	2	2
Bing, Kade	2	-
Burns, Thomas	2	-
Flores, Jason	2	-
Navarre Bryce	2	-
Rerick, Drew	2	-
Hamilton, Hudson	1	1
Riojas, Ruger	1	1
Spencer, Jared	1	-
Harrison, Luke	1	-
McCreery, Connor	1	-



NOTES

- Ultra-versatile athlete that can play infield or outfield with explosive speed
- Nicknamed 'Gumbo' • Riding six-game on-base streak, batting .364 over that stretch
- Tabbed 2024 Academic All-Big 12 Second Team
- Delivered career-best two hits against Texas State (4/1/25)
- Notched first career hit with two-run double vs. Missouri (2/18/23)
- Two-time 21-6A All-District selection at Summer Creek
- Older brother, Andre II, is redshirt senior right-handed pitcher at Texas
- Cousin, Jon Duplantier, played for Arizona Diamondbacks after standout career at Rice

CALL P		191109																	
YEAR	AVG	GP	GS	AB	R	н	2B	3B	HR	RBI	SLG%	BB	HBP	SO	GDP	OB%	SF	SH	SB
2023	.256	34	10	43	12	11	3	0	0	7	.326	5	1	9	0	.347	0	1	0
2024	.111	13	2	9	5	1	0	0	0	3	.111	3	2	2	0	.375	2	0	0
2025	.179	23	10	39	7	7	3	0	0	4	.256	9	1	13	1	.347	0	2	3
Total	.209	70	22	91	24	19	6	0	0	14	.275	17	4	24	1	.351	2	3	3

Teammates call him, "Flo"

T
Y
TEYAC

INFIELDER JALIN FLORES CLASS Junior

HOMETOWN San Antonio, Texas HIGH SCHOOL Brandeis

WFIGHT

210

HEIGHT

6'2"

NO1	TES
presen	ice

• Tied for seventh-most career home runs (32) in program history

- As of April 30, ranks second in SEC in 2B (18), trailing only Florida's Colby Shelton (19)
- Selected to 2025 Brooks Wallace Award watch list

Named 2024 NCBWA Second Team All-American

• Selected as All-Big 12 First Team pick in 2024

Five-tool shortstop who provides veteran p

- One of three Texas players to start all 60 contests last season
- Paced Longhorns in doubles (22), RBI (56) and hit by pitches (10) a year ago • Tied for club lead in homers (18), total bases (158) and multi-hit games (26) as sophomore
- Logged first career knock with solo shot vs. Texas A&M-Corpus Christi (2/21/24)
- Three-time 28-6A All-District honoree at Brandeis
- Brother, Jarrett, played baseball at Richland
- Brother, Jayson, played baseball at St. Edwards

RIGHT CAREER STATISTICS

BATS

THROWS

RIGHT

INFIELDER

CANEL		131105	,																
YEAR	AVG	GP	GS	AB	R	н	2B	3B	HR	RBI	SLG%	BB	HBP	SO	GDP	OB%	SF	SH	SB
2023	.175	45	29	103	19	18	2	0	4	23	.311	15	3	37	1	.293	2	0	0
2024	.340	60	60	241	52	82	22	0	18	56	.656	21	10	56	5	.408	5	1	2
2025	.276	43	43	174	37	48	18	0	10	45	.552	15	3	42	6	.337	4	0	4
Total	.286	148	132	518	108	148	42	0	32	124	.552	51	16	135	12	.361	11	1	6

• Teammates call him, "Doza"



BATS RIGHT

IENDUZA	
CLASS Sophomore HOMETOWN Bedford, T PREVIOUS Arizona Sta	

A.					_			-		-	-				-	_			-	-		-		-		-	
2	•••••	• •	•	•	• •	•	• •	• •	•	• •	•	• •	•	• •	•	• •	•	• •	•	• •	•	•	• •	• •	•	• •	•
	THRO	W	15	5					ł	Н	E	IC:	ił	ŀ	Т				1	M	/[ΞI	C	۶ŀ	ŀ	Г	
	RIGH	łΤ								5	5'	1	0	"								18	8	5			

ACC Conhomoro	1	
CLASS Sophomore	С,	
TOWN Bedford, Texas	÷	
VIOUS Arizona State	÷	

• Grew up diehard Texas fan despite attending Arizona State as freshman

• Leads Longhorns in average (.353), runs (42), hits (59), triples (3) and multi-hit games (21)

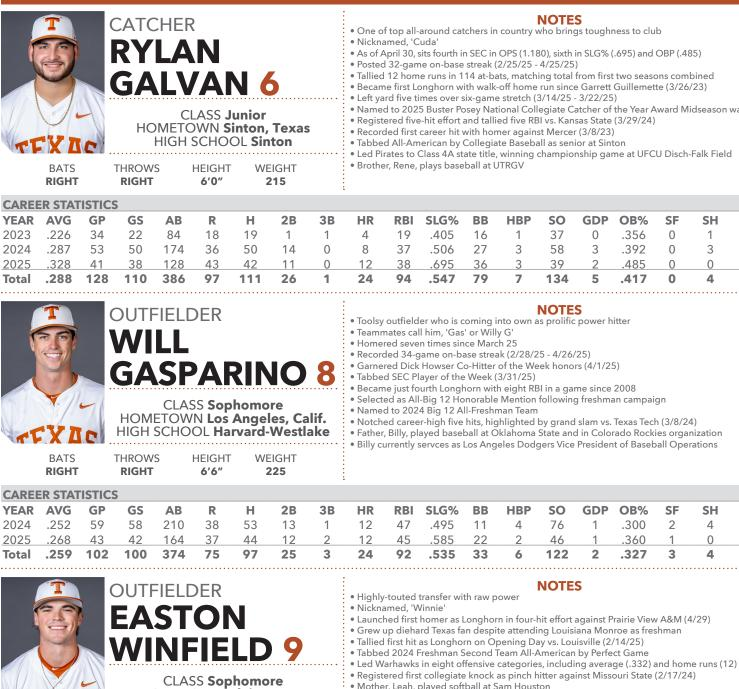
NOTES

- Mounted career-high five RBI against Houston Christian on April 8
- Homered in four of first 34 at-bats after only launching three blasts all of last year
- Posted team-best 14-game hitting streak, batting .465 over that stretch

• Elite bat-to-ball skills and continues to evolve as hitter and defender

- Started collegiate career with hits in first six at-bats
- Collected All-Area recognition as junior at Carroll
- Father, Robert, played baseball at Wayland Baptist

CAREE	R STAT	ISTICS	5																
YEAR	AVG	GP	GS	AB	R	н	2B	3B	HR	RBI	SLG%	BB	HBP	SO	GDP	OB%	SF	SH	SB
2024	.315	53	49	203	35	64	11	3	3	24	.443	13	4	22	4	.367	1	1	0
2025	.353	42	41	167	44	59	7	3	5	31	.521	28	3	30	1	.452	1	0	9
Total	.332	95	90	370	79	123	18	6	8	55	.478	41	7	52	5	.407	2	1	9



NOTES

- One of top all-around catchers in country who brings toughness to club
- As of April 30, sits fourth in SEC in OPS (1.180), sixth in SLG% (.695) and OBP (.485)
- Posted 32-game on-base streak (2/25/25 4/25/25)
- Tallied 12 home runs in 114 at-bats, matching total from first two seasons combined
- Became first Longhorn with walk-off home run since Garrett Guillemette (3/26/23)
- Left yard five times over six-game stretch (3/14/25 3/22/25)
- Named to 2025 Buster Posey National Collegiate Catcher of the Year Award Midseason watch list
- Registered five-hit effort and tallied five RBI vs. Kansas State (3/29/24)
- Recorded first career hit with homer against Mercer (3/8/23)
- Tabbed All-American by Collegiate Baseball as senior at Sinton
- Led Pirates to Class 4A state title, winning championship game at UFCU Disch-Falk Field
- Brother, Rene, plays baseball at UTRGV

		101100	·																
YEAR	AVG	GP	GS	AB	R	н	2B	3B	HR	RBI	SLG%	BB	HBP	SO	GDP	OB%	SF	SH	SB
2023	.226	34	22	84	18	19	1	1	4	19	.405	16	1	37	0	.356	0	1	1
2024	.287	53	50	174	36	50	14	0	8	37	.506	27	3	58	3	.392	0	3	3
2025	.328	41	38	128	43	42	11	0	12	38	.695	36	3	39	2	.485	0	0	7
Total	.288	128	110	386	97	111	26	1	24	94	.547	79	7	134	5	.417	0	4	11



Toolsy outfielder who is coming into own as prolific power hitter

• Teammates call him, 'Gas' or Willy G'

• Homered seven times since March 25

• Recorded 34-game on-base streak (2/28/25 - 4/26/25)

• Garnered Dick Howser Co-Hitter of the Week honors (4/1/25)

• Tabbed SEC Player of the Week (3/31/25)

- Became just fourth Longhorn with eight RBI in a game since 2008
- Selected as All-Big 12 Honorable Mention following freshman campaign
- Named to 2024 Big 12 All-Freshman Team
- Notched career-high five hits, highlighted by grand slam vs. Texas Tech (3/8/24)
- Father, Billy, played baseball at Oklahoma State and in Colorado Rockies organization
- Billy currently servces as Los Angeles Dodgers Vice President of Baseball Operations

NOTES

		101100																	
YEAR	AVG	GP	GS	AB	R	н	2B	3B	HR	RBI	SLG%	BB	HBP	SO	GDP	OB%	SF	SH	SB
2024	.252	59	58	210	38	53	13	1	12	47	.495	11	4	76	1	.300	2	4	2
2025	.268	43	42	164	37	44	12	2	12	45	.585	22	2	46	1	.360	1	0	3
Total	.259	102	100	374	75	97	25	3	24	92	.535	33	6	122	2	.327	3	4	5

	(
60	
	I
TFYDC	

BATS

LEFT

THROWS

RIGHT

HOMETOWN Alvin, Texas PREVIOUS Louisiana Monroe

WFIGHT

215

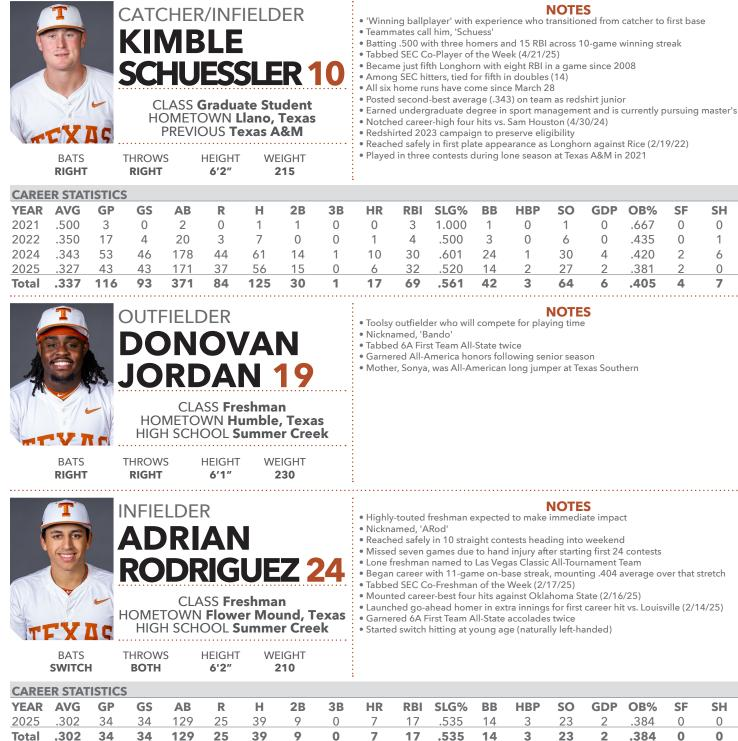
HFIGHT

6'0"

	: • Registered first	t collegiate knocl	k as pinch hitter	against Missou	uri State (2/17/24)
	 Mother, Leah, p 	played softball at	Sam Houston		
Vac					

- Sister, Ryleigh, played soccer at LSU-Shreveport
- Sister, Bayleigh, played soccer at Eastern Oklahoma State
- Aunt, Loryn Johnson, played softball at Texas

CAREE	ER STAT	ISTICS	5																
YEAR	AVG	GP	GS	AB	R	н	2B	3B	HR	RBI	SLG%	BB	HBP	SO	GDP	OB%	SF	SH	SB
2024	.332	54	53	205	51	68	8	3	10	40	.546	24	6	46	3	.414	2	3	18
2025	.265	20	19	49	11	13	4	0	1	8	.408	5	0	20	1	.333	0	0	1
Total	.319	74	72	254	62	81	11	3	11	48	.520	29	6	66	4	.399	2	3	19



- 'Winning ballplayer' with experience who transitioned from catcher to first base

SF

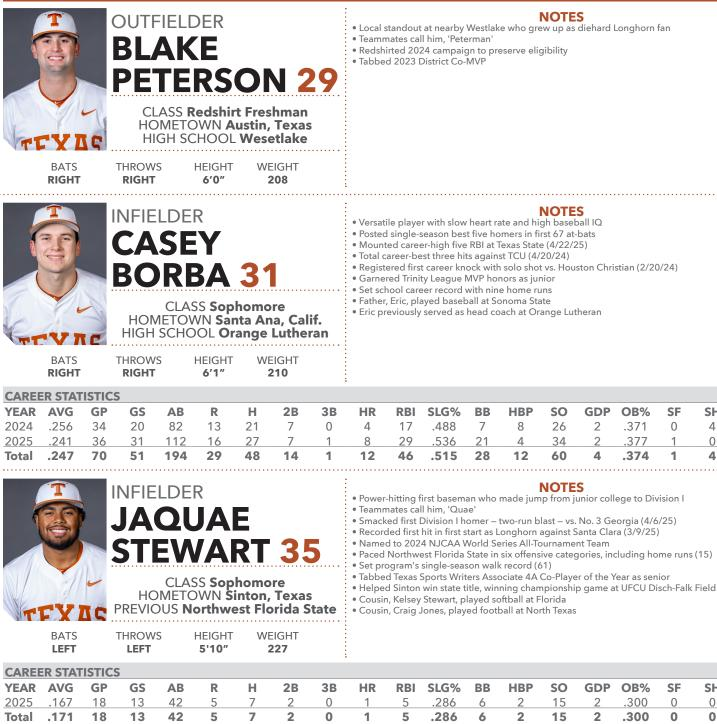
SF

SH

SB

SH

SB



• Local standout at nearby Westlake who grew up as diehard Longhorn fan

OB%

.371

.377

.374

OB%

.300

.300

SF

0

0

SH

0

0

SF

0

1

1

SH

4

0

4

SB

0

2

SB

0

0

BATS NIGHT THROWS IKIGHT HEIGHT 6.1" WEIGHT 187 WIGHT NUTFIELDER MATTHEWS COUTFIELDER MATTHEWS	TE			INFIE CA LUI HOM HIGH		50	6 shma	ı, Texa	as ool	• Garnei	red All-S	infielder w PC honors to first SPC	twice	ompete f	NOTE or playir					
Viscan Prover-Nitting correr outfielderment against UTSA (3/18/25) 9 - Hade collegitate who runs well for size Wade collegitate who runs well for size - Hower-Nitting correr outfielded but as defensive regulatement against UTSA (3/18/25) 9 - Hade collegitate who runs well for size Wade collegitate who runs well for size - State statistics BATS THROWS Right THROWS Well for size - Well for size CAREER STATISTICS - Well for size Yeas - Well for size <					S															
RIGHT RIGHT 6'4" 210 CAREEX STATISTIC CAREAN ANG GP GS AB R H 2B 3B HR RIBI SLG% BB HBP SO GDP OB% SF SH SB 2025 .000 5 0 3 0 0 0 0 0 1 3 0 .250 0 0 0 0 Total .000 5 0 3 0 0 0 0 0 0 0 1 3 0 .250 0 0 0 0 Total .000 5 0 3 0 0 0 0 0 0 0 1 3 0 .250 0 0 0 0 Total .000		T		MA SC		TH FT ASS Fre	shma	37	5	 Made Selecte Earned 	collegia ed as All d pair of	te debut as -County pi All-District	defens ck twice accolad	ho runs w ive replac les	ell for si ement a	ze	SA (3/18/	25)		
YEAR AVG GP GS AB R H 2B 3B HR RBI SLG% BB HBP SO GDP OB% SF SH SB 2025 .000 5 0 3 0 0 0 0 0 0 1 3 0 .250 0 0 0 0 Total .000 5 0 3 0 0 0 0 0 0 0 0 1 3 0 .250 0 0 0 0 Total .000 5 0 3 0					S															
2025 .000 5 0 3 0 0 0 0 .000 0 1 3 0 .250 0 0 0 0 Total .000 5 0 3 0 0 0 0 0 0 0 1 3 0 .250 0 0 0 Total .000 5 0 3 0	CAREE	ER STAT	ISTIC	S																
Total .000 5 0 3 0 0 0 0 0 0 1 3 0 .250 0 0 0 0 Image: State of the state											RBI			HBP						
 Ultra-athletic catcher that is widely-regarded as top teammate Earned first career start against UT Arlington (3/4/25) Notched hit in first collegiate at-bat vs. Houston Christian (2/20/24) Tabbed All-State selection in 2022 Helped lead University Liggett to state title Hit two-run homer in 2018 Little League World Series 		.000	5		3	0	0	0			<u> </u>		~		2			~		
CAREER STATISTICS YEAR AVG GP GS AB R H 2B 3B HR RBI SLG% BB HBP SO GDP OB% SF SH SB 2024 .750 3 0 4 2 3 1 0 0 3 1.000 0 1 1 0 .800 0 0 0 2025 .000 5 1 3 1 0 <t< td=""><td>Iotal</td><td>.000</td><td></td><td></td><td>3</td><td>0</td><td>0</td><td></td><td>-</td><td></td><td></td><td></td><td>-</td><td>1 1</td><td></td><td></td><td></td><td>-</td><td></td><td></td></t<>	Iotal	.000			3	0	0		-				-	1 1				-		
YEAR AVG GP GS AB R H 2B 3B HR RBI SLG% BB HBP SO GDP OB% SF SH SB 2024 .750 3 0 4 2 3 1 0 0 3 1.000 0 1 1 0 .800 0 0 0 2025 .000 5 1 3 1 0 0 0 .000 0 0 2 0 .000 0 0	Iotal	EXX BATS	5	o CATC OL SEI HO PRE	CLA METC VIOU	R ER IC SS Sop DWN D S Unive HEIGHT	E 4 homo etroit ersity	0 12 pre t, Mich Ligget	0	0 • Ultra-a • Earneo • Notche • Tabbee • Helpeo	0 thletic c d first ca ed hit in d All-Sta d lead U	.000 atcher that reer start a first colleg te selection niversity Li	0 is wide gainst U iate at-b n in 202 ggett to	y-regarde T Arlingto at vs. Hou 2 state title	3 NOTE a as top on (3/4/2 iston Ch	0 s teamma 5) ristian (2/	.250	-		
2024 .750 3 0 4 2 3 1 0 0 3 1.000 0 1 1 0 .800 0 0 0 2025 .000 5 1 3 1 0 0 0 0 .000 0 2 0 .000 0 0 0		T S S R IGHT	5	OCATC OL SEI HO PRE THROWS RIGHT	CLA METC VIOU	R ER IC SS Sop DWN D S Unive HEIGHT	E 4 homo etroit ersity	0 12 pre t, Mich Ligget	0	0 • Ultra-a • Earneo • Notche • Tabbee • Helpeo	0 thletic c d first ca ed hit in d All-Sta d lead U	.000 atcher that reer start a first colleg te selection niversity Li	0 is wide gainst U iate at-b n in 202 ggett to	y-regarde T Arlingto at vs. Hou 2 state title	3 NOTE a as top on (3/4/2 iston Ch	0 s teamma 5) ristian (2/	.250	-		
		T S S S R IGHT ER STAT	5 ICC	OCATC OL SEI HO PRE THROWS RIGHT		R ER IC SS Sop DWN D S Unive HEIGHT 6'0"	E homo etroit ersity	0 12 me , Mich Ligget EIGHT 208	0 .tt	0 • Ultra-a • Earned • Notche • Tabbee • Helped • Hit two	0 thletic c d first ca ed hit in d All-Sta d lead U p-run ho	.000 atcher that reer start a first colleg te selection niversity Li mer in 201	0 is wide gainst U iate at-b n in 202 ggett to 8 Little I	y-regarde T Arlingto at vs. Hou 2 state title .eague W	3 NOTE d as top nn (3/4/2 iston Ch orld Seri	0 S teamma (5) ristian (2)	.250 te '20/24)	0	0	0
	CAREE YEAR 2024	EN STATE AVG .750	5 TISTIC GP 3	OCATC OL SEI HO PRE THROWS RIGHT	CLA METC VIOU	R R R R R R R R R	homo etroitersity W	0 42 5, Mich Ligget EIGHT 208 2B 1	0 tt 3B 0	0 • Ultra-a • Earneo • Notche • Tabbee • Helpeo • Hit two Hit two HR 0	0 thletic c d first ca ed hit in d All-Sta d lead U o-run ho RBI 3	.000 atcher that reer start a first colleg te selection niversity Li mer in 201 SLG% 1.000	0 is wide gainst U iate at-t n in 202 ggett to 8 Little I 8 Little I BB 0	y-regarde T Arlingto at vs. Hou 2 state title .eague W	3 NOTE id as top in (3/4/2 iston Ch orld Seri orld Seri SO 1	0 S teamma (5) ristian (2) ies GDP 0	.250 te (20/24) (20/24	0 SF 0	0 SH 0	0 SB 0



NOTES

- Toolsy outfielder that can play all three positions
- Nicknamed, 'Tommy Rancher'
- Launched first career homer against Texas A&M (4/25/25)
- Earned No. 7 spot on SportsCenter's Top 10 plays for catch at Mississippi State (3/17/25)
- Started nine straight tilts to open 2025 campaign, after making just three starts a year ago
 Tallied career-best three hits against No. 2 LSU (3/25/25)
- Registered first career hit with RBI single vs. Houston Christian (2/20/24)
- Named All-League honoree twice at Oaks Christian
- Helped lead Lions to 2022 CIF D3 title
- Father, Thomas, played football at Tennessee

CAREI	ER STAT	ISTICS	5																
YEAR	AVG	GP	GS	AB	R	н	2B	3B	HR	RBI	SLG%	BB	HBP	SO	GDP	OB%	SF	SH	SB
2024	.200	16	3	20	4	4	0	0	0	3	.200	4	2	10	0	.385	0	0	0
2025	.269	43	37	134	25	36	10	0	1	21	.366	21	9	46	0	.400	1	0	5
Total	.260	59	40	154	29	40	10	0	1	24	.344	25	11	56	0	.398	1	0	5

T	T V N BATS LEFT			LY COMETC HIGH		unior Aledo, OL Ale WE	- Texas		 Remai Reach Missee Invited Name Select Led Lo Tied p Launc Logge Earnee 	ns 'week ed safely d few we d to play d 2024 F ed as 20 onghorns rogram hed first d first ca d All-Sta	er with plus c-to-week' y in 23 of h eeks in pres for USA Ba Perfect Gan 24 Big 12 l s in sluggin record with home run a areer knock te recognit t 5-5A Offe	after inj is 24 ga season c aseball (ne Seco Player c og (.667 n three h against c with pi ion twic	outfield w uring thun mes playe due to illne Collegiate nd Team A of the Year), while ma nomers in Cal Poly (2 inch-hit sir ce at Aledo	nb on di ed this se ess Nationa All-Amer atching t game vs 2/24/24 igle vs. I	ojected to ving catch eason Il Team fo rican eam lead . Baylor (3	n at Misson Ilowing so in home r 3/24/24)	uri (3/28 phomor	/25) re campai	ign
CAREE	R STAT	ISTIC	S																
YEAR	AVG	GP	GS	AB	R	н	2B	3B	HR	RBI	SLG%	BB	HBP	SO	GDP	OB%	SF	SH	SB
2023	.300	15	4	20	3	6	1	0	0	2	.350	1	0	8	1	.333	0	0	0
2024	.329	59	56	210	50	69	15	1	18	53	.667	27	9	44	3	.423	2	1	3
2025	.358	24	24	95	22	34	7	1	6	22	.642	16	3	24	0	.465	0	0	3
Total	.335	98	84	325	75	109	23	2	24	77	.640	44	12	76	4	.431	2	1	6



NOTES

• Versatile defender who will compete for playing time

• Helped lead Lewisburg to 2023 6A State Championship

BATS LEFT CAREER STAT YEAR AVG 2025 .147 Total .147	TISTIC: GP 17 17	THROWS RIGHT 5 65 8 8 8 0UTF	AB 34 34	HEIGHT 6'2" R 9 9		EIGHT 215 2B 2 2 2 2	3B 0 0	HR 0 0	RBI 2 2	SLG% .206	BB 11	HBP 1	SO 14	GDP 1	OB% .370	SF 0	SH 0	SB 0
YEAR AVG 2025 .147	GP 17 17	GS 8 8	34 34	9 9	5	2	0	0	2	.206		HBP 1		GDP 1				
2025 .147	17 17	8 8	34 34	9 9	5	2	0	0	2	.206		HBP 1		GDP 1				
	17	8	34	9	-						11	1	14	1	.370	0	0	0
T	3	OUTF							<u> </u>	.206	11	1	14	1	.370	0	0	0
TEYN		НОМ	CLA ETOV HIGH		shma vesto OL E	an on, Tex Ball		 Becam Notch Reach Made Earned 	ne first Lo ed first c ed safely collegiat d pair of	wo-sport st onghorn wi areer hit ag v and stole te debut as All-District olayed four	ith three gainst A a base f s pinch f t MVP ho	who also i a RBI in firs tuburn (4/1 for first tim hitter vs. Sa onors in bo	st career 18/25) ne in care am Hous	ted to star start since eer at Mis ston (3/25	e Zach Zuł ssouiri (3/2 5/25)	bia (2/25		m
BATS LEFT		THROWS RIGHT	5	HEIGHT 6'3"		EIGHT 200												
CAREER STA	TISTIC	5																
YEAR AVG	GP	GS	AB	R	H	2B	3B	HR	RBI	SLG%	BB	HBP	SO	GDP	OB%	SF	SH	SB
2025 .462 Total .462	7	<u>3</u>	13 13	3 3	6	0	0	0	<u>3</u>	.462 . 462	2 2	1	4 4	0	.563 .563	0	0	2 2

PIIC	HERS	NO1	ſES													
	T		E	BR'	Y	CE			CHE 7	R	• Ear • Ma • Or • Na	rned fir ide coll iginally med Al	st caree egiate signed I-Distrie	er win ag debut v to play	gainst U s. Texas at Texa ion thre	will com JT Arling A&M-Co as A&M b ee times e Year
T	FX	20	Н	OME HIG	TOW	/N M	Fresh ontgo DL Mc	ome	n ry, Te omery	xas /	•					
	BAT LEF			HROWS	5	HEIG 6'1			GHT 10							
CARE	EER ST	ATIST	ICS													
YEAR	ERA	W	L	APP	GS	CG	SHO	SV	IP	н	R	ER	BB	SO	2B	3B
2025	9.53	1	0	5	0	0	0	0	5.2	6	6	6	7	5	1	0
Total	9.53	1	0	5	0	0	0	0	5.2	6	6	4	7	5	1	0
	C X BAT LEF		P TH	НОМ			S Sen Centre DOL I	ior evill ndia WEI	e, Mic ana St GHT 10	:h.	 Be Sel Ma Ap Sec Eat Ma Ga 	came fi lected i ide 12 s med 20 peared cured fir rned fir ide coll rnered	rst Long n 14th starts in)23 MV in tean rst care st care egiate All-Stat	ghorn to round o three y C All-Co n-high 2 er save er save er win at debut v e honoi	o pitch f 2024 ears at onferen 23 cont with 1- valpar s. Mars rs follow	and 11 into eigh MLB Firs Indiana (ce First 1 ests as sc 2-3 innir aiso (4/1 hall (2/20 wing sen pall at Inc
CARE	EER ST	ATIST	ICS													
	ERA							C1/	10	н	R	ER	BB	~~		
YEAR	ERA	W	L	APP	GS	CG	SHO	SV	IP		IX.			SO	2B	3B
YEAR 2022	5.63	W 2	L 3	APP 16	GS 2	CG 0	SHO 0	0	32.0	п 36	26	20	18	SO 26	2B 4	3B 1
			-													
2022	5.63	2	3	16	2	0	0	0	32.0	36	26	20	18	26	4	1 2 0
2022 2023 2024 <u>2025</u>	5.63 3.86 4.08 3.27	2 3 6 4	3 2 0 1	16 25 18 10	2 0 9 10	0 0 0	0 0 0	0 7 2 0	32.0 37.1 53.0 52.1	36 27 43 41	26 16 28 19	20 16 24 19	18 20 33 23	26 51 72 66	4 4 9 4	1 2 0 0
2022 2023 2024	5.63 3.86 4.08	2 3 6	3 2 0	16 25 18	2 0 9	0 0 0	0 0 0	0 7 2	32.0 37.1 53.0	36 27 43	26 16 28	20 16 24	18 20 33	26 51 72	4 4 9	1 2 0
2022 2023 2024 <u>2025</u>	5.63 3.86 4.08 3.27	2 3 6 4 15	3 2 0 1 6 RI R	16 25 18 10 69 IGH OR EEI	2 9 10 21 T-H, EN RI CL DME H SC		O O O O DED Fresh N Far DL Far	0 7 2 9 9 9 9 9 9 9 9 9 9 9 9 9 9 9 9 9 9	32.0 37.1 53.0 52.1 174.2	36 27 43 41 147	26 16 28 19 89 • Ult • Ma • Eau • Ins • Ori • Na • Ga • Sel • Set • Fat	20 16 24 19 79 ra-com de first med wi pired g iginally mtor is med 20 rnered ected a st single	18 20 33 23 94 petitive career n in col enesis of signed MLB ve 224 Non All-Stat as 2023 .season ke, play	26 51 72 66 215 rright-h start ag legiate of 'SKO to play teran Er th Dakc e honor Perfect school red base	4 9 4 21 ander v aainst U debut v debut v debut v debut v debut v debut v debut v aainst U debut v debut v debut v aainst U debut v debut v de	1 2 0 3 who can T Arlingt vs. Oklah -clap tha is A&M b nson, wh orade Pla nior All-Ame for strikk North D
2022 2023 2024 2025 Total	5.63 3.86 4.08 3.27 4.07	2 3 6 4 15	3 2 0 1 6 RI	16 25 18 10 69 IGH OR EEI	2 9 10 21 T-H, EN RI CL DME H SC	o o o o ANI ANI CI	O O O O DED Fresh N Far DL Far	0 7 2 9 9 9 9 9 9 9 9 9 9 9 9 9 9 9 9 9 9	32.0 37.1 53.0 52.1 174.2 TCH N.D. Davie: GHT	36 27 43 41 147	26 16 28 19 89 • Ult • Ma • Eau • Ins • Ori • Na • Ga • Sel • Set • Fat	20 16 24 19 79 ra-com de first med wi pired g iginally mtor is med 20 rnered ected a st single	18 20 33 23 94 petitive career n in col enesis of signed MLB ve 224 Non All-Stat as 2023 .season ke, play	26 51 72 66 215 rright-h start ag legiate of 'SKO to play teran Er th Dakc e honor Perfect school red base	4 9 4 21 ander v aainst U debut v debut v debut v debut v debut v debut v debut v aainst U debut v debut v debut v aainst U debut v debut v de	1 2 0 3 vho can T Arlingt rs. Oklah I-clap tha is A&M b is A&M b rson, wh orade Pla

NOTES

- mpete for innings out of bullpen
 - gton (3/11/25)
- Corpus Christi (3/4/25)
- before changing commitment last summer
- es at Montgomery

YEAR	ERA	W	L	APP	GS	CG	SHO	SV	IP	н	R	ER	BB	SO	2B	3B	HR	BF	BAVG	WP	HBP	BK	SFA	SHA
2025	9.53	1	0	5	0	0	0	0	5.2	6	6	6	7	5	1	0	1	28	.286	1	0	0	0	0
Total	9.53	1	0	5	0	0	0	0	5.2	6	6	4	7	5	1	0	0	28	.286	1	0	0	0	0
	T		LI	EFT-	HA	ND	ED F	PITC	CHEI	R	• Ha	Ird-throv	wing le	fty who	transiti	oned in	NC nto full-1)TES time st	arter afte	er three	e years a	at India	ina Stati	e

- houlder injury
- strikeouts against Georgia (4/4/25)
- hth inning this season
- rst-Year Player Draft by Philadelphia Phillies
- a State, including nine during junior campaign
- Team selection
- sophomore
- ing against Valparaiso (3/26/23)
- /10/22)
- 20/22)
- nior season
- ndiana State

CAR	EKJI	AIIS	IIC3																					
YEAR	ERA	W	L	APP	GS	CG	SHO	SV	IP	н	R	ER	BB	SO	2B	3B	HR	BF	BAVG	WP	HBP	BK	SFA	SHA
2022	5.63	2	3	16	2	0	0	0	32.0	36	26	20	18	26	4	1	4	154	.227	4	4	1	1	1
2023	3.86	3	2	25	0	0	0	7	37.1	27	16	16	20	51	4	2	5	155	.203	1	1	0	0	1
2024	4.08	6	0	18	9	0	0	2	53.0	43	28	24	33	72	9	0	3	244	.216	11	8	0	3	1
2025	3.27	4	1	10	10	0	0	0	52.1	41	19	19	23	66	4	0	6	225	.215	3	7	0	1	3
Total	4.07	15	6	69	21	0	0	9	174.2	147	89	79	94	215	21	3	17	778	.224	19	19	1	5	5

n start or pitch out of bullpen gton (3/11/25)

ahoma State (2/16/25)

- nat team uses for celebration
- before changing commitment last summer
- ho was coached by Max Weiner from 2018-23

NOTES

- Player of the Year
 - erican
 - keouts (96) and WHIP (0.81)
 - Dakota
 - t Northern State

YEAR	ERA	W	L	APP	GS	CG	SHO	SV	IP	н	R	ER	BB	SO	2B	3B	HR	BF	BAVG	WP	HBP	BK	SFA	SHA
2025	9.00	1	0	7	2	0	0	0	7.0	5	7	7	11	7	0	0	1	39	.192	2	2	2	0	0
																			.192					

	T		E	EA	S 7	ΓΟ	N		ТСН	ER	• Ha • Tos • Tot	s yet to ssed ca taled se	pitch t reer-loi eason-b	his seas ng 3 1/3 est four	inning	s again uts in fi	e expe st Texa: rst care	s State er win	(4/10/24 vs. Hous		nristian (2/20/2	24)	
T	FX	DC		IOME	CL/ TOW	ASS S /N Fr		mor	re od, Te swood		• Co • Gu • Fat • Mc • Un	illected ided Fr ther, Te other, S icle, Bra	All-Dis riendsw rrell, pla hana, p adley Tu	trict rec ood to ayed ba layed vo mis, pla	ognitio	n in 202 up finis at Mary II at Ma seball a	22 h in 5A Hardin ry Hard at Texas	state p -Baylor in-Bayl Luthe	or					
	ba' Rig			HROW RIGHT		HEIG 6'4			IGHT 65															
	EER ST		TICS																					
YEAR 2024	ERA 5.08	W 3	L 1	APP 21	GS 1	CG 0	SHO 0	SV 0	IP 28.1	Н 26	R 17	ER 16	BB 15	SO 27	2B 4	3B 0	HR 2	BF 130	BAVG .245	WP 6	НВР 6	BK 0	SFA 2	SHA 1
otal	5.08	3	1	21	1	0	0	0	28.1	20 26	17	16	15	27	4	0	2	130	.245	6	6	0	2	1
	6.85 2 4 12 12 0 0 0 46. 5.64 4 3 11 10 0 0 44. 3.48 1 0 7 1 0 0 1 10.										 Pic Eau Ap Na Pite Tot Mc Log Tak 	ked up rned fir peared imed to ched in taled ca punted gged w obed A	first wi st caree for firs SEC S 23 gar areer-lo career- rin in co II-Metro	n as Lor er save, t time in oring Ad nes, inc ng six ir high 11 Ilegiate o selecti	nghorn notchin n burnt cademin luding 2 nnings a strikeo	against orange c Honor 22 start against uts at M with for e at Co	Texas seven o agains Roll tw s acros Georgi linnesc ur shute llierville	A&M (4 outs at t Oklah vice s two y a (4/30 ota (3/4 out inn	/23) ings vs. l	y (4/13 ate (2/ Dle Mis Delawa	16/25) s	8/23)		
(EAR 2023 2024 2025	LEI ERR ST ERA 6.85 5.64 3.48	FT TATIS W 2 4 1	TICS 4 3 0	APP 12 11 7	S GS 12 10 1	HEIG 6'2 CG 0 0	SHT 4″ SHO 0 0 0	WEI 2: sv 0 0 1	IGHT	H 53 50 9 112	• Leo R 38 30 4 72	ER 35 28 4 67	BB 27 16 7 50	SO 52 35 7 94	2B 11 7 1 19	3B 1 1 0 2	HR 13 7 2 22	BF 221 202 46 269	BAVG .290 .278 .243 .280	WP 2 1 0 3	HBP 9 3 1 13	BK 0 0 0 0	SFA 1 1 1 3	SHA 1 2 0 3
CARI YEAR 2023 2024 2025 Total	LEI ERR ST ERA 6.85 5.64 3.48	FT ATIST W 2 4 1 7 7 7 T C TS	TICS L 4 3 0 7 L 1 1 1 1 1 1 1 1 1 1 1 1 1	APP 12 11 7 30 EFT- AC AC	s 12 10 1 23 HA E 4 11 (1 E 1 E 1 C HA		S Sen Lamp O Lamp O Lamp	WEI 2 sv 0 1 1 1 PIT(All ior asas mpa	IGHT 22 IP 46.0 44.2 10.1 101.0 CHE D 2 3, Texa	⁵³ 50 9 112 R	R 38 30 4 72 • Foi • Nai • Tos • Str • Tos • Eai • Ma • Bai • Coo • Ga	ER 35 28 4 67 67 rmer two ckname lected a ssed fir suck out taled two rned fir taled two rned fir taled two rned fir taled two rned fir taled two rner two taled to state the tale	BB 27 16 7 50 7 50 7 50 7 50 7 50 7 50 7 50 7 5	SO 52 35 7 94 olayer v gie' ig 12 Ha Academ r comp -high se and seve er victor nound v ig fresh reer hit te recog	2B 11 7 1 19 vith ton onorabl ic All-B lete gar even to en RBI a y in reli	3B 1 1 2 s of exp e Ment ig 12 So me aga earn wi at plate ef at Mo /3 scorr mpaign ahoma 0 wice at	HR 13 7 2 22 Decrience inn 2 2 2 cond innst Bay in 2023 ercer (3 eless at 4/2/22 Lampa	BF 221 202 46 269 DTES e on m 2024 Feam /lor (3/ kas Tec 3 //8/23) : Cal St: :) ::Cal St:	BAVG .290 .278 .243 .280 ound 23/24) h (3/8/2	WP 2 1 0 3 4)	9 3 1 13	0 0 0	1 1 1	1 2 0
FEAR 2023 2024 2025 Fotal	LEI ERA 6.85 5.64 3.48 5.97	FT W 2 4 1 7 7 V C C C S FT C C T S FT		APP 12 11 7 30 EFT- AC AC AC AC AC AC AC AC AC AC AC AC AC	s GS 12 10 1 23 HA E HA E HA E H B C B C C C C C C C C	HEIG 6'2 0 0 0 0 0 0 0 0 0 0 0 0 0 0 0 0 0 0 0	БНТ 4″ 0 0 0 ED F ED F S Sen Lamp ool Lai	WEI 2 5 0 0 1 1 1 2 7 7 7 7 7 7 7 7 7 7 7 7 7 7 7 7	IGHT 22 IP 46.0 44.2 10.1 101.0 CHE D 2 S, Texa sas	53 50 9 112 R	R 38 30 4 72 • Fol • Nic • Sel • Na • Tos • Str • Tot • Eau • Ma • Bai • Co • Ga • Tab	ER 35 28 4 67 67 67 67 67 67 67 67 67 67 67 67 67	BB 27 16 7 50 7 50 7 50 7 50 7 50 7 50 7 50 7 5	SO 52 35 7 94 olayer v gie' g 12 He Academ r comp -high se and seve er victor nound v og fresh reer hit te recog District	2B 11 7 1 19 vith ton onorabl ic All-B lete gau even to en RBI a y in reli with 1 2 man ca vs. Okla gnition t Newco	3B 1 1 2 s of exp e Ment ig 12 So me aga earn wi at plate ef at M. /3 score mpaign whoma l wice at mer of	HR 13 7 2 22 Perience ion in 2 econd inst Bay nat Tes in 2023 ercer (3 eless at 24/2/22 Lampa the Yea	BF 221 202 46 269 OTES e on m 2024 Feam /lor (3/ cas Tec 3/ /8/23) : Cal Sta : : : : : : : : : : : : : : : : : : :	BAVG .290 .278 .243 .280 ound 23/24) h (3/8/2 ate Fulle	WP 2 1 0 3 4)	9 3 1 13	0 0 0 0	1 1 3	1 2 0 3
EAR 023 024 025 otal	LEI ER ST 6.85 5.64 3.48 5.97	FT W 2 4 1 7 7 V C C S FT T C C S FT W	TICS L 4 3 0 7 7 L L V V V V V V T T TICS	APP 12 11 7 30 EFT- AC AC AC AC AC AC AC APP	s GS 12 10 23 HA E HA E HA E H C E H C C C C C C C C	HEIG 6'2 0 0 0 0 0 0 0 0 0 0 0 0 0 0 0 0 0 0 0	ынт 4″′′ о о в ED F ED F S Sen Lamp ool Lai 5HT 1″′	WEI 2 5 0 0 1 1 1 2 7 1 0 0 1 1 1 2 7 1 0 0 0 1 1 1 2 7 7 7 7 7 7 7 7 7 7 7 7 7 7 7 7	IGHT 22 IP 46.0 44.2 10.1 101.0 CHE D 2 S, Texa sas IGHT 08	⁵³ 50 9 112 R 28 аs	R 38 30 4 72 • Fol • Nic • Sel • Na • Tos • Str • Tot • Eau • Ma • Bai • Co • Ga • Tab	ER 35 28 4 67 67 67 67 67 67 67 67 67 67 67 67 67	BB 27 16 7 50 7 50 7 50 7 50 7 50 7 50 7 50 7 5	SO 52 35 7 94 oplayer v gie' g 12 He Academ r comp -high se and seve er victor nound v og fresh reer hit se recog District	2B 11 7 1 19 with ton onorabl ic All-B lete gaa ven to en RBI a y in reli with 1 2 man ca vs. Okla gnition t Newco	3B 1 1 2 s of exp e Ment ig 12 So me aga earn wi at plate ef at Mi /3 score mpaign whoma I wice at mer of	HR 13 7 2 22 22 22 22 22 22 22 22 22 22 22 22	BF 221 202 46 269 OTES e on m 2024 Feam /lor (3/ cas Tec 3/ (as Tec 3/ (a) (a) (a) (a) (a) (a) (a) (a) (a) (a)	BAVG .290 .278 .243 .280 ound 23/24) h (3/8/2 ate Fulle	WP 2 1 0 3 	9 3 1 13 //5/23)	0 0 0	1 1 3 3	1 2 3 3 SHA
EAR 023 024 025 otal	LEI ERA 6.85 5.64 3.48 5.97	FT W 2 4 1 7 7 V C C C S FT C C T S FT		APP 12 11 7 30 EFT- AC AC AC AC AC AC AC AC AC AC AC AC AC	s GS 12 10 1 23 HA E HA E HA E H B C B C C C C C C C C	HEIG 6'2 0 0 0 0 0 0 0 0 0 0 0 0 0 0 0 0 0 0 0	БНТ 4″ 0 0 0 ED F ED F S Sen Lamp ool Lai	WEI 2 5 0 0 1 1 1 2 7 7 7 7 7 7 7 7 7 7 7 7 7 7 7 7	IGHT 22 IP 46.0 44.2 10.1 101.0 CHE D 2 S, Texa sas	53 50 9 112 R	R 38 30 4 72 • Fol • Nic • Sel • Na • Tos • Str • Tot • Eau • Ma • Bai • Co • Ga • Tab	ER 35 28 4 67 67 67 67 67 67 67 67 67 67 67 67 67	BB 27 16 7 50 7 50 7 50 7 50 7 50 7 50 7 50 7 5	SO 52 35 7 94 olayer v gie' g 12 He Academ r comp -high se and seve er victor nound v og fresh reer hit te recog District	2B 11 7 1 19 vith ton onorabl ic All-B lete gau even to en RBI a y in reli with 1 2 man ca vs. Okla gnition t Newco	3B 1 1 2 s of exp e Ment ig 12 So me aga earn wi at plate ef at M. /3 score mpaign whoma l wice at mer of	HR 13 7 2 22 Perience ion in 2 econd inst Bay nat Tes in 2023 ercer (3 eless at 24/2/22 Lampa the Yea	BF 221 202 46 269 OTES e on m 2024 Feam /lor (3/ cas Tec 3/ /8/23) : Cal Sta : : : : : : : : : : : : : : : : : : :	BAVG .290 .278 .243 .280 ound 23/24) h (3/8/2 ate Fulle	WP 2 1 0 3 4)	9 3 1 13	0 0 0 0	1 1 3	1 2 0
FEAR 2023 2024 2025 Total	LEI ER SI 6.85 5.64 3.48 5.97	FT W 2 4 1 7 V C C C C C C C C C C C C C	TICS L 4 3 0 7 L L L L L L L L L L L L L	APP 12 11 7 30 EFT- AC AC AC AC AC AC AC AC AC AC AC AC AC	s GS 12 10 1 23 HA HA HA HA HA GS 0	HEIG 6'2 0 0 0 0 0 0 0 0 0 0 0 0 0 0 0 0 0 0 0	БНТ 4″ ВНО 0 0 0 ED F ED F S Sen Lamp ool Lat БНТ 1″ SHO 0	WEI 2 5 0 0 1 1 1 2 7 1 0 7 1 1 2 7 7 1 0 8 8 8 8 8 9 8 9 8 9 9 1 1 1 9 1 7 1 1 1 9 1 7 1 1 9 1 9 1	IGHT 22 IP 46.0 44.2 10.1 101.0 CHE D 2 S, Texa sas IGHT 08	53 50 9 112 R 28 as	R 38 30 4 72 • Fori • Nai • Sel • Na • Tos • Str • Tot • Ear • Co • Ga • Tak • R 1	ER 35 28 4 67 67 67 67 67 67 67 67 67 67 67 67 67	BB 27 16 7 50 7 50 7 50 7 50 7 50 7 50 7 50 7 5	so 52 35 7 94 94 94 94 94 94 94 95 94 95 95 95 95 95 95 95 95 95 95 95 95 95	2B 11 7 1 19 vith ton onorable ic All-B lete gaa even to en RBI a y in reliver with 1 2 man caa vs. Okla gnition to Newco 2B 1	3B 1 1 2 2 s of exp e Ment ig 12 So me aga earn wi at plate ef at M. /3 scorr mpaign ahoma (wice at mer of 3B 1	HR 13 7 2 22 NC Derriencc ion in 2 eccond inst Bay n at Tez in 2023 eless at 4/2/222 Lampa the Yea	BF 221 202 46 269 OTES e on m 2024 Feam /lor (3/ cas Tec 3/ (as Tec 3/ (a) (as Tec 3/ (a) (a) (a) (a) (a) (a) (a) (a) (a) (a)	BAVG .290 .278 .243 .280 ound 23/24) h (3/8/2 ate Fulle BAVG .600	WP 2 1 0 3 4) 4) erton (3	9 3 1 13 //5/23)	0 0 0 0 0 0 0 0 0	1 1 3 3 5FA 0	1 2 3 3 SHA 0




NOTES

- Right-handed pitcher with electric arm and SEC experience
- Struck out side against Houston Christian (4/8/25)
- Pitched in burnt orange for first time vs. Oklahoma State (2/16/25)
- Appeared in 17 games across two years at LSU
- Posted career-high six strikeouts over 3 1/3 scoreless vs. Texas A&M (5/5/24)
- Registered five straight scoreless outings to begin 2024 campaign
- Named to 2023 SEC First-Year Academic Honor Roll

- Sister, Cocoa, played softball at Mississippi State Gulf Coast
- Brother, Austin, played baseball at Pearl River and West Alabama

YEAR	ERA	W	L	APP	GS	CG	SHO	SV	IP	н	R	ER	BB	SO	2B	3B	HR	BF	BAVG	WP	HBP	ВК	SFA	SHA
2023	INF	0	0	1	0	0	0	0	0.0	0	1	1	3	0	0	0	0	4	.000	1	1	0	0	0
2024	5.60	0	1	16	0	0	0	0	17.2	18	11	11	12	21	2	0	4	82	.269	3	2	0	1	0
2025	2.25	0	0	6	0	0	0	0	4.0	1	1	1	4	7	0	0	0	17	.100	3	2	0	0	1
Total	5.40	0	1	23	0	0	0	0	21.2	19	13	13	19	28	2	0	4	103	.100	7	5	0	1	1



iHT)"	 Father, Bill, played football at Northern Colorado Brother, William, played football at Tufts

CAN																								
YEAR	ERA	W	L	APP	GS	CG	SHO	SV	IP	н	R	ER	BB	SO	2B	3B	HR	BF	BAVG	WP	HBP	BK	SFA	SHA
2023	6.00	0	0	4	0	0	0	0	3.0	3	2	2	4	2	1	0	0	15	.273	1	0	0	0	0
2024	4.37	3	1	19	0	0	0	1	22.2	16	18	11	15	25	1	0	2	102	.190	6	2	0	0	0
2025	18.00	0	0	3	0	0	0	0	1.0	0	4	2	5	0	0	0	0	9	.000	2	1	0	0	0
Total	5.06	3	1	26	0	0	0	1	26.2	19	24	15	24	27	2	0	2	126	.194	9	3	0	0	0



NOTES

NOTES

- Journeyman hard-throwing left-hander who is coming back from Tommy John surgery
- Second-oldest player in college baseball (8/4/1999)
- Earned both undergraduate degree and master's in business analytics at Notre Dame
- Pitched in 52 games, including 18 starts across five years for Fighting Irish
- Notched 10 wins and six saves during time at Notre Dame
- Named to 2023 All-ACC Academic Team
- Selected to ACC Academic Honor Roll twice
- Made co-team-high 17 appearances as redshirt junior
- Posted career-high six strikeouts over 2 2/3 frames at Northwestern (5/16/23)
- Registered 3 2/3 shutout innings in College World Series vs. Texas A&M (6/21/22)
- Tossed career-long seven innings in NCAA Regional vs. Connecticut (6/5/21)
- Secured first career win with five scoreless at Presbyterian (3/1/20)

CARE	EK JI	AIIS	1102																					
YEAR	ERA	W	L	APP	GS	CG	SHO	SV	IP	н	R	ER	BB	SO	2B	3B	HR	BF	BAVG	WP	HBP	BK	SFA	SHA
2020	5.93	1	0	4	4	0	0	0	13.2	13	9	9	3	12	2	0	1	60	.255	2	5	0	1	0
2021	4.92	4	3	18	11	0	0	2	56.2	63	33	31	19	44	7	0	6	251	.278	0	3	1	1	1
2022	4.18	2	1	13	3	0	0	1	23.2	22	11	11	9	24	4	0	2	98	.259	3	2	0	1	1
2023	2.43	3	1	17	0	0	0	3	33.1	22	12	9	14	37	1	0	2	139	.185	3	4	0	0	2
2025	9.00	0	1	3	0	0	0	0	2.0	4	2	2	2	3	1	0	0	12	.500	1	0	0	1	1
Total	4.42	10	6	55	18	0	0	6	126.1	132	67	62	51	120	15	0	11	560	.263	9	14	1	4	5

PITCHERS NOTES

	RIGHT-F	<) PITCHE 38	ĒR
TEXAC	HOMET HIG	CLASS Ju OWN Arlin H SCHOOI	gton, Texas	5
BATS RIGHT	THROWS RIGHT	HEIGHT 6'1"	WEIGHT 218	
CADEED STATISTI	<u></u>			

NOTES


NOTES

NOTES

- Talented right-hander who can start or pitch out of the bullpen in high-leverage spots
- As of April 30, ranks third in SEC (min. 35 inn.) in ERA (1.40)
- Selected to both National Pitcher of the Year and Stopper of the Year Award watch lists
- Earned No. 4 spot on SportsCenter's Top 10 plays for catch vs. Auburn (4/17/25)
- Named 2024 All-Big 12 Honorable Mention
- Emerged as Friday starter to finish off last season
- Pitched career-long seven innings in winning-effort vs. Baylor (3/24/24)
- Allowed zero earned runs over 4 2/3 innings in first career start at Texas Tech (3/9/24)
- Logged first career win in relief against Manhattan (3/11/23)
- Made collegiate debut with two scoreless against Mercer (3/8/23) • Garnered All-District honors twice at Martin
- Tabbed 2022 District Pitcher of the Year
- Father, Travis played golf at TCU
- Brother, Mason, plays college volleyball at Orange Coast College

CAREER	STATISTICS

YEAR	ERA	W	L	APP	GS	CG	SHO	SV	IP	н	R	ER	BB	SO	2B	3B	HR	BF	BAVG	WP	HBP	BK	SFA	SHA
2023	9.35	1	0	8	0	0	0	0	8.2	13	11	9	3	6	5	0	1	45	.325	1	2	0	0	0
2024	3.67	6	4	18	12	0	0	0	73.2	78	39	30	18	50	8	2	8	323	.270	8	6	0	4	6
2025	1.40	6	0	15	0	0	0	5	38.2	29	9	6	10	38	0	0	3	151	.213	2	2	0	1	2
Total	3.35	13	4	41	12	0	0	5	121.0	120	59	45	31	94	14	2	12	519	.258	11	10	0	5	8



RIGHT-HANDED PITCHER CODY HOWARD 41 **CLASS Redshirt Junior** HOMETOWN The Woodlands, Texas

PREVIOUS Baylor

WEIGHT

215

HEIGHT

6'1"

• Earned first career win with two shutout frames vs. North Dakota State (3/15/23) Made collegiate debut against Manhattan (3/12/23)

• Spent freshman year at Baylor and redshirted to preserve eligibility

• Pitched five scoreless in first career start vs. Cal Poly (2/25/24) • Logged victory with four innings of relief against San Diego (2/18/24)

• Paced state of Texas in ERA for 6A schools in 2020

• Named All-District Second Team honoree as sophomore

Guided The Woodlands to 2019 district title

• Right-handed pitcher who is coming into his own • Tossed 2 1/3 scoreless against LSU (3/21/25)

• Brother, Tyler, plays baseball at East Texas Baptist

CAREER STATISTICS

BATS

RIGHT

THROWS

RIGHT

THROWS

RIGHT

CANL	LK JI	AIIJ																						
YEAR	ERA	W	L	APP	GS	CG	SHO	SV	IP	н	R	ER	BB	SO	2B	3B	HR	BF	BAVG	WP	HBP	BK	SFA	SHA
2023	4.00	1	0	8	0	0	0	0	9.0	10	4	4	7	12	2	0	0	44	.270	1	0	0	0	0
2024	10.36	2	2	11	4	0	0	0	24.1	33	29	28	21	17	5	0	6	126	.347	5	5	0	2	3
2025	8.22	1	0	6	0	0	0	0	7.2	8	7	7	9	9	0	0	1	39	.267	3	0	0	0	0
Total	8.56	4	2	25	4	0	0	0	41.0	51	40	39	37	38	7	0	7	209	.315	9	5	0	2	3



BATS

RIGHT

THOMAS BURNS 45 CLASS Sophomore

HEIGHT

6'3"

HOMETOWN Hortonville, Wis. PREVIOUS Arizona State

WEIGHT

230

;	Tallied co-season-best eight punchouts over 4 1/3 frames against Ohio State (2/23/24)	
	Became first Sun Devil to start Opening Day since 2006	
	Struck out seven batters to record win in collegiate debut vs. Santa Clara (2/16/24)	

• Tossed career-long seven innings at Arizona (3/15/24)

• Earned first career save against Dartmouth (2/21/25) • Pitched for first time as Longhorn vs. Ole Miss (2/15/25)

• Hard-throwing right-hander who will be used in key spots • Totaled season-long four innings at Kentucky (4/12/25)

cord win in collegiate debut vs. Santa Clara (2/16/24)

• Made six starts before season-ending injury in lone season at Arizona State

- Garnered All-State recognition twice at Hortonville
- Tabbed 2022 Fox Valley Association Co-Pitcher of the Year
- Mother, Elizabeth, played basketball at Wisconsin-Green Bay

CARE	ER ST	TATIS	TICS																					
YEAR	ERA	W	L	APP	GS	CG	SHO	SV	IP	н	R	ER	BB	SO	2B	3B	HR	BF	BAVG	WP	HBP	ВК	SFA	SHA
2024	4.75	1	1	6	6	0	0	0	30.1	23	16	16	24	39	4	0	7	137	.213	2	3	1	2	0
2025	2.87	0	1	11	0	0	0	3	15.2	11	7	5	8	21	3	0	2	66	.200	0	1	0	1	1
Total	4.11	1	2	17	6	0	0	3	46.0	34	23	21	32	60	7	0	9	203	.209	2	4	1	3	1

			E	CLA HO	H/ AL ASS R DMET	AN KI Redsl	J ER	opho burr	omore 1, Va.		• Ma • Ap • Stru • Ear • Rec	de Lon peared uck out ned fir dshirte	ghorn in 12 d seasor st colle d 2023	debut a ontests	gainst l , includ ix over ctory at gn to p	JTRGV ing thre seaosn Chipol reserve	er who (4/15/2 ee starts long fiv a Colle eligibi	25) s durin ve fran ge (2/* lity	mpete to g 2024 o nes at Ro	ampai	gn at W	alters S		
	BA ⁻			IROWS	5	HEIC 6'C			GHT)7															
CAR	EER ST	TATIS	FICS																					
YEAR	ERA	W	L	APP	GS	CG	SHO	sv	IP	н	R	ER	BB	so	2B	3B	HR	BF	BAVG	WP	HBP	BK	SFA	SHA
2025 Total	3.86 3.86	0	0	4	0	0	0	0	2.1 2.1	5 5	3 3	1	0	2	0	0	0	12 12	.417 .417	0	0	0	0	0
T	FX BA RIG		 тн	НО	CLA DMET GH SC	ASS S OWN	GHT	omor ina, 1	Fexas Oaks	•••••	• Tot	aled pr	ogram	trict hor record ingle-g	three n	o-hitter	s durin		scholasti ts	c caree	er			
	EER ST							-																
YEAR 2024	ERA 5.40	W			~~	~~			100					60		0.0			DAV/C	14/15		DI/		<i>C</i> 114
		0	L 0	APP 11	GS 0	CG 0	SHO 0	SV 0	IP 16.2	H 22	R 12	ER 10	BB 7	SO 14	2B 6	3B 0	HR 5	BF 78	BAVG .319	WP 2	HBP 0	BK 0	SFA 2	SHA 0
2025	4.05	0 0																						
2025 Total	4.05 5.01		0	11	0	0	0	0	16.2	22	12	10	7	14	6	0	5	78	.319	2	0	0	2	0
2025 Total		0	0 0 0	11 4 15 FT- С		ND ND EF	ED CE RT	o o PITC	16.2 6.2 23.1 CHE 5	²² 5 27 R	12 3 15 • Loo • Hel • Old	10 3 13 cal stan lped Cl der bro	7 2 9 dout at haparra ther, Ba	14 8 22 nearby Is reach iiley, pla	6 1 7 Westla postse ayed ba	0 0 0 ke who eason fo iseball a	5 0 5 9 grew t or first t at Oklal	78 28 106 DTES up as d ime in noma	.319 .200 .287	2 2 4 ongho	0 1 1	0 0	2 0	0 0

Ĩ	AND	HANDED DRE LANTI		
TFYDO	HOME HIGH S	ASS Redshir TOWN Hum CHOOL Sun	nble, Texas nmer Creek	(
BATS RIGHT	THROWS RIGHT	HEIGHT 6'2"	WEIGHT 235	

LEFT-HANDED PITCHER

OLANTIS 9

CLASS Freshman

HOMETOWN Thousands Oaks, Calif.

HIGH SCHOOL Westlake

WEIGHT

212

HEIGHT

6'6"

DYLAN

THROWS

LEFT

- NOTES
- Former two-way who lowered arm slot this past fall
- Nicknamed 'Unc'
- Logged eighth-most career appearances (87) in program history
- Tossed season-long 5 2/3 innings against Texas A&M (5/27/25)
- Started 2025 campaign with 11 consecutive scoreless innings across six outings
- Made team-high 29 appearances last year
- Earned undergraduate degree in corporate communication
- Tallied career-high six strikeouts against Texas Tech (5/21/24)
- Pitched career-long six innings in winning effort vs. Sam Houston (3/1/22)
- Redshirted 2021 campaign to preserve eligibility
- Made eight relief appearances and two starts at third base as true freshman
- Earned first career save with final five outs against Sam Houston (2/25/20)
- Younger brother, Jayden, is sophomore infielder/outfielder at Texas
- Cousin, Jon Duplantier, played for Arizona Diamondbacks after standout career at Rice

BATS

LEFT

S-uu		7110																						
YEAR	ERA	W	L	APP	GS	CG	SHO	SV	IP	н	R	ER	BB	SO	2B	3B	HR	BF	BAVG	WP	HBP	BK	SFA	SHA
2020	2.00	0	0	8	0	0	0	3	9.0	4	2	2	3	13	2	0	0	35	.129	0	1	0	0	0
2022	5.93	3	1	17	6	0	0	0	30.1	28	21	20	17	25	2	0	6	141	.248	1	8	1	1	2
2023	2.40	0	0	19	0	0	0	1	15.0	17	8	4	9	16	3	0	1	73	.288	4	3	0	1	1
2024	3.09	2	2	29	0	0	0	3	43.2	29	17	15	17	53	5	0	5	175	.192	3	4	2	2	1
2025	4.70	2	0	14	0	0	0	0	23.0	15	13	12	8	19	4	0	2	96	.186	1	5	0	0	1
Total	3.94	7	3	87	6	0	0	7	121.0	93	61	53	54	126	16	0	14	520	.213	9	21	3	4	5

NOTES

- Highly-touted freshman who figures to play key role as starter or out of bullpen
- As of April 30, leads all SEC pitchers (min. 35 inn) in ERA (0.98)
- In last 16 outings, allowed just two earned runs across 34 2/3 innings
- Has allowed one run over 21 2/3 innings in league play
- Selected to both National Pitcher of the Year and Stopper of the Year Award watch lists
- Named SEC Freshman of the Week twice since March 24
- Struck out career-best eight across four scoreless innings against No. 3 Georgia (4/6/25)
- Mounted career-long 5 1/3 frames in first career start vs. Santa Clara (3/9/25)
- Earned first career save, pitching final three innings against Texas Tech (3/1/25)
- Logged first career win vs. Dartmouth (2/23/25)
- Made collegiate debut against Oklahoma State (2/16/25)
- Originally signed to play at USC before changing commitment last summer
- Picked in 20th round of 2024 MLB First-Year Player Draft by Oakland Athletics
- Set Ventura County record with 0.33 ERA during final campaign

CAR	EER ST	ATIS	ΓΙCS																					
YEAR	ERA	W	L	APP	GS	CG	SHO	SV	IP	н	R	ER	BB	SO	2B	3B	HR	BF	BAVG	WP	HBP	BK	SFA	SHA
2025	0.98	3	0	17	1	0	0	11	36.2	22	6	4	6	52	2	0	2	137	.172	0	2	0	0	1
Total	0.98	3	0	17	1	0	0	11	36.2	22	6	4	6	52	2	0	2	137	.172	0	2	0	0	1

THURSDAY STARTING PITCHER



2024 (Sophomore – UTSA)

- Made team-leading 26 games, including one start
- Paced Roadrunners in wins (10), ERA (3.25), saves (7) and strikeouts (75)
- Held opposing hitters to .256 average over 69.1 innings
- Struck out six and tossed season-long 5.2 frames in lone start to earn victory vs. UT Arlington (2/17)
- Notched first career save after pitching the final three innings against Houston (2/27)
- Tossed 3.1 scoreless in 5-4 win at Texas A&M-Corpus Christi (3/9)
- Recorded four strikeouts in three-inning save vs. East Carolina (3/22)
- Registered season-best seven punchouts over 4.2 innings at Tulane (3/28)
- Totaled four scoreless innings, striking out four batters in 14-4 victory over Charlotte (4/6)

2023 (Freshman – UTSA)

- Appeared in 20 games and made one start
- Posted 5-0 ledger with 4.11 ERA
- Tallied 11 walks and 57 strikeouts across 46 innings
- Pitched three shutdown innings in collegiate debut vs. Tarleton State (2/19)
- Earned first collegiate victory against Saint Mary's (2/25)
- Punched out six batters in three scoreless vs. Incarnate Word (3/1)
- Racked up 2.2 innings without allowing a run at UTRGV (3/21)
- Collected season-high seven strikeouts over three frames against Texas State (4/18)
- Tossed 3.1 innings in 11-6 win over Rice (5/6)

High School

- Two-year letterman at Wimberley High School
- Two-time All-State selection
- Notched 1.28 ERA as senior
- Helped lead Texans to back-to-back bi-district titles
- Registered season-best seven punchouts over 4.2 innings at Tulane (3/28)
- Totaled four scoreless innings, striking out four batters in 14-4 victory over Charlotte (4/6)

- Son of Brandon and Kimberley Riojas
- Has one sister, Raichle
- Cousin, Christopher, played baseball at Concordia
- Intends to major in physical culture & sports

2025 GAME-	·BY-GA	ME																						
DATE		OPPON	IENT		GS	IP	H	R	ER	BB	SO	2B	3B	HR	WP	BK	HBP	BF	SCORE	W	L	SV	ERA	NP
Feb. 14, 20	25	vs. Lo	ouisvi	ille		2.2	3	2	2	0	4	1	0	0	0	0	0	11	3-4	0	0	0	6.75	39
Feb. 21, 20	25	Dartr	nout	h	-	3.0	4	2	2	0	3	0	0	0	0	0	1	14	4-3	1	0	0	6.35	41
Feb. 25, 20	25	Incar	nate	Word		2.0	0	0	0	0	2	0	0	0	0	0	0	6	6-0	0	0	0	4.70	15
Feb. 28, 20	25	vs. W	/ashir	ngton		0.1	2	1	1	1	0	0	0	0	1	0	0	4	10-9	0	0	0	5.63	16
March 4, 20		A&M	-Corp	ous Christi		1.2	0	0	0	0	2	0	0	0	0	0	0	5	15-5	1	0	0	4.66	17
March 8, 20		Santa			-	4.2	3	2	2	3	3	1	0	1	0	0	0	19	8-3	1	0	0	4.40	87
March 16, 2				ppi State		2.0	2	1	1	1	1	1	0	0	0	0	0	9	5-3	1	0	0	4.41	25
March 18, 2			7		•	4.0	3	1	1	0	5	1	0	1	0	0	0	16	7-8	0	. 1	0	3.98	56
March 23, 2					*	5.2	7	2	2	1	6	1	0	0	0	0	1	25	6-2	1	0	0	3.81	87
March 29, 2				ri	*	7.0	2	0	0	0	10	0	0	0	0	0	0	22	7-1	1	0	0	3.00	90
April 6, 202		Geor			*	6.0	3	3	3	4		1	0	2	0	0	1	24	4-3	0	0	0	3.23	89
April 13, 20		at Ke		ky	*	6.2	9	3	3	2	3	1	0	1	0	0	. 1	31	5-4	1	0	0	3.35	114
April 19, 20		Aubu				3.0	2	1	1	0	2	1	0	1	0	0	0	11	14-2	0	0	0	3.33	38
April 25, 20)25	Texas	s A&I	VI	*	5.2	5	0	0	0	3	0	0	0	0	0	2	22	2-1	1	0	0	2.98	89
CAREER STAT	TISTIC	S																						
YEAR E	ERA	W	L	APP	GS	CG	SHO	SV	IP	H	R	ER	BB	SO	2B	3B	HR	BF	BAVG	WP	HBP	BK	SFA	SHA
2022 4	.11	5	0	20	1	0	0	0	46.0	46	21	21	11	57	10	1	7	199	.254	2	4	2	1	2
2024 3	.25	10	3	26	1	0	0	7	69.1	68	29	25	18	75	9	1	8	63	.256	0	1	0	3	0
2025 2	.98	8	1	14	6	0	0	0	54.1	45	18	18	12	51	8	0	6	219	.224	1	6	0	0	0
Total 3	.39	23	4	60	8	0	0	7	169.2	159	68	64	41	183	27	2	21	481	.246	3	11	2	4	2

FRIDAY STARTING PITCHER



2024 (Redshirt Sophomore)

- Appeared in 13 games, earning one start
- Notched 1-0 ledger with 9.28 ERA across 10.2 innings
- Tallied season-long two frames against San Diego (2/17)
- Earned first career victory with 1.2 scoreless innings vs. St. John's (2/27)
- Posted season-best three strikeouts against Texas A&M (3/5)

2023 (Sophomore)

• Redshirted to preserve eligibility

2022 (Freshman)

- Made team-high 32 appearances, including one start
- Notched 3.06 ERA and two saves
- Recorded 16 walks and 32 strikeouts over 35.1 innings
- Started career with eight consecutive scoreless outings
- Tossed shutdown frame in collegiate debut against Rice (2/20)
- Recorded first career save with season-best four strikeouts over season-long three innings vs. Alabama (2/26)
- Logged four-out save in 6-1 win over LSU (3/5)
- Retired side in order with pair of punchouts at South Carolina (3/13)
- Registered two scoreless innings against TCU (4/9)
- Pitched two frames in College World Series vs. Texas A&M (6/19)

High School

- Four-year letterman at Lutheran South Academy
- Two-time All-District honoree
- Garnered All-State accolades as senior
- Guided Pioneers to three state championships

- Parents are Annette Harrison and Tom Dela Garza
- Intends to major in sport management

2025 GA	ME-BY-G	AME																						
DATE		OPPO	NENT		GS	IP	H	R	ER	BB	SO	2B	3B	HR	WP	BK	HBP	BF	SCORE	W	L	SV	ERA	NP
Feb. 15,	2025	vs. C	le Mi	SS	*	6.1	2	0	0	1	6	1	0	0	0	0	2	24	10-0	1	0	0	0.00	75
Feb. 22,	2025	Dart	mout	h	*	3.1	3	2	1	1	2	1	0	0	1	0	. 1	15	3-2	0	0	0	0.93	57
March 1	, 2025	vs. Te	exas 7	Tech	*	5.0	6	1	1	1	7	1	0	0	1	0	0	23	10-5	1	0	0	1.23	95
March 8	, 2025	Sant	a Clai	ra	*	3.0	2	1	1	3	4	1	0	0	0	0	. 1	68	8-3	0	0	0	1.53	68
March 1	6, 2025	at M	ississi	ppi State	э *	4.0	2	2	2	4	5	0	0	0	0	0	. 1	18	5-3	0	0	0	2.08	65
March 2	2, 2025	LSU			*	4.0	4	4	5	2	3	3	0	0	0	0	. 1	20	11-7	0	0	0	2.45	67
March 2	9, 2025	at M	issou	ri	*	4.0	6	4	0	3	2	1	0	1	1	0	1	21	7-4	0	0	0	2.12	79
April 5,	2025	Geo	rgia		*	5.2	6	4	3	1	9	3	0	0	0	1	2	27	7-4	0	0	0	2.55	96
April 12	, 2025	at Ke	entucl	<y< td=""><td>*</td><td>4.2</td><td>7</td><td>3</td><td>3</td><td>0</td><td>5</td><td>1</td><td>0</td><td>0</td><td>0</td><td>0</td><td>. 1</td><td>21</td><td>4-5</td><td>0</td><td>0</td><td>0</td><td>2.93</td><td>81</td></y<>	*	4.2	7	3	3	0	5	1	0	0	0	0	. 1	21	4-5	0	0	0	2.93	81
April 18	, 2025	Aub	urn		*	5.1	4	2	2	3	6	0	0	1	0	0	3	25	8-3	1	0	0	2.98	84
April 26	, 2025	Теха	s A&I	N	*	6.0	4	1	1	1	6	2	0	0	0	0	2	24	3-2	1	0	0	2.81	84
CAREER S	STATISTI	CS																						
YEAR	ERA	W	L	APP	GS	CG	SHO	SV	IP	H	R	ER	BB	SO	2B	3B	HR	BF	BAVG	WP	HBP	BK	SFA	SHA
2022	3.06	0	0	32	1	0	0	2	35.1	34	13	12	16	32	7	1	2	152	.260	1	2	0	1	2
2024	9.28	1	0	13	1	0	0	0	10.2	15	12	11	13	10	2	0	1	63	.341	2	5	0	1	0
2025	2.81	4	0	11	11	0	0	0	51.1	46	25	16	20	55	14	0	2	232	.237	3	15	1	1	1
Total	3.61	5	0	56	13	0	0	2	97.1	95	50	39	49	97	23	1	5	447	.257	6	22	1	3	3

POTENTIAL STARTING PITCHER



High School

- Four-year letterman at Naam Forest High School
- Four-time All-State honoree
- Garnered All-District recognition four times
- Posted 3.07 ERA with 52 strikeouts over 45.2 innings as junior

- Parents are Matthew and Marsha Flores
- Has four siblings, Jordan, Jaden, Kylie and Jameson
- Older brother, Jordan, is member of track and field team at Tarleton State
- Older brother, Jaden, plays baseball at Texas Southern
- Intends to major in physical culture & sports

2025 GAME-BY	GAME																						
DATE	OPP	ONENT		GS	IP	H	R	ER	BB	SO	2B	3B	HR	WP	BK	HBP	BF	SCORE	W	L	SV	ERA	NP
Feb. 25, 2025	Inc	arnate	Word	*	3.0	1	0	0	0	2	0	0	0	0	0	1	10	6-0	1	0	0	0.00	29
March 4, 2025	A&	M-Corp	us Christi	*	3.2	1	3	1	0	3	0	0	0	0	0	3	15	15-5	0	0	0	1.35	65
March 11, 202	25 UT	Arlingt	on		2.1	1	0	0	0	2	0	0	0	0	0	1	9	7-4	0	0	0	1.00	35
March 16, 202	25 at N	Aississi	opi State	*	3.2	2	1	1	2	2	0	0	0	0	0	0	2	4-1	1	0	0	1.42	55
March 25, 202	25 San	n Houst	on		2.2	3	1	0	0	3	0	0	0	0	0	1	10	13-3	0	0	0	1.17	33
March 29, 202	25_at N	Missour	i		1.2	0	0	0	0	1	0	0	0	0	0	1	6	7-1	0	0	0	1.06	12
April 1, 2025	Tex	as State	e		1.2	3	4	0	0	3	1	0	1	0	0	0	9	3-5	0	. 1	0	0.96	39
April 8, 2025	Ho	uston C	Christian		2.2	3	2	2	1	0	1	0	0	0	0	0	12	12-2	1	0	0	1.69	34
April 12, 2025	at k	Kentuck	cy		1.0	0	0	0	0	0	0	0	0	0	0	2	5	4-5	0	0	0	1.61	13
April 15, 2025	UTI	RGV			2.0	0	1	0	0	0	3	0	0	0	0	0	6	11-4	0	0	0	1.48	20
April 19, 2025	Aul	burn			3.2	2	1	1	1	3	1	0	0	0	0	0	14	14-2	1	0	0	1.61	48
April 27, 2025	Tex	as A&N	Λ	*	1.0	2	2	2	4	3	1	0	0	0	0	0	9	6-5	0	0	0	2.17	38
CAREER STATIS	ICS																						
YEAR ERA	W	L	APP	GS	CG	SHO	SV	IP	H	R	ER	BB	SO	2B	3B	HR	BF	BAVG	WP	HBP	BK	SFA	SHA
2025 2.1	74	1	12	4	0	0	0	28.0	19	14	7	8	25	4	0	1	120	.190	0	11	0	0	1
Total 2.17	4	1	12	4	0	0	0	28.0	19	14	7	8	25	4	0	1	120	.190	0	11	0	0	1

POTENTIAL STARTING PITCHER



Career Honors & Accolades

• Second Team All-NTJCAC (2024)

2024 (Freshman – McLennan)

- Made 16 appearances, including 11 starts
- Tallied 9-2 mark with 3.33 ERA
- Registered 75 strikeouts and 12 walks across 70.1 innings
- Struck out five in collegiate debut against Dyersburg State (2/4)
- Posted eight punchouts over four frames vs. Iowa Western (2/11)
- Earned first career win after pitching three innings at Blinn College (2/18)
- Pitched season-long eight frames, striking out nine batters in 3-2 win over Grayson College (4/3)
- Totaled nine punchouts over six innings against Ranger College (4/11)

High School

- Four-year letterman at West High School
- Two-time All-District selection
- Posted 16-4 ledger and 0.86 ERA over interscholastic career
- Tossed no-hitter during final campaign

- Parents are Kim and Kevin Bing
- Has two siblings, Karder and Kenna
- Intends to major in physical culture & sports

2025 GAI	ME-BY-G	AME																						
DATE		OPPO	NENT		GS	IP	H	R	ER	BB	SO	2B	3B	HR	WP	BK	HBP	BF	SCORE	W	L	SV	ERA	NP
Feb. 16,	2025	vs. C	klahom	a State	*	0.2	1	2	2	1	0	0	0	0	0	0	2	6	14-8	0	0	0	27.00	17
Feb. 23,	2025	Dart	mouth		*	4.1	2	1	1	1	2	0	0	0	1	0	2	17	4-1	0	0	0	5.40	4-1
March 2	, 2025	vs. II	linois		*	3.2	4	4	3	1	1	1	1	0	2	0	2	16	15-6	0	0	0	6.23	68
March 9	, 2025	Sant	a Clara			0.2	. 1	0	0	0	1	0	0	0	0	0	1	4	6-1	0	0	0	5.79	15
March 1	8, 2025	UTS	A			5.0	0	0	0	0	4	0	0	0	0	0	0	15	7-8	0	0	0	3.77	55
March 2	5, 2025	Sam	Housto	n	*	4.0	5	2	2	0	4	1	0	0	1	0	0	16	13-3	1	0	0	3.93	59
April 1, 2	2025	Теха	is State		*	6.1	0	1	1	3	2	0	0	0	1	0	0	23	3-5	0	0	0	3.28	81
April 8, 2	2025	Hou	ston Ch	ristian	*	1.1	. 1	0	0	1	1	0	0	0	0	0	0	6	12-2	0	0	0	3.12	28
April 15	, 2025	UTR	GV		*	5.0	5	1	1	0	4	0	0	0	0	0	1	20	11-4	1	0	0	2.90	73
April 29	, 2025	Prair	rie View	A&M	*	3.0	4	1	1	0	1	0	0	0	0	0	0	12	11-2	1	0	0	2.91	40
CAREER S	STATISTI	CS																						
YEAR	ERA	W	L	APP	GS	CG	SHO	SV	IP	H	R	ER	BB	SO	2B	3B	HR	BF	BAVG	WP	HBP	BK	SFA	SHA
2025	2.91	3	0	10	8	0	0	0	34.0	23	12	11	7	20	2	1	0	135	.202	5	8	0	3	3
Total	2.91	3	0	10	8	0	0	0	34.0	23	12	11	7	20	2	1	0	135	.202	5	8	0	3	3



2025 Texas Longhorns Baseball Overall Statistics for Texas (as of Apr 30, 2025) (All games Sorted by Batting avg)



Record: 38-5 Home: 24-3 Away: 9-1 Neutral: 5-1 SEC: 19-2

Player	avg	gp-gs	ab	r	h	2b	3b	hr	rbi	tb	slg%	bb	hp	so	gdp	ob%	sf	sh	sb-att	ро	а	е	fld%
44 Max Belyeu	.358	24-24	95	22	34	7	1	6	22	61	.642	16	3	24	0	.465	0	0	3-6	34	1	1	.972
5 Ethan Mendoza	.353	42-41	167	44	59	7	3	5	31	87	.521	28	3	30	1	.452	1	0	9-10	65	73	2	.986
6 Rylan Galvan	.328	41-38	128	43	42	11	0	12	38	89	.695	36	3	39	2	.485	0	0	7-9	333	22	4	.989
10 Kimble Schuessler	.327	43-43	171	37	56	15	0	6	32	89	.520	14	2	27	2	.381	2	0	3-5	335	39	3	.992
24 Adrian Rodriguez	.302	34-34	129	25	39	9	0	7	17	69	.535	14	3	23	2	.384	0	0	11-12	28	25	6	.898
1 Jalin Flores	.276	43-43	174	37	48	18	0	10	45	96	.552	15	3	42	6	.337	4	0	4-5	71	112	6	.968
43 Tommy Farmer IV	.269	43-37	134	25	36	10	0	1	21	49	.366	21	9	46	0	.400	1	0	5-10	59	1	1	.984
8 Will Gasparino	.268	43-42	164	37	44	12	2	12	45	96	.585	22	2	46	1	.360	1	0	3-3	93	1	1	.989
31 Casey Borba	.241	36-31	112	16	27	7	1	8	29	60	.536	21	4	34	2	.377	1	0	2-2	21	49	4	.946
55 Jonah Williams	.462	7-3	13	3	6	0	0	0	3	6	.462	2	1	4	0	.563	0	0	2-2	3	0	0	1.000
9 Easton Winfield	.265	20-19	49	11	13	4	0	1	8	20	.408	5	0	20	1	.333	0	0	1-1	7	0	2	.778
0 Jayden Duplantier	.179	23-10	39	7	7	3	0	0	4	10	.256	9	1	13	1	.347	0	2	3-6	10	5	0	1.000
35 Jaquae Stewart	.167	18-13	42	5	7	2	0	1	5	12	.286	6	2	15	2	.300	0	0	0-0	1	1	0	1.000
52 Cole Chamberlain	.147	17-8	34	9	5	2	0	0	2	7	.206	11	1	14	1	.370	0	0	0-0	41	7	0	1.000
37 Matt Scott II	.000	5-0	3	0	0	0	0	0	0	0	.000	0	1	3	0	.250	0	0	0-0	0	0	0	.000
42 Oliver Service	.000	5-1	3	1	0	0	0	0	0	0	.000	0	0	2	0	.000	0	0	0-0	17	0	0	1.000
Totals	.290	43	1457	322	423	107	7	69	302	751	.515	220	38	382	21	.395	10	2	53-71	1145	399	33	.979
Opponents	.214	43	1373	160	294	47	1	29	144	430	.313	149	64	395	29	.318	9	15	11-27	1073	373	42	.972

LOB - Team (333), Opp (306). DPs turned - Team (36), Opp (24). CI - Team (1), Galvan 1, Opp (1). IBB - Team (4), Gasparino 2, Belyeu 1, Galvan 1, Opp (1). Picked off - Schuessler 2, Farmer IV 2, Mendoza 1, Duplantier J 1.

(All games Sorted by Earned run avg)

Player	era	w-l	app gs	cg	sho	sv	ip	h	r	er	bb	so	2b	3b	hr	b/avg	wp	hp	bk	sfa	sha
53 Luke Harrison	2.81	4-0	11 11	0	0/1	0	51.1	46	25	16	20	55	14	0	2	.237	3	15	1	1	1
13 Ruger Riojas	2.98	8-1	14 6	0	0/1	0	54.1	45	18	18	12	51	8	0	6	.224	1	6	0	0	0
12 Jared Spencer	3.27	4-1	10 10	0	0/0	0	52.1	41	19	19	23	66	4	0	6	.215	3	7	0	1	3
99 Dylan Volantis	0.98	3-0	17 1	0	0/0	11	36.2	22	6	4	6	52	2	0	2	.172	0	2	0	0	1
38 Max Grubbs	1.40	6-0	15 0	0	0/1	5	38.2	29	9	6	10	38	1	0	3	.213	2	2	0	1	2
4 Jason Flores	2.17	4-1	12 4	0	0/1	0	29.0	19	14	7	8	25	4	0	1	.190	0	11	0	0	1
32 Aiden Moffett	2.25	0-0	60	0	0/0	0	4.0	1	1	1	4	7	0	0	0	.100	3	2	0	0	1
45 Thomas Burns	2.87	0-1	11 0	0	0/1	3	15.2	11	7	5	8	21	3	0	2	.200	0	1	0	1	1
11 Kade Bing	2.91	3-0	10 8	0	0/0	0	34.0	23	12	11	7	20	2	1	0	.202	5	8	0	3	3
27 Grayson Saunier	3.48	1-0	71	0	0/0	1	10.1	9	4	4	7	7	1	0	2	.243	0	1	0	1	0
46 Ethan Walker	3.86	0-0	4 0	0	0/0	0	2.1	5	3	1	0	2	0	0	0	.417	0	0	0	0	0
48 Hudson Hamilton	4.05	0-0	4 0	0	0/0	0	6.2	5	3	3	2	8	1	0	0	.200	2	1	0	0	0
88 Andre Duplantier II	4.70	2-0	14 0	0	0/0	0	23.0	15	13	12	8	19	4	0	2	.183	1	5	0	0	1
41 Cody Howard	8.22	1-0	6 0	0	0/0	0	7.2	8	7	7	9	9	0	0	1	.267	3	0	0	0	0
15 Drew Rerick	9.00	1-0	72	0	0/0	0	7.0	5	7	7	11	7	1	0	1	.192	2	2	2	0	0
34 Will Mercer	9.00	0-1	3 0	0	0/0	0	2.0	4	2	2	2	3	1	0	0	.500	1	0	0	1	1
7 Bryce Navarre	9.53	1-0	50	0	0/0	0	5.2	6	6	6	7	5	1	0	1	.286	1	0	0	0	0
33 Connor McCreery	18.00	0-0	3 0	0	0/1	0	1.0	0	4	2	5	0	0	0	0	.000	2	1	0	0	0
Totals	3.07	38-5	43 43	0	2/2	20	381.2	294	160	130	149	395	47	1	29	.214	29	64	3	9	15
Opponents	7.20	5-38	43 43	0	0/0	2	357.2	423	322	286	220	382	107	7	69	.290	30	38	5	10	2

PB - Team (3), Galvan 3, Opp (4). Pickoffs - Team (11), Bing 4, Harrison 4, Walker 1, Spencer 1, Volantis 1, Opp (6). SBA/ATT

- Galvan (10-16), Harrison (2-7), Volantis (2-5), Chamberlain (1-3), Flores Jas (2-3), Navarre (1-2), Grubbs (0-2), Riojas

(1-2), Spencer (1-2), Walker (1-2), Bing (1-2).

2025 Texas Longhorns Baseball Conference statistics for Texas (as of Apr 30, 2025) (SEC games only Sorted by Batting avg)



Record: 19-2 Home: 11-1 Away: 8-1 SEC: 19-2

Player	avg	gp-gs	ab	r	h	2b	3b	hr	rbi	tb	slg%	bb	hp	so	gdp	ob%	sf	sh	sb-att	ро	а	е	fld%
10 Kimble Schuessler	.358	21-21	81	18	29	6	0	5	20	50	.617	5	1	14	0	.398	1	0	0-1	152	20	2	.989
6 Rylan Galvan	.343	20-20	70	20	24	5	0	6	16	47	.671	17	0	20	0	.471	0	0	4-4	179	10	1	.995
24 Adrian Rodriguez	.283	14-14	46	9	13	3	0	2	4	22	.478	5	2	9	1	.377	0	0	2-3	18	6	1	.960
5 Ethan Mendoza	.279	21-21	86	18	24	3	1	1	9	32	.372	12	3	17	0	.382	1	0	1-2	33	28	0	1.000
8 Will Gasparino	.265	21-21	83	20	22	6	0	5	20	43	.518	5	2	24	0	.322	0	0	3-3	42	1	0	1.000
43 Tommy Farmer IV	.258	21-20	66	9	17	4	0	1	7	24	.364	9	4	24	0	.375	1	0	2-4	30	0	0	1.000
31 Casey Borba	.219	20-19	64	6	14	4	0	4	9	30	.469	12	3	26	1	.367	0	0	2-2	13	31	1	.978
1 Jalin Flores	.198	21-21	86	16	17	4	0	5	17	36	.419	7	0	26	5	.258	0	0	2-2	36	54	2	.978
55 Jonah Williams	.714	3-2	7	2	5	0	0	0	3	5	.714	2	0	1	0	.778	0	0	2-2	3	0	0	1.000
44 Max Belyeu	.259	7-7	27	3	7	0	1	3	9	18	.667	3	0	9	0	.333	0	0	0-0	10	1	1	.917
35 Jaquae Stewart	.188	11-9	32	3	6	2	0	1	5	11	.344	2	2	13	1	.278	0	0	0-0	0	0	0	.000
0 Jayden Duplantier	.138	15-9	29	5	4	2	0	0	2	6	.207	7	0	12	1	.306	0	2	1-4	9	5	0	1.000
9 Easton Winfield	.111	5-4	9	1	1	1	0	0	2	2	.222	2	0	4	0	.273	0	0	0-0	1	0	0	1.000
52 Cole Chamberlain	.083	5-1	12	2	1	0	0	0	0	1	.083	2	0	6	0	.214	0	0	0-0	20	2	0	1.000
37 Matt Scott II	.000	1-0	0	0	0	0	0	0	0	0	.000	0	1	0	0	1.000	0	0	0-0	0	0	0	.000
Totals	.264	21	698	132	184	40	2	33	123	327	.468	90	18	205	9	.361	3	2	19-27	561	186	10	.987
Opponents	.219	21	676	72	148	27	0	16	67	223	.330	69	34	202	13	.321	4	8	5-12	533	186	20	.973

LOB - Team (146), Opp (158). DPs turned - Team (16), Opp (10). IBB - Team (2), Galvan 1, Gasparino 1, Opp (1). Picked off - Mendoza 1, Duplantier J 1, Schuessler 1.

(SEC games only Sorted by Earned run avg)

Player	era	w-l	app g	s cg	sho	sv	ір	h	r	er	bb	so	2b	3b	hr	b/avg	wp	hp	bk :	sfa	sha
99 Dylan Volantis	0.42	1-0	13 (0 0	0/0	10	21.2	11	1	1	3	36	1	0	1	.147	0	2	0	0	0
38 Max Grubbs	1.52	5-0	9 (0 0	0/0	2	23.2	19	5	4	7	23	1	0	2	.235	2	1	0	1	2
13 Ruger Riojas	2.50	5-0	7 (5 0	0/0	0	36.0	30	10	10	8	32	5	0	4	.229	0	5	0	0	0
53 Luke Harrison	3.48	2-0	7	7 0	0/0	0	33.2	33	21	13	14	36	10	0	2	.254	1	11	1	1	0
12 Jared Spencer	4.88	2-1	6 (5 0	0/0	0	31.1	28	17	17	14	37	3	0	5	.237	2	5	0	1	2
41 Cody Howard	0.00	0-0	1 (0 0	0/0	0	2.1	1	0	0	2	2	0	0	0	.125	1	0	0	0	0
32 Aiden Moffett	0.00	0-0	2 (0 0	0/0	0	1.2	0	0	0	1	3	0	0	0	.000	1	1	0	0	1
46 Ethan Walker	0.00	0-0	2 (0 0	0/0	0	0.2	0	0	0	0	0	0	0	0	.000	0	0	0	0	0
45 Thomas Burns	1.86	0-1	4 (0 0	0/0	0	9.2	6	3	2	4	13	2	0	1	.176	0	0	0	0	1
27 Grayson Saunier	2.45	1-0	2 (0 0	0/0	1	3.2	4	1	1	2	2	0	0	0	.308	0	1	0	1	0
4 Jason Flores	3.27	2-0	5 2	2 0	0/0	0	11.0	6	4	4	7	9	2	0	0	.167	0	5	0	0	1
88 Andre Duplantier II	7.71	1-0	5 (0 0	0/0	0	11.2	10	10	10	7	9	3	0	1	.227	1	3	0	0	1
Totals	2.98	19-2	21 2	1 C	0/0	13	187.0	148	72	62	69	202	27	0	16	.219	8	34	1	4	8
Opponents	6.03	2-19	21 2	1 C	0/0	1	177.2	184	132	119	90	205	40	2	33	.264	12	18	1	3	2

PB - Team (1), Galvan 1, Opp (1). Pickoffs - Team (3), Harrison 3, Opp (3). SBA/ATT - Galvan (5-8), Harrison (2-5), Riojas (1-2), Grubbs (0-2), Flores Jas (1-1), Volantis (0-1), Spencer (1-1), Chamberlain (0-1).

GAME-BY-GAME – HITTING

<u># GAME</u>	<u>AB</u>	R	H	<u>RBI</u>	<u>2B</u>	<u>3B</u>	HR	TB	BB	<u>IBB</u>	<u>SB</u>	<u>CS</u>	<u>HBP</u>	<u>SAC</u>	<u>SF</u>	<u>GDP</u>	K	<u>P0</u>	A	E	LOB	Avg
1 2/14 vs. Louisville ^	40	3	9	3	1	0	2	16	2	0	0	0	0	0	0	0	16	29	13	2	9	.225
2 2/15 vs. Ole Miss ^	30	10	11	10	3	1	1	19	4	0	1	0	2	0	0	0	11	21	9	1	6	.286
3 2/16 vs. #17 Oklahoma State ^	40	14	15	11	4	0	3	28	10	1	4	0	2	0	1	1	13	27	5	1	13	.318
4 2/21 vs. Dartmouth	27	4	6	4	3	0	0	9	6	0	1	1	0	0	2	0	7	27	8	1	7	.299
5 2/22 vs. Dartmouth	32	3	8	2	2	0	0	10	1	0	0	0	0	0	0	0	8	27	9	2	6	.290
6 2/23 vs. Dartmouth	31	4	8	4	1	1	1	14	4	0	1	1	3	0	0	1	5	27	16	0	10	.285
7 2/25 vs. Incarnate Word	34	6	11	6	2	1	2	21	5	0	3	1	0	0	0	0	4	27	9	0	9	.291
8 2/28 vs. Washington &	33	10	12	9	0	1	3	23	4	0	0	0	1	0	0	3	10	27	6	2	4	.300
9 3/1 vs. Texas Tech &	39	10	11	9	2	0	3	22	8	0	2	0	2	0	0	0	10	27	8	4	12	.297
10 3/2 vs. Illinois &	42	15	17	14	7	0	0	24	6	0	2	0	0	0	0	0	7	27	13	1	9	.310
11 3/4 vs. A&M-Corpus Christi	36	15	15	14	4	0	5	34	7	0	3	2	1	0	0	0	3	24	7	2	6	.320
12 3/7 vs. Santa Clara	29	4	7	4	4	0	1	14	8	0	3	1	1	0	0	0	8	27	13	0	11	.315
13 3/8 vs. Santa Clara	33	8	10	8	5	0	0	15	7	0	1	2	3	0	0	0	6	27	13	0	11	.314
14 3/9 vs. Santa Clara	31	6	8	5	1	0	1	12	7	0	1	0	0	0	0	2	11	27	12	0	8	.310
15 3/11 vs. UT Arlington	36	7	11	7	4	1	0	17	6	0	1	0	0	0	1	0	6	27	7	0	12	.310
16 3/14 at Mississippi State*	35	8	9	7	0	1	2	17	1	0	0	1	1	0	0	0	11	27	5	0	2	.307
17 3/16 at Mississippi State*	26	5	5	5	2	0	1	10	5	0	0	0	1	0	0	0	12	21	5	1	6	.301
18 3/16 at Mississippi State*	27	4	7	4	2	0	1	12	3	0	0	0	1	0	0	1	9	21	12	1	6	.300
19 3/18 vs. UTSA	47	7	12	6	2	0	3	23	4	0	2	1	1	0	0	0	10	36	10	2	9	.296
20 3/21 vs. #2 LSU*	36	2	8	2	0	0	1	11	0	0	0	0	0	0	0	0	11	27	6	0	7	.292
21 3/22 vs. #2 LSU*	37	11	13	10	1	0	2	20	7	0	1	0	0	0	0	0	7	27	12	1	9	.295
22 3/23 vs. #2 LSU*	35	6	11	6	2	1	1	18	2	0	2	1	0	0	0	0	8	27	12	1	7	.296
23 3/25 vs. Sam Houston	32	13	16	13	6	0	3	31	3	0	0	1	0	0	1	1	6	21	5	1	3	.305
24 3/28 at Missouri*	33	15	11	14	1	0	5	27	8	0	1	0	2	0	0	0	7	21	10	0	7	.306
25 3/29 at Missouri*	35	7	10	7	2	0	3	21	3	0	2	0	1	0	0	2	8	27	13	2	5	.305
26 3/29 at Missouri*	34	7	7	5	1	0	2	14	9	1	4	0	3	1	0	0	11	27	13	0	13	.301
27 4/1 vs. Texas State	34	3	8	2	3	0	1	14	6	1	1	0	1	0	0	1	12	27	12	2	11	.299
28 4/4 vs. #3 Georgia*	29	5	5	5	2	0	2	13	8	0	2	0	0	0	0	0	11	27	9	0	8	.295
29 4/5 vs. #3 Georgia*	29	7	6	7	3	0	1	12	7	0	0	1	0	0	1	0	13	27	12	1	6	.292
30 4/6 vs. #3 Georgia*	32	4	8	4	1	0	2	15	5	0	0	1	2	0	0	1	12	30	7	0	8	.291
31 4/8 vs. Houston Christian	27	12	9	12	4	0	1	16	7	0	1	0	2	0	1	1	4	21	8	0	7	.292
32 4/11 at Kentucky*	37	6	11	6	4	0	0	15	5	0	0	0	0	0	0	0	12	27	5	0	9	.292
33 4/12 at Kentucky*	51	4	8	3	2	0	2	16	5	0	1	1	2	0	0	1	18	42	9	1	9	.286
34 4/13 at Kentucky*	31	5	9	5	4	0	0	13	4	1	2	0	1	1	1	1	5	27	12	1	6	.287
35 4/15 vs. UTRGV	32	11	10	11	4	0	0	14	8	0	0	0	3	0	1	1	8	27	6	1	9	.287
36 4/17 vs. #8 Auburn*	30	3	8	3	1	0	1	12	1	0	0	1	1	0	0	1	9	27	12	0	5	.286
37 4/18 vs. #8 Auburn*	32	8	11	7	3	0	0	14	4	0	0	1	2	0	0	2	11	27	4	0	6	.288
38 4/19 vs. #8 Auburn*	37	14	15	14	3	0	4	30	3	0	1	0	1	0	0	0	6	21	7	0	7	.291
39 4/22 at Texas State	39	14	13	14	3	0	3	25	14	0	3	0	0	0	0	0	8	27	9	0	12	.292
40 4/25 vs. Texas A&M*	30	2	7	2	2	0	1	12	1	0	0	1	0	0	0	0	6	27	10	1	5	.291
41 4/26 vs. Texas A&M*	31	3	7	2	1	0	1	11	3	0	2	0	0	0	0	0	12	27	5	0	7	.290
42 4/27 vs. Texas A&M*	31	6	8	5	3	0	1	14	6	0	1	0	0	0	1	0	6	27	6	0	8	.289
43 4/29 vs. Prairie View A&M*	35	11	12	11	2	0	3	23	3	0	5	0	0	0	0	1	4	27	15	1	3	.290

* Southeastern Conference game | ^ Globe Life Field | & Las Vegas Ballpark

GAME-BY-GAME – PITCHING

<u>#</u>	GAME	<u>IP</u>	H	<u>R</u>	<u>ER</u>	<u>BB</u>	<u>so</u>	<u>2B</u>	<u>3B</u>	<u>HR</u>	<u>WP</u>	<u>BK</u>	<u>HBP</u>	<u>DP</u>	<u>IBB</u>	<u>Score</u>	<u>W</u>	Ŀ	<u>SV</u>	<u>ERA</u>
1	2/14 vs. Louisville ^	9.2	11	4	4	2	13	2	0	0	0	0	2	2	0	3-4	0	1	0	3.72
2	2/15 vs. Ole Miss ^	7.0	2	0	0	1	6	1	0	0	0	0	2	0	0	10-0	1	1	0	2.16
3	2/16 vs. #17 Oklahoma State ^	9.0	10	8	8	8	9	2	0	1	3	0	2	1	0	14-8	2	1	0	4.21
4	2/21 vs. Dartmouth	9.0	7	3	3	6	11	0	0	0	0	0	1	0	0	4-3	3	1	1	3.89
5	2/22 vs. Dartmouth	9.0	5	2	1	4	7	1	0	0	1	1	2	1	0	3-2	4	1	2	3.30
6	2/23 vs. Dartmouth	9.0	3	1	1	1	6	0	0	0	1	0	2	1	0	4-1	5	1	2	2.91
7	2/25 vs. Incarnate Word	9.0	2	0	0	2	8	0	0	0	2	0	1	1	0	6-0	6	1	2	2.48
8	2/28 vs. Washington &	9.0	12	9	9	5	14	0	0	2	1	0	2	1	0	10-9	7	1	3	3.31
9	3/1 vs. Texas Tech &	9.0	10	5	3	3	14	1	0	0	1	0	0	0	0	10-5	8	1	4	3.28
10	3/2 vs. Illinois &	9.0	8	6	3	1	5	1	1	1	2	0	2	2	0	15-6	9	1	4	3.25
11	3/4 vs. A&M-Corpus Christi	8.0	3	5	1	6	9	0	0	0	0	0	3	0	0	15-5	10	1	4	2.98
12	3/7 vs. Santa Clara	9.0	5	2	2	3	12	1	0	0	1	0	1	0	0	4-2	11	1	5	2.90
13		9.0	5	3	3	6	8	2	0	1	0	0	1	2	0	8-3	12	1	5	2.90
	3/9 vs. Santa Clara	9.0	5	1	1	3	5	1	0	0	0	0	1	3	0	6-1	13	1	5	2.77
15	3/11 vs. UT Arlington	9.0	7	4	4	3	5	1	0	0	0	1	1	0	0	7-4	14	1	6	2.85
16		9.0	9	7	7	4	11	2	0	2	1	0	0	0	0	8-7	15	1	7	3.11
	3/16 at Mississippi State*	7.0	6	3	3	5	6	1	0	0	0	0	1	1	0	5-3	16	1	8	3.15
	3/16 at Mississippi State*	7.0	4	1	1	4	4	0	0	0	0	0	2	2	0	4-1	17	1	9	3.06
19	3/18 vs. UTSA	12.0	10	8	7	7	13	3	0	3	2	0	1	0	0	7-8	17	2	9	3.22
	3/21 vs. #2 LSU*	9.0	13	8	8	6	11	2	0	1	2	0	2	0	0	2-8	17	3	9	3.46
21		9.0	9	7	4	2	8	3	0	1	0	0	2	0	0	11-7	18	3	10	3.49
	3/23 vs. #2 LSU*	9.0	7	2	2	2	11	1	0	0	0	0	1	1	0	6-2	19	3	11	3.42
	3/25 vs. Sam Houston	7.0	8	3	2	0	8	1	0	0	1	0	1	1	0	13-3	20	3	11	3.39
24		7.0	6	4	4	4	7	2	0	0	0	0	0	1	0	15-4	21	3	11	3.45
	3/29 at Missouri*	9.0	11	4	0	4	11	1	0	1	3	0	1	1	0	7-4	22	3	12	3.31
	3/29 at Missouri*	9.0	2	1	1	2	11	0	0	0	0	0	1	1	0	7-1	23	3	12	3.22
	4/1 vs. Texas State	9.0	3	5	1	3	6	1	0	1	1	0	0	0	0	3-5	23	4	12	3.13
28		9.0	3	1	1	4	12	0	0	1	0	0	0	1	0	5-1	24	4	13	3.05
	4/5 vs. #3 Georgia*	9.0	8	4	3	1	11	3	0	0	0	1	2	1	0	7-4	25	4	13	3.05
	4/6 vs. #3 Georgia*	10.0	4	3	3	5	15	1	0	2	0	0	1	1	0	4-3	26	4	13	3.04
31		7.0	4	2	2	5	5 14	1	0	0	1	0	1	0	0	12-2	27	4	13	3.03
	4/11 at Kentucky*	9.0	12	5	4	4		0	0	1	0	0	3	0	0	6-3 4-5	28 28	4	14 14	3.03
	4/12 at Kentucky* 4/13 at Kentucky*	9.0	12	5	4	3	16 4	1	0	1	0	0	2	2	0	4-5 5-4	28	5	14	3.00
_	4/15 vs. UTRGV	9.0	9	4	4	0	4	0	0	0	0	0	1	3	0	5-4 11-4	30	5	15	2.97
	4/17 vs. #8 Auburn*	9.0	5	2	2	2	8	0	0	1	0	0	1	0	0	3-2	31	5	16	2.97
37		9.0	6	3	3	3	11	0	0	2	0	0	5	0	0	8-3	32	5	16	2.95
	4/19 vs. #8 Auburn*	7.0	4	2	2	2	6	2	0	1	1	0	0	0	0	14-2	33	5	16	2.93
30 39		7.0 9.0	4	∠ 11	∠ 11	2	13	2	0	4	2	0	3	1	0	14-2	33 34	5	17	2.94
39 40	4/22 at Texas State 4/25 vs. Texas A&M*	9.0	8	1	0	0	10	1	0	4	0	0	2	2	0	2-1	35	5	18	3.07
40		9.0 9.0	8 5	2	2	4	10	3	0	0	0	0	2	2	0	3-2	35	5	18	3.07
	4/20 vs. Texas A&M*	9.0	9	5	5	6	5	3	0	1	0	0	2	1	1	6-5	37	5	20	3.04
	4/27 vs. Texas A&M ^a 4/29 vs. Prairie View A&M	9.0 9.0	8	2	2	3	6	0	0	0	2	0	0	1	0	0-5 11-2	37	5	20	3.09
43	4/27 vs. Frairie view A&W	9.0	0	2	2	3	0	0	0	0	2	0	0	I	0	11-2	30	Э	20	3.07

* Southeastern Conference game | ^ Globe Life Field | & Las Vegas Ballpark

GAME	<u>FINAL</u>	WP	LP	SAVE	<u>W-L</u>	SEC W-L	<u>ATT.</u>	HOME TOT	<u>. TIM</u>
2/14 vs. Louisville	L, 4-3 (10)	Biven (1-0)	Mercer (0-1)	-	0-1	0-0	8,344	0	3:25
2/15 vs. Ole Miss	W, 10-0 (7)	Harrison (1-0)	Maddox (0-1)	-	1-1	0-0	13,289	0	2:25
2/16 vs. #17 Oklahoma State 4	^ W, 14-8	Rerick (1-0)	Wech (0-2)	-	2-1	0-0	10,138	0	4:28
2/21 vs. Dartmouth	W, 4-3	Riojas (1-0)	Dumsky (0-1)	Burns (1)	3-1	0-0	6,307	6,307	3:01
2/22 vs. Dartmouth	W, 3-2	Duplantier II (1-0)	Loeger (0-1)	Grubbs (1)	4-1	0-0	6,433	12,740	2:54
2/23 vs. Dartmouth	W, 4-1	Volantis (1-0)	Isler (0-1)	-	5-1	0-0	6,910	19,650	2:40
2/25 vs. Incarnate Word	W, 6-0	Flores (1-0)	Garcia (2-1)	-	6-1	0-0	6,964	26,614	2:42
2/28 vs. Washington &	W, 10-9	Spencer (1-0)	Banks (1-2)	Grubbs (2)	7-1	0-0	4,777	26,614	3:36
3/1 vs. Texas Tech &	W, 10-5	Harrison (2-0)	Pirko (0-1)	Volantis (1)	8-1	0-0	6,021	26,614	3:33
3/2 vs. Illinois &	W, 15-6	Grubbs (1-0)	Weber (0-2)	-	9-1	0-0	4,567	26,614	3:24
3/4 vs. A&M-Corpus Christi	W, 15-5 (8)	Riojas (2-0)	LaRusso (1-1)	-	10-1	0-0	6,938	33,552	3:26
3/7 vs. Santa Clara	W, 4-2	Spencer (2-0)	Gomez (1-2)	Grubbs (3)	11-1	0-0	7,292	40,844	3:12
3/8 vs. Santa Clara	W, 8-3	Riojas (3-0	Martinez (1-2)	-	12-1	0-0	7,323	48,167	3:25
3/9 vs. Santa Clara	W, 6-1	Volantis (2-0)	Bayler (1-1)	-	13-1	0-0	7,197	55,364	2:43
3/11 vs. UT Arlington	W, 7-3	Navarre (1-0)	Zahradnik (0-1)	Burns (2)	14-1	0-0	7,294	62,661	3:19
3/14 at Mississippi State*	W, 8-7	Duplantier II (2-0)	Hungate (1-1)	Volantis (2)	15-1	1-0	11,238	62,661	3:06
3/16 at Mississippi State*	W, 5-3 (7)	Riojas (4-0)	Williams (0-1)	Volantis (3)	16-1	2-0	11,961	62,661	2:29
3/16 at Mississippi State*	W, 4-1 (7)	Flores (2-0)	Ligon (2-2)	Grubbs (4)	17-1	3-0	11,961	62,661	2:34
3/18 vs. UTSA	L, 8-7 (12)	Owens (3-1)	Riojas (4-1)	-	17-2	3-0	7,378	70,039	4:46
3/21 vs. #2 LSU*	L, 8-2	Anderson (5-0)	Spencer (2-1)	Cowan (2)	17-3	3-1	6,838	76,877	3:15
3/22 vs. #2 LSU*	W, 11-7	Grubbs (2-0)	Benge (0-1)	Volantis (4)	18-3	4-1	7,100	83,977	3:36
3/23 vs. #2 LSU*	W, 6-2	Riojas (5-1)	Shores (4-1)	Volantis (5)	19-3	5-1	7,211	91,188	3:03
3/25 vs. Sam Houston	W, 13-3 (7)	Bing (1-0)	Valadez (2-2)	-	20-3	5-1	6,671	97,859	2:30
3/28 at Missouri*	W, 15-4 (7)	Spencer (3-1)	Lohse (0-4)	-	22-1	6-1	1,453	97,859	2:58
3/29 at Missouri*	W, 7-4	Grubbs (3-0)	Jacobi (2-3)	Volantis (6)	22-3	7-1	2,092	97,859	3:20
3/29 at Missouri*	W, 7-1	Riojas (6-1)	Kehlenbrink (0-2)	-	23-3	8-1	2,092	97,859	2:55
4/1 vs. Texas State	L, 3-5	Laws (1-0)	Flores (2-1)	Valentin (1)	23-4	8-1	7,047	104,906	2:59
4/4 vs. #3 Georgia	W, 5-1	Spencer (4-1)	Goldstein (0-1)	Volantis (7)	24-4	9-1	7,246	112,152	3:13
4/5 vs. #3 Georgia	W, 7-4	Grubbs (4-0)	Smith (2-1)	-	25-4	10-1	7,192	119,344	3:00
4/6 vs. #3 Georgia	W, 4-3 (10)	Volantis (3-0)	Zeldin (1-1)	-	26-4	11-1	6,974	126,318	3:20
4/8 vs. Houston Christian	W, 12-2 (7)	Flores (3-1)	Hamilton (0-1)	-	27-4	11-1	6,526	132,844	2:30
4/11 at Kentucky*	W, 6-3	Grubbs (5-0)	Rouse (3-1)	Volantis (8)	28-4	12-1	3,134	132,844	3:36
4/12 at Kentucky*	L, 4-5 (15)	Hentschel (1-2)	Burns (0-1)	-	28-5	12-2	3,586	132,844	5:12
4/13 at Kentucky*	W, 5-4	Riojas (7-1)	Cleaver (3-2)	Saunier (1)	29-5	13-2	3,629	132,844	3:25
4/15 vs. UTRGV	W, 11-4	Bing (2-0)	Limas (1-2)	-	30-5	13-2	7,163	140,007	3:04
4/17 vs. #8 Auburn*	W, 3-2	Grubbs (6-0)	Myers (0-2)	Volantis (9)	31-5	14-2	7,211	147,218	2:39
4/18 vs. #8 Auburn*	W, 8-3	Harrison (3-0)	Fisher (1-1)	-	32-5	15-2	7,290	154,508	3:11
4/19 vs. #8 Auburn*	W, 14-2 (7)	Flores (4-1)	Alvarez (1-1)	-	33-5	16-2	7,328	161,836	2:37
4/22 at Texas State	W, 14-11	Howard (1-0)	Tovar (2-4)	Burns (3)	34-5	16-2	3,217	161,836	4:30
4/25 vs. Texas A&M*	W, 2-1	Riojas (8-1)	Prager (2-3)	Volantis (10)	35-5	17-2	7,942	169,778	3:15
4/26 vs. Texas A&M*	W, 3-2	Harrison (4-0)	Lamkin (3-5)	Volantis (11)	36-5	18-2	7,808	177,586	3:12
4/27 vs. Texas A&M*	W, 6-5	Saunier (1-0)	McCoy (3-2)	Grubbs (5)	37-5	19-2	7,930	185,516	3:25
4/29 vs. Prairie View A&M	W, 11-2	Bing (3-0)	Herrera (0-1)		38-5	19-2	6,813	192,329	2:49

* Southeastern Conference game | ^ Globe Life Field | & Las Vegas Ballpark



2025 TEXAS LONGHORNS BASEBALL







JALIN

KADE

BING

West, TX

ACE

WHITEHEAD

Lamnasas TX

MATTHEW

OF R/R 6-4 210 Fr.

SCOTT II

Spring, TX

Ð

48

LHP L/L 5-11 208 Sr.

LHP L/L 6-1 185 So.

11

FLORES

San Antonio, TX

INF R/R 6-2 210 Jr.










GRAYSON SAUNIER Memnhis, TN





CARSON 36 LUNA INF R/R 6-1 187 Fr. Houston, TX





Ashhurn, VA







HUDSON

Spring, TX

HAMILTON

RHP R/R 6-1 225 So.





FLORES

Wylie, TX

JARED

BLAKE

Austin TX

MAX

SAM

RICHARDSON

Senatobia, MS

NOLAN

Associate Head Coach

CAIN

39

INF/OF R/R 6-1 215 Fr.

50

GRUBBS

Arlington, TX

RHP R/R 6-1 218 Jr.

38

29

SPENCER

Centreville, MI

LHP L/L 6-3 210 Sr.

12



INF R/R 5-10 185 So. Bedford, TX

RUGER

RIOJAS

Wimberley, TX

RHP R/R 6-0 192 Jr.

18



DREW

RERICK

Fargo, ND

RHP R/R 6-5 250 Fr.

15

BRYCE GALVAN C R/R 6-0 215 Jr. Sinton, TX

NAVARRE LHP L/L 6-1 210 Fr. Montgomery, TX



TUMIS Friendswood, TX





34

MERCER

Houston TX

WILL

GASPARINO

Los Angeles, CA

8

CONNOR MCCREERY RHP R/R 6-6 238 Jr.


Williston Park, NY

WILL

LHP R/L 6-1 230 R-Sr.

JAQUAE 35 STEWART INF L/L 5-10 227 So. Sinton TX

TOMMY **FARMER IV**





45


THOMAS BURNS RHP R/R 6-3 230 So.

Hortonville, WI



88 **DUPLANTIER II** RHP R/R 6-2 235 R-Sr. Humble, TX





EASTON Ŗ WINFIELD OF R/R 6-6 225 So. OF L/R 6-0 215 So. Alvin, TX



ADRIAN 24 RODRIGUEZ OF R/R 6-1 230 Fr.

INF S/B 6-2 210 Fr. Flower Mound, TX



CASEY 32 INF R/R 6-1 210 So.

AIDEN MOFFETT RHP R/R 6-3 230 Jr. Mount Olive, MS



43

Santa Monica, CA

JONAH

WILLIAMS

Galveston, TX

MICHAEL

Student Assistant

CANTU

OF/LHP L/L 6-3 200 Fr.

55

11





CHANCE

Austin, TX


COVERT II

57





ANDRE LHP L/L 6-2 213 Fr.



CODY Λ HOWARD RHP R/R 6-1 215 R-Jr. The Woodlands, TX

COLE

Novato, CA

TROY

TULOWITZKI

Assistant Coach

2

CHAMBERLAIN

C/INF L/R 6-2 215 Fr.

52





Detroit, MI

LUKE

MAX

WEINER

Assistant Coach

40

HARRISON

Friendswood, TX

LHP L/L 6-2 215 R-Jr.

58



C R/R 6-0 208 So.

