

- >> SIX OF THE 20 LARGEST **CROWDS IN SCHOOL HISTORY** IN TERMS OF TICKETS SOLD **SET IN 2011**
- >> NEW SINGLE-GAME ATTENDANCE RECORD OF 11,462 SET AGAINST LSU **ON APRIL 9, 2011**
 - > THIRD NATIONALLY IN AVERAGE ATTENDANCE WITH AN AVERAGE OF 7,932 FANS PER GAME
 - **NINETEEN CROWDS OF 7,000 OR MORE DURING THE 2011** SEASON
 - HOME RECORD OF 24-7 IN

















ARKANSAS BASEBALL 1-20
Table of Contents/Quick Facts1
Razorback Tradition2-3
Gameday at Baum Stadium4-5
Razorbacks in Major League Baseball6-7
Arkansas with Team USA8-9
Strength & Conditioning10
Sports Medicine11
Travel12
Community Service13
Media Coverage14
Media Information15
ArkansasRazorbacks.com16
Razorback Sports Network from IMG17
Numerical Roster18
Alphabetical Roster/Breakdown 19
Radio/TV Roster20
17-331134
2012 RAZORBACKS 21.77
Head Coach Dave Van Horn22-25
Assistant Coach Todd Butler26-27
Assistant Coach Dave Jorn28-29
Clay Goodwin/Kelly Moore
Brian Walker/Matt Willard/Support Staff31
Diamond Dolls32
RBI Girls
Barrett Astin
Sam Bates36-37
DJ Baxendale38-39
Bo Bigham40-41
Tim Carver42-43
Trent Daniel44-45
Randall Fant46-47
Dominic Ficociello48-49
Eric Fisher50-51
Jeff Harvill52-53
Cade Lynch54-55

RKANGAG RAGERALI

Brandon Moore56-57	H
Jacob Morris58-59	A
Matt Reynolds60-61	1
Nolan Sanburn62-63	1
Ryne Stanek64-65	1
Colby Suggs66-67	1
Matt Vinson68-69	2
Jake Wise70-71	2
Newcomers72-77	Ν
	C
BAUM STADIUM 79-86	A
Baum Stadium80-84	A
Top Moments in Baum Stadium History85	Ν
George Cole Field86	A
	Т
2011 REVIEW 87-105	lr
Season Review88-89	C
Overall Stats90	S
SEC Stats91	C
Results92	S
Starting Lineups (Batting Order)93	Y
Starting Lineups (Defense)94	Y
Game-by-Game Hitting95	Y
Game-by-Game Pitching96	Y
Team & Individual Game Highs97	A
Miscellaneous Stats	A
Arkansas Home Run Chart	
Honors & Awards100	U
Razorbacks in Summer Ball101	٦T
Departed Player Career Stats102-103	U
2011 SEC Review104	۷
SEC Team Stats105	J
	A
2012 OPPONENTS 107-116	R
2012 Opponents 108-116	R
2012 SEC Baseball Tournament116	

HISTORY & RECORDS117-166
Arkansas Baseball History 118-119
1979 College World Series Team120
1985 College World Series Team121
1985 College World Series Team121 1987 College World Series Team122
1989 College World Series Team123
1989 College World Series Team123
2004 College World Series Team124
2009 College World Series Team125
NCAA Tournament History126
Conference Tournament History127
All-Americans128
All-Conference Selections129
MLB Draft Picks 130-131
All-Time Lettermen 132-135
Team Records 136-139
Individual Records 140-141
Career Batting Records142
Season Batting Records143
Career Pitching Records144
Season Pitching Records145
Year-by-Year Hitting146
Year-by-Year Pitching147
Year-by-Year Leaders 148-150
Year-by-Year Results151
Arkansas vs. All Opponents 152-153
All-Time Results 154-166
221 F. K. 1. 1.
UNIVERSITY OF ARKANSAS 167-176
The University 168-169
University Chancellor/FAR170
Vice Chancellor and Director of Athletics
Jeff Long171
Athletic Administration 172-173
Razorback Support Services 174-175
Razorback Foundation176

SCHOOL INFORMATION Location......Fayetteville, Arkansas Enrollment 23,199 Nickname..... . Razorbacks School Colors..... Cardinal (PMS 200) and White Conference Southeastern (Western Division) Chancellor.....Dr. G. David Gearhart System President..... Dr. Donald R. Bobbitt Athletic Director Jeff Long Faculty Athletic Rep. Dr. Sharon Hunt Athletics Website.....ArkansasRazorbacks.com Ticket Office Phone1-800-982-HOGS

BASEBALL STADIUM

Home Facility	Baum Stadium at George Cole Field
Capacity	
Stadium Opening	April 13, 1996
Dedication	May 3, 1996
Field Dimension LF - 320, LC	C - 375, CF - 400, RC - 365, RF - 320
Surface	Grass

COACHING STAFF

ALL AND

Head Coach	Dave Van Horn		
Overall Division-I			
Overall as a Head Coach			
Van Horn's D-I Postseason App.	(Total/at UA)13/9		
Van Horn's College World Series Appearances4			
	NU: 2001, 2002; UA: 2004, 2009)		
Pitching Coach Da	ave Jorn (SE Missouri State, 1981)		
Recruiting Coord./Hitting/Outfielders Todd Butler (McNeese St., 1991)			
Volunteer Asst./Catchers	Brian Walker (Arkansas, 2011)		

 Student Asst. Coach
 Matt Willard

 Dir. of Baseball Operations
 Clay Goodwin (Arkansas, 2005)

 Athletic Trainer
 Corey Wood (East Carolina, 2008)

 Strength & Conditioning
 Mike Strouhal

 Managers
 Scott Gurss

 Sammy Hassen
 Jordan Larkan

 Baseball Staff Assoc./Camp Coordinator
 Kelly Moore

 Baseball Office Phone
 479-575-3655

 Baseball Office Fax
 479-575-5223

2012 TEAM INFORMATION

Lettermen Returning/Lost19/9
Position Starters (including DH) Returning/Lost
Pitchers Returning/Lost10/3
2011 Redshirts1 (J. Bosco)
Newcomers21
Top Returning PlayersBarrett Astin (RHP), DJ Baxendale (RHP)
Bo Bigham (INF), Trent Daniel (LHP), Dominic Ficociello (INF)
Matt Reynolds (INF), Nolan Sanburn (RHP), Ryne Stanek (RHP)
Top Newcomers Brian Anderson (INF), Conor Costello (OF/RHP),

Top Newcomers..... Brian Anderson (INF), Conor Costello (OF/RHP), Chris Oliver (RHP), David Masters (INF), Greg Milhorn (RHP) Mark Reyes (LHP), Joe Serrano (INF)

2011 REVIEW	
Overall Record	40-22
Home	
Away	11.12
Neutral	
SEC Record	
SEC Tournament	
SEC Finish	1st, SEC Western Division
Postseason	2·2, NCAA Tempe Regional
Final Baseball America Ranking	24

Final USA Today/ESPN Ranking	23
Final Collegiate Baseball Ranking	29
Final NCBWA Ranking	20
Final Ratings Percentage Index (RPI)	14

ARKANSAS MEDIA RELATIONS

Asst. MRD/Baseball Ch	nad Crunk (Kentucky, 2006)
Office Phone	
Office Fax	
E-mail	mcrunk@uark.edu
Press Box Phone (Media Only)	
Mailing Address University o	f Arkansas Media Relations
	P.O. Box 7777
	Fayetteville, AR 72702
Shipping Address University o	f Arkansas Media Relations
	131 Barnhill Arena
	Fayetteville, AR 72701
Razorback Baseball Radio Network	

T Manager

COLUMN TARGET STREET		- I WOTE -	
	P. Sandar	110000	
States	and the second		163 Mar 3

- SIX COLLEGE WORLD SERIES <--APPEARANCES
- FOUR NCAA SUPER REGIONAL <-< APPEARANCES
- TWENTY-FOUR NCAA TOURNAMENT << APPEARANCES

FIMES

HAMPION

- TWO SEC REGULAR SEASON <-< CHAMPIONSHIPS
- FOUR SEC WESTERN DIVISION TITLES <<

100

ALL-TIME RECORD OF << 1,912-1,221-6



HILD SER

allahassee

The 2009 Razorbacks celebrate in Tallahassee, Fla., after a walk-off double clinched the program's sixth appearance in the College World Series.

34.30

一个公开

- >> NAMED TOP COLLEGIATE BASEBALL FACILITY BY *RIVALS.COM* IN 2008
- >> RECORD ATTENDANCE (11,462) AGAINST LSU (APRIL 2011)
- >> RANKED TOP FIVE NATIONALLY IN ATTEN-DANCE EACH OF THE LAST SEVEN SEASONS
- >> HOST OF FIVE NCAA REGIONALS AND ONE SUPER REGIONAL

GAMEDAY AT

>> ALL-TIME BAUM STADIUM RECORD OF 347-142 (.710)





Top: Ribby the Razorback is the official mascot of Arkansas baseball. Middle: The RBI Girls entertain fans before and during Arkansas home games. Bottom: Razorback fans pack into the Hog Pen behind the left field fence.



11.00

the ope



A. 3. .



MIKE OQUIST JIM WALKUP (BROWNS)

BABE ELLISON LESTER LANCASTER MIKE OQUIST PHIL STIDHAM JIM WALKUP JACK WHITLOCK

ERIC HINSKE TIM LOLLAR

SCOTT POSE



ERIC HINSKE CHARLIE JAMERSON TIM LOLLAR



JEFF KING MEL McGAHA (MANAGER) KEVIN McREYNOLDS KIT PELLOW SCOTT POSE



DARRELL AKERFIELDS **KEVIN CAMPBELL** SKEETER KELL (PHILADELPHIA) MIKE DOUIST

Ser in Car



DAN WRIGHT



JOHNNY RAY



CLIFF LEE KIT PELLOW PAT RICE MATT WAGNER



DARRELL AKERFIELDS CRAIG GENTRY CLIFF LEE

Mer al

States -

ALL ALL ALL



DARRELL AKERFIELDS CLIFF LEE MEL McGAHA JESS TODD ROY WOOD



KEVIN CAMPBELL PHIL STIDHAM



ERIC HINSKE



ERIC HINSKE ROBERT PERSON

BACKS IN THE

GENTRY



ERIC HINSKE JIM KREMERS WALT MATTHEWS



SCOTT POSE



BUBBA CARPENTER KEVIN McREYNOLDS ROBERT PERSON RONN REYNOLDS



SID BENTON HOWARD HILTON DICK HUGHES LESTER LANCASTER TOM PAGNOZZI TIM SHERRILL JESS TODD



GERALD HANNAHS (EXPOS) MATT WAGNER (EXPOS)

之, 志为



LESTER LANCASTER TIM LOLLAR



RONN REYNOLDS



DARRELL AKERFIELDS CLIFF LEE ROBERT PERSON RONN REYNOLDS



CHUCK THOMPKINS



GERALD HANNAHS



HUGO BEZDEK (MANAGER) ERIC HINSKE JEFF KING TIM LOLLAR JOHNNY RAY ROY WOOD



BUBBA CARPENTER KIT PELLOW



MATT ERICKSON



KEVIN McREYNOLDS MIKE OQUIST RONN REYNOLDS LOGAN FORSYTHE



1. A. A. A.

·约6 日夏



1000

Mary's

CLEE FRIC SKE

Arkansas' DJ Baxendale, Dominic Ficociello, Matt Reynolds and Ryne Stanek played on the USA Baseball Collegiate National Team last summer. Arkansas head coach Dave Van Horn served as an assistant coach for the team.

DOMINIC FICOCIELLO

> ^{RYNE} **STANEK**



-14-2



3

A Participation



3.4



VAN HORN







STROUHAL

STRENGTH & CONDITIONING COACH NINTH SEASON UNIV. OF SAINT MARY, '03



A native of Kansas City, Kan., Strouhal is a 2003 graduate of the University of Saint Mary in Leavenworth, Kan., with a bachelor's in sports management and coaching. While at Saint Mary, he started four years in baseball, three years in football and began his coaching career as strength and conditioning coach, and a football defensive assistant.

Strouhal is certified through the NSCA and USAW. He has overseen the development of gymnastics, baseball, freshman football, men's track sprinters and jumpers, softball and men's tennis. He has assisted with football, men's and women's basketball, soccer and volleyball, and directed an internship program.

His philosophy is based on improving performance and decreasing injuries. The core objective of his program is to develop athleticism. To assist athletes in reaching this goal, his workouts focus on increasing soft tissue quality, mobility, flexibility, speed, power and strength.

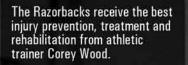
He and his wife Allison were married on May 2, 2009, and reside in Fayetteville.

the second second



- >> THE RAZORBACK BASEBALL TEAM WORKS OUT IN THE WALKER FAMILY TRAINING CENTER, WHICH IS A 38,000-SQUARE FOOT FACILITY.
- >> THE WEIGHT ROOM IS ONE OF THE LARGEST IN THE COUNTRY, AND HAS BEEN STUDIED AND COPIED BY OTHER UNIVERSITIES.
- >> THE WEIGHT ROOM IS BROKEN UP INTO A 19,000-SQUARE FOOT WEIGHT ROOM AND A 19,000-SQUARE FOOT CONDI-TIONING AREA.
- >> THE BASEBALL TEAM WILL ALSO HAVE ACCESS TO AN AUX-ILIARY WEIGHT ROOM AT BAUM STADIUM, WHICH WILL BE COMPLETED BEFORE THE START OF THE 2012 BASEBALL SEASON.

The state of the second second





WOOD

HEAD ATHLETIC TRAINER FIRST SEASON EAST CAROLINA, '08

Corey Wood joined the University of Arkansas as part of the athletic training staff in June 2011. Wood spent the previous two years working with Wichita State as a graduate assistant trainer. While working with WSU's baseball team, he was responsible for the Shockers' day-to-day injury prevention and rehabilitation. Wood also served as the host athletic trainer for the 2011 Missouri Valley Conference baseball tournament and was an intern for the WSU strength and conditioning staff for a year.

Prior to WSU, Wood worked as an intern with the Cleveland Indians through their spring training in 2009. He directed the aquatic therapy sessions as well as oversaw the strength activities of the team.

Wood earned his bachelor's degree from East Carolina University in May of 2008 and his master's degree in May of 2011 from Wichita State.





The Razorbacks use a variety of travel modes during the season from charter aircraft to commercial airlines to charter buses.

1.1

912243







200

2

14 1

CV 1.1

The baseball team is involved in many community service efforts throughout the year including reading at

local elementary schools, encouraging fitness at the grass roots level and raising money for children during the holiday season.



RAZORBACKS IN THE













The Razorbacks receive coverage from local, regional and national media outlets throughout the season. In 2011, Arkansas appeared on television a schoolrecord 25 times, including an appearance on the inaugural season of ESPNU's SEC Thursday Night Baseball Game of the Week. FSN

下边投 下下 23.

A CARLER OF THE

MEDIA





Chad Crunk

Chad Crunk Asst. MRD

Arkansas Baseball Media Relations Contact

Assistant Media Relations Director Chad Crunk will handle all media requests regarding Arkansas Razorback baseball during the 2012 season. Media members can expect updated notes and statistics prior to each series.

Mailing Address: Media Relations Department University of Arkansas P.O. Box 7777 131 Barnhill Arena Fayetteville, AR 72702

Arkansas Athletic Media Relations

The University of Arkansas Athletic Media Relations Office is located on the north side of Barnhill Arena with office hours from 8 a.m. to 5 p.m., Monday through Friday. You can often reach us at Barnhill after hours, but if not, please leave a message on our voice mail system.

Interview Policy

Please direct all requests for interviews with coaches and players to Chad Crunk. Members of the Arkansas coaching staff are generally available on weekday mornings and are available after games. All Arkansas practices are conducted at Baum Stadium at George Cole Field and are open to the public and media. Razorback players are available for interviews after scheduled practices. Players are not available for interviews on gamedays, except for post-game interviews. Post-game interviews are conducted in the indoor batting cages down the third base line. Arkansas head coach Dave Van Horn will address the media first, followed by the two or three most requested Razorback players. In the event of a double header, the only Arkansas player available between games for interviews is the starting pitcher of game one. The Arkansas clubhouse is off limits to the media at all times.

Credentials

Members of the media should contact Chad Crunk to request season or individual game credentials for Razorback baseball home games. Individual game requests should be made no later than noon (CT) the day before the scheduled contest and should be directed to the Media Relations Office at 479-575-2753 or sent by e-mail to Crunk (mcrunk@uark.edu). Credential requests for away games should be made to the media relations contact of the home team.

E-mail Updates

Members of the media may request to be added to the Arkansas Media Relations baseball e-mail group. Subscribers will receive game notes, game stories and other information. To subscribe, send a request to Chad Crunk. Please identify yourself and your organization in your request as this service is only available to members of the media.

Gameday Media Services

The Arkansas Media Relations staff provides scorecards, rosters, updated statistics and results for each team in the Baum Stadium press box prior to each home game. Box scores, play-by-play and any postgame notes are disseminated approximately 10 minutes after the conclusion of the game. An Associated Press-style game story is also produced by the Media Relations Office. Members of the media may request these stories be sent to their organization via e-mail by contacting a member of the Media Relations Office.

Wireless Internet

The Baum Stadium press box is equipped with wireless internet for use by the media. Media members should log on to the "UA Wireless" network, open their internet browser and enter their email address to gain access to the network.

Live Radio/TV

The University of Arkansas Athletics Department retains all copyrights to its home events. All visiting radio stations must contact Director of Broadcasting Chuck Barrett 48 hours prior to make arrangements. Non-conference opponents may be subject to line charges as well as rights fees. Other stations requesting a phone line should contact SBC directly. Requests for live or tape-delayed television rights should be made in advance, and in writing, to Associate AD for Marketing and Licensing Brian Pracht (bpracht@uark.edu).

IP-Based Streaming

The Arkansas Athletics Department retains all streaming rights for its home events. Shared streams may be provided to opponents on a reciprocating basis. Please contact Director of RazorVision Michelle Glover (mlglover@uark.edu) for any requests for IP-based data, audio or video streaming.

Facilities/Parking

The Arkansas Baseball team conducts all practices and all games at Baum Stadium at George Cole Field. Baum Stadium is located just off Razorback Road south of Martin Luther King, Jr., Boulevard. Game Day parking for the media is located in the parking lot directly in front of the Randal Tyson Track Center behind home plate of Baum Stadium. Only cars with a parking credential will be allowed access to the parking lot.

Photographers

No cameras are allowed on the Baum Stadium playing surface during games. Photographers are encouraged to use the photo wells at the end of each dugout and behind home plate.

2012 Baseball Media Guide

The 2012 edition of the Arkansas Baseball Media Guide was written, typeset and edited by Assistant Media Relations Director Chad Crunk. Layout and design by Chad Crunk and Andrew Reynolds. Covers designed by Andrew Reynolds. Editorial assistance provided by Mary Lynn Gibson, Zack Higbee, Zach Lawson, Phil Pierce, Jeri Thorpe, Kevin Trainor and Jackson Braswell. Thanks to the baseball staff for their input and assistance. Photography by Walt Beazley, Wesley Hitt, Beth Hall, Atlanta Braves/Pouya Dianat, Miles Kennedy/ Philadelphia Phillies, Andy Hayt/San Diego Padres, Brad Newton/Texas Rangers, USA Baseball, SportsPix Photo by Frannie Kloza, SportsPix Photo by Matthew Scott, Kevin Clark of University Bus Lines, Lisa Van Horn and the Arkansas Athletic Department archives. This book was printed by EBSCO Media in Atlanta.

ARKANSASRAZORBACKS.COM

On the Web

Daily information regarding the Arkansas baseball team is just a click away. To keep up with all the baseball action throughout the season with athlete and coach bios, statistics, fact sheets, releases, records and more, visit the online home of Razorback baseball at...



John Engleman - Sports Director	. 479-521-1330
KHOG-TV (ABC) Mike Jacques - Sports Director	. 479-878-6031

Associated Press



RAZORBACK SPORTS NETWORK

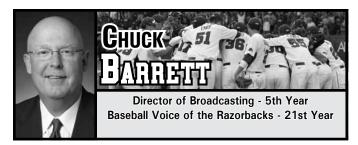
For the 21st-consecutive season, every pitch of the Arkansas baseball season can be heard on the Razorback Sports Network from IMG College. The network spans the state of Arkansas and can also be heard in neighboring states as well as across the globe via the internet.

The Razorback Baseball Radio Network is one of the largest collegiate baseball radio networks in the nation. With more than 20 affiliates, Razorback baseball games are never more than a dial away no matter where an Arkansas fan resides.

Chuck Barrett returns to the booth for his 21st season as the network's play-by-play announcer. Barrett has called nearly every pitch since the network's inception in 1992 and his voice has become synonymous with Arkansas baseball. Barrett is joined in the booth by former Arkansas Sports Information Director Rick Schaeffer who returned to Razorback baseball broadcasts in 2001 after a five-year absence. Schaeffer handles color analyst duties for most games but has filled in for the occasional play-by-play spot when Barrett has been unavailable.



2012 RAZORBACK BASEBALL SPORTS NETWORK AFFILIATES			
KASR-FM	92.7	Conway	
KAGH-FM	104.9	Crossett	
KELD-FM	106.5	El Dorado	
KOSM-FM	92.1	Fayetteville	
KXJK-AM	950	Forrest City	
KHGG-FM	103.1	Fort Smith	
KWXI-AM	670	Glenwood	
KWXI-FM	98.9	Glenwood	
KFFA-AM	1360	Helena	
KFFA-FM	103.1	Helena	
KXAR-AM	1490	Hope	
KZHS-AM	590	Hot Springs	
KABZ-FM	103.7	Little Rock	
KTTG-FM	96.3	Mena	
KOMT-FM	107.5	Mountain Home	
KURM-AM	790	Rogers	
KURM-FM	100.3	Rogers	
KARV-AM	610	Russellville	
KARV-FM	101.3	Russellville	
KSMD-FM	99.1	Searcy	
KWAK-FM	105.1	Stuttgart	
KWYNN-AM	1400	Wynne	



Chuck Barrett is in his fifth year as a full-time member of the Arkansas Athletic Department, but his affiliation with the University goes back to 1992.

Arkansas' Director of Broadcasting handles radio play-by-play duties for football, men's basketball and baseball. He is also the host of Bobby Petrino Live, Mike'd Up with Mike Anderson, a speaker at Razorback Club meetings and handles all voice-over work for the athletic department, in addition to other duties.

Barrett, who has been named Arkansas Sportscaster of the Year three times (2007, 2008 and 2010), originally hails from Clarksville, Ark., and has been a part of the Arkansas Razorback Sports Network football radio broadcasts for 18 years in a variety of roles. He became the play-by-play voice of the Arkansas men's basketball team at the start of the 2010-11 season, replacing Mike Nail who held the position for 29 years. He has handled Razorback baseball radio play-by-play for the past 20 seasons.

Prior to joining the Arkansas staff, he was a radio talk show host for Citadel Broadcasting for 15 years.

Barrett, who is married to Precious, is a board member of the Brandon Burlsworth Foundation.



NUMERICAL ROSTER



No.	Name	Pos.	B/T	Ht.	Wt.	Class-Exp.	Hometown/HS/JC
1	Brian Anderson	INF	R/R	6-3	185	FrHS	Edmond, Okla./Deer Creek HS
3	Jacob Mahan	INF	L/R	6-0	185	JrTR	Camarillo, Calif./Camarillo HS/Oxnard College
4	Jacob Morris	OF/RHP	R/R	6-3	215	R-So1L	Coppell, Texas/Coppell HS
5	Matt Reynolds	INF	R/R	6-1	200	Jr2L	Tulsa, Okla./Bishop Kelley HS
6	Jimmy Bosco	OF	L/R	5-9	170	R-SoRS	Granite Bay, Calif./Jesuit HS/University of California
7	David Masters	INF	R/R	6-1	185	FrHS	Lake St. Louis, Mo./Timberland HS
8	Tyler Spoon	INF/OF	R/R	5-11	190	FrHS	Van Buren, Ark./Van Buren HS
9	Derrick Bleeker	INF/RHP	R/R	6-5	225	Jr1L	Longmont, Colo./Skyline HS/Arkansas/Howard JC
10	Joe Serrano	INF	R/R	6-0	195	FrHS	Tucson, Ariz./Salpointe Catholic HS
12	Bo Bigham	INF	R/R	5-10	185	Sr3L	Texarkana, Ark./Arkansas HS
13	Michael Gunn	OF/LHP	L/L	6-0	205	FrHS	Wilson, Ark./Christian Brothers HS
14	John Clay Reeves	C	R/R	6-0	200	FrHS	Monroe, La./Neville HS
15	Nolan Sanburn	RHP	R/R	6-1	205	So1L	Kokomo, Ind./Kokomo HS
16	Sam Bates	OF	L/R	6-5	230	Sr1L	Cabot, Ark./Cabot HS/Crowder JC
17	Barrett Astin	RHP	R/R	6-1	200	So1L	Forrest City, Ark./Forrest City HS
18	Tim Carver	INF	R/R	6-0	185	R-Sr3L	Fayetteville, Ark./Fayetteville HS
19	Jake Wise	C	R/R	6-0	200	So1L	Houston, Texas/Cypress Falls HS
20	Matt Vinson	OF	S/R	6-2	210	Jr2L	Alma, Ark./Alma HS
24	DJ Baxendale	RHP	R/R	6-2	190	Jr2L	Jacksonville, Ark./Sylvan Hills HS
25	Dominic Ficociello	INF	S/R	6-4	185	So1L	Fullerton, Calif./Fullerton Union HS
26	Parker Gibson	OF/INF	R/R	5-9	165	FrHS	Lansing, Kan./Lansing HS
27	Jean Ramirez	C	R/R	6-0	200	FrHS	Ft. Worth, Texas/Boswell HS
28	Conor Costello	OF/RHP	R/R	6-3	188	FrHS	Edmond, Okla./Santa Fe HS
29	Eric Fisher	OF/1B	L/L	6-3	200	So1L	Spring, Texas/Klein HS
30	Brandon Moore	RHP	R/R	6-3	228	So1L	Van Buren, Ark./Van Buren HS
32	Randall Fant	LHP	L/L	6-4	185	Jr2L	Texarkana, Texas/Texas HS
33	Greg Milhorn	RHP	R/R	6-2	175	FrHS	Texarkana, Ark./Arkansas HS
34	Colby Suggs	RHP	R/R	6-0	225	So1L	Sulphur Springs, Texas/Sulphur Springs HS
35	Mark Reyes	LHP	R/L	6-1	200	FrHS	Hot Springs Village, Ark./Jessieville HS
36	Jeff Harvill	LHP	L/L	6-0	180	So1L	Keithville, La./Evangel Christian Academy
37	Trent Daniel	LHP	L/L	6-2	195	R-Jr1L	Bryant, Ark./Bryant HS/Arkansas-Fort Smith
38	Brian Heldman	RHP	R/R	6-3	170	FrHS	Round Rock, Texas/Stony Point HS
39	Chris Oliver	RHP	R/R	6-4	180	FrHS	Farmington, Ark./Shiloh Christian HS
44	Kameron Walker	OF	L/L	6-1	210	JrTR	Jonesboro, Ark./Jonesboro HS/Panola JC
45	Landon Simpson	RHP	R/R	5-10	180	FrHS	Magnolia, Ark./Magnolia HS
47	Ty Wright	LHP	L/L	6-2	175	JrTR	Houston, Texas/Mayde Creek HS/San Jacinto CC
49	Jon Woodcock	LHP	L/L	5-11	180	FrHS	Ojai, Calif./Villanova Prep HS
51	Cade Lynch	LHP	L/L	6-6	230	Jr1L	Jonesboro, Ark./Valley View HS/Panola JC
52	Wilson Pfeiffer	C	R/R	6-2	195	FrHS	Columbia, Mo./Rock Bridge HS
55	Ryne Stanek	RHP	R/R	6-4	180	So1L	Overland Park, Kan./Blue Valley HS
56	Braden Hughes	C	R/R	5-10	190	FrHS	Mountain Home, Ark./Mountain Home HS

Coaches and Support Staff

Head Coach: Assistant Coach: Assistant Coach: Volunteer Assistant Coach: Student Assistant Coach: Director of Operations: Athletic Trainer: Managers: 2 Dave Van Horn, 10th Season (Arkansas, 1988) 22 Todd Butler, 7th Season (McNeese State, 1991) 31 Dave Jorn, 16th Season (SE Missouri State, 1981) 41 Brian Walker, 2nd Season (Arkansas, 2011) 11 Matt Willard Clay Goodwin Corey Wood Scott Gurss

Sammy Hassen Jordan Larkan

2012 Razorback Pronunciation Guide				
Randall Fant	fANT			
Dominic Ficociello	FIC-uh-chello			
Jacob Mahan	MAY-han			
Jean Ramirez	John			
Ryne Stanek	STAN-ik			



ALPHABETICAL ROSTER/ROSTER BREAKDOWN

No.	Name	Pos.	B/T	Ht.	Wt.	Class-Exp.	Hometown/HS/JC
1	Brian Anderson	INF	R/R	6-3	185	FrHS	Edmond, Okla./Deer Creek HS
17	Barrett Astin	RHP	R/R	6-1	200	So1L	Forrest City, Ark./Forrest City HS
16	Sam Bates	OF	L/R	6-5	230	Sr1L	Cabot, Ark./Cabot HS/Crowder JC
24	DJ Baxendale	RHP	R/R	6-2	190	Jr2L	Jacksonville, Ark./Sylvan Hills HS
12	Bo Bigham	INF	R/R	5-10	185	Sr3L	Texarkana, Ark./Arkansas HS
9	Derrick Bleeker	INF/RHP	R/R	6-5	225	Jr1L	Longmont, Colo./Skyline HS/Arkansas/Howard JC
6	Jimmy Bosco	OF	L/R	5-9	170	R-SoRS	Granite Bay, Calif./Jesuit HS/University of California
18	Tim Carver	INF	R/R	6-0	185	R-Sr3L	Fayetteville, Ark./Fayetteville HS
28	Conor Costello	OF/RHP	R/R	6-3	188	FrHS	Edmond, Okla./Santa Fe HS
37	Trent Daniel	LHP	L/L	6-2	195	R-Jr1L	Bryant, Ark./Bryant HS/Arkansas-Fort Smith
32	Randall Fant	LHP	L/L	6-4	185	Jr2L	Texarkana, Texas/Texas HS
25	Dominic Ficociello	INF	S/R	6-4	185	So1L	Fullerton, Calif./Fullerton Union HS
29	Eric Fisher	OF/1B	L/L	6-3	200	So1L	Spring, Texas/Klein HS
26	Parker Gibson	OF/INF	R/R	5-9	165	FrHS	Lansing, Kan./Lansing HS
13	Michael Gunn	OF/LHP	L/L	6-0	205	FrHS	Wilson, Ark./Christian Brothers HS
36	Jeff Harvill	LHP	L/L	6-0	180	So1L	Keithville, La./Evangel Christian Academy
38	Brian Heldman	RHP	R/R	6-3	170	FrHS	Round Rock, Texas/Stony Point HS
56	Braden Hughes	C	R/R	5-10	190	FrHS	Mountain Home, Ark./Mountain Home HS
51	Cade Lynch	LHP	L/L	6-6	230	Jr1L	Jonesboro, Ark./Valley View HS/Panola JC
3	Jacob Mahan	INF	L/R	6-0	185	JrTR	Camarillo, Calif./Camarillo HS/Oxnard College
7	David Masters	INF	R/R	6-1	185	FrHS	Lake St. Louis, Mo./Timberland HS
33	Greg Milhorn	RHP	R/R	6-2	175	FrHS	Texarkana, Ark./Arkansas HS
30	Brandon Moore	RHP	R/R	6-3	228	So1L	Van Buren, Ark./Van Buren HS
4	Jacob Morris	OF/RHP	R/R	6-3	215	R-So1L	Coppell, Texas/Coppell HS
39	Chris Oliver	RHP	R/R	6-4	180	FrHS	Farmington, Ark./Shiloh Christian HS
52	Wilson Pfeiffer	С	R/R	6-2	195	FrHS	Columbia, Mo./Rock Bridge HS
27	Jean Ramirez	C	R/R	6-0	200	FrHS	Ft. Worth, Texas/Boswell HS
14	John Clay Reeves	С	R/R	6-0	200	FrHS	Monroe, La./Neville HS
35	Mark Reyes	LHP	R/L	6-1	200	FrHS	Hot Springs Village, Ark./Jessieville HS
5	Matt Reynolds	INF	R/R	6-1	200	Jr2L	Tulsa, Okla./Bishop Kelley HS
15	Nolan Sanburn	RHP	R/R	6-1	205	So1L	Kokomo, Ind./Kokomo HS
10	Joe Serrano	INF	R/R	6-0	195	FrHS	Tucson, Ariz./Salpointe Catholic HS
45	Landon Simpson	RHP	R/R	5-10	180	FrHS	Magnolia, Ark./Magnolia HS
8	Tyler Spoon	INF/OF	R/R	5-11	190	FrHS	Van Buren, Ark./Van Buren HS
55	Ryne Stanek	RHP	R/R	6-4	180	So1L	Overland Park, Kan./Blue Valley HS
34	Colby Suggs	RHP	R/R	6-0	225	So1L	Sulphur Springs, Texas/Sulphur Springs HS
20	Matt Vinson	OF	S/R	6-2	210	Jr2L	Alma, Ark./Alma HS
44	Kameron Walker	OF	L/L	6-1	210	JrTR	Jonesboro, Ark./Jonesboro HS/Panola JC
19	Jake Wise	С	R/R	6-0	200	So1L	Houston, Texas/Cypress Falls HS
49	Jon Woodcock	LHP	L/L	5-11	180	FrHS	Ojai, Calif./Villanova Prep HS
47	Ty Wright	LHP	L/L	6-2	175	JrTR	Houston, Texas/Mayde Creek HS/San Jacinto CC

Roster Breakdown

BY CLASS
Redshirt Seniors1
Carver
Seniors2
Bates, Bigham
Redshirt Juniors1
Daniel
Juniors9
Baxendale, Bleeker, Fant, Lynch, Mahan, Reynolds,
Vinson, Walker, Wright
Redshirt Sophomores2
Bosco, Morris
Sophomores9
Astin, Ficociello, Fisher, Harvill, Moore, Sanburn, Stanek,
Suggs, Wise
Freshmen
Anderson, Costello, Gibson, Gunn, Heldman, Hughes,
Masters, Milhorn, Oliver, Pfeiffer, Ramirez, Reeves,
Reyes, Serrano, Simpson, Spoon, Woodcock
, · · · · · · ·

BY POSITION

Catchers5
Hughes, Pfeiffer, Ramirez, Reeves, Wise
Infielders12
Anderson, Bigham, Bleeker, Carver, Ficociello, Fisher,
Gibson, Mahan, Masters, Reynolds, Serrano, Spoon
Outfielders11
Bates, Bosco, Carver, Costello, Fisher, Gibson, Gunn,
Morris, Spoon, Vinson, Walker
Pitchers
Astin, Baxendale, Bleeker, Costello, Daniel, Fant, Gunn,
Harvill, Heldman, Lynch, Milhorn, Moore, Morris, Oliver,
Reves, Sanburn, Simpson, Stanek, Suggs, Woodcock,
Wright
•

BY STATE

BYSIAIE
Arizona1
Serrano
Arkansas17
Astin, Bates, Baxendale, Bigham, Carver, Daniel, Gunn,
Hughes, Lynch, Milhorn, Moore, Oliver, Reves, Simpson,
Spoon, Vinson, Walker
California
Bosco, Ficociello, Mahan, Woodcock
Colorado1
Bleeker
Indiana 1
Sanburn
Kansas 2
Gibson, Stanek
Louisiana2
Harvill, Reeves
Missouri
Masters, Pfeiffer
Oklahoma3
Anderson, Costello, Reynolds
Texas
Fant, Fisher, Heldman, Morris, Ramirez, Suggs, Wise,
Wright
0 -

RADIO/TV ROSTER



Brian Anderson Fr. • 6-3 • 185 • R/R INF • Edmond, Okla.



Bo Bigham

Matt Vinson

OF • Alma, Ark.

Randall Fant

Jr. • 6-4 • 185 • L/L

LHP • Texarkana, Texas

Kameron Walker

Dave Van Horn

Head Coach

10th Season

Jr. • 6-1 • 210 • L/L

OF • Jonesboro, Ark.

Jr. • 6-2 • 210 • S/R

Sr. • 5-10 • 185 • R/R

INF • Texarkana, Ark.

Jacob Mahan Jr. • 6-0 • 185 • L/R INF • Camarillo, Calif.





Michael Gunn

DJ Baxendale

Greg Milhorn

Landon Simpson

Todd Butler

7th Season

Assistant Coach

Fr. • 5-10 • 180 • R/R

RHP • Magnolia, Ark.

Jr. • 6-2 • 190 • R/R

Fr. • 6-0 • 205 • L/L

OF/LHP • Wilson, Ark.







John Clay Reeves Fr. • 6-0 • 200 • R/R C • Monroe, La.



Dominic Ficociello So. • 6-4 • 185 • S/R INF • Fullerton, Calif.



Jimmy Bosco R-So. • 5-9 • 170 • L/R OF • Granite Bay, Calif.



Nolan Sanburn So. • 6-1 • 205 • R/R RHP • Kokomo, Ind.



Parker Gibson Fr. • 5-9 • 165 • R/R OF/INF . Lansing, Kan.



David Masters Fr. • 6-1 • 185 • R/R INF • Lake St. Louis, Mo.



Sam Bates Sr. • 6-5 • 230 • L/R OF • Cabot, Ark.



Jean Ramirez C • Ft. Worth, Texas



Tyler Spoon

Barrett Astin

Conor Costello

Fr. • 6-3 • 188 • R/R

OF/RHP • Edmond, Okla.

Fr. • 5-11 • 190 • R/R

INF/OF • Van Buren, Ark.

Derrick Bleeker Jr. • 6-5 • 225 • R/R INF/RHP • Lonamont, Colo,



Tim Carver R-Sr. • 6-0 • 185 • R/R INF • Fayetteville, Ark.



Eric Fisher So. • 6-3 • 200 • L/L OF/1B • Spring, Texas



Brian Heldman Fr. • 6-3 • 170 • R/R RHP • Round Rock, Texas





Ryne Stanek So. • 6-4 • 180 • R/R RHP • Overland Park, Kan.



Matt Willard Student Asst. Coach





So. • 6-0 • 180 • L/L





Clay Goodwin Dir. of Baseball Ops.



Fr. • 6-0 • 200 • R/R





Trent Daniel

R-Jr. • 6-2 • 195 • L/L



2nd Season



Colby Suggs Fr. • 6-2 • 175 • R/R So. • 6-0 • 225 • R/R RHP • Texarkana, Ark. RHP • Sulphur Springs, Texas

Ty Wright

Dave Jorn

Jr. • 6-2 • 175 • L/L

LHP • Houston, Texas





LHP • Hot Springs Village, Ark.





Ð

Fr. • 5-11 • 180 • L/L



Brian Walker



Volunteer Asst. Coach 2nd Season





5th Season



Jr. • 6-6 • 230 • L/L





Fr. • 6-1 • 200 • R/L





C • Columbia, Mo.







Joe Serrano Fr. • 6-0 • 195 • R/R INF • Tucson, Ariz.







Brandon Moore

Chris Oliver

Fr. • 6-4 • 180 • R/R

RHP • Farmington, Ark.

Braden Hughes

Fr. • 5-10 • 190 • R/R

C • Mountain Home, Ark.

So. • 6-3 • 228 • R/R

RHP • Van Buren, Ark.

2012 RAZORBACKS

AV

AAA

D



How do you replace a retiring legend? Look to one of the many disciples that the legend inspired and in Arkansas' case that was Dave Van Horn. The Razorbacks faced this dilemma in June of 2002 as it looked to fill the vacancy left by Norm DeBriyn's departure. What Van Horn has done in his nine seasons as the skipper of the Razorbacks has the Hogs on course to reach new levels of achievement and has secured Arkansas' spot among the elite baseball programs in the nation.

In what many people saw as a rebuilding season in 2011, Van Horn guided the Razorbacks to the program's fourth SEC Western Division championship and to the NCAA Tournament for the 10th straight year. After posting a 38-20 overall record through the Southeastern Conference Tournament, the Razorbacks were sent to the NCAA Tempe Regional hosted by Arizona State. After dropping its opening game of the regional, Arkansas rallied to reach the regional championship game before eventually falling to Arizona State. Arkansas finished the season with a 40-22 record, the program's third straight season of at least 40 wins and the 17th 40-win season in program history. The Razorbacks closed the season ranked in the top 25 of every major poll and had an RPI of 14.

With power numbers down across the board in college baseball in 2011, Van Horn's offense used the stolen base as one of its main offensive weapons. The Razorbacks finished the season with 122 stolen bases in 149 attempts, leading the SEC and ranking sixth in the country. The stolen base total ranked as the sixth highest in school history and the most since the 1999 season when Arkansas stole 136 bases. On the mound, the Razorbacks had one of the top pitching staffs in the country as the Razorback hurlers finished with a team ERA of 3.20, which ranked 27th in the country. Arkansas finished the season 14th in hits allowed per nine innings, giving up 7.86 hits per game. The 3.20 team ERA was Arkansas' best since 1982 when the Razorbacks had a 3.00 team ERA.

Several Arkansas players received postseason accolades following the 2011 season. A trio of rookies – Barrett Astin, Dominic Ficociello and Nolan Sanburn – were named freshman All-Americans, while pitcher DJ Baxendale earned All-Region honors. Baxendale was also named second-team All-SEC, while Ficociello was chosen for the SEC All-Freshman and All-Defensive teams. James McCann was named the league's Scholar-Athlete of the Year, becoming just the second Razorback to win the award.

Following the 2011 season, Van Horn had an opportunity that many coaches dream of, serving on the coaching staff of Team USA. Van Horn, along with Razorback players DJ Baxendale, Dominic Ficociello, Matt Reynolds and Ryne Stanek spent their summer with Team USA's Collegiate National Team and helped the squad to an 11-2-1 record, including beating Team Japan in a best-of-five series to end the summer.

Van Horn led Arkansas to the NCAA Tournament for the ninth consecutive year in 2010. The Razorbacks also reached the Super Regional round in back-toback years for the first time in program history. On the strength of a 40-18 record after the SEC Tournament, the Hogs were selected to host an NCAA Regional for the fifth time in school history. Arkansas advanced to the Super Regionals with a 7-2 victory over Washington State in a winner-take-all regional championship game. In the Super Regionals, the Razorbacks went toe-to-toe with the tournament's top seed Arizona State on its home field. Arkansas lost a pair of 12-inning heartbreakers to finish the season with a 43-21 record.

Van Horn also achieved three coaching milestones during the 2010 regular

season. The Razorback skipper picked up his 300th win at Arkansas on April 9 in an 8-3 win over Mississippi State. On February 27 in a 10-8 win over Troy, Van Horn earned his 600th win as a Division I head coach. He recorded career win No. 900 on May 21 in a 4-3 victory at Vanderbilt.

Arkansas also set a new school record for attendance in 2010 as 292,734 fans saw a game at Baum Stadium, besting the previous record of 266,270 set during the 2007 season. The Razorbacks finished second in the country in both total attendance and average attendance (7,704 average).

For the second time in his Razorback coaching career, Van Horn and his team made the ultimate postseason push and collected the program's sixth trip to Omaha for the 2009 College World Series. Rebounding from a late-season slump, Arkansas advanced to the semifinals of the SEC Baseball Tournament before earning its eighth-consecutive berth into an NCAA Regional. Supported by their fans, the Razorbacks hit the road and swept their way through the Norman Regional and Tallahassee Super Regional, besting Washington State and national seeds Oklahoma and Florida State along the way. In Omaha, Arkansas won two games and tied for a third-place national finish, equaling the 1985 team for the second-best finish in program history.

The 2009 regular season had its share of highlights, too. The Razorbacks jumped out to an 8-0 start in SEC play for the first time in program history. The club achieved another first when *Collegiate Baseball* released its April 6 poll with Arkansas ranked No. 1, the first top ranking by any publication in program history. The Razorbacks faced Arizona State in a midweek series that same week, the first No. 1 vs. No. 1 matchup at Baum Stadium. Arkansas solidified its top billing by knocking off the Sun Devils in both games.

In the finale against Arizona State, the Razorbacks had the support of a then-Baum Stadium-record 11,014 fans. That number is a significant reminder of the traditionally strong attendance figures for the Arkansas baseball team. In 2009, the Razorbacks finished No. 2 in national attendance with an average of 7,906 fans per game.

The highly decorated coach has both individual and team honors throughout his 23-year coaching resume beginning at Texarkana (Texas) Community College all the way through the present. Individually, he has been named national coach of the year twice, regional coach of the year twice and conference coach of the year



The Van Horn family (L to R): Hollan, Mariel, Tess, Karen and Dave



four times. His teams have made four College World Series appearances, won five outright conference championships, a Division II National Championship and made 13 consecutive appearances in the NCAA Regional Tournament.

To prove his long-term success, Van Horn made history on March 22, 2008, when he managed the Razorbacks to a come-from-behind 14-13 win over LSU. The victory gave Van Horn his 800th career win and earned him a place on the College Baseball Foundation's National All-Star Lineup. In his 23 years of coaching, Van Horn has amassed a 944-441 (.682) record and is 359-201 (.641) at Arkansas.

Since joining the Razorbacks as head coach, Van Horn has led his teams to a SEC Championship, three SEC Western Division titles, nine NCAA Tournament berths and two College World Series appearances. His players have earned 14 All-America honors, 15 All-SEC nods, 78 SEC Academic Honor Roll spots and 10 Capital One Academic All-District accolades. Not resting on his laurels, Van Horn has kept his competitive juices flowing as he seeks to bring a national championship to his alma mater.

Not only have his players flourished in collegiate baseball, but several have gone on to solid professional baseball careers. More than 100 former players have signed professional contracts, including former Razorback standouts Zack Cox,

Brett Eibner, Craig Gentry, Logan Forsythe, James McCann and Jess Todd. Todd was called up by the St. Louis Cardinals, Gentry was promoted to the big leagues by the Texas Rangers and Forsythe was called up to the majors by the San Diego Padres. Other past stars for Van Horn include Ken Harvey (Kansas City Royals), Jamal Strong (Seattle Mariners) and Dan Johnson (Oakland Athletics).

When Van Horn took over the Razorback program prior to the 2003 season, he inherited a team that lacked depth and was thought of as weak within the SEC. Changing the culture of the team immediately, Van Horn guided his inaugural squad to both the SEC and NCAA Tournaments. His team was ranked in all four major baseball polls throughout the year and picked up series wins at No. 6 South Carolina and No. 5 Auburn.

The success of the program and Van Horn's no-nonsense approach to his team has endeared him to the Razorback faithful. The Arkansas fan base has grown steadily since Van Horn was given the reins of the program and three renovations have been completed at Baum Stadium since his arrival to accommodate the growing numbers. Over the past eight seasons, Baum Stadium, already one of the nicest collegiate baseball parks in the nation, has grown with the addition of nearly 5,000 chair back seats, 32 luxury boxes and now has a capacity of 10,737.

One of the things that Van Horn is known for is recruiting fundamental players and molding them into the stars of tomorrow. In his first season with Arkansas, only two Razorbacks were taken in the Major League Baseball first year player draft. That number has grown significantly over the years with a high water mark of nine taken after the 2007 season. Three of Arkansas' stars, Nick Schmidt (2007), Logan Forsythe (2008) and Zack Cox (2010) were selected in the first round of the draft and 18 have been picked in the first 10 rounds since he took over, with James McCann being the most recent early round pick after going to the Detroit Tigers in the second round of the 2011 MLB Draft.

The Razorbacks have been successful in every facet of the game over the past nine seasons. Hitting was the focal point in some seasons while pitching dominated in others, but Van Horn knows that to accomplish his ultimate goal it takes a total team effort.

In 2007, Arkansas won the Razorbacks' third SEC Western Division title when they went 18-12 in league play. The Hogs were 43-21 overall, hosted their

DAVE VAN H	ORN AT A GLANGE
Personal Information	Team Accomplishments
• Date of Birth: Sept. 17, 1960	College World Series appearances as head coach
Wife: Karen	at Arkansas: 2004, 2009
Children: Hollan, Mariel	at Nebraska: 2001, 2002
	College World Series appearances as a graduate assistant coach at Arkansas:
Alma Mater	1985, 1987
Masters of Science, East Texas State University (Texarkana), 1992	Southeastern Conference Champions: 2004
Arkansas, 1988	 SEC Western Division Champions: 2004, 2007, 2011
	 SEC Tournament: 2003, 2004, 2005, 2006, 2007, 2009, 2010, 2011
Head Coaching Experience	 Big 12 Regular Season and Tournament Champions: 2001
Arkansas: 2003-Present	 12-straight NCAA tournament appearances (1999, 2000, 2001, 2002, 2003,
• Nebraska: 1998-2002	2004, 2005, 2006, 2007, 2008, 2009, 2010, 2011)
Northwestern (La.) State: 1995-97	 Southland Conference Champions: 1995, 1997
Central Missouri State: 1994	Division II National Championship: 1994
Texarkana (Texas) CC: 1989-93	NJCAA Texas Eastern Conference Champions: 1992
Assistant Coaching Experience	Awards & Honors
Arkansas: 1985-88 (graduate assistant)	SEC Coach of the Year: 2004
	Baseball America National Coach of the Year: 2001
Playing Experience	Big 12 Coach of the Year: 2001
Atlanta Braves organization: 1982-84	ABCA Midwest Region Coach of the Year: 2000, 2001
Arkansas: 1982	Southland Coach of the Year: 1995, 1997
McLennan (Texas) CC: 1980-81	NCAA Division II National Coach of the Year: 1994
10th-round selection of the Atlanta Braves: 1982	ABCA Central Region Coach of the Year: 1994

	The Razorbacks Under Dave Van Horn W/L Home Away Neutral					
Alabama	15-17	9-3	4-11	2-3		
Albany	1-0	1-0	-	-		
Alcorn State Arizona	1-0 0-1	1-0 -		0-1		
Arizona State	2-5	2-0	0-5			
Auburn	16-11	7-5	9-6	-		
Ball State Bucknell	2-1 1-0	2-1	•	1-0		
Cal State Fullerton	1-0	-	-	1-0		
Cal State Northridge	3-0	3-0	-	-		
California Centenary	4-2 10-2	2-1 7-1	2-1 3-1	•		
Charlotte	1-1	-	-	1-1		
Creighton	2-0	2-0				
Dallas Baptist Delaware State	2-0 3-0	0-0 3-0	1-0 -	1-0 -		
Eastern Illinois	5-0	5-0	-	-		
Florida	17-11	10-2	5-7	2-2		
Florida State George Mason	4-0 1-0	2-0	2-0	1.0		
Georgia	11-11	7-5	4-5	0-1		
Grambling State	1-0	1-0	•	-		
Hawai'i Illinois-Chicago	1-0 7-1	0-0 7-1	1-0	-		
Illinois State	2-1	2-1				
Kansas	8-1	8-1	-	-		
Kansas State	3-1 12-6	3-0 7-2	0-1 5-4	•		
Kentucky Lamar	0-2	7-2	- - -	0-2		
Le Moyne	1-0	-	-	1-0		
Louisiana-Monroe	1-1	1-1	-	-		
Louisiana State (LSU) Louisiana Tech	12-18 13-2	6-9 6-0	6-6 5-2	0-3 2-0		
McNeese State	5-1	3-1	2-0			
Memphis Miami (Ohio)	3-0	-	1-0	2-0		
Miami (Ohio) Minnesota	1-0 4-1	3-0	1.1	1-0		
Mississippi	12-19	5-10	6-6	1-3		
Mississippi State	14-14	6-9	7-5	1-0		
Mississippi Valley St. Missouri	1-0 1-0	1-0 1-0		0-0		
Missouri State	11-3	6-2	5-1	-		
Missouri Southern	1-0	1-0	-	-		
Navy Nebraska	1-0 2-2	1-1	1.1	1-0		
New Mexico	5-1	2-0		3-1		
Northern Colorado	7-1	7-1	-	-		
Ohio State Oklahoma	1-0 3-1	- 1-0	2.1	1-0 -		
Oklahoma State	3-3	1-3	1-0	1-0		
Oral Roberts	10-6 0-1	5-3	5-3	- 0-1		
Pepperdine Princeton	1-0	1-0		U-1		
Saint Louis	1-0	1-0	· .	-		
San Diego State Siena	3-1 3-0	3-0	3-1	-		
South Alabama	1-0		- 1-0			
Southeast Missouri State	1-1	1-1	-	-		
South Dakota Stae South Carolina	3-1 13-10	3-1 5-4	- 6-5	2-1		
St. John's	3-0	3-0	-	-		
Stanford	0-1	-	0-1			
Stephen F. Austin TCU	1-0 1-0	-		1-0 1-0		
Tennessee	13-10	6-3	6-6	1.1		
Texas	1-3	-	1-2	0-1		
Texas A&M Texas-Arlington	1-3 5-0		1-3 2-0	3-0		
Texas-Pan American	2-2	1-0	1-2	-		
Texas State	1-0	1-0		•		
Troy Utah	5-1 3-0	3-0 3-0	2-1			
UT Martin	1-0	1-0				
Valparaiso Vandarbilt	2-0	2-0	6 F			
Vanderbilt Virginia	14-15 1-0	8-6 -	6-5 -	0-4 1-0		
Washington	0-1	-		0-1		
Washington State	6-1 2 0	5-1 2 0		1-0		
Western Illinois Western Michigan	2-0 2-0	2-0 2-0				
Wichita State	5-2	4-1	1.1			
Wisconsin Milwaukee Wright State	9-0 3-0	9-0 3-0	•			
wight state	0-0	5-0	-	-		

fourth NCAA Regional and finished the season No. 18 in the final *Collegiate Base*ball rankings.

That team was one of Van Horn's best in terms of individual pitching prospects. Two-time first-team All-American Nick Schmidt was taken by the San Diego Padres in the first round of the MLB draft (No. 23 overall). Right-handers Jess Todd and Duke Welker were each taken in the second round by St. Louis and Pittsburgh, respectively. Todd also earned second-team All-America honors.

The excitement around Baum Stadium that season also brought the Razorback nation out in record numbers. Arkansas fans set the school record for average attendance while also setting the then-NCAA mark for average attendance in a season with 8,089 tickets sold per game.

Schmidt's success on the mound was a continuation of his 2006 season when the lefty was named the SEC Pitcher of the Year by the league coaches. The Razorbacks went 39-21 that season and hosted another NCAA Regional.

A hot start to the 2005 season had the Razorbacks ranked as high as No. 5 nationally as they opened the year 20-2, but a rash of bad luck sidetracked what was shaping up to be a magical year. Despite the setbacks, the Razorbacks did come just a breath away from pulling one of the nation's biggest upsets as it won its first two games at the NCAA Austin Regional. Arkansas would go all the way to the final game of the regional before losing to eventual national champion, Texas.

Arkansas' 2004 season was one for the history books as the Hogs won 45 games, shared the SEC regular-season title, hosted NCAA Regional and Super Regional games and made its fifth appearance at the College World Series. The following all came true despite the Razorbacks getting picked to finish last in the SEC's Western Division by the league coaches. Along the way, Arkansas won 19 SEC games, swept a weekend series in Baton Rouge, La., against No. 2 LSU and dispatched a tough Florida State team in the Super Regional in two games. The Razorback sweep of LSU was the first time since 1988 that the Tigers had been swept at home by a conference opponent. The Razorback accomplishments led to a top 10 finish in all four major collegiate baseball polls, including a program high No. 6 ranking by *Baseball America*.

Prior to taking the helm of the Arkansas program on June 21, 2002, Van Horn enjoyed a very successful five-year run as the head coach at the University of Nebraska. In a short period of time, he built a once-fledgling program into a national powerhouse. Prior to his arrival, the Cornhuskers had made just four postseason appearances in 108 years of baseball history. With their new skipper on the bench, Nebraska went to four NCAA Tournaments and two College World Series.

During his stint with Nebraska, Van Horn amassed a 214-92 (.699) record, won three consecutive Big 12 Tournament titles and earned Nebraska's first regular-season conference title in 51 years. He was twice named the American Baseball



Coaches Association's Midwest Region Coach of the Year and posted back-to-back 50-win seasons in 2000 and 2001. In his second season with Nebraska, Van Horn guided his club to its first NCAA Tournament berth in 18 years after it won the Big 12 Tournament, its first title of any kind in nearly 50 years.

Similar to what he has done at Arkansas, Nebraska's players shined with Van Horn at the helm. The Cornhuskers had at least one player named finalist for national player of the year honors in three seasons including a pair of Howser Award Finalists. Seven players were named first-team All-America and 26 earned All-Big 12 accolades including a school record nine in 2000. The Cornhuskers also excelled in the classroom with 30 Phillips 66 Academic All-Big 12 selections (21 first-teamers) and seven players named academic all-district.

Prior to his move to Nebraska, Van Horn coached three seasons with Northwestern State in Natchitoches, La., his first foray as a head coach in Division I. He went 106-65 (.620) in those three seasons and won two Southland Conference regular-season titles (1995 and 1997). Each title also earned him Southland Conference Coach of the Year honors.

Van Horn spent one season at the Division II level, coaching Central Missouri State in 1994 and his effects there were awe-inspiring. Taking the reins of the program with just six weeks of preparation before the season, the Mules got off to a quick start by winning 12 of its first 13 games and eventually put together a 21-game winning streak. CMSU won the MIAA Conference Championship and the tournament title before eventually dominating at the NCAA Championships to win the school's first national championship. In 2000, Central Missouri honored Van Horn and his 1994 team by inducting them into the Central Missouri State Hall of Fame. The storied career of Van Horn as a head coach began with a humble start at Texarkana (Texas) Community College in 1989. In five seasons with the Bulldogs, Van Horn guided Texarkana to a 214-72 (.748) record. He set records for single season wins in four of his five seasons beginning with his first and guided his 1992 squad to the NJCAA Texas Eastern Conference Championships.

Prior to his first stint as a head coach, Van Horn worked with the man he replaced at Arkansas, Coach DeBriyn, for four seasons as a graduate assistant, assisting the Razorbacks to a pair of College World Series. The Hogs were 184-71-1 (.721) while he was a GA and made the NCAA Regional Tournament in each of his four seasons.

Van Horn's playing career was spent in the infield where he was a highly touted player. Two seasons at McLennan (Texas) Community College earned him All-America, Region 5 Player of the Year, all-conference and all-region honors. The standout defensive third baseman was drafted by the Chicago White Sox, but instead Van Horn transferred to Arkansas.

In one year with the Razorbacks, Van Horn earned All-Southwest Conference honors as well as the team's most valuable player and SWC Newcomer of the Year accolades. Following his junior year, the Atlanta Braves selected Van Horn in the 10th round of the 1982 draft. Van Horn would spend three seasons with the Braves organization before returning to Fayetteville to begin his coaching career.

Van Horn is married to the former Karen Lee. The couple has two daughters, Hollan (18) and Mariel (14).

	VAN HORN: YEAR-BY-YEAR							
Year	School	Record	Pct.	Conf.	Place	Tourn.	Postseason	
1989	Texarkana CC	39-18	.684	NA	NA	NA		
1990	Texarkana CC	44-14	.759	NA	NA	NA		
1991	Texarkana CC	45-12	.789	NA	NA	NA		
1992	Texarkana CC	48-10	.827	NA	1st	NA		
1993	Texarkana CC	38-18	.678	NA	NA	NA		
	Totals	214-72	.748					
1994	Central Missouri St.	51-11	.823	15-1	1st (Div.)	1st (4-1)	NCAA II Champs	
	Totals	51-11	.823	15-1		1 (4-1)		
1995	Northwestern State	37-15	.711	19-5	1st	DNP (0-2)		
1995	Northwestern State	34-27	.557	14-16	2nd (Div.)	2nd (3-2)		
1997	Northwestern State	35-23	.603	19-9	2110 (DIV.) 1st	DNP (0-2)		
1997	Totals	106-65	.603 .620	52-30	151	<i>3 (3-6)</i>		
	TULdis	100-05	.020	52-50		5 (5-0)		
1998	Nebraska	24-20	.545	10-13	7th	DNQ	DNQ	
1999	Nebraska	42-18	.700	16-9	5th	1st (4-0)	NCAA (1-2)	
2000	Nebraska	51-17	.750	21-9	2nd	1st (5-1)	NCAA (4-2)	
2001	Nebraska	50-16	.758	20-8	1st	1st (4-0)	CWS (5-2)	
2002	Nebraska	47-21	.691	16-11	2nd	2nd (3-1)	CWS (5-3)	
	Totals	214-92	.699	67-39		4 (16-2)	4 (15-9)	
2003	Arkansas	35-22	.612	14-16	6th West	T-7th (0-2)	NCAA (1-2)	
2004	Arkansas	45-24	.652	19-11	t1st Overall	4th (2-2)	CWS (6-3)	
2005	Arkansas	39-22	.636	13-17	t5th West	T-7th (0-2)	NCAA (2-2)	
2006	Arkansas	39-21	.650	18-12	2nd West	T-7th (0-2)	NCAA (1-2)	
2007	Arkansas	43-21	.672	18-12	1st West	2nd (3-1)	NCAA (2-2)	
2008	Arkansas	34-24	.586	14-15	4th West	DNQ	NCAA (0-2)	
2009	Arkansas	41-24	.631	14-15	4th West	4th (2-2)	CWS (7-2)	
2010	Arkansas	43-21	.672	18-12	2nd West	T-7th (0-2)	NCAA (3-3)	
2011	Arkansas	40-22	.645	15-15	1st West	T-3rd (2-2)	NCAA (2-2)	
	Totals	359-201	.641	143-125	.534	8 (9-15)	9 (24-20)	
	Career Totals	944-441	.682	277-195	.587	32-24 (.571)	39-29 (.574)	

VAN HORN: YEAR-BY-YEAR

TODD BUTLER





Todd Butler joined the Razorback staff in July of 2005 and is known around the country for his ability to attract the best talent and develop strong hitters. The Razorbacks use those talents to their fullest as Butler serves as the hitting instructor, outfield coach and recruiting coordinator. Butler is in his seventh year on the Razorback coaching staff and is in his 15th year as an assistant coach in the SEC.

In 2011, Butler helped guide the Razorbacks to an SEC Western Division title, a 10th straight appearance in the NCAA Tournament and the 17th 40-win season in program history, including the third consecutive season of at least 40 wins. With power numbers down throughout college baseball, the Razorbacks found another way to produce runs, the stolen base. The Razorbacks led the SEC with 122 stolen bases, which were the sixth most in school history, and were only caught stealing 27 times, an 82 percent success rate.

The Razorbacks were not without some offensive stars in 2011. Freshman Dominic Ficociello was a consensus freshman All-American after leading the Razorbacks with a .335 batting average and 50 RBl. Juniors James McCann and Jarrod McKinney also produced career-best numbers at the plate. McCann hit .306 with six homers and 38 RBl, while McKinney hit .301 with two homers and 20 RBl. Both were selected in the 2011 MLB Draft with McCann going in the second round to the Detroit Tigers, while McKinney was taken in the 31st round by the Houston Astros. Collin Kuhn, who hit .282 with seven homers and 41 RBl, and Kyle Robinson, who hit .286 with a team-high 10 homers and 49 RBl, were both drafted by the Chicago White Sox in the 2011 draft. Kuhn was a 17th round selection, while Robinson was taken in the 28th round.

The 2010 Arkansas offense was one of the most prolific in school history. The Hogs finished the season with a .306 team batting average, the first time since

the 2005 season that the Razorbacks had closed a year with a better than .300 team batting average. Arkansas also set a school record with 92 home runs hit during the 2010 season. This high-powered offense helped the team to a 43-21 record and a trip to the NCAA Super Regionals for the second-straight year, marking the first consecutive trips to a Super Regional in program history.

A pair of Butler's pupils were honored with All-America honors following the 2010 season. Zack Cox set a new school record with a .429 batting average to go along with nine home runs and 48 RBI, while Brett Eibner hit .333 with a team-leading 22 homers and 71 RBI. Both players were early-round selections in the 2010 MLB Draft. Cox was the sixth first-round pick in school history after being taken by the St. Louis Cardinals with the 25th overall pick. Eibner was selected in the second round with the 54th overall pick by the Kansas City Royals. In addition, Andy Wilkins, who finished his carer with a .307 batting average, 42 home runs and 165 RBI, was drafted by the Chicago White Sox in the fifth round of the 2010 draft.

In 2009, the Razorbacks used a combination of power and team speed to advance to the College World Series for the sixth time in program history. The hot-swinging Razorbacks blasted their way through the Norman Regional, on their way to producing 38 runs in the three-game round. Arkansas went on to add 16 runs to its postseason total in a sweep of Florida State in the Tallahassee Super Regional. The hitting barrage carried over into the Hogs' first game in Omaha with 10 runs against Cal State Fullerton.

BUILER PE	KOUNAL FILE
Date of Birth:	July 23, 1966
Wife:	Melissa
Children:	Caitlyn and Kendyll
Alma Mater:	McNeese State • 1991
Head Coaching Experience:	McNeese State • 2001-2003
Assistant Coaching Experience:	Arkansas • July 2005-present
	Alabama • 2004-05
	Alabama • 1995-2000
	McNeese State • 1993-94
	Blinn (Texas) Junior College • 1992
Student Assistant:	McNeese State • 1990-91
Playing Experience:	Burlington, N.C. (Indians) • 1988
	Waterloo, Iowa (Indians) • 1988
	Oklahoma • 1987-88
	McNeese State • 1985-86

BUTIED DEDCONAL EUE

In 2007, Arkansas hit .288 and finished second in the Southeastern Conference with 75 home runs on its way to capturing the SEC Western Division title and advancing to the championship game of the SEC Tournament.

During Butler's 18-year career as an NCAA Division I assistant or head coach, he has constructed 10 recruiting classes that ranked among the nation's top 10 including five in his six years with the Razorbacks. The 2010 recruiting class was ranked eighth by *Baseball America*, while his 2008 recruiting class ranked fourth by *Collegiate Baseball*. Both the 2005 and 2006 classes were ranked 10th by *Baseball America*. In 2005, the publication tabbed Arkansas' recruiting class as the nation's top junior college collection of players and some of those players have already made their mark in professional baseball as right-handed pitchers Jess Todd and Duke Welker were both drafted in the second round of the 2007 Major League Baseball Draft. Todd ascended quickly through the St. Louis Cardinals' organization and was called up to the big leagues in June 2009.

On the field, Butler has also made a huge impact with the Razorbacks as his teams have produced five of the top 10 home run hitting clubs in 85 years of Ar-



The Butler family (L to R): Caitlyn, Melissa, Kendyll and Todd

TODD BUTLER



kansas history. In Butler's first season the Hogs belted 65 home runs which ranked sixth all-time. Since then, the 2007 team blasted 75 home runs in 64 games, the 2008 team hit 77 in 58 contests, the 2009 team hit 80 in 65 games, while the 2010 team belted 92 homers in 64 games, an average of 1.44 homers per game.

The 2009 Razorbacks tallied 80 home runs which tied for the second-highest mark in program history. Arkansas set a new program record with 92 round-trippers during the 2010 season. Over the last five seasons, Arkansas has made waves in seven team season statistical categories including runs, doubles, home runs, RBI, walks, total bases and stolen bases.

While his influence on the Razorbacks as a whole has been profound, it's the work he has accomplished with several individuals that paints a much brighter picture. Danny Hamblin was a terror at the plate during the 2006 and 2007 seasons as he produced some of the biggest single-season home run totals ever. Hamblin connected for 17 home runs as a junior after hitting just 17 his first two seasons at Arkansas. Despite getting drafted by the Oakland A's, Hamblin returned to Arkansas for his senior season and slammed another 22 home runs, the second-highest single-season total in school history. His 57 career home runs are the most by any individual in Razorback history.

Another Butler disciple was Logan Forsythe who went from a .189 hitter as a freshman to .347 as a sophomore and .351 as a junior. Forsythe flourished with Butler's guidance and earned first-team All-SEC honors after his junior season and was drafted in the first round of the MLB draft by the San Diego Padres thanks to his skills at the plate and defensive prowess. He was tabbed as the No. 5 prospect in the Padres organization in December 2009.

One of the most experienced and talented assistant coaches in college baseball, Butler came to Fayetteville after two assistant coaching stints (eight total years) at the University of Alabama and three years as the head coach at his alma mater, McNeese State.

In 2001, Butler took over as head coach at McNeese State in his hometown of Lake Charles, La., where he compiled a 90-83 (.520) overall record in three seasons. In his last season at McNeese, he guided the Cowboys to the 2003 Southland Conference Tournament championship, their first in 10 years.

The win at the conference tournament secured just the fourth NCAA Regional bid in McNeese State's history and the Cowboys were sent to the Houston Regional at Rice's Reckling Park. Butler's team gave eventual national champion Rice all they could handle before falling to the Owls, 3-2, in 10 innings. Ole Miss eliminated the Cowboys from the 64-team field the following day.

Prior to assuming the head coaching duties at McNeese State, Butler served as the hitting instructor and outfielders coach during his first stint with the Crimson Tide from 1995-2000. He helped guide Alabama to six NCAA Regional appearances as well as three trips to the College World Series in 1996, 1997 and 1999. The Tide advanced to the SEC Tournament in all six of those seasons, claiming the SEC Tournament title in 1995, 1996, 1997 and 1999. Butler also earned his reputation as one of the country's top recruiters during those first six years at Alabama. He helped the Crimson Tide land some of the nation's top talent as Alabama recorded three-consecutive top 10 recruiting classes. The Tide's 1999 freshman class was ranked as the fourth-best in the country and still ranks as the highest ranked class in school history.

Under Butler's leadership, the Crimson Tide became one of the most feared offensive clubs in America. Alabama's 1997 team led the NCAA in four offensive categories, including runs scored (679), total hits (860) and total bases (1,571) while finishing second in home runs (160).

In addition, the Crimson Tide won the NCAA statistical championship for highest slugging percentage (.621), eclipsing the previous school record (.521 in 1983) by 100 points.

Butler returned to Alabama as an assistant baseball coach on June 26, 2003. He spent the 2004 and 2005 seasons on the Tide staff as the recruiting coordinator, hitting instructor and infield coach, while also coaching first base.

He continued to showcase his ability to sign some of the top recruiting classes in the country upon his return to the Alabama bench. Alabama's 2005 freshman class was rated 10th in the fall of 2004 in *Baseball America's* Dandy Dozen College recruiting classes.

Before joining Alabama for the first time, Butler served as an assistant coach at McNeese State in 1993 and 1994. He was an assistant coach at Blinn Junior College in Brenham, Texas, in 1992, where he helped the Buccaneers advance to the NJCAA World Series.

Butler's coaching career began as a student-assistant coach at McNeese State, where he earned his bachelor's degree in liberal studies in 1991.

He spent two summers coaching in the Alaska Baseball League. His first stint in Alaska was as an assistant coaching job in 1991 with the Kenai Peninsula Oilers, helping them to the NBC World Series. He then coached for the Anchorage Glacier Pilots in 1992.

Butler played his college ball at McNeese State and Oklahoma. A team captain for the Sooners in 1988, Butler still holds the OU single-season record for stolen bases with 46 steals in 1988, including 26 consecutive successful stolen base attempts. Butler was a third-team All-American and earned All-Big Eight Conference honors in 1988.

Butler was born on July 23, 1966, in Alexandria, La., and is married to the former Melissa Borrel. The couple has two daughters, Caitlyn (14) and Kendyll (10).



DAVE JORN



Beginning his 16th overall season with the Razorbacks, Dave Jorn has made a lasting and profound impression on the baseball program. In his second stint with Arkansas, Jorn is beginning his 10th season as the pitching coach with head coach Dave Van Horn

Jorn's unmistakable impact on the Razorback baseball program can not only be seen on the pitcher's mound but in the locker room and on the draft boards of every Major League Baseball team.

During two assistant coaching stints in Fayetteville, Jorn has been a part of 627 wins, four trips to the College World Series and 14 NCAA Tournament berths. In addition, the Hogs have enjoyed 10 40-win seasons, two 50-win campaigns and his Razorback pitchers have tossed five no-hit games.

Jorn returned to Arkansas in 2003 after a 14-year career in Major League Baseball as a coach for the New York Mets, New York Yankees and Arizona Diamondbacks. Prior to working in the pros, he spent six years with the Razorbacks under legendary Arkansas head coach Norm DeBriyn. In his second tour of duty with the Razorbacks, he has revived Arkansas' pitching fortunes once again.

Jorn's pitching staff in 2011 was one of the best in recent memory for Arkansas. The Razorback pitchers finished the season with a team ERA of 3.20, ranking 27th nationally. Arkansas' team ERA was the eighth-best in program history and the best since 1982 when Arkansas pitchers posted a 3.00 ERA. The Razorback pitching staff combined to allow just 7.86 hits per nine innings, which ranked them 14th in the country. The Razorback bullpen was particularly strong in 2011, setting a new single-season school record with 20 saves and posting a 20-8 record with a 2.51 ERA.

Three of Jorn's pupils earned conference and national recognition following the 2011 season. Staff ace DJ Baxendale was named second-team AlI-SEC and earned All-Region honors after finishing his junior season with a 10-2 record, three saves and a 1.58 ERA. Baxendale was the first Razorback pitcher to record double-digit wins in a season since Nick Schmidt in 2007 and posted the fifth-lowest ERA in program history. Freshmen pitchers Barrett Astin and Nolan Sanburn each earned freshman All-America honors following the season. Astin appeared in a team-high 27 games and had a 5-2 record with three saves and 2.72 ERA. Sanburn led Arkansas with eight saves and compiled a 2-4 record with a 3.62 ERA.

In 2010, the Arkansas pitching staff was one of the best in the Southeastern Conference. The Razorback rotation finished the year with a 3.93 ERA, finishing third in the conference and posting the first sub-4.00 ERA since the 2007 season. Arkansas pitchers also posted the second-best strikeout to walk ratio in school history at 2.92, fanning 551 batters and issuing just 189 bases on balls.

The ace of the Razorback pitching staff in 2010 was Drew Smyly. The southpaw finished the year with a 9-1 record and a 2.80 ERA. He was recognized for his stellar season by earning All-SEC honors. Smyly was drafted in the second round of the 2010 MLB Draft by the Detroit Tigers with the 68th overall pick.

Jorn's 2007 starting rotation was possibly the best three-man rotation in college baseball and one of the best in school history. Nick Schmidt, who

J	ORN PERSONAL FILE
Date of Birth:	Oct. 2, 1954
Wife:	Melinda
Children:	Christina, Molly and Maggie
Alma Mater:	Southeast Missouri State • 1981
Head Coaching Experience:	Staten Island Yankees - A (Yankees) • 2001
Sout	h Bend Silver Hawks - A (Diamondbacks) • 2000
Assistant Coaching Experie	nce: Arkansas • 2003-present
	New York Yankees Scout • 2001-02
South Ben	d Silver Hawks - A (Diamondbacks) • 1999-2000
	Lethbridge, Alberta- R (Diamondbacks) • 1998
	Columbia Bombers - A (Mets) • 1997
	Kingsport Mets - A (Mets) • 1995-96
	Columbia Bombers - A (Mets) • 1993-94
	Albany Yankees - AA (Yankees) • 1991-92
	Greensboro Bats - A (Yankees) • 1990
	Prince William Cannons - A (Yankees) • 1989
	Arkansas • 1983-88
	Lurleen B. Wallace (Ala.) Junior College • 1982
Playing Experience:	Springfield (III.) - AAA (Cardinals) • 1981
	Little Rock (Ark.) - AA (Cardinals) • 1980
	St. Petersburg (Fla.) - A (Cardinals) • 1978-79
	Gastonia (N.C.) - A (Cardinals) • 1977
	Sarasota (Fla.) - R (Cardinals) • 1976

garnered All-America honors for the second-consecutive season, anchored a rotation that included junior college transfers Jess Todd and Duke Welker. The trio combined for 27 wins, 315 innings, a .217 opponent batting average and 319 strikeouts.

Under Jorn's guidance, Schmidt finished his three-year Razorback career as one of the most-decorated players to ever don an Arkansas uniform. His 11-3 record and career-low 2.69 ERA in 2007 cumulated a career that pro-



The Jorn family (L to R): Melinda, Dave and Maggie



duced a 28-8 record, 2.83 ERA and a school record 345 strikeouts. Schmidt also earned SEC Pitcher of the Year honors in 2006.

Schmidt was drafted in the first round of the 2007 Major League Baseball Draft by the San Diego Padres with the 23rd overall selection. He became the first Razorback to be drafted in the first round since 1999 and just the fourth first-rounder in school history.

Jorn's trio of starting pitchers were all selected by the 82nd overall pick in the second round of the 2007 MLB Draft. Welker went with the 68th pick to the Pittsburgh Pirates while Todd was taken No. 82 by the St. Louis Cardinals. Both Schmidt and Todd were picked as first-team All-SEC selections by league coaches. Todd also earned second-team All-American honors with a 9-3 record, two saves, two complete games and 128 strikeouts, which tied for the thirdmost in a single season in school history. During the summer of 2009, Todd was called up by the St. Louis Cardinals to join the big-league team.

Jorn's 2007 staff became just the third Arkansas pitching staff in the last 16 years to have an ERA below 4.00. All three of those teams have been under the guidance of Jorn, including the 2004 staff that posted a 3.87 ERA and the 2006 group whose 3.64 ERA was the lowest since 1990.

The Hogs' 2007 pitchers recorded a school-record 565 strikeouts in 569 innings of work for 8.9 strikeouts per nine innings that ranked fifth nationally. The staff also garnered a 2.58 strikeout-to-walk ratio and held opponents to a .249 batting average. The 2006 staff, led by Schmidt, posted the 13th-best team ERA (3.64) in school history. It was the lowest ERA in 15 years. The last Hogs' staff to post a better ERA was the 1991 team that had a 3.59 ERA.

In 2006, Schmidt finished 9-3 with 145 strikeouts and was named the league's top pitcher by the coaches. His 145 strikeouts were also the secondmost in a single season in Arkansas history. Jorn also molded lefty Devin Collis into one of the league's top closers, finishing with nine saves. Shaun Seibert also came into his own under Jorn's guidance, posting a 2.79 ERA that ranked second in the SEC.

In 2005, Arkansas posted a 4.05 ERA and rode the strong arms of Charley Boyce and freshman All-American Schmidt to 39 wins and a NCAA Regional berth. Seibert and Schmidt were both named to the *Collegiate Baseball* Freshman All-America team for their standout efforts.

In 2004, the Hogs claimed a share of the SEC overall title and advanced to the College World Series for the first time in 15 seasons. Under Jorn's guidance, Razorback hurlers posted the lowest team ERA since 1991 with a 3.87 mark. Jorn helped Boyce post a 10-3 record and a 3.20 ERA in 2004, while part-time starter Jay Sawatski also posted a 10-3 record with a 3.38 ERA. The Hogs' bullpen was equally effective under Jorn's instruction in 2004 as

the relievers recorded a 3.72 ERA with a 25-11 record and 16 saves, one shy of tying the team record of 17.

Jorn first served as the Hogs' pitching coach from 1983-88. During Jorn's time on DeBriyn's staff, Arkansas posted a record of 268-108 (.713), competed in five NCAA Regionals and earned trips to the 1985 and the 1987 College World Series. Six different Razorback pitchers earned All-Southwest Conference honors during that span including Kevin Campbell ('84), Tim Deitz ('85), Bobby Edwards ('87, '88), Fred Farwell ('85), Steve Parker ('86) and Tim Peters ('87).

Van Horn and Jorn coached together on the UA staff from 1985-88. Van Horn was a graduate assistant while Jorn was in the midst of his first stint as UA's pitching coach.

Jorn left the Razorback program in January of 1989 to work in player development in the New York Yankees' minor league system. He was the pitching coach at Class A Prince William, Va., in the Carolina League in 1989, helping the Cannons to a league title. Jorn then served in the same position in the Class A South Atlantic League in Greensboro, N.C., in 1990. He spent two years (1991-92) as the pitching coach at the Yankees' Class AA affiliate in Albany, N.Y., helping them to a league championship in 1991.

He joined the New York Mets' organization in 1993 and worked with their Class A South Atlantic League affiliate in Columbia, S.C., in 1993-94. Jorn transferred to Kingsport, Tenn., to serve as pitching coach for the Mets in the Class A rookie league from 1995-96, winning a league title in 1996. He then returned to Columbia, S.C., for the 1997 season.

In 1998, he was hired by the Arizona Diamondbacks and worked as the pitching coach in Lethbridge, Ontario, Canada, in the organization's short season Class A league club in the Pioneer League.

Jorn spent the next two seasons (1999-2000) with the Diamondbacks' Class A Midwest League affiliate in South Bend, Ind. He served as the pitching coach in 1999 before being elevated to the role of manager in 2000.

Jorn rejoined the Yankees' organization in 2001 as a scout covering the Midwest. He was responsible for scouting in the states of Arkansas, Kansas, Missouri, Nebraska, North Dakota and South Dakota. Following the 2001 draft, he managed the Yankees' Class A short season team playing in the New York-Penn League in Staten Island, N.Y.

Prior to his initial tenure at Arkansas, he was the pitching coach at Lurleen B. Wallace (Ala.) Junior College for one season.

Jorn and Melinda Gatling were married in April 2007. They have two daughters, Molly Kuhl (26), who was married to Kaleb Kuhl in December 2009, and Maggie Gatling (19). Jorn also has a daughter, Christina, and twin grandchildren Kellen and Alexis (9).



CLAY GOODWIN/KELLY MOORE



Once the foundation of a stellar Razorback infield, Clay Goodwin is now the cornerstone of an even better Razorback coaching staff as he starts his fifth season with the Arkansas coaching staff as its Director of Baseball Operations.

In his capacity as the Director of Operations, Goodwin coordinates many of the behind-the-scenes aspects of the Razorback baseball program as he works in conjunction with the Arkansas coaching staff. Some of his duties include acting as an on-campus recruiting official, coordinating all official and unofficial visits to Arkansas' campus, assisting with team travel and ordering inventory of all equipment needs.

Prior to his appointment to Director of Operations, Goodwin spent the 2006 season as the Razorbacks' fifth-year student assistant coach. He assisted the UA coaching staff with practices, day-to-day administrative duties and on game days. He helped hitting coach Todd Butler with hitting instruction while assisting with the Hogs' infield. He then served as a team manager for Arkansas during the 2007 season.

Goodwin was an outstanding player for the Razorbacks over four seasons and because of that his name is littered throughout the Arkansas record book. An excellent defensive third baseman, he was also known to have an effective bat as he finished his career with a .297 average, 49 doubles, 12 home runs and 127 RBI. At the conclusion of his four years, he ranked eighth in career at bats (750), tied for ninth in career hits (223) and tied for fifth in career singles (157). Goodwin appeared in 202 games as a Razorback, making 193 starts.

He hit a team-best .332 as a sophomore and followed that with a team-leading .319 average as a junior. His run production spiked as a senior with a career-best five home runs, 17 doubles and 42 RBI. He also finished his career with a .934 fielding percentage at third base and 408 assists.

Goodwin was born on Oct. 1, 1981, and graduated from the University of Arkansas in May of 2005 with a degree in kinesiology. He completed his master's degree in the fall of 2006 at the University of Arkansas in workforce development. Goodwin is married to the former Jill Johnson. The couple has one daughter, Caroline (3).

GOODWIN PERSONAL FILE

Date of Birth: October 1, 1981 Wife: Child: Caroline Alma Mater: Arkansas • August 2005 **Director of Baseball Operations** Arkansas • August 2007-pres. **Coaching Experience** Arkansas • August 2005-June 2006 **Playing Experience:** Arkansas • 2002-05



The Goodwin family (L to R): Jill, Caroline and Clay



Kelly Moore is in her ninth year working for Coach Dave Van Horn in the Arkansas baseball office and her 10th year working for the University of Arkansas Athletic Department.

Her duties include coordinating team travel, administration of the equipment budget, organizing the recruiting databases and the day-today operations of the baseball office.

A native of Fort Smith, Ark., Moore also serves as the coordinator for the very successful Dave Van Horn Razorback Baseball Camps.

Born August 10, 1978, she holds a bachelor's degree in adult education from the University of Arkansas and is married to Max Moore, a native of Fayetteville, Ark. The couple has two children, Maddux (4) and Addi Grace (2), and are expecting a third in the spring of 2012.



The Moore family (L to R): Addi Grace, Kelly, Max and Maddux

Jill



BRIAN WALKER/MATT WILLARD/SUPPORT STAFF



Brian Walker is in his second season on the Razorback coaching staff and in his first year as the team's volunteer assistant coach. Walker works primarily with the Razorback catchers.

In his first season on the Arkansas coaching staff, Walker mentored James McCann, one of the top catchers in collegiate baseball. McCann, who was named a semifinalist for the Johnny Bench Award, enjoyed his best season at the plate, finishing the year with a .306 batting average with six homers and 38 RBI. Defensively, McCann had a .992 fielding percentage, comitting just four errors, while throwing out 20 would-be base stealers. McCann was a second round draft pick of the Detroit Tigers in the 2011 MLB Draft.

Walker joined the Arkansas coaching staff after spending four years in the Anaheim Angels minor league system. Walker closed the 2010 season with the Angels' triple-A squad, Salt Lake City. In six games with Salt Lake City, he hit .300 with six RBIs.

A three-year letterwinner at Arkansas, Walker played in 164 games, including 145 starts, and hit .260 with 26 home runs and 98 RBI. Walker was stellar in the field for the Razorbacks, committing just five errors over his three-year career for a .996 fielding percentage. He was drafted in the 29th round of the 2007 MLB Draft by the Anaheim Angels.

A native of Tulsa, Okla., Walker graduated from the University of Arkansas with a degree in kinesiology. Walker and his wife, McKenzi, have two children, Claire (3) and Joseph (3).



Matt Willard is in his second season as a student assistant coach where he works with the Razorback infielders.

Willard returned to Arkansas after playing three years in the minor leagues in the Cleveland Indians system. Willard most recently played in 2009, where he split time between single-A Lake County and single-A Kinston.

A two-year letterwinner as a Razorback, Willard saw time in 105 games and made 89 starts. He finished his collegiate career with a .289 batting average, two home runs and 36 RBI. Willard was selected in the 49th round of the 2007 MLB Draft by the Cleveland Indians.

A native of Philadelphia, Willard is majoring in marketing. Willard resides in Fayetteville.



Matt Berning Sports Medicine Graduate Assistant



Head Athletic

Trainer



Manager



Sammy Hassan Manager



The Walker family (L to R): Joseph, McKenzi, Brian and Claire



Justin Johnson Academic Coordinator



Wade Mosley Turf Manager Baum Stadium



Katie Johnson Sports Medicine Graduate Assistant



Jason Suitt

Director of

Marketing

Pat Kelly Jordan Larkan Public Address Manager Announcer



Karen Taylor Sports Medicine Graduate Assistant

DIAMOND DOLLS



Under the supervision of coordinator Sarah Maland, the University of Arkansas Diamond Dolls are a select group of young women who devote countless hours to the Razorback baseball program. The Diamond Dolls' duties include selling scorecards, assisting with on-field promotions and serving as bat girls.



Kasarah Barron



Maggie Gatling



Kelsy Litchenburg



Alicia Small



Sarah Maland Coordinator



Allee Buffalo



Claire Harter



Taylor McGregor



Katie Waldrip



Katie DiSabato



Jaimie Hibbs



Devonnie Mann



Lauren Waldrip



Andrea Dixon



Charlee Jordan



Caroline Mertens



Sierra Walker





Jennifer Kurtz



Morgan Newton



Ashton Witt



Hannah Gant



Samantha Kurtz



Hannah Parsons




Katey Zimmerman



RBI GIRLS



The RBI Girls have entertained Razorback baseball fans since the 1997 season, performing dance routines and leading cheers from the top of the dugouts prior to all home games and between innings. They have become an integral part of the game day experience at Baum Stadium. The RBI Girls are accompanied at all baseball games and events by Ribby, the Arkansas baseball mascot. This year's Ribby is James Newton. The RBI Girls are coached by Brooke Bailey and Jean Nail.





Courtney Adcock



Morgan Beal



Lindsay Bobbitt



Rachel Carney



Anna Claire Eaton



Mary-Beth McGarity



Savannah Nall



Sydney Scholten



Courtney Van Dorple



Megan Walbe



Melanie Yerger







BARRETT ASTIN





Career Highs			
Category	Highs	Opponent (last time)	Date
Innings Pitched	4.0	4x (vs. Mississippi State)	5/26/11
Hits	6	at Arizona State	6/5/11
Runs	3	3x (at Arizona State)	6/5/11
Earned Runs	3	at Arizona State	6/5/11
Walks	5	at San Diego State	3/13/11
Strikeouts	10	vs. Mississippi State	4/16/11

Van Horn on Astin

Barrett continues to impress our coaching staff ... Has a tremendous mound presence ... Tremendous pitcher ... Has the ability to be a weekend conference starter and will be before his college career is over ... Led the team in appearances last season ... Has a tremendous run on his fastball ... Throws a cutter ... Can throw the ball in the low 90s ... Will be a big part of our pitching staff this season, either as a starter or a middle reliever

2011 (Freshman)

Pitched in a team-high 27 games, 24 in relief, and had a 5-2 record with three saves and a 2.72 ERA ... Named a freshman All-American by *Collegiate Baseball* and the National Collegiate Baseball Writers Association ... Made collegiate debut in series finale against Delaware State (2.20), throwing a perfect inning with a strikeout ... Earned first win as a Razorback in second game of series against Utah (2.26), allowing a run on five hits over 3.2 innings ... Threw 3.1 shutout innings in relief against McNeese State (3.1), allowing just two hits and striking out three ... Pitched in two games in series vs. Wisconsin-Milwaukee (3.4-3.6), throwing 4.2 innings and allowing one run with four strikeouts ... Picked up second win of the season in series opener against the Panthers, tossing 2.1 shutout innings ... Made first start of collegiate career vs. Memphis (3.22), giving up two runs on five hits with three strikeouts in four innings ... Took the loss in start vs. Vanderbilt (3.26), allowing three runs, just one earned, on five hits in four innings ... Threw 1.1 hitless innings of work ... Earned third win of the season in series opener vs. the Tigers, pitching 2.2 shutout innings ... Struck out all 10 batters he retired in his 3.1 shutout inning outing against Mississippi State (4.16) ... Earned first save of collegiate career in series-clinching win over Florida (5.6), tossing three perfect innings and striking out four ... Pitched in both games of doubleheader vs. Ole Miss (5.21), picking up a save in the first game and earning a win in the second game ... Retired the only Rebel batter he faced in the first game to pick

up second save, and recorded fifth win of the season in the nightcap, throwing four shutout innings with three strikeouts ... Named SEC Freshman of the Week following his performance against Ole Miss ... Made two appearances in the SEC Tournament, both in relief, earning a save in win against Mississippi State (5.26), throwing four shutout innings with four strikeouts ... Also pitched against Vanderbilt (5.28), tossing 1.2 scoreless innings ... Appeared in the NCAA Tournament opener against Charlotte (6.3), throwing 1.2 scoreless innings with two strikeouts.

Summer Baseball


2011: Played with the Wareham Gatemen of the Cape Cod Baseball League ... Pitched in eight games, including three starts, for the Gatemen and finished the summer with a 2-1 record and a 2.63 ERA ... Threw 27.1 innings, allowing 10 runs, eight earned, on 24 hits with 15 strikeouts.

Forrest City High School

Four-year starter... Earned all-conference honors following sophomore and junior seasons ... As a junior, pitched 64 innings with two no-hitters, one perfect game, a 1.08 ERA and 110 strikeouts... His 8-2 record junior year led his team to a conference championship in addition to earning him all-state honors... Also played football and basketball in high school ... Named all-conference for football after sophomore and junior seasons ... Member of Beta Club.

Personal

Son of Lowry and Carla Astin ... Has one sister, Madeline ... Majoring in criminal justice.

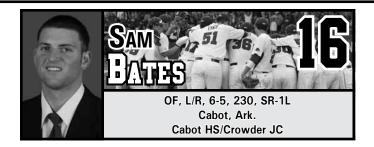


																						A			
																									S.
				-			_	_		-				-										_	_
Astin's C	areer S	tatis	stic	S																					
(ear	Avg	GP	GS	AB	R	Н	2B	3B	HR	RBI	ΤB	SLG%	BB	HBP	sc) GDI	• OB%	SF	SH	SB A	٩TT	PO	А	Ε	FLD%
2011	.000	0	0	0	0	0	0	0	0	0	0	.000	0	0	0	0	.000	0	0	0	0	2	17	0	1.000
TOTAL	.000	0	0	0	0	0	0	0	0	0	0	.000	0	0	0	0	.000) ()	0	0	0	2	17	0	1.000
/ear	ERA	W	L	App	GS	CG	SHO	CBO	SV	IP	Н	R	ER	BB	SO	2B 3	3B H	R BF	B/A	vg V	WP	HBP	ВΚ	SFA	SHA
2011	2.72	5	2	27	3	0	0	3	3	59.2	57	21	18	20	57	7	1 4	250	.25	57	1	4	2	1	3
TOTAL	2.72	5	2	27	3	0	0	3	3	59.2	57	21	18	20	57	7	1 4	250) .25	57	1	4	2	1	3

REARBACKS 17

SAM BATES





Career Highs			
Category	Highs	Opponent (last time)	Date
At Bats	4	6x (at South Carolina)	5/15/11
Runs	1	3x (vs. LSU)	4/10/11
Hits	2	vs. LSU	4/9/11
RBI	1	7x (at South Carolina)	5/14/11
HR			
BB	3	vs. LSU	4/10/11
SB	1	vs. LSU	4/10/11
К	3	at Missouri State	4/12/11

Van Horn on Bates

Was having a good season in 2011 until missing the last few weeks due to illness ... One of the few seniors on the team ... Projected to start at either of the corner outfield positions or at designated hitter ... Left-handed bat with power ... Pretty good athlete for his size ... Made a commitment physically to getting his body in tremendous shape ... One of the strongest guys on the team ... Will hit in the middle of the order, either fourth or fifth, for most of the season

2011 (Junior)

Played in 25 games, including 19 starts, and hit .237 with seven RBI ... Named to SEC First-Year Academic Honor Roll ... Made first appearance as a Razorback in the series wrap-up against Delaware State (2.20), starting at designated hitter and going 1-for-3 ... Went 1-for-2 with a run scored and RBI in win over Kansas (3.15) ... Had two doubles and an RBI in series against Auburn (3.18-3.20) ... Started the third game of the series at Alabama (4.3) and tied the game at two with a RBI double ... Drove in a run with a RBI double and also drew a walk in win vs. Texas State (4.6) ... Hit .333 (2-for-6) in the series vs. LSU (4.8-4.10) with an RBI, three walks and the first stolen base of his Razorback career ... Drove in the game-winning run on an eighth-inning sacrifice fly in win at Missouri State (4.12) ... Had a hit in three at bats in midweek victory at Oral Roberts (4.19) ... Started the final two games in series at South Carolina (5.13-5.15) and had a hit in each contest.

Crowder Junior College

Appeared in 65 games, finishing the season with a .435 batting average to go along with 14 home runs and 63 RBI ... Helped team to 2010 NJCAA World Series ... Named NJCAA All-American and picked up all-region accolades after sophomore season ... Had six homers and 56 RBI as a freshman to earn all-region honors.

Cabot High School


Four-year starter ... Led team to state quarterfinals as a sophomore and state semifinals as a junior ... Hit .360 with three homers and 25 RBI to earn all-conference accolades as a sophomore ... Earned all-conference recognition for a second straight year as a junior, hitting .365 with 30 RBI ... Named all-conference as a senior as well ... Was also a three-year starter for the basketball team, receiving all-conference honors as a senior.

In the Draft

2010 - Florida Marlins, 39th round (1,187th overall)

Personal

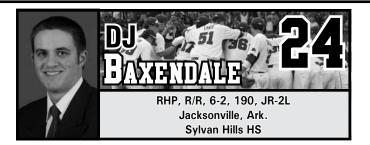
Son of Sammy and Jennifer Bates ... Has one sister, Jessica Bradford ... Majoring in recreation and sports management.



JE JE	
Bates' Career Statistics Year Avg OP GS AB R H 2B 3B HR RBI TB SLG% BB HB SLG GP 0.5 AB R H 2B 3B HR RBI TB SLG% BB HB SO GOP 0.6% SF SH SB ATT PO A E FLD% 2011 2.37 25 19 59 3 14 6 0 7 20 .339 10 0 1 1 0 0 0.000	<u>6 0 0 7 20 .339 10 0 21 0 .343 1 0 1 1 0 0 0 .000</u>

DJ BAXENDALE





Career Highs			
Category	Highs	Opponent (last time)	Date
Innings Pitched	9.0	vs. Florida	5/5/11
Hits	8	vs. LSU	4/8/11
Runs	7	vs. Kentucky	4/4/10
Earned Runs	7	vs. Kentucky	4/4/10
Walks	4	at Alabama	4/2/11
Strikeouts	8	vs. Ole Miss	5/19/11

Van Horn on Baxendale

Selected as one of the team's captains ... Has been a workhorse on the pitching staff each of the last two years ... Very versatile ... Outstanding fielding pitcher ... Good athlete ... Pitched in almost every role last season, before settling in to the Friday night starter role once conference play started ... Has the most experience of any pitcher on the team ... Throws four pitches for strikes ... Type of guy you want on the field when the game is on the line

2012 (Junior)

Named a preseason All-American by Collegiate Baseball, the National Collegiate Baseball Writers Association and Perfect Game ... Ranked as the 25th best player in college baseball by CollegeBaseballDaily.com.

2011 (Sophomore)

Finished sophomore season with a 10-2 record, three saves and a 1.58 ERA in 19 appearances, including 12 starts ... Became the first Razorback to record double digit wins in a season since Nick Schmidt in 2007 ... His 1.58 ERA was the fifth-lowest single-season ERA in program history ... Ranked fourth in the SEC and 10th nationally in ERA ... Held opposing hitters to a .228 batting average, which was 10th in the SEC ... Finished the season strong, winning five of his last six starts ... Named one of 30 semifinalists for the 2011 USA Baseball Golden Spikes Award ... Selected to the ABCA All South Region Second Team ... Earned second team All SEC honors ... Named to the SEC Baseball Community Service Team ... Named to the SEC Spring Academic Honor Roll ... Started season opener vs. Delaware State (2.18) and threw five shutout innings, allowing four hits and striking out a career-high seven batters to earn the win ... Pitched twice in series vs. Utah (2.25-2.26), earning a win in the series opener and a save in the second game of the series ... Threw 3.1 shutout innings in the first game of the series against the Utes to earn second win of the season and pitched a perfect ninth inning in second game of series to pick up first save ... Earned second save of the season against McNeese State (3.2), retiring the only batter he faced in the ninth inning ... Improved record to 3-0 on the year with 4.2 scoreless innings and five strikeouts in second game of the series vs. Wisconsin-Milwaukee (3.5) ... Ran record to 4-0 with a win at San Diego State (3.11), throwing five shutout innings with three strikeouts ... Closed out Arkansas' win in North Little Rock vs. Memphis (3.22), throwing a perfect ninth inning with a strikeout ... Earned fifth win of the season in series opener vs. Vanderbilt (3.25), closing out the game with 2.1 shutout innings and allowing just three hits ... Turned in a then career long outing in start at Alabama (4.2), pitching 6.2 innings and giving up five runs, just two earned, with six strikeouts ... Tossed five shutout innings in start vs. LSU (4.8) with seven strikeouts ... Threw two shutout innings in start at Kentucky (4.24), but start was cut short due to a blister ... Picked up sixth win of the season in start at Georgia (4.29), throwing seven innings and giving up just a run on five hits with five strikeouts ... After allowing a run on three hits in the first inning against the Bulldogs, only gave up one hit over the next five innings and retired 16 straight batters at one point ... Recorded first complete game of collegiate career and picked up seventh win of the season against No. 5 Florida (5.5), giving up three runs, two earned, with seven strikeouts ... Earned eighth win of the season in series opener at No. 4 South Carolina (5.13), allowing just a run in six innings of work, while striking out six ... Pitched twice in series vs. Ole Miss (5.19-5.21), picking up third save of the season in the series finale victory that clinched the Western Division title ... Started the series opener against the Rebels, pitching extremely well, but suffering the loss after allowing two runs and striking out a career-high eight batters in 8.1 innings ... Notched ninth win of the season in start against Mississippi State (5.26) at SEC Tournament, allowing two runs and striking out three in five innings ... Reached double-digit wins in start against New Mexico (6.4), throwing eight shutout innings, scattering four hits and striking out seven to improve record to 10-2 ... Named to the Tempe Regional All Regional Team after performance against the Lobos.

2010 (Freshman)

Appeared in a team-high 29 games and posted an 0-2 record with a team-leading seven saves and a 3.58 ERA ... Made his first career appearance in the second game of the season against Ball State (2.20) ... Struck out two over two innings against Troy (2.27) to earn first career save ... Picked up saves in next three appearances-against Troy (2.28), California (3.5) and South Dakota State (3.10)-to push season total to four ... Struck out four in the final game of that stretch ... Pitched the final two innings against LSU (3.19) and secured the win with a pickoff at second base ... Picked up saves five and six at McNeese State (3.24) and against Alabama (3.26), respectively, allowing just one hit in a combined 2.1 innings of work ... Closed out 8-5 win at Mississippi State (4.10) with seven-out save ... Named to the midseason watch list for the sixth annual NCBWA Stopper of the Year Award ... Earned first career start in midweek matchup against the Lobos ... Worked 1.2 innings against Vanderbilt (5.26) at the SEC Tournament ... In his longest outing, a relief appearance in game two of the Tempe Super Regional against top-ranked Arizona State (6.13), tallied 6.1 innings with four strikeouts ... Allowed four hits and gave up an unearned run in the game.

Summer Baseball


2011: Pitched for the USA Baseball Collegiate National Team ... Started three games for Team USA and finished the summer with a 0-1 record and a 3.38 ERA ... Struck out 12 in 13.1 innings and held opposing hitters to a .245 batting average. **2010:** Pitched for the Yarmouth-Dennis Red Sox of the Cape Cod League ... Named Yarmouth-Dennis Pitcher of the Year, finishing second in the Cape Cod League with nine saves ... Was a teammate of sophomore outfielder Matt Vinson ... Made 17 appearances, all in relief, and posted a 2-3 record with a team-leading nine saves and a 2.57 ERA ... Held opponents to a .187 batting average and struck out 14 in 21.0 innings of work ... Appeared in three games in the CCBL Playoffs, picking up two saves and recording a 1.93 ERA.

Sylvan Hills High School

State of Arkansas Gatorade Player of the Year as a senior ... Named Arkansas Player of the Year by the *Arkansas Democrat-Gazette*, Louisville Slugger and MaxPreps following senior season ... Rated the number two draft prospect in Arkansas by *Basehall America* ... Earned high school All-America honors from *Collegiate Basehall*, Louisville Slugger, MaxPreps and *USA Today* ... In two seasons with Sylvan Hills, was a two-time all-conference, all-state and all-state tournament performer ... Led the team to the Arkansas Class 6A State Championship title as a junior ... Earned state tournament MVP honors for his efforts ... Team captured two conference championships and a state runner-up finish during senior season ... Selected to All-Metro and AAA All-Star Games ... Totaled a 42-12 record with a 0.73 ERA during prep career ... Posted a 25-1 record as a junior and senior ... An all-conference and all-state performer with Arkadelphia and Abundant Life prior to joining Sylvan Hills.

Personal

Baxendale is the son of Greg and Shea Baxendale ... Has three siblings, Blake, Bailey and Brooks ... Blake signed an NLI with the Razorbacks in the fall of 2011 ... Majoring in journalism.



			A		
			To a		
			A ão	Į.	
			E		
			2	4	
	0	P	-70		
	1		3		
			E R		
			1 /a		
	2		19 1	ON	
	F				
			1		
		TO R			
Baxendale's Caree	P GS AB R H 2B 3	3B HR RBI TB SLG	% BB HBP SO GDP (0B% SF SH SB ATT F	PO A E FLD%

Avg	GP	GS	AB	R	H	2B	3B	HR	RBI	TB	SLG%	BB	HBF	° Sl) G	DP	0B%	SF	SH	SB	ATT	PO	Α	Ε	FLD%
000	0	0	0	0	0	0	0	0	0	0	.000	0	0	0		0	.000	0	0	0	0	5	9	0	1.000
000	0	0	0	0	0	0	0	0	0	0	.000	0	0	0		0	.000	0	0	0	0	7	14	2	.913
000	0	0	0	0	0	0	0	0	0	0	.000	0	0	0		0	.000	0	0	0	0	12	23	2	.946
ERA	W	L	App	GS	CG	SHO	CBO	SV	IP	Н	R	ER	BB	SO	2B	3B	HR	BF	B/	Avg	WP	HBP	BK	SFA	SHA
8.58	0	2	29	3	0	0	1	7	60.1	62	26	24	18	44	5	0	6	258	3.2	273	1	5	0	3	5
.58	10	2	19	12	1	0	3	3	85.1	69	19	15	21	77	9	0	2	342	2.2	228	1	8	0	1	10
2.41	10	4	48	15	1	0	4	10	145.2	131	45	39	39	121	14	0	8	600).2	48	2	13	0	4	15
	000 000 000 ERA 3.58 1.58	000 0 000 0 ERA W 3.58 0	Image Image <th< td=""><td>Image Image Image 0000 0 0 0 0000 0 0 0 0000 0 0 0 0000 0 0 0 0000 0 0 0 0000 0 0 0 0000 0 0 0 0000 0 0 0 0000 0 0 0 0000 0 0 0 0000 0 0 0 0000 0 0 0 0000 0 0 0 0000 0 0 0 0000 0 0 0 0000 0 0 0 0000 0 0 0 0000 0 0 0 0000 0 2 29 1.58 10 2 19</td><td>000 0 0 0 0 0 000 0 0 0 0 0 000 0 0 0 0 0 000 0 0 0 0 0 ERA W L App GS 3.58 0 2 29 3 1.58 10 2 19 12</td><td>000 0</td><td>0000 0</td><td>0000 0</td><td>0000 0</td><td>0000 0</td><td>0000 0</td><td>0000 0</td><td>0000 0</td><td>0000 0</td><td>0000 0</td><td>0000 0</td><td>0000 0</td><td>0000 0</td><td>0000 0</td><td>0000 0</td><td>0000 0</td><td>0000 0</td><td>0000 0</td><td>0000 0</td><td>0000 0</td></th<>	Image Image Image 0000 0 0 0 0000 0 0 0 0000 0 0 0 0000 0 0 0 0000 0 0 0 0000 0 0 0 0000 0 0 0 0000 0 0 0 0000 0 0 0 0000 0 0 0 0000 0 0 0 0000 0 0 0 0000 0 0 0 0000 0 0 0 0000 0 0 0 0000 0 0 0 0000 0 0 0 0000 0 0 0 0000 0 2 29 1.58 10 2 19	000 0 0 0 0 0 000 0 0 0 0 0 000 0 0 0 0 0 000 0 0 0 0 0 ERA W L App GS 3.58 0 2 29 3 1.58 10 2 19 12	000 0	0000 0	0000 0	0000 0	0000 0	0000 0	0000 0	0000 0	0000 0	0000 0	0000 0	0000 0	0000 0	0000 0	0000 0	0000 0	0000 0	0000 0	0000 0	0000 0

BO BIGHAM





Career Highs			
Category	Highs	Opponent (last time)	Date
At Bats	7	vs. Saint Louis	4/7/10
Runs	3	6x (at San Diego State)	3/10/11
Hits	4	4x (at Georgia)	4/29/11
RBI	4	2x (vs. Saint Louis)	4/7/10
HR	1	6x (vs. Southeast Missouri State)	5/3/11
BB	2	8x (at Memphis)	3/23/11
SB	3	at Mississippi State	4/9/10
К	4	at LSU	3/20/10

Van Horn on Bigham

Selected as one of the team's captains ... One of the few seniors we have on the team ... Expecting a big season from Bo ... Continues to get better and better ... Enters the season as the starting second baseman ... Had a very good fall ... Can also steal bases, which I think you'll see more of this season ... Can also play third base and outfield ... Projected to hit either leadoff or second in the batting order

2011 (Junior)

Played in 61 games and made 59 starts, hitting .291 with two homers, 20 RBI and 17 stolen bases ... Finished tied for eighth in the SEC in stolen bases ... Hit a team-best .319 in conference games ... Started all three games of season-opening series vs. Delaware State (2.18-2.20), going 4-for-12, including hitting Arkansas' first home run of the 2011 season ... Drove in two runs in series opener vs. Utah (2.25) and finished the series against the Utes with two stolen bases ... Went 1-for-3 with a run scored, a walk and a stolen base in second game of series vs. McNeese State (3.2) ... Had a pair of multi-hit games in series vs. Wisconsin-Milwaukee (3.4-3.6) and scored six runs ... Hit .333 (5-for-15) in four-game series at San Diego State (3.10-3.13), including a 3-for-4 performance with three uns scored in series opener ... Posted a. 385 batting average in series at Auburn (3.18-3.20) with a RBI and a run scored ... Was a perfect 3-for-3 in stolen bases Extended hitting streak to seven games with at least one hit in each game of the series vs. Vanderbilt (3.25-3.27) and finished the series hitting .455 (5-for-11) with two stolen bases Extended hitting streak to seven games with at least one hit in each game of the series vs. LSU (4.8-4.10) with four stolen bases Started the eventual game-winning rally in the series finale against the Tigers with a leadoff double and scored the game-winning run to complete the sweep ... Stretched hitting streak to 15 games with at least one hit in each game of the series and Georgia with four runs scored, two RBI and two stolen bases Had a pair of hits series against the 4.62 (6-for-13) in series at Georgia with four runs scored, two stolen bases Had a pair of hits in first game of midweek series against the 2.5.3, hitting second home run of the season and driving in two runs Had at least one hit in each game of the series against the Tigers with a season and driving in two runs Had a teast one hit in each game of the series against the Tigers

2010 (Sophomore)

Started all but one of the 55 games played during the season ... Finished the season with a .316 batting average to go along with three homers and 30 RBI ... Second on the team with 14 stolen bases ... Began the season as the team's starter at second base ... Had a hit and run scored in season-opening win against Ball State (2.19) ... Injured his shoulder in first game of the season ... Returned to lineup as a pinch runner against California (3.5) in the eighth inning and scored on a home run by James McCann ... Inserted back into starting lineup to begin midweek series against South Dakota State (3.9-3.10) ... In game two, had a career-high four RBI in addition to two runs scored and three hits ...Followed that with a two-hit, three-RBI performance against Wisconsin-Milwaukee (3.12) ... Had another three-hit effort in game one of the Centenary (3.30) series ... Scored a career-best three runs in the game ... Defensively, had six putouts and seven assists-both season highs-in game one of

Centenary series ... In finale of home series against Kentucky (4.4), went 3-for-6 with two runs and two RBI ... Hit first home run of the season in offensive explosion against Saint Louis (4.7) ... Had a careerhigh four hits and four RBI in the game ... Totaled five hits and scored six runs, with three stolen bases in the opener, in road series against Mississippi State (4.9-4.11), helping the Razorbacks to their first-ever sweep in Starkville ... Was 4-for-5 in first game of midweek series against New Mexico (4.13) ... Capped home Georgia (4.16-4.18) series by reaching base five times, including a 3-for-4 showing at the plate... For his on-field performance against New Mexico and Georgia, was selected to the CollegeBaseball360 Primetime Performer Weekly Honor Roll ... During the week was 11-for-20 (.550) at the plate with six runs scored and a .654 on-base percentage ... Had two hits against Vanderbilt (5.20) in game one of the last series of the regular season ... Against the Commodores (5.26) in the SEC Tournament, posted three hits ...Collected eight hits in four games of the Fayetteville Regional (6.4-6.7) with two hits, including a triple, in the clincher against Washington State For the third time of the season, had four hits in Tempe Super Regional opener against top-ranked Arizona State (6.12).

2009 (Freshman)

Started 18 games for the Hogs including all 13 postseason contests... Hit .280 in limited plate appearances as he was the back-up second baseman to a fifth-year senior ... Was successful in all four stolen base attempts ... Was 2-4 in his first game against Valparaiso (3.3) on March 3 ... Hit his first home run as a Razorback against La.-Monroe (4.14) ... Against No. 9 Florida (5.22) at the SEC Tournament he went 2-for-3 in the second game between the two schools with a career-best two runs scored and a stolen base ... Named to the SEC All-Tournament Team after batting .400 and providing the Razorbacks with a spark in the lineup ... Hit .417 at NCAA Norman Regional (5.29-5.31) with five hits, three runs scored, his first career triple and two walks ... Hit .421 through the Tallahassee Super Regional (6.5-6.6) with eight hits and six runs ... Scored the Razorbacks' first run against Virginia (6.17) in the College World Series ... Had a pair of hits in four games in Omaha.

Summer Baseball

2011: Played for the Edenton Steamers in the Coastal Plain League ... Appeared in 18 games, including 14 starts, and hit .349 with a homer, 18 RBI and six stolen bases.

Arkansas High School

A two-time all-state player ... Hit better than .430 in each of his four years of high school ... As a sophomore, hit a career high .532 with three home runs, 38 RBI and 27 stolen bases ... Hit .500 as a junior with 43 RBI ... Led his team to a state championship ... Capped his prep career with a .460 average ... Had career highs for home runs (10) and RBI (50) ... Also played football and was named all-state twice.

Personal

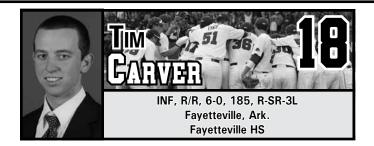
Bigham is the son of Mike and June Bigham ... Has two siblings, Dylan and Ginger ... Majoring in journalism.



	EABTON		A Providence of the second sec
	RAIDREAL		
2010 .316 55 2011 .291 61	GSABRH2B3BHRRBI18751621211654228437215133059237416973220	28 .373 13 0 15 1 .38 98 .430 11 10 34 1 .33 88 .371 18 5 37 2 .33	

TIM CARVER





Career Highs			
Category	Highs	Opponent (last time)	Date
At Bats	6	vs. Saint Louis	4/7/10
Runs	3	3x (vs. Georgia)	4/18/10
Hits	3	4x (vs. Washington State)	6/5/10
RBI	4	2x (vs. Saint Louis)	4/7/10
HR	2	at California	3/6/10
BB	3	vs. Kansas	3/2/10
SB	3	at Georgia	4/29/11
К	2	10x (vs. Mississippi State)	4/15/11

Van Horn on Carver

Two-year starter at shortstop ... One of the best defensive shortstops in the SEC ... Has tremendous range and a strong arm ... Probably the best base stealer on the team ... Had a tremendous fall at the plate ... If he hits around .300, has the chance to steal 30 bases this season ... Will be a big part of our club

2011 (Redshirt Junior)

Made 54 starts and appeared in a total of 57 games, hitting .232 with a homer and 13 RBI ... Led the Razorbacks and ranked fourth in the SEC with 24 stolen bases ... Started in the first two games of the season vs. Delaware State (2.18-2.19), going 1-for-6 with a RBI and a stolen base ... Tied a career high with two stolen bases in second game of series vs. Utah (2.26) ... Hit .333 (4-for-12) in four-game series at San Diego State (3.10-3.13) and was a perfect 4-for-4 in stolen bases ... Had a hit, scored a run and also stole a base in win over Kansas (3.15) ... Drove in the game-winning run in the eighth inning of first game of midweek series against Memphis (3.22) ... Went 1-for-3, scored twice and drove in a run in second game against the Tigers (3.23) ... Recorded one hit in each game of the series at Alabama (4.1-4.3), including an RBI single that scored the go-ahead run in the series finale ... Hit first home run of the season and drove in three runs in series finale vs. LSU (4.10) ... Went 3-for-8 in series at Kentucky (4.22-4.24), recording at least one hit in each game and driving in a run ... Batted .333 (4-for-12) in series at Georgia (4.29-5.1) with three runs scored and four stolen bases, including three steals in the series opener ... Hit .300 (3-for-10) in three-game series vs. Florida (5.5-5.7), including a pair of hits in the series finale ... Had a pair of hits and stole two bases in win vs. UT Martin (5.17) ... Went 3-for-7 in series vs. Ole Miss (5.19-5.21) with a RBI, a run scored and two stolen bases.

2010 (Redshirt Sophomore)

Started all but one of 60 appearances during the year ... Was a quarterfinalist for the Brooks Wallace Shortstop of the Year Award ... Hit .267 with four round-trippers and 36 RBI ... Was a perfect 9-for-9 in stolen bases ... Came off the bench to record an RBI on a sacrifice fly in the season-opening game against Ball State (2.19) ... Stepped into starting lineup at second base in game two of series with the Cardinals (2.20) ... Tallied two hits and two RBI in back-to-back games, finale against Ball State (2.21) and game one against Troy (2.26) ... Drew a career-high three walks in midweek game against Kansas (3.2) ... Also scored twice against the Jayhawks ... Hit the first two home runs of his career in 9-5 win at California (3.6) ... Finished the game with a career-high four RBI ... Was 2-for-4 with career-best three runs scored and two RBI against South Dakota State (3.10) ... Opened the SEC season with two hits and a stolen base at LSU (3.19) ... In consecutive games against Kentucky (4.4) and Saint Louis (4.7), totaled five hits, six RBI and three runs

with three doubles ... Three hits and four RBI against Saint Louis matched career-high figures ... Equaled hits mark in finale at Mississippi State (4.11) with 3-for-5 performance at the plate ... Scored two runs in the game ... Put together an 11-game hitting streak in April, tied for the third-longest stretch on the team in 2010 ... Turned in another three-hit tally with two RBI and two runs in opener of Ole Miss (5.7) series ... Was 3-for-4 against Washington State (6.5) in the Fayetteville Regional ... Closed out the season with hits in four of last five games.

2009 (Redshirt Freshman)

One of Arkansas' best infield defenders, he was able to play second, shortstop or third base ... As a redshirt freshman, he was known for his glove work and came through with several big hits ... Finished the season with a .229 batting average with four multi-hit games ... Started 24 games, mostly at third base as a platoon player with Zack Cox, and had a season-best six-game hitting streak between April 8 and April 25 ... Against No. 1 Arizona State (4.8), he provided the first game-winning hit of his career, a two-RBI single in the fifth inning to lead the Hogs to an 8-7 victory ... Provided two RBI and scored a run at the SEC Tournament against No. 9 Florida (5.22) while also delivering on two sacrifice attempts, including a squeeze play ... Appeared in two of Arkansas' College World Series games, playing against Virginia (6.17) and LSU (6.19).

2008 (Freshman)

Carver redshirted his first season at Arkansas.

Summer Baseball


2008: Played for the Lodi Grape Sox of the Sierra Collegiate Baseball League.

Fayetteville High School

Helped Fayetteville to back-to-back state championships in 2006 and 2007 ... Two-time allconference selection ... As a senior earned first-team all-state recognition ... Batted .412 with three home runs, 27 RBI, 31 runs scored, 15 doubles and 12 stolen bases ... Played for the West All-Stars ... Hit .357 as a junior with a team best 45 hits, 13 doubles and 32 runs scored ... Was a second baseman as a sophomore.

Personal

Carver is the son of Dyanna and the late Tim Carver ... Has two sisters, Jenna and Jodi ... Majoring in kinesiology.



A	A	
	C	
	REALES OF A CONTRACTOR OF A CO	
	arver's Career Statistics ear <u>Avg GP GS AB R H 2B 3B HR RBI TB SLG% BB HBP SO GDP 0B% SF SH SB ATT PO A E FLD%</u> 009 .229 35 24 83 9 19 2 0 0 10 21 .253 5 2 15 2 .286 1 4 1 2 29 57 7 .925	

Year	Avg	GP	GS	AB	R	Н	2B	<u>3B</u>	HR	RBI	TB	SLG%	BB	HBP	SO	GDP	0B%	SF	SH	SB	ATT	PO	A	E FLD%
2009	.229	35	24	83	9	19	2	0	0	10	21	.253	5	2	15	2	.286	1	4	1	2	29	57	7.925
2010	.267	60	59	232	33	62	11	1	4	36	87	.375	17	8	34	1	.337	1	3	9	9	101	127	15 .938
2011	.232	57	54	177	30	41	4	0	1	13	48	.271	16	4	19	5	.305	3	7	24	29	78	146	10.957
TOTAL	.248	152	137	492	72	122	17	1	5	59	156	.317	38	14	68	8	.317	5	14	34	40	208	330	32 .944

TRENT DANIEL





Career Highs			
Category	Highs	Opponent (last time)	Date
Innings Pitched	4.0	at Kentucky	4/24/11
Hits	4	2x (at Arizona State)	6/5/11
Runs	6	at Arizona State	6/5/11
Earned Runs	6	at Arizona State	6/5/11
Walks	3	at Arizona State	6/5/11
Strikeouts	7	at Kentucky	4/24/11

Van Horn on Daniel

Trent was one of our go-to guys out of the bullpen last year ... Hard throwing left hander that was used in the late innings last season ... Along with Barrett Astin, might have been our best reliever down the stretch last year ... We see Trent's role staying the same this season

2011 (Redshirt Sophomore)

Ranked second on the team with 26 appearances and finished the season with a 2-0 record with four saves and a 2.91 ERA ... Struck out 48 batters in 43.1 innings and held opposing hitters to a .184 batting average ... Named to SEC Spring Academic Honor Roll ... Made Razorback debut in series finale against Delaware State (2.20), giving up a hit and striking out the side ... Pitched a scoreless inning of relief vs. Wisconsin-Milwaukee (3.4) and struck out one ... Appeared in two games during San Diego State (3.10-3.13) series, throwing four shutout innings and allowing just one hit with seven strikeouts. Picked up first save of collegiate career in series finale at SDSU, tossing two scoreless frames with four punchouts ... Came out of the bullpen in two games against Auburn (3.18-3.20), throwing 3.2 shutout innings in the series with four strikeouts ... Struck out both batters he faced in relief appearance vs. Memphis (3.23) ... Earned first win as a Razorback in series finale at Alabama (4.3), pitching 3.2 shutout innings with just one hit allowed and one strikeout ... Pitched well in a relief appearance in second game of series vs. LSU (4.9), allowing two runs, just one earned, with three strikeouts in 3.1 innings ... Threw a hitless eighth inning at Missouri State (4.12) to earn second hold of the season ... Appeared in two games in series vs. Mississippi State (4.15-4.17), and posted a 1.93 ERA, allowing a run and striking out four in 4.2 innings ... Made two scoreless outings in series at Kentucky (4.22-4.24), including earning his second win in the series finale, throwing a season-high four shutout innings with a season-best seven strikeouts ... Closed out the 10-0 shutout win against Southeast Missouri State (5.3), throwing a scoreless ninth inning with a strikeout ... Threw three innings of relief against Florida (5.7), allowing a run on two hits with two strikeouts ... Picked up second save of the season in series opener at No. 4 South Carolina (5.13), throwing the final three innings and giving up a

2010 (Sophomore)

Daniel redshirted during the 2010 season.

Arkansas-Fort Smith

Posted a 6-2 record with a 5.69 ERA in 14 total appearances ... Led the team with 80 strikeouts in 61.2 innings pitched ... Named to the all-region second team.

Summer Baseball

2011: Pitched for the Cotuit Kettleers of the Cape Cod Baseball League ... Appeared in four games out of the bullpen and had a 1-0 record with a 4.05 ERA ... In 6.2 innings, allowed three runs on three hits and struck out four.

Bryant High School

Three-time all-conference performer ... Earned two all-state honors ... Named an all-county pick as a senior ... Was invited to participate with the East team in the state all-star game.

In the Draft


2011 - Detroit Tigers, 23rd round (707th overall)

Personal

Son of Tom and Kathy Daniel ... Has one brother, Hayden ... Majoring in kinesiology.



2012 ARKANSAS BASEBALL MEDIA GUIDE



Year	Avg	GP	GS	AB	R	Н	2B	3B	HR	RBI	ТΒ	SLG%	BB	HBP	SO	GDP	0B%	SF	SH	SB	ATT	PO	Α	Ε	FLD%
2011	.000	0	0	0	0	0	0	0	0	0	0	.000	0	0	0	0	.000	0	0	0	0	1	7	0	1.000
TOTAL	.000	0	0	0	0	0	0	0	0	0	0	.000	0	0	0	0	.000	0	0	0	0	1	7	0	1.000
Year	ERA	W	L	App	GS	CG	SHO	CBO	SV	IP	Н	R	ER	BB	SO	2B 3	B HR	BF	B/	Avg	WP	HBP	BK	SFA	SHA
<u>Year</u> 2011	ERA 2.91				GS O	CG O	SHO O	_		IP 43.1	Н 28		<u>ER</u> 14		SO 48		B HR D 1	BF 183		Avg 84	WP 3	HBP 3	BK O		SHA 5
		2	0		0	-	_	4	4	43.1	28	17	14	22		2	_		3.1		_	HBP 3 3	-		5

RANDALL FANT





Career Highs			
Category	Highs	Opponent (last time)	Date
Innings Pitched	7.2	at Georgia	4/30/11
Hits	8	2x (at South Carolina)	5/14/11
Runs	5	2x (vs. Alabama)	5/25/11
Earned Runs	5	at South Carolina	5/14/11
Walks	2	6x (vs. Florida)	5/6/11
Strikeouts	5	3x (at Kentucky)	4/23/11

Van Horn on Fant

Had some fantastic outings as a sophomore ... Has gotten bigger and stronger ... Has a lot of experience and doesn't get rattled ... Very good athlete on the mound ... Can throw upper 80s-low 90s with a good changeup ... Still developing a slider ... Three-pitch guy that has an opportunity to start on the weekend

2011 (Sophomore)

Pitched in 20 games, with 11 starts, and had a 3-5 record with a 3.89 ERA ... Ranked third on the team with 69.1 innings pitched ... Had three pickoffs in SEC games, which ranked second in the league ... Threw a hitless inning of relief in series finale against Delaware State (2.20), giving up one strikeout and one walk ... Earned a hold in second game of series vs. Utah (2.26), throwing a shutout eighth inning with two strikeouts ... Pitched two shutout innings vs. McNeese State (3.2), striking out one ... Tossed two shutout innings in win vs. Kansas (3.15), fanning two batters ... Made two appearances in series at Auburn (3.18-3.20), allowing one run over 3.0 innings ... Threw two scoreless innings in series-opening win against the Tigers ... Picked up first win of the season vs. Memphis (3.22), striking out three and giving up just one hit over four shutout innings ... Turned in a quality start in series finale vs. Vanderbilt (3.27), but suffered the loss, allowing two runs on five hits with three strikeouts in six innings ... Started the series finale vs. LSU (4.10), allowing three runs on four hits with four strikeouts in start at Kentucky (4.23), tying a career-high with seven innings and allowing just one run on seven hits with five strikeouts ... Turned in second-consecutive quality start in outing at Georgia (4.30), throwing a career-long 7.2 innings and giving up three runs on eight hits with two strikeouts ... Picked up second win of the season against Florida (5.6), allowing three runs on seven hits with three strikeouts in six innings and giving up just three strikeouts ... Picked up second win of the season dist (5.21), tossing 6.1 shutout innings and giving up just three hits, while striking out three.

2010 (Freshman)

All 10 of his appearances were starts ... Finished the season with a 3-2 record and a 4.37 ERA ... Held opposing hitters to a .227 batting average during the season ... In first career start against South Dakota State (3.10), pitched three shutout innings without allowing a hit and striking out three ... Earned the win in the game ... Started the finale of the Alabama (3.28) series ... Allowed two earned runs on four hits against the Crimson Tide ... Picked up the win in Arkansas' 32-8 drubbing of Saint Louis (4.7) in a midweek matchup ... Threw seven innings in the finale of the Mississippi State (4.11) series, capping the team's first-ever road sweep of the Bulldogs ... Allowed one earned run on two hits and struck out four hitters in the game ... Notched season-high five strikeouts in back-to-back starts against Oral Roberts (4.20) and at Florida (4.25) ... Started team's return to Central Arkansas in midweek game against Louisiana Tech (5.11) at Dickey-Stephens Park in North Little Rock.

Summer Baseball

2011: Pitched for the Glendale Angelenos of the California Collegiate League ... Appeared in nine games, including five starts, and had an 0-2 record with a 7.48 ERA.

Texas High School


First-team all-district selection as a senior ... Team won two district championships ... As a senior, helped lead the team to a state title ... Hit .391 as a senior with a home run, four doubles, 21 RBI and 28 runs scored ... On the mound, posted an 8-3 mark with a 1.48 ERA and 101 strikeouts in 61.1 innings pitched.

In the Draft

2009 - Boston Red Sox, 21st round (648th overall)

Personal

Son of Burl and Sharon Fant ... Has one brother, Ryan ... Majoring in recreation and sports management.



		/ /			D			100						1200	dine .				11	2	1	-	-	-	-		
Fant's C	areer	Sta	tist	tics																							
Year	Av	g (GP	GS	AB	R	Н	2B	3B	HR	RBI	TB	SLG%	BB	HB	۶ S	0	GDP	0B%	SF	SH	SB	ATT	PO	Α	E	FLD%
2010	.00	0	0	0	0	0	0	0	0	0	0	0	.000	0	0	()	0	.000	0	0	0	0	1	4	0	1.000
<u>2011</u>	.00	0	0	0	0	0	0	0	0	0	0	0	.000	0	0	()	0	.000	0	0	0	0	5	11	0	1.000
TOTAL	.00	0	0	0	0	0	0	0	0	0	0	0	.000	0	0	()	0	.000	0	0	0	0	6	15	0	1.000
27																											
Year	ER	1	W	L	Арр	GS	CG	SHO	CBO	SV	IP	Η	R	ER	BB	SO	2E	3 B	B HR	BF	B	Avg	WP	HBP	BK	SF/	SHA
2010	4.3	7	3	2	10	10	0	0	0	0	35.0	29	21	17	10	25	7	1	10	14	7.2	227	0	2	0	3	4
<u>2011</u>	3.8	9	3	5	20	11	0	0	2	0	69.1	67	33	30	15	35	12	2 1	3	29	3.2	261	4	9	3	1	10
TOTAL	4.0	5	6	7	30	21	0	0	2	0	104.1	96	54	47	25	60	19) 2	13	44	0.2	249	4	11	3	4	14

Fant's Career Statistics
Year Avg GP GS AB R H 2B 3B HR RBI TB SLG% BB HBP SO GDP OB% SF SH SB ATT PO A E FLD%

EASTON T

DOMINIC FICOCIELLO





Career Highs			
Category	Highs	Opponent (last time)	Date
At Bats	5	11x (vs. Charlotte)	6/5/11
Runs	4	at San Diego State	3/10/11
Hits	4	3x (at South Carolina)	5/13/11
RBI	5	vs. Wisconsin-Milwaukee	3/5/11
HR	1	4x (vs. Southeast Missouri State)	5/3/11
BB	2	vs. Southeast Missouri State	5/4/11
SB	1	5x (at South Carolina)	5/13/11
К	3	vs. Vanderbilt	3/25/11

Van Horn on Ficociello

Dominic started from game one last year as a true freshman ... One of the best defensive first basemen, if not the best defensive first baseman, in the country ... Has a tremendous feel around the first base bag ... Switch hitter with some power ... Power numbers will continue to improve as he gets older and puts on more strength ... Projected as the team's starting first baseman and will hit in the middle of the order

2012 (Sophomore)

Ranked as the 75th-best player in college baseball by CollegeBaseballDaily.com.

2011 (Freshman)

Hit a team-best .335 with four homers and a team-leading 50 RBI in 61 games played, including 59 starts ... Also led the Razorbacks in hits (75) and doubles (15) ... Tied an Arkansas freshman single-season record with 75 hits ... Named a freshman All-American by *Baseball America, Collegiate Baseball*, the National Collegiate Baseball Writers Association and Perfect Game ... Named to the SEC All-Freshman and All-Defensive Team ... Played in all three games of opening-weekend series vs. Delaware State (2.18-2.20), recording first hit and scoring a run in series finale ... Had three hits, including two doubles, in series finale vs. Utah (2.27) and drove in four runs ... Went 3-for-8 with five RBI and a run scored in two games vs. McNeese State (3.1-3.2) ... Hit .600 (6-for-10) with 10 RBI in three-game series vs. Wisconsin-Milwaukee (3.4-3.6), including a 3-for-5 performance with a career-high five RBI in second game of the series ... Went 9-for-18 with six runs scored, five doubles and a RBI in four-game series at San Diego State (3.10-3.13) ... Hit .429 (6-for-14) in SEC opening series at Auburn (3.18), including a 4-for-5 performance in the series finale with three RBI ... Drove in two runs and had a pair of hits in first game of midweek series vs. Memphis (3.22) ... Recorded two hits and drove in a run in win against Texas State (4.6) ... Batted .333 (3-for-9) in series vs. LSU with a homer and two RBI ... Drove in the eventual game-winning run in the series opener vs. the Tigers with his first collegiate home run ... Named SEC Co-Freshman of the Week after hitting .385 (5-for-13)

with a homer and three RBI in games against Texas State and LSU ... Had two hits in each game of the series vs. Mississippi State (4.15-4.17), finishing the three games with a .500 batting average and a RBI ... Hit second home run of the season in win at Oral Roberts (4.19), a two-run blast that gave the Razorbacks an early lead ... Went 5-for-11 in series at Georgia (4.29-5.1), hitting his third home run of the season, driving in four runs and stealing a pair of bases ... Batted .500 (4-for-8) in midweek series vs. Southeast Missouri State (5.3-5.4), including a 3-for-5 performance in the series opener, hitting his fourth home run of the season and driving in three runs ... Hit .333 (3-for-9) in three-game series vs. Florida (5.5-5.7) with a team-high five RBI, including two RBI in the second and third games of the series ... Earned second SEC Freshman of the Week honor after hitting .412 (7-for-17) with a homer, eight RBI and four runs scored against SEMO and Florida ... Had at least two hits in each game of series at No. 4 South Carolina (5.13-5.15), finishing the series with a .571 batting average, three RBI and two runs scored ... Hit .375 (6-for-16) in the SEC Tournament (5.25-5.28), driving in two runs and scoring twice.

Summer Baseball

2011: Selected to play with USA Baseball's Collegiate National Team ... Played in 13 games, including 12 starts, and hit .283 with nine RBI and seven runs scored ... Also was a perfect 5-for-5 in stolen base attempts ... Finished the summer on an eight-game hitting streak ... Defensively, committed just one error in 120 chances for a .992 fielding percentage.

Fullerton Union High School

Four-year starter ... Hit .298 with a home run and 15 RBI during freshman year... Received the golden glove award following freshman season ... As a sophomore, played in 12 games with a .513 batting average and seven RBI before suffering an injury ... Led his team to a league championship and quarterfinals of the California Interscholastic Federation state tournament ... Named Team MVP and was selected to the all-league first team, All-CIF first team and all-county second team as he ended his junior year with a .495 batting average, 10 homers and 36 RBI ... Also was a four-year starter for the football team ... Named to honor roll and was also a scholar-athlete.

In the Draft

2010 - Detroit Tigers, 23rd round (703rd overall)

Personal

Son of Gary and Debbie Ficociello ... Has one sister, Shelby ... Majoring in recreation and sports management.



					-	-	-														
				P				1	A												
					l	5			T												
				-	4	<	C		101		0	-									
				AST I	(12)			N	T	A	10	2									
				4	11	15	11			E	F		30								
					1	1	11:	1	X		1400	7	V								
			R	14		(S)	1	10					4								
			K	2	F	V			1);	5	0	3	P			1			-	
					1	Y		0				T						-	0		
				E.	Z	ST	T		T	T]]										
				and the second s	32	21			16	(5')										
				K	2	50	4	71		1 AC											
				11		11	1			37											
				11	M		H	11		$\left(\right)$	2	33									
						11						23									
					L	33		P			-	11									
						31					11										
													$\left \right $	1							
													11	11							
													11		160						
Ficociello	's Career	Statis	stics										1	$\left(\right)$	15	2					
Ficociello Year 2011	' s Career Avg GF .335 61	P GS	AB	R	<u>H</u> 2	<u>2B 3B</u>	HR	RBI	TB	SLG%	BB H	<u>IBP SI</u> 7 4		0B% .364	SF					<u> </u>	

3/

ERIC FISHER





Career Highs			
Category	Highs	Opponent (last time)	Date
At Bats	4	3x (at Missouri State)	4/12/11
Runs	1	3x (vs. Wisconsin-Milwaukee)	3/6/11
Hits	1	5x (at Missouri State)	4/12/11
RBI	1	5x (at Alabama)	4/3/11
HR			
BB	2	vs. Delaware State	2/20/11
SB			
К	2	3x (at Oral Roberts)	4/19/11

Van Horn on Fisher

Eric continues to get better ... A great defensive first baseman ... Had a tremendous fall with the bat ... In the next year or two, will be right in the middle of the lineup ... Outstanding student

2011 (Freshman)

Played in 18 games, including 10 starts, and hit .143 with five RBI ... Named to the SEC First-Year Academic Honor Roll ... Made collegiate debut vs. Delaware State (2.18-2.20), starting the final two games of the series ... Had first hit with an RBI and a run scored in middle game of series ... Started second game of series vs. Utah (2.26), scoring a run and going 1-for-3 ... Came off the bench in series finale vs. Wisconsin-Milwaukee (3.6), going 1-for-1 with a RBI and a run scored ... Had just one official at bat in series at San Diego State (3.10-3.13), but drove in two RBI on a pair of sacrifice flies ... Started in the series finale at Alabama (4.3) and went 1-for-4 with a RBI single ... Earned a midweek start at Missouri State (4.12) and had a base hit.

Summer Baseball

2011: Played with the Forest City Owls of the Coastal Plain League ... Played in 15 games and made 11 starts for the Owls ... Finished the summer with a .238 batting average with a homer and four RBI ... Committed just one error in 99 chances for a .990 fielding percentage

Klein High School

Two-year letterwinner ... Named most valuable newcomer after finishing junior season with a .383 batting average, a home run and 18 RBI in 26 games played ... Earned second team all-state and first team all-district honors after senior year ... Hit .450 with nine home runs and 46 RBI in senior season to be named team MVP ... Led team to a state runner-up finish in senior season ... Selected to play in Houston Area All-Star Game ... Also played football in high school ... Member of National Honor Society and Spanish Honor Society.

Personal

Son of David and Joni Fisher ... Has a brother, Brian, who plays baseball at Oklahoma City University ... Majoring in kinesiology.



	isher's Career Statistics ear Avg GP GS AB R H 2B 3B HR RBI TB SLG%	四月 1
Arge GP GS AB R H 2B 3B HR RBI TB SLG% BB HBP S0 GDP OB% SF SH SB ATT PO A E FLD%	Avg GP GS AB R H 2B 3B HR RBI TB SLG% .143 18 10 35 3 5 1 0 0 5 6 .171	四月
Statistics GP GS AB R H 2B 3B HR RBI TB SLG% BB HBP SO GDP OB% SF SH SB ATT PO A E FLD%	Statistics GP GS AB R H 2B 3B HR RBI TB SLG% 18 10 35 3 5 1 0 0 5 6 .171	中门
atistics BP GS AB R H 2B 3B HR RBI TB SLG% BB HBP SO GDP OB% SF SH SB ATT PO A E FLD%	AB R H 2B 3B HR RBI TB SLG% 8 10 35 3 5 1 0 0 5 6 .171	中门
AB R H 2B 3B HR RBI TB SLG% BB HBP SO GDP OB% SF SH SB ATT PO A E FLD%	S AB R H 2B 3B HR RBI TB SLG% 35 3 5 1 0 0 5 6 .171 35 3 5 1 0 0 5 6 .171	四月
B R H 2B 3B HR RBI TB SLG% BB HBP SO GDP OB% SF SH SB ATT PO A E FLD%	B R H 2B 3B HR RBI TB SLG% 5 3 5 1 0 0 5 6 .171	西门
R H 2B 3B HR RBI TB SLG% BB HBP SO GDP OB% SF SH SB ATT PO A E FLD%	R H 2B 3B HR RBI TB SLG% 3 5 1 0 0 5 6 .171 3 5 1 0 0 5 6 .171	中门
H 2B 3B HR RBI TB SLG% BB HBP SO GDP OB% SF SH SB ATT PO A E FLD%	H 2B 3B HR RBI TB SLG% 5 1 0 0 5 6 .171 5 1 0 0 5 6 .171	唐打
28 38 HR RBI TB SLG% BB HBP SO GDP OB% SF SH SB ATT PO A E FLD%	2B 3B HR RBI TB SLG% 1 0 0 5 6 .171 1 0 0 5 6 .171	中门
38 HR RBI TE SLG% EB HBP SO GDP OB% SF SH SE ATT PO A E FLD%	3B HR RBI TB SLG% 0 0 5 6 .171 0 0 5 6 .171	博行
HR RBI TB SLG% BB HBP SO GDP OB% SF SH SB ATT PO A E FLD%	HR RBI TB SLG% 0 5 6 .171 0 5 6 .171	唐行
RBI TB SLG% BB HBP SO GDP OB% SF SH SB ATT PO A E FLD%	RBI TB SLG%	iff
<complex-block><complex-block></complex-block></complex-block>	TB SLG% 6 .171 6 .171	
<complex-block><complex-block></complex-block></complex-block>	<u>SLG%</u> .171 .171	
BB HBP SO GDP DB% SF SH SE ATT PO A E FL0% 5 0 12 0 238 2 1 0 0 83 2 2.977		
B HEP S0 GDP DB% SF SH SB ATT PO A E FLD% 0 12 0 238 2 1 0 0 83 2 2.977	BI 5 5	
SD GDP DB% SF SH SB ATT PO A E FLD% 12 0 .238 2 1 0 0 83 2 2.977	B HBF 0 0	
0 GDP 0B% SF SH SE ATT PO A E FLD% 0 2.38 2 1 0 0 83 2 2 .977	× sc 12 12	A LILLE
2 0B% SF SH SB ATT PO A E FLD% .238 2 1 0 0 83 2 2 .977		
	P 089 .23	
SH SB ATT PO A E FLD% 1 0 0 83 2 2.977 1 0 0 83 2 2.977	<u>6 SF</u> <u>8 2</u> 8 2	AABTON
	F SI 1	
SB ATT PO A E FLD% 0 83 2 2.977 0 0 83 2 2.977	H	
TT PO A E FLD% 0 83 2 2 .977 0 83 2 2 .977	SB A	111175 J
PO A E FLD% 83 2 2 .977 83 2 2 .977	TT. 0 0	
A E FLD% 2 2 .977 2 2 .977 2 2 .977 2 2 .977	P0 83 83	
E FLD% 2 .977 2 .977	A 2 2 2	
FLD% .977 .977	E 2 2	
% 7 7	FLD .97 .97	
	%77	

a heren

62

and the second

CONSIDER AN AND

JEFF HARVILL





Career Highs			
Category	Highs	Opponent (last time)	Date
Innings Pitched	2.0	at Memphis	3/23/11
Hits	3	2x (at Memphis)	3/23/11
Runs	2	2x (vs. Southeast Missouri State)	5/4/11
Earned Runs	2	2x (vs. Southeast Missouri State)	5/4/11
Walks	1	4x (vs. Southeast Missouri State)	5/4/11
Strikeouts	3	at Memphis	3/23/11

Van Horn on Harvill

Sophomore lefty that got some time on the mound last year ... Has tremendous movement and is very hard to hit ... We see him as a spot guy out of the bullpen to come in and get left-handed hitters out ... His role will grow as he does well

2011 (Freshman)

Appeared in six games out of the bullpen and had a 1-0 record with a 6.35 ERA ... Made collegiate debut vs. McNeese State (3.2), allowing two runs on three hits with a strikeout in 0.2 of an inning ... Turned in two scoreless outings in series at Auburn (3.18-3.20), including 1.2 perfect innings in the second game of the series ... Earned first win of collegiate career in second game of midweek series vs. Memphis (3.23), pitching two shutout innings with three strikeouts ... Threw a shutout 0.2 of an inning with a strikeout in relief appearance vs. Mississippi State (4.17).

Summer Baseball

2011: Pitched for the Glendale Angelenos of the California Collegiate League ... Made 11 appearances out of the bullpen and had one save with a 0-0 record and a 3.95 ERA ... Struck out 15 batters in 13.2 innings and held opposing hitters to a .188 batting average.

Evangel Christian Academy


As a sophomore, selected to the all-district first team, all-city and all-state teams ... Led team to a state championship as a junior as well as making all-district and all-state first team and being named pitcher of the year... Earned all-state honors in senior season and was selected to the Louisiana All-Star team ... Also was on the football and wrestling teams in high school.

In the Draft

2010 - Philadelphia Phillies, 39th round (1,221st overall)

Personal

Son of Jeff and Kristy Harvill ... Has two brothers, Scotty and Jake ... Majoring in recreation and sports management.



				/																						
			Ϊ							-																
		1	/	Ē.																						
)																								
	/		2		/															5	7					
																					_	\searrow				
/																										
Harvill's C	areer	Stat	tisti	<u>cs</u>																						
Harvill's C					D		20	20	ШР	DDI	тр								<u>e</u> e	CH CD	ΑΤΤ	- PO	٨	-		
Year	Avg	GP	GS	AB	R	Н			HR			<u>SLG%</u>		HBP	-				-	SH SB		-	-		FLD%	
					R 0 0	H 0 0	2B 0 0	3B 0 0	HR 0 0	RBI 0 0	TB 0 0	<u>SLG%</u> .000 . 000	0		2 S(0 0		0.	<u>08%</u> .000 . 000	SF 0 0	SH SB 0 0 0 0	ATT 0 0	PO 0 0	A 0 2	0	FLD% 1.000 1.000	
Year 2011	Avg .000	GP O	GS O	AB O	0	0	0	0	0	0	0	.000	0	0	0		0.	.000	0	0 0 0 0	0 0	0 0	0 2	0 0	1.000 1.000	
<u>Year</u> 2011	Avg .000	GP O	<u>GS</u> 0 0	<u>AB</u> 0 0	0 0	0 0	0 0	0	0 0	0	0	.000	0	0	0		<u>0</u> .	.000 . 000	0	0 0 0 0	0 0	0 0	0 2	0 0	1.000 1.000	
<u>Year</u> 2011 TOTAL	Avg .000 .000	<u>GP</u> 0 0	<u>GS</u> 0 0	<u>AB</u> 0 0	0 0	0 0	0 0	0 0	0 0	0 0	0 0	.000 .000.	0 0	0 0	0 0		<u>0</u> .	.000 . 000	0 0	0 0 0 0	0 0	0 0	0 2	0 0	1.000 1.000	
Year 2011 TOTAL Year	Avg .000 .000 ERA	<u>GP</u> 0 0	<u>GS</u> 0 0	<u>AB</u> 0 0 App	0 0	0 0 CG	0 0 Sho	0 0 CB0	0 0 SV	0 0 IP	0 0 H	.000 . 000 R	0 0 ER	0 0 BB	0 0 50	2B	0. 0. 3B	.000 .000 HR	0 0 BF	0 0 0 0 B/Avg	0 0	0 0 HBP	0 2 BK	0 0 SFA	1.000 1.000 Sha	


7.

A

ARK ANSAS

CADE LYNCH





Date
25/11
20/11
4/1/11
20/11
15/11
13/11

Van Horn on Lynch

Left-handed pitcher that saw a lot of time on the mound in 2011 ... Saw some time as a starting pitcher and out of the bullpen last season ... Expect him to be in a similar situation this year with several different roles ... Very versatile pitcher

2011 (Sophomore)

Pitched in 20 games, including 10 starting appearances, and had a 4-4 record with a save and a 3.11 ERA ... Finished second on the team with 63 strikeouts and held opposing hitters to a .237 batting average ... Limited opposing hitters to a .231 batting average in league games, which ranked eighth in the conference ... Made his Arkansas debut in season opener vs. Delaware State (2.18), earning the save after tossing four shutout innings and fanning seven ... Threw two score-less innings in series finale vs. Utah (2.27), giving up a hit and striking out two ... Made first start of the season vs. McNeese State (3.2), allowing a run on three hits with five strikeouts in four innings of work ... Received a no decision in start vs. Wisconsin-Milwaukee (3.6), allowing two runs with three strikeouts in four innings ... Earned second win of the season in series finale at San Diego State (3.13), throwing six shutout innings on three hits and striking out a career-high nine batters, with just one walk ... Started the series opener vs. Vanderbilt and pitched a season-high 6.2 innings, allowing one run on three hits with six strikeouts ... Gave up a run and struck out two in 2.1 innings in relief vs. Texas State (4.6) ... Improved to 3-1 on the season with a win in the series finale vs. LSU (4.10), throwing 1.1 shutout innings with three strikeouts ... Recorded fourth win of the season in series opener vs. Mississippi State (4.15), throwing 4.2 shutout innings with six strikeouts ... Threw two innings in relief at Oral Roberts (4.19), allowing two runs with four strikeouts ... Pitched 4.1 innings in relief in second game of series at Kentucky (4.24), allowing two runs on two hits, while fanning four ... Started the series finale at Georgia (5.1) and pitched well, allowing just two hits in 4.1 shutout innings with three strikeouts ... Received a no decision in start against Florida (5.7), allowing just a run on two hits with two strikeouts over four innings ... Torsed three shutout innings in relief vs. UT Martin (5.17), al

Panola Junior College

Pitched in 14 games, including 13 starts ... Finished the season with a 3-4 record and a 4.21 ERA ... Led the team with 64 strikeouts in 62 innings pitched ... Held opposing hitters to a .223 batting average.

Valley View High School

Four-year starter ... Named Freshman Player of the Year and Newcomer of the Year by *Jonesboro Sun* ... Three-time all-region selection and two-time all-conference honoree ... Picked up all-state recognition as a senior and was named State MVP ... Named Best Under the Sun by *Jonesboro Sun* ... Led team to back-to-back state championships during junior and senior seasons ... Honor graduate and member of National Honor Society.

Personal

Son of Chad and Janeene Lynch ... Has a brother, Jamin ... Majoring in animal science.




A A A A A A A A A A A A A A A A A A A	
ANSAS DELETATION SI	
Lynch's Career Statistics	

Year	Avg	GP	GS	AB	R	Н	2B	3B	HR	RBI	ТΒ	SLG%	6 BE	HBP	S) GI	DP	0B%	SF	SH	SB	ATT	PO	Α	Ε	FLD%
2011	.000	0	0	0	0	0	0	0	0	0	0	.000	0	0	0		0	.000	0	0	0	0	2	8	4	.714
TOTAL	.000	0	0	0	0	0	0	0	0	0	0	.000	0	0	0	1	0	.000	0	0	0	0	2	8	4	.714
Year	ERA	W	L	App	GS	CG	SHO	CBO	SV	IP	Н	R	ER	BB	SO	2B	3B	HR	BF	B/.	Avg	WP	HBP	BK	SFA	SHA
																								-		•
2011	3.11	4	4	20	10	0	0	1	1	63.2	55	24	22	27	63	7	1	5	284	1.2	37	1	15	0	1	8
1601	LIIA			Luhh	00	UU	0110	000																-		011

BRANDON MOORE





Career Highs			
Category	Highs	Opponent (last time)	Date
Innings Pitched	8.1	vs. Alabama	5/25/11
Hits	8	2x (vs. Mississippi State)	4/15/11
Runs	8	vs. Wisconsin-Milwaukee	3/5/11
Earned Runs	6	2x (vs. Auburn)	3/19/11
Walks	4	vs. LSU	4/9/11
Strikeouts	5	at Alabama	4/1/11

Van Horn on Moore

Gained valuable experience on the mound as a freshman ... Did a tremendous job in the offseason getting himself into shape ... Throwing the ball up to 90 MPH with a lot of movement ... Projected to be a middle reliever on the weekend ... Can also be used as a spot starter ... His role will continue to evolve throughout the season

2011 (Freshman)

Spent time in both the starting rotation and the bullpen, appearing in 17 games, with 11 starts ... Posted a 4-1 record with a 3.45 ERA ... Finished second on the team with 70.1 innings pitched ... Named to SEC First-Year Academic Honor Roll ... Made collegiate debut in series finale vs. Delaware State (2.20), earning the start and throwing six shutout innings, allowing just two hits and striking out four to pick up the victory ... Pitching on his 19th birthday, earned second win of the season in last game of series with Utah (2.27), tossing six innings and allowing a run on four hits with four strikeouts ... Threw seven innings and allowed just one run with four strikeouts against San Diego State (3.12), but received a no decision ... Made first relief appearance of the season vs. Memphis (3.23), entering with one out and the bases loaded in the bottom of the seventh and inducing a 1-2-3 double play to get out of the jam ... Came out of the bullpen in second game of the series vs. Vanderbilt (3.26), pitching three innings and allowing an unearned run on four hits ... Turned in a stellar outing in relief in the series opener vs. Alabama (4.1), giving up one run on five hits with a season-high five strikeouts in six innings of work ... Returned to the starting rotation in second game of series vs. LSU (4.9), pitching five shutout innings on just two hits with a strikeout ... Started in midweek game at Oral Roberts (4.19) and threw three shutout innings, giving up just two hits with two strikeouts ... Earned third win of the season against Southeast Missouri State (5.3), throwing four shutout innings with two strikeouts ... Earned third win of the season against Southeast Missouri State (5.3), throwing four shutout innings with two strikeouts ... Improved record to 4-1 in win vs. UT Martin (5.17), giving up two runs on three hits with two strikeouts in three innings ... Came out of the bullpen in SEC Tournament opener against Alabama (5.25) and pitched extremely well, throwing a career-long 8.1 innings, allowing

strikeouts ... Pitched well in relief in NCAA Tournament opener against Charlotte (6.3), tossing 5.1 shutout innings and allowing three hits, while striking out three.

Van Buren High School

Started all four years as varsity pitcher ... Two-time all-conference selection and named to Benefit Bank All-Tournament team in sophomore and junior seasons ... Earned all-state team honors as a junior ... Participated in the Midwest Nationals, leading team to Co-Championship in Mid-America World Series ... Also played basketball in high school.

Personal

Son of Danny and Debbie Moore... Has one brother, Chase and two sisters, Courtney and Brooke ... Majoring in recreation and sports management.



											•	A	•												
		5			C								The second		7	9							G		
												5		H	I.V.	Y.I.I.					· Antonio	CH HAR			- (P)
								1		Str 1															
																イノノー	1111////								
												1/1	10							1	1 Ster				
A	Moore's	Caroor	Stat	intice.	1/																		111	111	
2	Year	Avg	GP	GS A												DP	0B%	SF	SH S						
	2011	.000	0	0 0	0	0	0	0 0) ()) (). (000	0 0		0	0	.000	0	0	0	0	4 19	01	.000	

Year	Avg	GP	GS	AB	R	H	2B	3B	HR	RBI	TB	SLG%	6 BI	<u>3 HB</u>	<u>P</u> S	0 G	idp	0B%	SF	SH	SB	ATT	PO	Α	E	FLD%
2011	.000	0	0	0	0	0	0	0	0	0	0	.000	0	0	(0	0	.000	0	0	0	0	4	19	0	1.000
TOTAL	.000	0	0	0	0	0	0	0	0	0	0	.000	0	0	(D	0	.000	0	0	0	0	4	19	0	1.000
Year	ERA	W	L	App	GS	CG	SHO	CBO	SV	IP	Н	R	ER	BB	SO	2B	3B	HR	BF	B/	Avg	WP	HBP	BK	SFA	SHA
2011	3.45	4	1	17	11	0	0	2	0	70.1	73	30	27	20	38	4	0	3	298	3 .2	281	1	8	0	2	8
TOTAL	3.45	4	1	17	11	0	0	2	0	70.1	73	30	27	20	38	4	0	3	298	3.2	281	1	8	0	2	8

Į.

JACOB MORRIS





Highs	Opponent (last time)	Date
5	3x (vs. Texas State)	4/6/11
3	vs. Wisconsin-Milwaukee	3/4/11
3	vs. Wisconsin-Milwaukee	3/4/11
1	5x (at Alabama)	4/3/11
2	2x (vs. Wisconsin-Milwaukee)	3/6/11
1	2x (vs. Vanderbilt)	3/27/11
4	vs. Kansas	3/15/11
	5 3 3 1 2 1	 5 3x (vs. Texas State) 3 vs. Wisconsin-Milwaukee 3 vs. Wisconsin-Milwaukee 1 5x (at Alabama) 2 2x (vs. Wisconsin-Milwaukee) 1 2x (vs. Vanderbilt)

Van Horn on Morris

One of the most improved players on the team from last season ... May be the best athlete on the team ... Has the opportunity to be our starting center fielder ... Will also see time on the mound ... Has been a switch hitter in the past, but will focus on hitting from the right side of the plate this season

2011 (Redshirt Freshman)

Played in 23 games and made 18 starts, hitting .194 with five RBI and 14 runs scored ... Named to SEC Spring Academic Honor Roll ... Made collegiate debut in Delaware State series (2.19-2.20), playing in the last two games of the series ... Drew a walk in Saturday's game against the Hornets and had an RBI double with a run scored in Sunday's series finale ... Earned first two starts of collegiate career in final two games of series vs. Utah (2.26-2.27), going 2-for-6 with two runs scored ... Scored three runs in two-game midweek series vs. McNeese State (3.1-3.2) ... Hit .455 (5-for-11) with five runs scored and three RBI in series vs. Wisconsin-Milwaukee (3.4-3.6) ... Also had an on-base percentage of .600 in the series and drew five walks ... Started the series finale at Alabama (4.3) and drove in the eventual game-winning run with a fourth-inning double.

2010 (Freshman)

Morris redshirted during the 2010 season.

Coppell High School

Named to the 6-5A all-district team as a senior ... Invited to join the North Texas All-Star team ... Posted a .340 batting average during senior season ... Played multiple sports ... As a member of the track and field team, he was part of a state finalist 4x100 relay team ... Also played on the football team.

In the Draft

2009 - Washington Nationals, 35th round (1,042nd overall)

Personal

Son of Roy Morris and Donna Hernandez ... Has two siblings, Nick and Jackson ... Majoring in communication.



			RABITON C	
		THE STREET		

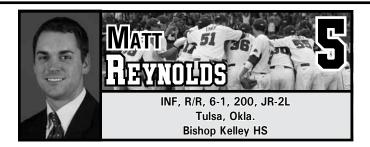
10.44

iń.

2

MATT REYNOLDS





Career Highs			
Category	Highs	Opponent (last time)	Date
At Bats	6	at Auburn	3/18/11
Runs	4	vs. Wisconsin-Milwaukee	3/5/11
Hits	4	at Auburn	3/18/11
RBI	2	6x (at Memphis)	3/23/11
HR	1	4x (vs. Florida)	5/7/11
BB	2	6x (at Georgia)	4/29/11
SB	3	vs. Southeast Missouri State	5/4/11
К	3	2x (at South Carolina)	5/14/11

Van Horn on Reynolds

Selected as one of the team's captains ... Very versatile infielder ... Had a tremendous fall offensively and defensively ... Looking for Matt to have a full year without being injured ... Enters the season as the starting third baseman, but will also play shortstop during the season ... Has a chance to hit in the middle of the order

2011 (Sophomore)

Started all 59 games he played in, batting .243 with three homers and 22 RBI ... Finished fourth on the team and 11th in the SEC with 16 stolen bases and was only caught stealing twice ... Drew a team-high 32 walks ... Started all three games of season-opening series vs. Delaware State (2.18-2.20), hitting .308 in the series with four RBI, four runs scored and three doubles ... Hit .300 in series vs. Utah (2.25-2.27), scoring three runs with two RBI and the first two stolen bases of his career ... Went 4-for-8 in two-game series vs. McNeese State (3.1-3.2), scoring five runs in the series ... Hit .667 (4-for-6) with his first home run of the season, five runs scored and a RBI in series vs. Wisconsin-Milwaukee (3.4-3.6) ... Belted second home run of the season and went 2-for-4 with two RBI in second game of series at San Diego State (3.10-3.13) ... Led Arkansas at the plate in series at Auburn (3.18-3.20), going 7-for-14 with three runs scored and two RBI ... Finished a homer shy of the cycle in series opener against the Tigers, setting a new career-high with four hits ... Drove in the game-winning run with a eighth-inning sacrifice fly vs. Texas State (4.6) ... Went 1-for-2 with two runs scored and drew two walks in win at Oral Roberts (4.19) ... Had a career-high three stolen bases in the second game of midweek series vs. Southeast Missouri State (5.4), including a steal of home ... Hit third home run of the season in series finale against Florida (5.7), hitting a solo homer in the fifth inning ... Had three hits, scored two runs and stole a pair of bases in series-opening win at No. 4 South Carolina (5.13) ... Went 2-for-4 with a run scored in NCAA Tournament game against Arizona State (6.5).

2010 (Freshman)

Appeared in 24 games during the season, including 16 starts ... Finished the year with a .203 batting average, a home run and five RBI ... Began the season as the team's starting shortstop ... Collected a hit and scored a run in the season opener against Ball State (2.19) ... Knocked in first career run in midweek matchup against Kansas (3.2) ... Also scored a run and drew two walks in game with the Jayhawks ... In finale of two-game set at McNeese State (3.24), had his first career home run, a two-run shot in the second inning ... Had two hits and scored a pair of runs in game one of home series with Alabama (3.26) ... Also flashed the leather with a season-high six assists from his shortstop position ... Collected two hits with three runs scored in series opener against Auburn (4.30) ... Had a hit against Florida at the SEC Tournament (5.27).

Summer Baseball

2011: Played with USA Baseball's Collegiate National Team and the Yarmouth-Dennis Red Sox of the Cape Cod Baseball League ... Appeared in six games, including five starts, with Team USA and hit .227 with two RBI ... Played in 23 games with Yarmouth-Dennis and finished second on the team with a .322 batting average to go along with two homers, 20 RBI and five stolen bases. **2010:** Played for the St. Cloud River Bats of the Northwoods League ... Appeared in 35 games, hitting .238 with 14 RBI ... Hit seven doubles and scored 14 runs.

Bishop Kelley High School

Two-time Metro Lakes Conference first-team performer ... Helped lead team to three conference titles ... As a freshman, team won the 5A state championship ... Followed up next season with a runner-up finish ... Held a .373 career batting average with a .501 slugging percentage ... Also starred for basketball team ... Twice named to OCA first team ... Multiple MVP award winner as a junior.

Personal

Son of Gary and Joyce Reynolds ... Has two sisters, Megan and Kelsey, both volleyball players at the collegiate level ... Majoring in communication.



	l	1						4			E.	6	~	0		5		5	-		
					A H Y TH							A									
												N. N. I.									
Reynold <u>Year</u> 2010	s' Career Avg	GP G	S AB	R	<u>Н</u> 13	2B	<u>HR</u> 1	RBI	TB	<u>SLG%</u> .297	BB	HBP 2	<u>S0</u> 14		08%	SF 0		ATT I			


.233 83 75 266 49 62 14 1 4 27 90 .338 37 9 56 4 .342 4 8 16 20 73 165 25 .905

1,12

TOTAL

NOLAN SANBURN





Career Highs			
Category	Highs	Opponent (last time)	Date
Innings Pitched	3.0	2x (vs. Vanderbilt)	3/27/11
Hits	5	vs. Florida	5/7/11
Runs	3	3x (vs. Florida)	5/7/11
Earned Runs	3	3x (vs. Florida)	5/7/11
Walks	2	3x (vs. Southeast Missouri State)	5/3/11
Strikeouts	4	2x (vs. Florida)	5/7/11

Van Horn on Sanburn

Rated one of the top arms in the country ... Still learning how to pitch ... Can throw up to 96-97 MPH ... We see him being a late-inning pitcher, a closer type guy that comes in and picks up some saves

2011 (Freshman)

Pitched in 24 games, which ranked third on the team, and compiled a 2-4 record with a team-leading eight saves and a 3.62 ERA ... Ranked sixth in the SEC in saves ... Struck out 35 batters in 32.1 innings and held the opposition to a .239 batting average ... Earned freshman All-American honors from *Collegiate Baseball* ... Named to the midseason watch list for the NCBWA Stopper of the Year Award ... Made collegiate debut in final game of series vs. Utah (2.27), throwing a perfect ninth inning with a strikeout ... Retired all eight batters he faced, including three strikeouts, in relief outing against McNeese State (3.1) ... Struck out the side in inning of work vs. Wisconsin-Milwaukee (3.4) ... Earned first save of collegiate career in second game at San Diego State (3.11), throwing 1.1 shutout innings with three strikeouts ... Struck out two and threw a perfect ninth inning against Kansas (3.15) to earn second save of the season ... Earned first collegiate win in series opener at Auburn (3.18), throwing three shutout innings ... Pitched the final three innings in series finale vs. Vanderbilt (3.27), surrendering just one hit and fanning three ... Picked up third save of the season in series finale at Alabama (4.3), throwing two hitless innings ... Recorded fourth save of the season against Texas State (4.6), throwing a perfect ninth inning with a strikeout ... Appeared in two games in the series vs. LSU (4.8-4.10), picking up a win and a save ... Earned fifth save of the season in the series opener against the Tigers, throwing 1.1 shutout innings ... Received the win in the second game of the series vs. LSU, giving up a run in 0.2 of an inning ... Earned sixth save of the season at Missouri State (4.12), pitching a perfect ninth inning and throwing two shutout innings in series vs. Mississippi State (4.15-4.17), earning his seventh save of the series in season opener with a scoreless ninth inning and throwing two shutout innings in Sunday's series finale ... Closed out the win at Oral Roberts (4.19), throwing

innings in 10-0 shutout win over Southeast Missouri State (5.3), striking out two ... Closed out the win vs. UT Martin (5.17), throwing a scoreless ninth inning with a strikeout ... Pitched a scoreless ninth inning against Arizona State (6.5) in the NCAA Tournament, striking out one.

Summer Baseball

2011: Pitched for the Battle Creek Bombers of the Northwoods League ... Pitched in six games for the Bombers, compiling an 0-1 record with a 2.33 ERA ... In 19.1 innings of work, Sanburn allowed five runs on nine hits, striking out 24 and walking nine.

Kokomo High School

Lettered all four years and was a three-year starter ... As a sophomore, was second on the team with a .412 batting average ... Selected to all-conference first team and Howard County All-Star team as a sophomore and junior ... Junior year, led team to NCC Conference Championship ... Selected for the East Coast Pro Showcase and was also an Area Code participant... Led team with five home runs as a junior ... Also pitched a no-hitter and had a 10 strikeout game as a junior ... Hit .466 with nine homers, 39 RBI and 24 stolen bases during senior season ... Finished senior year with an 8-0 record with a 1.08 ERA and 88 strikeouts in 54 innings ... Was also a fouryear letterwinner for the football team and was named second team all-conference as a senior.

In the Draft

2010 - Detroit Tigers, 34th round (1,033rd overall)

Personal

Son of Dick and Crystal Sanburn ... Has two brothers, Parker and Connor ... Majoring in communication.



	RARES 15
Sanburn's Career Statistics	

Year	Avg	GP	GS	AB	R	Н	2B	3B	HR	RBI	ТΒ	SLG%	6 BE	B HBF	o S	0 G	DP	0B%	SF	SH	SB	ATT	PO	Α	Ε	FLD%
2011	.000	0	0	0	0	0	0	0	0	0	0	.000	0	0	0)	0	.000	0	0	0	0	3	10	0	1.000
TOTAL	.000	0	0	0	0	0	0	0	0	0	0	.000	0	0	0)	0	.000	0	0	0	0	3	10	0	1.000
Year	ERA	W	L	App	GS	CG	SHO	CBO	SV	IP	Н	R	ER	BB	SO	2B	3B	HR	BF	B/	Avg	WP	HBP	BK	SFA	SHA
2011	3.62	2	4	24	0	0	0	2	8	32.1	28	13	13	15	35	1	1	2	143	.2	39	3	4	1	0	7
TOTAL	3.62	2	4	24	0	0	0	2	8	32.1	28	13	13	15	35	1	1	2	143	.2	39	3	4	1	0	7

RYNE STANEK





Career Highs			
Category	Highs	Opponent (last time)	Date
Innings Pitched	9.0	vs. Charlotte	6/5/11
Hits	8	vs. Wisconsin-Milwaukee	3/4/11
Runs	6	vs. Wisconsin-Milwaukee	3/4/11
Earned Runs	6	vs. Wisconsin-Milwaukee	3/4/11
Walks	4	vs. Southeast Missouri State	5/4/11
Strikeouts	6	3x (vs. Charlotte)	6/5/11

Van Horn on Stanek

Had a great finish to the 2011 season, pitching well in the SEC Tournament and in the regional ... Continued to pitch well during the summer in the Cape Cod League and with Team USA ... Projected as a weekend starter ... Sits in the low 90s with his fastball and has a tremendous breaking ball Looking for Ryne to have a big sophomore season

2012 (Sophomore)

Ranked as the 57th-best player in college baseball by CollegeBaseballDaily.com.

2011 (Freshman)

Appeared in 15 games, including 12 starts, and had a 4-2 record with a save and a 3.94 ERA ... Opposing hitters batted just .213 off of Stanek during the season ... Ranked fourth in the SEC in opponent batting average ... Made collegiate debut in second game of series vs. Delaware State (2.19), throwing four hitless innings with six strikeouts to earn first career save ... Started series opener against Utah (2.25), receiving a no decision after giving up two runs on three hits in 5.2 innings ... Retired the first 12 batters he faced against the Utes and carried a no hitter into the sixth inning ... Earned first win of collegiate career vs. Kansas (3.15), throwing four innings and giving up one unearned run, while striking out three ... Started in midweek game vs. Texas State (4.6) and allowed two runs with four strikeouts over three innings ... Improved record to 2-0 in start against Missouri State (4.12), throwing seven innings and allowing just one run, while tying a season-high with six strikeouts ... Pitched well in start vs. Southeast Missouri State (5.4), but received a no decision, tossing seven innings and giving up three runs with two strikeouts ... Threw well in relief at No. 4 South Carolina (5.14), but took the loss, giving up a run in three innings of work and fanning three ... Started in the SEC Tournament game against Alabama (5.27) and earned the win, surrendering just one run on two hits and striking out five in 7.2 innings ...

Threw the first complete game of his collegiate career in win against Charlotte (6.5), allowing three runs, two earned, on six hits with a career-high tying six strikeouts.

Summer Baseball

2011: Pitched for the USA Baseball Collegiate National Team and the Bourne Braves of the Cape Cod Baseball League ... Pitched in two games with Team USA and had a 1-0 record with a 1.00 ERA ... Struck out 12 in nine innings of work with Team USA ... Started three games for the Braves and finished with a 2-1 record and a 4.50 ERA.

Blue Valley High School

Began his high school career sophomore year helping his team to the state title ... Junior year went 5-0 on the mound with 44 strikeouts in 31 innings ... Received honorable mention All-Eastern Kansas League as a junior ... Went 5-1 with a 0.72 ERA and 71 strikeouts in 48 innings pitched as a senior ... Led team to a 6A state championship ... Named *Kansas City Star* Player of the Year, All-Metro Player of the Year and Proline Pitcher of the Year ... Earned first team all-state and first team all-EKL accolades as well.

In the Draft

2010 - Seattle Mariners, 3rd round (99th overall)

Personal

Son of Mark and Lisa Stanek ... Has one brother, Brendan and one sister, Alex ... Majoring in recreation and sports management.

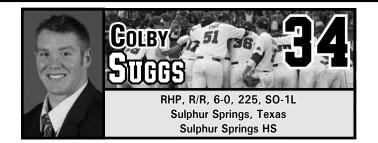


Stanek's Career Statistics Year Avg GP GS AB H 2B 3B HR RBI TB SLG% BB HBP SO GDP OB% SF SH SB ATT PO A E FLD%		·									55						
<u>2011</u> .000 0 0 0 0 0 0 0 0 0 0 0 0 0 0 0 0 0		Avg .000	GP	GS /	AB				.000			GDP 0					

TOTAL	.000	0	0	0	0	0	0	0	0	0	0	.000	0 0	0	0		D.	000	0	0 0	0	5	12	2	.895
Year	ERA	W	L	Арр	GS	CG	SHO	CBO	SV	IP	Н	R	ER	BB	SO	2B	3B	HR	BF	B/Avg	WP	HBP	BK	SFA	SHA
2011	3.94	4	2	15	12	1	0	0	1	64.0	50	32	28	26	41	7	0	6	274	.213	3	4	0	2	7
TOTAL	3.94	4	2	15	12	1	0	0	1	64.0	50	32	28	26	41	7	0	6	274	.213	3	4	0	2	7

COLBY SUGGS





Career Highs			
Category	Highs	Opponent (last time)	Date
Innings Pitched	4.2	vs. Vanderbilt	5/28/11
Hits	3	vs. Southeast Missouri State	5/4/11
Runs	4	at Arizona State	6/5/11
Earned Runs	1	2x (at Arizona State)	6/5/11
Walks	3	3x (at Arizona State)	6/5/11
Strikeouts	4	at Oral Roberts	4/19/11

Van Horn on Suggs

Colby continues to improve ... His arm strength has really taken off ... Throws a heavy fastball with some natural sink and run ... Did not give up many hits last season ... His role could develop into more of a middle reliever to late inning pitcher ... One of the most dedicated players on the team

2011 (Freshman)

Made 12 appearances out of the bullpen and had a 2-1 record with a 0.90 ERA ... Allowed just eight hits in 20 innings, holding opposing batters to a .113 batting average ... Averaged better than a strikeout an inning, fanning 22 batters ... Made collegiate debut vs. McNeese State (3.2), throwing a scoreless inning with two strikeouts ... Tossed 1.1 scoreless innings in relief vs. Memphis (3.23) with one strikeout ... Threw two hitless innings out of the bullpen vs. Vanderbilt (3.26) with a strikeout ... Earned first win of collegiate career vs. Texas State (4.6), striking out both batters he retired ... Picked up second win of the season at Oral Roberts (4.19), throwing three shutout innings with a season-high four strikeouts ... Retired the only batter he faced in relief outing at Georgia (4.30) ... Pitched a shutout inning in 10-0 shutout win over Southeast Missouri State (5.3), striking out one ... Retired both batters he faced and had a strikeout in relief outing at No. 4 South Carolina (5.15) ... Tossed two hitless innings in relief against UT Martin (5.17), fanning three batters ... Came out of the bullpen against Vanderbilt (5.28) at SEC Tournament, throwing a career-long 4.2 hitless innings with three strikeouts.

Summer Baseball


2011: Played for the Forest City Owls of the Coastal Plain League ... Made 10 relief appearances and had two saves with a 0-0 record and a 3.75 ERA ... Pitched 12 innings for the Owls and held opposing hitters to a .195 batting average.

Sulphur Springs High School

Two-year letterwinner ... Selected to all-district second team as a junior ... Struck out 17 batters in seven innings during the playoffs ... Played football all four years and was a two-time all-district team selection ... Helped team to the 4A DII state championship as a junior.

Personal

Son of Joe and Kerry Suggs ... Has one brother, Blake Weir ... Majoring in kinesiology.

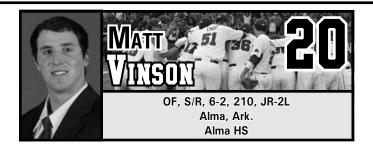




Suggs' Ca	reer S	tatis	stics																							
Year	Avg	GP	GS	AB	R	Н	2B	3B	HR	RBI	ТΒ	SLG%	6 BB	HB	o S	0 G	DP	0B%	SF	SH	SB	ATT	PO	Α	Ε	FLD%
2011	.000	0	0	0	0	0	0	0	0	0	0	.000	0	0	C)	0	.000	0	0	0	0	1	2	0	1.000
TOTAL	.000	0	0	0	0	0	0	0	0	0	0	.000	0	0	0)	0	.000	0	0	0	0	1	2	0	1.000
Year	ERA	W	L	App	GS	CG	SHO	CBO	SV	IP	Η	R	ER	BB	SO	2B	3E	B HR	BF	B/	Avg	WP	HBP	BK	SFA	SHA
2011	0.90	2	1	12	0	0	0	1	0	20.0	8	5	2	17	22	2	0	0	88	.1	13	5	0	0	0	0
TOTAL	0.90	2	1	12	0	0	0	1	0	20.0	8	5	2	17	22	2	0	0	88	.1	13	5	0	0	0	0
																									14	

MATT VINSON





Career Highs			
<u>Category</u>	Highs	Opponent (last time)	Date
At Bats	5	2x (vs. Mississippi State)	5/26/11
Runs	3	vs. Saint Louis	4/7/10
Hits	3	2x (vs. Wisconsin-Milwaukee)	3/4/11
RBI	4	2x (vs. Wisconsin-Milwaukee)	3/4/11
HR	1	5x (at South Carolina)	5/15/11
BB	3	2x (at LSU)	3/20/10
SB	1	4x (vs. Wisconsin-Milwaukee)	3/4/11
К	3	5x (vs. Mississippi State)	5/26/11

Van Horn on Vinson

Has been in and out of the lineup his first two seasons ... Played well in the fall ... Projected as the team's starting right fielder, possibly center fielder ... Strong arm ... Has power from both sides of the plate ... Middle of the order type hitter ... Hopefully Matt can drive in some runs and play outstanding defense ... Looking for him to have a breakout season

2011 (Sophomore)

Played in 27 games, with 22 starts, and hit .221 with two homers and eight RBI ... Started the first two games of series vs. Delaware State (2.18-2.19), scoring a run in each game ... Played in the series opener vs. Utah (2.25), going 1-for-4 with a stolen base ... Had three hits, including first home run of the season, with four RBI and two runs scored in series opener vs. Wisconsin-Milwaukee (3.4) ... Went 2-for-3 with three runs scored in series at San Diego State (3.10-3.13) ... Entered midway through the game against Southeast Missouri State (5.3) and had a RBI double ... Hit second homer of the season in series finale at No. 4 South Carolina (5.15) ... Had a pair of hits in series opener vs. Ole Miss (5.19) ... Started the final three games of the SEC Tournament, recording a hit in wins against Mississispipi State (5.26) and Alabama (5.27).

2010 (Freshman)

Appeared in 46 games during the season, including 23 starts ... Hit .204 with three homers and 15 RBI ... Perfect in two stolen base attempts ... Made first career start in second game of the season against Ball State (2.20) ... With bases loaded in finale against South Dakota State (3.10), knocked a bases-clearing triple into right field for his first career hit ... In the series finale against Wisconsin-Milwaukee (3.14), capped a comeback with a solo home run in the bottom of the 10th ... The home run was the first of his Razorback career ... Was named SEC Freshman of the Week for his effort against South Dakota State and

Wisconsin-Milwaukee ... Scored at least one run in each of the team's five games that week ... First multi-hit game of career came against Centenary (3.30) when he had three hits ... In Arkansas' record-setting outburst against Saint Louis (4.7), had three RBI, three runs and two hits including a home run ... Started the final four games of the season ... Made a diving catch against Washington State (6.7) in finale of the Fayetteville Regional, saving an extra-base hit in the bottom of the seventh ... In game one of the Tempe Super Regional against top-ranked Arizona State (6.12), put Arkansas ahead with a two-run homer in the top of the sixth ... Finished the super regional with three RBI.

Summer Baseball

2011: Played for the Glacier Pilots in the Alaska Baseball League ... Appeared in 37 games, including 33 starts and hit .224 with a home run and eight RBI ... Went 9-for-11 in stolen base attempts. **2010:** Played for the Yarmouth-Dennis Red Sox of the Cape Cod League ... Was teammates with junior pitcher DJ Baxendale ... Hit .239 with a homer and 11 RBI ... Helped the Red Sox to a spot in the Cape Cod Baseball League playoffs.

Alma High School

Three-time all-conference and two-time all-state performer ... Named the Class 5A West Newcomer of the Year and selected to the all-area team as a freshman ... As a junior, was named the Offensive Player of the Year ... Helped lead his team to a pair of Class 5A West semifinal berths and one quarterfinal appearance ... Totaled 108 hits with 11 triples and 16 home runs during his prep career ... Holds the Alma single-season record for home runs, triples, hits, RBI and walks ... Two-sport stand-out ... All-conference, all-state and Class 5A West Offensive Player of the Year on the football field as a senior.

Personal

Vinson is the son of Mike and Sarah Vinson ... Has one sister, Olivia ... Majoring in communication.



	1	A A A A A A A A A A A A A A A A A A A		
		A		
			SAS MAS	
		LAZOR	ELLERS.	
	5			
Vinson's Career Sta Year Avg GP	istics GS AB R H 2B 3B HR R			

Year	Avg	GP	GS	AB	R	Н	2B	3B	HR	RBI	TB	SLG%	BB	HBP	SO	GDP	0B%	SF	SH	SB	ATT	PO	A	E FLD%
2010	.204	46	23	93	24	19	3	2	3	15	35	.376	18	2	31	0	.339	2	3	2	2	46	0	1 .979
2011	.221	27	22	77	9	17	5	1	2	8	30	.390	9	0	29	1	.302	0	2	2	2	34	0	1.971
TOTAL	.212	73	45	170	33	36	8	3	5	23	65	.382	27	2	60	1	.323	2	5	4	4	80	0	2.976

JAKE WISE





Career Highs			
Category	Highs	Opponent (last time)	Date
At Bats	4	2x (vs. UT Martin)	5/17/11
Runs	1	3x (vs. Southeast Missouri State)	5/3/11
Hits	3	at Missouri State	4/12/11
RBI	3	vs. Mississippi State	4/16/11
HR	1	vs. Mississippi State	4/16/11
BB	1	2x (vs. Mississippi State)	4/16/11
SB			
К	2	at Oral Roberts	4/19/11

Van Horn on Wise

Backed up James McCann at catcher last season ... Had a good summer in the Northwoods League ... Has shown some power ... Can go alley to alley ... Has a strong arm ... Will compete with John Clay Reeves for the starting catcher position ... We need Jake to have a big year to help us handle our pitching staff

2011 (Freshman)

Played in 21 games, with 11 starts, and hit .163 with a homer and five RBI ... Made collegiate debut against Delaware State (2.19-2.20), coming off the bench in the second and third games of the series ... Recorded first hit and RBI of the season in second game of series with McNeese State (3.2), going 1-for-3 with a run driven in ... Was a perfect 3-for-3 and laid down a sacrifice bunt in win at Missouri State (4.12) ... Hit first home run of collegiate career in second game of series vs. Mississippi State (4.16) and finished the game with three RBI ... Started opener of midweek series against Southeast Missouri State (5.3) and went 1-for-4 with a RBI and a run scored.

Summer Baseball

2011: Played for the Duluth Huskies of the Northwoods League ... Saw time in 21 games for the Huskies and led the team with a .364 batting average ... Also added a homer and 11 RBI.

Cypress Falls High School

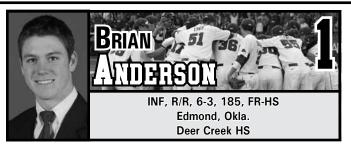
Helped the junior varsity team to an undefeated season his freshman year ... Threeyear letterwinner ... Received all-district honorable mention following his sophomore year ... Hit .403 with seven home runs and 25 RBI during junior season ... Selected to the all-district team and named hitter of the week by Houston 5A Baseball as a junior ... Batted .504 with 11 home runs and 52 RBI during senior season ... Earned first team all-district and first team all-greater Houston honors as a senior.

Personal

Son of Doug and Lois Wise ... Has one brother, Mitchell ... Majoring in economics.



											4		J	T	D									
							/	/	and the second second	-		A												
	A A		A A																					
									-							A land								
										Y						Ar X								
							1				1331/1													
Wise's					2					1	1	A A												
<u>Year</u> 2011 TOTAL	Avg (163 2 163 2	21 1	11	43	3	7	0	3B 0 0	HR 1 1	RBI 5 5	.233		2 SO 8 8	<u>GDP</u> 1 1	0B% .200 . 200	0	SH 3 3	0	ATT 1 1	58	0	FLD% 1.000 1.000	ן נ	



<u>Van Horn on Anders</u>on

Has a chance to play as a freshman, either in the infield or the outfield ... Can run and hit with power ... Has a tremendous arm ... Big upside

<u>Deer Creek High Scho</u>ol

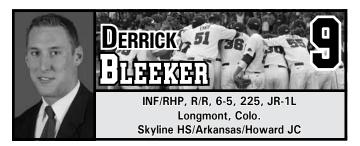
Ranked 258th nationally in the class of 2011 by Perfect Game ... Named 2011 Rawlings Preseason All-America Honorable Mention ... Earned firstteam all-Edmond honors in 2010 and 2011 ... Named all-city and all-state in 2011 ... Earned Suburban Conference Player of the Year honors in 2011 ... Led his team to the state tournament in each of his four seasons ... Finished his senior season with a .509 batting average with 61 runs, 17 doubles and five triples ... Selected to play in the Oklahoma City Area Baseball Coaches Association All-Star Game in 2011 ... Hit .454 with 30 RBI in his junior season ... Selected to play in the 2010 Area Code Games.

In the Draft

2011 - Minnesota Twins, 20th round (628th overall)

Personal

Son of Robert Anderson and Tammy Johnson ... Has one brother, Blake ... Majoring in pre-business.



Van Horn on Bleeker

Derrick is a two-way player that has a chance to play at either of the corner outfield spots ... Has some power at the plate ... Good athlete for his size ... Tremendous arm from the outfield ... Will also have some time on the mound as a middle reliever ... If he swings the bat well, can lock down a position in the outfield

Howard Junior College

Played in 31 games and hit .318 with four home runs, 19 RBI and 16 runs scored ... Went 6-for-7 on stolen base attempts ... On the mound, pitched 12.2 innings and had two saves with a 2.84 ERA ... Averaged over a strikeout an inning, fanning 14 in 12.2 innings.

Freshman (2010)

Played in 12 games, including two starts, and hit .267 with a homer and three RBI ... Made first start of his collegiate career against Ball State (2.21) ... Went 3-for-4 with two RBI and three runs scored in a win over Saint Louis (4.7) ... Hit his first collegiate home run in Arkansas' win over Washington State (6.7) in the Fayetteville Regional championship.

Skyline High School

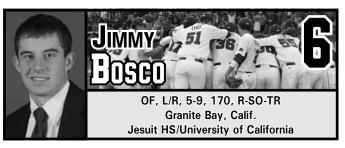
As a senior, put up impressive numbers at the plate and on the mound ... Posted a .540 batting average with 36 RBI and 27 runs scored ... As a pitcher, he was 5-2 with one save and a 1.36 ERA ... Struck out 62 batters in 46.1 innings pitched ... Hit .434 with 40 RBI as a junior ... Helped team advance to final four of state championship series in 2008.

In the Draft

2011 - Washington Nationals, 37th round (1,117th overall)

Personal

Son of Glen and Lisa Bleeker ... Has one sister, Hillary... Majoring in criminal justice.



Van Horn on Bosco

Sat out the 2011 season after transferring from the University of California ... Practiced with the team throughout the 2011 season ... Anxious to put on a Razorback uniform ... Brings a lot of bat potential to the lineup ... Solid left-handed hitter ... Continues to work on his defense to become a better outfielder ... Has a chance to start in left field or right field and will also DH

2011 (Sophomore)

Bosco redshirted the 2011 season.

University of California

Appeared in 36 games, making 33 starts ... Hit .321 with five home runs and 20 RBI ... Led the team with a .430 on-base percentage ... Helped team to an apperance in the Norman Regional.

Summer Baseball

2011: Played with the La Crosse Loggers of the Northwoods League ... Appeared in 42 games and hit .271 with four home runs and 29 RBI ... Also added five stolen bases.

Jesuit High School

Set a Jesuit High School batting record as a junior, hitting .505 with three home runs and 24 RBI in 2008 ... Earned Delta River League MVP and firstteam All-Sac-Metro honors ... Also named Cali Hi Sports first-team all-state underclassman in 2008, helping his team to the 2008 San Joaquin Section Division I championship, and was Cal Hi Sports second-team all-state in 2009 ... Made honor roll every year of high school.

Personal

Son of Phil and Jennifer Bosco ... Has three siblings, Mary-Clare, Darby and William ... Majoring in recreation and sports management.







Van Horn on Costello

Conor is a two-way player, playing as an outfielder and a pitcher ... Signed him more as a pitcher ... Has a pretty swing ... Athletic player that is a good defender on the mound ... On the mound, throws the ball 88-90 MPH ... For him to play in the outfield, it will be about his bat

Santa Fe High School

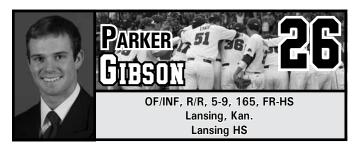
Ranked 399th nationally in the class of 2011 by Perfect Game ... Named 2011 Rawlings Preseason All-America Honorable Mention ... Helped his team to a 6A state runner-up finish during his sophomore year and also led the team to the state tournament as a junior ... Attended the 2009 and 2010 Perfect Game National Showcase ... Selected to play in the Oklahoma City Area Baseball Coaches Association All-Star Game in 2011 ... Also played football at Santa Fe High School ... Member of the National Honor Society.

In the Draft

2011 - Cincinnati Reds, 16th round (505th overall)

Personal

Son of Bob and Colleen Costello ... Has two brothers, Daniel and Quinn ... Majoring in pre-business.



Van Horn on Gibson

Parker is a very athletic freshman outfielder that had a good fall ... Likely to redshirt during the 2012 season ... Has the opportunity to battle for a position in 2013 ... Tremendous base stealer with big time speed ... Look forward to watching him develop over the next year

Lansing High School

Three-time 5A first-team all-state selection ... Named 5A Player of the Year in 2011 ... Earned *Kansas City Star* all-metro honorable mention in 2010 ... Hit .573 with four homers, 37 RBI and 28 stolen bases during his senior season ... Selected to play in the Kansas Association of Baseball Coaches All-Star Game ... Also played football at Lansing HS ... Named to the 2010 All-Kaw Valley League first team as a defensive back and wide receiver and second team as a punter.

Personal

Son of Peter and Victoria Gibson ... Has one brother, Peter ... Has not declared a major.



Van Horn on Gunn


True freshman that made a strong move with how he pitched near the end of the fall ... Upper 80s-90 MPH left-handed pitcher that competes ... We see Michael getting a lot of time out of the bullpen as a middle reliever to start the season ... His role could develop and change from there ... Also has a lot of power from the left side of the plate ... His role as a true freshman will be as more of a pitcher, but will also have the opportunity to take batting practice with our regulars everyday ... Could see time as our designated hitter

Christian Brothers High School

Ranked 125th nationally in the class of 2011 by Perfect Game ... Named a 2011 Rawlings Preseason Second Team All-American ... Selected as a Perfect Game Preseason All-America high honorable mention in 2010 ... Attended the Perfect Game National Showcase in 2009, 2010 and 2011 ... Helped his team to the Tennessee Division 2-AA state championship ... Named to the 2010 Tennessee Baseball Coaches Association All-Region 8 team

Personal

Son of Mike and Sybil Gunn ... Has one sister, Allyson... Majoring in prebusiness.



<u>Van Horn on Heldman</u>

True freshman right-handed submariner ... One of the hardest workers on the team ... Will likely redshirt in the 2012 season ... We see him as one of our bullpen guys in the future ... Needs to increase velocity a little bit ... Has good movement and sink ... Gets a lot of ground balls


Stony Point High School

Earned first-team all-district 16-5A honors in 2011 ... Helped his team to district 16-5A championships in his freshman and senior seasons ... Holds the school record for career saves (13), single-season saves (7, 2010) and single-season appearances (23, 2011) ... Appeared in 43 games in his career and had an 8-2 record with a 1.02 ERA ... Selected to play in two Texas High School Coaches Association All-Star Games ... Played with Team Texas in the 2011 Heartland Baseball Classic.

Personal

Son of Sean and Karen Heldman ... Has two brothers, Andrew and Curtis ... Andrew plays college baseball at Angelo State University ... Majoring in communication.





Van Horn on Hughes

Likely to redshirt the 2012 season ... Has done a tremendous job working with our pitchers in the bullpen ... Continues to work hard in the weight room

Mountain Home High School

Was a three-year starter at Mountain Home High School ... Helped his team to the state playoffs each of his last three years of high school ... Hit .433 with six homers and 29 RBI as a senior to earn team MVP honors ... Twice named team's defensive player of the year ... Played with Team Arkansas in the 2011 Heartland Baseball Classic.

Personal

Son of Harvey and Teresa Hughes ... Has one brother, Heath ... Majoring in recreation and sports management.



Van Horn on Mahan

Solid left-handed hitter ... Uses the whole field well ... Tough out at the plate ... Can really handle the bat ... Will battle to play second base and could also see time at DH $\,$

Oxnard College


Twice named first-team All-Western State Conference ... Named a firstteam Southern California All-American ... Batted .363 with three homers, 26 RBI and 40 runs scored in 2010 ... Hit .402 with a home run, 28 RBI and 24 runs scored in 2011.

Camarillo High School

Named Pacific View League Player of the Year and first-team All-CIF-SS Division II in 2008 ... Earned first-team all-state underclass in 2007 ... Finished the 2008 season with .461 with three home runs, 24 RBI and 13 stolen bases ... Hit .526 with three homers, 35 RBI and nine stolen bases in 2007 ... Attended the Perfect Game 2007 Sunshine West Showcase.

Personal

Son of Daniel and Jacqui Mahan ... Has one brother, Malachi ... Majoring in psychology.



Van Horn on Masters

True freshman that will make an impact on the team this season ... Played outstanding in the infield during the fall ... Can play shortstop, second base and third base ... Showed us in the fall that he can hit good pitching ... Had the best fall offensively among all the freshmen, hitting over .300 ... Will definitely play and has a bright future

Timberland High School

Ranked 500th nationally in the class of 2011 by Perfect Game ... Threetime All-Gateway Athletic Conference honoree, including earning first-team honors in 2010 and 2011 ... Hit .436 with 35 RBI, 31 runs scored and 10 stolen bases during his senior season ... Finished the 2010 season with a .333 batting average with two homers and 25 RBI.

In the Draft

2011 - Arizona Diamondbacks, 50th round (1,504th overall)

Personal

Son of Frank and Grace Masters ... Has two sisters, Amanda and Marygrace ... Amanda is on the swim team at Missouri ... Related to Jon Hamm, who is best known for playing Don Draper on Mad Men ... Majoring in criminal justice.



Van Horn on Milhorn

A freshman that has a chance to pitch right away ... Has a tremendous arm ... Can throw in the low 90s ... Has a really sharp breaking ball ... Developing a changeup ... His role will develop as the season continues ... Early in the season, has a chance to get some midweek starts and come out of the bullpen on the weekends ... If he does well, his role will grow ... We see him as a conference starter in our program in the future

Arkansas High School

Earned 6A all-state honors in 2011 ... Member of the *Arkansas Democrat-Gazette* All-Arkansas baseball team ... Played for the West team in the Arkansas High School All-Star Game ... Named 2011 Perfect Game Preseason Southeast Region honorable mention ... Also played football and ran track, earning all-state honors in both sports.


In the Draft

2011 - Detroit Tigers, 30th round (917th overall)

Personal

Son of Scott and Elaine Boyce Milhorn ... Has one brother, Michael ... Majoring in kinesiology.





Van Horn on Oliver

Chris is a freshman that we think has a real chance to help us this season ... Throws in the low 90s ... Lot of movement and run on his pitches ... Can throw three different pitches ... We see his role as a midweek starter and weekend reliever to start the season

Shiloh Christian High School


Earned all-state honors twice in his career and was a three-time all-region honoree ... Named to the *Arkansas Democrat-Gazette* All-Arkansas Team following his junior and senior seasons ... Helped his team to back-to-back 4A state championships and pitched in the state championship game in his sophomore, junior and senior seasons ... Went 12-1 on the mound in his senior season and hit .390 with three homers and 30 RBI ... Finished his sophomore season with a 10-2 record and had an 11-1 record as a junior ... Also played basketball at Shiloh Christian.

In the Draft

2011 - Baltimore Orioles, 27th round (815th overall)

Personal

Son of Stanley and Jenny Oliver ... Has one sister, Michelle ... Majoring in kinesiology.



Van Horn on Pfeiffer

Will redshirt the 2012 season to continue to work and get stronger ... Has a great attitude ... Great teammate ... Working to develop his skills behind the plate and work on his swing to get ready for the 2013 season

Rock Bridge High School

Three-time all-district and all-area honoree ... Twice selected for the Missouri Jr. Sunbelt Team ... Hit .300 or better each of his last three seasons in high school, including a .418 batting average as a sophomore and a .375 batting average as a junior ... Also played football in high school.

Personal

Son of Mark and Tracey Pfeiffer \dots Has one brother, Brady \dots Has not declared a major.



Van Horn on Ramirez


Jean is one of our catching prospects ... Battling to get into the top two at the catcher position ... Has a lot of potential ... Possesses a lot of power offensively ... Continuing to work to get in top shape ... Will see early in the season if we will use him behind the plate or redshirt him this season

Boswell High School

Ranked 262nd nationally in the class of 2011 by Perfect Game ... Named 2011 Rawlings Preseason All-America Honorable Mention ... Earned District 6-4A Offensive Player of the Year and team MVP honors following the 2009 and 2010 season ... Named to the *Fort Worth Star-Telegram's* Super Team second team ... Attended the Perfect Game National Showcase in 2010 and 2011.

Personal

Son of Carlos and Antonia Ramirez ... Father is an assistant baseball coach at Cedar Valley College ... Has one brother, Anthony ... Majoring in kinesiology.



Van Horn on Reeves

An incoming freshman that has come in and impressed the coaches with the way he played in the fall ... Physically strong enough to handle the grind of a Division I baseball schedule ... Will battle with Jake Wise to be the starting catcher ... Shown that he can handle pitchers ... Does a good job of blocking balls in the dirt ... Has a very accurate and strong arm ... Can hit with some power


Neville High School

Ranked 328th nationally in the class of 2011 by Perfect Game ... Named a honorable mention 2011 Louisville Slugger All-American ... Selected to the All-Tournament Team at the 2011 Connie Mack World Series ... Helped the Midland Redskins to the Connie Mack World Series title in 2011 ... Earned all-state and all-district honors three times in his high school career ... Selected to play in the 2011 Louisiana High School Coaches Association All-Star Game.

Personal

Son of Donald and Amanda Reeves ... Has one sister, Analeise ... Majoring in pre-business.





Van Horn on Reyes

A true freshman left-handed pitcher with tremendous stuff ... Can throw in the mid 80s to lower 90s ... Has gotten bigger and stronger ... We feel like he has a chance to be a conference starter in the future

Jessieville High School


Named to the *Arkansas Democrat-Gazette* All-Arkansas Team ... Earned all-state and all-state tournament honors in 2010 and 2011 ... Led his team to a state championship in his senior season ... Reyes earned the win in the state title game, striking out 17 ... Also hit a two-run homer in the victory ... Finished the 2011 season with a 10-1 record and a 0.48 ERA ... Hit .382 with 11 homers and 35 RBI in 2011 ... Selected to play for the East team in the 2011 Arkansas High School All-Star Game.

In the Draft

2011 - Baltimore Orioles, 46th round (1,385th overall)

Personal

Son of Mark and Shelley Reyes ... Has a sister, Lindsey ... Majoring in kinesiology.



Van Horn on Serrano

Came in highly touted after putting up big numbers in his senior year of high school ... Infielder by trade, but will work more with the outfield this spring ... Very good base runner ... Can steal bases ... Line drive, alley-to-alley hitter ... If he hits, he'll find his way into the lineup

Salpointe Catholic High School


Ranked 331st nationally in the class of 2011 by Perfect Game ... Named a first-team 2011 Louisville Slugger High School All-American ... Earned Southern Region Player of the Year and Chris Moon 4A-5A Player of the Year honors in 2011 ... Finished his senior season with a .541 batting average with 11 home runs, 69 RBI and 13 stolen bases ... Played for the Cincinnati Reds in the 2010 Area Code Games.

In the Draft

2011 - Cincinnati Reds, 12th round (375th overall)

<u>Personal</u>

Son of Nathan and Chris Serrano ... Has a sister, Audrey ... Majoring in recreation and sports management.



Van Horn on Simpson

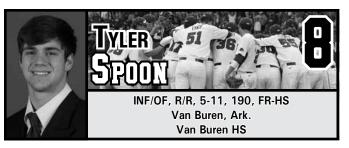
Strike throwing freshman pitcher ... Can throw in the upper 80s ... Missed most of his senior year due to an ACL injury ... Threw the ball really well at the end of the fall and continued that in the offseason in group workouts ... Very good athlete in the middle of the diamond

Magnolia High School

Named to the *Arkansas Democrat-Gazette* All-Arkansas Team ... Led his team to the 2011 Class 5A state championship where he was named the tournament MVP ... Simpson had two complete game victories in the state tournament, including in the title game ... Earned 5A all-state and all-state tournament honors in 2010 ... Twice named all-conference ... Also played football in high school.

Personal

Son of Keith and Tena Simpson ... Has one brother, Hayden, who was a first round draft pick of the Chicago Cubs in 2010 ... Majoring in journalism.



Van Horn on Spoon

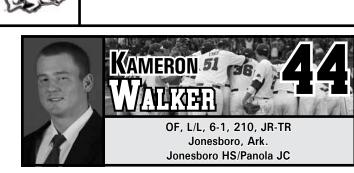
True freshman that has a chance to swing his way into the lineup ... In high school, Tyler caught, played third base, shortstop, second base and also outfield ... If he swings the bat well, he has a chance to play in the outfield this season ... Strong right-handed hitter ... Has been a solid hitter his whole life and showed that again in the fall ... Physical enough to get in the lineup as a freshman.

Van Buren High School

Twice named to the *Arkansas Democrat-Gazette* All-Arkansas Team ... Earned all-state honors as a junior and helped his team to the 7A state championship game ... Named to the 7A all-state tournament team ... Selected to play for the East team in the 2011 Arkansas High School All-Star Game ... Was teammates at Van Buren with current Razorback sophomore pitcher Brandon Moore ... Also played basketball and football in high school.

Personal

Son of Rick and Robbie Spoon ... Has one sister, Danielle ... Majoring in mathematics.



Van Horn on Walker

Left-handed hitting outfielder that had some injuries in junior college ... Showed signs during the fall of having an SEC type bat ... Hit some home runs and hit the ball hard in batting practice ... Looking to get him in the weight room and get him bigger and stronger in the future ... Will likely redshirt during the 2012 season

Panola Junior College


Played in 48 games, including 43 starts, during the 2011 season and hit .269 with a homer and 23 RBI ... Finished the 2010 season with a .282 batting average with four home runs and 20 RBI ... Was teammates at Panola JC with current Razorback junior pitcher Cade Lynch.

Jonesboro High School

Was a four-year letterwinner and started two years at Jonesboro High School ... Earned all-state honors as a senior ... Also played basketball and football in high school ... Member of the National Honor Society.

Personal

Son of Dewayne and Tanya Walker ... Has one brother, Kaleb ... Majoring in biology.



Van Horn on Woodcock

Left hander that walked on and will redshirt during the 2012 season ... Has a great work ethic ... We hope that he will increase his velocity and get ready for the future ... Has done a great job in the classroom

Villanova Prep High School

Named Frontier League MVP following his senior season ... Also earned first team CIF-SS Division 6 honors in 2011 ... Named first-team All-Frontier League in 2009 and 2010 ... Finished the 2011 season with a 7-2 record, two saves and a 1.02 ERA ... Posted a 6-4 record with one save and a 1.33 ERA in his junior season.

Personal

Son of Chris and Stacey Woodcock ... Has one brother, Matt ... Has not declared a major.



Van Horn on Wright

Left handed pitcher out of junior college ... We see him as a middle relief pitcher out of the bullpen, coming in and getting left-handed hitters out ... His role will change as he has success

San Jacinto Community College

Ranked 91st on the Top 100 JUCO prospects for the 2011 MLB Draft by Perfect Game ... Named to the all-region XIV South Conference Team and third-team NJCAA All-American following the 2011 season ... Posted a 10-1 record with a 2.69 ERA in 2011.

Mayde Creek High School

Earned first team all-district 17-5A honors in 2009 ... Named honorable mention all-district 17-5A as a junior ... Also played football in high school.

Personal

Son of Stacy and Melissa Wright \dots Has one sister, Carly \dots Majoring in sociology.





41

13.

When discussing the best college baseball facilities in the country, Baum Stadium is consistently among one of the first places mentioned. With room for more than 10,000 spectators, an impeccable playing surface and amenities that rival most minor league ballparks, it is the crown jewel of the collegiate ranks. Of course the physical properties of Baum Stadium are only a portion of the baseball experience with the remainder in the form of fans that flock to the corner of Razorback Road and 15th Street to watch their Razorbacks take on all comers.

Officially named Baum Stadium at George Cole Field at its dedication on May 3, 1996, the facility derives its name from primary backers as well as from the history of Razorback Baseball. Arkansas' facility prior to Baum Stadium was George Cole Field, and the new park preserved the tradition with its current name.

In 1998, Baum Stadium received a special honor when it was named the nation's number one facility in *Baseball America's* poll of best college facilities. Five years later it took second in the same poll, cementing its legacy as one of the best facilities in the nation. Since its construction, Arkansas officials have received numerous solicitations by coaches and administrators from across the country for blueprints and tours of the Razorbacks' home ballpark in an attempt to capture some of its charm. Even though Baum Stadium has been replicated to some degree, no other place in the country has the atmosphere that Baum Stadium brings to college baseball which is why it has been the host to five NCAA Regionals and a NCAA Super Regional.

Baum Stadium was one of the nation's best facilities when it was constructed, but since then, has undergone three renovations making it the envy of visiting teams. The first upgrade came prior to the 2003 season when the hitting and pitching cages were enclosed to ensure a place for Razorback players to practice year round. A total of 2,600 chair back seats were added to the park, 1,300 of which reside on each foul line.

Baum Stadium's second renovation came a year later as 12 luxury boxes, coaches' offices, a new scoreboard, and natural grass completely changed the feel of the park. A state-of-the-art scoreboard added full video, complete with a message center, and an analog clock was added to the right-center field gap, which stands 45-feet-high by 76-feet-wide. The original turf field of Baum Stadium's construction was torn out and rye grass was grown for the 2004 campaign, but replaced by a hybrid Bermuda in 2005. Part of the upgrades were made possible by contributions from the Willard and Pat Walker Charitable Foundation, Bob and Marilyn Bogle, the Pagnozzi Charities, John Tyson and Stan Ley.

The most recent major renovation to Baum Stadium came prior to the 2007 season as 20 luxury boxes were built, 1,000 chair back seats were added, restrooms constructed and the Hog Pen and picnic area expanded. A new ticket office, field lights and wall pads were added as well. The final set of upgrades to the park brought Baum Stadium's capacity to 10,737 seats with 8,237 of those coming from chair backs and 34 luxury boxes.

In the fall of 2011, future renovations to Baum Stadium were announced that will ensure that the stadium remains among the best in college baseball. Included in that is a baseball/track & field training facility, which will include a weight room, indoor batting cages and an indoor practice field. Future plans also call for luxury suites in left field and right field, a concourse that goes around the entire stadium, including a new center field entrance to the stadium and a new LED ribbon board.





The combination of the upgrades and a top 10 baseball team produced then-record attendance numbers throughout the 2007 season as Arkansas smashed its school record for the fourth straight year. The Razorbacks became the first team in NCAA history to average more than 8,000 tickets sold per game (8,069) as its attendance over 33 home games was 266,270. Arkansas also set a school record for actual attendance with 198,218 (6,007 per game) passing through the gates.

In 2007, the Razorbacks fans help set the school and then-Southeastern Conference three-game series attendance record in the May 4-6 weekend series against LSU, with 30,564 tickets sold.

In April 2009, Baum Stadium played host to its first-ever No. 1 vs. No. 1 battle when the Razorbacks took on Arizona State. In game two of the midweek series, 11,014 fans were in attendance while 11,434 tickets were sold. Both numbers were then-facility records, topping the previous mark of 10,581 fans to see Arkansas defeat LSU in 2007.

The two-game series against the Sun Devils brought 17,300 fans through the turnstiles, a Razorback midweek record, and the 19,776 tickets sold were also a midweek series highmark.

Arkansas set a new attendance standard at Baum Stadium during the 2010 season as a record 292,734 tickets were sold to see the Hogs. The Razorbacks finished second in the country in both total attendance and average attendance (7,704). In part because of the great fan support, Arkansas was selected as an NCAA Regional host for the fifth time in program history. The regional drew more than 40,000 fans and attendance averaged 5,276 fans over the eight games.

Razorback fans continued to pack Baum Stadium in 2011 as Arkansas had six of the 20 largest crowds in school history in terms of tickets sold last season. The UA set a new single-game attendance record on April 9, 2011, when 11,103 fans crammed into Baum Stadium to see the Razorbacks defeat LSU 4-3 on James McCann's walk-off three-run homer in the bottom of the ninth.

Quick Facts: BAUM STADIUM AT GEORGE COLE FIELD

Architect: HOK Sport Contractor: Kinco, Inc. Capacity: 10,737 Chairback Seats: 8,237 Surface: Natural bermuda-hybrid grass (installed 2005) Construction Cost: \$8.9 million (initial - 1996) Parking: 1,100 spaces Groundbreaking: Oct. 12, 1994 First Game: April 13, 1996 (Arkansas 9, Auburn 2) Dedication: May 3, 1996 (Arkansas 9, Alabama 3) Largest Crowd (All Games, Actual): April 9, 2011 - 11,103 (Arkansas 4, LSU 3) Largest Crowd (Regular Season, Actual): April 9, 2011 - 11,103 (Arkansas 4, LSU 3) Field Dimensions (L-LC-C-RC-R): 320-375-400-365-320 Grandstand Canopy: Masted, cable-suspended Dugouts: Built to major-league specifications with tunnel access to clubhouses Batter's Eye: 40' x 80' wall behind center field **Bullpens:** Allow field visibility Concourse: Elevated, with unobstructed views of the playing field throughout from foul pole to foul pole. Restrooms: On first- and third-base side of grandstand, in clubhouses, luxury boxes and in press box Concession Stands: Eight (full-service) Hog Pen: Area beyond left-field fence with 12 picnic tables and 40 grills Hog Heaven: 98 premium, outdoor seats on the press box level Suites: 34 luxury suites on press level Johnny Mike Walker Lounge: Located on press level, accessible to Hog Heaven ticket holders and Swatter's Club members Press Box: Two seating rows and spacious work area Press Level Booths: Two radio booths and a television booth Sound System: Includes on-demand access to sound effects and music Batting Cages: Four, enclosed cages Tom Pagnozzi Clubhouse: Includes big-screen television, lounge, oak lockers, pool table, custom chairs and tables. Umpire's Locker Room: Includes dressing, shower and restrooms Offices: Spacious coaches' offices located on third base line overlooking the field Training Room: Adjacent to home clubhouse; includes two whirlpools Equipment Room: With laundry facilities Novelty Stand: Located behind home plate and on third-base side of grandstand Ticket Offices: Located in Razorback Foundation building down the left-field line Fountain: Natural water feature with underwater inlet and lighted fountain; located behind batter's eye Terrazzo Hog: A Baum Stadium trademark; located outside the main entrance Scoreboard: Stands 76 feet wide, 46 feet tall with video board, message center, traditional hand clock and four brick pillars



The superior attendance figures drawn to Baum Stadium allowed Fayetteville to host its third NCAA Regional in four years in 2007 and its fourth since 1999. Razorback fan support did not flounder as the regional was the best attended of all 16 sites, averaging 6,452 fans over its six games.

In 2004, Baum Stadium served as host to its second NCAA Regional and first NCAA Super Regional, drawing the largest total attendance in the nation for both events. The series-clinching win over Florida State drew 10,027 fans to Baum Stadium, eclipsing the previous night's record of 9,338, set less than 24 hours earlier. In all, a combined 58,138 attended the NCAA Regional and Super Regional during the 2004 season.

Arkansas' 2004 attendance numbers were no fluke as fans continued to pour into the ballpark. The 2005 and 2006 crowds continued to set records for both average paid and actual attendance. While the NCAA and SEC recognize tickets sold as their method of ranking schools, Arkansas keeps both actual patrons as well as paid attendance figures and have seen steady increases in both areas.

In an informal study by the Baton Rouge (La.) *Advocate*, Arkansas led the nation in actual attendance between 2004 and 2007 and was edged by LSU in 2008 by 20 fans as patrons returned to Baton Rouge's Alex Box Stadium in its final season.

Baum Stadium is the culmination of a vision that was possible only through the dedication of former Arkansas head coach Norm DeBriyn, former UA Athletics Director Frank Broyles, and the contributions of Willard and Pat Walker and Charlie Baum families.

While the efforts of DeBriyn and Broyles have been instrumental in maintaining a state-of-the-art home for UA baseball since the original George Cole Field opened in 1975, it was the generosity of the Baums and Walkers that allowed Arkansas to abandon plans to renovate its former facility and replace it with a new standard in college baseball venues.

The support of the George Cole family has been an integral part of the program's growth since the former Razorback athlete, coach and athletics director donned the cardinal and white many years ago.

"Without the support of the Charlie Baum, Willard Walker and George Cole families, this wouldn't have been possible," DeBriyn said when Baum Stadium opened. "It's an incredible facility and there is not one like it anywhere in the country. There is no way to describe the excitement our players and coaches have when they take the field."

Representatives of all three families attended the groundbreaking ceremony on Oct. 12, 1994. Eighteen months later, Arkansas' Matt Carnes delivered Baum Stadium's first pitch to Auburn's Russell Whittenburg, completing the dream. The Razorbacks defeated the Auburn Tigers 9-2 in the stadium's inaugural contest.





Rivals.com 2008 College Baseball's Best Stadiums	201	1 NCAA Atte	ndance Leaders	
Facility School	Average Home Atten	dance		
Baum Stadium at George Cole FieldArkansas	Team	Dates	Total	Averag
Reckling ParkRice	1. LSU	38	400,295	10,53
Hawks FieldNebraska	2. Ole Miss	32	261,006	8,156
Dick Howser StadiumFlorida St.	3. ARKANSAS	31	245,907	7,932
Polk-Dement Stadium	4. South Carolina	40	297,279	7,431
JFCU Disch-Falk FieldBaylor Ballpark	5. Texas	42	273,029	6,500
Dxford-University Stadium	6. Mississippi State	31	189,218	6,103
Plainsman Park Auburn	7. Florida State	38	176,859	4,654
Lubrano Park Penn St.	8. Creighton	28	125,430	4,479
	9. Clemson	36	158,154	4,393
College Baseball's Best Facilities	10. TCU	36	149,333	4,148
2003 <i>Baseball America</i> Poll			,	.,
Facility School	— Total Home Attenda	nce		
1. Plainsman Park Auburn	Team	Dates	Total	Averad
2. Baum Stadium at George Cole FieldArkansas	1. LSU	38	400,295	10,53
3. Baylor Ballpark Baylor	2. Ole Miss	32	261,006	8,156
4. Hawks FieldNebraska 5. Alex Box Stadium	3. South Carolina	40	297,279	7,431
5. Alex Box Stadium LSU	4. Texas	42	273,029	6,500
1998 <i>Baseball America</i> Poll	5. ARKANSAS	31	245,907	7,932
Facility School	6. Mississippi State	31	189,218	6,103
1. Baum Stadium at George Cole FieldArkansas	7. Florida State	38	176,859	4,654
2. Rainbow Stadium	8. Clemson	36	158,154	4,393
3. Plainsman Park Auburn	9. Texas A&M	39	155.772	3,994
 Dudy Noble Field Tony Gwynn Stadium 	10. Florida	41	153,904	3,753



	7	
7	L	7
~	•	

							×
Тор	20 All-Time Crowd	s (tickets sold)		Top 2	20 All-Time Crowds (a	ctual)	
1.	LSU	11,462	April 9, 2011	1.	LSU	11,103	April 9, 2011
2.	Arizona State	11,434	April 8, 2009	2.	Arizona State	11,014	April 8, 2009
3.	Mississippi State	11,194	April 16, 2011	3.	Mississippi State	10,784	April 16, 2011
4.	LSU	10,727	May 5, 2007	4.	LSU	10,581	May 5, 2007
5.	LSU	10,399	May 4, 2007	5.	LSU	10,147	May 4, 2007
6.	Ole Miss	10,213	May 21, 2011	6.	Ole Miss	10,084	May 21, 2011
7.	Ole Miss	10,031	May 18, 2007	7.	Florida State*	10,027	June 12, 2004
8.	Florida State*	10,027	June 12, 2004	8.	Ole Miss	9,812	May 18, 2007
9.	Florida	9,862	May 7, 2011	9.	LSU	9,712	April 8, 2011
10.	LSU	9,854	April 8, 2011	10.	Florida	9,603	May 7, 2011
11.	Vanderbilt	9,782	April 11, 2009	11.	Oklahoma State\$	9,572	June 2, 2007
12.	Ole Miss	9,733	May 19, 2007	12.	Ole Miss	9,508	May 19, 2007
13.	South Carolina	9,622	May 14, 2010	13.	Florida State*	9,338	June 11, 2004
14.	Oklahoma State\$	9,572	June 2, 2007	14.	Ole Miss	9,227	May 20, 2005
15.	Ole Miss	9,511	May 20, 2005	15.	South Carolina	9,217	May 14, 2010
16.	Kentucky	9,455	April 3, 2010	16.	LSU	9,203	May 6, 2007
17.	LSU	9,438	May 6, 2007		Vanderbilt	9,203	March 24, 2007
18.	Florida State*	9,338	June 11, 2004	18.	Vanderbilt	9,196	April 11, 2009
19.	Vanderbilt	9,326	March 24, 2007	19.	Kentucky	9,173	April 3, 2010
20.	Florida	9,286	May 6, 2011	20.	Vanderbilt	9,078	March 23, 2007
* - N	CAA Super Regional			* - N(CAA Super Regional		
\$-N	CAA Regional			\$ - N(CAA Regional		





TOP MOMENTS IN BAUM STADIUM HISTORY

The 2011 season marked the 15th anniversary of the opening of Baum Stadium. To celebrate the 15th anniversary of one of the best stadiums in college baseball, Razorback fans voted for the top 15 moments in Baum Stadium history. More than 4,000 votes were cast in the month of April online at ArkansasRazorbacks.com. The top 15 moments were revealed during home games in May culminating with the No. 1 moment in the regular season finale against Ole Miss. Baum Stadium opened for play on April 13, 1996 and has hosted more than 475 games in its first 15 years. The complete list of the top 15 moments in Baum Stadium history is below.

1. 2004 - Brady Toops hits a grand slam in the top of the ninth inning to beat Wichita State in the NCAA Fayetteville Regional. Arkansas went on to win the regional and advance to the College World Series.

2. 2004 - Arkansas sweeps Florida State in its first NCAA Super Regional to earn a trip to College World Series.

3. 2011 - James McCann hits a three-run walk off home run in the bottom of the ninth inning to lead Arkansas to a 4-3 win over LSU in front of a record crowd of 11,462 fans and a national television audience on ESPNU.

4. 2008 - Pinch hitter Jacob House hits a walk-off grand slam in the bottom of the ninth inning to give Arkansas a 12-11 win over No. 13 South Carolina at Baum Stadium. The Razorbacks went on to sweep the Gamecocks in the weekend series.

5. The late Larry Shank, Baum Stadium public address announcer, singing the national anthem on Sundays and "Take Me Out to the Ball Game" during the seventh-inning stretch.

6. 2010 - Down to his last strike, Collin Kuhn hits a ninth-inning grand slam to lead Arkansas to a 17-16 comeback win over Kentucky on Easter Sunday.

7. 2009 - In a regular-season battle of No. 1 teams, Arkansas wins two mid-week games against Arizona State in front of record-breaking crowds at Baum Stadium.

8. 2001 - Arkansas sweeps No. 1 LSU in a three-game series at Baum Stadium.

9. 1998 - Arkansas rallies from an 11-run deficit in its final at-bat for an improbable win over South Carolina during a snow storm at Baum Stadium.

10. 2002 - Arkansas defeats South Carolina 8-7 in the longest game in Baum Stadium history (15 innings).

11. 2009 - Arkansas pitchers strike out a school-record 18 Missouri State batters.

12. 2010 - Arkansas hits a school record nine home runs in an NCAA Fayetteville Regional win over Grambling State.

13. 2010 - Arkansas bats around twice in the first inning, scoring a school-record 14 runs (in one inning) on its way to a 32-8 win over Saint Louis.

14. 1999 - Arkansas hosts its first NCAA Regional at Baum Stadium, defeating Delaware in the opening round.

15. 1998 - Arkansas defeats Eastern Illinois, 16-0, to give Arkansas head coach Norm DeBriyn his 1,000th career win.



GEORGE COLE FIELD



Named for the late Razorback shortstop and athletics director, George Cole Field served as Arkansas' home field from 1975 until 1996.

With a capacity of 3,000, George Cole Field was located just north of John McDonnell Field.


When it opened in 1975, George Cole Field enabled the Razorbacks to leave the field at the Washington County Fairgrounds and move into an on-campus facility for the first time.

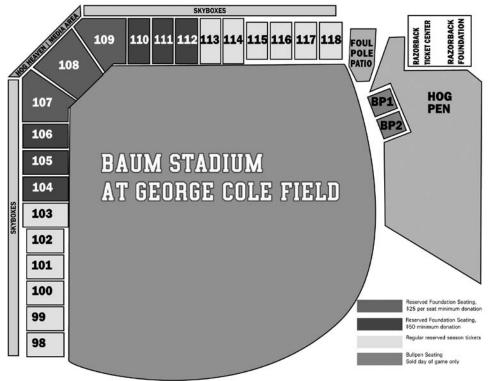
Setting the trend for Arkansas having the finest college baseball park in the nation, George Cole Field was one of the few with artificial turf.

Donations from former Razorbacks Tim Lollar, Johnny Ray and Kevin McReynolds and their agent, Tom Selakovich, provided for the installation of lights at George Cole Field in 1985. On March 22 of that season, the Hogs defeated Southwest Conference rival Texas 5-4 in the first night baseball game on the Arkansas campus. Later that season, George Cole Field played host to the Southwest Conference Tournament for the first time. Arkansas defeated Texas 10-6 in the championship game to win its first - and still only - conference tournament title. The SWC tourney came to Fayetteville again in 1988.

When the Razorbacks entered the Southeastern Conference in 1992, UA officials recognized the need to improve the school's baseball facility. While plans originally called for the improvement of George Cole Field, generous donations from the Willard and Pat Walker and Charlie Baum families, along with former Razorback Tom Pagnozzi, enabled the Hogs to scrap the renovation plans and start from scratch with an entirely new state-ofthe-art facility. During its 21 seasons, George Cole Field was home to a number of future major-leaguers, including Pagnozzi, Ray, McReynolds, Lollar, Les Lancaster and Jeff King.

Although the original George Cole Field played host to its last game on March 31, 1995, as South Carolina defeated Arkansas 13-2, the spirit endures in the official name of the Razorbacks' current facility: Baum Stadium at George Cole Field. A native of Bauxite, Ark., Cole served as athletics director from July 1, 1970, until his retirement on July 1, 1973. A former All-SWC quarterback for the Hogs, Cole scored a school-record 85 points as a senior in 1927. He began his administrative career at UA as a football line coach in 1936 and became an assistant athletics director under the legendary John Barnhill in 1957.





BAUM STADIUM SEATING & TICKET INFORMATION

Ticket Information	
Single Game Adult Tickets	\$10
General Admission	\$8
Season Tickets	\$190
Faculty, Staff, Youth and Senior	
Season Tickets	\$140

For more information regarding tickets contact the Razorback Ticket Office at 1-800-982-4647.

Priority seating (sections 107, 108, 109 and Hog Heaven in the upper level) are available through membership in the Razorback Foundation.

For more information contact the Razorback Foundation at 479-443-9000 or by email at gohogs@uark.edu.

For information on Baum Stadium skybox luxury suites call the Razorback Foundation.

The Foul Pole Patio is available to rent on a per-game basis. For more information contact the Razorback Sports Marketing Office at 479-575-3517.

2011 REVIEW

ABINERIO

2011 SEASON REVIEW



RAZORBACKS WIN FOURTH SEC WEST TITLE

Arkansas swept a doubleheader from Ole Miss on the final day of the regular season to clinch the SEC Western Division championship. However, entering the final day of the season, the Razorbacks weren't even assured a berth in the SEC Tournament. After winning the first game of the twinbill against the Rebels, Arkansas had to win game two to make the eight-team conference tournament. An Arkansas comeback win in the late innings combined with losses by Alabama, Auburn and Mississippi State not only put the Razorbacks in the tournament, but gave the team the division title. Arkansas' SEC West crown was the program's fourth and its first since the 2007 season.



Dominic Ficociello tags out Ole Miss' Austin Anderson to clinch the SEC West for the Razorbacks.

ARKANSAS EXTENDS NCAA TOURNAMENT STREAK TO 10

The Razorbacks extended their streak of NCAA Tournament appearances to 10 after being selected for the Tempe Regional hosted by Arizona State. After dropping the regional opener to Charlotte, Arkansas responded by winning their next two games, defeating New Mexico and downing Charlotte to advance to the regional championship game against host Arizona State. The Razorbacks' season came to an end with a loss to the Sun Devils. DJ Baxendale, Jarrod McKinney and Ryne Stanek were each named to the regional all-tournament team. Baxendale picked up a win in the elimination game against New Mexico, throwing eight shutout innings, scattering four hits and striking out seven. McKinney was one of the top offensive perfomers of the regional for Arkansas. McKinney went 8-for-15 (.533) at the plate with two RBI, three doubles, a triple and three runs scored. He had at least one hit in each game of the regional and had three multi-hit games. Stanek pitched Arkansas into the regional championship game by throwing the first complete game of his collegiate career in the win against Charlotte. Stanek allowed three runs, just two earned, on six hits while tying a career-high with six strikeouts.

THREE RAZORBACKS NAMED FRESHMAN ALL AMERICANS

Arkansas freshmen Barrett Astin, Dominic Ficociello and Nolan Sanburn were recognized for their stellar rookie seasons by being named freshman All-Amer-

icans. Astin was recognized by *Collegiate* **Baseball** and the National Collegiate Baseball Writers Association, while Ficociello was selected by Baseball America, Collegiate Baseball, the NCBWA and Perfect Game. Sanburn was named a freshman All-American by Collegiate Baseball. Astin appeared in a team-high 27 games, 24 in relief, in 2011 and finished with a 5-2 record and a 2.72 ERA. Astin played a major role in Arkansas winning the SEC West as he picked up the save in the first game of the doubleheader against Ole Miss and earned the win in the nightcap. Ficociello was one of the top freshman hitters in college baseball last season. The rookie infielder led the Razorbacks with a .335 batting average and 50 RBI. Ficociello also led the team with 75 hits, tying the Ar-



Barrett Astin was named a freshman All-American after finishing his rookie season with a 5-2 record and a 2.72 ERA.

kansas freshman single-season record. Sanburn served as the Arkansas closer for much of his freshman season. Sanburn, who was named to the midseason watch list for the NCBWA Stopper of the Year Award, pitched in 24 games and had a team-leading eight saves with a 2-4 record and a 3.62 ERA.

BAXENDALE ENJOYS BREAKOUT SEASON

DJ Baxendale developed into one of the top pitchers in college baseball in 2011. A native of Jacksonville, Ark., Baxendale finished his sophomore season with a 10-2 record, three saves and a 1.58 ERA in 19 appearances, including 12 starts. A semifinalist for the Golden Spikes Award and second-team All-SEC selection, Baxendale ranked 10th nationally in ERA. Baxendale became the first Razorback to record double-digit wins in a season since Nick Schmidt in 2007 and posted the fifth-lowest ERA in program history. Baxendale saved some of his best outings for the best teams in the country. Baxendale picked up wins against the eventual national champion South Carolina, national runner up Florida and College World Series participant Vanderbilt. Not only did he beat those top teams, but he also beat them with their best pitcher on the mound. Baxendale bested staff aces Sonny Gray of Vanderbilt (12-4, 2.43), Hudson Randall of Florida (11-3, 2.17) and Michael Roth of South Carolina (14-3, 1.06).



DJ Baxendale became the first Razorback pitcher to finish a season with double-digit wins since Nick Schmidt in 2007.

SPEED RACERS

With home run numbers down throughout college baseball last season, Arkansas turned to another offensive weapon – the stolen base. The Razorbacks finished the season with 122 stolen bases in 149 attempts, leading the SEC and ranking sixth in the country. UA's stolen base total ranked as the sixth highest in school history and the most since the 1999 season when Arkansas swiped 136 stolen bases. Five Razorback players had double-digit stolen base totals, led by Tim Carver, who stole 24 bases. Collin Kuhn added 22 stolen bases, while Bo Bigham had 17 pilfers. Matt Reynolds added 16 stolen bases and James McCann contributed 11.

PUTTING UP ZEROS

Comprised of mostly freshmen and sophomores, the Arkansas pitching staff was one of the top units in college baseball last season. The Razorback pitching staff compiled a 3.20 ERA, which ranked 27th in the country. The team's 3.20 ERA was the eighth-best in school history and the best overall ERA since the 1982 team posted a 3.00 ERA. Arkansas finished the season 14th in hits allowed per nine innings, only surrendering 7.86 hits per game. Leading the UA pitching staff last season was the bullpen, which finished the season with a 20-8 record, a 2.51 ERA and a single-season school record 20 saves. The Arkansas bullpen accounted for 10 of the team's 15 wins in SEC play and also added seven saves in league competition.



2011 SEASON REVIEW

FANS CONTINUE TO PACK BAUM STADIUM

For the seventh straight year, Arkansas finished in the top five nationally in attendance, ranking third in the country with an average attendance of 7,932 fans per game. Arkansas drew at least 8,000 fans for 10 home games and had three crowds of more than 10,000 fans. Arkansas had six of the 20 largest crowds in school history in terms of tickets sold last season, including a new single-game attendance record on April 9, 2011, when 11,103 fans saw Arkansas defeate LSU 4-3 on James McCann's walk-off three-run homer in the bottom of the ninth.




Arkansas set a new single-game attendance record on April 9, 2011, when 11,103 fans saw the Razorbacks defeat LSU 4-3.

RAZORBACKS WELL REPRESENTED ON USA BASEBALL COLLEGIATE NATIONAL TEAM

The Arkansas Razorback baseball team was well represented on this summer's USA Baseball Collegiate National Team. DJ Baxendale, Dominic Fico-

ciello, Matt Reynolds and Ryne Stanek each played for the team, while Arkansas head coach Dave Van Horn served as an assistant coach for the squad. Team USA finished the summer with an 11-2-1 record with the Razorbacks playing an integral part in the team's success. Baxendale started three games for Team USA and compiled an 0-1 record with a 3.38 ERA. Baxendale struck out 12 batters in 13.1 innings and held opposing hitters to a .245 batting average. Ficociello finished the summer with a .283 batting average with nine RBI, seven runs scored and five stolen bases. Ficociello closed the summer on an eight-game hitting streak and had several key hits in Team USA's series victory against Japan. Reynolds joined



Matt Reynolds played in six games and made five starts for Team USA last summer.

Team USA for the final seven games of the team's schedule and played in six games, including five starts, and had a .227 batting average with two RBI and three stolen bases. Stanek was with Team USA for the early part of the team's schedule and appeared in two games, with one start, and had a 1-0 record with a 1.00 ERA. Stanek struck out 12 in nine innings of work.

MCCANN NAMED SEC SCHOLAR-ATHLETE OF THE YEAR

James McCann was recognized for his work in the classroom by the SEC coaches by being named the league's Scholar-Athlete of the Year. McCann became the second Razorback to earn the honor, joining Brady Toops, who received the award in 2004. Through the 2011 spring semester, McCann had a 3.97 cumulative GPA while pursuing a degree in communication. On the field, McCann finished his junior season with a .306 batting average, six homers and 38 RBI. A semifinalist for the Johnny Bench Award, McCann committed just four errors last season and threw out 20 would-be base stealers.

BAXENDALE, FICOCIELLO EARN ALL-SEC HONORS

Arkansas pitcher DJ Baxendale and infielder Dominic Ficociello each earned All-SEC honors, as voted on by the league coaches. Baxendale was named second-team All-SEC, while Ficociello was selected for the All-SEC Freshman Team and the All-SEC Defensive Team. Ficociello became the first Arkansas freshman to be selected to the All-SEC Freshman Team since Dallas Keuchel in 2007 and the first Razorback player to be picked for the SEC All-Defensive Team since the league started naming the team in 2008.

BAXENDALE SELECTED TO SEC COMMUNITY SERVICE TEAM

DJ Baxendale was recognized for his work off the baseball field by being named to the SEC Baseball Community Service Team. A member of the Arkansas Student Athlete Advisory Committee, Baxendale has been actively involved in community service efforts with the baseball team. Baxendale has volunteered his time with community service projects such as the Sweat Hawgs program, the Book Hogs Read to Win program and the SEC Together We CAN food drive. Baxendale has also volunteered time with Big Brothers and Big Sisters.

SIX PLAYERS SELECTED IN 2011 MLB DRAFT

Arkansas had six players selected in the 2011 Major League Baseball First-Year Player Draft. Catcher James McCann was the first Arkansas player

taken as he was drafted in the second round (76th overall) by the Detroit Tigers. Outfielder Collin Kuhn was picked in the 17th round (531st overall) by the Chicago White Sox, while left-handed pitcher Trent Daniel was a 23rd round (707th overall) selection of the Detroit Tigers. Infielder/outfielder Kyle Robinson was the fourth Arkansas player selected, going in the 28th round (861st overall) to the Chicago White Sox. Outfielder Jarrod McKinney was drafted in the 31st round (940th overall) by the Houston Astros, while lefthanded pitcher Geoffrey Davenport was a 43rd round (1298th overall) selection of the Cleveland Indians.



Collin Kuhn was drafted in the 17th round of the 2011 MLB Draft by the Chicago White Sox.

OVERALL STATS

2011 RECORD: 40-22 • HOME: 24-7 • AWAY: 11-12 • NEUTRAL: 5-3 • SEC: 15-15 • NCAA TOURNAMENT: 2-2

Individual Hitting

	vidual intening																									
#	Player	AVG	GP	GS	AB	R	H	2B	3B	HR	RBI	TB	SLG%	BB	HBP	SO	GDP	0B%	SF	SH	SB	ATT	PO	Α	E	FLD%
20	Dominic Ficociello	.335	61	59	224	29	75	15	1	4	50	104	.464	6	7	45	4	.364	5	5	5	6	342	55	13	.968
27	James McCann	.306	61	59	209	35	64	14	1	6	38	98	.469	24	5	26	3	.388	2	6	11	17	428	44	4	.992
14	Jarrod McKinney	.301	54	50	166	24	50	10	3	2	20	72	.434	20	8	41	0	.398	2	6	8	10	77	1	4	.951
12	Bo Bigham	.291	61	59	237	41	69	7	3	2	20	88	.371	18	5	37	2	.354	0	5	17	22	109	147	12	.955
28	Kyle Robinson	.286	60	56	213	38	61	9	4	10	49	108	.507	22	4	47	5	.358	4	2	9	10	126	10	7	.951
25	Collin Kuhn	.282	56	55	206	44	58	13	2	7	41	96	.466	16	16	55	2	.370	5	3	22	24	141	6	0	1.000
5	Matt Reynolds	.243	59	59	202	36	49	11	1	3	22	71	.351	32	7	42	4	.359	4	8	16	18	46	117	14	.921
18	Tim Carver	.232	57	54	177	30	41	4	0	1	13	48	.271	16	4	19	5	.305	3	7	24	29	78	146	10	.957
21	Kyle Atkins	.286	20	5	21	10	6	0	0	0	1	6	.286	3	1	11	0	.400	0	0	3	4	10	0	0	1.000
11	Franco Broyles	.242	12	10	33	1	8	0	0	0	6	8	.242	1	0	12	0	.257	1	0	0	0	0	0	0	.000
16	Sam Bates	.237	25	19	59	3	14	6	0	0	7	20	.339	10	0	21	0	.343	1	0	1	1	0	0	0	.000
1	Matt Vinson	.221	27	22	77	9	17	5	1	2	8	30	.390	9	0	29	1	.302	0	2	2	2	34	0	1	.971
4	Jacob Morris	.194	23	18	67	14	13	4	0	0	5	17	.254	11	2	26	0	.325	0	2	2	2	52	1	0	1.000
19	Jake Wise	.163	21	11	43	3	7	0	0	1	5	10	.233	2	0	8	1	.200	0	3	0	1	58	7	0	1.000
26	Jacob Rice	.152	21	12	46	4	7	1	0	0	3	8	.174	3	0	10	0	.204	0	6	2	3	13	0	0	1.000
29	Eric Fisher	.143	18	10	35	3	5	1	0	0	5	6	.171	5	0	12	0	.238	2	1	0	0	83	2	2	.977
	Totals	.270	62	62	2015	324	544	100	16	38	293	790	.392	198	59	441	27	.348	29	56	122	149	1628	642	76	.968
	Opponents	.239	62	62	1983	222	474	57	5	27	201	622	.314	204	57	447	48	.326	11	61	48	76	1583	573	78	.965

LOB - Team (450), Opp (468). DPs turned - Team (52), Opp (41). Cl - Team (2), McCann, J. 2. IBB - Team (4), McCann, J. 2, Reynolds, M. 1, Bates, S. 1, Opp (3). Picked off - Carver, T. 3, Kuhn, C. 2, McCann, J. 1, Robinson, K. 1, McKinney, J. 1.

Individual Pitching

#	Player	ERA	W	L	APP	GS	CG	SHO	CBO	SV	IP	н	R	ER	BB	SO	2B	3B	HR	AB	B/Avg	WP	HBP	BK	SFA	SHA
24	DJ Baxendale	1.58	10	2	19	12	1	0	3	3	85.1	69	19	15	21	77	9	0	2	302	.228	1	8	0	1	10
51	Cade Lynch	3.11	4	4	20	10	0	0	1	1	63.2	55	24	22	27	63	7	1	5	232	.237	1	15	0	1	8
30	Brandon Moore	3.45	4	1	17	11	0	0	2	0	70.1	73	30	27	20	38	4	0	3	260	.281	1	8	0	2	8
32	Randall Fant	3.89	3	5	20	11	0	0	2	0	69.1	67	33	30	15	35	12	1	3	257	.261	4	9	3	1	10
55	Ryne Stanek	3.94	4	2	15	12	1	0	0	1	64.0	50	32	28	26	41	7	0	6	235	.213	3	4	0	2	7
34	Colby Suggs	0.90	2	1	12	0	0	0	1	0	20.0	8	5	2	17	22	2	0	0	71	.113	5	0	0	0	0
17	Barrett Astin	2.72	5	2	27	3	0	0	3	3	59.2	57	21	18	20	57	7	1	4	222	.257	1	4	2	1	3
37	Trent Daniel	2.91	2	0	26	0	0	0	4	4	43.1	28	17	14	22	48	2	0	1	152	.184	3	3	0	1	5
15	Nolan Sanburn	3.62	2	4	24	0	0	0	2	8	32.1	28	13	13	15	35	1	1	2	117	.239	3	4	1	0	7
47	Geoffrey Davenport	4.95	3	1	6	3	0	0	0	0	20.0	18	11	11	7	22	4	0	1	74	.243	2	0	0	0	2
48	Zack Hall	5.19	0	0	7	0	0	0	1	0	8.2	9	7	5	8	3	1	1	0	33	.273	1	0	0	0	1
36	Jeff Harvill	6.35	1	0	6	0	0	0	0	0	5.2	8	4	4	4	6	0	0	0	23	.348	1	2	0	2	0
40	Ben Hays	99.00	0	0	1	0	0	0	0	0	0.1	4	6	5	2	0	1	0	0	5	.800	2	0	0	0	0
	Totals	3.20	40	22	62	62	2	6	6	20	542.2	474	222	193	204	447	57	5	27	1983	.239	28	57	6	11	61
_	Opponents	4.78	22	40	62	62	4	1	1	13	527.2	544	324	280	198	441	100	16	38	2015	.270	36	59	9	29	56

PB - Team (2), McCann, J. 2, Opp (10). Pickoffs - Team (16), Baxendale, DJ 3, Fant, R. 3, Moore, B. 3, Lynch, C. 2, McCann, J. 2, Daniel, T. 1, Sanburn, N. 1, Astin, B. 1, Opp (8). SBA/ATT - McCann, J. (38-58), Stanek, R. (10-12), Baxendale, DJ (6-11), Lynch, C. (5-11), Moore, B. (7-11), Wise, J. (10-10), Fant, R. (5-9), Astin, B. (6-8), Davenport, G (3-4), Harvill, J. (3-3), Sanburn, N. (1-3), Suggs, C. (2-2), Daniel, T. (0-2).

Position Player Fie	lding										
Player	C	PO	Α	Ε	FLD%	DPs	SBA	CSB	SBA%	PB	CI
Collin Kuhn	147	141	6	0	1.000	2	0	0	-	0	0
Jake Wise	65	58	7	0	1.000	1	10	0	1.000	0	0
Jacob Morris	53	52	1	0	1.000	0	0	0	-	0	0
Jacob Rice	13	13	0	0	1.000	0	0	0		0	0
Kyle Atkins	10	10	0	0	1.000	0	0	0	-	0	0
James McCann	476	428	44	4	.992	4	38	20	.655	2	2
Eric Fisher	87	83	2	2	.977	9	0	0		0	0
Matt Vinson	35	34	0	1	.971	0	0	0	-	0	0
Dominic Ficociello	410	342	55	13	.968	33	0	0	-	0	0
Tim Carver	234	78	146	10	.957	31	0	0		0	0
Bo Bigham	268	109	147	12	.955	34	0	0	-	0	0
Jarrod McKinney	82	77	1	4	.951	0	0	0		0	0
Kyle Robinson	143	126	10	7	.951	5	0	0	-	0	0
Matt Reynolds	177	46	117	14	.921	12	0	0		0	0
Sam Bates	0	0	0	0	.000	0	0	0	-	0	0
Franco Broyles	0	0	0	0	.000	0	0	0		0	0

Pitcher Fielding											
Player	C	PO	A	E	FLD%	DPs	SBA	CSB	SBA%	PB	CI
Brandon Moore	23	4	19	0	1.000	1	7	4	.636	0	0
Barrett Astin	19	2	17	0	1.000	2	6	2	.750	0	0
Randall Fant	16	5	11	0	1.000	1	5	4	.556	0	0
Nolan Sanburn	13	3	10	0	1.000	0	1	2	.333	0	0
Trent Daniel	8	1	7	0	1.000	0	0	2	.000	0	0
Geoffrey Davenport	4	1	3	0	1.000	0	3	1	.750	0	0
Colby Suggs	3	1	2	0	1.000	0	2	0	1.000	0	0
Jeff Harvill	2	0	2	0	1.000	0	3	0	1.000	0	0
Zack Hall	1	0	1	0	1.000	0	0	0		0	0
DJ Baxendale	23	7	14	2	.913	0	6	5	.545	0	0
Ryne Stanek	19	5	12	2	.895	1	10	2	.833	0	0
Cade Lynch	14	2	8	4	.714	0	5	6	.455	0	0
Ben Hays	1	0	0	1	.000	0	0	0	-	0	0
Totals	2346	1628	642	76	.968	52	48	28	.632	2	2
Opponents	2234	1583	573	78	.965	41	122	27	.819	10	0

Hitting minimums - 1 Games, 2.5 AB/Game Pitching minimums - 1 Games, 20% of Games, 1.0 IP/Game



2011 SEC RECORD: 15-15 • HOME: 10-5 • AWAY: 5-10

Individual	Hitting
muiviuuuu	mung

mu	ividual mitting																									
#	Player	AVG	GP	GS	AB	R	H	2B	3B	HR	RBI	TB	SLG%	BB	HBP	SO	GDP	OB%	SF	SH	SB	ATT	PO	A	E	FLD%
12	Bo Bigham	.319	29	29	119	15	38	5	2	0	6	47	.395	3	2	20	2	.347	0	2	10	12	55	66	8	.938
20	Dominic Ficociello	.314	29	29	105	11	33	3	0	2	18	42	.400	3	2	24	0	.339	2	4	3	4	205	20	4	.983
14	Jarrod McKinney	.304	26	26	79	10	24	2	1	1	9	31	.392	9	4	14	0	.398	1	5	4	5	43	1	3	.936
25	Collin Kuhn	.275	29	29	109	18	30	7	1	5	20	54	.495	5	6	28	1	.333	3	2	9	9	78	5	0	1.000
27	James McCann	.267	30	30	105	15	28	4	1	4	15	46	.438	11	2	18	2	.345	1	2	5	9	196	25	3	.987
18	Tim Carver	.258	29	29	93	15	24	3	0	1	8	30	.323	6	2	7	1	.314	1	3	10	12	42	78	6	.952
5	Matt Reynolds	.204	29	29	98	10	20	3	1	1	6	28	.286	18	1	23	2	.328	2	3	5	7	28	53	9	.900
28	Kyle Robinson	.175	30	28	103	8	18	4	0	2	14	28	.272	14	0	29	1	.269	2	1	3	3	45	1	3	.939
21	Kyle Atkins	.500	11	1	4	5	2	0	0	0	0	2	.500	1	0	2	0	.600	0	0	2	3	0	0	0	.000
16	Sam Bates	.263	16	12	38	1	10	5	0	0	4	15	.395	6	0	16	0	.364	0	0	1	1	0	0	0	.000
1	Matt Vinson	.263	8	5	19	1	5	1	0	1	1	9	.474	3	0	9	0	.364	0	1	0	0	18	0	0	1.000
11	Franco Broyles	.235	6	6	17	0	4	0	0	0	3	4	.235	0	0	9	0	.235	0	0	0	0	0	0	0	.000
26	Jacob Rice	.125	12	7	24	2	3	1	0	0	1	4	.167	2	0	3	0	.192	0	5	0	1	9	0	0	1.000
4	Jacob Morris	.118	7	5	17	1	2	1	0	0	1	3	.176	1	0	8	0	.167	0	2	1	1	13	0	0	1.000
29	Eric Fisher	.100	5	2	10	0	1	0	0	0	1	1	.100	0	0	2	0	.100	0	0	0	0	21	0	0	1.000
19	Jake Wise	.077	6	3	13	1	1	0	0	1	3	4	.308	1	0	3	1	.143	0	2	0	0	0	0	0	.000
Tot	als	.255	30	30	953	113	243	39	6	18	110	348	.365	83	19	215	10	.323	12	32	53	67	768	295	40	.964
Opp	onents	.256	30	30	945	111	242	28	3	15	98	321	.340	89	36	193	20	.341	5	37	20	37	767	273	33	.969

LOB - Team (219), Opp (235). DPs turned - Team (22), Opp (17). CI - Team (2), McCann, J. 2. IBB - Team (4), McCann, J. 2, Bates, S. 1, Reynolds, M. 1, Opp (2). Picked off - McKinney, J. 1, Robinson, K. 1.

Individual Pitching

# Player	E	RA	W	L	APP	GS	CG	SHO	CBO	SV	IP	Н	R	ER	BB	SO	2B	3B	HR	AB	B/Avg	WP	HBP	BK	SFA	SHA
24 DJ Baxe	endale 2	2.25	4	2	10	8	1	0	1	1	52.0	48	17	13	13	45	6	0	2	191	.251	1	5	0	1	7
32 Randall	Fant 3	8.50	2	2	11	9	0	0	1	0	54.0	50	22	21	11	25	9	1	2	199	.251	3	6	1	0	6
51 Cade Ly	nch 3	3.51	2	3	10	6	0	0	0	0	33.1	28	15	13	14	28	2	1	3	121	.231	1	10	0	0	6
34 Colby Si	uggs O	00.0	0	0	3	0	0	0	0	0	3.0	0	0	0	1	2	0	0	0	11	.000	0	0	0	0	0
36 Jeff Har	vill 0	00.00	0	0	3	0	0	0	0	0	3.0	1	0	0	2	2	0	0	0	8	.125	0	1	0	2	0
37 Trent Da	aniel 1	.53	2	0	14	0	0	0	1	1	29.1	17	7	5	10	25	2	0	1	101	.168	1	3	0	0	4
17 Barrett	Astin 2	2.43	3	1	14	1	0	0	2	2	29.2	30	11	8	8	33	4	0	2	113	.265	1	4	1	0	0
48 Zack Ha	II 5	i.40	0	0	1	0	0	0	0	0	1.2	0	1	1	3	0	0	0	0	4	.000	0	0	0	0	1
30 Brandon	Moore 5	i.62	0	1	7	4	0	0	0	0	24.0	35	16	15	9	14	2	0	2	97	.361	0	3	0	2	3
15 Nolan S	anburn 6	6.50	2	4	12	0	0	0	1	3	18.0	22	13	13	11	15	1	1	2	67	.328	0	3	1	0	7
55 Ryne St	anek 7	.88	0	2	4	2	0	0	0	0	8.0	11	9	7	7	4	2	0	1	33	.333	1	1	0	0	3
Totals	3	.34	15	15	30	30	1	2	2	7	256.0	242	111	95	89	193	28	3	15	945	.256	8	36	3	5	37
Opponents	3	.52	15	15	30	30	4	1	1	9	255.2	243	113	100	83	215	39	6	18	953	.255	15	19	2	12	32

PB - Team (1), McCann, J. 1, Opp (4). Pickoffs - Team (9), Fant, R. 3, McCann, J. 2, Baxendale, DJ 1, Daniel, T. 1, Lynch, C. 1, Astin, B. 1, Opp (2). SBA/ATT - McCann, J. (20-31), Fant, R. (4-8), Baxendale, DJ (5-8), Lynch, C. (2-6), Astin, B. (3-4), Harvill, J. (3-3), Moore, B. (2-3), Daniel, T. (0-2), Sanburn, N. (0-2), Stanek, R. (1-1).

Position Player Field	ing										
Player	C	PO	Α	Ε	FLD%	DPs	SBA	CSB	SBA%	PB	CI
Collin Kuhn	83	78	5	0	1.000	2	0	0	-	0	0
Eric Fisher	21	21	0	0	1.000	2	0	0		0	0
Matt Vinson	18	18	0	0	1.000	0	0	0	•	0	0
Jacob Morris	13	13	0	0	1.000	0	0	0		0	0
Jacob Rice	9	9	0	0	1.000	0	0	0		0	0
James McCann	224	196	25	3	.987	1	20	11	.645	1	2
Dominic Ficociello	229	205	20	4	.983	17	0	0	-	0	0
Tim Carver	126	42	78	6	.952	14	0	0	•	0	0
Kyle Robinson	49	45	1	3	.939	1	0	0		0	0
Bo Bigham	129	55	66	8	.938	12	0	0	-	0	0
Jarrod McKinney	47	43	1	3	.936	0	0	0	•	0	0
Matt Reynolds	90	28	53	9	.900	5	0	0	-	0	0
Sam Bates	0	0	0	0	.000	0	0	0	•	0	0
Franco Broyles	0	0	0	0	.000	0	0	0		0	0
Kyle Atkins	0	0	0	0	.000	0	0	0		0	0
Jake Wise	0	0	0	0	.000	0	0	0	-	0	0

Pitcher Fielding											
Player	C	PO	A	Ε	FLD%	DPs	SBA	CSB	SBA%	PB	CI
Randall Fant	12	4	8	0	1.000	1	4	4	.500	0	0
Nolan Sanburn	8	2	6	0	1.000	0	0	2	.000	0	0
Barrett Astin	7	2	5	0	1.000	2	3	1	.750	0	0
Trent Daniel	6	0	6	0	1.000	0	0	2	.000	0	0
Brandon Moore	5	2	3	0	1.000	0	2	1	.667	0	0
Jeff Harvill	1	0	1	0	1.000	0	3	0	1.000	0	0
DJ Baxendale	14	4	9	1	.929	0	5	3	.625	0	0
Cade Lynch	9	1	6	2	.778	0	2	4	.333	0	0
Ryne Stanek	3	0	2	1	.667	0	1	0	1.000	0	0
Zack Hall	0	0	0	0	.000	0	0	0	-	0	0
Colby Suggs	0	0	0	0	.000	0	0	0		0	0
Totals	1103	768	295	40	.964	22	20	17	.541	1	2
Opponents	1073	767	273	33	.969	17	53	14	.791	4	0

Hitting minimums - 1 Games 2.5 AB/Game

Pitching minimums - 1 Games 20% of Games 1.0 IP/Game

RESULTS



2011 RECORD: 40-22 • HOME: 24-7 • AWAY: 11-12 • NEUTRAL: 5-3 • SEC: 15-15 • NCAA TOURNAMENT: 2-2

Game date	Opposing team	Score	R-H-E	R-H-E	Inns	Overall	SEC	Pitcher of record	Attend	Time
Feb. 18, 2011	DELAWARE STATE	W, 5-0	5-8-0	0-7-2	9	1-0	0-0	Baxendale (1-0)	8,602	2:35
Feb. 19, 2011	DELAWARE STATE	W, 9-2	9-11-1	2-3-4	9	2-0	0-0	Davenport (1-0)	8,536	2:35
Feb. 20, 2011	DELAWARE STATE	W, 10-0	10-13-2	0-3-2	9	3-0	0-0	Moore (1-0)	7,188	2:27
Feb. 25, 2011	UTAH	W, 3-2	3-5-1	2-6-2	9	4-0	0-0	Baxendale (2-0)	6,614	2:31
Feb. 26, 2011	UTAH	W, 5-4	5-9-2	4-9-1	9	5-0	0-0	Astin (1-0)	7,866	2:49
Feb. 27, 2011	UTAH	W, 10-1	10-9-0	1-5-2	9	6-0	0-0	Moore (2-0)	7,010	2:29
March 1, 2011	MCNEESE STATE	L, 6-8	6-9-0	8-11-1	9	6-1	0-0	Davenport (1-1)	6,608	2:37
March 2, 2011	MCNEESE STATE	W, 8-3	8-12-1	3-8-0	9	7-1	0-0	Lynch (1-0)	6,740	2:48
March 4, 2011	WISCONSIN-MILWAUKEE	W, 15-6	15-15-1	6-9-2	9	8-1	0-0	Astin (2-0)	6,752	2:48
March 5, 2011	WISCONSIN-MILWAUKEE	W, 13-9	13-12-6	9-12-3	9	9-1	0-0	Baxendale (3-0)	6,607	2:36
March 6, 2011	WISCONSIN-MILWAUKEE	W, 7-3	7-6-2	3-10-1	9	10-1	0-0	Davenport (2-1)	6,861	2:31
March 10, 2011	at San Diego State	W, 12-4	12-14-0	4-7-4	9	11-1	0-0	Davenport (3-1)	334	3:09
March 11, 2011	at San Diego State	W, 11-6	11-16-1	6-10-2	9	12-1	0-0	Baxendale (4-0)	420	3:28
March 12, 2011	at San Diego State	L, 2-3	2-8-1	3-9-2	9	12-2	0-0	Fant (0-1)	590	2:27
March 13, 2011	at San Diego State	W, 5-2	5-4-0	2-4-1	9	13-2	0-0	Lynch (2-0)	535	2:31
March 15, 2011	KANSAS	W, 4-2	4-8-2	2-5-0	9	14-2	0-0	Stanek (1-0)	6,910	2:10
March 18, 2011	at Auburn*	W, 6-5	6-12-1	5-10-1	(11)	15-2	1-0	Sanburn (1-0)	2,888	2:58
March 19, 2011	at Auburn*	L, 5-9	5-10-1	9-9-0	9	15-3	1.1	Moore (2-1)	3,192	2:36
March 20, 2011	at Auburn*	L, 7-8	7-11-0	8-12-2	9	15-4	1-2	Sanburn (1-1)	2,939	2:55
March 22, 2011	vs. Memphis#	W, 7-2	2-6-0	7-7-0	9	16-4	1-2	Fant (1-1)	10,062	2:32
March 23, 2011	at Memphis	W, 7-2 W, 7-3	7-5-3	3-8-2	9	17-4	1-2	Harvill (1-0)	5,127	3:25
March 25, 2011 March 25, 2011	#2 VANDERBILT*	W, 2-1	2-6-2	1-6-0	9	18-4	2-2	Baxendale (5-0)	7,937	2:32
March 26, 2011	#2 VANDERBILT*	L, 1-4	1.2.4	4-9-2	9	18-5	2-3	Astin (2-1)	7,933	2:32
March 27, 2011	#2 VANDERBILT*	L, 1-4 L, 1-2	1.7.3	2-6-1	9	18-6	2-3		6,634	2:20
		L, 1-2 L, 3-5	3-8-3	5-10-0	9	18-7	2-4	Fant (1-2) Lynch (2-1)	3,977	2:35
April 1, 2011	at #25 Alabama*					18-8	2-5			
April 2, 2011	at #25 Alabama*	L, 3-5	3-8-3	5-6-0	9			Baxendale (5-1)	4,877	2:24
April 3, 2011	at #25 Alabama*	W, 4-3	4-10-2	3-3-1	9	19-8	3-6	Daniel (1-0)	4,051	2:19
April 6, 2011	TEXAS STATE	W, 6-5	6-13-2	5-8-0	9	20-8	3-6	Suggs (1-0)	7,337	3:11
April 8, 2011	#17 LSU*	W, 2-0	2-6-0	0-10-2	9	21-8	4-6	Astin (3-1)	9,854	2:42
April 9, 2011	#17 LSU*	W, 4-3	4-8-1	3-4-3	9	22-8	5-6	Sanburn (2-1)	11,462	2:58
April 10, 2011	#17 LSU*	W, 5-4	5-6-0	4-7-2	9	23-8	6-6	Lynch (3-1)	8,116	2:52
April 12, 2011	at Missouri State	W, 2-1	2-8-0	1-6-1	9	24-8	6-6	Stanek (2-0)	1,208	2:19
April 15, 2011	MISSISSIPPI STATE*	W, 6-5	6-11-0	5-10-1	9	25-8	7-6	Lynch (4-1)	7,434	2:32
April 16, 2011	MISSISSIPPI STATE*	W, 6-1	6-11-1	1-9-0	9	26-8	8-6	Astin (4-1)	11,194	2:45
April 17, 2011	MISSISSIPPI STATE*	L, 3-5	3-8-1	5-7-0	9	26-9	8-7	Stanek (2-1)	8,373	2:58
April 19, 2011	at Oral Roberts	W, 6-5	6-7-0	5-7-1	9	27-9	8-7	Suggs (2-0)	2,104	2:46
April 23, 2011	at Kentucky*	L, 2-3	2-3-1	3-12-3	9	27-10	8-8	Sanburn (2-2)	1,585	2:41
April 23, 2011	at Kentucky*	L, 1-3	1-5-0	3-5-0	9	27-11	8-9	Lynch (4-2)	1,727	2:40
April 24, 2011	at Kentucky*	W, 5-1	5-9-1	1-8-0	6	28-11	9-9	Daniel (2-0)	1,727	1:54
April 29, 2011	at Georgia*	W, 10-4	10-15-2	4-9-1	9	29-11	10-9	Baxendale (6-1)	1,907	2:41
April 30, 2011	at Georgia*	L, 0-3	0-5-0	3-8-1	9	29-12	10-10	Fant (1-3)	2,156	2:19
May 1, 2011	at Georgia*	L, 5-6	5-10-0	6-9-2	9	29-13	10-11	Sanburn (2-3)	2,255	3:22
May 3, 2011	SE MISSOURI STATE	W, 10-0	10-14-0	0-7-1	9	30-13	10-11	Moore (3-1)	6,247	2:53
May 4, 2011	SE MISSOURI STATE	L, 5-6	5-7-0	6-9-2	9	30-14	10-11	Suggs (2-1)	6,394	3:27
May 5, 2011	#5 FLORIDA*	W, 4-3	4-6-1	3-7-0	9	31-14	11-11	Baxendale (7-1)	7,120	2:10
May 6, 2011	#5 FLORIDA*	W, 5-3	5-9-1	3-7-1	9	32-14	12-11	Fant (2-3)	9,286	2:37
May 7, 2011	#5 FLORIDA*	L, 3-5	3-6-2	5-9-2	9	32-15	12-12	Sanburn (2-4)	9,862	2:38
May 13, 2011	at #4 South Carolina*	W, 6-2	6-14-4	2-7-5	9	33-15	13-12	Baxendale (8-1)	7,672	3:16
May 14, 2011	at #4 South Carolina*	L, 5-6	5-12-2	6-12-2	9	33-16	13-13	Stanek (2-2)	7,765	3:14
May 15, 2011	at #4 South Carolina*	L, 1.7	1-7-1	7-14-0	9	33-17	13-14	Lynch (4-3)	8,142	2:51
May 17, 2011	UT MARTIN	W, 6-2	6-8-1	2-6-0	9	34-17	13-14	Moore (4-1)	6,680	2:25
May 19, 2011	OLE MISS*	L, 1-2	1-6-0	2.7.0	9	34-18	13-15	Baxendale (8-2)	7,324	2:21
May 21, 2011	OLE MISS*	W, 2·0	2-6-0	0-4-0	7	35-18	14-15	Fant (3-3)	10,213	1:47
May 21, 2011	OLE MISS*	W, 5-3	5-6-3	3-6-2	7	36-18	15-15	Astin (5-1)	10,213	2:53
May 25, 2011	vs. Alabama!	L, 4-7	4-7-2	7-11-2	9	36-19	15-15	Fant (3-4)	8,392	2:26
May 26, 2011 May 26, 2011	vs. Mississippi State!	W, 7-2	7.14.1	2-8-2	9	37-19	15-15	Baxendale (9-2)	4,570	2:45
May 20, 2011 May 27, 2011	vs. Alabama!	W, 7-2 W, 4-1	4.7.1	1-2-2	9	38-19	15-15	Stanek (3-2)	8,068	2:43
May 27, 2011 May 28, 2011	vs. #4 Vanderbilt!	L, 2-3	2-9-2	3-5-1	9	38-20	15-15	Lynch (4-4)	7,205	2:50
June 3, 2011	vs. Charlotte +	L, 2-3 L, 2-3	2-9-2	3-7-0	9	38-20	15-15	Fant (3-5)	352	2:30
June 4, 2011 June 4, 2011	vs. New Mexico+	<u> </u>	3-9-0	0-4-0	9	39-21	15-15	Baxendale (10-2)	762	2:30
June 5, 2011 June 6, 2011	vs. Charlotte +	W, 11-3	11-13-1	3-6-2	9	40-21	15-15	Stanek (4-2)	352	2:33
UD0 6 7011	at #10 Arizona State+	L, 4-13	4-8-1	13-14-0	9	40-22	15-15	Astin (5-2)	2,379	3:09



STARTING LINEUPS (BATTING ORDER)

Date	Opponent	1	2	3	4	5	6	7	8	9
Feb. 18, 2011	DELAWARE STATE	Kuhn	Bigham	Reynolds	Robinson	Ficociello	McCann	Vinson	McKinney	Carver
Feb. 19, 2011	DELAWARE STATE	Kuhn	Bigham	Reynolds	Robinson	Vinson	McCann	Fisher	McKinney	Carver
Feb. 20, 2011	DELAWARE STATE	Kuhn	McKinney	Reynolds	Robinson	Fisher	McCann	Bates	Bigham	Ficociello
Feb. 25, 2011	UTAH	Kuhn	McKinney	Reynolds	Robinson	Bigham	McCann	Vinson	Ficociello	Carver
Feb. 26, 2011	UTAH	Kuhn	McKinney	Reynolds	Robinson	Bigham	McCann	Fisher	Carver	Morris
Feb. 27, 2011	UTAH	Kuhn	McKinney	Reynolds	Robinson	Bigham	McCann	Ficociello	Carver	Morris
March 1, 2011	MCNEESE STATE	Kuhn	Morris	Reynolds	Robinson	Ficociello	McKinney	Vinson	Wise	Carver
March 2, 2011	MCNEESE STATE	Bigham	Morris	Reynolds	Robinson	McCann	Ficociello	Wise	Vinson	Carver
March 4, 2011	WISCONSIN-MILWAUKEE	Bigham	Morris	Reynolds	Robinson	Ficociello	McCann	McKinney	Vinson	Carver
March 5, 2011	WISCONSIN-MILWAUKEE	Bigham	Morris	Reynolds	Robinson	Ficociello	McCann	Vinson	Bates	Fisher
March 6, 2011	WISCONSIN-MILWAUKEE	Bigham	Morris	Reynolds	Robinson	Ficociello	McCann	McKinney	Vinson	Carver
March 10, 2011	at San Diego State	Kuhn	Morris	Reynolds	Robinson	Ficociello	Bigham	McCann	McKinney	Carver
March 11, 2011	at San Diego State	Kuhn	Morris	Reynolds	Robinson	Ficociello	Bigham	McCann	McKinney	Carver
March 12, 2011	at San Diego State	Kuhn	Morris	Reynolds	Robinson	Ficociello	Bigham	McCann	McKinney	Carver
March 13, 2011	at San Diego State	Kuhn	Fisher	Reynolds	Robinson	Ficociello	Bigham	McCann	Vinson	Carver
March 15, 2011	KANSAS	Kuhn	Morris	Ficociello	Robinson	Fisher	McCann	Bigham	Bates	Carver
March 18, 2011	at Auburn*	Kuhn	Reynolds	Robinson	McCann	Ficociello	Bigham	Vinson	McKinney	Carver
March 19, 2011	at Auburn*	Kuhn	Reynolds	Bates	Robinson	Ficociello	McCann	Bigham	McKinney	Carver
March 20, 2011	at Auburn*	Kuhn	Morris	Reynolds	Robinson	Ficociello	Bates	McCann	Bigham	Carver
March 22, 2011	vs. Memphis#	Kuhn	Reynolds	Robinson	Ficociello	McCann	Bigham	Vinson	McKinney	Rice
March 23, 2011	at Memphis	Kuhn	Reynolds	Ficociello	McCann	Bigham	Vinson	Wise	Atkins	Carver
March 23, 2011 March 25, 2011	#2 VANDERBILT*	Kunn	Bigham	Reynolds	Robinson	Ficociello	McCann	Bates	McKinney	Carver
March 26, 2011 March 27, 2011	#2 VANDERBILT* #2 VANDERBILT*	Kuhn Kuhn	Bigham Morris	Reynolds Poynolds	Robinson McCann	Ficociello Ficociello	McCann Bigham	McKinney Bates	Rice Robinson	Carver McKinney
				Reynolds			Bigham			
April 1, 2011	at #25 Alabama*	Bigham	Reynolds	Kuhn	McCann	Robinson	McKinney	Ficociello	Rice	Carver
April 2, 2011	at #25 Alabama*	Bigham	McKinney	Reynolds	Kuhn	McCann Devralde	Ficociello	Rice Fisher	Broyles	Carver
April 3, 2011	at #25 Alabama*	Morris	Bigham	Kuhn	Bates	Reynolds	McCann		Robinson	Carver
April 6, 2011	TEXAS STATE	Morris	Reynolds	Kuhn	Bates	Robinson	Ficociello	McCann	Bigham	Wise
April 8, 2011	#17 LSU*	Morris	Reynolds	Kuhn	Robinson	Ficociello	McCann	Bigham	McKinney	Carver
April 9, 2011	#17 LSU*	Bigham	Reynolds	Kuhn	Bates	Robinson	Ficociello	McCann	Rice	Carver
April 10, 2011	#17 LSU*	Bigham	Reynolds	Bates	Robinson	Ficociello	McCann	Vinson	McKinney	Carver
April 12, 2011	at Missouri State	Bigham	Reynolds	Ficociello	Bates	McKinney	Fisher	Wise	Vinson	Atkins
April 15, 2011	MISSISSIPPI STATE*	Bigham	Reynolds	Kuhn	Bates	Robinson	Ficociello	McCann	McKinney	Carver
April 16, 2011	MISSISSIPPI STATE*	Bigham	Reynolds	Kuhn	Robinson	Ficociello	McCann	Wise	McKinney	Carver
April 17, 2011	MISSISSIPPI STATE*	Bigham	Reynolds	Kuhn	Bates	Robinson	Ficociello	McCann	McKinney	Carver
April 19, 2011	at Oral Roberts	Bigham	Reynolds	Ficociello	Bates	Wise	Fisher	Rice	Vinson	Morris
April 23, 2011	at Kentucky*	Bigham	Reynolds	Kuhn	Bates	Robinson	Ficociello	McCann	McKinney	Carver
April 23, 2011	at Kentucky*	Bigham	Reynolds	Kuhn	Robinson	Ficociello	McCann	Wise	McKinney	Carver
April 24, 2011	at Kentucky*	Rice	Reynolds	Kuhn	Robinson	Ficociello	McCann	McKinney	Atkins	Carver
April 29, 2011	at Georgia*	Bigham	Kuhn	McCann	Robinson	Ficociello	Reynolds	McKinney	Rice	Carver
April 30, 2011	at Georgia*	Bigham	Kuhn	McCann	Robinson	Ficociello	Reynolds	McKinney	Wise	Carver
May 1, 2011	at Georgia*	Bigham	Kuhn	McCann	Ficociello	Robinson	Reynolds	McKinney	Rice	Carver
May 3, 2011	SE MISSOURI STATE	Bigham	Kuhn	Ficociello	McCann	Robinson	Reynolds	Broyles	Wise	Atkins
May 4, 2011		Rice	Kuhn	Ficociello	McCann	Robinson	Reynolds	Broyles	McKinney	Carver
May 5, 2011	#5 FLORIDA*	Bigham	Kuhn	Ficociello	McCann	Robinson	Reynolds	Broyles	McKinney	Carver
May 6, 2011	#5 FLORIDA*	Bigham	Kuhn	McCann	Ficociello	Robinson	Reynolds	Broyles	McKinney	Carver
May 7, 2011	#5 FLORIDA*	Bigham	Kuhn	Ficociello	McCann	Robinson	Reynolds	Broyles	McKinney	Carver
May 13, 2011	at #4 South Carolina*	Bigham	Kuhn	McCann	Ficociello	Robinson	Reynolds	Broyles	McKinney	Carver
May 14, 2011	at #4 South Carolina*	Bigham	Kuhn	Ficociello	McCann	Robinson	Reynolds	Bates	McKinney	Carver
May 15, 2011	at #4 South Carolina*	Morris	Bigham	Ficociello	McCann	Bates	Kuhn	Vinson	Fisher	Carver
May 17, 2011	UT MARTIN	Bigham	Kuhn	McCann	Ficociello	Robinson	Bates	McKinney	Wise	Carver
May 19, 2011	OLE MISS*	Bigham	Kuhn	McCann	Ficociello	Robinson	Reynolds	Vinson	McKinney	Carver
May 21, 2011	OLE MISS*	Bigham	Kuhn	Ficociello	McCann	Robinson	Reynolds	Broyles	McKinney	Carver
May 21, 2011	OLE MISS*	Bigham	Kuhn	Ficociello	McCann	Robinson	Reynolds	Vinson	McKinney	Carver
May 25, 2011	vs. Alabama!	Bigham	Kuhn	Ficociello	McCann	McKinney	Reynolds	Broyles	Carver	Atkins
May 26, 2011	vs. Mississippi State!	Bigham	Kuhn	Ficociello	McCann	Robinson	Reynolds	Vinson	McKinney	Carver
May 27, 2011	vs. Alabama!	Bigham	Kuhn	Ficociello	McCann	Robinson	Reynolds	Vinson	McKinney	Carver
May 28, 2011	vs. #4 Vanderbilt!	Bigham	Kuhn	Ficociello	McCann	Robinson	Reynolds	Vinson	McKinney	Carver
June 3, 2011	vs. Charlotte +	Bigham	Kuhn	Ficociello	McCann	Robinson	Reynolds	Vinson	McKinney	Carver
June 4, 2011	vs. New Mexico+	Bigham	Carver	McCann	Ficociello	Kuhn	Robinson	McKinney	Broyles	Reynolds
June 5, 2011	vs. Charlotte+	Bigham	Carver	McCann	Ficociello	Kuhn	Robinson	McKinney	Rice	Reynolds
June 5, 2011	at #10 Arizona State+	Bigham	Carver	McCann	Ficociello	Kuhn	Robinson	McKinney	Rice	Reynolds

STARTING LINEUPS (DEFENSE)



Date	Opponent	C	1B	2B	3B	SS	LF	CF	RF	DH
Feb. 18, 2011	DELAWARE STATE	McCann	Ficociello	Bigham	Reynolds	Carver	Vinson	Kuhn	Robinson	McKinney
Feb. 19, 2011	DELAWARE STATE	McCann	Fisher	Bigham	Reynolds	Carver	Vinson	Kuhn	McKinney	Robinson
Feb. 20, 2011	DELAWARE STATE	McCann	Fisher	Bigham	Ficociello	Reynolds	Robinson	Kuhn	McKinney	Bates
Feb. 25, 2011	UTAH	McCann	Ficociello	Bigham	Reynolds	Carver	Vinson	Kuhn	Robinson	McKinney
Feb. 26, 2011	UTAH	McCann	Fisher	Bigham	Reynolds	Carver	Kuhn	Morris	McKinney	Robinson
Feb. 27, 2011	UTAH	McCann	Ficociello	Bigham	Reynolds	Carver	Kuhn	Morris	Robinson	McKinney
March 1, 2011	MCNEESE STATE	Wise	Robinson	Carver	Ficociello	Reynolds	Kuhn	Morris	McKinney	Vinson
March 2, 2011	MCNEESE STATE	McCann	Ficociello	Bigham	Reynolds	Carver	Vinson	Morris	Robinson	Wise
March 4, 2011	WISCONSIN-MILWAUKEE	McCann	Ficociello	Bigham	Reynolds	Carver	Vinson	Morris	Robinson	McKinney
March 5, 2011	WISCONSIN-MILWAUKEE	McCann	Fisher	Bigham	Ficociello	Reynolds	Vinson	Morris	Robinson	Bates
March 6, 2011	WISCONSIN-MILWAUKEE	McCann	Ficociello	Bigham	Reynolds	Carver	Vinson	Morris	McKinney	Robinson
March 10, 2011	at San Diego State	McCann	Robinson	Bigham	Ficociello	Carver	Kuhn	Morris	McKinney	Reynolds
March 11, 2011	at San Diego State	McCann	Robinson	Bigham	Ficociello	Carver	Kuhn	Morris	McKinney	Reynolds
March 12, 2011	at San Diego State	McCann	Robinson	Bigham	Ficociello	Carver	Kuhn	Morris	McKinney	Reynolds
March 13, 2011	at San Diego State	McCann	Fisher	Bigham	Ficociello	Carver	Vinson	Kuhn	Robinson	Reynolds
March 15, 2011	KANSAS	McCann McCann	Fisher	Bigham	Ficociello	Carver	Kuhn	Morris	Robinson	Bates
March 18, 2011	at Auburn* at Auburn*	McCann McCann	Ficociello Ficociello	Bigham Bigham	Reynolds Reynolds	Carver	Vinson Robinson	Kuhn	McKinney McKinney	Robinson
<u>March 19, 2011</u> March 20, 2011	at Auburn*	McCann	Ficociello	Bigham Bigham	Reynolds	Carver Carver	Kuhn	Kuhn Morris	McKinney Robinson	Bates Bates
March 20, 2011 March 22, 2011	vs. Memphis#	McCann	Robinson	Bigham	Ficociello	Reynolds	Vinson	Kuhn	McKinnev	Rice
March 23, 2011	at Memphis	Wise	McCann	Bigham	Reynolds	Carver	Atkins	Kuhn	Vinson	Ficociello
March 25, 2011	#2 VANDERBILT*	McCann	Ficociello	Bigham	Reynolds	Carver	Robinson	Kuhn	McKinney	Bates
March 26, 2011	#2 VANDERBILT*	McCann	Ficociello	Bigham	Reynolds	Carver	Rice	Kuhn	McKinney	Robinson
March 27, 2011	#2 VANDERBILT*	McCann	Robinson	Bigham	Ficociello	Reynolds	Kuhn	Morris	McKinney	Bates
April 1, 2011	at #25 Alabama*	McCann	Ficociello	Bigham	Reynolds	Carver	Rice	Kuhn	McKinney	Robinson
April 2, 2011	at #25 Alabama*	McCann	Ficociello	Bigham	Reynolds	Carver	Rice	Kuhn	McKinney	Broyles
April 3, 2011	at #25 Alabama*	McCann	Fisher	Bigham	Reynolds	Carver	Kuhn	Morris	Robinson	Bates
April 6, 2011	TEXAS STATE	Wise	McCann	Bigham	Ficociello	Reynolds	Kuhn	Morris	Robinson	Bates
April 8, 2011	#17 LSU*	McCann	Ficociello	Bigham	Reynolds	Carver	Kuhn	Morris	McKinney	Robinson
April 9, 2011	#17 LSU*	McCann	Ficociello	Bigham	Reynolds	Carver	Rice	Kuhn	Robinson	Bates
<u>April 10, 2011</u>	#17 LSU*	McCann	Ficociello	Bigham	Reynolds	Carver	Robinson	Vinson	McKinney	Bates
April 12, 2011	at Missouri State	Wise	Fisher	Bigham	Ficociello	Reynolds	Atkins	Vinson	McKinney	Bates
April 15, 2011	MISSISSIPPI STATE*	McCann McCann	Ficociello	Bigham	Reynolds	Carver	Robinson	Kuhn	McKinney	Bates
<u>April 16, 2011</u> April 17, 2011	MISSISSIPPI STATE* MISSISSIPPI STATE*	McCann McCann	Ficociello Ficociello	Bigham Bigham	Reynolds Reynolds	Carver Carver	Robinson Robinson	Kuhn Kuhn	McKinney McKinney	Wise Bates
April 19, 2011	at Oral Roberts	Wise	Fisher	Bigham	Ficociello	Reynolds	Rice	Morris	McKinney Vinson	Bates
April 23, 2011	at Kentucky*	McCann	Ficociello	Bigham	Reynolds	Carver	Robinson	Kuhn	McKinney	Bates
April 23, 2011	at Kentucky*	McCann	Ficociello	Bigham	Reynolds	Carver	Robinson	Kuhn	McKinney	Wise
April 24, 2011	at Kentucky*	McCann	Robinson	Carver	Ficociello	Reynolds	Rice	Kuhn	McKinney	Atkins
April 29, 2011	at Georgia*	McCann	Ficociello	Bigham	Reynolds	Carver	Rice	Kuhn	McKinney	Robinson
April 30, 2011	at Georgia*	McCann	Ficociello	Bigham	Reynolds	Carver	Robinson	Kuhn	McKinney	Wise
May 1, 2011	at Georgia*	McCann	Ficociello	Bigham	Reynolds	Carver	Rice	Kuhn	McKinney	Robinson
May 3, 2011	SE MISSOURI STATE	Wise	McCann	Bigham	Ficociello	Reynolds	Atkins	Kuhn	Robinson	Broyles
May 4, 2011	SE MISSOURI STATE	McCann	Robinson	Carver	Ficociello	Reynolds	Rice	Kuhn	McKinney	Broyles
May 5, 2011	#5 FLORIDA*	McCann	Ficociello	Bigham	Reynolds	Carver	Robinson	Kuhn	McKinney	Broyles
May 6, 2011	#5 FLORIDA*	McCann	Ficociello	Bigham	Reynolds	Carver	Robinson	Kuhn	McKinney	Broyles
May 7, 2011	#5 FLORIDA*	McCann	Ficociello	Bigham	Reynolds	Carver	Robinson	Kuhn	McKinney	Broyles
May 13, 2011	at #4 South Carolina*	McCann	Ficociello	Bigham	Reynolds	Carver	Robinson	Kuhn	McKinney	Broyles
May 14, 2011	at #4 South Carolina*	McCann McCann	Ficociello	Bigham	Reynolds	Carver	Robinson	Kuhn	McKinney	Bates
<u>May 15, 2011</u> May 17, 2011	at #4 South Carolina*	McCann Wise	Fisher	Bigham Bigham	Ficociello Ficociello	Carver	Kuhn	Morris	Vinson	Bates
<u>May 17, 2011</u> May 19, 2011	UT MARTIN OLE MISS*	McCann	McCann Ficociello	Bigham Bigham	Reynolds	Carver Carver	Robinson Vinson	Kuhn Kuhn	McKinney McKinney	Bates Robinson
May 19, 2011 May 21, 2011	OLE MISS*	McCann	Ficociello	Bigham	Reynolds	Carver	Robinson	Kuhn	McKinney	Broyles
May 21, 2011 May 21, 2011	OLE MISS*	McCann	Ficociello	Bigham	Reynolds	Carver	Vinson	Kuhn	McKinney	Robinson
May 25, 2011 May 25, 2011	vs. Alabama!	McCann	Ficociello	Bigham	Reynolds	Carver	Atkins	Kuhn	McKinney	Broyles
May 26, 2011	vs. Mississippi State!	McCann	Ficociello	Bigham	Reynolds	Carver	Robinson	Kuhn	McKinney	Vinson
May 27, 2011	vs. Alabama!	McCann	Ficociello	Bigham	Reynolds	Carver	Robinson	Kuhn	McKinney	Vinson
May 28, 2011	vs. #4 Vanderbilt!	McCann	Ficociello	Bigham	Reynolds	Carver	Robinson	Kuhn	McKinney	Vinson
June 3, 2011	vs. Charlotte +	McCann	Ficociello	Bigham	Reynolds	Carver	Robinson	Kuhn	McKinney	Vinson
June 4, 2011	vs. New Mexico+	McCann	Ficociello	Bigham	Reynolds	Carver	Robinson	Kuhn	McKinney	Broyles
June 5, 2011	vs. Charlotte +	McCann	Ficociello	Bigham	Reynolds	Carver	Rice	Kuhn	McKinney	Robinson
June 5, 2011	at #10 Arizona State+	McCann	Ficociello	Bigham	Reynolds	Carver	Rice	Kuhn	McKinney	Robinson

- CO

GAME - BY - GAME HITTING

Date	Opponent	AB	R	Н	RBI	2B	3B	HR	BB	IBB	SB	CS	HBP	SAC	SF	GDP	К	PO	A	Е	Avg
Feb. 18, 2011	DELAWARE STATE	29	5	8	2	3	1	0	7	0	2	0	1	1	0	1	4	27	5	0	.276
Feb. 19, 2011	DELAWARE STATE	36	9	11	8	3	0	0	7	0	2	2	0	0	0	0	2	27	12	1	.292
Feb. 20, 2011	DELAWARE STATE	33	10	13	9	3	1	1	4	0	1	0	1	1	2	1	2	27	13	2	.327
Feb. 25, 2011	UTAH	29	3	5	2	0	1	0	3	0	3	1	1	1	0	0	9	27	11	1	.291
Feb. 26, 2011	UTAH	32	5	9	4	2	0	0	5	0	4	0	0	0	0	1	11	27	15	2	.289
Feb. 27, 2011	UTAH	32	10	9	10	3	0	0	7	0	2	0	2	1	0	1	7	27	10	0	.288
March 1, 2011	MCNEESE STATE	33	6	9	5	2	0	0	3	0	0	0	1	0	0	1	3	27	12	0	.286
March 2, 2011	MCNEESE STATE	36	8	12	8	0	0	1	4	0	1	0	2	0	0	0	3	27	9	1	.292
March 4, 2011	WISCONSIN-MILWAUKEE	31	15	15	14	1	0	3	6	0	3	1	3	3	3	2	4	27	11	1	.313
March 5, 2011	WISCONSIN-MILWAUKEE	37	13	12	11	1	0	1	4	0	3	0	1	0	1	0	5	27	11	6	.314
March 6, 2011	WISCONSIN-MILWAUKEE	28	7	6	7	1	1	1	4	0	2	0	5	2	1	1	4	27	11	2	.306
March 10, 2011	at San Diego State	41	12	14	6	4	0	1	2	0	2	0	1	1	0	1	10	27	10	0	.310
March 11, 2011	at San Diego State	40	11	16	10	5	1	2	4	0	3	0	2	2	1	0	10	27	10	1	.318
March 12, 2011	at San Diego State	32	2	8	1	4	0	0	3	0	2	1	0	1	0	1	14	26	16	1	.313
March 13, 2011	at San Diego State KANSAS	29 31	<u>5</u> 4	4	4	0	<u> 0 </u>	1 1	2	0 0	2 3	0	0	<u>1</u> 1	2	0	4 10	27 27	<u>6</u> 7	0 2	<u>.303</u> .301
March 15, 2011 March 18, 2011	at Auburn*	41	6	12	<u> </u>	4	1	0	1	0	<u> </u>	0	2	4	0	0	10	33	9	 1	.300
March 19, 2011	at Auburn*	36	5	12	5	2	0	0	5	0	1	0	0	<u>4</u> 0	0	1	6	24	9	1	.299
March 20, 2011	at Auburn*	34	7	11	7	3	0	0	2	0	0	0	2	2	2	0	10	24	8	0	.300
March 22, 2011	vs. Memphis#	29	7	7	7	1	0	1	6	0	4	2	1	0	1	0	8	27	7	0	.297
March 23, 2011	at Memphis	32	7	5	6	1	0	0	8	0	3	0	0	0	0	0	11	27	11	3	.291
March 25, 2011	#2 VANDERBILT*	28	2	6	2	0	0	0	4	0	4	0	0	2	0	0	12	27	7	2	.288
March 26, 2011	#2 VANDERBILT*	29	1	2	1	0	0	1	3	0	1	0	1	0	0	0	8	27	16	4	.280
March 27, 2011	#2 VANDERBILT*	33	1	7	1	0	0	0	2	0	2	0	0	1	1	0	9	27	13	3	.277
April 1, 2011	at #25 Alabama*	35	3	8	3	0	0	1	4	0	4	0	0	0	0	0	11	24	8	3	.275
April 2, 2011	at #25 Alabama*	31	3	8	3	0	0	1	3	0	0	0	0	2	0	2	7	24	14	3	.274
April 3, 2011	at #25 Alabama*	34	4	10	4	2	0	0	1	0	2	1	0	1	0	0	7	27	11	2	.275
April 6, 2011	TEXAS STATE	34	6	13	5	4	2	1	4	0	3	1	0	1	1	0	6	27	8	2	.279
April 8, 2011	#17 LSU*	26	2	6	1	0	1	1	1	0	4	1	4	4	0	0	9	27	10	0	.278
April 9, 2011	#17 LSU*	32	4	8	4	1	0	1	1	0	3	3	1	0	0	0	5	27	14	1	.277
April 10, 2011	#17 LSU*	30	5	6	5	2	1	1	6	1	1	0	1	2	1	0	4	27	10	0	.274
April 12, 2011	at Missouri State	31	2	8	<u>1</u>	0 2	0	0	<u>1</u> 1	0	1 1	 0	<u>1</u> 0	2	<u>1</u> 1	0	<u>11</u>	27	<u>12</u> 7	0 0	.274
<u>April 15, 2011</u> April 16, 2011	MISSISSIPPI STATE* MISSISSIPPI STATE*	<u>34</u> 33	<u>6</u>	<u>11</u> 11	<u>6</u>	4	<u> 0 </u>	2	2	0 0	1	0	<u> </u>	1	1	0 0	8 12	27 27	5	<u> </u>	.276 .277
April 17, 2011	MISSISSIPPI STATE*	33	3	8	3	 0	0	0	4	0	1	0	0	0	0	0	4	27	11	1	.276
April 19, 2011	at Oral Roberts	34	6	7	6	2	0	1	2	0	0	0	4	0	0	0	11	27	11	0	.274
April 23, 2011	at Kentucky*	29	2	3	2	1	0	0	4	0	1	2	1	0	0	0	10	26	11	1	.270
April 23, 2011	at Kentucky*	31	1	5	1	2	0	0	2	0	0	0	0	1	0	0	6	24	9	0	.267
April 24, 2011	at Kentucky*	24	5	9	5	3	0	1	0	0	0	0	0	1	2	0	3	17	4	1	.269
April 29, 2011	at Georgia*	39	10	15	10	2	1	1	5	0	5	1	0	0	1	1	5	27	11	2	.273
April 30, 2011	at Georgia*	31	0	5	0	1	0	0	1	0	1	0	1	1	0	1	5	24	12	0	.270
May 1, 2011	at Georgia*	36	5	10	5	2	0	0	6	0	7	0	0	2	0	0	4	26	8	0	.270
May 3, 2011	SE MISSOURI STATE	38	10	14	10	4	0	2	2	0	4	0	2	0	0	0	3	27	12	0	.273
May 4, 2011	SE MISSOURI STATE	33	5	7	4	2	0	0	6	0	5	1	0	0	1	0	6	27	9	0	.272
May 5, 2011	#5 FLORIDA*	29	4	6	4	0	2	2	0	0	0	1	0	0	0	0	5	27	11	1	.270
May 6, 2011	#5 FLORIDA*	31	5	9	5	2	0	0	4	1	0	1	1	1	1	0	5	27	11	1	.271
May 7, 2011	#5 FLORIDA*	33	3	6	3	1	0	1	1	0	0	1	0	0	0	0	7	27	8	2	.269
May 13, 2011	at #4 South Carolina*	39	6	14	4	2	0	0	3	0	4	0	1	2	0	2	5	27	13	4	.271
May 14, 2011	at #4 South Carolina*	36	5	12	5	1	0	0	6	1	4	2	1	1	0	0	13	24	6	2	.273
May 15, 2011	at #4 South Carolina* UT MARTIN	<u>34</u> 30	<u>1</u> 6	<u>7</u> 8	<u>1</u> 6	<u> 0 </u>	<u> 0 </u>	<u>1</u> 1	2	<u>0</u> 0	<u>1</u> 3	0 0	<u>1</u> 1	0	0	<u>0</u> 1	74	24	10 12	1 1	.271 .271
<u>May 17, 2011</u> May 19, 2011	OLE MISS*	30	1	6	1	1	0	1	<u>6</u> 3	0	<u> </u>	0	0	0 0	0 0	2	8	27 27	8	0	.271
May 13, 2011 May 21, 2011	OLE MISS*	19	2	6	2	0	0	1	 1	0	0	1	0	2	1	1	3	21	11	0	.270
May 21, 2011 May 21, 2011	OLE MISS*	22	5	6	<u> </u>	1	0	1	5	1	3	0	1	1	1	0	7	21	10	3	.270
May 25, 2011	vs. Alabama!	34	4	7	4	3	0	0	1	0	0	1	0	0	1	0	12	27	15	2	.269
May 26, 2011 May 26, 2011	vs. Mississippi State!	39	7	14	5	3	0	0	3	0	1	0	0	2	0	0	9	27	12	1	.271
May 27, 2011	vs. Alabama!	29	4	7	4	1	0	1	2	0	2	1	2	2	0	0	4	27	10	1	.270
May 28, 2011	vs. #4 Vanderbilt!	34	2	9	2	0	1	0	1	0	0	1	0	0	0	2	5	24	13	2	.270
June 3, 2011	vs. Charlotte+	29	2	6	2	1	0	1	1	0	2	0	2	0	1	2	7	27	17	2	.269
June 4, 2011	vs. New Mexico+	34	3	9	3	3	0	0	1	0	1	0	1	2	0	1	6	27	10	0	.269
June 5, 2011	vs. Charlotte+	39	11	13	10	2	1	0	2	0	5	0	3	0	1	1	11	27	10	1	.271
June 5, 2011	at #10 Arizona State+	34	4	8	3	1	1	0	3	0	0	0	2	0	0	0	10	27	9	1	.270
	Totals	2015	324	544	293	100	16	38	198	4	122	27	59	56	29	27	441	1628	642	76	.270

GAME - BY - GAME PITCHING

Date Depole Depole <thdepole< th=""> <thdepole< th="" thd<=""><th>_</th><th>-</th><th></th><th></th><th></th><th></th><th></th><th></th><th></th><th></th><th></th><th></th><th></th><th></th><th></th><th></th><th>-</th><th></th><th></th><th></th><th></th></thdepole<></thdepole<>	_	-															-				
Fh. 1b. 2011 DELAWARE STATE 0.0 3 2 2 5 1.4 1 0 0 0 0	Date	Opponent	IP	H	R	ER	BB	SO	2B	3B	HR	WP	BK	HBP	DP	IBB	Score	W	<u> </u>	SV	ERA
Full DELAWARE STATE S0 S D					-						-		-	-	-				-		
Fnh. 25, 2011 UTAH 0.0 6 7 0 0 0 0 1 0 1 0 5 1 0 1 0 0 1 0													-								
Fib. 25, 2011 UTAH 90 9 4 4 2 4 1 0 2 0 0 1 0 6 5 0 3 1.60 March 1, 2011 MCRESS STATE 90 1 8 3 3 1 0 0 1 0 1 0 6.8 6 1 2, 243 March 2, 2011 MCRESS STATE 90 0 0 1 1 0 1 0 1 1 0 6.8 1 2, 24 March 5, 2011 MCRESS MAMUMAMUKE 0 0 0 0 0 0 0 1 0 1 0 1 0 1 1 1 4 3.3 March 5, 2011 MCRESS MAMUMAMUKE 0 0 2 0 0 0 0 0 0 1 0 0 0 1 0 1 0 0 0 0 <td></td>																					
Feb. 27, 2011 UTAH B0 5 1 1 2 7 1 0 0 1 1 0 1 0 1 0 1 0 1 0 1 1 0 1 1 0 1 1 0 1 0 1 0 1 0 1 0 1 0 1 0 1 0 1 0 0 0 1 1 0 1 0 0 0 1 0 0 0 1 0 0 0 0 1 0 0 0 0 1 1 0 0 0 1 0 0 1 0 1									-				-		-	-		-			
Mach 2, 2011 MCMERES STATE 0. 1 8 3 9 1 0 0 1 0 6.8. 6 1 2.231 Much 2, 2011 MUSCRSS MAUKAUKE 0.0 0 0 0 0 0 0 1 1 0 6.8. 6 1 2.235 Much 5, 2011 MUSCRSSMAUKAUKAUKE 0.0 0 0 0 0 0 0 1.3 0 1.4 2.23 Much 1, 2011 at Sam Degn State 0.0 1 0 0 0 0 0 1.4 0 0.4 2 1.4 3.33 8 1 0 0 0 1.1 1.4 3.33 3.3 8 1 0 0 1.1 1.4 3.33 3.4 1.1 0 0 1.1 1.4 3.33 3.4 1.1 1.4 1.4 1.4 1.4 1.4 1.4 1.4 1.4 1.4													-		· ·						
March 2, 2011 MONESSE STATE 9. 0 0 0 1 1 0 8.3 7 1 4 2.30 March 3, 2011 MUSCONSM MULWAKEE 9. 1 2 0 0 1 1 1 1 0 1.5 1 4 2.30 March 3, 2011 MUSCONSM MULWAKEE 9. 1 4 4 0 0 0 0 0 1 1 0 1.4 1.30 1.4 3.33 3 0 0 0 0 1 0 0 1.1 0 0 1.1 0 1.1 0 1.1 0 1.1																-					
March 2, 2011 WISCONSMULWARKE 90 9 6 5 6 1 0 0 0 1 3 0 15 3 0 15 0 15 0 15 0 15 0 15 0 15 0 15 0 15 0 15 0 15 0 15 0 15 0 15 0 15 0 15 0 0 0 0 0 0 0 0 0 1 0 15 0 15 0 0 0 0 0 1 0 15 0 15 0 0 0 0								-					-							-	
March S, 2011 WISKORSMAUK/AUKE 00. 1 0 0 0 0 0 1 2 0 1 4 3.33 March S, 2011 at Sam Diago State 90. 7 4 4 6 10 0 0 2 2 0 1.4 1.1 4 3.37 March L1, 2011 at Sam Diago State 8.2 0 0 0 0 0 0 2 1 0 1.2 1.5 3.4 March L2, 2011 at Sam Diago State 8.2 2 2 7 1.5 1.0 0 0 1.1 0 0 2.1 2.5 3.4 March L3, 2011 at Aubura* 10.0 0 5 0 8 3 0 0 0 1.1 0 0 1.0 0 0 1.5 1.7 3.3 March L3, 2011 at Aubura* 8.0 0 0 1 0 0								-				0	-			-			-		
March 12011 at Sam Dopo State 90 7 4 6 1 0 0 2 0 0 1 0 1 0 1 0 1 0 1 0 1 0 1 0 1 0 1 1 0 1 1 0 1 1 0 1 1 0 1 1 0 1 1 0 1 1 0 0 2 1 2 3 3 0 6 2 1 1 0 0 1 1 0 0 2 1 2 1 1 0 0 0 0<		WISCONSIN-MILWAUKEE	9.0		9	7	1	6	0	0		0	0	1	3	0	13-9	9	1	4	3.30
March 12, 2011 at sam Deges State 8.0 0 5 5 9 1 0 0 2 1 0 1.1 0 1.1 0 1.1 0 1.1 0 0	March 6, 2011	WISCONSIN-MILWAUKEE	9.0	10	3	3	3	9	1	0	0	0	0	2	2	0	7-3	10	1	4	3.27
March 12, 2011 at an Dinge State 8.2 9 3 0 6 2 0 0 0 1 1 0 2.2 1.5 3.4 March 12, 2011 KAMSAS 9.0 5 2 1 2 8 1 0 0 0 1 1 0 0 4.8 1 2 0 2 1 1 0 0 4.8 0 0 4.8 1 0 0 1 1 0 4.8 1 0 0 1 1 0 0 4.8 1 0 0 1 0 0 4.8 1 0 0 1 0	March 10, 2011	at San Diego State	9.0	7	4	4	6	10	1	0	0	2	0	0	1	0	12-4	11	1	4	3.33
March 15, 2011 at banges State 9.0 4 2 2 7 1 0 0 0 1 1 0 0 5 0 8 1 0 0 0 1 1 0 0 1 1 0 1 0 0 1 1 0 1 0 0 1 1 0 1 0 1 0 0 1 1 0 1 0 1 1 0 0 1 1 0 0 1 1 0 0 1 1 0 0 1 1 0 0 1 0 0 0 0 0 0 0 0 0 1 <th< td=""><td>March 11, 2011</td><td>at San Diego State</td><td>9.0</td><td>10</td><td>6</td><td>5</td><td>5</td><td>9</td><td>1</td><td>0</td><td>0</td><td>2</td><td>0</td><td>2</td><td>1</td><td>0</td><td>11-6</td><td>12</td><td>1</td><td>5</td><td>3.46</td></th<>	March 11, 2011	at San Diego State	9.0	10	6	5	5	9	1	0	0	2	0	2	1	0	11-6	12	1	5	3.46
March 12, 2011 KAMSAS 90 5 2 1 2 8 1 0 0 2 0 4 0 4 2 7 3.39 March 12, 2011 at Abburn* 8.0 9 8 7 5 2 0 1 0 0 4 0 55 15 3 7 3.54 March 12, 2011 at Abburn* 8.0 6 2 2 1 7 1 0 0 0 0 0 7.3 17 4 7 3.36 March 22, 2011 # ZYAMOEBRIT* 9.0 6 1	March 12, 2011	at San Diego State	8.2	9	3	3	0	6	2	0	0	0	0	2	1	0	2-3	12	2	5	3.44
March 18, 2011 at Auburn* 10 <	March 13, 2011	at San Diego State	9.0			2	7	15	1	0	0		1		0	0	5-2	13	2	6	3.34
March 22011 at Auburn* 80. 9 8 7 5 2 0 1 0 0 1 1 0 5 8 7 3.54 March 22, 2011 vs. Mernyhid* 90 6 2 2 1 7 1 0 0 0 0 0 0 7.3 3.64 March 22, 2011 vs. Mernyhid* 90 6 1 1 1 6 0 0 0 0 0 0 0 0 1 4 7 3.56 March 22, 2011 r2 VANDERBLT* 90 6 1 1 1 8 1 0 0 0 0 0 1 2 1 0 1.4 18 6 7 3.30 March 22, 2011 r2 VANDERBLT* 80 6 2 2 6 0 1 1 0 0 0 0 0 0 0 0 0 0 0 0 0 0 0 0 0	March 15, 2011	KANSAS	9.0	5		1	2	8	1	0	0	2	0	2	0	0	4-2				3.19
March 22, 2011 at Manum ² 8.0 12 8 8 5 8 1 0 0 0 0 7.2 15 4 7 3.30 March 22, 2011 at Maruphis 9.0 6 1 1 1 8 1 0 0 0 2 2 0 7.3 17 4 7 3.35 March 22, 2011 22 VANDERBILT 9.0 6 2 2 2 6 0 0 1 0 0 0 0 0 1 1 1					-		-	-					-								
March 22, 2011 vs. Memphoff 9.0 8. 2 2 1 7 1 0 0 0 0 0 7.2 16 4 7 3.58 March 22, 2011 #2 VANDERBUT* 9.0 8 3 1 1 1 8 1 0 0 0 0 0 2 0 7.3 7 4 7 3.58 March 22, 2011 #2 VANDERBUT* 9.0 8 2 2 2 6 0 0 1 <t< td=""><td></td><td></td><td></td><td></td><td></td><td></td><td></td><td></td><td></td><td></td><td></td><td></td><td></td><td></td><td></td><td>-</td><td></td><td></td><td></td><td></td><td></td></t<>																-					
March 25, 2011 at Ma					-	-		-				-	-		-					-	
March 25, 2011 #2 VANDERBILT* 9.0 6 1 1 1 8 1 0 0 1 0 0 1 0 1 0 1 0 1 0 1 0 1 0 1 0 1 0 1 0 1 0 1 0 1 0 1 0 1 0 1 <t< td=""><td></td><td></td><td></td><td></td><td></td><td></td><td></td><td></td><td></td><td></td><td></td><td></td><td></td><td></td><td></td><td></td><td></td><td></td><td></td><td></td><td></td></t<>																					
Name: 62, 2011 #2 VANDERBUT* 9.0 9 4 1 3 3 0 0 0 1 1 1 2 1 0 1.4 18 5 7 3.35 March 27, 2011 at 255 Abbama* 8.0 10 5 2 2 6 0 1 1 1 2 1 0 1.4 18 5 7 3.30 April 2, 2011 at 255 Abbama* 8.0 6 5 2 4 7 2 0 0 0 0 0 0 3 3 2.2 3 1 0 18 3 32 32 32 34 <td></td>																					
March 27, 2011 #2 VANDERBUT* 9.0 6 2 2 2 6 0 1 1 2 1 0 1.2 1 0 1.2 1 0 1.2 1 0	· · · · ·					-							-								
April 1, 2011 at P25 Alabama* 8.0 10 5 3 2 6 0 1 0 0 0 0 0 35 18 7 7 3.30 April 2, 2011 at P25 Alabama* 8.0 6 5 2 4 7 7 2 0						-			-						· ·						
April 2, 2011 at #25 Alabama* 9.0 3 3 2 3 1 0 0 0 0 0 4.3 18 8 7 2.6 April 3, 2011 at #25 Alabama* 9.0 3 3 2 3 1 0 0 0 0 0 0 4.3 19 8 8 3.22 April 6, 2011 #TKAS STATE 9.0 0 0 0 0 0 0 0 0 0 0 0 0 0 4.3 12 8 10 3.12 April 6, 2011 #T/T LSU* 9.0 0 4 4 5 9 0 0 0 0 0 1.4 3.22 8 10 3.06 April 12, 2011 at Missiosifyer State 9.0 6 1 1 8 2 0 0 0 0 1.1 3.0 April 12, 2011 at Missiosifyer State 9.0 7 5 4 11 1 1 0 0 <th< td=""><td></td><td></td><td></td><td></td><td></td><td></td><td></td><td></td><td></td><td></td><td></td><td></td><td></td><td></td><td></td><td></td><td></td><td></td><td></td><td></td><td></td></th<>																					
April 3,2011 at 252 Alabama* 9.0 3 3 2 3 1 0 1 0 0 0 1 0 0 0 1 0 0 0 0 1 0 0 0 0 0 0 0 1 0 0 0 0 0 0 0 1 0 <th< td=""><td></td><td></td><td></td><td></td><td></td><td></td><td></td><td></td><td>-</td><td></td><td></td><td></td><td></td><td>-</td><td></td><td></td><td></td><td></td><td></td><td></td><td></td></th<>									-					-							
April 6, 2011 TEXAS STATE 9.0 8 5 4 3 12 0 0 0 0 0 6.5 20 8 9 3.24 April 8, 2011 #17 LSU* 9.0 1 0 0 0 0 0 0 0 1 0 0 0 0 0 4.3 1 5 5 1 1 0 0 0 1 4.4 2.2 8 10 3.06 April 12, 2011 #TLSU* 9.0 6 1 1 8 2 0 0 0 0 0 0 2.4 8 11 3.02 April 15, 2011 MISSISSIPPI STATE* 9.0 1 2 12 10 0 0 0 0 0 0 0 1 0 0 0 1 0 0 0 1 0 0 0 1 0 0 1 1 3.02 3.01 3.02 3.01 April 16, 2011 MISSISSIPPI STATE*					-																
April 8, 2011 #/T / SU* 9.0 10 0 0 2 1 0 0 0 0 2 3 0 2.0 2.1 8 10 3.13 April 8, 2011 #17 / SU* 9.0 7 4 5 5 1 1 0 0 0 1 0 4.3 22 8 10 3.06 April 12, 2011 at Missouri State 9.0 6 1 1 1 8 2 0 0 0 0 0 1 5.5 8 12 3.08 April 12, 2011 at MississiPH STATE* 9.0 9 1 1 2 12 1 0 0 0 1 0 0 6 1 2 3.08 April 12, 2011 at Graf Roberts 8.0 7 5 5 3 1 1 1 3 0 0 1 1 0 2.32 7 10 13 3.11 April 23, 2011 at Kentucky* 8.0 5 <td></td>																					
April 9, 2011 #/17 LSU* 9.0 4 3 1 5 5 1 1 0 0 0 0 0 1 0 4.3 22 8 10 3.06 April 10, 2011 #/17 LSU* 9.0 0 1 1 1 8 2 0 <td></td> <td></td> <td></td> <td></td> <td>-</td> <td></td> <td></td> <td></td> <td>-</td> <td></td> <td></td> <td>-</td> <td>-</td> <td>-</td> <td></td> <td>0</td> <td></td> <td></td> <td></td> <td>-</td> <td></td>					-				-			-	-	-		0				-	
April 10, 2011 #JT SU* 9.0 7 4 4 5 9 0 0 1 1 0 0 0 1 54 23 8 10 3.09 April 12, 2011 at Missouri State 9.0 6 1 1 8 2 0 0 0 0 0 0 1 0 65 25 8 10 3.09 April 16, 2011 MISSISSIPPI STATE* 9.0 9 1 1 2 12 1 0 0 0 0 65 25 8 12 3.02 April 17, 2011 at Carl Roberts 9.0 7 5 4 11 1 1 3 0 0 1 0 0.5 27 9 13 3.11 April 23, 2011 at Kentucky* 8.0 0 7 5 4 4 5 0 0 1 1 0 0 2.1 1 3.3 1.1 3.3 3.3 1.3 3.11 April					3			5								0					
April 15, 2011 MISSISSIPPI STATE* 9.0 10 5 5 1 8 0 0 0 0 0 0 6.5 25 8 12 3.08 April 16, 2011 MISSISSIPPI STATE* 9.0 7 5 4 7 5 2 0 0 0 1 0 6.5 25 8 12 3.02 April 19, 2011 at SouthOper STATE* 9.0 7 5 5 4 11 1 1 0 0 0 1 0 6.5 27 9 13 3.11 April 23, 2011 at Kentucky* 8.2 12 3 3 1 8 1 0 0 0 0 1 0 1.3 3.11 April 23, 2011 at Kentucky* 5.2 8 1 1 2 9 1 0 0 0 0 0 0 0 1.4 3.3 3.08 April 24, 2011 at Georgia* 8.0 8 3 1 2	April 10, 2011	#17 LSU*	9.0	7	4	4	5	9	0	0	1	1	0	0	0	1	5-4		8	10	3.09
April 16, 2011 MISSISSIPPI STATE* 9.0 9 1 1 2 12 1 0 0 0 1 0 0 6 1 26 8 12 3.02 April 17, 2011 att Dra Hoberts 9.0 7 5 5 4 7 5 2 0 0 0 1 0 0 65 27 9 13 3.11 April 23, 2011 at Kentucky* 8.2 12 3 3 4 5 0 0 1 1 0 1.3 2.7 10 13 3.11 April 24, 2011 at Kentucky* 8.0 5 3 3 4 5 0 0 1 0 0 1.3 3.11 April 29, 2011 at Georgia* 9.0 9 4 3 0 9 1 0 0 1 0 0 1.4 1.3 3.09 April 30, 2011 at Georgia* 8.0 8 3 3 1 2 1 0 <td>April 12, 2011</td> <td>at Missouri State</td> <td>9.0</td> <td>6</td> <td>1</td> <td>1</td> <td>1</td> <td>8</td> <td>2</td> <td>0</td> <td>0</td> <td>0</td> <td>0</td> <td>0</td> <td>0</td> <td>0</td> <td>2-1</td> <td>24</td> <td>8</td> <td>11</td> <td>3.02</td>	April 12, 2011	at Missouri State	9.0	6	1	1	1	8	2	0	0	0	0	0	0	0	2-1	24	8	11	3.02
April 17, 2011 MISSISSIPPI STATE* 9.0 7 5 4 7 5 2 0 0 0 2 1 0 3.5 26 9 12 3.05 April 19, 2011 at Gral Roberts 9.0 7 5 5 4 11 1 1 0 0 1 0 6.5 27 9 13 3.11 April 23, 2011 at Kentucky* 8.2 12 3 3 4 5 0 0 1 1 0 1.3 27 11 13 3.11 April 24, 2011 at Kentucky* 5.2 8 1 1 2 9 1 0 0 0 0 0 0 0 0 0 0 0 1 13 3.09 April 24, 2011 at Kentucky* 5.2 8 3 3 1 2 1 1 0 0 0 0 1 0 0 0 13 3.09 April 19, 2011 at Georgia* 8.0	April 15, 2011	MISSISSIPPI STATE*	9.0	10	5	5	1	8	0	0	0	0	0	3	1	0	6-5	25	8	12	3.08
April 10, 2011 at Oral Roberts 9.0 7 5 5 4 11 1 1 3 0 0 1 0 6.5 27 9 13 3.11 April 23, 2011 at Kentucky* 8.0 5 3 3 1 8 1 0 0 1 1 0 0 2.3 27 10 13 3.11 April 23, 2011 at Kentucky* 8.0 5 3 3 4 5 0 0 1 1 0 0 2.3 27 10 13 3.11 April 23, 2011 at Kentucky* 5.2 8 1 1 2 9 1 0 0 1 0 0 1.4 0 0 0 1.4 1 3.09 April 23, 2011 at Georgia* 8.0 8 3 3 1 2 0 1 0 0 1 0 0 0 1 3.09 1 3.09 April 32, 2011 at Georgia*		MISSISSIPPI STATE*	9.0			1		12		0	0	0	1	-	0	0	6-1		8		3.02
April 23, 2011 at Kentucky* 8.2 12 3 3 1 8 1 0 0 1 1 0 0 2.3 27 10 13 3.11 April 23, 2011 at Kentucky* 8.0 5 3 3 4 5 0 0 1 1 0 1.3 27 11 13 3.11 April 23, 2011 at Kentucky* 5.2 8 1 1 2 9 1 0								-							· ·						
April 23, 2011 at Kentucky* 8.0 5 3 3 4 5 0 0 1 1 0 1.3 27 11 13 3.11 April 24, 2011 at Kentucky* 5.2 8 1 1 2 9 1 0 0 0 0 0 5.1 28 11 13 3.09 April 29, 2011 at Georgia* 8.0 8 3 1 2 1 1 0 0 0 1 0 0 1.4 0 0 0 1.4 0 0 0 1 0																-					
April 24, 2011 at Kentucky* 5.2 8 1 1 2 9 1 0 0 0 0 0 5.1 28 11 13 3.09 April 29, 2011 at Georgia* 8.0 8 3 3 1 2 1 0 0 0 10.4 29 12 13 3.09 April 30, 2011 at Georgia* 8.0 8 3 3 1 2 1 1 0 0 1 0 0.3 29 12 13 3.09 May 1, 2011 at Georgia* 8.0 8 3 3 1 2 1 1 0 0 0 1 1 0 0.3 13 3.3 3.09 May 1, 2011 SE MISSOURI STATE 9.0 7 3 2 1 7 1 0	-							-				-	-		-	-					
April 29, 2011 at Georgia* 9.0 9 4 3 0 9 1 0 1 0 0 1 0 0 1 0 0 1 0 0 1 0 0 1 0 0 1 0 0 1 0 0 1 0 0 1 0 0 0 1 0 0 0 1 1 0 0 2 1 1 3 3.08 May 1, 2011 at Georgia* 8.0 8 3 3 1 2 1 1 0 0 0 1 1 0 0 0 1 1 0 0 0 1 1 0 0 1 3.09 1 3.09 1 3.09 1 3.09 1 3.09 1 3.00 0 0 0 0 5.5 3.0 1 1 0 0 5.5 3.0 0 0 0 0 0 3.5 15 15.1		I						-	-												
April 30, 2011 at Georgia* 8.0 8 3 3 1 2 1 1 0 0 0 1 0 0.3 29 12 13 3.09 May 1, 2011 at Georgia* 8.2 9 6 6 5 4 2 0 1 0 0 2 1 1 5.6 29 13 13 3.09 May 3, 2011 SE MISSOURI STATE 9.0 9 6 6 5 5 2 0 0 0 0 0 0 0 5.6 30 14 13 3.16 May 4, 2011 #SE MISSOURI STATE 9.0 7 3 2 1 7 1 0 0 0 0 0 5.6 30 14 13 3.16 May 5, 2011 #5 FLORIDA* 9.0 7 3 3 2 7 3 0 0 0 0 0 31 14 13 3.16 May 13, 2011 at #A South Carolina* 9.0																					
May 1, 2011 at Georgia* 8.2 9 6 6 5 4 2 0 1 0 0 2 1 1 5-6 29 13 13 3.17 May 3, 2011 SE MISSOURI STATE 9.0 7 0 0 7 6 0 0 0 0 0 0 0 5-6 30 14 13 3.16 May 4, 2011 SE MISSOURI STATE 9.0 7 3 2 7 3 0 0 0 2 2 0 4.3 31 14 13 3.16 May 5, 2011 #5 FLORIDA* 9.0 7 3 3 2 7 3 0 0 0 0 2 0 5.3 32 14 14 3.13 May 6, 2011 #5 FLORIDA* 9.0 7 2 1 5 9 1 0 0 0 0 0 5.3 32 14 14 3.13 May 13, 2011 at#A South Carolina* 8.0		v					-	-			-		-	-	-						
May 3, 2011 SE MISSOURI STATE 9.0 7 0 0 7 6 0 0 0 1 1 0 10.0 30 13 13 3.09 May 4, 2011 SE MISSOURI STATE 9.0 9 6 6 5 5 2 0 0 0 0 5.6 30 14 13 3.13 May 6, 2011 #5 FLORIDA* 9.0 7 3 2 1 7 1 0 1 0 0 5.6 30 14 13 3.13 May 6, 2011 #5 FLORIDA* 9.0 7 3 3 2 7 3 0 0 0 1 0 0 5.3 32 14 14 3.13 May 7, 2011 #5 FLORIDA* 9.0 7 2 1 5 9 1 0 0 0 1 0 6.2 33 16 15 3.12 May 13, 2011 at #4 South Carolina* 8.0 12 6 6 1 5		V												-	-						
May 4, 2011 SE MISSOURI STATE 9.0 9 6 6 5 5 2 0 0 2 0 0 5-6 30 14 13 3.16 May 5, 2011 #5 FLORIDA* 9.0 7 3 2 1 7 1 0 1 0 0 2 2 0 4.3 31 14 13 3.13 May 6, 2011 #5 FLORIDA* 9.0 7 3 2 7 3 0 0 0 2 0 5.3 32 14 14 3.13 May 7, 2011 #5 FLORIDA* 9.0 7 2 1 5 9 1 0 0 0 0 0 2 0 5.3 32 15 15 3.12 May 13, 2011 at #4 South Carolina* 8.0 14 7 7 6 3 1 0 2 2 0 0 0 5.3 31 15 3.12 May 15, 2011 at #4 South Carolina* 8.0 14<																-					
May 5, 2011 #5 FLORIDA* 9.0 7 3 2 1 7 1 0 1 0 0 2 2 0 4.3 31 14 13 3.13 May 6, 2011 #5 FLORIDA* 9.0 7 3 3 2 7 3 0 0 0 0 2 0 5.3 32 14 14 3.13 May 6, 2011 #5 FLORIDA* 9.0 9 5 5 3 8 0 0 1 0 0 3.5 32 14 14 3.13 May 13, 2011 at #4 South Carolina* 9.0 7 2 1 5 9 1 0 0 0 0 0 6.2 33 16 15 3.19 15 3.12 May 15, 2011 at #4 South Carolina* 8.0 14 7 7 6 3 1 0 2 0 0 0 0 6.2 33 16 15 3.19 May 15, 2011 UL MARTIN					-	-		-	-		-	-	-			-			-	-	
May 6, 2011 #5 FLORIDA* 9.0 7 3 3 2 7 3 0 0 0 0 2 0 5-3 32 14 14 3.13 May 7, 2011 #5 FLORIDA* 9.0 9 5 5 3 8 0 0 1 0 0 3.5 32 14 14 3.13 May 7, 2011 #5 FLORIDA* 9.0 7 2 1 5 9 1 0 0 1 0 6.2 33 15 15 3.12 May 14, 2011 at #4 South Carolina* 8.0 12 6 6 1 5 1 0 2 0 0 0 5.6 33 16 15 3.19 May 15, 2011 at #4 South Carolina* 8.0 14 7 7 6 3 1 0 <td></td>																					
May 7, 2011 #5 FLORIDA* 9.0 9 5 5 3 8 0 0 1 0 0 3.5 32 15 14 3.17 May 13, 2011 at #4 South Carolina* 9.0 7 2 1 5 9 1 0 0 0 0 0 0 6 62 33 15 15 3.12 May 14, 2011 at #4 South Carolina* 8.0 12 6 6 1 5 1 0 2 2 0 0 0 5 63 16 15 3.12 May 15, 2011 at #4 South Carolina* 8.0 14 7 7 6 3 1 0 2 0 0 0 0 6 2 2 2 8 0																					
May 13, 2011 at #4 South Carolina* 9.0 7 2 1 5 9 1 0 0 0 1 0 6-2 33 15 15 3.12 May 14, 2011 at #4 South Carolina* 8.0 12 6 6 1 5 1 0 2 2 0 0 0 5-6 33 16 15 3.19 May 15, 2011 at #4 South Carolina* 8.0 14 7 7 6 3 1 0 2 0 0 0 6-2 33 16 15 3.12 May 17, 2011 UT MARTIN 9.0 6 2 2 2 8 0 0 0 0 0 6 2 34 17 15 3.28 May 19, 2011 OLE MISS* 9.0 7 2 2 1 9 0 0 0 0 0 0 0 1.2 34 18 15 3.23 May 21, 2011 OLE MISS* 7.0 6 3																					
May 14, 2011 at #4 South Carolina* 8.0 12 6 6 1 5 1 0 2 2 0 0 0 5-6 33 16 15 3.19 May 15, 2011 at #4 South Carolina* 8.0 14 7 7 6 3 1 0 2 0 0 0 6-2 34 17 15 3.28 May 17, 2011 UT MARTIN 9.0 6 2 2 2 8 0 0 0 0 0 6-2 34 17 15 3.28 May 19, 2011 OLE MISS* 9.0 7 2 2 1 9 0 0 0 0 0 0 0 1.2 34 18 15 3.23 May 21, 2011 OLE MISS* 7.0 6 3 3 7 3 1 0 1 1 0 2.0 5.3 36 18 17 3.19 May 21, 2011 OLE MISS* 7.0 6 3 3			9.0		2				1		0		0	0		0			15		
May 17, 2011 UT MARTIN 9.0 6 2 2 2 8 0 0 0 0 0 6 2 3.25 May 19, 2011 OLE MISS* 9.0 7 2 2 1 9 0 0 0 0 0 0 0 1.2 34 18 15 3.23 May 21, 2011 OLE MISS* 7.0 4 0 0 1 3 1 0 0 0 1 0 1.2 34 18 15 3.23 May 21, 2011 OLE MISS* 7.0 6 3 3 7 3 1 0 1 1 0 2.0 5.3 36 18 17 3.19 May 25, 2011 vs. Alabama! 9.0 11 7 6 2 2 7 3 0 0 0 3 0 7.2 37 19 18 3.22 May 26, 2011 vs. Alabama! 9.0 2 1 1 3 6 1 <td< td=""><td>May 14, 2011</td><td>at #4 South Carolina*</td><td>8.0</td><td></td><td>6</td><td>6</td><td></td><td>5</td><td>1</td><td>0</td><td>2</td><td>2</td><td>0</td><td>0</td><td>0</td><td>0</td><td>5-6</td><td>33</td><td>16</td><td></td><td>3.19</td></td<>	May 14, 2011	at #4 South Carolina*	8.0		6	6		5	1	0	2	2	0	0	0	0	5-6	33	16		3.19
May 19, 2011 OLE MISS* 9.0 7 2 2 1 9 0 0 0 0 0 0 1.2 34 18 15 3.23 May 21, 2011 OLE MISS* 7.0 4 0 0 1 3 1 0 0 0 0 1 0 2.0 35 18 16 3.18 May 21, 2011 OLE MISS* 7.0 6 3 3 7 3 1 0 1 2 0 5.3 36 18 17 3.19 May 25, 2011 vs. Alabama! 9.0 11 7 6 2 2 1 0 1 1 0 4.7 36 19 17 3.24 May 26, 2011 vs. Alabama! 9.0 2 1 1 3 6 1 0 0 0 0 0 4.13 18 3.22 May 27, 2011 vs. Alabama! 9.0 2 1 1 3 6 1 0 0	May 15, 2011	at #4 South Carolina*	8.0	14	7	7	6	3	1	0	2	0	0	2	2	0	1-7	33	17	15	3.28
May 21, 2011 OLE MISS* 7.0 4 0 0 1 3 1 0 0 0 1 0 2.0 35 18 16 3.18 May 21, 2011 OLE MISS* 7.0 6 3 3 7 3 1 0 1 1 0 2.0 5.3 36 18 17 3.19 May 25, 2011 vs. Alabama! 9.0 11 7 6 2 2 1 0 1 1 0 4.7 36 19 17 3.24 May 26, 2011 vs. Alabama! 9.0 2 1 1 0 1 1 1 0 4.7 36 19 17 3.24 May 26, 2011 vs. Mississippi State! 9.0 2 1 1 3 6 1 0 0 0 0 0 4.1 38 19 19 3.18 May 27, 2011 vs. Alabama! 9.0 2 1 1 3 6 4 2 0	May 17, 2011		9.0	6	2	2	2	8	0	0	0	0	0	0	0	0	6-2	34	17		
May 21, 2011 OLE MISS* 7.0 6 3 3 7 3 1 0 1 1 0 1 2 0 5-3 36 18 17 3.19 May 25, 2011 vs. Alabama! 9.0 11 7 6 2 2 1 0 1 1 1 0 4-7 36 19 17 3.24 May 26, 2011 vs. Mississippi State! 9.0 8 2 2 2 7 3 0 0 0 3 0 7-2 37 19 18 3.22 May 27, 2011 vs. Alabama! 9.0 2 1 1 3 6 1 0 0 0 0 4-1 38 19 19 3.18 May 28, 2011 vs. #4 Vanderbilt! 8.0 5 3 3 6 4 2 0 1 1 0 1 2 0 2-3 38 20 19 3.18 June 3, 2011 vs. Charlotte + 9.0 7<	May 19, 2011		9.0	7	2	2	1	9	0	0	0	0	0	0	0	0	1-2	34	18		3.23
May 25, 2011 vs. Alabama! 9.0 11 7 6 2 2 1 0 1 1 1 0 4-7 36 19 17 3.24 May 26, 2011 vs. Mississippi State! 9.0 8 2 2 2 7 3 0 0 0 0 3 0 7-2 37 19 18 3.22 May 27, 2011 vs. Alabama! 9.0 2 1 1 3 6 1 0 0 0 0 0 4-7 36 19 17 3.24 May 27, 2011 vs. Alabama! 9.0 2 1 1 3 6 1 0 0 0 0 4-1 38 19 19 3.18 May 28, 2011 vs. #4 Vanderbilt! 8.0 5 3 3 6 4 2 0 1 1 2 0 2-3 38 20 19 3.18 June 3, 2011 vs. Charlotte + 9.0 7 3 2 <td< td=""><td></td><td></td><td></td><td></td><td></td><td></td><td></td><td></td><td></td><td>0</td><td>0</td><td>0</td><td></td><td>0</td><td></td><td>0</td><td>2-0</td><td>35</td><td></td><td></td><td></td></td<>										0	0	0		0		0	2-0	35			
May 26, 2011 vs. Mississippi State! 9.0 8 2 2 2 7 3 0 0 0 3 0 7-2 37 19 18 3.22 May 27, 2011 vs. Alabama! 9.0 2 1 1 3 6 1 0 0 0 0 0 4.1 38 19 19 3.18 May 28, 2011 vs. #4 Vanderbilt! 8.0 5 3 3 6 4 2 0 1 1 0 4.1 38 19 19 3.18 June 3, 2011 vs. Charlotte + 9.0 7 3 2 4 5 0 0 1 2 0 2.3 38 20 19 3.18 June 3, 2011 vs. Charlotte + 9.0 7 3 2 4 5 0 0 1 0 0 2 2.3 38 21 19 3.18 June 4, 2011 vs. New Mexico + 9.0 4 0 3 10 0																					
May 27, 2011 vs. Alabama! 9.0 2 1 1 3 6 1 0 0 0 0 0 4.1 38 19 19 3.18 May 28, 2011 vs. #4 Vanderbilt! 8.0 5 3 3 6 4 2 0 1 1 0 1 2 0 2.3 38 20 19 3.18 June 3, 2011 vs. Charlotte + 9.0 7 3 2 4 5 0 0 1 0 1 2 0 2.3 38 20 19 3.18 June 3, 2011 vs. Charlotte + 9.0 7 3 2 4 5 0 0 1 0 0 2.3 38 21 19 3.18 June 4, 2011 vs. New Mexico + 9.0 4 0 3 10 0 0 0 0 0 0 0 3.0 3.0 3.10 June 5, 2011 vs. Charlotte + 9.0 6 3 2											-										
May 28, 2011 vs. #4 Vanderbilt! 8.0 5 3 3 6 4 2 0 1 1 0 1 2 0 2.3 38 20 19 3.18 June 3, 2011 vs. Charlotte + 9.0 7 3 2 4 5 0 0 1 0 1 2 0 2.3 38 20 19 3.18 June 3, 2011 vs. Charlotte + 9.0 7 3 2 4 5 0 0 1 0 0 2.3 38 20 19 3.18 June 4, 2011 vs. New Mexico + 9.0 4 0 0 3 10 0 0 0 0 0 3.09 21 20 3.10 June 5, 2011 vs. Charlotte + 9.0 6 3 2 1 6 0 0 1 0 11.3 40 22 20 3.10 June 5, 2011 at #10 Arizona State + 9.0 14 13 10 8 7<																					
June 3, 2011vs. Charlotte +9.073245001001202.33821193.16June 4, 2011vs. New Mexico +9.0400310000000003.03921203.10June 5, 2011vs. Charlotte +9.063216001001011.34021203.09June 5, 2011at #10 Arizona State +9.014131087311400204.134022203.20																					
June 4, 2011 vs. New Mexico + 9.0 4 0 0 3 10 0 0 0 0 0 0 0 0 3.0 3.9 2.1 20 3.10 June 5, 2011 vs. Charlotte + 9.0 6 3 2 1 6 0 0 1 0 11.3 40 21 20 3.09 June 5, 2011 at #10 Arizona State + 9.0 14 13 10 8 7 3 1 1 4 0 0 2 0 4.13 40 22 20 3.20											-										
June 5, 2011 vs. Charlotte + 9.0 6 3 2 1 6 0 0 1 0 0 1 3 40 21 20 3.09 June 5, 2011 at #10 Arizona State + 9.0 14 13 10 8 7 3 1 1 4 0 2 0 4.13 40 22 20 3.20																					
June 5, 2011 at #10 Arizona State + 9.0 14 13 10 8 7 3 1 1 4 0 0 2 0 4-13 40 22 20 3.20																					
101010 342.2 474 222 133 204 447 37 37 3 27 20 37 32 3 324222 40 22 20 3.20	Julie 3, 2011																				
		1 51015	J72.2	7/4		133	204	77/	57	J	21	20	U	37	52	J	JLTLLL	τU	~~	20	5.20




TEAM & INDIVIDUAL GAME HIGHS

	ream superlatives	IND	IVIDUAL SUPERLATIVES
Batting:		Batting:	
At bats:	41, at San Diego State (March 10, 2011)	At bats:	6, Kyle Robinson at San Diego State (March 11, 20
	41, at Auburn (March 18, 2011)		6, Matt Reynolds at Auburn (March 18, 2011)
Runs scored:	15, vs. Wisconsin-Milwaukee (March 4, 2011)		6, Collin Kuhn at Auburn (March 18, 2011)
Hits:	16, at San Diego State (March 11, 2011)	Runs scored:	4, Matt Reynolds vs. Wisconsin-Milwaukee (March 5, 2
RBIs:	14, vs. Wisconsin-Milwaukee (March 4, 2011)		4, Dominic Ficociello at San Diego State (March 10, 2
Doubles:	5, at San Diego State (March 11, 2011)	Hits:	4, eight times
Triples:	2, vs. Texas State (April 6, 2011)	RBIs:	5, Kyle Robinson vs. Delaware State (Feb. 20, 20
	2, vs. Florida (May 5, 2011)		5, Dominic Ficociello vs. Wisconsin-Milwaukee (March 5, 2
Home runs:	3, vs. Wisconsin-Milwaukee (March 4, 2011)		5, Kyle Robinson vs. UT Martin (May 17, 2011)
Total bases:	29, at San Diego State (March 11, 2011)	Doubles:	2, six times
Walks:	8, at Memphis (March 23, 2011)	Triples:	1, 16 times
Strikeouts:	14, at San Diego State (March 12, 2011)	Home runs:	2, Kyle Robinson vs. Mississippi State (April 15, 2
Sac hits:	4, at Auburn (March 18, 2011)	Total bases:	9, Kyle Robinson vs. Mississippi State (April 15, 2
	4, vs. LSU (April 8, 2011)	Walks:	3, Sam Bates vs. LSU (April 10, 2011)
Sac flies:	3, vs. Wisconsin Milwaukee (March 4, 2011)	Strikeouts:	4, Jacob Morris vs. Kansas (March 15, 2011)
Stolen bases	7, at Georgia (May 1, 2011)	Sac hits:	2, Dominic Ficociello vs. LSU (April 8, 2011)
lit by pitch:	5, vs. Wisconsin-Milwaukee (March 6, 2011)		2, Jacob Morris vs. LSU (April 8, 2011)
Caught stealing:	3, vs. LSU (April 9, 2011)	Sac flies:	2, Dominic Ficociello vs. Wisconsin-Milwaukee (March 4, 2
Runners LOB:	12, at Georgia (May 1, 2011)	Otalas haves	2, Collin Kuhn at Auburn (March 20, 2011)
	12, at South Carolina (May 13, 2011)	Stolen bases	3, Tim Carver at Georgia (April 29, 2011)
	12, at South Carolina (May 14, 2011)	Ula hu nitehu	3, Matt Reynolds vs. SE Missouri State (May 4, 2
Hit into DP:	3, vs. Wisconsin-Milwaukee (March 4, 2011)	Hit by pitch:	2, four times
	-,,	Caught stealing: Runners LOB:	1, 27 times 7, Jarrod McKinney vs. LSU (April 8, 2011)
Fielding:			
Putouts:	33, at Auburn (March 18, 2011)	Fielding:	
Assists:	17, vs. Charlotte (June 3, 2011)	Putouts:	15, James McCann vs. Delaware State (Feb. 18, 20
Errors:	6, vs. Wisconsin-Milwaukee (March 5, 2011)		15, James McCann at San Diego State (March 13, 2
Passed balls:	1, vs. McNeese State (March 2, 2011)		15, Dominic Ficociello vs. Vanderbilt (March 26, 201
	1, at Georgia (April 30, 2011)	Assists:	10, Bo Bigham vs. Vanderbilt (March 26, 2011)
DPs turned:	3, vs. Wisconsin-Milwaukee (March 5, 2011)	Errors:	3, Bo Bigham vs. Vanderbilt (March 26, 2011)
	3, vs. LSU (April 8, 2011)	Passed balls:	1, James McCann vs. McNeese State (March 2, 2
	3, vs. Mississippi State (May 26, 2011)		1, James McCann at Georgia (April 30, 2011)
Pitching:		Pitching:	
nnings pitched:	11.0, at Auburn (March 18, 2011)	Innings pitched:	9.0, DJ Baxendale vs. Florida (May 5, 2011)
Runs allowed:	13, at Arizona State (June 5, 2011)		9.0, Ryne Stanek vs. Charlotte (June 5, 2011)
Earned Runs:	10, at Arizona State (June 5, 2011)	Runs allowed:	8, Brandon Moore vs. Wisconsin Milwaukee (March 5, 2
Walks allowed:	8, at Arizona State (June 5, 2011)	Earned Runs:	6, four times
Strikeouts:	15, at San Diego State (March 13, 2011)	Walks allowed:	5, Barrett Astin at San Diego State (March 13, 2
Hits allowed:	14, at South Carolina (May 15, 2011)	Strikeouts:	10, Barrett Astin vs. Mississippi State (April 16, 2
	14, at Arizona State (June 5, 2011)	Hits allowed:	8, six times
Doubles allowed:	3, four times	Doubles allowed:	3, Randall Fant vs. Florida (May 6, 2011) 2, D.I. Davandela va. Minsierinai State (May 20, 2
Friples allowed:	1, five times		3, DJ Baxendale vs. Mississippi State (May 26, 2
Homers allowed:	2, five times	Triples allowed:	1, five times 2. Puge Stanek va. Wiggenein Mikugukas (Mareh 4. 2
Wild pitches:	4, at Arizona State (June 5, 2011)	Homers allowed:	2, Ryne Stanek vs. Wisconsin-Milwaukee (March 4, 2 2, Ryne Stanek vs. Tayae State (April 6, 2011)
Hit batters:	4, at Auburn (March 18, 2011)	Wild nitober:	2, Ryne Stanek vs. Texas State (April 6, 2011)
	4, at Auburn (March 20, 2011)	Wild pitches:	2, four times 2. Cada Lunch va Vandarbilt (March 25, 2011)
		Hit batters:	3, Cade Lynch vs. Vanderbilt (March 25, 2011)



Kyle Robinson had Arkansas' only multi-homer game of 2011, hitting a pair of roundtrippers in the Razorbacks' win over Mississippi State on April 15.



Ryne Stanek threw a complete game against Charlotte in the NCAA Tournament, allowing three runs, two earned, and striking out six.

MISCELLANEOUS STATS

	Ż
\[F	

Tot

4 5+

		SI	SRIE	s st	ATS					
Batting	W-L	Avg.	R	н	2B	3B	HR	RBI	BB	SO
Delaware State	3-0	.327	24	32	9	2	1	19	18	8
Utah	3-0	.247	18	23	5	1	0	16	15	27
McNeese State	1-1	.304	14	21	2	0	1	13	7	6
Wisconsin-Milwaukee	3-0	.344	35	33	3	1	5	32	14	13
San Diego State	3-1	.296	30	42	13	1	4	21	11	38
Kansas	1-0	.258	4	8	1	0	1	4	1	10
Auburn	1-2	.297	18	33	9	1	0	18	8	26
Memphis	2-0	.197	14	12	2	0	1	13	14	19
Vanderbilt	1-2	.167	4	15	0	0	1	4	9	29
Alabama	1-2	.260	10	26	2	0	2	10	8	25
Texas State	1-0	.382	6	13	4	2	1	5	4	6
LSU	3-0	.227	11	20	3	2	3	10	8	18
Missouri State	1-0	.258	2	8	0	0	0	1	1	11
Mississippi State	2-1	.300	15	30	6	0	3	15	7	24
Oral Roberts	1-0	.206	6	7	2	0	1	6	2	11
Kentucky	1-2	.202	8	17	6	0	1	8	6	19
Georgia	1-2	.283	15	30	5	1	1	15	12	14
SE Missouri State	1-1	.296	15	21	6	0	2	14	8	9
Florida	2-1	.226	12	21	3	2	3	12	5	17
South Carolina	1-2	.303	12	33	3	0	1	10	11	25
UT Martin	1-0	.267	6	8	0	0	1	6	6	4
Ole Miss	2-1	.250	8	18	2	0	3	8	9	18
SEC Tournament	2-2	.272	17	37	7	1	1	15	7	30
Tempe Regional	2-2	.265	20	36	7	2	1	18	7	34
Pitching	W-L	ERA	H	R	ER	BB	SO	SV	Score	
Delaware State	3-0	0.67	13	2	2	12	37	2	24-2	
Utah	3-0	2.33	20	7	7	6	18	1	18-7	
McNeese State	1.1	5.50	19	11	11	10	18	1	14-11	
Wisconsin-Milwaukee	3-0	5.33	31	18	16	9	21	0	35-18	
San Diego State	3-1	3.53	30	15	14	18	40	2	30-15	
Kansas	1-0	1.00	5	2	1	2	8	1	4-2	
Auburn	1-2	7.00	31	22	21	12	21	0	18-22	
Memphis Vendentilt	<u>2-0</u> 1-2	1.50	14	5	3	7	15	0	<u>14-5</u> 4-7	
Vanderbilt Alabama	1-2	<u>1.33</u> 2.52	<u>21</u> 19	7	4	9	<u>17</u> 14	<u>0</u> 1	10-13	
Texas State	1-2	4.00	8	5	4	3	14	1	6-5	
LSU	3-0	4.00	<u> </u>	7	 5	12	25	1	11.7	
Missouri State	1-0	1.07	6	1	1	12	- 25	1	2.1	
Mississippi State	2-1	3.33	26	11	10	10	25	1	15-11	
Oral Roberts	1-0	5.00	<u></u> 7	5	5	4	11	1	6-5	
Kentucky	1-0	2.82	25	7	7	7	22	0	8-7	
Georgia	1-2	4.21	26	13	12	6	15	0	15-13	
SE Missouri State	1.1	3.00	16	6	6	12	11	0	15-6	
Florida	2-1	3.33	23	11	10	6	22	1	12-11	
South Carolina	1-2	5.04	33	15	14	12	17	1	15-12	
UT Martin	1-2	2.00	 6	2	2	2	8	0	6-2	
Ole Miss	2-1	1.96	17	<u> </u>	<u> </u>	 9	 15	2	8-5	
SEC Tournament	2-1	3.09	26	13	12	13	19	2	17-13	
Tempe Regional	2-2	3.50	31	19	12	16	28	1	20-19	
rempe negional	2.7	0.00	JI	13	14	10	20	1	20.19	

MISCELLANEOUS BATTING

3

2

Multiple Hit Games

20	Dominic Ficociello	12	5	3		20
28	Kyle Robinson	15	3	1		19
12	Bo Bigham	15	3	1		19
25	Collin Kuhn	10	4	1		15
27	James McCann	11	3	1		15
14	Jarrod McKinney	12	2			14
5	Matt Reynolds	10	1	1		12
18	Tim Carver	8				8
1	Matt Vinson	1	1			2
11	Franco Broyles	2				2
16	Sam Bates	1				1
21	Kyle Atkins	1				1
4	Jacob Morris		1			1
19	Jake Wise		1			1
10	Total	98	24	8	0	130
	tiple RBI Games	2	3	4	5+	Tot
20	Dominic Ficociello	7	5	1	1	14
28	Kyle Robinson	6	2	2	2	12
25	Collin Kuhn	8	4			12
27	James McCann	9	2			11
5	Matt Reynolds	5				5
12	Bo Bigham	4				4
14	Jarrod McKinney	4				4
11	Franco Broyles	2				2
18	Tim Carver		1			1
1	Matt Vinson			1		1
19	Jake Wise		1			1
	Total	45	15	4	3	67
Hitt	ing Streaks	Lor	igest		Ci	irrent
12	Bo Bigham		15			3
20	Dominic Ficociello		12			
28	Kyle Robinson		8			
27	James McCann		8			3
14	Jarrod McKinney		6			6
5	Matt Reynolds		6			1
25	Collin Kuhn		6			
18	Tim Carver		5			
4	Jacob Morris		4			
4 16	Sam Bates		4			
1	Matt Vinson		3			1
<u> </u> 11	Franco Broyles		3			3
<u>11</u> 19	Jake Wise		2			J
29	Eric Fisher		2			
23	LIIG FISHEI		۷			

Read	ched Base Streaks	Longest	Current
12	Bo Bigham	15	10
25	Collin Kuhn	15	15
28	Kyle Robinson	14	
27	James McCann	13	3
14	Jarrod McKinney	12	9
5	Matt Reynolds	12	2
20	Dominic Ficociello	12	3
18	Tim Carver	10	2
4	Jacob Morris	8	
1	Matt Vinson	6	1
16	Sam Bates	5	3
21	Kyle Atkins	3	1
11	Franco Broyles	3	3
26	Jacob Rice	3	2
29	Eric Fisher	3	
19	Jake Wise	2	

2

2

2

1

26

Jacob Rice

21 Kyle Atkins



RAZORBACK HOME RUN CHART

I. Bighan, B. 3 Feb. 20 Delaware State PONTELAJ * 0 8 0 2.0 6.0 W 10.0 2. Robinson, K. 8 March 2 McNeese State Rowland 3 1 0 2.0 0.0 W 8.3 3. Robinson, K. 9 March 4 Witsconsin-Mixwakee UHEN 1 8 0 3.1 11.6 W 15.6 5. Vinson, M. 9 March 5 Witsconsin-Mixwakee UHEN 1 8 1 0.0 14.6 W 15.6 6. Reynolds, M. 10 March 10 Witsconsin-Mixwakee DERADORANA 0 6 0 3.1 0.9 W 12.4 9. Reynolds, M. 13 March 11 at Son Diego State MILLER 1 1 1 2.2 0.0 W 11.6 10. Kehn, G. 12 March 13 at Son Diego State MILLER 2 0.0 0.1	No.	Player	Gm#	Date	Opponent	Pitcher	On Base	Inn	Outs	Count	Score	Final
S. Robinson, K. 9 March 4 Wiscensin-Milwaukes UHEN 1 8 0 3-1 11-6 W156 4. McKnney, J. 9 March 4 Wiscensin-Milwaukes UHEN 1 8 1 1.00 14.6 W156 5. Visson, M. 9 March 4 Wiscensin-Milwaukes UHEN 0 6 0 3-1 10.9 W158 7. Robinson, K. 11 March 6 Wiscensin-Milwaukes PLECE 1 7 2 0.0 3.3 W7.3 8. Kuhn, C. 12 March 10 at San Diego State MILLER 1 1 1 2.2 0.0 W118 10. Kohn, C. 13 March 11 at San Diego State MILLER 7 0 0.2 1 W 42 11. McCann, J. 20 March 2 Warch 10 wt San Diego State SWANSON 0 7 0 0.2	1.	Bigham, B.	3	Feb. 20	Delaware State	PORTELA,J	* 0	8	0	2-0	6-0	W 10-0
4. McKinney, J. 9 March 4 Wisconsin-Milwauke UHEN 1 8 1 1-0 12.6 W 15.8 5. Virsson, M. 9 March 4 Wisconsin-Milwauke UHEN 0 8 1 0.0 14.4 W 15.9 7. Robinson, K. 11 March 5 Wisconsin-Milwauke PIERCE 1 7 2 0.0 3.3 W 7.3 8. Kuhn, C. 12 March 10 at San Diego State MILLER 1 1 1.2 0.0 W11.6 10. Kahn, C. 13 March 11 at San Diego State MILLER 2 2 2.0 W 11.6 11. McCann, J. 20 March 13 at San Diego State SWANSON<* 0	2.	Robinson, K.	8	March 2	McNeese State	Rowland	3	1	0	2-0	0-0	W 8-3
5. Vinson, M. 9 March 4 Wisconsin-Milwaukee UHEN 0 8 1 0-0 14-8 W 15-8 6. Reynolds, M. 10 March 5 Wisconsin-Milwaukee SUKOWATY 0 6 0 3-1 10-9 W 13-9 7. Robinson, K. 11 March 0 Stan Diego State PIERCE 1 7 2 0-0 3-3 W 7-3 8. Kuhn, C. 12 March 10 at San Diego State MILER 1 1 1 2.2 0.0 W 11-8 10. Kuhn, C. 13 March 11 at San Diego State MILER .2 2 2.0 W 11-8 11. McCann, J. 20 March 2 vs Menghis Sharp * 0 7 0 3-2 1-2 W 7-2 13. McCann, J. 20 March 2 Vandetbit Gavin 0 7 0 3-2 0.0 1.4 1 <td>3.</td> <td>Robinson, K.</td> <td>9</td> <td>March 4</td> <td>Wisconsin-Milwaukee</td> <td>UHEN</td> <td>* 0</td> <td>8</td> <td>0</td> <td>3-1</td> <td>11-6</td> <td>W 15-6</td>	3.	Robinson, K.	9	March 4	Wisconsin-Milwaukee	UHEN	* 0	8	0	3-1	11-6	W 15-6
B. Reynolds, M. 10 March 5 Wisconsin-Milwaukee SUKOWATY * 0 6 0 3.1 10.9 W 13.9 7. Robinson, K. 11 March 10 Wisconsin-Milwaukee PIRDE .1 7 2 0.0 3.3 W 7.3 8. Kuhn, C. 12 March 11 at San Diago State MILLER .1 1 2.2 0.0 W11.6 10. Kuhn, C. 13 March 11 at San Diago State MILLER .2. 2 2.0 W 11.6 11. McCann, J. 15 March 15 Kanch S Kansas Taylor, T. *0 7 0 1.0 4.0 W 2.2 12. Robinson, K. 16 March 15 Kancas Taylor, T. *0 7 0 3.2 1.2 W 7.2 13. McCann, J. 23 March 26 Vandurbiit Garvin 0 7 2 0.0 0.1 1.2	4.	McKinney, J.	9	March 4	Wisconsin-Milwaukee	UHEN	.1	8	1	1-0	12-6	W 15-6
7. Robinson, K. 11 March B Wisconsin Milwaukee PIERCE .1 7 2 0.0 3.3 W 7.3 8. Kuhn, C. 12 March 10 at San Diego State MALRANDRIAN * 0 6 0 1.2 7.4 W124 9. Reynolds, M. 13 March 11 at San Diego State MILLER .2 2 2.0 2.0 W116 10. Kuhn, C. 13 March 11 at San Diego State SWANSON * 0 7 0 1.0 4.0 W 5.2 12. Rebinson, K. 18 March 25 Kansas Taylor, T. * 0 7 0 2.1 W 4.2 13. McCam, J. 23 March 26 Vanderhilt Garvin 0 7 0 2.2 1.2 LW 7.2 14. McCam, J. 28 April 6 Texas State Pitts, M. * 0 2 0 1.1 0.2 W 6.5 15. McCam, J. 28 April 6 Texas State Pitts, M. *	5.	Vinson, M.	9	March 4	Wisconsin-Milwaukee	UHEN	0	8	1	0-0	14-6	W 15-6
B. Kuhn, C. 12 March 10 at San Diego State HACHADDRIAN * 0 6 0 1.2 7.4 W 124 9. Reynolds, M. 13 March 11 at San Diego State MILLER 1 1 1 2.2 0.0 W 11-6 10. Kuhn, C. 13 March 11 at San Diego State MILLER 1 1 2.2 0.0 W 11-6 11. MCCam, J. 15 March 15 Kansas Taylor, T. * 0 7 0 3.2 1.2 W 7.2 14. MtCCam, J. 23 March 22 vs Memphis Sharp * 0 7 0 3.2 1.2 W 7.2 15. Kuhn, C. 23 April 2 at Alabama Kennedy * 0 7 0 3.2 1.2 W 7.2 16. Kocholo, 2.2 April 6 Texas State Pitts, M. * 0 2 0 1.4 0.5 0	6.	Reynolds, M.	10	March 5	Wisconsin-Milwaukee	SUKOWATY	* 0	6	0	3-1	10-9	W 13-9
9. Reynolds, M. 13 March 11 at San Diego State MILLER .1 1 1 2.2 0.0 W 11.6 10. Kuhn, C. 13 March 11 at San Diego State MILLER 7 0 1.0 4.0 W 5.2 11. McCann, J. 15 March 13 at San Diego State SWANSON * 0 7 0 1.0 4.0 W 5.2 12. Robinson, K. 16 March 12 Vanderbilt Garvin 0 7 0 3.2 1.2 W 7.2 14. McCann, J. 23 March 26 Vanderbilt Garvin 0 7 0 0.0 0.4 1.1.4 15. Kuhn, C. 25 April 2 at Alabama Morgan * 0 2 0 1.3 5 16. McCann, J. 26 April 6 Texas State Prits, M. * 0 2 0 1.1 0.2 W 6.5	7.	Robinson, K.	11	March 6	Wisconsin-Milwaukee	PIERCE	.1	7	2	0-0	3-3	W 7-3
10. Kuhn, C. 13 March 11 at San Diego State MILLER 2. 2 2 2.0 2.0 W11.6 11. McCann, J. 15 March 13 at San Diego State SWANSON * 0 7 0 1.0 4-0 W 5-2 12. Robinson, K. 16 March 22 vs Memphis Sharp * 0 7 0 3.2 1.2 W 7-2 14. McCann, J. 20 March 22 vs Memphis Sharp * 0 7 2 0.0 0.4 L 14 15. Kuhn, C. 26 April 2 at Alabama Kennedy * 0 8 0 1.1 2.5 L 3.5 16. McCann, J. 20 April 8 LSU McCane 0 6 1 3.2 0.0 W 4.3 20. Carwer, T. 31 April 10 LSU Alsup 1.1. 4 1 0.1 0 W 6.5	8.	Kuhn, C.	12	March 10	at San Diego State	HACHADORIAN	* 0	6	0	1-2	7-4	W 12-4
11. McCann, J. 15 March 13 at San Diego State SWANSON * 0 7 0 1.0 4.0 W 5-2 12. Robinson, K. 16 March 15 Kansas Taylor, T. * 0 7 0 3.2 1.2 W 4-2 13. McCann, J. 20 March 22 vs Memphis Sharp * 0 7 0 3.2 1.2 W 7-2 13. McCann, J. 23 March 26 Vanderbitt Garvin 0 7 0 3.2 1.2 W 7-2 15. Kuhn, C. 25 April 1 at Alabama Kennedy * 0 2 0 3.2 0.0 L 3.5 16. McCainn, J. 28 April 6 Texas State Pitts, M. * 0 2 0 1.1 0.2 W 6.5 17. Robinson, K. 30 April 10 LSU McCune 0 6 1 3.2 0.0 W 4.3	9.	Reynolds, M.	13	March 11	at San Diego State	MILLER	.1	1	1	2-2	0-0	W 11-6
12. Robinson, K. 16 March 15 Kansas Taylor, T. * 0 7 0 0.0 2.1 W 4.2 13. McCann, J. 20 March 22 vs Memphis Sharp * 0 7 0 3.2 1.2 W 7.2 14. McCann, J. 23 March 26 Vanderbitt Garvin 0 7 2 0.0 0.4 L 1.4 15. Kuhn, C. 25 April 1 at Alabama Kennedy 0 2 0 3.2 0.0 L 3.5 16. McCann, J. 26 April 6 Texas State Pitts, M. * 0 2 0 1.1 0.2 W 6.5 18. Ficociello, D 29 April 8 LSU McCune 0 6 1 3.2 0.0 W 2.4 19. McCann, J. 30 April 9 LSU Barry .2. 9 1 1.2 1.3 W 4.3 20. Carver, T. 31 April 10 LSU Alsup 1 4	10.	Kuhn, C.	13	March 11	at San Diego State	MILLER	2.	2	2	2-0	2-0	W 11-6
13. McCann, J. 20 March 22 vs Memphis Sharp * 0 7 0 3.2 1.2 W 7.2 14. McCann, J. 23 March 26 Vanderhilt Garvin 0 7 2 0.0 0.4 L 1.4 15. Kuhn, C. 25 April 1 at Alabama Kennedy * 0 8 0 1.1 2.5 L 3.5 16. McCann, J. 26 April 6 Texas State Prits, M. * 0 2 0 1.1 0.2 W 6.5 18. Ficociello, D 29 April 8 LSU McCune 0 6 1 3.2 0.0 W 2.0 19. McCann, J. 30 April 9 LSU Berry .2 9 1 1.2 1.3 W 4.3 20. Carver, T. 31 April 15 Mississipi State Stratton 0 4 0 1.0 2.5 W 6.5 23. Wise, J. 34 April 16 Mississipi State Stratton 1 <td>11.</td> <td>McCann, J.</td> <td>15</td> <td>March 13</td> <td>at San Diego State</td> <td>SWANSON</td> <td>* 0</td> <td>7</td> <td>0</td> <td>1-0</td> <td>4-0</td> <td>W 5-2</td>	11.	McCann, J.	15	March 13	at San Diego State	SWANSON	* 0	7	0	1-0	4-0	W 5-2
14. McCann, J. 23 March 26 Vanderbilt Garvin 0 7 2 0.0 0.4 1.14 15. Kuhn, C. 25 April 1 at Alabama Kennedy * 0 8 0 1.11 2.5 L 3.5 16. McCann, J. 26 April 6 Texas State Pitts, M. * 0 2 0 3.2 0.0 L 3.5 17. Robinson, K. 28 April 6 Texas State Pitts, M. * 0 2 0 1.1 0.2 W 6.5 18. Ficociello, D 29 April 8 LSU McCune 0 6 1 3.2 0.0 W 2.0 19. McCann, J. 30 April 9 LSU Berry .2. 9 1 1.2 1.3 W 4.3 20. Carver, T. 31 April 10 LSU Atsup 1 4 0 1.0 V2.0 W 5.4 21. Robinson, K. 33 April 15 Mississippi State Stratton 1	12.	Robinson, K.	16	March 15	Kansas	Taylor, T.	* 0	4	0	0-0	2-1	W 4-2
Industry Instruct	13.	McCann, J.	20	March 22	vs Memphis	Sharp	* 0	7	0	3-2	1-2	W 7-2
16. McCann, J. 26 April 2 at Alabama Morgan * 0 2 0 3.2 0.0 L 3.5 17. Robinson, K. 28 April 6 Texas State Pitts, M. * 0 2 0 1.1 0.2 W 6.5 18. Ficociello, D 29 April 8 LSU McCune 0 6 1 3.2 0.0 W 2.0 19. McCann, J. 30 April 9 LSU Berry 6 1 0.1 1.0 W 5.4 20. Carver, T. 31 April 10 LSU Alsup 1 4 1 0.1 1.0 W 5.4 21. Robinson, K. 33 April 15 Mississippi State Stratton 1 4 0 1.1 3.0 W 6.5 22. Robinson, K. 33 April 19 at Oral Roberts Johnson 1 4 0 1.1 W 5.1 24.	14.	McCann, J.	23	March 26	Vanderbilt	Garvin	0	7	2	0-0	0-4	L 1-4
17. Robinson, K. 28 April 6 Texas State Pitts, M. * 0 2 0 1-1 0-2 W 6-5 18. Ficociello, D 29 April 8 LSU McCune 0 6 1 3-2 0-0 W 2-0 19. McCann, J. 30 April 9 LSU Berry 9 1 1-2 1-3 W 4-3 20. Carver, T. 31 April 10 LSU Alsup 1 4 1 0-1 1-0 W 5-4 21. Robinson, K. 33 April 15 Mississippi State Stratton * 0 4 0 1-0 2.5 W 6-5 22. Robinson, K. 33 April 16 Mississippi State Stratton 1 8 0 1-1 3.0 W 6-5 23. Wise, J. 34 April 16 Mississippi State Rotton .1 4 0 1-1 0.0 W 6-5 25. McCann, J. 39 April 24 at Kentucky T. Rogers	15.	Kuhn, C.	25	April 1	at Alabama	Kennedy	* 0	8	0	1-1	2-5	L 3-5
18. Ficociello,D 29 April 8 LSU McCune 0 6 1 3-2 0-0 W 2-0 19. McCann, J. 30 April 9 LSU Berry 9 1 1-2 1-3 W 4-3 20. Carver, T. 31 April 10 LSU Alsup .1 4 1 0-1 10 W 5-4 21. Robinson, K. 33 April 15 Mississippi State Stratton * 0 4 0 1-0 2.5 W 6-5 22. Robinson, K. 33 April 16 Mississippi State Stratton 1 8 0 1-1 3-0 W 6-1 24. Ficociello,D 36 April 19 at Oral Roberts Johnson 1 4 0 1-1 0-0 W 6-5 25. McCann, J. 39 April 24 at Kentucky T. Rogers 0 7 2 1-0 6-1 W 10-4 <	16.	McCann, J.	26	April 2	at Alabama	Morgan	* 0	2	0	3-2	0-0	L 3-5
19. McCann, J. 30 April 9 LSU Berry 2. 9 1 1.2 1.3 W 4.3 20. Carver, T. 31 April 10 LSU Alsup 1 4 1 0.1 1.0 W 5.4 21. Robinson, K. 33 April 15 Mississippi State Stratton * 0 4 0 1.0 2.5 W 6.5 22. Robinson, K. 33 April 16 Mississippi State Stratton 1 8 0 1.1 3.5 W 6.5 23. Wise, J. 34 April 19 at Oral Roberts Johnson 1 4 0 1.1 0.0 W 6.5 24. Ficociello, D 36 April 24 at Kentucky T. Rogers * 0 6 0 1.1 4.1 W 5.1 25. McCann, J. 39 April 29 at Georgia Herman 0 7 2 1.0 6.1 W 10.4 </td <td>17.</td> <td>Robinson, K.</td> <td>28</td> <td>April 6</td> <td>Texas State</td> <td>Pitts, M.</td> <td>* 0</td> <td>2</td> <td>0</td> <td>1-1</td> <td>0-2</td> <td>W 6-5</td>	17.	Robinson, K.	28	April 6	Texas State	Pitts, M.	* 0	2	0	1-1	0-2	W 6-5
20. Carver, T. 31 April 10 LSU Alsup 1 4 1 0.1 1.0 W 54 21. Robinson, K. 33 April 15 Mississippi State Stratton * 0 4 0 1.0 2.5 W 6.5 22. Robinson, K. 33 April 15 Mississippi State Stratton 1 8 0 1.1 3.5 W 6.5 23. Wise, J. 34 April 16 Mississippi State Routt 2. 3 2 1.1 3.0 W 6.1 24. Ficociello, D 36 April 24 at Kentucky T. Rogers * 0 6 0 1.1 4.1 W 5.1 25. McCann, J. 39 April 29 at Georgia Herman 0 7 2 1.0 6.1 W 10.4 27. Ficociello, D 43 May 3 SE Missouri State PRICKETT, R. 1 1 1 0.0 0	18.	Ficociello,D	29	April 8	LSU	McCune	0	6	1	3-2	0-0	W 2-0
21. Robinson, K. 33 April 15 Mississippi State Stratton * 0 4 0 1.0 2.5 W 6.5 22. Robinson, K. 33 April 15 Mississippi State Stratton 1 8 0 1.1 3.5 W 6.5 23. Wise, J. 34 April 16 Mississippi State Routt 2. 3 2 1.1 3.0 W 6.1 24. Ficociello,D 36 April 19 at Oral Roberts Johnson 1 4 0 1.1 0.0 W 6.5 25. McCann, J. 39 April 24 at Kentucky T. Rogers * 0 6 0 1.1 4.1 W 5.1 26. Ficociello,D 40 April 29 at Georgia Herman 0 7 2 1.0 6.1 W10.4 27. Ficociello,D 43 May 3 SE Missouri State PRICKETT, R. 1 1 1 0.0 0.0 W 10.0 28. Bigham, B. 43 May 3 SE M	19.	McCann, J.	30	April 9	LSU	Berry	2.	9	1	1-2	1-3	W 4-3
22. Robinson, K. 33 April 15 Mississippi State Stratton 1 8 0 1-1 3-5 W 6-5 23. Wise, J. 34 April 16 Mississippi State Routt 2. 3 2 1-1 3-0 W 6-1 24. Ficociello,D 36 April 19 at Oral Roberts Johnson 1 4 0 1-1 0.0 W 6-5 25. McCann, J. 39 April 24 at Kentucky T. Rogers * 0 6 0 1-1 4.1 W 5-1 26. Ficociello,D 40 April 29 at Georgia Herman 0 7 2 1-0 6-1 W 10-4 27. Ficociello,D 43 May 3 SE Missouri State THOMAS,N. 1 3 2 2-2 5-0 W 10-0 28. Bigham, B. 43 May 5 Florida Randall 1 6 2 1-0 1-3 W 4-3 30. McKinney, J. 45 May 5 Florida <td< td=""><td>20.</td><td>Carver, T.</td><td>31</td><td>April 10</td><td>LSU</td><td>Alsup</td><td>.1</td><td>4</td><td>1</td><td>0-1</td><td>1-0</td><td>W 5-4</td></td<>	20.	Carver, T.	31	April 10	LSU	Alsup	.1	4	1	0-1	1-0	W 5-4
23. Wise, J. 34 April 16 Mississippi State Routt 2. 3 2 1.1 3.0 W 6.1 24. Ficociello,D 36 April 19 at Oral Roberts Johnson 1 4 0 1.1 0.0 W 6.5 25. McCann, J. 39 April 24 at Kentucky T. Rogers * 0 6 0 1.1 4.1 W 5.1 26. Ficociello,D 40 April 29 at Georgia Herman 0 7 2 1.0 6.1 W 10.4 27. Ficociello,D 43 May 3 SE Missouri State PRICKETT, R. 1 1 1 0.0 0.0 W 10.0 28. Bigham, B. 43 May 5 Florida Randall 1 6 2 1.0 1.3 W 4.3 30. McKinney, J. 45 May 5 Florida Randall *0 5 2 2.0 0.2 L 3.5 31. Reynolds, M. 47 May 7 Florida Whitson </td <td>21.</td> <td>Robinson, K.</td> <td>33</td> <td>April 15</td> <td>Mississippi State</td> <td>Stratton</td> <td>* 0</td> <td>4</td> <td>0</td> <td>1-0</td> <td>2-5</td> <td>W 6-5</td>	21.	Robinson, K.	33	April 15	Mississippi State	Stratton	* 0	4	0	1-0	2-5	W 6-5
24. Ficociello,D 36 April 19 at Oral Roberts Johnson .1 4 0 1.1 0.0 W 6-5 25. McCann, J. 39 April 24 at Kentucky T. Rogers * 0 6 0 1.1 4.1 W 5.1 26. Ficociello,D 40 April 29 at Georgia Herman 0 7 2 1.0 6-1 W 10.4 27. Ficociello,D 43 May 3 SE Missouri State PRICKETT, R. 1 1 1 0.0 0.0 W 10.0 28. Bigham, B. 43 May 3 SE Missouri State THOMAS, N. 1 3 2 2.2 5.0 W 10.0 29. Kuhn, C. 45 May 5 Florida Randall 1 6 2 1.0 1.3 W 4.3 30. McKinney, J. 45 May 7 Florida Randall *0 5 2 2.0 0.2 L 3.5 31. Reynolds, M. 47 May 7 Florida Whitson	22.	Robinson, K.	33	April 15	Mississippi State	Stratton	.1	8	0	1-1	3-5	W 6-5
25. McCann, J. 39 April 24 at Kentucky T. Rogers * 0 6 0 1-1 4-1 W 5-1 26. Ficociello,D 40 April 29 at Georgia Herman 0 7 2 1-0 6-1 W 10-4 27. Ficociello,D 43 May 3 SE Missouri State PRICKETT, R. .1 1 1 0-0 0-0 W 10-0 28. Bigham, B. 43 May 3 SE Missouri State THOMAS, N. .1 3 2 2-2 5-0 W 10-0 29. Kuhn, C. 45 May 5 Florida Randall .1 6 2 1-0 1-3 W 4-3 30. McKinney, J. 45 May 7 Florida Randall * 0 5 2 2-0 0-2 L 3-5 31. Reynolds, M. 47 May 7 Florida Whitson 0 5 2 2-0 0-7 L 1-7 <td>23.</td> <td>Wise, J.</td> <td>34</td> <td>April 16</td> <td>Mississippi State</td> <td>Routt</td> <td>2.</td> <td>3</td> <td>2</td> <td>1-1</td> <td>3-0</td> <td>W 6-1</td>	23.	Wise, J.	34	April 16	Mississippi State	Routt	2.	3	2	1-1	3-0	W 6-1
26. Ficociello,D 40 April 29 at Georgia Herman 0 7 2 1.0 6-1 W 10-4 27. Ficociello,D 43 May 3 SE Missouri State PRICKETT, R. .1 1 1 0.0 0.0 W 10-0 28. Bigham, B. 43 May 3 SE Missouri State THOMAS, N. .1 3 2 2.2 5.0 W 10-0 29. Kuhn, C. 45 May 5 Florida Randall .1 6 2 1.0 1.3 W 4.3 30. McKinney, J. 45 May 5 Florida Randall * 0 8 0 2.1 3.3 W 4.3 31. Reynolds, M. 47 May 7 Florida Whitson 0 5 2 2.0 0.2 L 3.5 32. Vinson, M. 50 May 17 UT Martin FREDERICK .2 1 2 0.2 0.0 W 6.2 <	24.	Ficociello,D	36	April 19	at Oral Roberts	Johnson	.1	4	0	1-1	0-0	W 6-5
27. Ficociello, D 43 May 3 SE Missouri State PRICKETT, R. 1 1 1 0-0 0-0 W 10-0 28. Bigham, B. 43 May 3 SE Missouri State THOMAS, N. .1 3 2 2-2 5-0 W 10-0 29. Kuhn, C. 45 May 5 Florida Randall .1 6 2 1-0 1-3 W 4-3 30. McKinney, J. 45 May 7 Florida Randall *0 8 0 2-1 3-3 W 4-3 31. Reynolds, M. 47 May 7 Florida Whitson 0 5 2 2-0 0-2 L 3-5 32. Vinson, M. 50 May 15 at South Carolina Holmes 0 9 2 1-2 0-7 L 1-7 33. Robinson, K. 51 May 17 UT Martin FREDERICK 2. 1 2 0-2 0-0 W 6-2 34. Kuhn, C. 53 May 21 Ole Miss D. Goforth	25.	McCann, J.	39	April 24	at Kentucky	T. Rogers	* 0	6	0	1-1	4-1	W 5-1
28. Bigham, B. 43 May 3 SE Missouri State THOMAS, N. 1 3 2 2-2 5-0 W 10-0 29. Kuhn, C. 45 May 5 Florida Randall 1 6 2 1-0 1-3 W 4-3 30. McKinney, J. 45 May 5 Florida Randall * 0 8 0 2-1 3-3 W 4-3 31. Reynolds, M. 47 May 7 Florida Whitson 0 5 2 2-0 0-2 L 3-5 32. Vinson, M. 50 May 15 at South Carolina Holmes 0 9 2 1-2 0-7 L 1-7 33. Robinson, K. 51 May 17 UT Martin FREDERICK 2. 1 2 0-2 0-0 W 6-2 34. Kuhn, C. 52 May 19 Ole Miss M. Crouse 0 6 1 0-0 0	26.	Ficociello,D	40	April 29	at Georgia	Herman	0	7	2	1-0	6-1	W 10-4
29. Kuhn, C. 45 May 5 Florida Randall .1 6 2 1.0 1.3 W 4.3 30. McKinney, J. 45 May 5 Florida Randall * 0 8 0 2.1 3.3 W 4.3 31. Reynolds, M. 47 May 7 Florida Whitson 0 5 2 2.0 0.2 L 3.5 32. Vinson, M. 50 May 15 at South Carolina Holmes 0 9 2 1.2 0.7 L 1.7 33. Robinson, K. 51 May 17 UT Martin FREDERICK 9 2 0.2 0.0 W 6.2 34. Kuhn, C. 52 May 19 Dle Miss M. Crouse 0 6 1 0.0 0.0 L 1.2 35. Kuhn, C. 53 May 21 Ole Miss D. Goforth * 0 6 0 1.2 1.0 W 2.0 36. Kuhn, C. 54 May 21 Ole Miss A. Wright 1.1 3	27.	Ficociello,D	43	May 3	SE Missouri State	PRICKETT, R.	.1	1	1	0-0	0-0	W 10-0
30. McKinney, J. 45 May 5 Florida Randall * 0 8 0 2-1 3-3 W 4-3 31. Reynolds, M. 47 May 7 Florida Whitson 0 5 2 2-0 0-2 L 3-5 32. Vinson, M. 50 May 15 at South Carolina Holmes 0 9 2 1-2 0-7 L 1-7 33. Robinson, K. 51 May 17 UT Martin FREDERICK 9 2 0-2 0-0 W 6-2 34. Kuhn, C. 52 May 19 Ole Miss M. Crouse 0 6 1 0-0 0-0 L 1-2 35. Kuhn, C. 53 May 21 Ole Miss D. Goforth * 0 6 0 1-2 1-0 W 2-0 36. Kuhn, C. 54 May 27 vs Alabama Smart * 0 4 0 3-2 1-1 W 4-1	28.	Bigham, B.	43	May 3	SE Missouri State	THOMAS, N.	.1	3	2	2-2	5-0	W 10-0
31. Reynolds, M. 47 May 7 Florida Whitson 0 5 2 2-0 0-2 L 3-5 32. Vinson, M. 50 May 15 at South Carolina Holmes 0 9 2 1-2 0-7 L 1-7 33. Robinson, K. 51 May 17 UT Martin FREDERICK 2. 1 2 0-2 0-0 W 6-2 34. Kuhn, C. 52 May 19 Ole Miss M. Crouse 0 6 1 0-0 0-0 L 1-2 35. Kuhn, C. 53 May 21 Ole Miss D. Goforth * 0 6 0 1-2 1-0 W 2-0 36. Kuhn, C. 54 May 21 Ole Miss A. Wright .1 3 2 2-1 0-3 W 5-3 37. Robinson, K. 57 May 27 vs Alabama Smart * 0 4 0 3-2 <td< td=""><td>29.</td><td>Kuhn, C.</td><td>45</td><td>May 5</td><td>Florida</td><td>Randall</td><td>.1</td><td>6</td><td>2</td><td>1-0</td><td>1-3</td><td>W 4-3</td></td<>	29.	Kuhn, C.	45	May 5	Florida	Randall	.1	6	2	1-0	1-3	W 4-3
32. Vinson, M. 50 May 15 at South Carolina Holmes 0 9 2 1.2 0.7 L 1.7 33. Robinson, K. 51 May 17 UT Martin FREDERICK 2. 1 2 0.2 0.0 W 6-2 34. Kuhn, C. 52 May 19 Ole Miss M. Crouse 0 6 1 0.0 0.0 L 1.2 35. Kuhn, C. 53 May 21 Ole Miss D. Goforth * 0 6 0 1.2 1.0 W 2-0 36. Kuhn, C. 54 May 21 Ole Miss A. Wright .1 3 2 2.1 0.3 W 5-3 37. Robinson, K. 57 May 27 vs Alabama Smart * 0 4 0 3-2 1.1 W 4-1	30.	McKinney, J.	45	May 5	Florida	Randall	* 0	8	0	2-1	3-3	W 4-3
33. Robinson, K. 51 May 17 UT Martin FREDERICK 2. 1 2 0-2 0-0 W 6-2 34. Kuhn, C. 52 May 19 Ole Miss M. Crouse 0 6 1 0-0 0-0 L 1-2 35. Kuhn, C. 53 May 21 Ole Miss D. Goforth * 0 6 0 1-2 1-0 W 2-0 36. Kuhn, C. 54 May 21 Ole Miss A. Wright .1 3 2 2-1 0-3 W 5-3 37. Robinson, K. 57 May 27 vs Alabama Smart * 0 4 0 3-2 1-1 W 4-1	31.	Reynolds, M.	47	May 7	Florida	Whitson	0	5	2	2-0	0-2	L 3-5
34. Kuhn, C. 52 May 19 Ole Miss M. Crouse O 6 1 O-0 O-0 L 1-2 35. Kuhn, C. 53 May 21 Ole Miss D. Goforth * 0 6 0 1-2 1-0 W 2-0 36. Kuhn, C. 54 May 21 Ole Miss A. Wright .1 3 2 2-1 0-3 W 5-3 37. Robinson, K. 57 May 27 vs Alabama Smart * 0 4 0 3-2 1-1 W 4-1	32.	Vinson, M.	50	May 15	at South Carolina	Holmes	0	9	2	1-2	0-7	L 1.7
35. Kuhn, C. 53 May 21 Ole Miss D. Goforth * 0 6 0 1-2 1-0 W 2-0 36. Kuhn, C. 54 May 21 Ole Miss A. Wright .1 3 2 2-1 0-3 W 5-3 37. Robinson, K. 57 May 27 vs Alabama Smart * 0 4 0 3-2 1-1 W 4-1	33.	Robinson, K.	51	May 17	UT Martin	FREDERICK	2.	1	2	0-2	0-0	W 6-2
36. Kuhn, C. 54 May 21 Ole Miss A. Wright .1 3 2 2·1 0·3 W 5·3 37. Robinson, K. 57 May 27 vs Alabama Smart * 0 4 0 3·2 1·1 W 4·1	34.	Kuhn, C.	52	May 19	Ole Miss	M. Crouse	0	6	1	0-0	0-0	L 1-2
36. Kuhn, C. 54 May 21 Ole Miss A. Wright .1 3 2 2·1 0·3 W 5·3 37. Robinson, K. 57 May 27 vs Alabama Smart * 0 4 0 3·2 1·1 W 4·1	35.	Kuhn, C.	53	May 21	Ole Miss	D. Goforth	* 0	6	0	1-2	1-0	W 2-0
37. Robinson, K. 57 May 27 vs Alabama Smart * 0 4 0 3-2 1-1 W 4-1	36.	Kuhn, C.	54	May 21	Ole Miss	A. Wright	.1	3	2	2-1	0-3	W 5-3
38 Robinson K 50 Juno 3 ve Charlotto Robarte C 0 0 2 22 12 12	37.	Robinson, K.	57	May 27	vs Alabama	Smart	* 0	4	0	3-2	1-1	W 4-1
<u></u>	38.	Robinson, K.	59	June 3	vs Charlotte	Roberts, C.	0	9	2	2-2	1-3	L 2-3

* - leadoff home run

HONORS & AWARDS

Kyle Atkins

SEC Spring Academic Honor Roll

Barrett Astin

- SEC Freshman of the Week (May 23)
- Collegiate Baseball Freshman All-American
- NCBWA Freshman All-American

Sam Bates

• SEC First-Year Academic Honor Roll

DJ Baxendale

- Selected for USA Baseball Collegiate National Team
- Second Team All-SEC
- SEC Baseball Community Service Team
- USA Baseball Golden Spikes Award Semifinalist
- Tempe Regional All-Regional Team
- ABCA All-South Region Second Team
- SEC Spring Academic Honor Roll

Trent Daniel

• Drafted in 2011 MLB Draft - Detroit Tigers, 23rd round

SEC Spring Academic Honor Roll

Geoffrey Davenport

• Drafted in 2011 MLB Draft - Cleveland Indians, 43rd round

Dominic Ficociello

- SEC Freshman of the Week (April 11)
- Selected for USA Baseball Collegiate National Team
- SEC All-Freshman Team
- SEC All-Defensive Team
- Collegiate Baseball Freshman All-American
- NCBWA Freshman All-American
- Baseball America All-Freshman Second Team
- Perfect Game Freshman All-American



Dominic Ficociello earned freshman All-America honors from Baseball America, NCBWA, Perfect Game and Collegiate Baseball following the 2011 season.

Eric Fisher

• SEC First-Year Academic Honor Roll

Zack Hall

• SEC Spring Academic Honor Roll

Ben Hays

• SEC Spring Academic Honor Roll

Collin Kuhn

• Drafted in 2011 MLB Draft - Chicago White Sox, 17th round

James McCann

- Collegiate Baseball Third Team Preseason All-American
- Johnny Bench Award Semifinalist
- SEC Baseball Scholar-Athlete of the Year
- SEC Tournament All-Tournament Team
- Drafted in 2011 MLB Draft Detroit Tigers, 2nd round
- SEC Spring Academic Honor Roll



James McCann was drafted by the Detroit Tigers in the second round of the 2011 MLB Draft.

Jarrod McKinney

- Drafted in 2011 MLB Draft Houston Astros, 31st round
- Tempe Regional All-Regional Team

Brandon Moore

• SEC First-Year Academic Honor Roll

Jacob Morris

SEC Spring Academic Honor Roll

Matt Reynolds

Selected for USA Baseball Collegiate National Team

Kyle Robinson

- SEC Player of the Week (March 7)
- College Baseball Hall of Fame National All-Star Lineup (March 7)
- SEC Player of the Week April 18
- SEC Tournament All-Tournament Team
- Drafted in 2011 MLB Draft Chicago White Sox, 28th round

Nolan Sanburn

- NCBWA Stopper of the Year Midseason Watch List
- Collegiate Baseball Freshman All-American

Ryne Stanek

- Tempe Regional All-Regional Team
- Selected for USA Baseball Collegiate National Team

Pierce Trumper

• SEC First Year Academic Honor Roll

Brett Wilburn

• SEC Spring Academic Honor Roll

RAZORBACKS IN SUMMER BALL



During the summer of 2011, 15 current Razorbacks continued their playing days in various locations around the nation. Arkansas was represented with the USA Baseball Collegiate National Team, in the Cape Cod League, the Northwoods League, the California Collegiate League, the Alaska Baseball League and the Coastal Plain League.

USA Baseball Collegiate National Team

DJ Baxendale Dominic Ficociello Matt Reynolds Ryne Stanek

Cape Cod League

Barrett Astin - Wareham Gatemen Trent Daniel - Cotuit Kettleers Matt Reynolds - Yarmouth-Dennis Red Sox Ryne Stanek - Bourne Braves

Northwoods League

Jimmy Bosco - La Crosse Loggers Nolan Sanburn - Battle Creek Bombers Jake Wise - Duluth Huskies

California Collegiate League

Randall Fant - Glendale Angelenos Jeff Harvill - Glendale Angelenos

Alaska Baseball League Matt Vinson - Glacier Pilots

Matt Vinson - Glacier Pilots

Coastal Plain League

Bo Bigham - Edenton Steamers Eric Fisher - Forest City Owls Colby Suggs - Forest City Owls Ryne Stanek (left) pitched for the USA Baseball Collegiate National Team and the Cape Cod League's Bourne Braves last summer. Stanek threw nine innings with Team USA and had a 1.00 ERA with 12 strikeouts. Matt Reynolds (below) also played with Team USA and in the Cape Cod League with the Yarmouth-Dennis Red Sox. Reynolds was second on the Red Sox with a .322 batting average to go along with two homers and 20 RBI.





Barrett Astin (above) pitched for the Wareham Gatemen of the Cape Cod League last summer, appearing in eight games and finishing with a 2-1 record and a 2.63 ERA. Jake Wise (below) played his summer baseball with the Duluth Huskies of the Northwoods League. Wise led the Huskies with a .364 batting average and also added a home run and 11 RBI.



DEPARTED PLAYER CAREER STATS



	<u>Atkins, O</u>		40			0.0	20		DDI	01		00	000	00.4
Year	GP/GS	Avg.	AB	К	н	2B	3B	HR	RBI	Slug%	BB	SO	OBP	SB-A
2010	27/3	.214	14	7	3	0	0	0	2	.214	2	8	.294	5-6
2011	20/5	.286	21	10	6	0	0	0	1	.286	3	11	.400	3-4
Totals	47/8	.257	35	17	9	0	0	0	3	.257	5	19	.357	8-10



	<u>o Broyle</u>	<u>s, OF</u>												
Year	GP/GS	Avg.	AB	R	H	2B	3B	HR	RBI	Slug%	BB	SO	OBP	SB-A
2011	12/10	.242	33	1	8	0	0	0	6	.242	1	12	.257	0-0
Totals	12/10	.242	33	1	8	0	0	0	6	.242	1	12	.257	0-0



Geoffrey Davenport, LHP

00011														
Year	GP/GS	W·L	ERA	SV	IP	Н	R	ER	BB	SO	2B	3B	HR	B/Avg.
2009	4/0	0-0	12.00	1	3.0	10	6	4	1	1	2	0	2	.625
2010	26/3	2-2	3.63	0	39.2	40	20	16	17	46	5	1	5	.261
2011	6/3	3-1	4.95	0	20.0	18	11	11	7	22	4	0	1	.243
Totals	36/6	5-3	4.45	1	62.2	68	37	31	25	69	11	1	8	.280

SO

2 3

5

2B

0

1

1

3B

0

1

1

HR

0

0

0

B/Avg.

.182

.273

.250



Zack I	Hall, LHP)							
Year	GP/GS	W-L	ERA	SV	IP	Н	R	ER	В
2010	2/0	0-0	0.00	0	2.2	2	1	0	
2011	7/0	0-0	5.19	0	8.2	9	7	5	8
Totals	9/0	0.0	3.97	0	11.1	11	8	5	



Ben Havs. RHP Ye 20 To

	ayə, 11111														
/ear	GP/GS	W-L	ERA	SV	IP	H	R	ER	BB	SO	2B	3B	HR	B/Avg.	
2011	1/0	0-0	99.00	0	0.1	4	6	5	2	0	1	0	0	.800	
Fotals	1/0	0-0	99.00	0	0.1	4	6	5	2	0	1	0	0	.800	



Collin Kuhn OF

i Kullili, U	Г												
GP/GS	Avg.	AB	R	Н	2B	3B	HR	RBI	Slug%	BB	SO	OBP	SB-A
59/48	.256	172	39	44	7	2	3	19	.372	19	41	.369	11-13
64/63	.336	259	66	87	18	4	16	52	.622	22	50	.434	17-19
56/55	.282	206	44	58	13	2	7	41	.466	16	55	.370	22-24
179/166	.297	637	149	189	38	8	26	112	.504	57	146	.396	50-56
_	GP/GS 59/48 64/63 56/55	59/48 .256 64/63 .336 56/55 .282	GP/GS Avg. AB 59/48 .256 172 64/63 .336 259 56/55 .282 206	GP/GS Avg. AB R 59/48 .256 172 39 64/63 .336 259 66 56/55 .282 206 44	GP/GS Avg. AB R H 59/48 .256 172 39 44 64/63 .336 259 66 87 56/55 .282 206 44 58	GP/GS Avg. AB R H 2B 59/48 .256 172 39 44 7 64/63 .336 259 66 87 18 56/55 .282 206 44 58 13	GP/GS Avg. AB R H 2B 3B 59/48 .256 172 39 44 7 2 64/63 .336 259 66 87 18 4 56/55 .282 206 44 58 13 2	GP/GS Avg. AB R H 2B 3B HR 59/48 .256 172 39 44 7 2 3 64/63 .336 259 66 87 18 4 16 56/55 .282 206 44 58 13 2 7	GP/GS Avg. AB R H 2B 3B HR RBI 59/48 .256 172 39 44 7 2 3 19 64/63 .336 259 66 87 18 4 16 52 56/55 .282 206 44 58 13 2 7 41	GP/GS Avg. AB R H 2B 3B HR RBI Slug% 59/48 .256 172 39 44 7 2 3 19 .372 64/63 .336 259 66 87 18 4 16 52 .622 56/55 .282 206 44 58 13 2 7 41 .466	GP/GS Avg. AB R H 2B 3B HR RBI Slug% BB 59/48 .256 172 39 44 7 2 3 19 .372 19 64/63 .336 259 66 87 18 4 16 52 .622 22 56/55 .282 206 44 58 13 2 7 41 .466 16	GP/GS Avg. AB R H 2B 3B HR RBI Slug% BB SO 59/48 .256 172 39 44 7 2 3 19 .372 19 41 64/63 .336 259 66 87 18 4 16 52 .622 22 50 56/55 .282 206 44 58 13 2 7 41 .466 16 55	GP/GS Avg. AB R H 2B 3B HR RBI Slug% BB SO OBP 59/48 .256 172 39 44 7 2 3 19 .372 19 41 .369 64/63 .336 259 66 87 18 4 16 52 .622 22 50 .434 56/55 .282 206 44 58 13 2 7 41 .466 16 55 .370



Geoffrey Davenport appeared in 36 games as a Razorback and posted a 5-3 record with one save and a 4.45 ERA.



Collin Kuhn finished his Razorback career with a .297 career batting average with 26 homers, 112 RBI and 50 stolen bases.



DEPARTED PLAYER CAREER STATS



Jame	s McCan	n, C												
Year	GP/GS	Avg.	AB	R	H	2B	3B	HR	RBI	Slug%	BB	SO	OBP	SB-A
2009	49/35	.242	128	18	31	6	0	1	11	.313	6	24	.285	0-1
2010	59/58	.286	213	32	61	6	0	9	34	.441	18	28	.373	3-5
2011	61/59	.306	209	35	64	14	1	6	38	.469	24	26	.388	11-17
Totals	169/152	.284	550	85	156	26	1	16	83	.422	48	78	.359	14-23



Jarro	d McKin	ney, OF												
Year	GP/GS	Āvg.	AB	R	Н	2B	3B	HR	RBI	Slug%	BB	SO	OBP	SB-A
2009	33/17	.197	61	12	12	1	0	0	5	.213	4	21	.290	7-8
2010	22/16	.190	63	14	12	2	0	1	5	.270	8	14	.338	2-5
2011	54/50	.301	166	24	50	10	3	2	20	.434	20	41	.398	8-10
Totals	109/83	.255	290	50	74	13	3	3	30	.352	32	76	.363	17-23



<u>kice, ui</u>													
GP/GS	Avg.	AB	R	Н	2B	3B	HR	RBI	Slug%	BB	SO	OBP	SB-A
21/12	.152	46	4	7	1	0	0	3	.174	3	10	.204	2-3
21/12	.152	46	4	7	1	0	0	3	.174	3	10	.204	2-3
	GP/GS 21/12	21/12 .152	GP/GS Avg. AB 21/12 .152 46	GP/GS Avg. AB R 21/12 .152 46 4	GP/GS Avg. AB R H 21/12 .152 46 4 7	GP/GS Avg. AB R H 2B 21/12 .152 46 4 7 1	GP/GS Avg. AB R H 2B 3B 21/12 .152 46 4 7 1 0	GP/GS Avg. AB R H 2B 3B HR 21/12 .152 46 4 7 1 0 0	GP/GS Avg. AB R H 2B 3B HR RBI 21/12 .152 46 4 7 1 0 0 3	GP/GS Avg. AB R H 2B 3B HR RBI Slug% 21/12 .152 46 4 7 1 0 0 3 .174	GP/GS Avg. AB R H 2B 3B HR RBI Slug% BB 21/12 .152 46 4 7 1 0 0 3 .174 3	GP/GS Avg. AB R H 2B 3B HR RBI Slug% BB SO 21/12 .152 46 4 7 1 0 0 3 .174 3 10	GP/GS Avg. AB R H 2B 3B HR RBI Slug% BB SO OBP 21/12 .152 46 4 7 1 0 0 3 .174 3 10 .204



Kyle Robinson, INF/OF

IN YIG I	100111901	, INT / U												
Year	GP/GS	Avg.	AB	R	Н	2B	3B	HR	RBI	Slug%	BB	SO	OBP	SB-A
2010	6/4	.353	17	9	6	2	0	0	5	.471	3	3	.450	0-0
2011	60/56	.286	213	38	61	9	4	10	49	.507	22	47	.358	9-10
Totals	66/60	.291	230	47	67	11	4	10	54	.504	25	50	.365	9-10



Kenda	ll Wehrl	e, RHP												
Year	GP/GS	W-L	ERA	SV	IP	Н	R	ER	BB	SO	2B	3B	HR	B/Avg.
2009	9/0	0-0	4.70	0	15.1	12	9	8	7	15	2	0	3	.218
Totals	9/0	0-0	4.70	0	15.1	12	9	8	7	15	2	0	3	.218



James McCann started 152 games in his Razorback career and had a .284 career batting average with 16 home runs and 83 RBI.



Jarrod McKinney had his best season as a Razorback in 2011, hitting .301 with two homers, 20 RBI and eight stolen bases.

SEC IN REVIEW



2011 SEC FINAL STANDINGS

School	SEC	Pct.	GB	All	Pct.	Home	Away	Neu.	vs. Div
%South Carolina	22-8	.733		55-14	.797	36-4	12-8	7-2	12-3
#%Florida	22-8	.733		53-19	.736	34-7	11-7	8-5	10-5
%Vanderbilt	22-8	.733		54-12	.818	33-4	16-5	5-3	9-6
Georgia	16-14	.533	6.0	33-32	.508	15-13	10-15	8-4	6-9
Kentucky	8-22	.267	14.0	25-30	.455	21-10	3-16	1-4	6-9
			15.0	25.20	.263	20-16	5-13	0-0	2-13
Tennessee % - SEC Regular Se	7-23 ason Co-Cha	.233 Impions; # -	15.0 SEC Touri	25-29 nament Cha		20-10	J-1J	0-0	2-13
						Home	Away	Neu.	
% - SEC Regular Se Western Division	ason Co-Cha	impions; # -	SEC Tour	nament Cha	mpions				
% - SEC Regular Se Western Division School	ason Co-Cha	Pct.	SEC Tourn	nament Cha	mpions Pct.	Home	Away	Neu.	vs. Div
% - SEC Regular Se Western Division School &Arkansas	ason Co-Cha SEC 15-15	Pct. .500	SEC Tourn GB 	All 40-22	Pct. .645	Home 24-7	Away 11-12	Neu. 5-3	vs. Div 9-6
% - SEC Regular Se Western Division School &Arkansas Mississippi State	ason Co-Cha SEC 15-15 14-16	Pct. .500 .467	SEC Tourn GB 1.0	All 40-22 38-25	Pct. .645 .603	Home 24-7 22-12	Away 11-12 12-11	Neu. 5-3 4-2	vs. Div 9-6 8-7
% - SEC Regular Se Western Division School &Arkansas Mississippi State Alabama	ason Co-Cha SEC 15-15 14-16 14-16	Pct. .500 .467 .467	SEC Tourn GB 1.0 1.0	All 40-22 38-25 35-28	Pct. .645 .603 .556	Home 24-7 22-12 25-8	Away 11-12 12-11 7-14	Neu. 5-3 4-2 3-6	vs. Div 9-6 8-7 9-6

2011 SEC HONORS

All-Freshman Team

Week 6

Week 7

Week 8

Week 9

Week 10 Week 11

Week 12

Week 13

Week 14

SEC Player of the Year											
	nino, Florida										
	tcher of the Year										
Graysor	Grayson Garvin, Vanderbilt										
	eshman of the Year										
Tony Kemp, Vanderbilt											
Tony R	mp, vonderbit										
SEC Scholar-Athlete of the Year											
James McCann, Arkansas											
SEC Co	ach of the Year										
	ner, South Carolina										
nay rai											
AII-SEC	First Team										
1B	Aaron Westlake, Vanderbilt										
2B	Scott Wingo, South Carolina										
3B	Thomas McCarthy, Kentucky										
SS	Casey McElroy, Auburn										
C	Mike Zunino, Florida										
OF	Mikie Mahtook, LSU										
OF	Preston Tucker, Florida										
OF	Tony Kemp, Vanderbilt										
DH	Brian Johnson, Florida										
Р	Grayson Garvin, Florida										
Р	Michael Roth, South Carolina										
RP	Matt Price, South Carolina										
AII-SEC	Second Team										
1B	Christian Walker, South Carolina										
2B	Josh Adams, Florida										
2B	Alex Yarbrough, Ole Miss										
3B	Jason Esposito, Vanderbilt										
SS	Nolan Fontana, Florida										
C	Tony Caldwell, Auburn										
OF	Taylor Dugas, Alabama										
OF	Mason Katz, LSU										
OF	Chad Wright, Kentucky										
DH	Conrad Gregor, Vanderbilt										
P	DJ Baxendale, Arkansas										
Р	Hudson Randall, Florida										
Р	Sonny Gray, Vanderbilt										
Р	Alex Meyer, Kentucky										
nn											

RP	Caleb Reed,	Mississippi State

All H Collina	
1 B	Dominic Ficociello, Arkansas
2B	JaCoby Jones, LSU
3B	Zack Powers, Florida
SS	Adam Frazier, Mississippi State
C	Ty Ross, LSU
OF	Tony Kemp, Vanderbilt
OF	C.T. Bradford, Mississippi State
OF	Andrew Toles, Tennessee
DH	Conrad Gregor, Vanderbilt
Р	Karsten Whitson, Florida
Р	Forrest Koumas, South Carolina
RP	Kevin Ziomek, Vanderbilt
All-Defensiv	in Team
P	Sonny Gray, Vanderbilt
г 1В	Dominic Ficociello, Arkansas
1B	Christian Walker. South Carolina
2B	Scott Wingo, South Carolina
SS	Nolan Fontana, Florida
3B	· · · · · · · · · · · · · · · · · · ·
ор С	Jason Esposito, Vanderbilt
OF	Mike Zunino, Florida
	Taylor Dugas, Alabama
OF	Mikie Mahtook, LSU
OF	Zach Cone, Georgia
OF	Jackie Bradley Jr., South Carolina
SEC Player	of the Week
Week 1	Nolan Fontana, Florida
Week 2	Taylor Black, Kentucky
Week 3	Kyle Robinson, Arkansas
Week 4	Matt Duffy, Tennessee
Week 5	Casey McElroy, Auburn

Josh Rosecrans, Alabama

Kyle Robinson, Arkansas Christian Walker, South Carolina

Mikie Mahtook, LSU

Mike Zunino, Florida

Miles Hamblin, Ole Miss

Nolan Fontana, Florida

Mike Zunino, Florida

Curt Casali, Vanderbilt

2011 SEC TOURNAMENT RESULTS Wednesday, May 25

Game 1 · #7 Alabama 7, #2 Arkansas 4 Game 2 - #3 Florida 7, #6 Mississippi State 5 Game 3 - #1 South Carolina 7, #8 Auburn 3 Game 4 - #4 Vanderbilt 10, #5 Georgia 0

Thursday, May 26

Game 5 - Arkansas 7, Mississippi State 2 Game 6 - Georgia 3, Auburn 2 Game 7 - Florida 6, Alabama 0 Game 8 - Vanderbilt 7, South Carolina 2

Friday, May 27

Game 9 - Arkansas 4, Alabama 1 Game 10 - Georgia 4, South Carolina 2

<u>Saturday, May 28</u> Game 11 - Vanderbilt 3, Arkansas 2 Game 12 - Georgia 4, Florida 3 Game 13 - Florida 3, Georgia 2

Sunday, May 39

Game 14 - Florida 5, Vanderbilt O

|--|--|--|--|--|--|--|--|

SEC Pitcher	of the Week
Week 1	Kurt McCune, LSU
Week 2	Derek Varnadore, Auburn
Week 3	Sonny Gray, Vanderbilt
Week 4	Alex Wood, Georgia
Week 5	Hudson Randall, Florida
Week 6	Grayson Garvin, Vanderbilt
Week 7	Hudson Randall, Florida
	Tyler Maloof, Georgia
Week 8	Colby Holmes, South Carolina
Week 9	Michael Roth, South Carolina
Week 10	Alex Meyer, Kentucky
Week 11	Michael Palazzone, Georgia
Week 12	Alex Meyer, Kentucky
Week 13	Colby Holmes, South Carolina
Week 14	Nathan Kilcrease, Alabama

SEC Freshman of the Week

Week 1	Daryl Norris, Mississippi State
Week 2	JaCoby Jones, LSU
Week 3	Zack Powers, Florida
Week 4	Corey Littrell, Kentucky
Week 5	J.T. Riddle, Kentucky
Week 6	Daryl Norris, Mississippi State
Week 7	Forrest Koumas, South Carolina
	Tony Kemp, Vanderbilt
Week 9	Dillon Ortman, Auburn
	Dominic Ficociello, Arkansas
Week 10	Conrad Gregor, Vanderbilt
	Karsten Whitson, Florida
Week 11	Kevin Gausman, LSU
Week 12	Dominic Ficociello, Arkansas
Week 13	Kevin Gausman, LSU
Week 14	Barrett Astin, Arkansas





SEC TEAM STATS

Hitting																							
Team	Avg.	G	AB	R	H	2B	3B	HR	RBI	TB	SLG%	BB	HBP	SO	GDP	0B %	SF	SH	SB -ATT	PO	A	Ε	FLD%
Vanderbilt	.315	66	2269	459	714	130	14	51	413	1025	.452	258	85	361	34	.401	24	62	80-112	1749	658	66	.973
Florida	.307	72	2460	455	755	143	13	69	421	1131	.460	249	58	408	56	.380	27	64	56-89	1932	724	70	.974
LSU	.303	56	1861	388	563	106	13	34	345	797	.428	220	40	335	28	.383	28	56	85-121	1470	540	65	.969
Kentucky	.299	55	1854	313	555	113	12	49	288	839	.453	177	85	336	35	.383	17	49	71-94	1428	532	68	.966
Auburn	.296	58	2013	335	596	120	7	39	312	847	.421	228	60	399	25	.380	24	45	44-71	1554	571	71	.968
South Carolina	.294	69	2320	419	681	136	18	46	380	991	.427	288	79	402	29	.385	34	69	41-59	1859	746	69	.974
Ole Miss	.282	55	1855	304	523	85	7	46	275	760	.410	191	45	368	45	.360	17	41	44-59	1454	552	66	.968
Mississippi State	.281	63	2106	380	591	102	17	30	337	817	.388	265	90	414	33	.380	28	55	89-120	1662	632	64	.973
Alabama	.276	63	2081	318	575	119	12	23	279	787	.378	225	63	367	47	.362	14	63	47-67	1651	641	64	.973
Georgia	.274	65	2208	310	606	103	9	40	281	847	.384	177	48	456	38	.338	26	33	50-65	1707	732	64	.974
Tennessee	.274	54	1760	260	482	93	8	27	239	672	.382	170	58	311	35	.354	15	36	90-120	1395	570	60	.970
Arkansas	.270	62	2015	324	544	100	16	38	293	790	.392	198	59	441	27	.348	29	56	122-149	1628	642	76	.968
Totals	.290	738	24802	4265	7185	1350	146	492	3863	10303	.415	2646	770	4598	432	.372	283	629	819-1126	19489	7540	803	.971

CI - Miss. State 3, Arkansas 2, Ole Miss 2, LSU 1, Georgia 1, Florida 1, Vanderbilt 1, S. Carolina 1.

Pitching																					
Team	ERA	W-L	G	CG	SHO	SV	IP	H	R	ER	BB	SO	2B	3B	HR	B/AVG	WP	HP	BK	SFA	SHA
Vanderbilt	2.44	54-12	66	3	7	18	583.0	466	187	158	199	567	59	10	29	.217	33	60	7	14	30
South Carolina	2.45	55-14	69	1	4	23	619.2	511	212	169	228	536	70	4	28	.227	33	71	8	12	53
Florida	2.93	53-19	72	2	11	15	644.0	594	250	210	130	547	100	17	37	.243	43	48	6	17	35
Arkansas	3.20	40-22	62	2	6	20	542.2	474	222	193	204	447	57	5	27	.239	28	57	6	11	61
Alabama	3.94	35-28	63	4	7	15	550.1	566	281	241	163	385	125	7	38	.267	24	38	4	30	31
LSU	4.13	36-20	56	3	4	9	490.0	459	252	225	166	396	77	10	30	.248	41	40	6	11	45
Ole Miss	4.23	30-25	55	3	6	15	484.2	514	262	228	176	401	96	12	27	.275	41	27	4	19	49
Mississippi State	4.40	38-25	63	1	6	16	554.0	572	311	271	227	481	93	15	37	.269	64	44	5	17	45
Kentucky	4.73	25-30	55	5	2	11	476.0	569	311	250	170	408	90	9	36	.299	48	49	5	15	35
Georgia	4.90	33-32	65	5	2	21	569.0	648	357	310	215	390	87	7	49	.292	49	46	5	24	42
Auburn	5.09	29-29	58	2	3	15	518.0	599	341	293	226	412	112	5	29	.294	42	50	3	20	56
Tennessee	5.28	25-29	54	2	4	13	465.0	535	313	273	221	347	94	9	35	.296	43	43	5	23	38
Totals	3.91	453-285	738	33	62	191	6496.1	6507	3299	2821	2325	5317	1060	110	402	.263	489	573	64	213	520

PB - Tennessee 18, Georgia 17, S. Carolina 14, Ole Miss 14, Florida 8, Miss. State 7, Alabama 7, Vanderbilt 5, Kentucky 5, Auburn 3, LSU 3, Arkansas 2. Pickoffs - Miss. State 19, Arkansas 16, Kentucky 15, Georgia 14, Ole Miss 10, Vanderbilt 10, Tennessee 9, Florida 6, LSU 5, Alabama 5, Auburn 4, S. Carolina 3.

Fielding

Team	C	PO	Α	E	FLD%	DPs	SBA	CSB	SBA%	PB	CI
Georgia	2503	1707	732	64	.974	62	116	25	.823	17	1
Florida	2726	1932	724	70	.974	55	31	16	.660	8	1
South Carolina	2674	1859	746	69	.974	80	38	16	.704	14	1
Vanderbilt	2473	1749	658	66	.973	40	38	19	.667	5	1
Mississippi State	2358	1662	632	64	.973	40	45	18	.714	7	3
Alabama	2356	1651	641	64	.973	50	42	24	.636	7	0
Tennessee	2025	1395	570	60	.970	55	46	24	.657	18	0
LSU	2075	1470	540	65	.969	45	65	16	.802	3	1
Ole Miss	2072	1454	552	66	.968	35	57	25	.695	14	2
Auburn	2196	1554	571	71	.968	43	33	27	.550	3	0
Arkansas	2346	1628	642	76	.968	52	48	28	.632	2	2
Kentucky	2028	1428	532	68	.966	42	42	24	.636	5	0
Totals	27832	19489	7540	803	.971	599	601	262	.696	103	12



Tim Carver had a team-high 24 stolen bases last season, helping the Razorbacks lead the SEC with 122 steals.



WE BELIEVE IN DRIVING THE BALL WE BELIEVE IN GOING YARD WE BELIEVE IN SQUARING IT UP WE BELIEVE IN DOUBLES & TRIPLES WE BELIEVE IN LINE DRIVES WE BELIEVE IN THE WALKOFF

WE BELIEVE IN POWER.

PROUD OFFICIAL SPONSOR MEET THE POWER BRIGADE AT EASTONBASEBALL.COM/POWERBRIGADE



2012 OPPONENTS



EXTRA INNINGS TECHNOLOGY"

2012 OPPONENTS



ALABAMA

March 16-18, 2012 Fayetteville, Ark. (Baum Stadium)

General Information	
	Tuscaloosa, Ala.
Enrollment	
Nickname	Crimson Tide
Conference	Southeastern (Western Division)
Colors	Crimson and White
President	Dr. Robert E. Witt
Athletic Director	Mal Moore
Stadium	Sewell-Thomas Stadium (6,571)
Dimensions (L-R)	
Press Box Phone	N/A

Baseball Information	
Head CoachI	Mitch Gaspard
Alma Mater/Year UL-La	fayette, 1988
Overall Record29	91-181 (8 yrs)
Record at School	. 77-53 (2 yrs)
Assistant Coaches	Dax Norris
	Andy Phillips
	Bobby Barbier
Baseball Office Phone	205-348-4029
2011 Record (Overall)	
2011 Record (Conference) 14-16, T-	2nd SEC West
2011 NCAA Tournament2-2, Tallaha	ssee Regional
Lettermen Returning/Lost	
Starters Returning/Lost	7/2
Pitchers Returning/Lost	11/3
Newcomers	
Top ReturnersTay	/lor Dugas, OF
Jar	ed Reaves, SS
Au	stin Smith, 1B
Series Record (Streak) Alabama.	
2011 Series	

Media Information	
Baseball SID	Rich Davi
SID Office Phone	205-348-3550
SID E-mail	rdavi@ia.ua.edu
SID Fax	205-348-8841



Website

Mitch Gaspard Head Coach



..... rolltide.com

Sr. • OF



AUBURN

May 10-12, 2012 Fayetteville, Ark. (Baum Stadium)

General Information

Location	Auburn, Ala.
Enrollment	
Nickname	Tigers
Conference	Southeastern (Western Division)
Colors	Burnt Orange and Navy Blue
President	Jay Gogue
Athletic Director	Jay Jacobs
Stadium	Plainsman Park (4,096)
Dimensions (L-R)	315-385-331
Press Box Phone	

Baseball Information

Head Coach	John Pawlowski
Alma Mater/Year	Clemson, 1996
Overall Record	
Record at School	103-75 (3 yrs)
Assistant Coaches	Scott Foxhall
	Link Jarrett
	Ty Megahee
Baseball Office Phone	
2011 Record (Overall)	
2011 Record (Conference)	14-16, T-2nd SEC West
2011 NCAA Tournament	N/A
Lettermen Returning/Lost	
Starters Returning/Lost	
Pitchers Returning/Lost	
Newcomers	
Top Returners	Slade Smith, RHP
	Derek Varnadore, RHP
	Cullen Wacker, OF
Series Record (Streak)	Auburn, 37-31 (Lost 2)
2011 Series	Auburn, 2-1

Media Information

Baseball SID	Dan Froehlich
SID Office Phone	
SID E-mail	froehdp@auburn.edu
SID Fax	
Website	auburntigers.com



Head Coach



Derek Varnadore Sr. • RHP



BINGHAMTON

March 9-11, 2012

Fayetteville, Ark. (Baum Stadium)

General Information

Location	Vestal, N.Y.
Enrollment	
Nickname	Bearcats
Conference	America East
Colors	Dark Green, Black and White
President	Harvey G. Stenger
Athletic Director	Patrick J. Elliott
Stadium	Varsity Field (1,000)
Dimensions (L-R)	
Press Box Phone	N/A

Baseball Information

Head Coach	
Alma Mater/Year	Western Carolina, 1988
Overall Record	408-417-6 (19 yrs)
Record at School	408-417-6 (19 yrs)
Assistant Coaches	Ryan Hurba
	Dustin Johnson
	Ed Folli
Baseball Office Phone	607-777-2525
2011 Record (Overall)	
2011 Record (Conference)	13-10, 3rd America East
2011 NCAA Tournament	N/A
Lettermen Returning/Lost	
Starters Returning/Lost	5/4
Pitchers Returning/Lost	
Newcomers	
Top Returners	Mike Augliera, RHP
	Bill Bereszniewicz, OF
	Dave Ciocchi, 1B/OF
Series Record (Streak)	
2011 Series	DNP

Media Information

	John Hartrick
SID Office Phone	
SID E-mail	jhartri@binghamton.edu
SID Fax	
Website	bubearcats.com





Dave Ciocchi Sr. • 1B/0F







BYU

February 28-29, 2012 Fayetteville, Ark. (Baum Stadium)

General Information	
Location	Provo, Utah
Enrollment	
Nickname	Cougars
Conference	West Coast
Colors	Blue and White
President	Cecil O. Samuelson
Athletic Director	Tom Holmoe
Stadium	Larry H. Miller Field (2,300)
Dimensions (L-R)	
Press Box Phone	801-378-4041

Baseball Information

20002011 11101110000	
Head Coach	
Alma Mater/Year	BYU, 1978
Overall Record	
Record at School	
Assistant Coaches	Ryan Roberts
	Wally Ritchie
Baseball Office Phone	801-422-5047
2011 Record (Overall)	
2011 Record (Conference)	11-12, 3rd West Coast
2011 NCAA Tournament	N/A
Lettermen Returning/Lost	
Starters Returning/Lost	6/3
Pitchers Returning/Lost	
Newcomers	
Top Returners	Jaycob Brugman, OF
	Chris Capper, RHP
	Austin Hall, SS
Series Record (Streak)	BYU, 1-0 (Lost 1)
2011 Series	DNP

Media Information

mould information	
Baseball SID	Ralph Zobell
SID Office Phone	. 801-422-9769
SID E-mailralph	zobell@byu.edu
SID Fax	. 801-422-0633
Website	byucougars.com



Vance Law Head Coach



Jr. • RHP

FLORIDA

April 27-29, 2012

Gainesville, Fla. (McKethan Stadium)

General Information

Ostassettle Els
Gainesville, Fla.
Gators
. Southeastern (Eastern Division)
Orange and Blue
Dr. J. Bernard Machen
Jeremy Foley
McKethan Stadium (5,500)
52-375-4683 (Ext. 4355, 4356)

Baseball Information

	Kevin O'Sullivan
Alma Mater/Year	Virginia, 1991
Overall Record	176-82 (4 yrs)
Record at School	176-82 (4 yrs)
Assistant Coaches	Craig Bell
	Brad Weitzel
	Don Norris
Baseball Office Phone	352-375-4683 (Ext. 4457)
2011 Record (Overall)	53-19
2011 Record (Conference)	22-8, T-1st SEC East
2011 NCAA Tournament	
	2-1, Gainesville Super Regional
	3-2, College World Series
Lettermen Returning/Lost	
Starters Returning/Lost	7/2
Pitchers Returning/Lost	
Newcomers	
Top Returners	Brian Johnson, LHP/1B
	Hudson Randall, RHP
	Mike Zunino, C
Series Record (Streak)	Arkansas, 24-23 (Lost 1)
2011 Series	Arkansas, 2-1

Media Information

Basehall SID	John Hines
SID E-mail	johnh@gators.ufl.edu
SID Fax	
Website	gatorzone.com



Head Coach



Mike Zunino Jr. ● C



April 6-8, 2012

Fayetteville, Ark. (Baum Stadium)

General Information

Location	Athens, Ga.
Enrollment	
Nickname	Bulldogs
Conference	Southeastern (Eastern Division)
Colors	Red and Black
President	Dr. Michael F. Adams
Athletic Director	Greg McGarity
Stadium	Foley Field (3,291)
Dimensions (L-R)	
Press Box Phone	

Baseball Information

Head Coach	David Perno
Alma Mater/Year	Georgia, 1991
Overall Record	
Record at School	
Assistant Coaches	Jason Eller
	Allen Osborne
	Jason Jacobs
Baseball Office Phone	
2011 Record (Overall)	
2011 Record (Conference)	
2011 NCAA Tournament	2-2, Corvallis Regional
Lettermen Returning/Lost	
Starters Returning/Lost	
Pitchers Returning/Lost	
Newcomers	
Top Returners	Levi Hyams, 2B
	Kyle Farmer, SS
	Michael Palazzone, RHP
Series Record (Streak)	Arkansas, 24-19 (Lost 2)
2011 Series	Georgia, 2-1
	0

Media Information

Moula Information	
	Christopher Lakos
SID Office Phone	
SID E-mail	clakos@sports.uga.edu
SID Fax	
Website	georgiadogs.com





Levi Hyams Sr. • 2B

2012 ARKANSAS BASEBALL MEDIA GUIDE

2012 OPPONENTS



GONZAGA

March 13-14, 2012 Fayetteville, Ark. (Baum Stadium)

General Information	l
Location	Spokane, Wash.
Enrollment	7,500
Nickname	Bulldogs
Conference	West Coast
Colors	Blue, White and Red
President	Dr. Thayne McCulloh
Athletic Director	Mike Roth
Stadium	Patterson Baseball Complex (1,500)
Dimensions (L-R)	
Press Box Phone	

Baseball Information

Head Coach	
Alma Mater/Year	Stanford, 1987
Overall Record	
Record at School	
Assistant Coaches	Danny Evans
	Steve Bennett
	Bobby Carlson
Baseball Office Phone	509-313-4209
2011 Record (Overall)	
2011 Record (Conference)	
2011 NCAA Tournament	N/A
Lettermen Returning/Lost	
Starters Returning/Lost	
Pitchers Returning/Lost	
Newcomers	
Top Returners	Marco Gonzales, INF/LHP
	Billy Moon, OF/LHP
	Tyler Olson, RHP
Series Record (Streak)	Tied, 1-1 (Lost 1)
2011 Series	DNP

Media Information


Ricky Hoskin
509-313-4227
. hoskin@athletics.gonzaga.edu
509-313-5730
gozags.com



Mark Machtolf Head Coach



So. • INF/LHP



HOUSTON March 3, 2012 Houston, Texas (Minute Maid Park)

General Information

Location	Houston, Texas
Enrollment	
Nickname	Cougars
Conference	Conference USA
Colors	Scarlet and White
President	Dr. Renu Khator
Athletic Director	Mack Rhoades
Stadium	Cougar Field (3,500)
Dimensions (L-R)	330-390-330
Press Box Phone	

Baseball Information

Head Coach	Todd Whitting
Alma Mater/Year	Houston, 1995
Overall Record	27-32 (1 yr)
Record at School	27-32 (1 yr)
Assistant Coaches	Trip Couch
	Jack Cressend
	Ryan Schotzberger
Baseball Office Phone	
2011 Record (Overall)	
2011 Record (Conference) 1	2-12, 4th Conference USA
2011 NCAA Tournament	N/A
Lettermen Returning/Lost	
Starters Returning/Lost	
Pitchers Returning/Lost	
Newcomers	
Top Returners	Chase Jensen, INF
	Jordan Lewis, LHP
	Mo Wiley, RHP
Series Record (Streak)	Arkansas, 37-26 (Lost 1)
2011 Series	DNP

Media Information

Baseball SID	ТВА
SID Office Phone	713-743-9406
SID E-mail	ТВА
SID Fax	713-743-9411
Website	uhcougars.com



Head Coach



Chase Jensen Jr. • INF



KENTUCKY

April 13-15, 2012 Fayetteville, Ark. (Baum Stadium)

General Information

Location	Lexington, Ky.
Enrollment	
Nickname	Wildcats
Conference	Southeastern (Eastern Division)
Colors	Blue and White
President	Dr. Eli Capilouto
Athletic Director	Mitch Barnhart
Stadium	Cliff Hagan Stadium (3,000)
Dimensions (L-R)	
Press Box Phone	

Baseball Information

Head Coach	Gary Henderson
Alma Mater/Year	San Diego State, 1984
Overall Record	
Record at School	
Assistant Coaches	Brad Bohannon
	Brian Green
	Keith Vorhoff
Baseball Office Phone	859-257-8052
2011 Record (Overall)	
2011 Record (Conference)	8-22, 5th SEC East
2011 NCAA Tournament	N/A
Lettermen Returning/Lost	
Starters Returning/Lost	6/3
Pitchers Returning/Lost	6/6
Newcomers	
Top Returners	Corey Littrell, LHP
	Thomas McCarthy, 3B
	Taylor Rogers, LHP
Series Record (Streak)	Arkansas, 32-20 (Won 1)
2011 Series	Kentucky, 2-1

Media Information

	Brent Ingram
SID Office Phone	
SID E-mail	brent.ingram@uky.edu
SID Fax	
Website	ukathletics.com



Head Coach



Thomas McCarthy Sr. • 3B





LOUISIANA TECH

May 15, 2012 North Little Rock, Ark. (Dickey-Stephens Park)

General Information	
Location	
Enrollment	11,250
Nickname	Bulldogs
Conference	Western Athletic
Colors	Blue and Red
President	Dr. Dan Reneau
Athletic Director	Bruce Van De Velde
Stadium	Pat Patterson Park (3,000)
Dimensions (L-R)	
Press Box Phone	

Baseball Information

20002011 11101110010	
Head Coach	Wade Simoneaux
Alma Mater/Year	Nicholls State, 1984
Overall Record	236-270-1 (9 yrs)
Record at School	236-270-1 (9 yrs)
Assistant Coaches	Brian Rountree
	Fran Andermann
	Brent Porche
Baseball Office Phone	318-257-5318
2011 Record (Overall)	34-27
2011 Record (Conference)	12·12, T·3rd WAC
2011 NCAA Tournament	N/A
Lettermen Returning/Lost	
Starters Returning/Lost	
Pitchers Returning/Lost	5/7
Newcomers	14
Top Returners	Ryan Gebhardt, SS
	Trevor Petersen, RHP
	Alex Williams, 1B
Series Record (Streak)	Arkansas, 21-3 (Won 2)
2011 Series	DNP

Media Information

Baseball SID	Kelvin Queliz
SID Office Phone	
SID E-mail	kqueliz@latech.edu
SID Fax	
Website	latechsports.com



Wade Simoneaux Head Coach



So. • SS



LSU March 30-April 1, 2012 Baton Rouge, La. (Alex Box Stadium)

General Information

Location	Baton Rouge, La.
Enrollment	
Nickname	Tigers
Conference	Southeastern (Western Division)
Colors	Purple and Gold
Chancellor	Dr. Michael V. Martin
Athletic Director	Joe Alleva
Stadium	Alex Box Stadium (10,326)
Dimensions (L-R)	
Press Box Phone	

Baseball Information

Head Coach	
Alma Mater/Year	. Florida International, 1980
Overall Record	1075-596-7 (29 yrs)
Record at School	211-104-2 (5 yrs)
Assistant Coaches	Alan Dunn
	Javi Sanchez
	Will Davis
Baseball Office Phone	225-578-4148
2011 Record (Overall)	
2011 Record (Conference)	13-17, 6th SEC West
2011 NCAA Tournament	N/A
Lettermen Returning/Lost	
Starters Returning/Lost	
Pitchers Returning/Lost	
Newcomers	
Top Returners	Kevin Gausman, RHP
	Kurt McCune, RHP
	Austin Nola, SS
Series Record (Streak)	LSU, 51-26 (Won 3)
2011 Series	Arkansas, 3-0

Media Information

Bill Franques
wfranqu@lsu.edu
Isusports.net



Head Coach



Sr. • SS



MISSISSIPPI STATE

March 23-25, 2012 Starkville, Miss. (Dudy Noble Field)

General Information

	Starkville, Miss.
Enrollment	
Nickname	Bulldogs
Conference	Southeastern (Western Division)
Colors	Maroon and White
President	Dr. Mark E. Keenum
Athletic Director	Scott Stricklin
Stadium	Dudy Noble Field (15,000)
Dimensions (L-R)	
Press Box Phone	

Baseball Information

Head Coach	John Cohen
Alma Mater/Year	Mississippi State, 1990
Overall Record	407-283-1 (12 yrs)
Record at School	
Assistant Coaches	Butch Thompson
	Lane Burroughs
	Nick Mingione
Baseball Office Phone	
2011 Record (Overall)	
2011 Record (Conference)	
2011 NCAA Tournament	3-0, Atlanta Regional
	1-2, Gainesville Super Regional
Lettermen Returning/Lost	
Starters Returning/Lost	
Pitchers Returning/Lost	
	15
Top Returners	C.T. Bradford, OF
-	Caleb Reed, RHP
	Nick Routt, LHP
Series Record (Streak)I	Vississippi State, 43-35 (Won 1)
2011 Series	Arkansas, 3-1

Media Information

Joe Dier
jbdier@athletics.msstate.edu
hailstate.com





Caleb Reed Sr. • RHP

2012 ARKANSAS BASEBALL MEDIA GUIDE

2012 OPPONENTS

2012 OPPONENTS



MISSOURI

May 1-2, 2012 Fayetteville, Ark. (Baum Stadium)

General Information	
Location	
Enrollment	
Nickname	Tigers
Conference	Big 12
Colors	Old Gold and Black
Chancellor	Dr. Brady Deaton
Athletic Director	Michael Alden
Stadium	Taylor Stadium (3,031)
Dimensions (L-R)	
Press Box Phone	

Baseball Information

Head Coach	Tim Jamieson
Alma Mater/Year	New Orleans, 1984
Overall Record	571-414-2 (16 yrs)
Record at School	571-414-2 (16 yrs)
Assistant Coaches	Kerrick Jackson
	Matt Hobbs
	Evan Pratte
Baseball Office Phone	573-882-0721
2011 Record (Overall)	
2011 Record (Conference)	11-15, 8th Big 12
2011 NCAA Tournament	N/A
Lettermen Returning/Lost	
Starters Returning/Lost	
Pitchers Returning/Lost	4/7
Newcomers	
Top Returners	Brannon Champagne, OF
	Eric Garcia, INF
	Rob Zastryzny, LHP
Series Record (Streak)	Missouri, 11-10 (Won 3)
2011 Series	DNP

Modia Information

Baseball SID	Shawn Davis
SID Office Phone	
SID E-mail	davisshaw@missouri.edu
SID Fax	573-882-4720
Website	mutigers.com



Tim Jamieson Head Coach



Jr. • INF



BASEBALL

NEVADA

March 20-21, 2012

Fayetteville, Ark. (Baum Stadium)

General Information

Location	Reno, Nev.
Enrollment	
Nickname	Wolf Pack
Conference	Western Athletic Conference
Colors	Navy Blue and Silver
President	Marc Johnson
Athletic Director	Cary Groth
Stadium	Peccole Park (3,000)
Dimensions (L-R)	
Press Box Phone	

Baseball Information

Head Coach	Gary Powers
Alma Mater/Year	Nevada, 1971
Overall Record	880-705-5 (29 yrs)
Record at School	880-705-5 (29 yrs)
Assistant Coaches	Chris Pfatenhauer
	Buddy Gouldsmith
	Pat Flury
Baseball Office Phone	775-682-6978
2011 Record (Overall)	
2011 Record (Conference)	12-12, T-3rd WAC
2011 NCAA Tournament	N/A
Lettermen Returning/Lost	
Starters Returning/Lost	
Pitchers Returning/Lost	8/8
Newcomers	17
Top Returners	Joe Kohan, 2B
	Troy Marks, RHP
	Bradey Shipley, SS
Series Record (Streak)	First Meeting
2011 Series	DNP

Media Information

Baseball SID	Jack Kuestermeyer
SID Office Phone	
SID E-mail	ikuester@unr.edu
SID Fax	
Website	nevadawolfpack.com



Head Coach



Joe Kohan Sr. • 2B



NORTHWESTERN STATE

February 21-22, 2012

Fayetteville, Ark. (Baum Stadium)

General Information

Location	Natchitoches, La.
Enrollment	9,247
Nickname	Demons
Conference	Southland
Colors	Purple, White and Orange
President	Dr. Randall J. Webb
Athletic Director	Greg Burke
Stadium	Brown-Stroud Field (1,200)
Dimensions (L-R)	330-405-330
Press Box Phone	

Baseball Information

Head Coach	
Alma Mater/Year	Memphis, 1994
Overall Record	112-107 (4 yrs)
Record at School	112-107 (4 yrs)
Assistant Coaches	Jeff McCannon
	Andy Morgan
Baseball Office Phone	318-357-5252
2011 Record (Overall)	
2011 Record (Conference) 11-21,	12th Southland Conference
2011 NCAA Tournament	N/A
Lettermen Returning/Lost	
Starters Returning/Lost	
Pitchers Returning/Lost	6/8
Newcomers	
Top Returners	Colin Bear, LHP/DH
	Nick Hinojos, INF
	Joe Scanio, RHP
Series Record (Streak)	Arkansas, 13-2 (Lost 1)
2011 Series	

Media Information

Baseball SID	Matthew Bonnette
SID Office Phone	
SID E-mail	bonnettem@nsula.edu
SID Fax	
Website	nsudemons.com



Head Coach



Colin Bear Sr. • LHP/DH





OKLAHOMA

April 10, 2012 Norman, Okla. (L. Dale Mitchell Park)

General Information	
Location	Norman, Okla.
Enrollment	
Nickname	Sooners
Conference	Big 12
Colors	Crimson and Cream
President	David Boren
Athletic Director	Joe Castiglione
Stadium	L. Dale Mitchell Park (2,904)
Dimensions (L·R)	
Press Box Phone	

Baseball Information

Head Coach Sunny Golloway
Alma Mater/YearOklahoma Christian College, 1984
Overall Record
Record at School
Assistant CoachesAric Thomas
Jack Giese
Rich Hills
Baseball Office Phone 405-325-8354
2011 Record (Overall)
2011 Record (Conference)14-11, 3rd Big 12
2011 NCAA Tournament 0-2, Fort Worth Regiona
Lettermen Returning/Lost11/15
Starters Returning/Lost
Pitchers Returning/Lost
Newcomers
Top ReturnersCaleb Bushyhead, 2E
Evan Mistich, DH/INF
Dillon Overton, LHF
Series Record (Streak) Arkansas, 14-10 (Lost 1
2011 Series DNF

Media Information

Baseball SID	Craig Moran
SID Office Phone	405-325-8231
SID E-mail	cmoran@ou.edu
SID Fax	405-325-7623
Website	soonersports.com



Sunny Golloway Head Coach



Jr. • 2B



OLE MISS April 20-22, 2012 Oxford, Miss. (Oxford University Stadium)

General Information

Location	Oxford, Miss.
Enrollment	
Nickname	Rebels
Conference	Southeastern (Western Division)
Colors	Cardinal Red & Navy Blue
Chancellor	Dr. Daniel W. Jones
Athletic Director	Pete Boone
Stadium	Oxford-University Stadium (10,323)
Dimensions (L-R)	
Press Box Phone	

Baseball Information

Daseball Information	
Head Coach	Mike Bianco
Alma Mater/Year	LSU, 1989
Overall Record	534-323-1 (14 yrs)
Record at School	434-252-1 (11 yrs)
Assistant Coaches	Carl Lafferty
	Cliff Godwin
	Kirk McConnell
Baseball Office Phone	662-915-6643
2011 Record (Overall)	
2011 Record (Conference)	13-17, T-5th SEC West
2011 NCAA Tournament	N/A
Lettermen Returning/Lost	16/14
Starters Returning/Lost	6/3
Pitchers Returning/Lost	6/8
Newcomers	
Top Returners	Brett Huber, RHP
	Tanner Mathis, OF
	Alex Yarbrough, INF
Series Record (Streak)A	rkansas, 37-29 (Won 2)
2011 Series	Arkansas, 2-1

Media Information

Baseball SID	
SID Office Phone	
SID E-mail	wbunting@olemiss.edu
SID Fax	
Website	olemisssports.com



Head Coach



Alex Yarbrough Jr. • INF



ORAL ROBERTS

April 24, 2012

Fayetteville, Ark. (Baum Stadium)

General Information

Location	Tulsa, Okla.
Enrollment	
Nickname	Golden Eagles
Conference	The Summit League
Colors	Navy Blue, Vegas Gold and White
President	Dr. Mark Rutland
Athletic Director	Mike Carter
Stadium	J.L. Johnson Stadium (2,418)
Dimensions (L-R)	
Press Box Phone	

Baseball Information

Head Coach	Rob Walton
Alma Mater/Year	Oklahoma State, 1986
Overall Record	
Record at School	
Assistant Coaches	Ryan Folmar
	Ryan Neill
	Brian Aguailar
Baseball Office Phone	
2011 Record (Overall)	
2011 Record (Conference)	21-8, 1st The Summit League
2011 NCAA Tournament	
Lettermen Returning/Lost	
Starters Returning/Lost	
Pitchers Returning/Lost	
Newcomers	
Top Returners	Drew Bowen, RHP
	Alex Gonzalez, RHP
	Cam Schiller, 2B/SS
Series Record (Streak)	Arkansas, 64-35 (Won 4)
	Arkansas, 1-0

Media Information

	Eli Linton
SID Office Phone	
SID E-mail	elilinton@oru.edu
SID Fax	
Website	orugoldeneagles.com



Head Coach



Cam Schiller Sr. • 2B/SS

2012 OPPONENTS

2012 OPPONENTS



SOUTH CAROLINA

May 4-6, 2012 Fayetteville, Ark. (Baum Stadium)

General Information	
	Columbia, S.C.
Enrollment	
Nickname	Gamecocks
Conference	Southeastern (Eastern Division)
Colors	Garnet and Black
President	Dr. Harris Pastides
Athletic Director	Eric Hyman
Stadium	Carolina Stadium (8,242)
Dimensions (L-R)	
Press Box Phone	

Baseball Information

Head Coach	Ray Tanner
Alma Mater/Year	NC State, 1980
Overall Record	1084-469-3 (24 yrs)
Record at School	689-296 (15 yrs)
Assistant Coaches	Chad Holbrook
	Jerry Meyers
	Sammy Esposito
Baseball Office Phone	
2011 Record (Overall)	
2011 Record (Conference)	
2011 NCAA Tournament	
	2-0, Columbia Super Regional
	5-0, College World Series
Lettermen Returning/Lost	
Starters Returning/Lost	
Pitchers Returning/Lost	
Newcomers	14
Top Returners	Matt Price, RHP
	Michael Roth, LHP
	Christian Walker, 1B
Series Record (Streak)	Arkansas, 30-24 (Lost 2)
2011 Series	South Carolina, 2-1
Media Information	

Baseball SID	
SID Office Phone	

Andrew Kitick
kitick@mailbox.sc.edu
gamecocksonline.com



Ray Tanner Head Coach



Sr. • LHP



STEPHEN F. AUSTIN

April 17, 2012

Fayetteville, Ark. (Baum Stadium)

General Information

Nacogdoches, Texas
11,607
Lumberjacks
Southland
Purple and White
Dr. Baker Patillo
Robert Hill
Jaycees Field (1,000)
330-400-330

Baseball Information

Head Coach	Johnny Cardenas
Alma Mater/Year	TCU, 1998
Overall Record	
Record at School	
Assistant Coaches	Chris Connally
	Chad Massengale
Baseball Office Phone	
2011 Record (Overall)	
2011 Record (Conference)	20-13, 2nd Southland
2011 NCAA Tournament	N/A
Lettermen Returning/Lost	
Starters Returning/Lost	4/5
Pitchers Returning/Lost	
Newcomers	
Top Returners	Hunter Dozier, SS
	Jarid Scarafiotti, C
	Zack Taylor, RHP
Series Record (Streak)	Arkansas, 2-0 (Won 2)
2011 Series	DNP

Media Information

Baseball SID	Ben Rikard
SID Office Phone	
SID E-mail	rikardbenja@sfasu.edu
SID Fax	
Website	sfajacks.com



Head Coach



Sr. • C



TENNESSEE

May 17-19, 2012

Knoxville, Tenn. (Lindsey Nelson Stadium)

General Information

Location	Knoxville, Tenn.
Enrollment	
Nickname	Volunteers
Conference	Southeastern (Eastern Division)
Colors	Orange and White
Chancellor	Dr. Jimmy Cheek
Athletic Director	Dave Hart
Stadium	Lindsey Nelson Stadium (3,800)
Dimensions (L-R)	
Press Box Phone	

Baseball Information

Head Coach	Dave Serrano
Alma Mater/YearTrinity Col	llege and University, 2003
Overall Record	
Record at School	First Season
Assistant Coaches	Greg Bergeron
	Bill Mosiello
	Gregg Wallis
Baseball Office Phone	
2011 Record (Overall)	
2011 Record (Conference)	7-23, 6th SEC East
2011 NCAA Tournament	N/A
Lettermen Returning/Lost	
Starters Returning/Lost	4/4
Pitchers Returning/Lost	
Newcomers	
Top Returners	
-	Zach Godley, RHP
	Zach Osborne, SS
Series Record (Streak)	Arkansas, 25-24 (Won 1)
2011 Series	DNP

Media Information

Cameron Harris
charri48@utk.edu
utsports.com



Head Coach



Sr. • SS

2012 ARKANSAS BASEBALL MEDIA GUIDE





TEXAS March 4, 2012

Houston, Texas (Minute Maid Park)

General Information	
Location	Austin, Texas
Enrollment	
Nickname	Longhorns
Conference	Big 12
Colors	Burnt Orange and White
President	William C. Powers, Jr.
Athletic Director	DeLoss Dodds
Stadium	UFCU Disch-Falk Field (6,649)
Dimensions (L-R)	
Press Box Phone	ТВА

Baseball Information

Head Coach	Augie Garrido
Alma Mater/Year	Fresno State, 1961
Overall Record	1817-825-9 (43 yrs)
Record at School	
Assistant Coaches	Tommy Harmon
	Skip Johnson
	Ryan Russ
Baseball Office Phone	
2011 Record (Overall)	
2011 Record (Conference)	
2011 NCAA Tournament	
	2-1, Austin Super Regional
	0-2, College World Series
Lettermen Returning/Lost	
Lettermen Returning/Lost Starters Returning/Lost	
Starters Returning/Lost	
Starters Returning/Lost Pitchers Returning/Lost Newcomers	
Starters Returning/Lost Pitchers Returning/Lost	
Starters Returning/Lost Pitchers Returning/Lost Newcomers	
Starters Returning/Lost Pitchers Returning/Lost Newcomers Top Returners	
Starters Returning/Lost Pitchers Returning/Lost Newcomers	
Starters Returning/Lost Pitchers Returning/Lost Newcomers Top Returners Series Record (Streak)	

Media Information Baseball SID Thomas Dick SID Office Phone 512-471-6039 SID E-mail thomas.dick@athletics.utexas.edu Website texassports.com



Augie Garrido Head Coach



Corey Knebel So. • RHP



TEXAS TECH March 2, 2012

Houston, Texas (Minute Maid Park)

General Information

Location	Lubbock, Texas
Enrollment	
Nickname	Red Raiders
Conference	Big 12
Colors	Scarlet and Black
Chancellor	Kent Hance
Athletic Director	Gerald Myers
Stadium	Dan Law Field (3,867)
Dimensions (L-R)	330-405-330
Press Box Phone	806-742-3688

Baseball Information

Head Coach	Dan Spencer
Alma Mater/Year	Portland State, 1990
Overall Record	
Record at School	
Assistant Coaches	Tim Tadlock
	Jim Horner
	Andy Jarvis
Baseball Office Phone	806-742-2756
2011 Record (Overall)	
2011 Record (Conference)	12-15, 7th Big 12
2011 NCAA Tournament	N/A
Lettermen Returning/Lost	
Starters Returning/Lost	6/3
Pitchers Returning/Lost	5/10
Newcomers	
Top Returners	Trey Masek, RHP
	John Neely, RHP
	Reid Redman, 3B
Series Record (Streak)	Arkansas, 42-14 (Lost 1)
2011 Series	DNP

Media Information

Baseball SID	Scott Lacefield
SID Office Phone	
SID E-mail	scott.lacefield@ttu.edu
SID Fax	
Website	texastech.com



Head Coach



Sr. • RHP



VALPARAISO

February 24-26, 2012 Fayetteville, Ark. (Baum Stadium)

General Information

Location	
Enrollment	
Nickname	Crusaders
Conference	Horizon League
Colors	Brown and Gold
President	Mark Heckler
Athletic Director	Mark LaBarbera
Stadium	Emory G. Bauer Field (500)
Dimensions (L-R)	
Press Box Phone	

Baseball Information

Head Coach	Tracy Woodson
Alma Mater/Year	Valparaiso, 2010
Overall Record	120-157 (5 yrs)
Record at School	120-157 (5 yrs)
Assistant Coaches	Brian Schmack
	Adam Piotrowicz
	Jeramy St. Clair
Baseball Office Phone	
2011 Record (Overall)	
2011 Record (Conference)	14-10, 4th Horizon League
2011 NCAA Tournament	Ñ/A
Lettermen Returning/Lost	
Starters Returning/Lost	
Pitchers Returning/Lost	
Newcomers	
Top Returners	Will Hagel, LHP
-	Chris Manning, OF
	Steven Scoby, OF
Series Record (Streak)	Arkansas, 1-0 (Won 1)
2011 Series	DNP

Modia Information

Baseball SID	Ryan Wronkowicz
SID Office Phone	
SID E-mail	ryan.wronkowicz@valpo.edu
SID Fax	
Website	valpoathletics.com



Head Coach



Will Hagel Sr. • LHP

2012 OPPONENTS

2012 OPPONENTS



VILLANOVA February 17-19, 2012 Fayetteville, Ark. (Baum Stadium)

General Information

Location	Villanova, Pa.
Enrollment	6,240
Nickname	Wildcats
Conference	Big East
Colors	Blue and White
President	Rev. Peter M. Donohue, O.S.A.
Athletic Director	Vince Nicastro
Stadium	Villanova Ballpark at Plymouth (750)
Dimensions (L-R)	
Press Box Phone	

Baseball Information

Head Coach	Joe Godri
Alma Mater/Year	Pittsburgh, 1990
Overall Record	
Record at School	
Assistant Coaches	Rod Johnson
	Jim Carone
	Deron Spink
Baseball Office Phone	610-519-4529
2011 Record (Overall)	
2011 Record (Conference)	7-20, 11th Big East
2011 NCAA Tournament	N/A
Lettermen Returning/Lost	
Starters Returning/Lost	6/2
Pitchers Returning/Lost	
Newcomers	
Top Returners	Marlon Calbi, SS
	Matt Fleishman, OF
	Stephen Ostapeck, RHP
Series Record (Streak)	First Meeting
2011 Series	DNP

Media Information

Baseball SID	David Berman
SID Office Phone	610-519-4122
SID E-mail	david.berman@villanova.edu
SID Fax	610-519-7323
Website	villanova.com



Head Coach



Matt Fleish Sr. • OF





2012 SEC TOURNAMENT May 22-27, 2012 Regions Park • Hoover, Ala.

The Southeastern Conference Baseball Tournament returns for a 15th straight year to Regions Park in the south-Birmingham city of Hoover, Ala., May 22-27.

The SEC Tournament will begin in 2012 to follow a 10-team double elimination format that is modeled in a similar fashion to previous SEC Tournament and College World Series brackets. The tournament field includes the top teams from the SEC's Eastern and Western Divisions plus eight at-large bids based on conference winning percentage.

The 10 teams are seeded 1-10 with the two divisional champions guaranteed of the top two seeds and first-round byes. Games played from Tuesday to Friday are double elimination with single elimination starting on Saturday. Last season, Florida defeated Vanderbilt 5-0 in front of a national television audience on ESPN2 to claim the SEC Tournament title.

The 2011 SEC Baseball Tournament drew nearly 100,000 fans. Six times in the last nine years the tournament has surpassed the six-digit mark in total attendance. The 2010 event drew nearly 130,000 fans, an all-time record.

2012 SEC Tournament Schedule

Tuesday, May 22

Game 1, 9:30 a.m. • #4 Seed vs. #9 Seed Game 2, TBD • #6 Seed vs. #7 Seed Game 3, 4:30 p.m. • #3 Seed vs. #10 Seed Game 4, TBD • #5 Seed vs. #8 Seed

Wednesday, May 23

Game 5, 9:30 a.m. - Loser Game 1 vs. Loser Game 2 Game 6, TBD - #1 Seed vs. Low Seed Winner Games 1 & 2 Game 7, 4:30 p.m. - Loser Game 3 vs. Loser Game 4 Game 8, TBD - #2 Seed vs. Low Seed Winner Games 3 & 4

Thursday, May 24

Game 9, 9:30 a.m. - Loser Game 6 vs. Winner Game 5 Game 10, TBD - Winner Game 6 vs. Top Seed Winner Games 1 & 2 Game 11, 4:30 p.m. - Loser Game 8 vs. Winner Game 7 Game 12, TBD - Winner Game 8 vs. Top Seed Winner Games 3 & 4

Friday, May 25

Game 13, 3 p.m. - Winner Game 9 vs. Loser Game 10 Game 14, TBD - Winner Game 11 vs. Loser Game 12

Saturday, May 26

Game 15, TBD - Winner Game 10 vs. Winner Game 13 Game 16, TBD - Winner Game 12 vs. Winner Game 14

Sunday, May 27

Game 17, TBD - Winner Game 15 vs. Winner Game 16



HISTORY & RECORDS

RAORIALES

57

- 4

ARKANSAS BASEBALL HISTORY



Few schools in America enjoy as rich a history as that of the Arkansas Razorback baseball program. With six College World Series appearances - including a national runner-up finish in 1979 - and 24 NCAA postseason appearances to its credit, the University of Arkansas has long been considered one of the nation's elite programs.

Entering their 90th season of play, the Razorbacks fielded their first team in 1897. Arkansas played for 24 years before seeing its team discontinued from 1930 to 1946. Hugo Bezdek, E.T. Pickering, T.T. McConnell, Claude Watts, Norman Coyle and Francis Schmidt served as coaches during the early days of the program. All but Watts and Coyle also served as head football coaches at the University.

The Razorbacks got back in the baseball business again in 1947 with Deke Brackett serving the first of three seasons as head coach. It was in 1950, with Razorback athletic trainer Bill Ferrell taking the reins that modern-day interest in the sport ignited for the first time. Though compiling only a 139-149 record during his 16-year tenure, the foundation was laid for what was to come.

Wayne Robbins took over for the popular Ferrell in 1966 and coached for four seasons, going 50-51. His successor was a fiery young coach from Wisconsin who would eventually build the program into one of national prominence.

Norm DeBriyn was hired by Arkansas Athletics Director George Cole in 1970 and charged with making the Razorbacks competitive on a conference and national level. Arkansas baseball had not been a baseball-playing member of a league since dropping out of Southwest Conference play in 1926. One of DeBriyn's first tasks was to resume a SWC schedule, a feat which was accomplished in time for the 1974 season. His teams proved competitive in one of the nation's toughest baseball leagues and Arkansas would end up qualifying for 14 of the 15 SWC tournaments held during the Hogs' membership in that league.

The Razorbacks became competitive on a larger scale as well, under De-Briyn. Arkansas participated in its first NCAA postseason in 1973, DeBriyn's fourth season, and made its first trip to the NCAA College World Series in just his 10th campaign.

That trip to Omaha in 1979 saw the Hogs finish as national runners-up to Cal State-Fullerton.

In his final season as coach, DeBriyn guided the Hogs to an NCAA Super Regional after winning the Wichita Regional with a perfect 3-0 mark. The Razorbacks came within two runs of advancing to their fifth NCAA College World Series, losing the Super Regional two games to one to the host, Clemson.

A new chapter in Arkansas Baseball history began in 2003 when former Razorback player and graduate assistant coach Dave Van Horn was named head coach after DeBriyn retired following the 2002 season. Since taking over at his alma mater, Van Horn has continued to grow the Razorback program with nine straight NCAA Tournament berths, three Super Regional appearances and Arkansas' fifth and sixth trips to the College World Series in 2004 and 2009. Facilities have played an important role in the history of Razorback baseball. Upon DeBriyn's arrival, the Razorbacks were playing games at the run-down and disheveled Washington County Fairgrounds field barely fit for pasture land. By 1975, Arkansas had moved into George Cole Field, one of the few college ballparks in the country with an artificial playing surface. The park gave the program immediate respectability and Arkansas would advance five times to NCAA postseason play and twice to the NCAA College World Series in its first decade in the park.

Lights were added in 1985 with the help of former standouts Kevin McReynolds, Johnny Ray and Tim Lollar, a move that again advanced the program up to another level.

George Cole Field was the site of the Razorback baseball program's coming of age. The Razorbacks would go 567-142-2 at the facility for a winning percentage of .799. It was the site of the school's first league tournament championship, in 1985, and home to a parade of all-conference and All-America players. McReynolds, Ray, Lollar and Tom Pagnozzi - some of the first Razorbacks to make a significant impact in Major League Baseball - were just a few of many DeBriyn pupils who honed their skills at George Cole Field and went on to excel in the majors.

Arkansas baseball is not just about those who have been able to play the game for a living. The Razorbacks have produced 90 all-conference selections (all since 1976 when Bill Montgomery was named All-Southwest Conference), 36 All-America picks (Lollar was the first in 1978), 55 all-conference tournament selections, four conference titles (1989, 1990, 1999, 2004), one conference tournament championship and eight NCAA Regional Tournament championships. Since joining the SEC in 1992, Arkansas has already placed 31 players on All-SEC lists. Adding all these feats to the fact that Arkansas baseball has seen 38 of its stars go on to play in the major league first-round draft picks in Kevin McReynolds (1981), Jeff King (1986), David Walling (1999), Nick Schmidt (2007), Logan Forsythe (2008) and Zack Cox (2010).

Although he retired following the 2002 season, the magic continues with DeBriyn's subtle influence on the lives of Charlie Baum and Willard & Pat Walker families, key contributors to perhaps the crowning achievement of DeBriyn's tenure - Baum Stadium at George Cole Field. The 8,237-seat stadium, which can accommodate a crowd of 10,737, is unparalleled in the country in form and function and promises again to move the program to an even higher level of achievement.

Designed by the nationally acclaimed firm HOK, designers of such jewels as Oriole Park at Camden Yards, Coors Field and Jacobs Field, Baum Stadium at George Cole Field played host to its first game on April 13, 1996, as a thenrecord crowd of 3,328 saw the Razorbacks defeat Auburn in a doubleheader sweep. Named the best college baseball facility in the nation by *Baseball America* in 1998, the stadium has ignited the interest of Razorback fans throughout the region and helped Arkansas lead the nation in tickets sold in 2007 with 8,069 per game and set a then-NCAA record in the process.



ARKANSAS BASEBALL HISTORY

Many former Razorbacks have given something back to the program that helped propel them to the professional ranks, but none so much as the all-star catcher Pagnozzi. In addition to contributing the funds which made possible the Razorback clubhouse that bears his name, the annual Tom Pagnozzi Invitational Golf Tournament and surrounding events raise thousands of dollars each year for the Arkansas baseball program.

Memorable moments of Arkansas baseball vary with the observer. Arkansas' first NCAA postseason appearance in 1973 at Arlington Stadium in Arlington, Texas, will long be considered a watershed moment for DeBriyn's program. Though the Hogs lost two straight, it was a signal the program had arrived. Just six years later, the Razorbacks raced through the NCAA East Regional in Tallahassee, Fla., in four games to advance to the College World Series in Omaha, Neb., for the first time.

Three more wins in the then-true double elimination event put Arkansas in the championship game against Cal State-Fullerton. Fullerton, playing with one loss, won the first championship game, 13-10, forcing a winner-take-all rematch. Fullerton won that one as well, 2-1, sending the disappointed Hogs home with the national runner-up trophy.

A third-place finish at the 1985 CWS also saw the Razorbacks go through Tallahassee and started a five-year stretch in which Arkansas advanced to Omaha three times, each time on an odd year. Fifth-place finishes in 1987 and 1989 were outstanding achievements for phenomenal teams.

Arkansas played host to its first Southwest Conference tournament in 1985, winning in three-straight games at George Cole Field with an opening win over Baylor and back-to-back victories over rival Texas. It was another example of facilities playing a role in the program's success - only the addition of lights that season enabled the school to snare the tournament host honor from traditional sites Texas and Texas A&M.

Memorable moments are hard to narrow to such a small space but would include some hard-to-forget home runs and pitching performances. Ralph Kraus ushered in the school's first home night game in classic style with a home run in the bottom of the ninth inning to defeat Texas before thousands in 1985. McReynolds will long be known for his towering shots both at George Cole Field and at the SWC Tournament at Texas A&M in 1980.

There have been 12 no-hitters in school history, the most recent by the combination of Nick Schmidt, Brian McLelland and Devin Collis in 2006. They blanked Oklahoma State to join former Razorbacks Rich Erwin (1976), David Rhodes (1977), Scott Glanz (1982), Tim Deitz (1983), Fred Faust (1984), Steve Parker (1986), Dennis Fletcher-Tim Sherrill-Tim Peters (1987), Brian Cook-Brian Dennison (1991), Todd Abbott (1994), Richie Nye (1996) and Scott Roehl (2001) as no-hit specialists. Steve Krueger recorded the Southwest Conference's lowest league ERA in 1979 and 1980.

Another Nye helped the Hogs make history again on the final day of the 1999 regular season. Rodney Nye homered in each of his first three trips to the plate to help the Razorbacks to a victory that gave UA its first SEC Western Division and overall titles.

Baum Stadium has already seen its share of memorable games in its short lifespan, such as the Hogs' 11-run rally to beat South Carolina 17-16 in 1998 and a 16-0 win over Eastern Illinois in which David Walling fanned 16 batters to help give Norm DeBriyn his 1,000th career victory.

In 1999, the Razorbacks took their home-field advantage to a new level, going 14-1 in home SEC games and ending the season with 13-consecutive conference victories at the facility. The solid play in home league games helped the Hogs earn division and overall league titles and brought an NCAA regional to the UA campus for the first time in school history.

In 2004, Arkansas duplicated the feat again earning a share of the SEC crown and topping the SEC West. Picked last in the division to begin the season, Van Horn guided this gritty bunch of Hogs to their second league title since joining the SEC. For their efforts, Arkansas earned a coveted national seed in the NCAA tournament draw and hosted its second regional in school history.

The Razorbacks hosted the largest attended NCAA regional as 38,773 fans packed Baum Stadium for the three-day event. Arkansas didn't disappoint, although it took a historic comeback to send the home crowd away happy. Down to its last out in an elimination game against Wichita State, Arkansas

got a grand slam from junior catcher Brady Toops to complete an improbable 11-9 comeback win against Wichita State. Arkansas held off the Shockers, 4-3, in the regional final to secure the school's first-ever NCAA Super Regional.

The following weekend, Arkansas dominated No. 12 Florida State in a two-game sweep of the Seminoles televised nationally by ESPN. Razorback fans set a new NCAA record for super regional attendance at an on-campus venue drawing 9,338, on Friday and 10,027 on Saturday. With the 4-2 win on Saturday, Arkansas clinched its fifth College World Series berth.

Omaha did not prove as kind to the Hogs, as Arkansas dropped a pair of games to Texas and Arizona. Despite the quick exit, the improbable run of this underdog Razorback squad captured the imagination of UA fans everywhere laying the groundwork for even bigger and better things to come.

During the 2009 regular season, Arkansas earned its first-ever No. 1 ranking and defeated Arizona State in front of a then-Baum-record 11,014 fans in the facility's first matchup between top-ranked teams; the Sun Devils were also ranked No. 1 at the time.

In 2009, having swept through the Norman Regional and Tallahassee Super Regional, upsetting national seeds Oklahoma and Florida State, respectively, the Razorbacks earned their sixth trip to Omaha.

Arkansas split its first two games, besting Cal State Fullerton and then losing to LSU. The Hogs found themselves one out away from elimination against Virginia before Brett Eibner lifted a two-run shot to left field to tie the game. Arkansas went on to win the instant classic, 4-3, in 12 innings. The Razorbacks closed out the CWS with a tie for third place.

The Razorbacks advanced to the Super Regionals for the fourth time in school history in 2010. Arkansas was selected to host a regional for the fifth time in program history and took full advantage of playing at home, defeating Washington State, 7-2, in a winner-take-all regional final. The Hogs advanced to play top seed Arizona State in the Tempe Super Regional and gave the Sun Devils all they could handle over two thrilling 12-inning contests. Arizona State won game one, 7-6, before taking game two, 7-5, to eliminate Arkansas.

Arkansas won its fourth SEC Western Division title and continued its streak of NCAA Tournament appearances in 2011. The Razorbacks reached the championship game of the NCAA Tempe Regional before falling to Arizona State. Arkansas finished the season with a 40-22 record, marking the 17th 40-win season in program history and third-consecutive season of at least 40 wins for the Razorbacks.

A rich history with legendary players, coaches and games make Arkansas baseball a unique and treasured program. With Baum Stadium as a backdrop for the Razorbacks' continued competition in the toughest league in the nation, Arkansas baseball promises to bring fans many more great moments for many years to come.



Former Razorbacks Ronn Reynolds, Kevin McReynolds, Tim Lollar and Johnny Ray with long-time Arkansas head coach Norm DeBriyn (middle).

Razorbacks Finish Second In First CWS Appearance



SWC Record: 19-5

SWC Tournament Finish: Second College World Series Finish: Second

All-America Selections: Ronn Reynolds, C

CWS All Tournament Team: Marc Brumble, OF

All-SWC Selections: Steve Krueger, LHP; Johnny Ray, 2B; Ronn Reynolds, C; Ed Wallace, 1B

All-SWC Tournament Selections: Marc Brumble, OF; John Hennell, 1B; Johnny Ray, 2B; Ronn Reynolds, C; Scott Tabor, P; Larry Wallace, SS

1979 Roster

Record: 49-15

SWC Finish: Second

Head Coach: Norm DeBriyn Assistant Coaches: Doug Clark, Tom Hilton and Ban Ormsby

				3/17	L, U-4	Dayiui	Fd
Name	Pos.	Yr.	Hometown (High School/Last School)	3/19	W, 13-0	Missouri Western	Fay
Tim Alexander	RHP	So.	Ft. Smith (Southside)	3/19	W, 7-6	Missouri Western (11)	Fay
Jeff Ash	OF	Jr.	Shawnee Mission, Kan. (North)	3/23	W, 7-1	*TCU	Fort Wort
Donald Atkins	INF/OF	Fr.	Little Rock, Ark. (Parkview)	3/24	W, 10-1	*TCU	Fort Wort
Bill Bakewell	RHP	Sr.	Tulsa, Okla. (Hale)	3/24	W, 9-4	*TCU	Fort Wort
Powell Bowers	2B	Fr.	Mt. Pleasant, Texas (Mt. Pleasant)	3/26	W, 6-2	Eastern Michigan	Fay
Jeff Boyd	RHP	Jr.	Springfield, Mo. (Glendale)	3/26	W, 1-0	Eastern Michigan	Fay
Marc Brumble	OF	Sr.	Tulsa, Okla. (Hale)	3/27	W, 7-4	lowa	Fay
Mark Bulgarelli	C	Sr.	Littleton, Colo. (Arapahoe)	3/27	W, 6-0	Eastern Michigan	Fay
Randal Carter	SS/3B	Jr.	Springfield, Mo. (Hillcrest)	3/30	W, 3-1	*SMU	Fay
Tim Clancy	C/1B	Jr.	Tulsa, Okla. (Bishop Kelley)	3/31	W, 3-1	*SMU	Fay
Steve Coker	3B	So.	Fayetteville, Ark. (Fayetteville)	3/31	W, 9-2	*SMU	Fay
Chris Day	LHP	So.		4/3	W, 5-1	SMS	Fay
	RHP	30. Sr.	Houston, Texas (Sharpstown)	4/3	W, 4-3	SMS	Fay
Rich Erwin Kovin Crower	LHP		Littleton, Colo. (Littleton)	4/6	L, 8-9	*Texas Tech	Lubboc
Kevin Grover		Fr.	Janesville, Wis. (Craig)	4/7	W, 6-2	*Texas Tech	Lubboc
Bill Grubb	INF/OF	Jr.	Tulsa, Okla. (Hale)	4/7	W, 12-9	*Texas Tech	Lubboc
Jeff Haun	INF	Fr.	Overland Park, Kan. (South)	4/13	W, 4-0	South Dakota	Fa
John Hennell	1B	Jr.	Ashland, Wis. (Ashland)	4/13	W, 7-0	South Dakota	Fay
Stuart Huchingson	RHP	Fr.	West Memphis, Ark. (West Memphis)	4/14	W, 7-1	South Dakota	Fa
Jeff Huddleston	RHP	So.	Texarkana, Texas (Liberty)	4/14	W, 8-1	South Dakota	Fa
Albert Jiron	SS	Fr.	Lakewood, Colo. (Bear Creek)	4/17	L, 2-5	Oral Roberts	Tul
Danny Johnson	RHP	Fr.	Pine Bluff, Ark. (Watson Chapel)	4/20	W, 5-3	*Houston	Fay
Rob Kauffman	3B	Jr.	Tulsa, Okla. (Hale)	4/21	W, 3-0	*Houston	Fay
Nike Kreymborg	RHP	Fr.	Tulsa, Okla. (Bishop Kelley)	4/21	W, 11-10	*Houston (8)	Fay
Dave King	OF	Jr.	Elkins, Ark. (Elkins)	4/27	L, 0-6	*Texas A&M	College Statio
Steve Krueger	LHP	Jr.	Topeka, Kan. (West)	4/28	W, 2-0	*Texas A&M (11)	College Statio
Bruce Lahay	LHP	So.	St. Louis, Mo. (Oakville)	4/28	W, 2-0 W, 9-1	*Texas A&M	College Statio
Mike Martin	OF	Sr.	Moore, Okla. (Moore)	4/20	L, 8-9	Missouri Southern	Jo
Dale McDaniel	RHP	Jr.	Kansas City, Mo. (Hickman)		L, 0-5 W, 6-5	Missouri Southern	Jo
Pat McGurk	RHP	Jr.	Muskogee, Okla. (Muskogee)		L, 6-7	Wichita State	Wich
Bob McHale	RHP	Jr.	Tobyhanna, Pa. (Pocono)		L, 0-7 L, 4-5		Wich
Kevin McReynolds	OF	Fr.	North Little Rock, Ark. (Sylvan Hills)	E/101	L, 4-5 W, 6-1	Wichita State	
Kevin Radford	2B	Jr.	Tulsa, Okla. (Memorial)	5/12!		Baylor	Austi
Johhny Ray	2B	Sr.	Chouteau, Okla. (Chouteau)	5/13!	L, 2-6	Texas	Austi
Ronn Reynolds	С	Jr.	Wichita, Kan. (Southeast)	5/14!	W, 6-2	Texas A&M	Austi
Rickey Riddley	OF	Jr.	Hot Springs, Ark. (Hot Springs)	5/14!	L, 6-12	Texas	Austi
Billy Schock	RHP	Fr.	Deer Park, Texas (Deer Park)	5/25+	W, 12-11	George Washington	Tallahas
John Stanley	LHP	Jr.	Little Rock, Ark. (Hall)	5/26+	W, 9-1	Florida	Tallahas
Scott Tabor	RHP	Fr.	Little Rock, Ark. (McClellan)	5/26+	W, 8-6	Delaware	Tallahas
Ed Wallace	LHP	Sr.	Florissant, Mo. (McClure)	5/27+	W, 4-3	Delaware	Tallahas
Larry Wallace	2B/SS	Sr.	Pine Bluff, Ark. (Pine Bluff)	6/1#	W, 5-4	Pepperdine	Oma
Manual Warrior	RHP	Sr.	Sapulpa, Okla. (Kellyville)	6/3#	W, 10-3	Arizona	Oma
Ron Waymire	RHP	Jr.	Tulsa, Okla. (Cascia Hall)	6/5#	W, 9-4	Texas	Oma
Andy White	RHP	So.	Newport, Ark. (Newport)	6/6#	L, 10-13	Cal State-Fullerton	Oma
Luis Zambrana	OF	So.	Carolina, Puerto Rico	6/8#	L, 1-2	Cal State-Fullerton	Oma
	0.	00.		* - SWC	Game ! - SW	C Tournament + - NCAA	East Regional



2/27

3/2

3/3

3/3

3/4

3/4

3/5

3/5

3/6

3/6


3/9

1979 Results Result Location Date Opponent W, 7-1 W, 13-2 2/23 William Jewell Favetteville 2/23 William Jewell Fayetteville 2/27 W, 5-0 Missouri Southern Fayetteville Missouri Southern Favetteville W. 3-2 W, 2-0 *Texas Fayetteville *Texas L, 2-3 Fayetteville L, O-1 *Texas Fayetteville L. 2-3 Southern Illinois Favetteville Southern Illinois Fayetteville L, 5-18 W, 5-0 Southwest Baptist Fayetteville Southwest Baptist W. 9-2 Favetteville W, 4-1 Fayetteville Tulsa W 8-1 Tulsa Fayetteville W, 6-3 *Rice Houston, Texas 3/10 *Rice Houston, Texas W. 7-2 W, 12-3 *Rice 3/10 Houston, Texas 3/16 W, 12-1 *Baylor Fayetteville 3/17 W. 5-1 *Baylor Favetteville Fayetteville 3/17 L, 0-4 *Baylor W, 13-0 Missouri Western Fayetteville W, 7-6 Missouri Western (11) Fayetteville Fort Worth, Texas W 7-1 *TCII *TCU W, 10-1 Fort Worth, Texas *TCU W, 9-4 Fort Worth, Texas W, 6-2 Eastern Michigan Fayetteville Eastern Michigan W, 1-0 Fayetteville W, 7-4 lowa Fayetteville W. 6-0 Eastern Michigan Favetteville *SMU Fayetteville W. 3-1 W, 3-1 *SMU Fayetteville W, 9-2 *SMU Fayetteville SMS Favetteville W. 5-1 W. 4-3 SMS Fayetteville L, 8-9 *Texas Tech Lubbock, Texas W. 6-2 *Texas Tech Lubbock, Texas *Texas Tech W, 12-9 Lubbock, Texas South Dakota W, 4-0 Fayetteville W, 7-0 South Dakota Fayetteville W. 7-1 South Dakota Fayetteville W. 8-1 South Dakota Fayetteville **Oral Roberts** Tulsa, Okla. L, 2-5 W. 5-3 *Houston Fayetteville *Houston Fayetteville W, 3-0 W, 11-10 *Houston (8) Fayetteville College Station, Texas L, 0-6 *Texas A&M *Texas A&M (11) College Station, Texas W, 2-0 W, 9-1 *Texas A&M **College Station, Texas** Missouri Southern Joplin, Mo. L, 8-9 W 6-5 Missouri Southern Joplin, Mo. Wichita State Wichita, Kan. L, 6-7 L, 4-5 Wichita State Wichita, Kan. 2! W, 6-1 Baylor Austin, Texas 3! Austin, Texas L. 2-6 Texas 4! W, 6-2 Texas A&M Austin, Texas 4! Austin, Texas L, 6-12 Texas 5+ W. 12-11 George Washington Tallahassee, Fla. 6+ W, 9-1 Florida Tallahassee, Fla. 6+ W, 8-6 Delaware Tallahassee, Fla. 7+ W, 4-3 Delaware Tallahassee, Fla. Omaha, Neb. W. 5-4 Pepperdine W, 10-3 Arizona Omaha, Neb. W, 9-4 Omaha, Neb. Texas L, 10-13 Cal State-Fullerton Omaha, Neb. L, 1-2 Cal State-Fullerton Omaha, Neb.

- College World Series



Razorbacks Win 51 Games and Finish Third at the CWS



 Record: 51-15
 SWC Record: 13-7

 SWC Finish: Third

 SWC Tournament Finish: First

 College World Series Finish: Third

 All-America Selections: Mike Loggins, OF

 CWS All-Tournament Team: Jeff King, 3B; Ralph Kraus, OF

 All-SWC Selections: Tim Deitz, P; Fred Farwell, P; Jeff King, 3B; Mike Loggins, OF; Norm Roberts, OF

All-SWC Tournament Selections: Tim Deitz, P; Fred Farwell, P; Jeff King, 3B; Mike Loggins, OF; Dave Patterson, 1B (MVP); Norm Roberts, OF; Doyle Wilson, C

1985 Roster


Head Coach: Norm DeBriyn

Assistant Coaches: Doug Clark, Dave Jorn, Rex Dickerson (GA), Rude Garcia (GA), Dave Van Horn (GA)

Name	Pos.	Yr.	Hometown (High School/Last School)
Joe Blair	2B	Fr.	Orlando, Fla. (Bishop)
Kevin Campbell	RHP	So.	Des Arc, Ark. (Des Arc)
Dera Clark	RHP	So.	Artesia, N.M. (Artesia)
Steve Clements	OF	Sr.	Vancouver, British Columbia (S. Idaho JC)
Jay Cleveland	RHP	So.	Amarillo, Texas (UTEP)
Tim Deitz	RHP	Jr.	Tulsa, Okla. (Hale)
Joe DiLeo	INF	Fr.	Scranton, Pa. (Central)
Bobby Joe Edmonds	OF	So.	St. Louis, Mo. (Luthern North)
Fred Farwell	LHP	Jr.	Nashua, N.H. (Crowder JC)
Fred Faust	RHP	Jr.	Fayetteville, Ark. (Fayetteville)
David Ferrell	2B	Jr.	West Fork, Ark. (Northark JC)
Chris Flake	OF	Fr.	North Little Rock, Ark. (Northeast)
Rob Gee	LHP	Jr.	North Little Rock, Ark. (Westark JC)
Ray Harris	LHP	Fr.	Jacksonville, Ark. (Jacksonville)
Jim Hartman	OF	Fr.	Bedford, Texas (Trinity)
Keith Helton	LHP	So.	North Little Rock, Ark. (Ole Main)
loward Hilton	RHP	Sr.	Oxnard, Calif. (Oxnard JC)
Rick Huntze	RHP	Sr.	Tulsa, Okla. (Bacone JC)
Nark Jackson	OF	Jr.	North Little Rock, Ark. (Northeast)
Joe Jakonczuk	1B	Fr.	Cabot, Ark. (Cabot)
Kevin Kee	RHP	Fr.	Wichita Falls, Texas (Hirschi)
Keith Kerns	2B	Jr.	Salina, Okla. (Bacone JC)
Jeff King	3B	So.	Colorado Springs, Colo. (Rampart)
Ralph Kraus	1B/0F	Jr.	Plano, Texas (Plano)
Jim Kremers	INF	Fr.	North Little Rock, Ark. (Catholic)
Mike Loggins	OF	Jr.	Crossett, Ark. (Crossett)
Chris Lusker	C	Jr.	Pittsburg, Kan. (Labette JC)
Ron Meilleur	RHP	Fr.	Winnipeg, Canada (Winnipeg)
Gary Murphy	RHP	Jr.	Hazleton, Pa. (Luzerne JC)
Greg Murtha	C	Fr.	Little Rock, Ark. (Westark JC)
David Patterson	INF	Jr.	Ventura, Calif. (Ventura JC)
Tony Peters	C	Jr.	Nicholson, Pa. (Lackawanna)
Pat Rice	RHP	Jr.	Colorado Springs, Colo. (Academy)
Derrick Richardson	INF	Sr.	Fort Smith, Ark. (Northside)
Norm Roberts	OF	Sr.	Texarkana, Texas (Texas)
Ellis Roby	SS	Jr.	North Little Rock, Ark. (Ole Main)
Doyle Wilson	C	Jr.	Chandler, Ariz. (Mesa JC)



1985	Results		
Date	Result	Opponent	Location
2/9	L, 2-5	Miami	Coral Gables, Fla.
2/9	L, 1-2	Miami	Coral Gables, Fla.
2/10	L, 0-4	Miami	Coral Gables, Fla.
2/16	W, 4-0	Oklahoma City	Fayetteville
2/16 2/17	W, 20-13 W, 5-2	Oklahoma City Oklahoma City	Fayetteville
2/17	W, 5-2 W, 5-1	Kansas State	Fayetteville Fayetteville
2/25	W, 12-1	Missouri Southern	Fayetteville
2/25	W, 8-3	Missouri Southern	Fayetteville
3/1	W, 15-4	Lubbock Christian	Fayetteville
3/2	W, 15-1	Lubbock Christian	Fayetteville
3/2	W, 4-1	Lubbock Christian	Fayetteville
3/3	W, 11-3	Northwest Missouri St	
3/4	W, 18-8	Northeast Missouri St.	
3/5	W, 15-6	Southeast Oklahoma S	,
3/8 3/9	W, 9-7 W, 7-2	Indiana State Indiana State	Fayetteville
3/9	W, 7-2 W, 3-1	Indiana State	Fayetteville Fayetteville
3/17	W, 8-4	*Rice	Houston, Texas
3/17	L, 2-13	*Rice	Houston, Texas
3/18	Ŵ, 10-0	Missouri Western	Fayetteville
3/18	W, 4-0	Missouri Western	Fayetteville
3/19	W, 4-3	School of the Ozarks	Fayetteville
3/19	W, 6-0	School of the Ozarks	Fayetteville
3/22	W, 5-4	*Texas	Fayetteville
3/23	W, 2-1	*Texas *Texas	Fayetteville
3/23	L, 3-13	*Texas Oklahoma State	Fayetteville
3/26 3/29	L, 1-3 L, 2-6	*Texas A&M	Stillwater, Okla. College Station, Texas
3/31	W, 6-4	*Texas A&M	College Station, Texas
3/31	W, 15-4	*Texas A&M	College Station, Texas
4/2	L, 6-14	Oklahoma State	Fayetteville
4/5	W, 16-12	*Houston	Fayetteville
4/6	W, 5-4	*Houston	Fayetteville
4/6	L, 9-10	*Houston	Fayetteville
4/12	W, 14-4	*Texas Tech *Texas Tech	Lubbock, Texas
4/13	W, 14-11 W 22 5	*Texas Tech *Texas Tech	Lubbock, Texas
4/13 4/16	W, 22-5 W, 6-5	SMS	Lubbock, Texas Fayetteville
4/19	W, 19-7	*TCU	Fort Worth, Texas
4/20	L, 3-4	*TCU	Fort Worth, Texas
4/20	Ŵ, 12-6	*TCU	Fort Worth, Texas
4/26	L, 6-7	*Baylor	Fayetteville
4/27	W, 5-4	*Baylor	Fayetteville
4/27	L, 8-11	*Baylor	Fayetteville
4/30	L, 2-16	Mississippi State	Greenville, Miss.
5/1	W, 13-1 W, 10-4	Mississippi State Kansas	Little Rock, Ark.
5/3 5/4	W, 10-4 W, 6-5	Kansas	Fayetteville Fayetteville
5/4	W, 6-2	Kansas	Fayetteville
5/6	W, 14-4	Oklahoma Christian	Fayetteville
5/9	W, 6-4	Oral Roberts	Fayetteville
5/10	W, 5-1	Oral Roberts	Fayetteville
5/11	W, 9-5	Oral Roberts	Tulsa, Okla.
5/15!	W, 11-2	Louisiana-Lafayette	Fayetteville
5/17!	W, 6-4	Baylor	Fayetteville
5/18!	W, 9-5 W 10.6	Texas	Fayetteville
5/19! 5/23+	W, 10-6 W, 20-13	Texas Eastern Kentucky	Fayetteville Tallahassee, Fla.
5/23+	W, 20-13 W, 13-9	George Mason	Tallahassee, Fla.
5/25+	W, 7-6	Florida State	Tallahassee, Fla.
5/26+	W, 7-5	Georgia Tech	Tallahassee, Fla.
5/31#	W, 1-0	South Carolina	Omaha, Neb.
6/3#	L, 4-5	Mississippi State	Omaha, Neb.
6/6#	W, 10-4	Stanford	Omaha, Neb.
6/8#	L, 7-8	Texas	Omaha, Neb.
		Tournament + - NCAA	South II Regional
# • GOIIE	ege World Series		



Record: 51-16SWC Record: 17-4SWC Finish: SecondSWC Tournament Finish: SecondCollege World Series Finish: FifthAll-America Selections: Andy Skeels, CCWS All-Tournament Team: NoneAll-SWC Selections: Bobby Edwards, P; Tim Peters, P; Andy Skeels, CAll-SWC Tournament Selections: Andy Skeels, C

1987 Roster

Head Coach: Norm DeBriyn Assistant Coaches: Doug Clark, Dave Jorn, Dave Van Horn (GA), Jerry Pufall (GA)


-				3/15	L, 5-11
Name	Pos.	Yr.	Hometown (High School/Last School)	3/20	W, 17-10
Jim Anderson	C/OF	Fr.	St. Louis, Mo. (Lindbergh)	3/21	W, 8-2
Bob Bailey	INF	Fr.	Newport, Ark. (Newport)	3/21 3/25	W, 7-3 L, 1-8
Randy Bobb	1B	Jr.	Broken Arrow, Okla. (Broken Arrow)	3/25	L, 1-0 L, 3-4
Jim Calhoon	INF	Fr.	Jacksonville, Ark. (Jacksonville)	3/28	W, 10-3
Dan Campbell	OF	Jr.	Palos Verdes, Calif. (L.A. Harbor JC)	3/28	W, 12-6
Kyle Caple	С	Fr.	Plano, Texas (Plano)	3/31	W, 11-2
Bubba Carpenter	OF/LHP	Fr.	Winslow, Ark. (West Fork)	3/31	W, 14-2
John Cebuhar	LHP	Jr.	Tulsa, Okla. (East Oklahoma JC)	4/3	W, 2-0
Jay Cleveland	RHP	Sr.	Amarillo, Texas (UTEP)	4/4 4/4	W, 8-6 W, 9-0
Stan Click	OF	Jr.	Crossett, Ark. (Garden City JC)	4/4	W, 3-0 W, 16-2
Greg D'Alexander	3B	Fr.	Allen Park, Mich. (Cabrini)	4/10	W, 9-7
Bob Edwards	RHP	Jr.	Salt Lake City, Utah (Coll. of S. Idaho)	4/11	L, 6-7
Troy Eklund	1B/OF	So.	Kansas City, Mo. (Parkhill)	4/11	W, 13-7
Dennis Fletcher	RHP	So.	Farmington, Ark. (Farmington)	4/15	W, 12-11
Shawn Gore	1B/0F	Fr.	West Fork, Ark. (Farmington)	4/17 4/18	W, 5-3 W, 8-0
Bill Gunger	OF	So.	Aubun, N.Y. (Quinnipiac College)	4/18	W, 8-0 W, 6-5
Ray Harris	LHP	Jr.	Jacksonville, Ark. (Jacksonville)	4/20	W, 12-1
Keith Helton	LHP	Sr.	North Little Rock, Ark. (Ole Main)	4/21	W, 9-8
Mickey House	OF	So.	DeKalb, Texas (Texarkana JC)	4/24	W, 4-3
Greg King	INF	Fr.	Lenexa, Kan. (Shawnee Mission South)	4/25	W, 5-1
Jim Kremers	C/OF	Jr.	North Little Rock, Ark. (Catholic)	4/25 4/28	W, 3-0 W, 14-10
Allen Lester	LHP	Fr.	Fort Smith, Ark. (Southside)	4/28	W, 14-10 W, 20-5
Rod Moore	OF	Sr.	Oklahoma City, Okla. (Seminole JC)	5/1	L, 5-9
Mike Oquist	RHP	Fr.	LaJunta, Colo. (Lajunta)	5/2	Ŵ, 9-3
Tim Peters	RHP	Sr.	Portland, Ore. (Coll. of S. Idaho)	5/2	L, 1-4
Tony Peters	C	Sr.	Nicholson, Pa. (Lackawana JC)	5/7	W, 14-4
Jim Phillips	1B	Jr.	Texarkana, Texas (Seminole JC)	5/8	W, 17-5
Scott Pose	INF	51. So.	West Des Moines, Iowa (Iowa West CC)	5/10 5/10	L, 2-10 L, 11-12
Ken Reese		Jr.	Texarkana, Texas (Panola JC)	5/15!	W, 4-3
	INF		, , ,	5/17!	L, 10-3
Tim Sherrill	LHP	Sr.	Harrison, Ark. (North Arkansas CC)	5/17!	Ŵ, 14-9
Britt Shoptaw	RHP	Fr.	Little Rock, Ark. (McClellan)	5/18!	L, 2-3
Mike Sisco	SS	Sr.	Des Peres, Mo. (Merramec JC)	5/22+	W, 10-7
Andy Skeels	C/OF	Sr.	Thousand Oaks, Calif. (Oxnard JC)	5/22+	W, 7-2
Don Thomas	3B/OF	So.	Pine Bluff, Ark. (Dollarway)	5/23+ 5/24+	W, 6-5
Kendall Trainor	OF	So.	Fredonia, Kan. (Fredonia)	5/24+ 5/30#	W, 4-2 L, 6-13
Spencer Wilkinson	RHP	Jr.	Muskogee, Okla. (Connors State CC)	5/31#	W, 5-4
Kelly Zane	INF	Jr.	Wichita, Kan. (Butler County CC)	6/3#	L, 2-5
					Game !- S
				# 0-#-	and Mandal Ca



1007	Doculto	• •	
Date	Results Result	Opponent	Location
2/14	W, 3-1	Memphis	Memphis, Tenn.
2/14	T, 2-2	Memphis	Memphis, Tenn.
2/21	W, 21-5	Memphis	Fayetteville
2/22	W, 14-7	Memphis	Fayetteville
2/23	W, 4-3	Missouri Southern	Fayetteville
2/23 2/25	W, 13-10 L, 4-6	Missouri Southern Hawaii Pacific	Fayetteville Hopolulu, Howaii
2/25	L, 4-0 W, 10-7	Hawaii Pacific	Honolulu, Hawaii Honolulu, Hawaii
2/20	L, 4-8	Hawaii	Honolulu, Hawaii
2/28	L, 5-6	Hawaii (10)	Honolulu, Hawaii
3/1	Ŵ, 9-7	Hawaii (10)	Honolulu, Hawaii
3/2	W, 7-4	Hawaii	Honolulu, Hawaii
3/6	L, 3-4	Kansas State	Fayetteville
3/7	W, 12-7 W, 13-4	Kansas State North Texas	Fayetteville Fayetteville
3/8 3/9	W, 13-4 W, 13-3	Lubbock Christian	Fayetteville
3/10	W, 20-10	St. Louis	Fayetteville
3/11	W, 9-0	St. Louis	Fayetteville
3/11	W, 15-5	St. Louis	Fayetteville
3/13	W, 10-3	Northern Iowa	Fayetteville
3/14	W, 8-3	Western Kentucky	Fayetteville
3/15	W, 5-2	Western Kentucky	Fayetteville
3/15 3/20	L, 5-11 W, 17-10	Washington State *Texas A&M	Fayetteville College Station, Texas
3/21	W, 8-2	*Texas A&M	College Station, Texas
3/21	W, 7-3	*Texas A&M	College Station, Texas
3/25	L, 1-8	Oklahoma State	Stillwater, Okla.
3/27	L, 3-4	*Houston	Fayetteville
3/28	W, 10-3	*Houston	Fayetteville
3/28	W, 12-6	*Houston	Fayetteville
3/31 3/31	W, 11-2 W, 14-2	Missouri-St. Louis Missouri-St. Louis	Fayetteville Fayetteville
4/3	W, 14-2 W, 2-0	*Texas Tech	Lubbock, Texas
4/4	W, 8-6	*Texas Tech	Lubbock, Texas
4/4	W, 9-0	*Texas Tech	Lubbock, Texas
4/7	W, 16-2	Evangel	Fayetteville
4/10	W, 9-7	*TCU	Fort Worth, Texas
4/11 4/11	L, 6-7 W, 13-7	*TCU *TCU	Fort Worth, Texas Fort Worth, Texas
4/15	W, 13-7 W, 12-11	Oklahoma	Fayetteville
4/17	W, 5-3	*Baylor	Fayetteville
4/18	W, 8-0	*Baylor	Fayetteville
4/18	W, 6-5	*Baylor	Fayetteville
4/20	W, 12-1	School of the Ozarks	Fayetteville
4/21	W, 9-8	Oklahoma State	Fayetteville
4/24 4/25	W, 4-3 W, 5-1	*Rice *Rice	Houston, Texas Houston, Texas
4/25	W, 3-0	*Rice	Houston, Texas
4/28	W, 14-10	SE Oklahoma St.	Fayetteville
4/29	W, 20-5	Missouri Southern	Fayetteville
5/1	L, 5-9	*Texas	Fayetteville
5/2	Ŵ, 9-3	*Texas	Fayetteville
5/2 5/7	L, 1-4 W, 14-4	*Texas Oral Roberts	Fayetteville
5/8	W, 14-4 W, 17-5	Oral Roberts	Fayetteville Fayetteville
5/10	L, 2-10	Oral Roberts	Tulsa, Okla.
5/10	L, 11-12	Missouri (10)	Columbia, Mo.
5/15!	W, 4-3	Texas A&M	Austin, Texas
5/17!	L, 10-3	Texas	Austin, Texas
5/17!	W, 14-9	Houston	Austin, Texas
5/18! 5/22+	L, 2-3 W, 10-7	Texas Middle Tennessee	Austin, Texas Huntsville, Ala.
5/22+	W, 10-7 W, 7-2	West Virginia	Huntsville, Ala.
5/23+	W, 6-5	Clemson (10)	Huntsville, Ala.
5/24+	W, 4-2	Clemson	Huntsville, Ala.
5/30#	L, 6-13	Texas	Omaha, Neb.
5/31#	W, 5-4	Georgia	Omaha, Neb.
6/3# * swi	L, 2-5	LSU Tournament NCAA	Omaha, Neb.
	C Game !· SWC ege World Series	Tournament + - NCAA	ouuli i negiulidi
π · υ0Π	cae morin ociles		



Razorbacks Make Third CWS Appearance in Five Years and Fourth Overall



Record: 51-16 SWC Record: 17-4 SWC Finish: Tied-First SWC Tournament Finish: Second College World Series Finish: Fifth All-America Selections: Troy Eklund, OF CWS All-Tournament Team: None All-SWC Selections: Bubba Carpenter, 1B/OF; Greg D'Alexander, 3B; Troy Eklund, OF; Mike Oquist, P; Scott Pose, OF; Phillip Stidham, P; Mark Swope, P All-SWC Tournament Selections: None


1989 Roster

Name	Pos.	Yr.	Hometown (High School/Last School)
Bill Abbottt	RHP	Jr.	Springfield, Mo. (Labette CC)
Doug Bennett	RHP	Fr.	Springfield, Mo. (Hillcrest
Brent Birch	LHP	Fr.	North Little Rock, Ark. (Northeast
Greg Boyd	С	Jr.	Paragould, Ark. (Three Rivers JC
Chris Bryan	LHP	So.	Pine Bluff, Ark. (Pine Bluff
Jim Calhoon	INF	Jr.	Jacksonville, Ark. (Jacksonville
Bubba Carpenter	INF/OF	So.	Brentwood, Ark. (West Fork)
Jay Carpenter	INF/OF	Jr.	Brentwood, Ark. (Arkansas Tech)
Brian Cook	RHP	Fr.	Tulsa, Okla. (Memorial)
Greg D'Alexander	3B	Jr.	Allen Park, Mich. (Cabrini)
Charles Downey	SS	Fr.	League City, Texas (Dickinson)
Troy Eklund	OF	Sr.	Kansas City, Kan. (Park Hill)
Scott Epps	SS	Fr.	Jenks, Okla. (Jenks
Haden Etheridge	OF	So.	North Little Rock, Ark. (Northeast
Dennis Fletcher	RHP	Sr.	Farmington, Ark. (Farmington
Tony Gilmore	С	Jr.	Tulsa, Okla. (Eastern Oklahoma JC)
Juju Harshaw	C/OF	Fr.	North Little Rock, Ark. (Northeast
Glen Ray Hines	1B/3B	So.	Houston, Texas (Rice
Fodd Hobson	OF	Fr.	Indianapolis, Ind. (Lawrence North)
Dan Hreha	INF	Fr.	Brooklyn Center, Minn. (Park Center)
Cole Hyson	RHP	Jr.	Durango, Colo. (Eastern Utah
Brett Kemohah	C/OF	Fr.	Vinita, Okla. (Vinita)
Greyson Liles	1B/0F	Fr.	Houston, Texas (Bellaire
Ron Moore	OF	So.	Oklahoma City, Okla. (Murray State JC
Vike Oquist	RHP	Jr.	LaJunta, Colo. (LaJunta)
Scott Osmon	RHP	Sr.	Mountain Home, Ark. (North Ark CC
Kirk Piskor	C	Fr.	Plano, Texas (Plano East)
Scott Pose	OF	Sr.	West Des Moines, Iowa (Iowa West JC
Peter Raether	RHP	Fr.	Edina, Minn. (Edina)
Phillip Stidham	RHP	Fr.	Tulsa, Okla. (Nathan Hale)
Rod Stillwell	SS	Sr.	Thousand Oaks, Calif. (Moorpark JC
Vark Swope	RHP	So.	Spring Hill, Kan. (Spring Hill)
Jim Tejcek	RHP	Jr.	San Diego, Calif. (Southern Idaho
Don Thomas	OF	Sr.	Pine Bluff, Ark. (Dollarway
Tim Thomas	2B	So.	St. Paul, Minn. (Iowa Western JC



1989	Results		
Date	Result	Opponent	Location
2/19	W, 5-1	Wichita State	Fayetteville
2/24	W, 6-2	Missouri Southern	Fayetteville
2/25	W, 3-2	Kansas	Fayetteville
2/25 2/26	W, 7-0 W, 18-4	Kansas Kansas	Fayetteville Fayetteville
2/20	W, 10-4 W, 8-4	Kentucky	Lakeland, Fla.
3/1	W, 2-1	Penn State	Lakeland, Fla.
3/1	L, 2-6	Kentucky	Lakeland, Fla.
3/2	L, 2-6	Western Michigan	Lakeland, Fla.
3/3	W, 8-2	Eckerd	Lakeland, Fla.
3/4	W, 15-0	Western Michigan	Lakeland, Fla.
3/10 3/11	W, 1-0 W, 9-4	lowa State Iowa State	Fayetteville Fayetteville
3/12	W, 3-4 W, 4-1	Nebraska	Fayetteville
3/13	W, 9-1	Stephen F. Austin	Fayetteville
3/14	W, 13-4	Wisconsin Osh Kosh	Fayetteville
3/15	W, 9-4	Wisconsin Osh Kosh	Fayetteville
3/17	W, 3-2	Northwestern St.	Shreveport, La.
3/18	L, 2-10	Oklahoma State	Shreveport, La.
3/19 3/20	L, 4-8 W, 14-4	Louisiana-Lafayette Northern Iowa	Shreveport, La. Fayetteville
3/20	W, 14-4 W, 12-1	Southwest Baptist	Fayetteville
3/22	W. 14-5	School of the Ozarks	Fayetteville
3/22	W, 10-0	School of the Ozarks	Fayetteville
3/24	W, 10-1	*Houston	Fayetteville
3/25	W, 3-0	*Houston	Fayetteville
3/25	W, 8-3	*Houston	Fayetteville
3/27	W, 11-3	St. Olaf *Texas Tech	Fayetteville
3/31 4/1	W, 12-0 W, 3-2	*Texas Tech	Lubbock, Texas Lubbock, Texas
4/1	W, 6-5	*Texas Tech	Lubbock, Texas
4/4	W, 10-4	Oklahoma State	Stillwater, Okla.
4/5	W, 6-4	Evangel	Fayetteville
4/7	W, 5-4	*TCU	Fort Worth, Texas
4/8	W, 8-6	*TCU *TCU	Fort Worth, Texas
4/8 4/9	W, 11-3 W, 11-1	*TCU Southeastern (Okla.) S	Fort Worth, Texas t. Fayetteville
4/10	L, 8-10	Dallas Baptist	Fayetteville
4/11	W, 7-4	Missouri	Columbia, Mo.
4/14	W, 8-4	*Baylor	Fayetteville
4/15	W, 9-1	*Baylor	Fayetteville
4/15	W, 10-3	*Baylor	Fayetteville
4/19	W, 9-8 W 10-2	Northeastern (Okla.) S *Rice	t. Fayetteville Houston, Texas
4/21 4/22	W, 10-2 L, 1-3	*Rice	Houston, Texas
4/22	W, 8-4	*Rice	Houston, Texas
4/26	L, 2-3	Oklahoma	Fayetteville
4/28	L, 4-5	*Texas	Fayetteville
4/29	W, 8-4	*Texas	Fayetteville
4/29	W, 14-7	*Texas	Fayetteville
4/30 5/1	W, 9-4 L, 2-7	Kansas State Kansas State	Fayetteville Fayetteville
5/5	W, 11-9	*Texas A&M (16)	College Station, Texas
5/6	L, 2-3	*Texas A&M	College Station, Texas
5/7	L, 0-9	*Texas A&M	College Station, Texas
5/10	W, 10-6	Oklahoma State	Fayetteville
5/18!	L, 3-8	Texas	College Station, Texas
5/19!	W, 5-4	Houston	College Station, Texas
5/20! 5/25+	L, 1-9 L, 5-7	Texas Le Moyne	College Station, Texas Waterbury, Conn.
5/26+	W, 8-2	George Washington	Waterbury, Conn.
5/28+	W, 9-2	Illinois	Waterbury, Conn.
5/29+	W, 1-0	Arizona State	Waterbury, Conn.
5/29+	W, 6-5	Le Moyne	Waterbury, Conn.
6/2#	L, 1-3	Wichita State	Omaha, Neb.
6/4# 6/6#	W, 7-3	North Carolina Wishita State	Omaha, Neb. Omaha, Neb
6/6# *.SW(L, 8-4 C Game !- SW(Wichita State C Tournament + - NCAA	Omaha, Neb. Midwest Regional
	an World Sorio		mawest negional

Arkansas Returns to the CWS Under Dave Van Horn



SEC Record: 19-11

Record: 45-24 SEC Finish: First SEC Tournament Finish: Third College World Series Finish: Seventh All-America Selections: None **CWS All Tournament Selections: None** All-SEC Selections: Scott Hode, SS All-SEC Tournament Selections: Jake Dugger, OF

2004 Roster

Head Coach: Dave Van Horn Assistant Coaches: Matt Deggs, Dave Jorn, Tom Pagnozzi


Name	Pos.	Yr.	Hometown (High School/Last School)
Charley Boyce	RHP	So.	Broken Arrow, Okla. (Tulsa Union)
Clint Brannon	LHP	Jr.	Bradford, Ark. (Bradford)
Scott Bridges	INF/OF	Jr.	White Hall, Ark. (White Hall)
Robby Daniel	RHP	Fr.	Poyen, Ark. (Poyen)
Devin Day	INF	Jr.	Gilbert, Ariz. (Gilbert)
Jason Deere	C/OF	So.	Conway, Ark. (Conway)
lake Dugger	OF	Fr.	Omaha, Neb. (Millard West)
lames Gilbert	LHP	Fr.	Katy, Texas (James E. Taylor)
Boyd Goodner	RHP	Sr.	Benton, Ark. (Benton)
Clay Goodwin	1B/3B	Jr.	Benton, Ark. (Benton)
Brett Hagedorn	INF	Sr.	Fort Smith, Ark. (Southside)
Caton Hall	RHP	Sr.	McCrory, Ark. (McCrory)
Danny Hamblin	3B/1B	Fr.	Rowlett, Texas (Rowlett)
Scott Hode	INF	Jr.	Crystal Lake, III. (Crystal Lake)
rey Holloway	LHP	Jr.	Booneville, Ark. (Booneville)
lyan Lennerton	LHP	So.	Langley, British Columbia (Brookswood)
Daryl Maday	RHP	Fr.	Bristol, Wis. (Westosha)
Brian McLelland	RHP	Fr.	DeQueen, Ark. (DeQueen)
(nox McCorquodale	C/1B	Fr.	Orange, Texas (Little Cypress)
Bubbs Merrill	INF	Sr.	Omaha, Neb. (Millard North)
Blake Parker	C/1B/OF	Fr.	Fayetteville, Ark. (Fayetteville)
laas Pratt	INF	Sr.	San Diego, Calif. (Rancho Bernardo)
Stephen Robison	OF	Fr.	Tulsa, Okla. (Union)
asey Rowlett	INF/OF	Jr.	Jones, Okla. (Jones)
lay Sawatski	LHP	Sr.	Little Rock, Ark. (Pulaski Academy)
loe Skinner	LHP	Fr.	Grand Rapids, Mich. (South Christian)
osh Smith	RHP	So.	Lake Havasu City, Ariz. (Lake Havasu)
Aatt Stallings	RHP	So.	Colleyville, Texas (Missouri)
Brady Toops	С	Jr.	New London, Minn. (New London)
Kern Watts	OF	Fr.	Brampton, Ontario (Brampton Centennial)
lustin White	RHP	Fr.	Fort Gibson, Okla. (Fort Gibson)



2004	Results		
Date	Result	Opponent	Location
2/13	W, 2-0	Louisiana Tech	Fayetteville
2/14	W, 22-2	Louisiana Tech	Fayetteville
2/15	W, 13-2	Louisiana Tech	Fayetteville
2/20 2/21	W, 14-7	St. John's St. John's	Fayetteville
2/21	W, 6-5 W, 14-3	St. John's	Fayetteville Fayetteville
2/24	W, 7-1	McNeese State	Fayetteville
2/25	W, 7-2	McNeese State	Fayetteville
2/27	L, 1-3	New Mexico	College Station, Texas
2/27	L, 5-7	Texas A&M	College Station, Texas
2/28	W, 13-3	New Mexico	College Station, Texas
2/28 2/29	W, 6-4	Texas A&M Texas A&M	College Station, Texas College Station, Texas
2/29	L, 7-9 W, 5-2	New Mexico	College Station, Texas
3/6	L, 1-4	Texas Pan American	Edinburg, Texas
3/7	L, 4-11	Texas-Pan American	Edinburg, Texas
3/12	W, 4-3	Illinois - Chicago	Fayetteville
3/14	L, 1-9	Illinois - Chicago	Fayetteville
3/16	W, 10-9	Centenary	Fayetteville
3/17	W, 15-3	Centenary	Fayetteville
3/19 3/20	L, 1-11 W, 8-2	*Florida *Florida	Gainesville, Fla. Gainesville, Fla.
3/20	W, 6-2 L, 6-7	*Florida (10)	Gainesville, Fla.
3/26	W, 5-3	*South Carolina	Fayetteville
3/27	W, 5-4	*South Carolina	Fayetteville
3/28	L, 2-10	*South Carolina	Fayetteville
3/30	Ŵ, 10-4	Wichita State	Fayetteville
4/2	L, 3-6	*Alabama	Fayetteville
4/3	W, 7-2	*Alabama	Fayetteville
4/4	W, 11-6	*Alabama	Fayetteville Fayetteville
4/6 4/9	L, 5-6 W, 11-8	SMS (16) *LSU	Baton Rouge, La.
4/10	W, 11-10	*LSU	Baton Rouge, La.
4/11	W, 7-5	*LSU	Baton Rouge, La.
4/13	L, 4-6	Oral Roberts	Fayetteville
4/16	W, 6-3	*Vanderbilt	Nashville, Tenn.
4/17	W, 9-4	*Vanderbilt	Nashville, Tenn.
4/18 4/20	L, 8-14 W, 5-2	*Vanderbilt Oklahoma State	Nashville, Tenn. Fayetteville
4/20	W, 5-2 W, 9-4	*Kentucky	Fayetteville
4/24	W, 5-4	*Kentucky	Fayetteville
4/25	W, 11-10	*Kentucky	Fayetteville
4/27	W, 8-4	Oral Roberts	Tulsa, Okla.
4/30	L, 3-9	*Tennessee	Fayetteville
5/1	W, 4-1	*Tennessee	Fayetteville
5/2	W, 5-3	*Tennessee	Fayetteville
5/7 5/8	L, O-1 W, 3-1	*Ole Miss *Ole Miss	Oxford, Miss. Oxford, Miss.
5/9	L, 3-5	*Ole Miss	Oxford, Miss.
5/11	Ŵ, 13-2	Texas-Pan American	Fayetteville
5/15	L, 2-3	*Mississippi State	Starkville, Miss.
5/16	L, 4-5	*Mississippi State	Starkville, Miss.
5/16	W, 4-2	*Mississippi State	Starkville, Miss.
5/21	W, 9-7	*Auburn *Auburn	Fayetteville
5/22 5/23	L, 4-7 W, 15-3	*Auburn	Fayetteville Fayetteville
5/26!	L, 6-8	Tennessee	Hoover, Ala.
5/27!	W, 4-3	Ole Miss	Hoover, Ala.
5/28!	W, 4-1	Tennessee	Hoover, Ala.
5/29!	L, 2-3	South Carolina	Hoover, Ala.
6/4 +	W, 4-1	Le Moyne	Fayetteville
6/5 +	L, 1-4 W 10-7	Wichita State	Fayetteville
6/5 + 6/6 +	W, 10-7 W, 11-9	Missouri Wichita State	Fayetteville Fayetteville
6/6+	W, 11-5 W, 4-3	Wichita State	Fayetteville
6/11\$	W, 7-5	Florida State	Fayetteville
6/12\$	W, 4-2	Florida State	Fayetteville
6/18#	L, 2-13	Texas	Omaha, Neb.
6/19#	L, 2-7	Arizona	Omaha, Neb.
		ament + · NCAA Fayette Super Regional # College	



Postseason Push Leads Arkansas to Sixth CWS Appearance



 Record: 41-24
 SEC Record: 14-15

 SEC Finish: Seventh
 SEC Tournament Finish: Third

 College World Series Finish: Third
 All-America Selections: Zack Cox (Freshman)

 CWS All-Tournament Selections: None
 All-SEC Selections: None

 All-SEC Selections: None
 All-SEC Tournament Selections: Bo Bigham, INF; Zack Cox, INF; Ben Tschepikow, INF

2009 Roster

Head Coach: Dave Van Horn Assistant Coaches: Todd Butler, Dave Jorn, Chris Curry

				4/4	L, I-J
Name	Pos.	Yr.	Hometown (High School/Last School)	4/5	Ŵ, 7-4
Kyle Atkins	OF	Fr.	DeQueen, Ark. (DeQueen HS)	4/7	W, 7-3
Bo Bigham	INF	Fr.	Texarkana, Ark. (Arkansas HS)	4/8	W, 8-7
Bryan Bigham	RHP	Jr.	Allen, Texas (Navarro College)	4/10	L, 0-9
Mike Bolsinger	RHP	Jr.	McKinney, Texas (Grayson [Texas] CC)	4/11	L, 6-1
Tim Carver	INF	Fr.	Fayetteville, Ark. (Fayetteville HS)	4/14 4/15	L, 2-3 W, 10
Ryan Cisterna	C	Sr.	Gilbert, Ariz. (Chandler Gilbert [Ariz.] JC	4/15	L, 3-4
Trevor Cousineau	LHP	Fr.	Davison, Mich. (Davison HS)	4/18	L, 3-4
Zack Cox	INF/RHP	Fr.	Louisville, Ky. (Pleasure Ridge Park HS)	4/19	W, 2-0
Andrew Darr	OF/INF	Sr.	Gilbert, Ariz. (Chandler-Gilber [Ariz.] JC)	4/21	W, 9-6
Geoffrey Davenport	LHP	Fr.	Ft. Worth, Texas (Paschal HS)	4/24	W, 9-3
Brett Eibner	OF/RHP	So.	Houston, Texas (The Woodlands HS)	4/25	L, 4-5
T.J. Forrest	RHP	Jr.	Bossier City, La. (Bossier Parish CC)	4/26	W, 15
Seth Gardner	OF	Fr.	Dallas, Texas (Highland Park HS)	4/28	W, 8-7
Zack Hall	LHP	Fr.	Springdale, Ark. (Har Ber HS)	5/2	W, 11
Tom Hauskey	C	Jr.	Springdale, Ark. (Springdale HS)	5/2	L, 0-5
Jeremy Heatley	RHP	Jr.	Breckenridge, Texas (North Lake College)	5/3 5/8	L, 3-4 L, 1-2
Jacob House	OF/INF	So.	Mansfield, Texas (Timberview HS)	5/8 5/9	L, 1-2 L, 6-8
Dallas Keuchel	LHP	Jr.	Tulsa, Okla. (Bishop Kelley HS)	5/10	L, 5-6
Christian Kowalchuk	LHP	Jr.	Saskatoon, Saskatchewan (Seward CC)	5/12	W, 3-2
Collin Kuhn	OF/INF	Fr.	Beaver Dam, Wis. (Beaver Dam HS)	5/14	L, 5-7
Chase Leavitt	ÓF	Sr.	St. George, Utah (Dixie College/CCSN)	5/15	L, 3-9
Scott Limbocker	LHP	So.	Overland Park, Kan. (Blue Valley North HS)	5/16	L, 3-1
Scott Lyons	INF	Sr.	Covina, Calif. (Mt. San Antonio [Calif.] JC	5/20	W, 8-5
James Mahler	RHP	So.	Sandy, Utah (Jordan HS)	5/21	L, 1-2
James McCann	C	Fr.	Santa Barbara, Calif. (Dos Pueblos HS)	5/22	W, 10
Jarrod McKinney	OF	Fr.	Hughes Springs, Texas (Hughes Springs HS)	5/23	L, 1-1
Sam Murphy	RHP	So.	Omaha, Neb. (Westside HS)	5/29 5/30	W, 10 W, 17
Jonathan Perlman	INF	Fr.	Dallas, Texas (Highland Park HS)	5/30	W, 17 W, 11
Stephen Richards	LHP	Jr.	Plano, Texas (Plano East HS)	6/5	W, 7-2
Zac Russell	C	Fr.	Bulverde, Texas (Smithson Valley HS)	6/6	W, 9-8
Travis Sample	OF	So.	Dallas, Texas (Howard JC)	6/13	W, 10
Drew Smyly	LHP	Fr.	Little Rock, Ark. (Central HS)	6/15	L, 1-9
Ben Tschepikow	INF	Sr.	Fayetteville, Ark. (Fayetteville HS)	6/17	W, 4-3
Kendall Wehrle	INF/RHP	Fr.	Papillion, Neb. (Papillion La Vista South HS)	6/19	L, 5-14
Justin Wells	RHP	Sr.	Bryant, Ark. (Texarkana College)		! - SEC 1
Andy Wilkins	INF	So.	Broken Arrow, Okla. (Broken Arrow HS)	\$ - NCA	A Tallaha
- ,					



Date	Results Result	Opponent	Location
2/20	W, 4-2	Washington State	Fayetteville
2/21	W, 7-5	Washington State	Fayetteville
2 22	W, 4-3	Washington State	Fayetteville
2/24	L, 3-9	Kansas	Fayetteville
2/25	W, 9-8	Kansas	Fayetteville
2 27	W, 8-7	Western Illinois	Fayetteville
3/3	W, 7-3	Valparaiso	Fayetteville
3/4	W, 9-6	Valparaiso	Fayetteville
36	W, 5-4	California	Fayetteville
3/7	L, 6-12	California	Fayetteville
3/8	W, 13-3	California	Fayetteville
3/10	L, 3-8	Centenary	Shreveport, La.
3/13	W, 11-4	Florida*	Fayetteville
3/14	W, 8-4	Florida*	Fayetteville
3/15	W, 4-2	Florida*	Fayetteville
3/17	W, 7-3	Nebraska	Fayetteville
3/18	L, 4-7	Nebraska Aubura*	Fayetteville
3/20	W, 3-2	Auburn*	Auburn, Ala.
3/21 3/22	W, 10-6 W, 12-6	Auburn*	Auburn, Ala.
3/22 3/25	W, 12-0 W, 10-0	Auburn* Missouri State	Auburn, Ala. Fayetteville
3/25	W, 10-0 W, 20-9	Mississippi State*	Fayetteville
3/27	W, 20-9 W, 5-1	Mississippi State*	Fayetteville
3/29	L, 4-12	Mississippi State*	Fayetteville
3/31	W, 2-0	Missouri State	Springfield, Mo.
4/3	W, 2-0 W, 6-4	South Carolina*	Columbia, S.C.
4/4	L, 1-9	South Carolina*	Columbia, S.C.
4/5	W, 7-4	South Carolina*	Columbia, S.C.
4/7	W, 7-3	Arizona State	Fayetteville
4/8	W, 8-7	Arizona State	Fayetteville
4/10	L, 0-9	Vanderbilt*	Fayetteville
4/11	L, 6-13	Vanderbilt*	Fayetteville
4/14	L, 2-3	Louisiana-Monroe	Fayetteville
4/15	Ŵ, 10-9	Louisiana-Monroe	Fayetteville
4/17	L, 3-4	Georgia*	Athens, Ga.
4/18	L, 3-4	Georgia*	Athens, Ga.
4/19	Ŵ, 2-0	Georgia*	Athens, Ga.
4/21	W, 9-6	Oral Roberts	Tulsa, Okla.
4/24	W, 9-3	Tennessee*	Knoxville, Tenn.
4/25	L, 4-5	Tennessee*	Knoxville, Tenn.
4/26	W, 15-8	Tennessee*	Knoxville, Tenn.
4/28	W, 8-7	Oklahoma	Fayetteville
5/2	W, 11-4	LSU*	Fayetteville
5/2	L, O-5	LSU*	Fayetteville
5/3	L, 3-4	LSU*	Fayetteville
5/8	L, 1-2	Alabama*	Tuscaloosa, Ala.
5/9	L, 6-8	Alabama*	Tuscaloosa, Ala.
5/10	L, 5-6	Alabama*	Tuscaloosa, Ala.
5/12	W, 3-2	Oral Roberts	Fayetteville
5/14	L, 5-7	Ole Miss*	Fayetteville
5/15	L, 3-9	Ole Miss*	Fayetteville
5/16	L, 3-16	Ole Miss*	Fayetteville
5/20	W, 8-5	Florida!	Hoover, Ala.
5/21	L, 1-2	Georgia!	Hoover, Ala.
5/22	W, 10-7	Florida!	Hoover, Ala.
5/23	L, 1-11	Vanderbilt!	Hoover, Ala.
5/29	W, 10-3	Washington State +	Norman, Okla.
5/30	W, 17-6	Oklahoma +	Norman, Okla.
5/31	W, 11-0	Oklahoma +	Norman, Okla.
6/5	W, 7-2	Florida State\$	Tallahassee, Fla.
6/6	W, 9-8	Florida State\$	Tallahassee, Fla.
6/13	W, 10-6	Cal St. Fullerton#	Omaha, Neb.
6/15	L, 1-9 W 4-2	LSU#	Omaha, Neb.
6/17	W, 4-3 L, 5-14	Virginia# LSU#	Omaha, Neb. Omaha, Neb.
6/19			

\$ - NCAA Tallahassee Super Regional # - College World Series

NCAA TOURNAMENT HISTORY

D)
-35 (.539)
5-4 (.556)
9-12 (.429)
-
2-3
3-0
11-3
4.13
4-15
1)
ί.
19-7
6-4
7-10
7-2
-2)
6-7 (12)
5-7 (12)
10-3
17-6
11-0
nal (2·0)
la.
7-2
9-8

2009 College World Seri	ies (2·2	<u>!)</u>			
Rosenblatt Stadium • Omaha, Neb.					
CS Fullerton	W	10-6			
LSU	L	1-9			
Virginia	W	4-3 (12)			
LSU	L	5-14			
2008 Stanford Regional	(0-2)				
Klein Field • Palo Alto, Cal	if.				
Pepperdine	L	3-4			
Stanford	L	1-5			
2007 Fayetteville Region					
Baum Stadium • Fayettevi	lle, Ark				
Albany	W	9-0			
Oklahoma State	L	3-14			
Creighton	W	6-0			
Oklahoma State	L	6-7			
2006 Fayetteville Region					
Baum Stadium • Fayettevi					
Oral Roberts	L	3-4 (11)			
Princeton	W	6-2			
Oklahoma State	L	5-6			
2005 Austin Regional (2					
Disch-Falk Field • Austin,		0.5			
Miami (Ohio) T	W	9-5			
Texas	W	9-2			
Texas -	L	19-8			
Texas	L	5-2			
2004 Foyottovillo Posional (4.1)					
2004 Fayetteville Regional (4-1) Baum Stadium • Fayetteville, Ark.					
LeMoyne W 4-1					
Wichita St.	L	3-4			
Missouri	Ŵ	10-7			
Wichita State	w	11-9			
Wichita State	W	4-3			
wichild State	vv	4-0			



The Razorbacks meet catcher Brady Toops at home plate after his game-winning grand slam in the top of the ninth inning against Wichita State during the 2004 Fayetteville Regional.

2004 Fayetteville Supe			1988
Baum Stadium • Fayette	ville, Ark		Allie
Florida State	W	7-5	Loyo
Florida State	W	4-2	Oklal
2004 College World Se			1987
Rosenblatt Stadium • On	naha, Ne	b.	Joe \
Texas	L	13-2	Midd
Arizona	L	7-2	West
			Clem
2003 Austin Regional (Disch-Falk Field • Austin,			Clem
Lamar	L	2-3	1987
Bucknell	w	10-7	Rose
Lamar	L	6-7	Texa
	-		Geor
2002 Wichita Regional			LSU
Eck Stadium • Wichita, K		0 5	1000
Oklahoma Ovel Debeste	W	8-5 7-6	<u>1986</u>
Oral Roberts	W		Allie
Oral Roberts	W	11-6	Oreg
		(4.0)	Stan
2002 Clemson Super R			Oreg
Kingsmore Stadium • Cle Clemson	mson, ə. W	.u. 9-6	198
Clemson	L	5-0 7-8	
Clemson	L	7-0 4-7	Semi Easte
GIEINSUN	L	4-7	
			Geor
1999 Fayetteville Regio Baum Stadium • Fayette			Florid Geor
Delaware	W W	10-6	Geor
SMS	L	8-9 (10)	198
Clemson	L	4-12	Rose
CIEIIISUI	L	4-12	Sout
1998 Midwest Regiona	l (1. 2)		Miss
Eck Stadium • Wichita, K			Stan
Arizona State	L.	4-8	Texa
Wichita State	Ŵ	3-2 (11)	TOAU
Georgia Tech	Ľ	0-2	1983
	-	•-	Allie
1996 Central II Regiona	al (N.2)		Oral
Dan Law Field • Lubbock			Wich
Oklahoma State	L	5-6	
Southern California	ī	5-15	1980
			J.L
1995 Midwest I Region	al (0-2)		Oral
Eck Stadium • Wichita, K			Miss
Stanford	Ĺ	3-10	Calif
Texas Tech	L	10-14	
			1979
1990 Midwest Regiona	l (0-2)		Semi
Eck Stadium • Wichita, K			Geor
Fordham	L	5-8	Florid
Wichita State	L	6-7	Delay
			Delay
1989 Northeast Region			
Municipal Stadium • Wat	erbury, (Conn.	<u>1979</u>
LeMoyne	L	5-7	Rose
George Washington	W	8-2	Pepp
Illinois	W	9-2	Arizo
Arizona State	W	1-0	Texa
LeMoyne	W	6-5	Cal S
			Cal S
1989 College World Se	ries (1-2	2)	
Rosenblatt Stadium • Om	naha, Ne	b	1973
Wichita State	L	1-3	Arlin
North Carolina	W	7-3	Trini
Wichita State	L	4-8	Texa

		~~~~~~~~~~~~~~~~~~~~~~~~~~~~~~~~~~~~~~~	l
1988 Midwest Regional	(0-2)		
Allie P. Reynolds Stadium		/ater, Okla.	-
Loyola-Marymount	L	3-8	
Oklahoma State	L	7-13	
1987 NCAA South I Regi			_
Joe W. Davies Stadium • H	luntsvi	lle, Ala.	
Middle Tenn. St.	W	10-7	
West Virginia	W	7-2	
Clemson	W	6-5 (10)	
Clemson	W	4-2	
1987 College World Seri			-
Rosenblatt Stadium • Oma	ha, Ne	b.	
Texas	L	6-13	
Georgia	W	5-4	
LSU	L	2-5	
1986 NCAA Midwest Reg			_
Allie P. Reynolds Stadium			
Oregon State	W	4-3	
Stanford	L	0-2	
Oregon State	L	0-1	
1985 South II Regional (4	4-0)		_
Seminole Stadium • Tallah	assee,	Fla.	
Eastern Kentucky	W	20-13	
George Mason	W	13-9	
Florida State	W	7-6	
Georgia Tech	W	7-5	
1985 College World Seri	es (2·2	<u>!)</u>	
Rosenblatt Stadium • Oma	ha, Ne	b.	-
South Carolina	W	1-0	
Mississippi State	L	4-5	
Stanford	W	10-4	
Texas	L	7-8	
1983 Midwest Regional			_
Allie P. Reynolds Stadium	<ul> <li>Stillw</li> </ul>	/ater, Okla.	
Oral Roberts	L	6-7	
Wichita State	L	3-6	
1980 Midwest Regional	(1 <b>·2</b> )		_
J.L. Johnson Stadium • Tu	lsa, Ok	la.	
Oral Roberts	W	3-2	
Missouri	L	0-6	
California	L	1-7	
1979 East Regional (4-0)			
Seminole Stadium • Tallah	assee,	Fla.	-
George Washington	W	12-11	
Florida	W	9-1	
Delaware	W	8-6	
Delaware	W	4-3	
1979 College World Seri	es (3·2	<u>!)</u>	
Rosenblatt Stadium • Oma			-
Pepperdine	Ŵ	5-4	
Arizona	W	10-3	
Texas	W	9-4	
Cal State-Fullerton	L	10-13	
Cal State-Fullerton	L	1-2	
1973 NCAA District VI (0	I- <b>2</b> )		
Arlington Stadium • Arling		exas	-
Trinity	L	0-6	
Texas-Pan American	L	2-4	

### 2012 ARKANSAS BASEBALL MEDIA GUIDE



SEC Tournament (21-30)			
2011 SEC Tourname			
Hoover Metropolitan S	tadium • Hoo	ver, Ala.	
Alabama	L	4-7	
Vississippi State	W	7-2	
labama	W	4-1	
anderbilt	L	2-3	
010 SEC Tourname	nt (0-2)		
oover Metropolitan S	tadium • Hoo	ver, Ala.	
anderbilt	L	0-2	
lorida	L	4-5	
009 SEC Tourname	nt (2-2)		
oover Metropolitan S	tadium • Hoo	ver, Ala.	
lorida	W	8-5	
Georgia	L	1-2	
lorida	W	10-7	
anderbilt	L	1-11	
2007 SEC Tourname	nt (3-1)		
oover Metropolitan S		ver, Ala.	
labama	W	6-0	
outh Carolina	W	6-0	
outh Carolina	W	3-2	
anderbilt	L	4-7	
DO6 SEC Tourname	nt (0.2)		
oover Metropolitan S		ver. Ala.	
le Miss	L	4-9	
labama	L	3-4	
005 SEC Tourname	nt (0-2)		
oover Metropolitan S		ver. Ala.	
orida	L	8-9	
labama	L	4-5	
004 SEC Tourname	nt (2-2)		
oover Metropolitan S		ver. Ala	
ennessee	L	6-8	
le Miss	Ŵ	4.3	
ennessee	Ŵ	4.1	
outh Carolina		1	

2003 SEC Tournament (0-	2)				
Hoover Metropolitan Stadium • Hoover, Ala.					
LSU	L	4-5			
Ole Miss	L	7-8			
2002 SEC Tournament (1-3	2)				
Hoover Metropolitan Stadiun	n • Hoo	ver, Ala.			
South Carolina	L	1-10			
Auburn	W	8-5			
South Carolina	L	2-6			
1999 SEC Tournament (4-)	2)				
Hoover Metropolitan Stadiun		ver, Ala.			
Kentucky	W	6-4			
Auburn (11)	L	2-3			
LSU	W	9-8			
Auburn	W	9-5			
Auburn	W	9-6			
Alabama	L	3-9			
1998 SEC Tournament (3-	1)				
Hoover Metropolitan Stadiun	n • Hoo	ver, Ala.			
LSU	W	8-4			
Mississippi State	W	10-3			
Mississippi State	W	7-3			
Auburn	L	5-7			
1997 SEC Tournament (0-	1)				
Golden Park • Columbus, Ga					
Auburn	L	3-7			
1996 SEC Tournament (O-	1)				
Hoover Metropolitan Stadiun	n • Hoo	ver, Ala.			
Kentucky	L	5-7			
1995 SEC Western Division (2-2)					
Dudy Noble Field • Starkville					
Ole Miss	W	5-2			
Alabama	W	5-2			
Alabama	L	7-8			
LSU	L	6-7			

	1994 SEC Western I	Division (0-2	)	
er, Ala.	Swayze Field • Oxford	l, Miss.		
4-5	Auburn	L	1-3 (17)	
7-8	LSU	L	2-5	
	1993 SEC Western I	Division (1·2	)	
er, Ala.	Alex Box Stadium • B			
1-10	Mississippi State	Ŵ	5-2	
8-5	Auburn	L	1-3	
2-6	LSU	L	7-13	
	1992 SEC Tourname	nt (1-2)		
er, Ala.	Superdome • New Orl			
6-4	South Carolina	W	8-6	
2-3	LSU	L	1-8	
9-8	South Carolina	L	5-9	
9-5		-		
9-6	SWC Tourna	ament (1)	8-25)	
3-9	•••••••••		0 20,	
00	1990 SWC Tournam	ent (1. <b>2</b> )		
	Disch-Falk Field • Austin, Texas			
er, Ala.	Rice	W	7-5	
8-4	Texas	L	4-11	
10-3	Houston	Ĺ	1.7	
7-3		-		
5-7	1989 SWC Tournam	ent (1. <b>2</b> )		
07	Olsen Field   College S		\$	
	Texas	L	3-8	
	Houston	Ŵ	5-4	
3-7	Texas	Ľ	1-9	
07		_	10	
	1988 SWC Tournam	ent (0-2)		
er, Ala.	George Cole Field • Fa	ıyetteville, Ar	k.	
5-7	Texas A&M	L	3-4	
	Texas	L	1.7	
	1987 SWC Tournam	ent (2-2)		
5-2	Disch-Falk Field • Aus	tin, Texas		
5-2	Texas A&M	W	4-3	
7-8	Texas	L	3-10	
6-7	Houston	W	14-9	
	Texas	L	2-3	



Kyle Robinson was named to the All-Tournament Team of the 2011 SEC Tournament after hitting .500 with a home run, three RBI and a stolen base.

# **CONFERENCE TOURNAMENT HISTORY**

Olsen Field • College	e Station, Texas	
Texas A&M	L	0-4
1985 SWC Tourna	ment (3-0)	
George Cole Field •	Fayetteville, Ar	k.
Baylor	W	6-4
Texas	W	9-5
Texas	W	10-6
1984 SWC Tourna		
Disch-Falk Field • A	ustin, Texas	
Texas	L	1-8
Rice	L	1-8
1983 SWC Tourna		
Disch-Falk Field • Au		
Houston -	W	4-3
Texas	L	2-9
Houston	W	9-7 5 4
Texas Texas	W L	5-4 0-14
Texas	L	0-14
1982 SWC Tourna		
Olsen Field • College Houston	e Station, Texas W	
Houston Texas	vv L	9-6 0-8
Houston	L	8-9
4004 OWO T	. (0.0)	
<b>1981 SWC Tourna</b> Disch-Falk Field • Aı		
Houston	Ĺ	2.7
Rice	W	5-4
Houston	W	9-3
Texas	L	1-11
1980 SWC Tourna	ment (3-2)	
Olsen Field • College	e Station, Texas	6
Texas A&M	W	19-10
Texas	L	4-6
Texas Tech	W	6-5
Texas	W	8-7
Texas	L	4-9
1979 SWC Tourna		
Disch-Falk Field • Au		
Baylor Taylor	W	6-1
Texas Texas A 8 M	L	2-6
Texas A&M Texas	W	6-2
Texas	L	6-12
1978 SWC Tourna		
Disch-Falk Field • A		0.4
Baylor	L	0-1
Texas A&M	L	0-5
1977 SWC Tourna		
Disch-Falk Field • A		
Texas A&M	L	2-5
Texas	L	1-8

# **ALL - AMERICANS**



INF - 2010



Steve Krueger LHP - 1980





Greg D'Alexander 3B - 1990



Mike Loggins OF - 1985



Brett Eibner OF/RHP - 2010



Tim Lollar P/DH - 1978



Troy Eklund OF - 1989




Ryan Lundquist OF - 1997



Charlie Isaacson RHP - 1999



Kevin McReynolds OF - 1980, 81



3B - 1985, 86

Kenderick Moore

2B - 1996

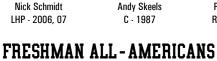
Ralph Kraus OF - 1986



Ronn Reynolds C - 1979



Nick Schmidt LHP - 2006, 07





RHP - 1990, 91



Jess Todd RHP - 2007



David Walling RHP - 1998, 99



Brett Eibner







Nick Schmidt LHP - 2005




Barrett Astin

RHP - 2011

**Dominic Ficociello** INF - 2011



Shaun Seibert RHP - 2005



Matt Carnes

RHP - 1995

Phillip Stidham RHP - 1989









Charlie Isaacson RHP - 1999





Jeff King 3B - 1984






OF - 1998



RHP - 2011





Nolan Sanburn









# **ALL - CONFERENCE SELECTIONS**



OF - 2005 (Fr.)



Matt Erickson 3B - 1996 (2nd), 1997 (1st)



Dallas Keuchel LHP - 2007 (Fr.)



Jess Todd RHP - 2007 (1st)



DJ Baxendale RHP - 2011 (2nd)



Dominic Ficociello INF - 2011 (Fr., Def.)

Ryan Lundquist

OF - 1997 (1st),

1998 (2nd)



Ty Bilderback

OF - 1995 (1st)

Logan Forsythe

3B - 2008 (1st)

Kenderick Moore 2B - 1996 (1st)



Allen Williams

INF - 1992 (2nd), 1994 (2nd)


# ALL-SWC / ALL-TOURNAMENT SELECTIONS

David Walling

RHP - 1998 (1st),

1999 (2nd)

Year(s)	Player, Pos.	Year(s)
1977	Kirk Piskor, C/OF	1991
1984	Scott Pose, OF	1989
1989, 1990, 1991	Johnny Ray, 2B	1978, 1979
1982	Ronn Reynolds, C	1979
1989, 1990	Norm Roberts, OF	1983, 1985
1982, 1983	Kenny Rogers, 3B	1981
1985	Andy Skeels, C	1987
1987, 1988	Phillip Stidham, RHP	1989, 1990, 1991
1988, 1989	Mark Swope, RHP	1989, 1990
1985	Scott Tabor, RHP	1981, 1982
1990	Tim Thomas, 2B	1990
1978	Dave Van Horn, 2B	1982
1981	Ed Wallace, 1B	1979
1990, 1991	Larry Wallace, SS	1979
1985, 1986	Doyle Wilson, C	1986
1986		
1979, 1980	All-SWC Tournament Se	elections
1984, 1985	Player, Pos.	Year(s)
1978	Marc Brumble, OF	1979
1983	Bubba Carpenter, 1B	1990
1980, 1981	Don Carter, OF	1981
1976	Randell Carter, 2B	1980
1989	Charlie Corbell, P	1983
1983	Tim Deitz, P	1985
1986	Fred Farwell, P	1985
1986	Jeff Hemm, C	1977
1987	John Hennell, 1B	1979, 1980, 1981
	1977 1984 1989, 1990, 1991 1982 1989, 1990 1982, 1993 1985, 1983 1987, 1988 1988, 1989 1985 1987, 1988 1980, 1981 1990, 1991 1985, 1986 1978, 1980 1984, 1985 1978 1978 1978 1978 1978 1978 1976 1983 1980, 1981 1976 1983 1986	1977         Kirk Piskor, C/OF           1984         Scott Pose, OF           1989, 1990         Johnny Ray, 2B           1982, 1982         Ronn Reynolds, C           1988, 1990         Norm Roberts, OF           1982, 1983         Kenny Rogers, 3B           1985         Andy Skeels, C           1987, 1988         Phillip Stidham, RHP           1988, 1989         Mark Swope, RHP           1985         Scott Tabor, RHP           1985         Scott Tabor, RHP           1986         Dayle Wilson, C           1986         Dayle Wilson, C           1986         Dayle Wilson, C           1986         1979, 1980           1978, 1988         Player, Pos.           1986         1979, 1980           1978         Dave Van Horn, 2B           1986         Dayle Wilson, C           1986         1979, 1980           1987         Bubba Carpenter, IB           1980         Don Carter, OF           1981         Bubba Carpenter, IB           1980         Charlie Corbell, P           1983         Tim Deitz, P           1984         Tim Deitz, P           1985         Strerel Farwell, P



Matt Carnes RHP - 1996 (2nd), 1997 (2nd)



Ryan Fox OF - 2003 (1st)



Rodney Nye 3B - 1999 (2nd)



Zack Cox INF - 2010 (1st)

Scott Hode

SS - 2004 (2nd)

DH - 1995 (1st)



Charlie Isaacson RHP - 1999 (1st)



LHP - 2005 (Fr.), 2006 (1st), 2007 (1st)



OF/RHP - 2010 (2nd)



Jeremy Jackson OF - 1997 (1st)



Drew Smyly LHP - 2010 (2nd)


Player, Pos.	Year(s)	Player, Pos.	Year(s)
Jeff Houck, OF	1990	Casey Coon, OF	2007
Jeff King, 3B	1984, 1985	Zack Cox, 3B	2009
Ralph Kraus, OF	1986	Jake Dugger, OF	2004
Mike Loggins, OF	1985	Scott Epps, C	1992
Scott Loseke, OF	1982, 1983	Danny Hamblin, 1B	2007
Kevin McReynolds, OF	1980 (MVP)	Joe Jester, SS	1998, 1999
Dave Patterson, 1B	1985 (MVP)	James McCann, C	2011
Kirk Piskor, OF	1990	Kenderick Moore, 1B/OF	1994, 1999
Johnny Ray, 2B	1979	Rodney Nye, 1B	1998, 1999 (MVP)
Ronn Reynolds, C	1979, 1980	Nick Pitts, OF	2003
Norm Roberts, OF	1983, 1985	Kyle Robinson, OF	2011
Mike Robinson, OF	1982	Nick Schmidt, LHP	2007
Kenny Rogers, 3B	1981	David Skeels, C	1995
Andy Skeels, C	1987	Jess Todd, RHP	2007
Scott Tabor, P	1979	Ben Tschepikow, SS	2009
Reggie Thomas, DH/OF	1980, 1981	Jack Welsh, OF	1998
Dave Van Horn, 2B	1982		
Larry Wallace, SS	1979	CWS All-Tournament Sel	ections
Doyle Wilson, C	1985	Player, Pos.	Year(s)
		Marc Brumble, OF	1979
All-SEC Tournament Selections		Jeff King, 3B	1985
Player, Pos.	Year(s)	Ralph Kraus, OF	1985
Bo Bigham, 2B	2009	Steve Krueger, LHP	1979
Mark Burnett, 2B	1999	Kevin McReynolds, OF	1979
Brent Caldwell, C	1998	Larry Wallace, SS	1979
Matt Carnes, RHP	1995		
Cody Clark, C	2002		

# **MLB DRAFT PICKS**

Key: Players selected in the June first-year player draft unless

9 - Ofi	aatad in January draft			Ī
0/ Co	ected in January draft lected in June secondary	, draft		
	yed or plays in the Majo			•
	urned to school	Leagues		
- 1161				ŝ
First-F	Round Razorbacks			
Year	Player	Team	Rd (Pick)	
1981	Kevin McReynolds, OF	Padres	1st (6)	
1986	Jeff King, SS/3B	Pirates	1st (1)	
1999	David Walling, RHP	Yankees	1st (27)	
2007	Nick Schmidt, LHP	Padres	1st (23)	-
2008	Logan Forsythe, 3B	Padres	1st (46)	
2010	Zack Cox, 3B	Cardinals	1st (25)	I
1965				: 
Bill Gra	ay, OF	Twins	37th (665)	
1973				I
Keith (	Cochran, 2B	Cardinals	33rd (683)	
Thurm	an Smith, OF	Cardinals	45th (733)	
Tommy	y Neal, OF	Cardinals	47th (737)	ĺ
Stephe	en Ballard, 1B	Cardinals	48th (739)	l
1975				: 
Richar	d Miller, P	Astros	15th (350)	5
1976				
	Ormsby, SS	Red Sox	16th (382)	Ĩ

1978		
Tim Lollar, LHP*	Yankees	4th (104)
Arvis Harper, OF	Astros	14th (349)
Bill Bakewell, RHP [^]	Reds	28th (657)
1979		
Ronn Reynolds, C^*	White Sox	5th (109)
Johnny Ray, 2B*	Astros	12th (294)
1980		
Steve Krueger, LHP	Mariners	4th (84)
Ronn Reynolds, C*	Mets	5th (105)
John Hennell, 1B^	Mets	15th (365)
Randall Carter, 2B	Rangers	19th (482)
Todd Zacher, 3B [^]	Dodgers	28th (684)
<u>1981</u>		
Kevin McReynolds, OF*	Padres	1st (6)
Reggie Thomas, OF	Tigers	8th (197)
Scott Tabor, RHP [^]	Braves	12th (296)
Don Carter, OF	Expos	12th (302)
John Hennell, 1B	Padres	13th (316)
Todd Zacher, 3B	Giants	23rd (579)
Ed Vidmar, P	White Sox	32 (770)
1000		
1982 Chrie Sheddy, SS	Blue love	0+h (100)
Chris Shaddy, SS	Blue Jays	8th (186)
Dave Van Horn, 2B	Braves	10th (245)
Scott Tabor, RHP	Tigers Athlatica	11th (282)
Ed Myers, RHP	Athletics	12th (313)
Scott Glanz, P	Angels	13th (321)
1983		
Mike Robinson, OF	Cardinals	5th (130)
Tom Pagnozzi, C*	Cardinals	8th (208)
Scott Loseke, OF	Reds	11th (264)
Charlie Corbell, RHP	Giants	21st (534)
Bobby Joe Edmonds, OF%	Cardinals	3rd (55)
,,,,		



Jeff King was selected with the No. 1 overall pick of the 1986 draft by the Pittsburgh Pirates. He played 11 seasons with the Pirates and Kansas City Royals. He is one of six Razorbacks to be drafted in the first round.

1984		
Brett Harrison, SS	Cardinals	4th (87)
Jim Ward, 2B	Dodgers	5th (129)
Mark Berry, C	Reds	6th (137)
Derrick Richardson, 3B% [^]	Cubs	2nd (39)
	Cubb	210 (00)
1985		
Mike Loggins, OF	Royals	3rd (71)
Ellis Roby, 2B	Braves	5th (120)
Tim Deitz, RHP	Reds	6th (136)
Mark Jackson, INF/OF	Cardinals	8th (202)
Norm Roberts, OF	Orioles	8th (203)
Fred Farwell, LHP	Dodgers	10th (246)
Gary Murphy, RHP	Astros	14th (352)
Gary Curtis, SS	Reds	20th (500)
Derrick Richardson, INF	Phillies	21st (538)
Howard Hilton, RHP*	Cardinals	22nd (566)
1986		
Jeff King, SS/3B*	Pirates	1st (1)
Kevin Campbell, RHP*	Dodgers	5th (120)
Doyle Wilson, C	Indians	10th (239)
Ralph Kraus, OF	Yankees	10th (262)
Steve Parker, LHP	Cubs	12th (298)
Dave Patterson, 1B	Giants	14th (344)
Bob Chadwick, P%	Brewers	6th (92)
1987		
Andy Skeels, C	Padres	7th (172)
Jim Kremers, 3B/OF^*	Reds	8th (206)
Keith Helton, LHP	Mariners	14th (344)
Spencer Wilkinson, RHP	Rangers	14th (362)
Ray Harris, LHP^	Angels	14th (368)
Tim Sherrill, LHP*	Cardinals	18th (461)
Mike Sisco, SS	Mariners	20th (500)
John Cebuhar, LHP^	Reds	22nd (569)
1988		
Jim Kremers, C*	Braves	2nd (33)
John Cebuhar, LHP	Cardinals	14th (366)
Ray Harris, LHP	Athletics	22nd (567)
Troy Eklund, OF^	Indians	35th (891)
1000		
1989 Colo Hygon, PHP	Actroc	0+6 (220)
Cole Hyson, RHP Mike Oquist, RHP*	Astros	9th (228)
Mike Oquist, RHP* Troy Eklund, OF	Orioles	13th (321) 25th (627)
, ,	Rangers	25th (637)
Dennis Fletcher	Cardinals	28th (716)
Greg D'Alexander, 3B/C^	Orioles	31st (789)
Scott Pose, OF*	Reds	34th (885)
Rod Stillwell, SS	Royals	60th (1,417)
1000		
1990 Topy Gilmoro, C	Actros	0+h /210)
Tony Gilmore, C	Astros	8th (218)
Phil Stidham, RHP^*	Braves	11th (282)
Mark Swope, RHP	Twins	11th (293)
1991		
Doug Bennett, RHP	Dodgers	5th (144)
Phil Stidham, RHP*	Tigers	15th (401)
Mark Johnson, OF	Royals	17th (401)
Brian Dennison, LHP	Brewers	23rd (599)
רווויסט וואיים וואיים וואיים וואיים וואיים וואיים וואיים וואיים איים	DI GAAGI 9	2010 (000)
1992		
Allen Williams, 3B	Red Sox	46th (1,290)
1993		
	Astros	26th (728)
	Astros Athletics	26th (728) 27th (769)
1993 Tom Czanstkowski, RHP Ryan Whitaker, RHP Kortney Paul, C^		



#### 1994 Bob Hughes, OF 18th (504) Expos Doyle Preston, 3B/1B Reds 35th (968) Scott Cunningham, RHP Cardinals 37th (1,034) Todd Abbott, RHP[^] Indians 38th (1,053) 1995 Jeff Parsons, SS Mets 5th (133) Alan Mahaffey, LHP Twins 16th (436) Tim Mosley, RHP Cubs 27th (756) Ty Bilderback, OF Angels 31st (844) Chris Clark, OF[^] Tigers 35th (966) Todd Abbott, RHP Athletics 44th (1,212) 1996 Jason Stephens, RHP 9th (265) Angels Kit Pellow, OF* Royals 22nd (649) Richie Nye, RHP Twins 23rd (667) Barry Lunney Jr., LHP[^] Twins 45th (1,316) 1997 Matt Carnes, RHP Twins 7th (213) Matt Erickson, 3B* Marlins 7th (216) Jeremy Jackson, OF Rockies 8th (252) Chris Clark, OF 34th (1,026) Marlins 46th (1,359) Dan Wright, RHP^{**} Braves Jason McConnell, 2B Twins 48th (1,384) 1998 Ryan Lundquist, OF[^] Twins 10th (289) Eric Hinske, 3B* Cubs 17th (496) 1999 David Walling, RHP 1st (27) Yankees Dan Wright, RHP* White Sox 2nd (64) Rodney Nye, 3B 7th (226) Mets Joe Jester, INF Giants 7th (228) 8th (248) Ryan Lundquist, OF Reds Kevin Vent, RHP Giants 8th (258) Mark Burnett, 2B Reds 20th (608) 2000 Cliff Lee, LHP* 4th (104) Expos Matt Riethmaier, RHP Phillies 5th (145) Brad Bohannon, RHP White Sox 28th (832) 2001 Wes McCrotty, LHP 23rd (692) Marlins Brian Kirby, C Indians 31st (937) Charlie Isaacson, RHP[^] 34th (1,008) Cubs 2002 Charlie Isaacson, RHP 29th (876) Yankees 32nd (952) Gary Hogan, RHP Rangers 2003 Scott Roehl, RHP Indians 10th (288) Andrew Wishy, OF Rangers 12th (346) Jarrett Gardner, RHP Red Sox 19th (564) Rockies Ryan Fox, OF 21st (617) 2004 8th (241) Jay Sawatski, LHP Twins 10th (300) Brady Toops, C Cardinals Haas Pratt, 1B Athletics 30th (907) 34th (1,011) Clint Brannon, LHP Rangers 2005 8)

2005		
Scott Bridges	Giants	8th (278)
Scott Hode, SS	Cubs	24th (730)
Casey Rowlett, OF/INF	Cardinals	32nd (980)




Zack Cox is the most recent Razorback to be drafted in the first round of the Major League Baseball draft. The 25th overall pick by the St. Louis Cardinals in the 2010 MLB Draft, Cox was the sixth Razorback in school history to be selected in the first round.

2006			Ben Tschepikow, INF	Royals	17th (512)
Danny Hamblin, 1B^	Athletics	9th (278)	Mike Bolsinger, RHP [^]	Athletics	33rd (993)
Craig Gentry, OF*	Rangers	10th (298)	Ryan Cisterna, C	Angels	34th (1,041)
Blake Parker, C	Cubs	16th (479)			
Devin Collis, LHP	Rockies	26th (768)	<u>2010</u>		
Daryl Maday, RHP	Giants	30th (896)	Zack Cox, 3B	Cardinals	1st (25)
			Brett Eibner, CF	Royals	2nd (54)
2007			Drew Smyly, LHP	Tigers	2nd (68)
Nick Schmidt, LHP	Padres	1st (23)	Andy Wilkins, 1B	White Sox	5th (158)
Duke Welker, RHP	Pirates	2nd (68)	Mike Bolsinger, RHP	Diamondbacks	15th (451)
Jess Todd, RHP*	Cardinals	2nd (82)	Collin Kuhn, LF^	Tigers	15th (463)
Danny Hamblin, 1B/3B	Athletics	10th (330)	Jordan Pratt, RHP	Tigers	16th (493)
Chris Rhoads, RHP	Phillies	28th (863)	Jeremy Heatley, RHP	Marlins	22nd (677)
Brian Walker, C	Angels	29th (898)			
Jacob Julius, OF	Orioles	33rd (997)	2011		
Jake Dugger, OF	Nationals	49th (1,417)	James McCann, C	Tigers	2nd (76)
Matt Willard, SS	Indians	49th (1,423)	Collin Kuhn, OF	White Sox	17th (531)
			Trent Daniel, LHP [^]	Tigers	23rd (707)
2008			Kyle Robinson, OF	White Sox	28th (861)
Logan Forsythe, 3B*	Padres	1st (46)	Jarrod McKinney, OF	Astros	31st (940)
Cliff Springston, LHP	Rangers	11th (333)	Geoffrey Davenport, LHP	Indians	43rd (1298)
Jeff Nutt, C	Yankees	25th (770)			
Aaron Murphree, OF	Padres	27th (825)			
2009					
Dallas Keuchel, LHP	Astros	7th (221)			
Stephen Richards, LHP	Marlins	8th (248)			
Scott Lyons, INF	Royals	15th (452)			

# **MLB DRAFT PICKS**

# **ALL - TIME LETTERMEN**

Α	
Abbott, Todd	1994, '95
Abbott, Williams Lewis	1970
Abramczyk, John Paul	1959, '60, '61
Achenback, C.H.	1913
Adams, Harold Eugene	1948, '49
Aikman, Bruce Lynn	1951
Akerfelds, Darrel	1981, '82
Alexander, George Baker	r 1958
Alexander, John	1949
Alexander, Otto	1908
,	1978
Alexander, Tim	
Allen, Joe	1911
Anderson, Pat	1977, '78 1972, '73, '74
Andree, James M.	1972, '73, '74
Arnold, Charles	1965
Arnold, Clint	2005, '06
	2000, 00
Asbill, Teddy	1976, 77
Ash, Jeff	1976, '77 1979, '80
Astin, Barrett	2011
Atha, Larry D.	1979, '80, '81
Atkins, Donald	1979, '80, '81
Atkins, Howard Cullin Jr	
Atkins, Kyle	2010, '11
Austell, Tom	1903
Ayers, James	1926
Ayers, Calles	1020
-	
В	
Baber, Oscar	1910, '11, '12
Backham, David C.	1972, '73
Bailey, Kenneth	1966
Baker, J.P.	1929
Baker, Terry Lee	1967, '68
Bakewell, Bill	1977, '78, '79
Ballard, Keach	1982
Ballard, Stephen D.	1972, '73
	10/0 /50 /51
Balay, John	1949, '50, '51
Bane, James Harrison	1963, '64
Barksdale, Ronald Dougl	as 1964, '65
Barr, Brandon	2007
Barton, Larry	1982, '83
Bates, Sam	2011
Baxendale, DJ	2010, '11
Beckemeyer, Lyle	1992, '93
Benard, Joe	1905, '06
Benberg, John	1982
Bennett, Dick	1925
Bennett, Doug	1989, '90, '91
Bennett, George	1927
Bennett, J.G.	1921, '22
Benton, Sid	1912
Berry, Layne	2001, '02
Berry, Mark	1983, '84
Bertotti, Mike	1984
Bigham, Bo	2009, '10, '11
Bigham, Bryan	2009
Bilderback, Ty	1992, '93, '94, '95
Birch, Brent	1990, '91, '92, '93
Birel, William George	1967, '68
Bishop, William E.	1969, '70
Black, Dave	1903
Black, H.	1912
Black, John	1919, '20, '21
Black, Neeley	1905
Blackburn, W.D.	1929
Blackwood, Jerry Don	1968, '69, '70
Blagg, Billy Justin	1950, '52, '53
Blair	1906
Bleeker, Derrick	2010
Block, Dave	1903, '05
Blum, Greg	1999, 2000
-	
Bobb, Randy	1987, '88
Boever, David	1988
Rogan Charlos	105/ 165



Bollman, Brett 2005 Bolsinger, Mike 2008, '09, '10 2005 Bond, Brock 1955, '56 Bone, George Thomas Bone, Jim 1961, '62, '63 1903 Booker P. Boyce, Charley 2003, '04, '05, '06 Bowden, William P. 1952, '53, '54 Bowen, Luther 1994, '96 Bradbury, Ralph 1974, '75, '76, '77 Bradford, Hollis 1922 Bradford, James 1976, '77 Bradley, Eugene Alford 1953 Bradley, Keith 1995, '96 Brail, Rick 1991 Brannon, Clint 200, '03, '04 1919 Brazil, Ernest 1969, '70, '71 Breeden, Bill Brenton, Gene Thomas 1963, '64, '65 Brewer, Dale 1928, '29 Brewer, Timothy 1973, '74 2002, '03, '04, '05 Bridges, Scott Briggs, Oscar 1899, 1902 1991, '92, '93, '94 Brocail, Scott Broadway, Barry 1980 Brown, Charles Arthur 1952 Brown, Dale 1977 Brown, Dan 1990, '91 Brown, John 1924, '25 1949, '50, '51 Brown, Silas Christian Broyles, Franco 2011 Brumble, Marc 1976, '77, '78 1988, '89 Bryan, Chris Bryan, Lemuel 1902, '03 Buchanan, F.E. 1908 Buckley, S.S. 1913 Buckley, Virgil 1912 1976, '77, '78, '79 Bulgarelli, Mark 1972, '76 Bull, Scott Bumpers, Mike 1992 Burgess, John 1986 Burnett Mark 1998. '99 Burton, P.O. 1898 Caldwell, Brent 1997, '98 Caldwell, Robert 1947 Calhoon, Jim 1987. '88. '89 Callaway, Jerry 1978 Campbell, Dan 1987 Campbell, Kevin 1984, '85, '86 Campbell, Mike 1968 1963, '64, '65 Caple, Donald Lee

C

1954, '55

1905, '06

1999, 2000

Carlton, Jerry Carnes, Matt	196 199
Carpenter, Bubba	1988, '8
	198
Carpenter, Jay Carpenter, Preston	195
	150
Carr, J.F.	
Carson, Randall	
Carter, Don	
Carter, Harry	
Carter, Marl D.	
Carter, Randall	
Carver, Tim	200
Cebuhar, John	
Cecil	
Center, Jerry	
Chadwick, Bob	
Childress, Robert M.	
Chipman, Marvin	
Christian, Carroll	
Christian, O.	
Cisterna, Ryan	
Clancy, Tim	197
Clark, Cody	
Clark, Chris	1993, '9
Clark, Dera	,
Clark, Kyle	
Clark, M.D.	
Clayton, Walker B.	
Clements, Charles M.	
Clements, Steve	
Clinkenbeard, Bob	
Cloninger, Chris	
Cobb, David	
Cochran, Keith	197
Cole, George Sr.	192
Cole, John Conway Jr.	
Cole, Kenneth	10-
Coleman, Walter C.	197
Collis, Devin	
Conner, Michael	
Conway, George	
Cook, Brian	1990, '§
Cook, Damon Lee	
Cook, Joe	
Coon, Casey	
Coppock, Mark	
Corbell, Charlie	
Cotton, Delano Talbert	
Cox, Evan	
Cox, Harold Earl	
Cox, Zack	
Coyle, Norman	
Craig, Charles	

1960, '61, '62 Crawford, C. 95, '96, '97 Crawford, Rick 89, '90, '91 Creekmore, Stephen W. 88, '89, '90 Crossett, Scott 54, '55, '56 Crouse, Cliff Croxsdale F.W. 1898 1976, '77 Cunard, Craig Cunningham, Scott 1981 1947 Curtis, Gary 1962, '63 Cusack, Thomas 1979, '80 Cypert, Boyd )9, '10, '11 Czanstkowski, Tom 1987. '88 1905 D D'Alexander, Greg 1976 1986 D'Amico, Joe Dailey, Randy 1956. '57 1926, '27 Daly, Cory 1923. '24 Daniel, Trent 1898 Darr, Andrew 2008, '09 Davenport, Geoffrey 78, '79, '80 Davis, Joe 2001, '02 Davis, Matt 94, '95, '97 Davis, Menar 1984 Davis, Mike 1997, '98 Dawson, Bill 1898 Day, Chris 1923 Day, Devin 1972 DeBriyn, Marty 1984, '85 Deason, Jesse Wayne 1981 Deere, Jason 1996 Dees, Billy 1994 Deitz, Tim 71, '72, '73 Dellasega, Joe 26, '27, '28 Dennison, Brian 1951 Dickinson, Wallace 1908 DiLeo, Joe 72, '73, '74 Dipper, Wayne 2005, '06 Dodd, Rob 2001, 02 Donathan, Jeff 1902 Dorothy, William N. 91, '92, '93 Dougherty, Harry K. 1966 Douglas, Hall 1908. '09 Dowell, O. 2007, '08 Downey, Charles 1990, '91 DuBose, Dave 1982, '83 Dudley, Kirk 1962, '63 Dugger, Jake 2007, '08 Duka, Michael 1948, '49 Dunlap, Tyrie 2009, '10 1910, '11

1924

#### 1929 1982 1910, '11 1998, '99, 2000, '01 2000, '01. '02 1913 1981 1993, '94 1983 1953, '54, '55 1912 1992, '93 1987, '88, '89, '90 1992, '93 1971, '72 1995 2011 2008, '09 2009, '10, '11 1991 1998 1912 1910, '11, '12 1988 1978 2004 1997 1956 2004 1981, '82 1983, '84, '85 1980 1991 1924, '25 1985. '86 1968 1990 1926, '27, '28 1969, '70 1947, '48 1928, '29 1903 1990 1976, '77 1981, '82 2004, '05, '06, '07 1953 1974

### 2012 ARKANSAS BASEBALL MEDIA GUIDE

Bogan, Charles

Bohannan, Brad

Bohart, G.T.





TJ Forrest

E		G
Eason, Alcuin	1903	Gaffney, W.C.
East, Jack	1920, '21	Garcia, Rudy
Edmonds, Bobby Joe	1986	Gardner, Jarre
Edwards, Bobby	1987, '88	Garrett, John I
Edwards, Delmar Butch		Garrison, John
Eibner, Brett	2008, '09, '10	Gatling, Tom
Eklund, Troy	1986, '87, '88, '89	Geis, Clarence
Elliot, Lynn Blaine	1961, '62, '63	Gentry, Aaron
Ellis, Scott	1996, '97, '98	Gentry, Craig
Epps, Scott	1989, '90, '91, '92	Geren, J.M.
Erickson, Matt	1995, '96, '97	Gessner, Tom
Erwin, Richard	1976, '77, '78, '79	Gilbert, James
Erwin, Wally	1979	Giles, Danny
Etheridge, Haden	1988, '89, '90, '91	Gilleland, Greg
Ewing, James	2006	Gilmore, Kale
Lining, Guineo	2000	Gilmore, Tony
F		Glanz, Scott
Fanning, Chris	1991	Glaze, Thomas
Fant, Randall	2010, '11	Glynn, Josh
Farwell, Fred	1985	Gonring, Doug
Faust, Fred	1983	Goodner, Boyd
Feeny, Chris	1905	Goodwin, Clay
Ferguson, Rick	1981, '82	Gorman, Henry
Fernell, David	1984	Grant, Dale
Ficociello, Dominic	2011	Graves, Aaron
Fields, James E.	1970	Gray, William I
Fincher, L.J.	1970	Green, Doyle
Fischel, Frank James	1949, '50, '51, '52	Grubb, Bill
		diunn, dill
Fishback, Herbert	1897 <b>2011</b>	н
Fisher, Eric	1994	n Haaser, Steve
Fisher, Joe Fish Crogory Michael		
Fisk, Gregory Michael	1967	Hadley, Ray C.
Fleming, P.A.	1898	Hagedorn, Bra
Fletcher, Dennis	1986, '87, '88, '89	Hagedorn, Bre
	1999, 2000, '01, '02	Haizlip, Ralph
Flowers, Jeromy	1998	Hall, Caton
Forrest, TJ	2009, '10	Hall, H.C.
Forsythe, Logan	2006, '07, '08	Hall, Zack
Foster, Herbert R.	1957	Hamblin, Dann
Foster, Pat Duane	1959, '60, '61	Hamilton, Jim
Foster, Rodney	1992	Hancock, Doy
Foster, Virgil Lynn	1966	Hannahs, Gera
Foundren, Price	1927, '28, '29	Hargroves, Wil
Fox, Ryan	2001, '02, '03	Harper, Arvis
Franks, Lance	1996, '97	Harper, Bland
Freeman, Wallace Britto		Harris, Gary
Fry, Jeff	1993	Harris, Kyle
Fulmer, Doyle	1928	Harris, Ray
Fuqua, Jason	2010	Harrison, Brett
		Hartman, Jim

affney, W.C.	1919, '20, '21
arcia, Rudy	1982, '83, '84 2002, '03
ardner, Jarrett	2002, '03
arrett, John Doyle Jr.	1956
arrison, Johnny	1950
atling, Tom	1908
eis, Clarence	1928
entry, Aaron	1994
entry, Craig	2005, '06
eren, J.M.	1913
essner, Tom	1998
ilbert, James	2004, '05, '06, '07
iles, Danny	1997, '98
illeland, Greg	1998, '99
ilmore, Kale	1991, '92
ilmore, Tony	1989, '90
anz, Scott	1980, '81, '82
aze, Thomas Arthur	1958, '59
lynn, Josh	2002
onring, Doug	1981
oodner, Boyd	2003, '04
oodwin, Clay	2002, '03, '04, '05
orman, Henry F.	1981
rant, Dale	1986
raves, Aaron	2001, '02
ray, William Lewis	1963, '64, '65
reen, Doyle	1974, '76
rubb, Bill	1979
aaser, Steven L.	1972, '73
adley, Ray C.	1925, '27, '28
agedorn, Brad	1997, '98, '99, 00
agedorn, Brett	2001, '02, '03, '04 1926, '27, '28
aizlip, Ralph	
all, Caton all, H.C.	2003, '04 1959, '60
all, Zack	
amblin, Danny	2010, '11 2004, '05, '06, '07
amilton, Jim	1994
ancock, Doy	1924, '25
annahs, Gerald	1971, '72, '73, '74
argroves, Willie	1977, '78
arper, Arvis	1976, '77, '78
arper, Bland Robert	1965
arris, Gary	1990
arris, Kyle	
arris, Ray	1992, '93, '94 1985, '86, '87, '88
arrison, Brett	1983, '84
artman, Jim	1985

Ą	L	L	-	T	IN		E	L	E	T	T	E	R	R	ſ	E	Ņ	
---	---	---	---	---	----	--	---	---	---	---	---	---	---	---	---	---	---	--

Harvill, Jeff 2011 Hatfield, Kenneth Wahl 1963, '64, '65 2007, '08, '09, '10 Hauskey, Thomas Haynie, Arnold Augustus 1962, '63, '64 Haynie, Bracey 1922, '23 Hays, Ben 2011 Heather, Scott 1997, '98 2009, '10 Heatley, Jeremy Helton, Keith 1984, '85, '86, '87 Hemm, Jeff 1975, '76, '77, '78 Hemm, Warren 1975, '76 1899, 1900, '01 Henderson, DeMatt Hendricks, Charles Lowber 1947, '48 Hendey, Waldersee 1921 1978, '79, '80, '81 Hennell, John Hennesey 1911 Henson, James W. 1972 Henry, Thomas Walter 1966 Hernandez, Darin 1986 Hester, Bart 1998, '99, 2000 Hicks, Quazar 1994 Highfill, H.H. 1912 Hill, Thomas Jasper Jr. 1964 2007, '08 Hill, Travis Hilton, Howard 1984, '85 Hindman, Randy 1982 1919, '20 Hinds, Hubert Hines, Glen Ray 1989 Hinske, Eric 1996, '97, '98 1911, '12, '13 Hinton, Percy Hobson, Edward Louis 1957, '58, '59 Hobson. Todd 1989, '90 2002, '03, '04, '05 Hode, Scott Hoefler, Jeff 2000, '01 2000, '01. '02 Hogan, Gary Jr. Hollensworth, Chris 2005, '06 1958, '59, '60 Holloway, Max Marvin Holloway, Trey 2004, '05, '06 Holt, Henry Cecil 1912 Hom 1906, '09 Hon, Jackson 1925 Hopkins, Thomas Hugh 1966, '67, '68 Horn, Jack 1908 Horne, David Buford 1959, '61 Horton, Donald Clyn 1956, '57, '58 Horton, Ralph H. unknown Hotchkiss, Henry 1910 Houck, Jeff 1990, '91, '92, '93 House, Herbert Claude 1967, '68 House, Jacob 2008, '09 1970 Howard, Fred

Hreha, Dan	1989, '90, '92
Hrozek, Wayne	2006 107
Huchingson, Stuart	2006, '07 1979, '80, '81
Huddleston, Jeff	1978, '79, '80
Hughes, Bob	1993, '94
	1993, 94
Hughes, Howard	
Hunt, Claude Ruse	1957
Huntze, Rick	1983, '84, '85
Hum, David	2006
Hurley, Scott	1998, '99
Hyatt, Robert F	1905, '06, '08
Hyson, Cole	1989
lasses Charlie 100	0 2000 (01 (02
Isaacson, Charlie 199	9, 2000, '01, '02
J	1007
Jackson, Jeremy	1997
Jackson, Mark	1983, '84, '85
Jacobs, Robert	1924, '26 1919, '20, '21
Jamerson, Charles	
Jamerson, D.C	1922
Jameson, Jasen	1994
Jay, Jim Wilbur	1963, '64
Jenkins, John	1973
Jennings, Archie Winthrop	1966
Jester, Joe	1997, '98, '99
Johnson, Charles	1965
Johnson, Danny	1980
Johnson, Mark	1990, '91
Jones, Ben	1943, '44
Jones, Donald Gilbert	1956, '57
Jones, Gary	1982
Jones, Mark A.	1969, '70 1972, '73, '74
Jones, Randall E.	1972, '73, '74
Jones, Sean	2007, '08
Joiner	1902
Julius, Jacob	2007
K	
Kauffman, Rob 19	977, '78, '79, '80
Kearns, Walter Lewis	1951, '52, '53
Kee, Kevin	1985, '86
Keeter, Daniel R.	1970
Keith, Charles	1908
Kelly, E.L.	1897
Kemp, Jarrell R.	1921
Kent, Elmore	1922, '23
Kerns, Keith	1985
Kerr, John Herman	1958, '59, '60
Keuchel, Dallas	2007, '08, '09



Clay Goodwin

# **ALL - TIME LETTERMEN**

Kilgallen, Richard	1947, '48, '49
Kindle, Judd	2003
King, Bryan	2000
King, C.H.	1922
•	
King, Cyrus	1923, '24, '25
King, Dave	1979
King, Jeff	1984, '85, '86
	1998, '99, 2000, 01
Kirk, Scott	1978
Kirkland, Mike	1973, '74
Kizer, Roland	1919, '20
Klein, Mike	1994
Kline, Richard	1964, '65
Korbal, Kendall	2008
Kowalchuk, Christian	2009, '10
Kraus, Ralph	1983, '84, '85, '86
Kreder, Monk	2010
Kregal, Horace	1927
Kremers, Jim	1985 '86 '87 '88
Kretschmar, James Jos	1985, '86, '87, '88 eph 1955, '56
	ahu 1955, 56
Kreymborg, Mike	1979
Krueger, Steve	1979, '80
0,	2009, '10, '11
Kuhn, Collin	2000, IU, II
L	
- Lacey, Shaun	1977, '78
Labour D	
Lahay, Bruce	1978
Laird, Tony	1983, '84
Lamberth, John	1973
Lambeth, Dan	1982, '84
Lancaster, Les	1982, '83, '84
Land, Lee	2005
Leach, Aaron	1998
Leavitt, Chase	2008, '09
Lee, Cliff	2000
Lenox, Greg	1971
Lennerton, Ryan	2004
Leraris, Justin	2001, '02
Leuppe, Ed	1981, '82, '83
Leverette, Edward Vaul	
Ley, Stan	1971, '72
Lidell, Finessee	1909, '10 1989, '90, '91
Liles, Greyson	1000 '00 '01
	1303, 30, 31
Limbocker, Scott	2007, '09
Lindsey, James Edgar	2007, '09 1964, '65
Linebarier, Bobby Joe	1951
Lipsmeyer, David	1978
Little, Blake	1990, '91
Loggins, Mike	1983, '84, '85
Lollar, Tim	1977 '78
Long, Frances Jones	1977, '78 1977, '78 1952, '53, '54
	1952, 55, 54
Long, Gordon	1947, '48, '49
Longonitti, Henry P.	1947
Longoria, Keith	
	1981, '82 1982, '83
Loseke, Scott	
Lubker, Herman	1947
Lundquist, Dennis	1974, '75
Lundquist, Ryan	1996, '97, '98, '99
Lundquist, Tim	1976, '77
Lunney, Barry Jr.	1993, '94, '95, '97
Lusker, Chris	1985
	1953
Lutes, Charles, Russell	
Lyles, Robert Earl	1956
Lyles, Tigger	2001
Lynch, Cade	2011
Lyon, Earl	1926
Lyons, Scott	2008, '09
Lyons, W.A.	1922, '23
Lyona, W.A.	1022, 20
Μ	
Maday, Daryl	2004, '05, '06
Magness, James Edwar	
Mahaffey, Alan	1995
Mahler, James	2008
Manatt, Jared	1999, 2000
Marshall, David	1969, '70, '71

Marquardt, John Henry	2005, '06
Martin, E.G.	1898
Martin, Mike	1978, '79
Masanda, Daren Mason, Donald	1994, '95, '96 1965, '66 1996, '97, '98, '99 1954, '55, '56
Matheson, Derek	1905, 00
Matthews, Walter Ray	1954, '55, '56
McAllister, Leslie Edward	I 1967, '69
McAlvain, Jarred	1996
McCann, James	2009, '10, '11 1960, '61 1976, '77 1980, '81 1995, '96, '97 2002, '03
McCaughtry, Floyd	1960, '61
McClain, Mark	19/6, 7/
McClure, Dave McConnell, Jason	1900, 01
McConnell, Kirk	2002 '03
McCorquodale, Knox	2005
McCowan	1902
McCrotty, Wes	1998, '99, 2000
McCullough, William Glen	
McDaniel, Dale McDaniel, Larry L.	1979 1972
	997, '98, '99, 2000
McGaha, Mel	1947, '48
McGehee, Mel	1945, '47, '48
McGurk, Pat	1980
McHale, Robert	1979, '80
McHan, Lamar	1952, '53
McKenzie, James Horace McKinney, Jarrod	1961 2009, '10, '11
McKissack, Stephen Loui	
	2004, '05, '06, '07
McNemer, Phil	1908, '09
McNiel, Donald	1908, '09 1975, '76, '77
McReynolds, Kevin	1979, '80, '81
McShane, Mickey Paul	1964, '65
Mercado, Jose Egardo Merrill, Bubbs	1951 2004
	2000, '01, '02, '03
Methvin, Garrett	2000, 01, 02, 00
Milburn, Frank H.	1923, '24
Milford, Clinton G.	1923, 24 1909, '10, '11 1950, '51 1908, '09, '10, '11 1983, '84 1995
Miller, Donald L.	1950, '51
Miller, Grady	1908, '09, '10, '11
Miller, John Miller, Ray	1903, 84
Miller, Richard L.	1972, '73, '74
Milwee, F.B.	1913
Mitchell, Bruce	1971, '72, '73, '74
Mitchell, S.D.	1921
Mobbs, Jimmy	2003
Mont, Theodore Jr.	1961, '62, '63 1975, '76
Montgomery, Bill Moody, Billy Joe	1975, 76
Moore, Brandon	2011
Moore, Kenderick	1993, '94, '95, '96
Moore, Rod	1986, '87
Moore, Ron	1989, '90, '91
Mooty, James Wesley	1958
Moriarity, Mike 19 Morris, Jacob	996, '97, '98, 2000 2011
Morris, William T.	<b>2011</b> 1972, '73
Mosley, Tim	1995
Muldoon, Allen Mike	1967
Mulhollen, Danny Byron	1962, '63, '64
Mulvaney, Brad	1994, '95, '96
Murphree, Aaron	2007, '08
Murphy, Bill Murphy, Gary	1974 1984 (85
Murphy, Gary Murphy, Jon	1984, '85 2000
Murphy, Son Murphy, Sam	2008, '09, '10
Muse, Preston	1926
Myers, Ed	1981, '82
N Nessia Elden Jee	
<mark>N</mark> Nasair, Eldon Joe Nauman, John	1958, '59, '60 1971, '73



Jarrod McKinney

1972, '73

1958, '59

1912, '13

2007, '08

1998, '99

1952, '53, '54

2000

2000

1988

1965

1902

1967

1996

1982

1929

1976

1965

1989

1983

1986

1916

1971

1922

1988

1986

1987

2008

1898

1974

1926 1947, '48, '49

1898

1998, '99

2002, '03

1987, '88, '89

1992, '93

1985, '86

1991, '93

2004, '05, '06

1993, '94, '95

1964, '65, '66

1995, '96

1959, '60

1986, '87

1996, '97

1989, '90, '91

2000, '01, '02, '03

1970, '71, '72, '73

1987, '88, '89

1955, '56, '57

Neal, Tommy A. Nelson, Peyton

Newland, Josh

Newman, Willie

Newton, C.B. Jr.

Nix, Lowell Edsel

Norton, Delbert

Nye, Elmer Lloyd

Nix, Bobby

Norcott, A.

Nutt, Jeff

Nye, Richie

Nye, Rodney

Odom, Tony

Oquist, Mike

Ormsby, Ban

Osmon, Scott

Pagnozzi, Tom

Palen, Mike

Parker, Blake

Parker, Steve

Parsons, Jeff

Paul, Kortney

Paulsen, Larry

Payne, Buck

Peace, John

Pellow, Kit

Perdue, Monroe

Person, Robert

Peters, Darrell

Peters, Tim

Peters, Tony

Phelan, Brian

Phillips, Jimmy

Pittman, Donald

Pierce, Chad

Piskor, Kirk

Pitts, Nick

Pohle, Ike

Pogue, Doug

Pomeroy, Kyler

Porter, A.W.

Porter, Tom

Pose, Scott

Potts, Thomas

Pearson, Jeffrey Lynn

Patterson, Dave

Overbey, Rogers

Oliver, Thomas P.

Osborn, Donald Jr.

0

Ρ

	лппеу	
	Powell, David	1982, '83
	Pratt, Haas	2003, '04
	Pratt, Jordan	2010
	Preston, Doyle	1993, '94
	Pridemore, Harold C.	1951
	Pryor, Michael Scott	1968, '69, '70, '71
	Pryor, Shap Hanner	1952, '53
	Ptak, V. James	1919, '20
	Pufall, Ed	1974, '75
	Pugh, Dennis	1973, '74
	Pyle, Jason	2003
	Q	
	-	1995, '96, '97, '98
	Quarnstrom, Rob	1990, 90, 97, 90
_	R	
	Raether, Pete	1989, '91
	Ragland, H.S.	1902
	Rankin, Jeremy	2000, 01
	Ray, Johnny	1978, '79 1955, '56, '57
	Rayder, Jan Wayne	1955, '56, '57
	Raynor, Arthur	1927 '28 '29
	Reagan, Stephen Earl	1927, '28, '29 1967, '68
	Reese, Ken	1987, '88
_	Renfro, Elza	1924
	Reves, Arch	1924
		2010, 11
	Reynolds, Matt	2010, 11 1070 (90
	Reynolds, Ronn	1979, '80
	Rhoades, Barton R.	1972
	Rhoads, Chris	2006, '07
	Rhodes, Dave	1977, '78
	Rice, Jacob	2011
	Rice, Pat	1984, '85, '86
	Richards, Stephen	2007, '08, '09
	Richardson, Bryant	1994
	Richardson, Derrick	1984, '85
	Richmond, Jonathan	2001, '02, '03
	Riethmaier, Matt	1998, '99, 2000
	Riley, Justin	2000
	Rinehart, Jimmy Jarrell	1951, '52
	Robbins	1905
	Roberts, Derek	1998
	Roberts, Norm	1982, '83, '84, '85
	Robertson, O. Leland	1920, '22, '23
	Robinson, Kyle	2010, '11
		1001 (02 (02
	Robinson, Mike	1981, '82, '83
	Robison, Stephen	2004, 05, '06, 07
	Roby, Ellis	2004, 05, 06, 07 1983, '84, '85 1981, '82, '83 2001, '02, '03
	Rock, Mike	1981, '82, '83
	Roehl, Scott	2001, '02, '03
	Rogers, Brian	1994, 90, 90, 97
	Rogers, Kenny	1980, '81
	Rogers, Marty	1980, '81
	Rogers, Ted Don	1957



# **ALL - TIME LETTERMEN**

Rogerson, J.B.	1920, '21
Roller, Robert Michael	1966
Rose, Glen	1927, '28
Rosson, Sam	1926
Rowlett, Casey	2004, '05
Rucker, Charles	1925
Rucker, Jeff Rucker, Paul	1924, '25, '26 1934, '35
Ruckerman, Charles	1934, 35
Ruder, Russ	1981
Russell, Zac	2010
S	
Sample, Charles	1910
Sample, Travis <b>Sanburn, Nolan</b>	2009, '10 <b>2011</b>
Sawatski, Jay	2003, '04
Sayles, Rickey	1964
Schalchlin, George W.	1912
Schaufele, Louis J.	1949, '50, '51
Schmidt, Nick	2005, '06, '07
Schoonover, Wear	1929
Schrantz, Jeff Scott, H.A.	1981, '83 1969, '70, '71
Scott, John T.	1969, 70, 71
Secrist, Brad	2007
Seibert, Shaun	2005, '06, '07, '08
Seward, Tim	1981, '82 1980, '81, '82
Shaddy, Chris	1980, '81, '82
Shawgo, Jack Edwin	1949, '50 1994, '95
Sheredy, Kevin	1994, '95
Sherrill, Tim Shock, Billy	1986, '87 1980
Shoptaw, Britt	1988
Sisco, Mike	1986, '87
Skeels, Andy	1986, '87
Skeels, David	1992, '93, '94, '95
Skinner, Joe	2004
Slembarski, Ron	1983
Smalling, Tim	2007, '08
Smith, Austin Smith, C.S.	1925 1913
Smith, Don Roy	1956, '57, '58
Smith, James Howard	1950, '51, '52
Smith, Jarrette Dean	1950
Smith, Josh	2005, '06
Smith, Thurman Jr.	1970, '72, '73 2009, '10
Smyly, Drew	2009, '10
Smyor, C.P.	1898
Snowden, Greg Soden, James Paul	1973, '74 1962, '63, '64 1977, '78
Spence, Jeff	1977 '78
Spence, Thad Burke	1948
Spikes, James L.	1920, '21, '24
Springston, Cliff	2008
Stafford, Joe Herman	1965, '66, '67
Stall, Carl	1992, '93
Stallings, Matt	2004 1967, '68, '69
Standley, Billy Glenn Stanek, Ryne	2011
Stanley, J.H.	1905
Stanley, John	1979, '80
Stanley, Tom	1903, '06
Starkey, Chuck	1980
Stephens, Bob	1976
Stephens, G.K.	1898
Stephens, Jason Stricklin, Clayborne Jr.	1996 1968, '69
Stidham, Phillip	1989, '90, '91
Stillwell, Rod	1988, '89
Stinson, Ryan	1992, '93
Stoakes, Sid	1909, '10
Stolzer, Robert	1957, '58
Stout, S.R.	1911, '12, '13
St. Pierre, Robert Suggs, Colby	1953 <b>2011</b>
ouyya, comy	2011

Sutton, Mark Swope, Mark	1976 1988, '89, '90
т	
- Tabor, Scott	1979, '80, '81, '82
Taft, Steve	1990, '91, '93, '94
Talbot, Jeremy	1996
Tejcek, Jim	1989
Thomas	1902
Thomas, Don	1986, '87, '88, '89
Thomas, Everett William	1956, '57, '58
Thomas, O.C.	1912
Thomas, Reggie	1980, '81
Thomas, Richard	1992
Thomas, Tim	1989, '90, '92
Thomason, Dewey Jr.	1989, '90, '92 1947, '48, '49, '50
Thomason, Joe Henry	1954, '55, '56
Thompson, Burl	1929
Thompson, Clark	1908
Thompson, Gerald	1978
Thompson, Henry	1976, '77, '78
Thorne, Matt	2000
Tidwell, Chad	
Tiffee, Ronald C.	1995, '96 1966, '67, '68
Tisher, Mitch	2000
Todd, Jess	2000
Tompkins, C.H.	1909, '10, '11 2002, '03, '04
Toops, Brady	2002, 03, 04
Trainor, Kendall	1986, '87, '88
Trapp, Charles	1930
Trigg, J.W.	1903
Trigg, Tom	1905
Trimble, Claud	1928, '29
Triplett, Gerald	1903
Troglin, Mike	1990
Tschepikow, Ben	2005, '07, '08, '09
Tucker, Jeff	1992
Tyra, John	1966, '67, '68
V	
Van Every, Lynn	1986
Van Horn, Dave	1982
Vann, S.	1910
Vaske, Terry	1992
Vent, Kevin	1998
Verhage, Terry	1968, '69, '70, '71
Vidmar, Ed	1968, '69, '70, '71 1980, '81
Villanueva, Eddie	1971
Vincenheller, G. Aston	1898, '1902
	,

Vincent, Farrell <b>Vinson, Matt</b>	1971 <b>2010, '11</b>
W	
Wachter, Scott	1980, '81
Wagner, Matt	1991, '92
Wales, Ted	1970 '71 '72
Walker, Brian	1970, '71, '72 2005, '06, '07
Walker, Brian	1992
Walker, Clint	1996
Walker, Doug	1991
Walker, Johnny	1975
Wallace, Ed	1978, '79
Wallace, George	1922
Wallace, Larry	1976, '77, '78, '79
Walling, David	1998, '99
Wanger, Fred	1969, '70
Ward, Jim	1982, '83, '84
Warram, James	1925
Warrior, Manual	1978, '79
Washburn, Kyle	2000, '01
Washington, Fredy Lee	1968
Watkins, David	1992
Watkins, James	1902
Watts, Kern	2004
Watson, J.T.	1905, '06, '08
Watson, John R.	1905, '06
Watson, Michael	1976
Weatherford, Luke	2001, '02
Weaver, Gary Francis	1960, '61, '62
Webb, Richard	1981
Weckel, Wilfin R.	1973
Wehrle, Kendall	2009
Welker, Brad	2007
Wells, Justin	2008, '09
Wells, S.R.	1912
Welsh, Jack	1997, '98, '99, 00
Westerside, Kenneth	1967
Westphal, Robbie	1954, '55
Wheller, Jerry Thomas	1961, '62
Whillock, Jack	1962, '63, '64
Whitaker, Ryan	1991, '92, '93
White, Justin	2004
Whitekiller, Jerel	1998
Wild, Michael	2006
Wilkerson, Lyle Allen Jr.	1952, '53, '54
Wilkinson, Spencer	1987
Wilkins, Andy	2008, '09, '10
Wilkins, Charles	1925, '26

Willard, Matt	2006, '07
Williams, Allen	1991, '92, '93, '94
Williams, Alvin Lee	1947, '48
Williams, Chris	2003
Williams, Darrell Dean	1960, '61, '62
Williams, David Lee	1968, '69, '70, '71
Williams, Jarrell	1959, '60, '61
Williams, L.J.	1919, '20, '21
Williams, Michael	1973, '74
Williams, Paul	1968, '69, '70, '71
Williams, Paul X	1927, '28, '29
Williams, Reggie	1995 '96
Williams, Robert James	1995, '96 1949, '50, '51
Willis, Billy Don	1967, '68
Wimot, J.C.	1898
Wilmith, John Alan	1968
Wilson, Andy	1996
Wilson, Doyle	1985, '86
Wilson, Gary	1982
Wilson, Joe Bill	1954
Wilson, Roger	1988
Wilson, Tommy	1909, '10, '11
Wise, Jake	2011
Wishy, Andrew	2001, '02, '03
Wofford, Tim	1982, '83
Wood, David	1974
Wood, Roy	1912, '13
Woodruff, Jim	1970
Woodruff, Patrick	2002
Woods, Jeremy	1995, '96
Woods, Scott	2001, '02
Workman, Richie	1993, '94, '95, '96
Wright, A.E.	1909
Wright, Dan	1997, '98, '99
Wright, Myron Ernest	1964, '65, '66
Wyles, Bill	1970, '71
•	
Y	
Yost, Matt	2003
Young, Clint	1910, '11
Young, Donald	1948
Youngblood, Jon	2000
-	
<u>Z</u>	1000.01
Zacher, Todd	1980, 81
Zambrana, Luis	1979, 80
Zane, Kelly	1987, 88

*Current Players in Bold



Jay Sawatski

# **TEAM RECORDS**

Avg./Gm

1.44

1.29

1.23

1.43

1.32

1.17

1.15

1.20

1.03

1.07

1.03

BATTING		
Batting Ave Season:	rage	
Rank	Total (H/AB)	Year/Games
1.	.341 (723/2118)	1997 / 56
2.	.334 (593/1775)	1984 / 56
3.	.326 (740/2273)	1987 / 68
4.	.325 (548/1995)	1990 / 62
5.	.321 (704/2192)	1985 / 66
6.	.316 (666/2110)	1998 / 59
7.	.313 (655/2123)	1996 / 59
8.	.3123 (525/1681)	1982 / 57
9.	.3122 (533/1707)	1981 / 52
10.	.309 (240/777)	1973   28
At Rats		

#### At Bats

Game: 67, Texas A&M - 5/5/89

Guino. Of	, Toxao Main	0,0,00	
Season:			
Rank	Total	Year / Games	Avg./Gm
1.	2402	2004 / 69	34.81
2.	2339	1999 / 65	35.985
3.	2276	2010 / 64	35.56
4.	2273	1987 / 68	33.43
5.	2233	1989 / 67	33.33
6.	2207	2009 / 65	33.95
7.	2203	2007 / 64	34.42
8.	2192	1985 / 66	33.21
9.	2187	2002 / 63	34.71
10.	2123	1996 / 59	35.983

### Runs

Inning: 14, Saint Louis (1st) - 4/7/10 Game: 33, SW Baptist - 3/21/84

Casser	
Season:	

000000			
Rank	Total	Year / Games	Avg./Gm
1.	589	1997 / 56	10.52
2.	575	1987 / 68	8.46
3.	543	1985 / 66	8.23
4.	529	1999 / 65	8.14
5.	498	1998 / 59	8.44
6.	482	1988 / 62	7.77
7.	481	2010 / 64	7.52
	481	2007 / 64	7.52
9.	477	1996 / 59	8.08
10.	466	1989 / 67	8.96

### Hits

Game: 32, SW Baptist - 3/21/84 Season:

Rank	Total	Year / Games	Avg./Gm
1.	740	1987 / 68	10.88
2.	723	1997 / 56	12.91
3.	705	1999 / 65	10.85
4.	704	1985 / 66	10.66
5.	697	2010 / 64	10.89
	697	2004 / 69	10.10
7.	686	1989 / 67	10.24
8.	666	1998 / 59	11.29
9.	655	1996 / 59	11.10
10.	643	2005 / 61	10.54

Season:		
Rank	Total	Year / Games
1.	172	1987 / 68
2.	168	1997 / 56
3.	153	1999 / 65
4.	142	1998 / 59
	142	1989 / 67
6.	139	1985 / 66
7.	135	2007 / 64
8.	133	2005 / 61
9.	130	2010 / 64
10.	127	1996 / 59

Game: 5, 3x, last vs. Memphis - 2/20/87

38

38

38

35

35

34

34

34

34

### s. Memphis - 2/20/87 Vear / Games Avg. /Gm

1994 / 57

1987 / 68

1983 / 65

1989 / 67

1980 / 66

1993 / 59

1990 / 62

1984 / 56

1985 / 66

 Season:
 Year / Games

 1.
 40
 1979 / 64

#### RBI Game: 30, South Carolina - 3/30/97 Saint Louis - 4/7/10 Avg./Gm Season:

Home Runs

Season: Rank

1.

2.

3.

5.

6.

7.

8.

9.

10.

Avg./Gm

2.53

3.00

2.35

2.41

2.12

2.11

2.11

2.18

2.03

2.15

Game: 9, Grambling State - 6/4/10

Year / Games

2010 / 64

1999 / 65

2009 / 65

1997 / 56

2008 / 58

2007 / 64

1985 / 66

1998 / 59

1987 / 68

2006 / 60

1988 / 62

Total

92

84

80

80

77

75

74

71

70

64

64

g./ um	Season:			
.325	Rank	Total	Year / Games	Avg./Gm
.667	1.	525	1997 / 56	9.38
.559	2.	498	1987 / 68	7.32
.585	3.	473	1999 / 65	7.28
.522	4.	470	1985 / 66	7.12
.530	5.	459	1998 / 59	7.78
.576	6.	449	2010 / 64	7.01
.548	7.	433	2007 / 64	6.77
.607	8.	420	1996 / 59	7.12
.515	9.	417	1988 / 62	6.73
	10.	416	1986 / 60	6.93



Arkansas set a new team record with nine home runs in its 19-7 win over Grambling State in the 2010 NCAA Fayetteville Regional. Brett Eibner set a new career-high with three round-trippers in the victory.



# **TEAM RECORDS**

Walks Game: 16, 3x, last vs. Alabama, 5/506

Season:			
Rank	Total	Year / Games	Avg./Gm
1.	361	1985 / 66	5.47
2.	355	1987 / 68	5.22
3.	325	1999 / 65	5.00
4.	309	1990 / 62	4.98
5.	304	2004 / 69	4.41
6.	301	1988 / 62	4.85
7.	290	1983 / 65	4.46
	290	1989 / 67	4.33
9.	288	2007 / 64	4.50
10.	280	1992 / 57	4.91

### **Total Bases**

Season:			
Rank	Total	Year / Games	Avg./Gm
1.	1198	1987 / 68	17.62
2.	1189	1997 / 56	21.23
3.	1133	1985 / 66	17.17
4.	1125	2010 / 64	17.58
5.	1124	1999 / 65	17.29
6.	1047	1998 / 59	17.75
7.	1012	1989 / 67	15.10
8.	1008	2007 / 64	15.75
9.	1004	2004 / 69	14.55
10.	985	1988 / 62	15.89

#### Strikeouts

Game: 25, Auburn - 5/19/94

Season:			
Rank	Total	Year / Games	Avg./Gm
1.	518	2009 / 65	7.97
2.	482	2007 / 64	7.53
3.	462	2002 / 63	7.33
4.	454	2006 / 60	7.57
5.	451	2004 / 69	6.54
6.	441	2011 / 62	7.11
	441	1999 / 65	6.78
8.	439	2008 / 58	7.57
9.	423	2010 / 64	6.61
10.	400	1994 / 57	7.02

### Stolen Bases

Game: 12	2, Central Miss	ouri St 2/28/92	
Season:			
Rank	Total	Year / Games	Avg./Gm
1.	155	1983 / 65	2.38
2.	142	1982 / 57	2.49
3.	136	1999 / 65	2.09
4.	133	1995 / 61	2.18
5.	123	1987 / 68	1.81
6.	122	2011 / 62	1.97
7.	119	1994 / 57	2.09
8.	117	1990 / 62	1.89
9.	115	1993 / 59	1.95
	115	1989 / 67	1.72



Duke Welker posted a 7-5 record with a 3.59 ERA and 80 strikeouts in 97.2 innings in 2007. he was a second-round draft pick of the Pittsburgh Pirates in the 2007 Major League Baseball Draft.

Slugging Perce	ntage		Hit By Pitch		
Season:	Tatal	Veer / Comes	Season:	Tatal	Veer / Come
Rank	Total	Year / Games	Rank	Total	Year / Games
1.	.561	1997 / 56	1.	107	2007 / 64
2.	.527	1987 / 68	2.	94	2003 / 57
3.	.517	1985 / 66	3.	93	2010 / 64
4.	.504	1984 / 56	4.	90	1999 / 65
5.	.496	1998 / 59	5.	89	2002 / 63
6.	.494	2010 / 64	6.	74	2005 / 6
7.	.488	1988 / 62	7.	72	2000 / 64
8.	.486	1990 / 62	8.	68	2004 / 69
9.	.485	1986 / 60		68	1998 / 59
10.	.481	1999 / 65	10.	61	2001 / 56
				61	1996 / 59
Sacrifice Hits				DITCUINC	
Season:	<b>-</b>	× 10		PITCHING	
Rank	Total	Year / Games			
1.	56	2011/62	Innings Pitche		
2.	48	2004 / 69	Game: 17.0, Au	burn - 5/19/94	
3.	45	1995 / 61	Season:		
	45	1982 / 57	Rank	Total	Year / Game
5.	44	1987 / 68	1.	621.1	2004 / 69
6.	43	2009 / 65	2.	580.0	2009 / 65
7.	42	1976 / 47	3.	578.0	1999 / 65
8.	40	2008 / 58	4.	576.0	1989 / 67
9.	39	2006 / 60	5.	574.2	2010 / 64
10.	38	2007 / 64	6.	567.1	1987 / 68
	38	2003 / 57	7.	569.0	2007 / 64
	38	1992 / 57	8.	565.0	2002 / 63
			9.	546.1	1986 / 60
Sacrifice Flies			10.	542.2	2011/62
Season:					
Rank	Total	Year / Games	ERA (Lowest)		
1.	42	1995 / 61	Rank	Total	Year / Games
2.	40	1986 / 60	1.	2.74	1976 / 47
3.	37	1991 / 62	2.	2.84	<b>1977 / 5</b> 1
	37	1989 / 67	3.	2.96	1971/4
5.	34	2007 / 64	4.	3.00	1982 / 57
	34	2004 / 69		3.00	1968 / 28
7.	32	2005 / 61	6.	3.02	1979 / 64
	32	1988 / 62	7.	3.18	1973 / 3
9.	31	1998 / 59	8.	3.20	2011/62
	31	1987 / 68	9.	3.38	1989 / 62

# **TEAM RECORDS**

Year / Games

2011/62

2006 / 60

1989 / 67

2009 / 65

2004 / 69

1987 / 68

1995/61

1990 / 62

2002 / 63

1998 / 59

1985 / 66

ERA (Highest)			Earned F	Runs Allowed			Shutouts		
Rank	Total	Year / Games	Season:				Season:		
1.	6.27	2000 / 54	Rank	Total	Year / Games	Avg./Gm	Rank	Total	Year / Games
2.	6.20	1997 / 56	1.	338	1997 / 56	6.21	1.	13	1977 / 51
3.	5.90	1992 / 57	2.	332	2000 / 54	6.27	2.	9	1976 / 47
4.	5.43	1988 / 62	3.	329	1999 / 65	5.12		9	1978 / 44
5.	5.28	1998 / 59	4.	316	1992 / 67	5.90		9	1979 / 64
6.	5.12	1999 / 65	5.	307	1988 / 62	5.43		9	1980 / 66
7.	5.05	1994 / 57	6.	305	1998 / 57	5.28	6.	8	1986 / 60
8.	4.75	1995 / 61	7.	301	2009 / 65	4.63	7.	7	2007 / 64
9.	4.92	2008 / 58	8.	290	1994 / 57	5.05	8.	6	2011/62
10.	4.67	2009 / 65	9.	283	1995 / 61	4.75		6	1982 / 57
				283	2008 / 58	4.88		6	1989 / 67

#### Strikeouts

otintoouto
Game: 18, Missouri State - 3/25/09
Season:

Rank	Total	Year / Games	Avg./Gm
1.	565	2007 / 64	8.83
2.	554	1999 / 65	8.63
3.	551	2010 / 64	8.61
4.	511	2009 / 65	7.86
5.	506	1995 / 61	8.49
6.	496	1987 / 68	7.87
7.	495	1989 / 67	7.73
8.	480	1998 / 59	8.30
9.	453	2006 / 60	7.62
10.	448	2004 / 69	6.49

Walks	

manno								
Game: 14, Oklahoma St 4/4/89								
Season:								
Rank	Total	Year / Games	Avg./Gm					
1.	315	1987 / 68	5.00					
2.	314	1988 / 62	5.56					
3.	297	1999 / 65	4.62					
4.	295	1994 / 57	5.13					
5.	290	1985 / 66	4.78					
6.	287	1980 / 66	5.16					
7.	275	1979 / 64	4.91					
8.	264	1995 / 61	4.43					
9.	263	2000 / 54	4.97					
10.	254	1982 / 57	5.11					

### **Runs Allowed**

Game: 25	5, Oklahoma St	ate - 1948	
Season:			
Rank	Total	Year / Games	Avg./Gm
1.	416	2000 / 54	7.86
2.	405	1997 / 56	7.44
3.	397	1999 / 65	6.18
4.	366	1998 / 59	6.33
5.	363	2009 / 65	5.58
6.	355	1994 / 57	6.18
7.	353	1992 / 57	6.60
8.	348	1988 / 62	6.16
9.	344	1987 / 68	5.46
	344	2008 / 58	5.93

		283	2008 / 58	4.88
	Hits Allo Season:	owed		
<b>m</b>	Rank	Total	Year / Games	Avg./Gm
<u>n</u> 3	1.	686	2004 / 69	9.93
3	2.	624	2002 / 63	9.94
3 1	3.	595	2009 / 65	9.15
6	4.	590	1987 / 68	9.36
9	5.	581	1997 / 56	10.67
3 7	6.	579	1999 / 65	9.02
, 3	7.	568	2000 / 54	10.73
0 0	8.	567	1985 / 66	9.34
2	9.	562	1994 / 57	9.78
2 9	10.	558	2010 / 64	8.72

Complete Gam	es		14
Season:			Consecutive Chuteute
Rank	Total	Year / Games	Consecutive Shutouts
1.	34	1980 / 66	4 - 1980 (March 15-16 - 2 DHs)
2.	32	1979 / 64	
3.	30	1982 / 57	
4.	29	1974 / 43	
5.	27	1976 / 47	
6.	21	1981 / 52	
7.	18	1973 / 31	
8.	16	1984 / 56	
9.	15	1970 / 32	
	15	1992 / 57	

Saves Season:

Rank

1.

2.

3.

4.

7.

9.

Total

20

19

17

16

16

16

15

15

14

14

14

Jess Todd fanned 128 batters in 2007, which is tied for the third-most in a single season. He led the Hogs' squad that set the school record with 565 strikeouts as a team.

# 2012 ARKANSAS BASEBALL MEDIA GUIDE



### **TEAM FIELDING**

Percentage Season: .974 - 1989

**Assists** Game: 24, Auburn - 5/19/94 Season: 728 - 2009

**Putouts** Game: 51, Auburn - 5/19/94 Season: 1740 - 2009

Errors Game: 7, 4x, last vs. La. Tech - 3/20/01 Season: 115 - 1983

Double Plays Game: 4, 17 times; last time at Georgia - 4/22/07 Season: 77 - 1985

**Triple Plays** 

Game: 1, 2B Brett Harrison to SS Jim Ward to 1B Ralph Kraus vs. Texas (1983 SWC Tourn.); 2B Mark Burnett to SS Joe Jester to 1B Rodney Nye vs. Auburn (SEC Tournament) -5/17/98

### **TEAM MISCELLANEOUS**

Longest Game, innings 17 innings, Auburn - 5/19/94

Longest Game, time 5:57, vs Texas A&M (16 inn) - 5/5/89 Most Runs, combined 40, Arkansas 32, Saint Louis 8 - 4/7/10

Most Runners Left on Base 19, vs. Tennessee - 4/20/02

**Most Wins** Season: 51 · 1985, 1987, 1989

Most Losses Season: 30 - 2000

Most Consecutive Wins 18 - 2/7/96-3/5/96

Most Consecutive Losses 8 - 4/21/93-5/1/93; 3/24/00-4/9/00

Most Consecutive SEC Wins 10 - 3/21/99-4/11/99

Most Consecutive SEC Losses 18 - 3/12/00-4/28/00

Most Wins to Start Season 18 -2/7/96-3/5/96

Most SEC Wins 22 - 1999

Most Conference (SEC) Losses 20 - 2000

# **TEAM RECORDS**

### ATTENDANCE

Home Game (Regular Season - tickets sold) 11,462 vs. LSU - 4/9/11 (Regular Season - actual) 11,103 vs. LSU - 4/9/11

Home Series (Regular season - tickets sold) 30,564 vs. LSU (three dates) - 5/4/07 - 5/6/07 (Regular season - actual) 29,931 vs. LSU (three dates) - 5/4/07 - 5/6/07

Home Total Season (Tickets sold) 292,734 (38 dates) - 2010 (Actual) 232,218 (38 dates) - 2010

Home Average Season (Tickets sold) 8,069 (33 dates) - 2007 (Actual) 6,111 (38 dates) - 2010

NCAA Postseason Game 10,027 vs. Florida State - 6/12/04 (NCAA Super Regional at Fayetteville, Ark.)

Attendance: All Games 23,549 vs. Cal St. Fullerton - 6/13/09 (College World Series)



Arkansas has finished in the top five nationally in attendance each of the last seven years, including in 2011 when the Razorbacks ranked third nationally after selling 245,907 (7,932 per game) tickets.

# **INDIVIDUAL RECORDS**

### **INDIVIDUAL BATTING**

#### Games

Season: 68, Haas Pratt, Casey Rowlett - 2004 Career: 246, Danny Hamblin - 2004-07

Batting Average Season: .429, Zack Cox - 2010 Career: .377, Matt Erickson - 1995-97

### At Bats

Game: 9, Scott Pose, Greg D'Alexander vs. Texas A&M - 5/5/89 Season: 269, Rodney Nye - 1999 Career: 940, Danny Hamblin - 2004-07

### Runs

Game: 6, Todd Zacher vs. W. Michigan - 2/28/81; Jeremy Jackson vs. Northeastern (Okla.) State - 4/16/97 Season: 87, Eric Hinske - 1997 Career: 241, Ryan Lundquist - 1996-99

### Hits

Game: 6, Jeff King vs. Houston - 4/14/84; Kenderick Moore vs. Alabama - 5/20/95; Jason McConnell vs. Vanderbilt - 3/16/97; Jeremy Jackson vs. NE (Okla.) State - 4/16/97 Season: 102, Zack Cox, 2010 Career: 288, Ryan Lundquist - 1996-99

### Doubles

Game: 4, Rodney Nye vs. Louisiana Tech - 3/31/98 Season: 28, Jim Kremers - 1987 Career: 68, Ryan Lundquist - 1996-99

### Triples

Game: 2, by many; last by Ryan Fox vs. Georgia - 4/6/03 Season: 12, Troy Eklund - 1989; Johnny Ray - 1979 Career: 20, Ty Bilderback - 1992-95

### Home Runs

Game: 3, Greg Snowden vs. Rice - 1974; Kevin McReynolds vs. TCU - 4/27/80; Scott Epps vs. SMS - 4/30/92; Ryan Lundquist vs. Central Missouri St. - 3/4/97; Rodney Nye at South Carolina - 5/16/99; Danny Hamblin vs. ORU - 4/12/05; Aaron Murphree vs. Siena - 3/7/08; Tim Smalling at Ole Miss - 4/26/08; Brett Eibner vs. Grambling State - 6/4/10 Season: 24, Ryan Lundquist - 1997 Career: 57, Danny Hamblin - 2004-07

### RBI

Game: 9, Ryan Lundquist vs. Central Missouri State - 3/4/97 Season: 82, Jeff King - 1985 Career: 232, Ryan Lundquist - 1996-99

### Walks

Game: 5, Jim Kremers vs. Northwest Missouri State - 3/4/85; Jake Dugger vs. Alabama - 5/5/06 Season: 68, Scott Loseke - 1983 Career: 163, Jake Dugger - 2004-07



Zack Cox holds the UA single-season record in batting average (.429, 2010) and hits (102, 2010).

#### Strikeouts

Game: 5, Ty Bilderback, Jeff Parsons vs. Auburn - 5/19/94 Season: 73, Brian Kirby - 1999 Career: 235, Danny Hamblin - 2004-07

### Stolen Bases

Game: 4, four times; last by Logan Forsythe vs. Ole Miss - 5/19/07 Season: 42, Scott Loseke - 1983 Career: 95, Kenderick Moore - 1992-96

### Total Bases

Game: 15, Ryan Lundquist vs. Central Missouri State - 3/4/97 Season: 190, Ryan Lundquist - 1997 Career: 538, Ryan Lundquist - 1996-99

### Extra-Base Hits

Game: 4, Ralph Kraus vs. TCU - 4/19/85; Kirk Piskor vs. Wis.-Oshkosh - 3/19/90; Greg D'Alexander vs. Indiana St. - 4/1/90; Ryan Lundquist vs. Central Missouri St. - 3/4/97; Rodney Nye vs. La. Tech - 3/31/98; Danny Hamblin at ORU - 4/12/05; Andy Wilkins at Oklahoma - 5/30/09; Brett Eibner vs. Grambling State - 6/4/10 Season: 50, Andy Skeels - 1987 Career: 131, Ryan Lundquist - 1996-99

### Slugging Percentage

Season: .819, Ryan Lundquist - 1997 Career: .694, Jeff King - 1984-86

### Hit By Pitch

Game: 3, Judd Kindle vs. Kansas St. - 3/10/03; Jack Welsh vs. Centenary - 3/1/00, vs. Florida - 3/25/00 Collin Kuhn vs. Georgia - 4/18/10 Season: 25, Collin Kuhn - 2010 Career: 53, Collin Kuhn - 2009-11

#### Sacrifice Hits

Game: 2, by many; last by Dominic Ficociello and Jacob Morris vs. LSU - 4/15/11 Season: 11, Jeff Houck - 1992 Career: 36, Jeff Houck - 1990-93

### **Sacrifice Flies**

Game: 2, 10 times; last by Collin Kuhn at Auburn - 3/20/11 Season: 12, Greg D'Alexander - 1989 Career: 20, Greg D'Alexander - 1987-90

### INDIVIDUAL PITCHING

### Wins

Season: 13, Rich Erwin - 1979; Steve Krueger - 1980 Career: 34, Scott Tabor - 1979-82

### Appearances

Season: 36, Phillip Stidham - 1989, 1991 Career: 105, Phillip Stidham - 1989-91

### **Innings Pitched**

Game: 11.2, Charlie Corbell vs. Rice - 1983 Season: 124.0, Rich Erwin - 1979; Nick Schmidt - 2007 Career: 383.1, Charley Boyce - 2003-06

### Strikeouts

Game: 17, Jess Todd vs. South Carolina (SEC Tournament) - 5/24/07 Season: 155, David Walling - 1999 Career: 345, Nick Schmidt - 2005-07

### Walks

Game: 9, John Cebuhar vs. Missouri - 4/27/88; Steve Parker vs. Rice - 3/15/86 Season: 73, John Cebuhar - 1987 Career: 165, Barry Lunney - 1993-97



ERA Season: 0.95, Phillip Stidham - 1990 Career: 1.62, Phillip Stidham - 1989-91

Saves Season: 12, Tim Deitz - 1985; Phillip Stidham - 1989 Career: 33, Phillip Stidham - 1989-91

Games Started Season: 19, Charley Boyce - 2004; Clint Brannon - 2004 Career: 55, Charley Boyce - 2003-06

Complete Games Season: 11, Steve Krueger - 1979, 1980 Career: 28, Scott Tabor - 1979-82

### **INDIVIDUAL FIELDING**

#### Putouts

Game: 20, Andy Wilkins vs. Washington St. - 5/29/09 Season: 560, Dave Patterson - 1986 Career: 1,301, Danny Hamblin - 2004-07

#### Assists

Game: 10, 2x, last by Bo Bigham vs. Vanderbilt - 3/26/11 Season, infielder: 195, Brett Harrison - 1983 Season, outfielder: 11, Jay Carpenter - 1988 Career: 539, Tim Thomas - 1989-92

#### Errors

Game: 4, Chris Shaddy vs. TCU - 4/27/80 Season: 28, Jason McConnell - 1996 Career: 57, Allen Williams - 1991-94

### INDIVIDUAL MISCELLANEOUS

Longest Hit Streak 30 games, Randy Bobb - 1987

**Consecutive Hits** 10, Craig Gentry - 2005

**Consecutive Steals** 37, Chris Clark - 1994-97

Fewest Strikeouts (min. 200 AB) 6, Keith Longoria (202 AB) - 1982

**Consecutive Strikeouts (start game)** 9, Jess Todd - vs. South Carolina - 5/24/07

Consecutive Batters Retired 20, Tim Deitz vs. Texas A&M -1983; Richie Nye vs. Iowa State - 1996

**Consecutive Scoreless Innings Pitched** 29.0, David Walling - 1998

Fewest Walks (season, min. 30 IP) 5, Jarrett Gardner (93.1 IP - 2003)

Fewest Hits (season, min. 30 IP) 12, Bill Bakewell (31 IP), 1977 Fewest Runs (season, min. 30 IP) 7, Bill Bakewell (31 IP), 1977


Fewest Earned Runs (season, min. 30 IP) 4, Bill Bakewell (31 IP), 1977

Most Defeats (season) 10, Charley Boyce - 2005

Longest Relief Appearance 9.0 IP, Les Lancaster vs. Oral Roberts - 5/9/82

Best Winning Pct. by Pitcher (min. 10 decisions) 1.000, Steve Krueger (13-0) - 1980

# INDIVIDUAL RECORDS



Andy Wilkins set the school record for putouts with 20 in a 10-3 win over Washington State in the 2009 NCAA Norman Regional.



Craig Gentry patrolled the Razorbacks' outfield in 2005 and 2006. He set the Arkansas record for most consecutive hits with 10 in 2005.

# **CAREER BATTING RECORDS**

Years

2004-07

1992-96

2004-07

1990-93

1986-89

1996-99

1998-01

1983-86

1987-90

1986-89

Years

1995-97

1985-86

1984-86

1986-87

1987-88

2009-10

2000-01

1990-91

1996-98

1982-83

Years

2004-07

1992-96

1996-99

2004-07

2002-05

1990-93

1991-94

1998-01

1997-00

2002-05

Years

1996-99

2004-07

1992-96

1996-99

1991-93

GAMES

Danny Hamblin

Jake Dugger

Don Thomas

Brian Kirby

**Ralph Kraus** 

Troy Eklund

Matt Erickson

Dave Patterson

Player

Jeff King

Andy Skeels

Randy Bobb

Jeff Hoefler

Mark Johnson

Ryan Hinske

Scott Loseke

Danny Hamblin

Kenderick Moore

Rvan Lundquist

Jake Dugger

Scott Hode

Jeff Houck

Brian Kirby

Jack Welsh

Player

**Clay Goodwin** 

Ryan Lundquist

Danny Hamblin

Kenderick Moore

HITS

Allen Williams

Player

AT BATS

Zack Cox

Ryan Lundquist

Greg D'Alexander

**BATTING AVERAGE (MIN. 300 AB)** 

Jeff Houck

Kenderick Moore

Player

G

242

234

223

AVG

.377

.372

.355

1. 246

2.

3. 239

4. 236

5.

6. 232

7. 228

8. 226

9. 223

1.

2. .373

3.

4. .358

5. .356

6.

7. .350

8. .349

9. .348

1. 940

2. 880

3. 874

4. 863

5. 776

6. 770

7. 769

8. 766

9. 759

1. 288

2. 284

3. 282

157

10. 150

10. 750

Н

10. .343

AB

RBI				STRIKEOUTS
Player	Years		K	Player
Ryan Lundquist	1996-99	1.	235	Danny Hamblin
Danny Hamblin	2004-07	2.	224	Brian Kirby
Jeff King	1984-86	3.	211	Jake Dugger
Greg D'Alexander	1987-90	4.	168	Ryan Lundquist
Troy Eklund	1986-89	5.	161	Brett Eibner
Eric Hinske	1996-98	6.	151	Ryan Fox
Jim Kremers	1985-88	7.	146	Collin Kuhn
Andy Wilkins	2008-10	8.	138	Jack Welsh
Brian Kirby	1998-01	9.	137	Tim Thomas
Jake Dugger	2004-07	10.	132	Brian Walker
TOTAL BASES				SACRIFICE HITS
Player	Years		SH	Player
Ryan Lundquist	1996-99	1.	36	Jeff Houck
Danny Hamblin	2004-07	2.	22	Scott Hode
Jeff King	1984-86	3.	18	Scott Bridges
Greg D'Alexander	1987-90		18	Tim Thomas
Kenderick Moore	1992-96		18	Don Thomas
Ralph Kraus	1983-86	6.	17	James McCann
Allen Williams	1991-94		17	Allen Williams
Jake Dugger	2004-07	8.	15	Collin Kuhn
Brian Kirby	1998-01		15	Sean Jones
Troy Eklund	1986-89		15	Kirk McConnell
			15	Jeff Parsons
EXTRA-BASE HITS	v			
Player	Years		05	
Ryan Lundquist	1996-99	1	SF	Player Oran D'Alamandar
Danny Hamblin	2004-07	1.	20	Greg D'Alexander
Jeff King	1984-86	2.	18	Jeff King
Brian Kirby	1998-01	3. 4.	16 15	Danny Hamblin Kandariak Maara
Allen Williams	1991-94	4.		Kenderick Moore
Greg D'Alexander	1987-90	•	15	Allen Williams
Ralph Kraus	1983-86	6.	13	Troy Eklund
Troy Eklund	1986-89	•	13 12	Jack Welsh
Eric Hinske Jim Kremers	1996-98	8.		Eric Hinske
JIM Kremers	1985-88		12 12	Kyle Harris Scott Hode
STOLEN BASES			12	
Player	Years			HIT BY PITCH
Kenderick Moore	1992-96		HBP	Player
Scott Bridges	2002-05	1.	53	Collin Kuhn
Allen Williams	1991-94	2.	52	Jack Welsh
Scott Pose	1987-89	3.	48	Ryan Lundquist
Jeff Houck	1990-93	4.	34	Kenderick Moore
Jeff Parsons	1993-95	5.	33	Joe Jester
Scott Loseke	1982-83	6.	32	Brady Toops
o #* 1/ 1	0000 44	-	~~	0 D.11

Years

2004-07

1998-01

2004-07

1996-99

2008-10

2001-03

2009-11

1997-00

1989-92

2005-07

Years

1990-93

2002-05

2002-05

1989-92

1986-89

2009-11

1991-94

2009-11

2007-08

2002-03 1993-95

Years

1987-90

1984-86

2004-07

1992-96

1991-94

1986-89

1997-00

1996-98

1992-94 2002-05

Years

2009-11

1997-00

1996-99

1992-96

1997-99

2002-04

2002-05

2007-08

2004-07

2001-02

Collin Kuhn

Scott Bridges

WALKS

Jack Welsh

Jake Dugger

Tim Thomas

Allen Williams

Danny Hamblin

Jeff Houck

Scott Pose

Andy Wilkins

Jeff Parsons

Jim Kremers

**Ralph Kraus** 

Jeff King

Bubba Carpenter

2004-07 1988-91

1990-93

2008-10

1987-89

1993-95

1985-88

1984-86

1983-86

Player

RBI

173

165

ТΒ

443

400

10. 159

1. 233

2. 219

3. 204

4. 184

5. 180

6. 173

8. 165

1. 538

2. 522

3.

4. 416

5. 400

7. 399

8. 394

9. 388

1. 131

2. 121

3. 110

4. 98

5. 97

7.

8. 93

9.

1. 95

2. 72

3. 71

4. 68

5. 65

6.

7. 57

8. 50

1. 163

2. 156

3. 129

4. 121

6. 120

7. 112

8. 110

9.

10. 104

10. 88

10. 386

EBH

97

96

91

SB

63

50

50

BB

121

106

104

104

Years

1996-99

1995-97

2004-07

1991-94

1998-01

1985-88

•••			
4.	260	Matt Erickson	1995-97
5.	247	Allen Williams	1991-94
6.	245	Ralph Kraus	1983-86
7.	243	Greg D'Alexander	1987-90
8.	242	Jake Dugger	2004-07
9.	237	Jeff King	1984-86
10.	229	Jack Welsh	1997-00
		SINGLES	
	1B	Player	Years
1.	1B 209	Player Kenderick Moore	Years 1992-96
1. 2.		1	
	209	Kenderick Moore	1992-96
2.	209 183	Kenderick Moore Matt Erickson	1992-96 1995-97
2. 3.	209 183 176	Kenderick Moore Matt Erickson Jeff Houck	1992-96 1995-97 1990-93
2. 3. 4.	209 183 176 165	Kenderick Moore Matt Erickson Jeff Houck Jack Welsh	1992-96 1995-97 1990-93 1997-00
2. 3. 4. 5.	209 183 176 165 163	Kenderick Moore Matt Erickson Jeff Houck Jack Welsh Danny Hambliln	1992-96 1995-97 1990-93 1997-00 2004-07
2. 3. 4. 5. 6.	209 183 176 165 163 162	Kenderick Moore Matt Erickson Jeff Houck Jack Welsh Danny Hambliln Jake Dugger	1992-96 1995-97 1990-93 1997-00 2004-07 2004-07

Ryan Lundquist

Allen Williams

	58	Ralph Kraus	1983-86
8.	56	Greg D'Alexander	1987-90
	56	Jeff King	1984-86
10.	55	Eric Hinske	1996-98
	55	John Hennell	1978-81
		TRIPLES	
	3B	Player	Years
1.	20	Ty Bilderback	1992-95
2.	19	Allen Williams	1991-94
3.	18	Norm Roberts	1982-85
4.	17	Troy Eklund	1986-89
	17	Ralph Kraus	1983-86
6.	15	Jason McConnell	1995-97
7.	14	Scott Epps	1989-92
	14	Kevin McReynolds	1979-81
	14	Johnny Ray	1978-79
10.	13	Kenderick Moore	1992-96
	13	Bubba Carpenter	1988-91
	13	John Hennell	1978-81
		HOME RUNS	
	HR	Player	Years
1.	57	Danny Hamblin	2004-07
2.	56	Ryan Lundquist	1996-99
3.	42	Brett Eibner	2008-10
	42	Andy Wilkins	2008-10
	42	Jeff King	1984-86
6.	39	Brian Kirby	1998-01
7.	35	Greg D'Alexander	1987-90
	35	Rodney Nye	1998-99
9.	34	Jake Dugger	2004-07
10.	33	Ryan Fox	2001-03
	33	Kevin McReynolds	1979-81
	SL	JGGING PERCENT	AGE
	SLG	Player	Years
1.	.695	Jeff King	1984-86
2.	.681	Andy Skeels	1986-87
3.			1990-91
	.642	Kevin McReynolds	1986-87
4.	.642 .632		
4. 5.		Kevin McReynolds	1979-81
	.632	Kevin McReynolds Rodney Nye	1979-81 1998-99
5.	.632 .616 .608 .589	Kevin McReynolds Rodney Nye Ryan Lundquist	1979-81 1998-99 1996-99
5. 6.	.632 .616 .608	Kevin McReynolds Rodney Nye Ryan Lundquist Eric Hinske	1979-81 1998-99 1996-99 1996-98
5. 6. 7.	.632 .616 .608 .589	Kevin McReynolds Rodney Nye Ryan Lundquist Eric Hinske Andy Wilkins	1979-81 1998-99 1996-99 1996-98 2008-10
5. 6. 7. 8.	.632 .616 .608 .589 .587	Kevin McReynolds Rodney Nye Ryan Lundquist Eric Hinske Andy Wilkins Norm Roberts	1979-81 1998-99 1996-99 1996-98 2008-10 1982-85
5. 6. 7. 8.	.632 .616 .608 .589 .587 .587	Kevin McReynolds Rodney Nye Ryan Lundquist Eric Hinske Andy Wilkins Norm Roberts Brett Eibner Zack Cox	1979-81 1998-99 1996-99 1996-98 2008-10 1982-85 2008-10
5. 6. 7. 8.	.632 .616 .608 .589 .587 .587	Kevin McReynolds Rodney Nye Ryan Lundquist Eric Hinske Andy Wilkins Norm Roberts Brett Eibner Zack Cox <b>RUNS</b>	1979-81 1998-99 1996-99 1996-98 2008-10 1982-85 2008-10
5. 6. 7. 8.	.632 .616 .608 .589 .587 .587 .586	Kevin McReynolds Rodney Nye Ryan Lundquist Eric Hinske Andy Wilkins Norm Roberts Brett Eibner Zack Cox	1979-81 1998-99 1996-99 1996-98 2008-10 1982-85 2008-10 2009-10
5. 6. 7. 8. 10.	.632 .616 .608 .589 .587 .587 .586 R	Kevin McReynolds Rodney Nye Ryan Lundquist Eric Hinske Andy Wilkins Norm Roberts Brett Eibner Zack Cox <b>RUNS</b> Player	1979-81 1998-99 1996-99 1996-98 2008-10 1982-85 2008-10 2009-10 Years
5. 6. 7. 8. 10.	.632 .616 .608 .589 .587 .587 .586 R 241	Kevin McReynolds Rodney Nye Ryan Lundquist Eric Hinske Andy Wilkins Norm Roberts Brett Eibner Zack Cox <b>RUNS</b> Player Ryan Lundquist	1979-81 1998-99 1996-99 2008-10 1982-85 2008-10 2009-10 Years 1996-99
5. 6. 7. 8. 10. <u>1.</u> 2.	.632 .616 .608 .589 .587 .587 .586 <u>R</u> 241 212	Kevin McReynolds Rodney Nye Ryan Lundquist Eric Hinske Andy Wilkins Norm Roberts Brett Eibner Zack Cox <b>RUNS</b> Player Ryan Lundquist Jack Welsh	1979-81 1998-99 1996-99 2008-10 1982-85 2008-10 2009-10 Years 1996-99 1997-00
5. 6. 7. 8. 10. <u>1.</u> 2. 3.	.632 .616 .608 .589 .587 .587 .586 R 241 212 204	Kevin McReynolds Rodney Nye Ryan Lundquist Eric Hinske Andy Wilkins Norm Roberts Brett Eibner Zack Cox <b>RUNS</b> Player Ryan Lundquist Jack Welsh Kenderick Moore	1979-81 1998-99 1996-99 2008-10 1982-85 2008-10 2009-10 Years 1996-99 1997-00 1992-96
5. 6. 7. 8. 10. <u>1.</u> 2. 3. 5.	.632 .616 .608 .589 .587 .587 .586 <u>R</u> 241 212 204 202	Kevin McReynolds Rodney Nye Ryan Lundquist Eric Hinske Andy Wilkins Norm Roberts Brett Eibner Zack Cox <b>RUNS</b> Player Ryan Lundquist Jack Welsh Kenderick Moore Danny Hamblin	1979-81 1998-99 1996-99 2008-10 1982-85 2008-10 2009-10 2009-10 Years 1996-99 1997-00 1992-96 2004-07
5. 6. 7. 8. 10. 1. 2. 3. 5. 6.	.632 .616 .608 .589 .587 .587 .586 R 241 212 204 202 193	Kevin McReynolds Rodney Nye Ryan Lundquist Eric Hinske Andy Wilkins Norm Roberts Brett Eibner Zack Cox <b>RUNS</b> Player Ryan Lundquist Jack Welsh Kenderick Moore Danny Hamblin Allen Williams	1979-81 1998-99 1996-99 2008-10 1982-85 2008-10 2009-10 2009-10 Years 1996-99 1997-00 1992-96 2004-07 1991-94
5. 6. 7. 8. 10. <u>1.</u> 2. 3. 5. 6. 7.	.632 .616 .608 .589 .587 .587 .586 <u>R</u> 241 212 204 202 193 188	Kevin McReynolds Rodney Nye Ryan Lundquist Eric Hinske Andy Wilkins Norm Roberts Brett Eibner Zack Cox <b>RUNS</b> Player Ryan Lundquist Jack Welsh Kenderick Moore Danny Hamblin Allen Williams Matt Erickson	1979-81 1998-99 1996-98 2008-10 1982-85 2008-10 2009-10 2009-10 Years 1996-99 1997-00 1992-96 2004-07 1991-94 1995-97
5. 6. 7. 8. 10. <u>1.</u> 2. 3. 5. 6. 7.	.632 .616 .608 .589 .587 .587 .586 <u>R</u> 241 212 204 202 193 188 182	Kevin McReynolds Rodney Nye Ryan Lundquist Eric Hinske Andy Wilkins Norm Roberts Brett Eibner Zack Cox <b>RUNS</b> Player Ryan Lundquist Jack Welsh Kenderick Moore Danny Hamblin Allen Williams Matt Erickson Jake Dugger Troy Eklund Eric Hinske	1979-81 1998-99 1996-98 2008-10 1982-85 2008-10 2009-10 2009-10 <u>Years</u> 1996-99 1997-00 1992-96 2004-07 1991-94 1995-97 2004-07 1986-89 1996-98
5. 6. 7. 8. 10. <u>1.</u> 2. 3. 5. 6. 7. 8.	.632 .616 .608 .589 .587 .587 .586 <u>R</u> 241 212 204 202 193 188 182 182	Kevin McReynolds Rodney Nye Ryan Lundquist Eric Hinske Andy Wilkins Norm Roberts Brett Eibner Zack Cox <b>RUNS</b> Player Ryan Lundquist Jack Welsh Kenderick Moore Danny Hamblin Allen Williams Matt Erickson Jake Dugger Troy Eklund	1979-81 1998-99 1996-98 2008-10 1982-85 2008-10 2009-10 2009-10 Years 1996-99 1997-00 1992-96 2004-07 1991-94 1995-97 2004-07 1986-89

DOUBLES

Ryan Lundquist

Matt Erickson

Danny Hamblin

Allen Williams

Brian Kirby

Jim Kremers

Player

2B

62

58

58

1. 68

2.

3. 61

4. 60

5.

	1991-94		17	Allen Williams
	2004-07	8.	15	Collin Kuhn
	1998-01		15	Sean Jones
	1986-89		15	Kirk McConnell
			15	Jeff Parsons
HITS				
	Years			SACRIFICE FLIES
t	1996-99		SF	Player
	2004-07	1.	20	Greg D'Alexander
	1984-86	2.	18	Jeff King
	1998-01	3.	16	Danny Hamblin
	1991-94	4.	15	Kenderick Moore
ler	1987-90		15	Allen Williams
	1983-86	6.	13	Troy Eklund
	1986-89		13	Jack Welsh
	1996-98	8.	12	Eric Hinske
	1985-88		12	Kyle Harris
			12	Scott Hode
SES				
	Years			HIT BY PITCH
re	1992-96		HBP	Player
	2002-05	1.	53	Collin Kuhn
	1991-94	2.	52	Jack Welsh
	1987-89	3.	48	Ryan Lundquist
	1990-93	4.	34	Kenderick Moore
	1993-95	5.	33	Joe Jester
			00	000 003101
	1982-83	6.	32	Brady Toops
	1982-83 2009-11	6. 7.		Brady Toops Scott Bridges
			32	Brady Toops
	2009-11		32 29	Brady Toops Scott Bridges
	2009-11 2002-05	7.	32 29 29	Brady Toops Scott Bridges Casey Coon
	2009-11 2002-05	7. 9.	32 29 29 28	Brady Toops Scott Bridges Casey Coon Jake Dugger
	2009-11 2002-05 1997-00 Years	7. 9.	32 29 29 28	Brady Toops Scott Bridges Casey Coon Jake Dugger
	2009-11 2002-05 1997-00	7. 9.	32 29 29 28	Brady Toops Scott Bridges Casey Coon Jake Dugger
	2009-11 2002-05 1997-00 Years	7. 9.	32 29 29 28	Brady Toops Scott Bridges Casey Coon Jake Dugger
	2009-11 2002-05 1997-00 Years 2004-07	7. 9.	32 29 29 28	Brady Toops Scott Bridges Casey Coon Jake Dugger



# **SEASON BATTING RECORDS**

		GAMES PLAYED				DOUBLES	
-	GP	Player	Year	_	2B	Player	Year
1.	68 68	Haas Pratt	2004	1. 2.	28 27	Jim Kremers Eric Hinske	1987
3.	67	Casey Rowlett Jake Dugger	2004 2004	Ζ.	27	Matt Erickson	1998 1997
0.	67	Jim Kremers	1987		27	Ralph Kraus	1986
	67	Andy Skeels	1987	5.	26	Jeff King	1985
	67	Kelly Zane	1987	6.	25	Andrew Wishy	2003
7.	66	Greg D'Alexander	1989		25	Andy Skeels	1987
	66	Troy Eklund	1989	8.	24	Matt Erickson	1996
10.	66 65	Scott Pose Andy Wilkins	1989 2009		24	Rodney Nye	1998
10.	65 65	Jeff King	1985		24	Kelly Zane	1987
	65	Scott Loseke	1983			TRIPLES	
	65	Mike Robinson	1983		3B	Player	Year
				1.	12	Troy Eklund	1989
В		IG AVERAGE (MIN. 9			12	Johnny Ray	1979
		Player	Year	3.	9	Bob Hughes	1994
1. 2.	.429 .425	Zack Cox Jeremy Jackson	2010 1997	4.	8	Kirk McConnell	2002
2. 3.	.423		1969		8 8	Jeremy Jackson Scott Loseke	1997 1983
4.	.398	/	1997		8	Kevin McReynolds	1983
5.	.397	Ryan Lundquist	1997		8	Stan Ley	1971
	.397	•	1986		8	David Marshall	1971
7.	.393	Jim Kremers	1987	10.	7	Jason McConnell	1996
8.	.391	Matt Erickson Greg D'Alexander	1996		7	Ty Bilderback	1994
9.	.387 .387	Dave Patterson	1990 1986		7	Andy Skeels	1987
	.307	Dave Falleison	1900		7	Ralph Kraus	1986
		AT BATS			7 7	Norm Roberts Chris Shaddy	1985 1981
	AB	Player	Year		,	Gillis Gliauuy	1301
1.	269	Rodney Nye	1999			HOME RUNS	
2.	263	Joe Jester	1999		HR	Player	Year
3. 4.	262 259	Ryan Lundquist Collin Kuhn	1999	1.	24	Ryan Lundquist	1997
4. 5.	259 258	Haas Pratt	2010 2004	2.	22	Brett Eibner	2010
5. 6.	255	Jason McConnell	1996		22	Danny Hamblin	2007
7.	254	Jeff King	1985	4. 5.	20 19	Rodney Nye Andy Wilkins	1999 2009
8.	253	Danny Hamblin	2004	5.	19	Ryan Fox	2009
9.	252	Kenderick Moore	1995	7.	18	Andy Skeels	1987
10.	251	Jason McConnell	1997	8.	17	, Danny Hamblin	2006
	251	Jack Welsh	1999		17	Michael Conner	2002
		HITS			17	Eric Hinske	1997
	н	Player	Year		17	Jeff King	1986
1.	102	Zack Cox	2010		17 17	Jeff King Kevin McReynolds	1985
2.	97	Matt Erickson	1996		17	Kevili Nicheyilolus	1980
3.	94	Matt Erickson	1997		SLL	IGGING PERCENTA	GE
	94 04	Jeremy Jackson	1997			(MIN. 150 AB)	
6.	94 93	Jim Kremers Jeff King	1987 1985		SLG	Player	Year
0. 7.	93 92	Ryan Lundquist	1985	1.	.819		1997
8.	91	Andy Skeels	1987	2.	.802	•	1986
	91	Ralph Kraus	1986	3.	.763		1987
	91	Dave Patterson	1986	4. 5.	.734 .723		1986 1980
		011-01-50		э. 6.	.723		2010
	10	SINGLES	v	0. 7.	.701		1997
1	1B 78	Player Zack Cox	Year 2010		.701	,	1985
1. 2.	78 68	Zack Lox Matt Erickson	2010 1996	9.	.689	Greg D'Alexander	1990
2. 3.	67	Tom Pagnozzi	1983	10.	.685	Norm Roberts	1985
4.	66	Scott Pose	1989			PULLO	
	66	Dave Patterson	1986		Б	RUNS	V
	66	Dave Patterson	1985	1.	R 97	Player Eric Hinske	Year
7.	64	Jason McConnell	1996	1. 2.	87 86	Eric Hinske Matt Erickson	1997 1997
8.	60 60	Casey Rowlett	2004	2. 3.	83	Ryan Lundquist	1997
	60 60	Matt Erickson Kenderick Moore	1997 1995	4.	78	Jason McConnell	1996
	60 60	Kinderick Moore Kirk Piskor	1995	5.	76	Joe Jester	1999
	60	Greg D'Alexander	1989	6.	72	Dave Patterson	1986
		•					

71	Jason McConnell	1997	5.	53	Mark Burnett	1999
71	Scott Loseke	1983	6.	50	Jake Dugger	2004
70	Andy Skeels	1987	7.	49	Chase Leavitt	2009
69	Matt Erickson	1996	8.	48	Andy Wilkins	2009
69	Mark Johnson	1991		48	Tim Thomas	1992
69	Kelly Zane	1987	10.	46	Logan Forsythe	2008
וחח	RBI	Veer		v		Veer
RBI 82	Player Jeff King	Year 1985	1.	K 73	Player Brian Kirby	Year 1999
78	Ryan Lundquist	1903	2.	69	Danny Hamblin	2007
78	Rodney Nye	1999	3.	65	Zack Cox	2009
76	Eric Hinske	1997	4.	62	Danny Hamblin	2006
76	Jim Kremers	1987	5.	61	Brian Kirby	2000
76	Andy Skeels	1987		61	Tim Smalling	2008
72	Jeremy Jackson	1997	7.	60	Brett Eibner	2009
71	Brett Eibner	2010		60	Danny Hamblin	2004
71	Casey Coon	2007	9.	56	Jake Dugger	2007
71	Eric Hinske	1998		56	Michael Conner	2002
	TOTAL BASES				SACRIFICE HITS	
ΤВ	Player	Year		SH	Player	Year
190	Ryan Lundquist	1997	1.	11	Jeff Houck	1992
184	Andy Skeels	1987	2.	10	Jeff Houck	1993
178	Jeff King	1985		10	Ron Moore	1987
168	Ralph Kraus	1986	4.	9	Brady Toops	2004
167	Rodney Nye	1999		9	Matt Erickson	1995
161	Collin Kuhn	2010		9	David Williams	1971
159	Kevin McReynolds	1980	7.	8	Matt Reynolds	2011
158	Jim Kremers	1987		8	Collin Kuhn	2009
155	Brett Eibner	2010		8	Kenderick Moore	1995
155	Eric Hinske	1997		8	Jeff Parsons	1994
155	Jeremy Jackson	1997		8 8	Jeff Houck Tim Thomas	1991
	EXTRA-BASE HITS			о 8	Don Thomas	1990 1988
EBH	Player	Year		8	Dan Lambeth	1982
50	Andy Skeels	1987		U	Buil Lumboth	1002
48	Ryan Lundquist	1997			SACRIFICE FLIES	
					-	
47	Jeff King	1985		SF	Player	Year
47 46		1985 1986	1.	SF 12	Player Greg D'Alexander	Year 1989
46 42	Jeff King Ralph Kraus Jim Kremers	1986 1987	2.	12 9	Greg D'Alexander Eric Hinske	1989 1997
46 42 42	Jeff King Ralph Kraus Jim Kremers Jeff King	1986 1987 1986	2. 3.	12 9 8	Greg D'Alexander Eric Hinske Jack Welsh	1989 1997 1999
46 42 42 39	Jeff King Ralph Kraus Jim Kremers Jeff King Brett Eibner	1986 1987 1986 2010	2.	12 9 8 7	Greg D'Alexander Eric Hinske Jack Welsh Scott Hode	1989 1997 1999 2004
46 42 42 39 39	Jeff King Ralph Kraus Jim Kremers Jeff King Brett Eibner Rodney Nye	1986 1987 1986 2010 1998	2. 3.	12 9 8 7 7	Greg D'Alexander Eric Hinske Jack Welsh Scott Hode Allen Williams	1989 1997 1999 2004 1994
46 42 42 39 39 39	Jeff King Ralph Kraus Jim Kremers Jeff King Brett Eibner Rodney Nye Rodney Nye	1986 1987 1986 2010 1998 1999	2. 3.	12 9 8 7 7 7	Greg D'Alexander Eric Hinske Jack Welsh Scott Hode Allen Williams Kyle Harris	1989 1997 1999 2004 1994 1992
46 42 39 39 39 39 38	Jeff King Ralph Kraus Jim Kremers Jeff King Brett Eibner Rodney Nye Rodney Nye Collin Kuhn	1986 1987 1986 2010 1998 1999 2010	2. 3.	12 9 8 7 7 7 7 7	Greg D'Alexander Eric Hinske Jack Welsh Scott Hode Allen Williams Kyle Harris Jeff King	1989 1997 1999 2004 1994 1992 1986
46 42 42 39 39 39	Jeff King Ralph Kraus Jim Kremers Jeff King Brett Eibner Rodney Nye Rodney Nye	1986 1987 1986 2010 1998 1999	2. 3.	12 9 8 7 7 7	Greg D'Alexander Eric Hinske Jack Welsh Scott Hode Allen Williams Kyle Harris	1989 1997 1999 2004 1994 1992 1986 1985
46 42 39 39 39 39 38	Jeff King Ralph Kraus Jim Kremers Jeff King Brett Eibner Rodney Nye Rodney Nye Collin Kuhn	1986 1987 1986 2010 1998 1999 2010	2. 3.	12 9 8 7 7 7 7 7 7	Greg D'Alexander Eric Hinske Jack Welsh Scott Hode Allen Williams Kyle Harris Jeff King Doyle Wilson	1989 1997 1999 2004 1994 1992 1986
46 42 39 39 39 39 38 38 38 SB	Jeff King Ralph Kraus Jim Kremers Jeff King Brett Eibner Rodney Nye Rodney Nye Collin Kuhn Eric Hinske <b>STOLEN BASES</b> Player	1986 1987 1986 2010 1998 1999 2010 1998 Year	2. 3.	12 9 8 7 7 7 7 7 7	Greg D'Alexander Eric Hinske Jack Welsh Scott Hode Allen Williams Kyle Harris Jeff King Doyle Wilson Kevin McReynolds HIT BY PITCH	1989 1997 1999 2004 1994 1992 1986 1985 1979
46 42 39 39 39 38 38 38 38 SB 42	Jeff King Ralph Kraus Jim Kremers Jeff King Brett Eibner Rodney Nye Rodney Nye Collin Kuhn Eric Hinske <b>STOLEN BASES</b> Player Scott Loseke	1986 1987 1986 2010 1998 2010 1998 <u>Year</u> 1983	2. 3. 4.	12 9 8 7 7 7 7 7 7 7 8 HBP	Greg D'Alexander Eric Hinske Jack Welsh Scott Hode Allen Williams Kyle Harris Jeff King Doyle Wilson Kevin McReynolds HIT BY PITCH Player	1989 1997 1999 2004 1994 1992 1986 1985 1979 Year
46 42 39 39 38 38 38 38 SB 42 35	Jeff King Ralph Kraus Jim Kremers Jeff King Brett Eibner Rodney Nye Rodney Nye Collin Kuhn Eric Hinske <b>STOLEN BASES</b> Player Scott Loseke Gary Jones	1986 1987 1986 2010 1998 1999 2010 1998 <u>Year</u> 1983 1982	2. 3. 4. 1.	12 9 8 7 7 7 7 7 7 7 8 HBP 25	Greg D'Alexander Eric Hinske Jack Welsh Scott Hode Allen Williams Kyle Harris Jeff King Doyle Wilson Kevin McReynolds HIT BY PITCH Player Collin Kuhn	1989 1997 1999 2004 1994 1992 1986 1985 1979 <u>Year</u> 2010
46 42 39 39 38 38 38 38 38 38 38 38 38 35 35	Jeff King Ralph Kraus Jim Kremers Jeff King Brett Eibner Rodney Nye Collin Kuhn Eric Hinske STOLEN BASES Player Scott Loseke Gary Jones Joe Jester	1986 1987 1986 2010 1998 1999 2010 1998 <u>Year</u> 1983 1982 1999	2. 3. 4. <u>1.</u> 2.	12 9 8 7 7 7 7 7 7 7 8 HBP 25 22	Greg D'Alexander Eric Hinske Jack Welsh Scott Hode Allen Williams Kyle Harris Jeff King Doyle Wilson Kevin McReynolds HIT BY PITCH Player Collin Kuhn Joe Jester	1989 1997 1999 2004 1994 1992 1986 1985 1979 Year 2010 1999
46 42 39 39 39 38 38 38 38 38 38 38 35 35 32	Jeff King Ralph Kraus Jim Kremers Jeff King Brett Eibner Rodney Nye Collin Kuhn Eric Hinske STOLEN BASES Player Scott Loseke Gary Jones Joe Jester Jeff Parsons	1986 1987 1986 2010 1998 2010 1998 2010 1998 <u>Year</u> 1983 1982 1999 1995	2. 3. 4. 1. 2. 3.	12 9 8 7 7 7 7 7 7 7 7 7 8 HBP 25 22 21	Greg D'Alexander Eric Hinske Jack Welsh Scott Hode Allen Williams Kyle Harris Jeff King Doyle Wilson Kevin McReynolds HIT BY PITCH Player Collin Kuhn Joe Jester Casey Coon	1989 1997 1999 2004 1994 1992 1986 1985 1979 Year 2010 1999 2007
46 42 39 39 38 38 38 38 58 42 35 35 32 29	Jeff King Ralph Kraus Jim Kremers Jeff King Brett Eibner Rodney Nye Collin Kuhn Eric Hinske STOLEN BASES Player Scott Loseke Gary Jones Joe Jester Jeff Parsons Kenderick Moore	1986 1987 1986 2010 1998 2010 1998 2010 1998 1998 1983 1982 1999 1995 1996	2. 3. 4. <u>1.</u> 2.	12 9 8 7 7 7 7 7 7 7 7 7 8 HBP 25 22 21 18	Greg D'Alexander Eric Hinske Jack Welsh Scott Hode Allen Williams Kyle Harris Jeff King Doyle Wilson Kevin McReynolds HIT BY PITCH Player Collin Kuhn Joe Jester Casey Coon Michael Conner	1989 1997 1999 2004 1994 1992 1986 1985 1979 Year 2010 1999 2007 2002
46 42 39 39 39 38 38 38 38 55 32 29 29	Jeff King Ralph Kraus Jim Kremers Jeff King Brett Eibner Rodney Nye Collin Kuhn Eric Hinske STOLEN BASES Player Scott Loseke Gary Jones Joe Jester Jeff Parsons Kenderick Moore Allen Williams	1986 1987 1986 2010 1998 2010 1998 2010 1998 1998 1983 1982 1999 1995 1996 1992	2. 3. 4. 1. 2. 3. 4.	12 9 8 7 7 7 7 7 7 7 7 7 7 7 7 7 7 25 22 21 18 18	Greg D'Alexander Eric Hinske Jack Welsh Scott Hode Allen Williams Kyle Harris Jeff King Doyle Wilson Kevin McReynolds HIT BY PITCH Player Collin Kuhn Joe Jester Casey Coon Michael Conner Jack Welsh	1989 1997 1999 2004 1994 1992 1986 1985 1979 2007 2002 2000
46 42 39 39 38 38 38 38 58 42 35 35 32 29	Jeff King Ralph Kraus Jim Kremers Jeff King Brett Eibner Rodney Nye Collin Kuhn Eric Hinske STOLEN BASES Player Scott Loseke Gary Jones Joe Jester Jeff Parsons Kenderick Moore	1986 1987 1986 2010 1998 2010 1998 2010 1998 1998 1983 1982 1999 1995 1996 1992 1995	2. 3. 4. 1. 2. 3. 4. 6.	12 9 8 7 7 7 7 7 7 7 7 7 7 7 7 7 7 25 22 21 18 18 18	Greg D'Alexander Eric Hinske Jack Welsh Scott Hode Allen Williams Kyle Harris Jeff King Doyle Wilson Kevin McReynolds HIT BY PITCH Player Collin Kuhn Joe Jester Casey Coon Michael Conner	1989 1997 1999 2004 1994 1992 1986 1985 1979 2007 2002 2000 2004
46 42 39 39 39 38 38 38 38 42 35 32 29 29 28	Jeff King Ralph Kraus Jim Kremers Jeff King Brett Eibner Rodney Nye Collin Kuhn Eric Hinske STOLEN BASES Player Scott Loseke Gary Jones Joe Jester Jeff Parsons Kenderick Moore Allen Williams Ty Bilderback	1986 1987 1986 2010 1998 2010 1998 2010 1998 1998 1983 1982 1999 1995 1996 1992	2. 3. 4. 1. 2. 3. 4.	12 9 8 7 7 7 7 7 7 7 7 7 7 7 7 7 7 25 22 21 18 18	Greg D'Alexander Eric Hinske Jack Welsh Scott Hode Allen Williams Kyle Harris Jeff King Doyle Wilson Kevin McReynolds HIT BY PITCH Player Collin Kuhn Joe Jester Casey Coon Michael Conner Jack Welsh Brady Toops	1989 1997 1999 2004 1994 1992 1986 1985 1979 2007 2002 2000
46 42 39 39 39 38 38 38 38 42 35 32 29 29 28 28 28	Jeff King Ralph Kraus Jim Kremers Jeff King Brett Eibner Rodney Nye Collin Kuhn Eric Hinske STOLEN BASES Player Scott Loseke Gary Jones Joe Jester Jeff Parsons Kenderick Moore Allen Williams Ty Bilderback Scott Pose	1986 1987 1986 2010 1998 2010 1998 2010 1998 1998 1998 1995 1996 1995 1995 1995 1989	2. 3. 4. 1. 2. 3. 4. 6.	12 9 8 7 7 7 7 7 7 7 7 7 7 7 7 7 7 8 8 8 18 18 17 16	Greg D'Alexander Eric Hinske Jack Welsh Scott Hode Allen Williams Kyle Harris Jeff King Doyle Wilson Kevin McReynolds HIT BY PITCH Player Collin Kuhn Joe Jester Casey Coon Michael Conner Jack Welsh Brady Toops Collin Kuhn	1989 1997 1999 2004 1994 1992 1986 1985 1979 2007 2002 2000 2004 2011
46 42 39 39 38 38 38 38 42 35 32 29 29 28 28 28 27	Jeff King Ralph Kraus Jim Kremers Jeff King Brett Eibner Rodney Nye Collin Kuhn Eric Hinske STOLEN BASES Player Scott Loseke Gary Jones Joe Jester Jeff Parsons Kenderick Moore Allen Williams Ty Bilderback Scott Pose Jim Ward	1986 1987 1986 2010 1998 2010 1998 2010 1998 1998 1998 1995 1995 1995 1995 1989 1984	2. 3. 4. 1. 2. 3. 4. 6. 7.	12 9 8 7 7 7 7 7 7 7 7 7 7 7 7 7 7 7 7 7 25 22 21 18 18 17 16 16	Greg D'Alexander Eric Hinske Jack Welsh Scott Hode Allen Williams Kyle Harris Jeff King Doyle Wilson Kevin McReynolds HIT BY PITCH Player Collin Kuhn Joe Jester Casey Coon Michael Conner Jack Welsh Brady Toops Collin Kuhn Jack Welsh	1989 1997 1999 2004 1994 1992 1986 1985 1979 2007 2002 2000 2004 2011 1998
46 42 39 39 38 38 38 38 42 35 32 29 29 28 28 28 27 26	Jeff King Ralph Kraus Jim Kremers Jeff King Brett Eibner Rodney Nye Collin Kuhn Eric Hinske STOLEN BASES Player Scott Loseke Gary Jones Joe Jester Jeff Parsons Kenderick Moore Allen Williams Ty Bilderback Scott Pose Jim Ward Kenderick Moore	1986 1987 1986 2010 1998 2010 1998 2010 1998 1998 1998 1995 1995 1995 1995 1995	2. 3. 4. 1. 2. 3. 4. 6. 7.	12 9 8 7 7 7 7 7 7 7 7 7 7 7 7 7 7 7 7 7 7	Greg D'Alexander Eric Hinske Jack Welsh Scott Hode Allen Williams Kyle Harris Jeff King Doyle Wilson Kevin McReynolds HIT BY PITCH Player Collin Kuhn Joe Jester Casey Coon Michael Conner Jack Welsh Brady Toops Collin Kuhn Jack Welsh Ryan Fox	1989 1997 1999 2004 1994 1992 1986 1985 1979 2007 2002 2000 2004 2011 1998 2003
46 42 39 39 38 38 38 38 42 35 32 29 29 28 28 28 27 26 26	Jeff King Ralph Kraus Jim Kremers Jeff King Brett Eibner Rodney Nye Rodney Nye Collin Kuhn Eric Hinske <b>STOLEN BASES</b> Player Scott Loseke Gary Jones Joe Jester Jeff Parsons Kenderick Moore Allen Williams Ty Bilderback Scott Pose Jim Ward Kenderick Moore Mark Johnson Dan Campbell	1986 1987 1986 2010 1998 2010 1998 2010 1998 1998 1998 1995 1995 1995 1995 1995	2. 3. 4. 1. 2. 3. 4. 6. 7.	12 9 8 7 7 7 7 7 7 7 7 7 7 7 7 7 7 7 7 7 7	Greg D'Alexander Eric Hinske Jack Welsh Scott Hode Allen Williams Kyle Harris Jeff King Doyle Wilson Kevin McReynolds HIT BY PITCH Player Collin Kuhn Joe Jester Casey Coon Michael Conner Jack Welsh Brady Toops Collin Kuhn Jack Welsh Ryan Fox	1989 1997 1999 2004 1994 1992 1986 1985 1979 2007 2002 2000 2004 2011 1998 2003
46 42 39 39 38 38 38 38 38 42 35 32 29 29 28 28 29 28 28 27 26 26 26	Jeff King Ralph Kraus Jim Kremers Jeff King Brett Eibner Rodney Nye Rodney Nye Collin Kuhn Eric Hinske STOLEN BASES Player Scott Loseke Gary Jones Joe Jester Jeff Parsons Kenderick Moore Allen Williams Ty Bilderback Scott Pose Jim Ward Kenderick Moore Mark Johnson Dan Campbell WALKS	1986 1987 1986 2010 1998 1999 2010 1998 1998 1998 1995 1996 1995 1995 1995 1995 1995 1989 1984 1995 1984	2. 3. 4. 1. 2. 3. 4. 6. 7.	12 9 8 7 7 7 7 7 7 7 7 7 7 7 7 7 7 7 7 7 7	Greg D'Alexander Eric Hinske Jack Welsh Scott Hode Allen Williams Kyle Harris Jeff King Doyle Wilson Kevin McReynolds HIT BY PITCH Player Collin Kuhn Joe Jester Casey Coon Michael Conner Jack Welsh Brady Toops Collin Kuhn Jack Welsh Ryan Fox	1989 1997 1999 2004 1994 1992 1986 1985 1979 2007 2002 2000 2004 2011 1998 2003
46 42 39 39 38 38 38 38 38 42 35 32 29 29 28 28 29 28 28 27 26 26 26 26 26 BB	Jeff King Ralph Kraus Jim Kremers Jeff King Brett Eibner Rodney Nye Rodney Nye Collin Kuhn Eric Hinske STOLEN BASES Player Scott Loseke Gary Jones Joe Jester Jeff Parsons Kenderick Moore Allen Williams Ty Bilderback Scott Pose Jim Ward Kenderick Moore Mark Johnson Dan Campbell WALKS Player	1986 1987 1986 2010 1998 1999 2010 1998 1998 1998 1995 1996 1995 1995 1995 1995 1995 1995	2. 3. 4. 1. 2. 3. 4. 6. 7.	12 9 8 7 7 7 7 7 7 7 7 7 7 7 7 7 7 7 7 7 7	Greg D'Alexander Eric Hinske Jack Welsh Scott Hode Allen Williams Kyle Harris Jeff King Doyle Wilson Kevin McReynolds HIT BY PITCH Player Collin Kuhn Joe Jester Casey Coon Michael Conner Jack Welsh Brady Toops Collin Kuhn Jack Welsh Ryan Fox	1989 1997 1999 2004 1994 1992 1986 1985 1979 2007 2002 2000 2004 2011 1998 2003
46 42 39 39 38 38 38 38 38 42 35 32 29 29 28 28 28 28 27 26 26 26 26 26 26 8 B 8 68	Jeff King Ralph Kraus Jim Kremers Jeff King Brett Eibner Rodney Nye Rodney Nye Collin Kuhn Eric Hinske STOLEN BASES Player Scott Loseke Gary Jones Joe Jester Jeff Parsons Kenderick Moore Allen Williams Ty Bilderback Scott Pose Jim Ward Kenderick Moore Mark Johnson Dan Campbell WALKS Player Scott Loseke	1986 1987 1986 2010 1998 2010 1998 2010 1998 1998 1982 1999 1995 1995 1995 1995 1989 1989 1989	2. 3. 4. 1. 2. 3. 4. 6. 7.	12 9 8 7 7 7 7 7 7 7 7 7 7 7 7 7 7 7 7 7 7	Greg D'Alexander Eric Hinske Jack Welsh Scott Hode Allen Williams Kyle Harris Jeff King Doyle Wilson Kevin McReynolds HIT BY PITCH Player Collin Kuhn Joe Jester Casey Coon Michael Conner Jack Welsh Brady Toops Collin Kuhn Jack Welsh Ryan Fox	1989 1997 1999 2004 1994 1992 1986 1985 1979 2007 2002 2000 2004 2011 1998 2003
46 42 39 39 38 38 38 38 38 42 35 32 29 29 28 28 29 28 28 27 26 26 26 26 26 BB	Jeff King Ralph Kraus Jim Kremers Jeff King Brett Eibner Rodney Nye Rodney Nye Collin Kuhn Eric Hinske STOLEN BASES Player Scott Loseke Gary Jones Joe Jester Jeff Parsons Kenderick Moore Allen Williams Ty Bilderback Scott Pose Jim Ward Kenderick Moore Mark Johnson Dan Campbell WALKS Player	1986 1987 1986 2010 1998 1999 2010 1998 1998 1998 1995 1996 1995 1995 1995 1995 1995 1995	2. 3. 4. 1. 2. 3. 4. 6. 7.	12 9 8 7 7 7 7 7 7 7 7 7 7 7 7 7 7 7 7 7 7	Greg D'Alexander Eric Hinske Jack Welsh Scott Hode Allen Williams Kyle Harris Jeff King Doyle Wilson Kevin McReynolds HIT BY PITCH Player Collin Kuhn Joe Jester Casey Coon Michael Conner Jack Welsh Brady Toops Collin Kuhn Jack Welsh Ryan Fox	1989 1997 1999 2004 1994 1992 1986 1985 1979 2007 2002 2000 2004 2011 1998 2003

1. 68

2. 58

3. 57

4. 54

7. 71 71

1. 82

2. 78 78

7. 72 71 8.

1.

2. 3.

4.

5.

6.

7. 8.

9.

1. 50

2. 48

3. 47

4. 46 42 5.

42 39 7.

29 28 7.

Tim Thomas

1990

1. 42

2. 35 35

4. 32 29 5.

# **CAREER PITCHING RECORDS**



		APPEARANCES	6		ES		
	APP	Player	Years		CG	Player	Years
1.	105	Phillip Stidham	1989-91	1.	28	Scott Tabor	1979-82
2.	87	Charley Boyce	2003-06	2.	22	Steve Krueger	1979-80
3.	82	Rob Quarnstrom	1995-98	3.	18	Terry Verhage	1968-71
4.	78	Josh Merryman	2000-03	4.	16	Kevin Campbell	1984-86
5.	71	Wes McCrotty	1998-01	5.	15	Matt Carnes	1995-97
6.	68	Mike Bolsinger	2008-10	6.	14	Rich Erwin	1976-79
7.	64	Les Lancaster	1982-84		14	Mark McClain	1976-77
8.	63	Stephen Richards	2007-09		14	Larry Paulsen	1970-73
	63	Ryan Whitaker	1991-93	9.	13	Charlie Corbell	1982-83
10.	62	Bobby Edwards	1987-88	10.	10	Brian Cook	1990-93
					10	Warren Hemm	1975-76
		VICTORIES					
	Wins	Player	Years			GAMES STARTE	D
1.	34	Scott Tabor	1979-82		GS	Player	Years
2.	30	Charley Boyce	2003-06	1.	55	Charley Boyce	2003-06
3.	28	Nick Schmidt	2005-07	2.	52	Nick Schmidt	2005-07
4.	26	Dennis Fletcher	1986-89	3.	46	Scott Tabor	1979-82
5.	25	Brian Cook	1990-93		46	Kevin Campbell	1984-86
6.	24	Matt Carnes	1995-97	5.	44	Dennis Fletcher	1986-89
7.	23	Doug Bennett	1989-91	6.	43	Charlie Isaacson	1999-02
	23	Kevin Campbell	1984-86	7.	42	Barry Lunney	1993-97
	23	Steve Krueger	1979-80		42	Brent Birch	1990-93
	23	Rich Erwin	1976-79		42	Brian Cook	1990-93
				10.	39	Matt Carnes	1995-97
		SAVES					
	Saves	Player	Years			INNINGS PITCHI	ED
1.	33	Phillip Stidham	1989-91		IP	Player	Years
2.	15	Bill Bakewell	1977-79	1.	383.1	Charley Boyce	2003-06
3.	14	Tim Deitz	1983-85	2.	368	Scott Tabor	1979-82
4.	13	Stephen Richards	2007-09	3.	340.1	Nick Schmidt	2005-07
	13	Les Lancaster	1982-84	4.	306	Matt Carnes	1995-97
6.	12	Tim Peters	1986-87	5.	301.2	Kevin Campbell	1984-86
7.	10	DJ Baxendale	2010-Pres.	6.	278.0	Charlie Isaacson	1999-02
	10	Jay Sawatski	2003-04	7.	272.2	Brent Birch	1990-93
9.	9	Devin Collis	2005-06	8.	265	Rich Erwin	1976-79
	9	Lance Franks	1996-97	9.	261.2	Ray Harris	1985-88
	9	Jason Stephens	1996	10.	260	, Brian Cook	1990-93
		•					

		STRIKEOUTS				ERA (MIN. 100	IP)
	Κ	Player	Years		ERA	Player	Years
1.	345	Nick Schmidt	2005-07	1.	1.62	Phillip Stidham	1989-91
2.	301	Matt Carnes	1995-97	2.	1.66	Steve Krueger	1979-80
3.	283	David Walling	1998-99	3.	2.17	Tim Lollar	1977-78
4.	261	Scott Tabor	1979-82	4.	2.35	David Rhodes	1977-78
5.	229	Charley Boyce	2003-06	5.	2.41	DJ Baxendale	2010-Pres.
6.	225	Gerald Hannahs	1971-74	6.	2.67	Scott Tabor	1979-82
7.	223	Mike Oquist	1987-89	7.	2.77	Dan Brown	1990-91
8.	219	Charlie Isaacson	1999-02	8.	2.82	Mark McClain	1976-77
9.	216	Rob Quarnstrom	1995-98	9.	2.83	Nick Schmidt	2005-07
10.	202	Dennis Fletcher	1986-89	10.	2.89	<b>Rich Erwin</b>	1976-79
		WALKS					
	BB	Player	Years				
1.	165	Barry Lunney	1993-97				

1984-86 1986-89

1979-82

1987-88

2005-07

1995-97

1999-02

1967-69

1. 2. 164

4. 158 141

5.

6. 140

7.

8. 122 9. 119

3. 161

129

Kevin Campbell

**Dennis Fletcher** Scott Tabor

John Cebuhar

Nick Schmidt

Matt Carnes

Charlie Isaacson

**Butch Hopkins** 



Charley Boyce is the Hogs' all-time leader in innings pitched and starts.

## **ARKANSAS NO-HITTERS**

Player	Opponent	Score	Date
*Rich Erwin	Missouri Southern	0-0	3/12/76
David Rhodes	Northeastern (Okla.) State	2-0	3/1/77
Scott Glanz	North Dakota State	10-1	3/17/82
Tim Deitz	Texas A&M	3-0	4/2/83
#Fred Faust	Southwest Baptist	21-0	3/21/84
+ Steve Parker	Texas A&M	10-0	3/29/86
Dennis Fletcher			
Tim Sherrill			
Tim Peters	St. Louis	9-0	3/11/87
Brian Cook			
Brian Dennison	Evangel	10-0	4/2/91
Todd Abbott	Vanderbilt	6-0	4/1/94
Richie Nye	lowa State	14-0	3/1/96
Scott Roehl	Kansas State	2-0	3/20/01
Nick Schmidt			
Brian McLelland			
Devin Collis	Oklahoma State	3-0	2/11/06

* - 10.2 IP; # - 5.0 IP; + - 7.0 IP



Nick Schmidt, Brian McLelland and Devin Collis combined for the 12th no-hitter in school history on Feb. 12, 2006 vs. Oklahoma State. Schmidt (above) hurled the first six innings with McLelland pitching the seventh and Collis closing things out in the eighth and ninth innings.

# **SEASON PITCHING RECORDS**

К

1.

2.

3.

5.

		APPEARANCES	
	APP	Player	Year
1.	36	Phillip Stidham	1991
	36	Phillip Stidham	1989
3.	34	Tim Deitz	1985
4.	33	Devin Collis	2006
	33	Phillip Stidham	1990
	33	Bobby Edwards	1987
7.	32	Boyd Goodner	2004
	32	Les Lancaster	1983
9.	31	Stephen Richards	2009
	31	Kevin Vent	1999
		VICTORIES	
	Wins	Player	Year
1.	13	Steve Krueger	1980
	13	Rich Erwin	1979
3.	11	Nick Schmidt	2007
	11	Charley Boyce	2005
	11	Bobby Edwards	1988
	11	John Cebuhar	1987
	11	Fred Farwell	1985
	11	Scott Tabor	1981
9.	10	DJ Baxendale	2011
	10	Nick Schmidt	2007
	10	Charley Boyce	2004
	10	Jay Sawatski	2004
	10	David Walling	1999
	10	David Walling	1998
	10	Matt Carnes	1996
	10	Doug Bennett	1990
	10	Dennis Fletcher	1989
	10	Mike Oquist	1989
	10	Kevin Campbell	1985
	10	Charlie Corbell	1983
	10	Steve Krueger	1979
	10	Scott Tabor	1979

		SAVES	
	Sv	Player	Year
1.	12	Phillip Stidham	1989
	12	Tim Deitz	1985
3.	11	Phillip Stidham	1990
4.	10	Phillip Stidham	1991
5.	9	Stephen Richards	2009
	9	Devin Collis	2006
	9	Jason Stephens	1996
8.	8	Nolan Sanburn	2011
	8	Lance Franks	1997
9.	7	DJ Baxendale	2010
	7	Jay Sawatski	2004
	7	Kevin Sheredy	1994
	7	Tim Peters	1987
	7	Les Lancaster	1984
		COMPLETE GAMES	
	CG	Player	Year
1.	11	Steve Krueger	1980
	11	Steve Krueger	1979
3.	10	Scott Tabor	1981
	10	Rich Erwin	1979
	10	Larry Paulsen	1972
6.	8	Mark McClain	1976
7.	7	Charlie Corbell	1982
	7	Warren Hemm	1976
9.	6	Eight others	

1.	19 (	Charley Boyce	2004
	19 (	Clint Brannon	2004
3.	18 I	Vick Schmidt	2007
	18 E	Duke Welker	2007
	18 .	John Cebuhar	1987
	18 H	Kevin Campbell	1985
	18 F	Fred Farwell	1985
8.	17 E	Brett Eibner	2009
	17 E	Dallas Keuchel	2009
	17 I	Nick Schmidt	2006
	17 I	Nick Schmidt	2005
	17 I	Matt Carnes	1996
		ININGS PITCHED	
	IP	Player	Year
1.	124	Nick Schmidt	2007
	124		
	124	Rich Erwin	1979
3.		Rich Erwin Charley Boyce	1979 2005
4.	124		
	124 122.1	Charley Boyce	2005
4.	124 122.1 121.1	Charley Boyce David Walling	2005 1999
4. 5.	124 122.1 121.1 120.2	Charley Boyce David Walling Fred Farwell	2005 1999 1985
4. 5.	124 122.1 121.1 120.2 117	Charley Boyce David Walling Fred Farwell Nick Schmidt	2005 1999 1985 2007
4. 5. 6.	124 122.1 121.1 120.2 117 117	Charley Boyce David Walling Fred Farwell Nick Schmidt Matt Carnes	2005 1999 1985 2007 1996

**GAMES STARTED** 

Year

GS Player



DJ Baxendale finished the 2011 season with a 1.58 ERA, the fifth-best single-season ERA in program history.

## **FRESHMAN RECORDS** UNTTINO

HI	L	I	I	N	G

Games	Played						
67	Jake Dugger	2004					
Batting Average							
.383	Jeff King	1984					
At Bats	5						
253	Danny Hamblin	2004					
Hits							
75	<b>Dominic Ficociello</b>	2011					
75	Jeff King	1984					
Double	S						
19	Danny Hamblin	2004					
Triples							
8	Kevin McReynolds	1979					
Home Runs							
13	Zack Cox	2009					

Runs		
53	Danny Hamblin	2004
53	Jeff Houck	1990
RBI		
55	Jeff King	1984
Stolen	Bases	
23	Jeff Houck	1990
Total	Bases	
122	Danny Hamblin	2004
Walks		
50	Jake Dugger	2004
Strike	outs	
65	Zack Cox	2009
Sacrif	ice Hits	
9	Matt Erickson	1995

Sacrifi	ice Flies		Saves	
7	Kyle Harris	1992	12	Phillip Stidham
7	Kevin McReynolds	1979		
			Compl	ete Games
Hit by	Pitch		5	Kevin Campbell
12	Ryan Lundquist	1996		
			Starts	
	PITCHING		17	Nick Schmidt
Wins			Strike	outs
10	Scott Tabor	1979	111	Matt Carnes
ERA (n	nin: 45 IP)		Walks	
1.93	Gerald Hannahs	1971	55	Scott Tabor
Inning	S			
99.2	Nick Schmidt	2005		
99.2	Charlie Isaacson	1999		
Appea	rances			
36	Phillip Stidham	1989		

J.	114	Diew Sillyly	2010
6.	111	Nick Schmidt	2007
	111	Matt Carnes	1995
8.	106	John Cebuhar	1987
9.	105	Matt Carnes	1996
10.	97	Charlie Isaacson	1999
		WALKS	
	BB	Player	Year
1.	73	John Cebuhar	1987
2.	71	Kevin Campbell	1985
3.	68	John Cebuhar	1988
4.	65	Barry Lunney	1994
5.	58	Scott Cunningham	1994
	58	Dennis Fletcher	1988
7.	55	Darrel Akerfelds	1982
	55	Scott Tabor	1979
9.	53	Charlie Isaacson	1999
	53	Stuart Huchingson	1980
		ERA (MIN. 45 IP)	
	ERA	Player	Year

**STRIKEOUTS** 

Year

1999

2006

2007

1998

2010

Player

155 David Walling

145 Nick Schmidt

128 David Walling

114 Drew Smyly

128 Jess Todd

	ERA	Player	Year
1.	0.95	Phillip Stidham	1990
2.	1.20	Phillip Stidham	1991
3.	1.49	Tim Brewer	1973
4.	1.50	Boyd Goodner	2004
5.	1.58	DJ Baxendale	2011
6.	1.59	Steve Krueger	1980
7.	1.73	Steve Krueger	1979
8.	1.93	David Rhodes	1978
	1.93	Gerald Hannahs	1971
10.	1.95	Tim Lollar	1978

1989

1984

2005

1995

# YEAR-BY-YEAR HITTING

Year	G	AB	R	H	Avg.	2B	3B	HR	RBI	TB	SIg.%	BB	HBP	SO	SB	SF	SH	E
1968	24	739	146	215	.291	41	9	8	124	290	.403	125	10	118	37	-	17	
1969	28	841	171	252	.300	44	7	23	145	379	.451	127	•	141	38	-		
1970	32	890	193	247	.278	31	13	14	142	346	.389	138	7	154	49	-	30	
1971	41	1166	221	320	.274	53	22	17	180	468	.401	142	12	183	66	-	30	-
1972	34	963	140	242	.251	32	16	11	116	339	.352	100	7	173	33	-	25	-
1973	28	777	167	240	.309	31	7	18	140	339	.436	124	8	117	50	-	11	
1974	43	1256	209	335	.266	49	7	27	175	456	.363	157	12	216	42	-	28	55
1975	42	1193	186	297	.249	49	16	4	143	400	.335	169	17	183	51	-	24	75
1976	47	1382	226	379	.274	55	16	21	195	529	.383	194	9	194	72	-	42	
1977	51	1459	225	356	.244	51	14	20	194	495	.339	191	20	246	79	13	14	-
1978	44	1288	235	347	.269	52	21	22	194	507	.394	224	13	173	89	14	11	60
1979	64	1978	393	600	.303	115	40	47	351	936	.473	246	22	245	75	28	23	91
1980	66	2023	408	624	.308	107	35	57	357	972	.480	221	14	268	78	22	11	108
1981	52	1707	398	533	.312	96	25	38	351	793	.465	236	9	251	69	26	22	73
1982	57	1681	349	525	.312	69	26	21	286	709	.422	223	13	218	142	30	45	74
1983	65	2079	437	618	.297	112	38	31	367	899	.432	290	28	345	155	26	20	115
1984	56	1775	439	593	.334	100	34	45	373	896	.504	247	32	230	103	30	25	88
1985	66	2192	543	704	.321	139	34	74	470	1133	.517	361	25	356	95	24	25	90
1986	60	1988	457	613	.308	123	33	54	416	964	.485	279	25	303	77	40	26	84
1987	68	2273	575	740	.326	172	38	70	498	1198	.527	355	23	348	123	31	44	96
1988	62	2019	482	610	.302	125	29	64	417	985	.488	301	31	309	100	32	28	67
1989	67	2233	466	686	.307	142	35	38	405	1012	.453	290	32	327	115	37	30	64
1990	62	1995	437	548	.325	115	34	46	394	969	.486	309	39	276	117	19	28	75
1991	62	1979	392	547	.276	103	31	37	329	823	.416	237	45	289	73	37	34	79
1992	57	1878	399	542	.289	101	30	29	347	790	.421	280	40	331	112	29	38	64
1993	59	1917	379	548	.286	106	34	26	326	797	.416	261	32	335	115	20	35	84
1994	57	2094	420	629	.300	119	38	36	357	932	.445	234	35	400	119	25	30	110
1995	61	2110	407	642	.304	106	34	34	342	918	.435	196	49	352	133	42	45	99
1996	59	2123	477	655	.313	127	31	38	420	968	.456	252	61	323	94	21	21	109
1997	56	2118	589	723	.341	168	29	80	525	1189	.561	236	50	355	90	27	14	91
1998	59	2110	498	666	.316	142	13	71	459	1047	.496	251	68	374	64	31	25	87
1999	65	2339	529	705	.301	153	7	84	473	1124	.481	325	90	441	136	27	33	88
2000	54	1904	381	550	.289	119	12	35	332	798	.419	229	72	358	66	26	32	101
2001	56	1954	353	570	.292	105	15	45	318	840	.430	207	61	357	73	19	32	101
2002	63	2187	399	608	.278	104	15	51	354	895	.409	241	89	462	63	21	37	80
2003	57	1994	377	574	.288	125	14	53	347	886	.444	206	94	370	43	16	38	89
2004	69	2402	446	697	.290	126	11	53	389	1004	.418	304	68	451	112	34	48	111
2005	61	2119	400	643	.303	133	10	53	368	955	.451	214	74	386	108	32	33	87
2006	60	2057	380	584	.284	118	11	64	336	916	.445	272	58	454	82	19	39	90
2007	64	2203	481	634	.288	135	7	75	433	1008	.458	288	107	482	68	34	38	85
2008	58	2004	418	582	.290	106	11	77	373	941	.470	270	59	439	61	21	40	75
2009	65	2207	412	603	.273	112	13	80	373	981	.444	279	59	518	67	15	43	82
2010	64	2276	481	697	.306	130	11	92	449	1125	.494	261	93	423	73	25	23	87
2011	62	2015	324	544	.270	100	16	38	293	790	.392	198	59	441	122	29	56	76

Numbers in **Bold** indicate school records



Rodney Nye set the single-season record for at bats with 269 in 1999 when he hit .320 with 11 home runs.



*Eric Hinske cracked 30 home runs and 91 extrabase hits at Arkansas and has continued his success in the Major Leagues.* 



Andy Wilkins hit 15 home runs in 2010 and played a large part in the Razorbacks setting a new single-season record with 92 home runs.



# **YEAR-BY-YEAR PITCHING**

Year	G	W-L	Pct.	IP	Н	R	ER	ERA	BB	SO	CG	SHO	SV
1967	29	15-14	.517	213.1	215	143	109	4.60	137	214	13	2	-
1968	24	13-11	.541	-			-	-		-		1	-
1969	28	18-10	.643	210.0	166	95	70	3.00	114	200	13	3	-
1970	32	19-13	.594	228.0	239	132	94	3.71	106	210	15	5	-
1971	41	23-17	.561	298.0	261	157	98	2.96	108	262		4	-
1972	34	16-18	.471	248.0	221	137	100	3.63	110	227	13	5	-
1973	31	23-7	.758	204.0	197	105	72	3.18	107	175	18	5	-
1974	43	22-21	.512	330.2	341	287	162	4.41	174	281	29	3	-
1975	42	20-22	.476	310.1	317	188	139	4.03	206	231	11	3	-
1976	47	31-15	.674	361.1	314	147	110	2.74	131	254	27	9	-
1977	51	33-18	.647	390.1	303	153	123	2.84	170	308	14	13	-
1978	44	31-13	.705	343.1	282	178	132	3.46	190	320	11	9	6
1979	64	49-15	.766	503.0	401	215	169	3.02	275	341	32	9	7
1980	66	44-22	.667	500.2	450	286	209	3.76	287	340	34	9	5
1981	52	31-21	.596	414.1	389	255	205	4.45	235	265	21	5	4
1982	57	40-15	.603	447.1	335	201	149	3.00	254	349	30	6	4
1983	65	44-21	.698	526.2	527	322	240	4.10	238	286	10	4	11
1984	56	40-16	.714	444.2	430	253	199	4.03	224	312	16	5	12
1985	66	<b>51</b> -15	.773	546.1	567	332	277	4.56	290	361	14	5	14
1986	60	43-17	.717	501.0	447	250	205	3.68	242	358	14	8	10
1987	68	<b>51</b> -16	.757	567.1	590	344	281	4.46	315	496	7	5	16
1988	62	39-23	.629	508.2	489	348	307	5.43	314	401	14	5	9
1989	67	<b>51</b> -16	.761	576.0	504	255	216	3.38	249	495	12	6	17
1990	62	47-15	.758	520.0	513	255	210	3.63	208	390	10	2	15
1991	62	40-22	.645	518.2	472	268	207	3.59	240	387	3	3	13
1992	57	31-26	.544	481.2	539	353	316	5.90	226	317	15	5	3
1993	59	33-26	.559	500.1	501	288	239	4.30	222	432	6	2	9
1994	57	30-27	.526	517.1	562	355	290	5.05	295	377	7	3	9
1995	61	38-23	.623	536.1	547	337	283	4.75	264	506	10	2	15
1996	59	39-20	.661	522.0	504	305	243	4.19	206	434	10	3	12
1997	56	36-20	.643	491.0	581	405	338	6.20	248	414	3	1	9
1998	59	38-21	.644	520.1	551	366	305	5.28	208	480	4	2	14
1999	65	42-23	.646	578.0	579	397	329	5.12	297	554	6	0	11
2000	54	24- <b>30</b>	.444	476.1	568	416	332	6.27	263	365	1	1	12
2001	56	27-29	.482	490.2	490	325	253	4.64	209	403	2	3	10
2002	63	35-28	.556	565.0	624	336	277	4.41	181	378	2	2	14
2003	57	35-22	.614	513.2	557	293	233	4.08	111	383	3	0	10
2004	69	45-24	.652	621.1	686	339	267	3.87	186	448	3	1	16
2005	61	39-22	.639	540.1	552	300	243	4.05	196	371	3	2	13
2006	60	39-21	.650	536.0	519	273	217	3.64	169	453	1	1	19
2007	64	43-21	.672	569.0	532	294	249	3.94	219	565	7	5	12
2008	58	34-24	.586	518.0	550	344	283	4.92	220	445	2	1	9
2009	65	41-24	.631	580.0	595	363	301	4.67	245	511	1	4	16
2010	64	43-21	.672	574.2	558	297	251	3.93	189	551	2	2	13
2011	62	40-22	.645	542.2	474	222	193	3.20	204	447	2	6	20
<u></u>				·				0.20			-	•	

Numbers in **Bold** indicate school records



Cliff Lee posted a 4-3 record in 2000 with the Razorbacks and went on to win the American League Cy Young in 2008.



Arkansas set a single-season record with 20 saves in 2011, led by Nolan Sanburn, who had eight saves.




Matt Carnes recorded 301 strikeouts and 24 wins during his three-year career out of Miami (Okla.) High School.

# **YEAR - BY - YEAR LEADERS**

HITTING (Min. 2.	.5 AB per game)	1971	141	David Marshall
	p <b>3</b> ,		141	Stan Ley
Batting Average		1972	110	Stan Ley
Year AVG	Player	1973	95	Thurman Smith
1952 .308	Lyle Wilkerson	1974	137	Doug Pogue
1953 .394	Lamar McHan	1975	134	Ralph Bradbury
1954 .333	Preston Carpenter	1976	171	Ralph Bradbury
1955 .359 1956 .386	Joe Thompson Joe Kretschmar	1977 1978	187 154	Ralph Bradbury Johnny Ray
1957 .400	L. Drummonds	1978	235	Johnny Ray
1958 .369	L. Drummonds	1980	220	Kevin McReynolds
1959 .320	Pat Foster	1981	196	Billy Dees
1960 .341	Pat Foster	1982	202	Keith Longoria
.341	Jerry Carlton	1983	250	Brett Harrison
1961 .375	Jerry Carlton	1984	196	Jeff King
1962 .382	Jerry Carlton	1985	254	Jeff King
1963 .371	Jim Jay	1986	235	Dave Patterson
1964 .383	Mike Haynie	1987	241	Andy Skeels
1965 .322	Bill Gray	1988	215	Jim Kremers
1966 .292	Ronnie Tiffee Fredy Washington	1989	242	Greg D'Alexander
1967 .341 1968 .352	Freuy washington Mike Prvor	1990 1991	247 226	Kirk Piskor Mark Johnson
1969 .417	Bill Dorothy	1991	220	Allen Williams
1970 .342	Mike Pryor	1993	212	Allen Williams
1971 .326	David Marshall	1994	243	Kenderick Moore
1972 .327	Stan Ley	1995	252	Kenderick Moore
1973 .395	Keith Cochran	1996	255	Jason McConnell
1974 .372	John Jenkins	1997	251	Jason McConnell
1975 .358	Wally Erwin	1998	233	Eric Hinske
1976 .350	Bill Montgomery	1999	269	Rodney Nye
1977 .301	Arvis Harper	2000	203	Brian Kirby
1978 .356	Tim Lollar	2001	202	Brian Kirby
1979 .357	Ed Wallace	2002	224	Michael Conner
1980 .386	K. McReynolds	2003	232	Haas Pratt
1981 .378	Billy Dees	2004	258	Haas Pratt
1982 .367	Dave Van Horn	2005	224	Clay Goodwin
1983 .362	Tom Pagnozzi	2006	235	Danny Hamblin
1984 .383 1985 .366	Jeff King Jeff King	2007 2008	232 224	Danny Hamblin Tim Smalling
1986 .397	Ralph Kraus	2008	241	Scott Lyons
1987 .393	Jim Kremers	2010	259	Collin Kuhn
1988 .337	Randy Bobb	2010	237	Bo Bigham
1989 .383	Scott Pose			
1990 .387	Greg D'Alexander	Runs		
1991 .354	Mark Johnson	Year	R	Player
1992 .335	Scott Epps	1967	31	Fredy Washington
1993 .335	Allen Williams	1968	20	Fredy Washington
1994 .353	Kyle Harris	1969	26	Mike Pryor
1995 .371	Ty Bilderback	1970	27	H.A. Scott
1996 .391	Matt Erickson	1971	38	David Marshall
1997 .425	Jeremy Jackson	1972	22	Stan Ley
1998 .365 1999 .338	Eric Hinske Joe Jester	1973 1974	23 27	Thurman Smith Dennis Lundquist
2000 .356	Scott Crossett	1974	30	Wally Erwin
2000 .350	Jeff Hoefler	1976	31	Bill Montgomery
2002 .316	Scott Bridges	1977	27	Arvis Harper
2002 .010	Clay Goodwin	1077	27	Tim Lollar
2004 .319	Clay Goodwin	1978	27	Johnny Ray
2005 .341	Danny Hamblin		27	Shaun Lacey
2006 .326	Craig Gentry	1979	55	Johnny Ray
2007 .347	Logan Forsythe	1980	57	Kevin McReynolds
2008 .366	Chase Leavitt	1981	45	Todd Zacher
2009 .319	Andy Wilkins	1982	65	Gary Jones
2010 .429	Zack Cox	1983	71	Scott Loseke
2011 .335	Dominic Ficociello	1984	52	Brett Harrison
A ( D )		1985	64	Jeff King
At Bats	DI	1986	72	Dave Patterson
Year AB	Player Bandy Marshall	1987	70 54	Andy Skeels
1967 102 1968 76	Randy Marshall Bill Brill	1988 1989	54 62	Troy Eklund Troy Eklund
1968 76 1969 104	Mike Pryor	1989	62 56	Kirk Piskor
1970 98	Fred Wanger	1990	69	Mark Johnson

198 2012 ARKANSAS BASEBALL MEDIA GUIDE



Johnny Ray helped lead Arkansas to a runner-up finish in the 1979 College World Series. He led the team in hits, at bats and runs that season.

110 100	1110 100	nii in nics, ac bats anu runs th	αι στασυι		
1992	50	Allen Williams		91	Ralph Kraus
1993	59	Allen Williams	1987	94	Jim Kremers
1994	58	Allen Williams	1988	70	Randy Bobb
1995	61	Ty Bilderback	1989	86	Greg D'Alexander
1996	78	Jason McConnell	1990	89	Kirk Piskor
1997	87	Eric Hinske	1991	80	Mark Johnson
1998	65	Jack Welsh	1992	73	Scott Epps
1999	76	Joe Jester		73	Allen Williams
2000	66	Jack Welsh	1993	71	Allen Williams
2001	39	Michael Conner	1994	76	Bob Hughes
2002	52	Michael Conner	1995	80	Kenderick Moore
2003	50	Ryan Fox	1996	97	Matt Erickson
2004	53	Danny Hamblin	1997	94	Matt Erickson
2005	44	Danny Hamblin		94	Jeremy Jackson
2006	46	Danny Hamblin	1998	85	Eric Hinske
2007	59	Danny Hamblin	1999	89	Joe Jester
2008	60	Chase Leavitt	2000	67	Scott Crossett
2009	54	Ben Tschepikow	2001	61	Jeff Hoefler
2010	67	Zack Cox	2002	64	Michael Conner
2011	44	Collin Kuhn	2003	72	Haas Pratt
			2004	80	Haas Pratt
Hits			2005	75	Danny Hamblin
Year	Н	Player	2006	68	Danny Hamblin
1967	31	Fredy Washington	2007	78	Logan Forsythe
1968	25	Mike Pryor	2008	65	Logan Forsythe
1969	40	Bill Dorothy	2009	76	Ben Tschepikow
1970	33	Fred Wanger	2010	102	Zack Cox
1971	46	David Marshall	2011	75	Dominic Ficociello
1972	36	Stan Ley			
1973	30	Keith Cochran	RBI		
1974	48	John Jenkins	Year	RBI	Player
1975	43	Wally Erwin	1967	21	Bill Brill
1976	31	Bill Montgomery	1968	16	Fredy Washington
1977	44	Arvis Harper	1969	27	H.A. Scott
1978	47	Johnny Ray	1970	30	Fred Howard
1979	77	Johnny Ray	1971	29	H.A. Scott
1980	85	Kevin McReynolds	1972	17	Stephen Ballard
1981	74	Billy Dees	1973	19	Stephen Ballard
1982	65	Keith Longoria	4074	19	Tommy Neal
1983	88	Tom Pagnozzi	1974	28	Dennis Lundquist
1984	75	Jeff King	1975	23	Bill Montgomery
1985	93	Jeff King	1976	35	Bill Montgomery
1986	91	Dave Patterson	1977	30	Marc Brumble

# **YEAR-BY-YEAR LEADERS**



Year

Doubles

2B

Arvis Harper

Johnny Ray

John Hennell

Mike Robinson

Tom Pagnozzi

Jeff King

Jeff King

Jeff King

Jim Kremers

Andy Skeels

Jim Kremers

Greg D'Alexander

Greg D'Alexander

Mark Johnson

Allen Williams

Bob Hughes

**Bob Hughes** 

Kit Pellow

Kit Pellow

Eric Hinske

Rodney Nye

Kyle Washburn

Kyle Washburn

Andrew Wishy

Danny Hamblin

Danny Hamblin

Casey Coon

Brett Eibner

Andy Wilkins

Brett Eibner

Player

Bill Brill

Dominic Ficociello

Fredy Washington

**Ronnie Tiffee** 

Fred Wanger

Fred Wanger

H.A. Scott

Stan Ley

Stan Ley

Ryan Fox

Haas Pratt

Ryan Lundquist

Kevin McReynolds

								_
7	Keith Cochran	Triples			1974	5	John Jenkins	
8	Dennis Lundquist	Year	3B	Player	1975	1	Doug Pogue	
8	Doug Pogue	1967	2	Ronnie Tiffee		1	James Andree	
9	Dennis Lundquist	1968	3	Randy Marshall		1	Jeff Hemm	
13	Jeff Hemm	1969	3	H.A. Scott		1	Dennis Lundquist	
10	Tim Lollar	1970	5	Freddy Howard	1976	5	Bill Montgomery	
8	Johnny Ray	1971	8	David Marshall	1977	6	Marc Brumble	
17	Marc Brumble		8	Stan Ley	1978	6	Tim Lollar	
21	John Hennell	1972	5	Stan Ley	1979	8	John Hennell	
18	Billy Dees	1973	2	Tommy Neal		8	Kevin McReynolds	
18	John Hennell		2	Greg Snowden	1980	17	Kevin McReynolds	
10	Mike Robinson	1974	2	John Jenkins	1981	10	Reggie Thomas	
10	Chris Shaddy		2	Greg Snowden	1982	6	Gary Jones	
16	Tom Pagnozzi		2	Mike Kirkland	1983	6	Mike Robinson	
15	Jim Ward	1975	6	Wally Erwin	1984	8	Jeff King	
26	Jeff King	1976	4	Ralph Bradbury		8	Tony Laird	
27	Ralph Kraus	1977	5	Arvis Harper	1985	17	Jeff King	
28	Jim Kremers	1978	6	Arvis Harper	1986	17	Jeff King	
20	Jim Kremers	1979	12	Johnny Ray	1987	18	Andy Skeels	
16	Troy Eklund	1980	6	Kevin McReynolds	1988	13	Greg D'Alexander	
18	Greg D'Alexander	1981	7	Chris Shaddy	1989	9	Troy Eklund	
18	Tim Thomas	1982	6	Gary Jones	1990	14	Greg D'Alexander	
21	Mark Johnson	1983	8	Scott Loseke	1991	7	Kirk Piskor	
17	Allen Williams	1984	5	Norm Roberts	1992	, 10	Scott Epps	
21	Allen Williams	1985	7	Norm Roberts	1993	7	Allen Williams	
19	Bob Hughes	1986	7	Ralph Kraus	1994	6	Allen Williams	
16	Kit Pellow	1987	7	Andy Skeels	1004	6	Steve Taft	
24	Matt Erickson	1988	6	Scott Pose	1995	12	Kit Pellow	
27	Matt Erickson	1989	12	Troy Eklund	1995	9	Kenderick Moore	
27	Eric Hinske	1990			1990 1997	5 24		
20	Joe Jester	1990	6 6	Scott Epps Mark Johnson	1997	<b>24</b> 15	Ryan Lundquist	
20	Ryan Lundquist	1991	6		1990	20	Rodney Nye	
20	Greg Blum	1002		Bubba Carpenter			Rodney Nye	
16	Brian Kirby	1992	6	Allen Williams	2000	9	Brian Kirby	
14	Ryan Fox	1993	6	Allen Williams	2001	9	Brian Kirby	
25	Andrew Wishy	1994	9	Bob Hughes	0000	9	Michael Conner	
19	Danny Hamblin	1995	6	Ty Bilderback	2002	17	Michael Conner	
19	Danny Hamblin	1996	7	Jason McConnell	2003	19	Ryan Fox	
18	Chris Hollensworth	1997	8	Jeremy Jackson	2004	8	Haas Pratt	
16	Logan Forsythe	1998	3	Brent Caldwell		8	Danny Hamblin	
16	Jeff Nutt	1999	3	Jack Welsh		8	Jake Dugger	
15	Ben Tschepikow	2000	3	Jeff Hoefler	2005	10	Danny Hamblin	
18	Andy Wilkins		3	Kyle Washburn	2006	17	Danny Hamblin	
18	Collin Kuhn	2001	2	Ryan Fox	2007	22	Danny Hamblin	
15	Dominic Ficociello		2	Kyle Washburn	2008	14	Aaron Murphree	
10	Dominio i loodidilo		2	Andrew Wishy	2009	19	Andy Wilkins	
		2002	8	Kirk McConnell	2010	22	Brett Eibner	
	and the second second	2003	3	Scott Bridges	2011	10	Kyle Robinson	
Contraction of	Contraction of the local division of the loc		3	Clay Goodwin				
		2004	3	Jake Dugger	Stolen			
	and the second se		3	Scott Hode	Year	SB	Player	
	and the second s	2005	2	Clay Goodwin	1967	6	Terry Baker	
	and the second se		2	Casey Rowlett	1968	12	Fredy Washington	
	Contract of the local division of the local	2006	3	Craig Gentry	1969	10	Mike Pryor	
-	and the second	2007	2	Logan Forsythe	1970	16	David Marshall	
1			2	Brad Secrist	1971	15	H.A. Scott	
		2008	3	Ben Tschepikow	1972	6	Stan Ley	
		2009	4	Ben Tschepikow		6	Keith Cochran	
1		2010	4	Collin Kuhn		6	Thurman Smith	
-		2011	4	Kyle Robinson		6	Bruce Mitchell	
K					1973	10	Thurman Smith	
h		Home R			1974	9	James Andree	
601	성 승규는 사람으로	Year	HR	Player	1975	18	Wally Erwin	
1000	et i stri se tet i	1967	4	Bill Brill	1976	13	Michael Watson	
170	Ni ma kinu i satuk	1968	3	Randy Marshall	1977	17	Hank Thompson	
1	이 아파는 그는 날랐네.	1969	8	Mike Pryor	1978	24	Shaun Lacey	
140		1970	3	H.A. Scott	1979	19	Larry Wallace	
	a management of the		3	Bill Dorothy	1980	20	Todd Zacher	
			3	, Mark Jones	1981	20	Todd Zacher	
		1971	6	H.A. Scott		20	Don Carter	
			6	Greg Palka	1982	35	Gary Jones	
for the D	azarbaaka and as 1 A"	1972	4	Barton Rhoades	1983	42	Scott Loseke	
	azorbacks and earned All-	1973	4	Mike Kirkland	1984	27	Jim Ward	
hits in 199	<i>95.</i>							



Kenderick Moore played 242 games from 1992-96 for the Razo CKS SEC Honors in 1996. He also led the team with 80 hits in 1995.

## YEAR - BY - YEAR LEADERS



Jess Todd struck out 128 batters for the Razorbacks in 2007, including 17 against South Carolina in the SEC Tournament.

ugu				
1985	15	Mike Loggins		5
1986	17	Darin Hernandez	1976	8
1987	26	Dan Campbell	1977	8
1988	20	Scott Pose	1978	6
1989	28	Scott Pose	1979	13
1990	26	Mark Johnson	1980	13
1991	23	Mark Johnson	1981	11
1992	29	Allen Williams	1982	7
1993	18	Allen Williams	1983	10
1994	24	Kenderick Moore	1984	8
1995	32	Jeff Parsons	1985	11
1996	29	Kenderick Moore	1986	9
1997	21	Jason McConnell	1987	11
1998	19	Eric Hinske	1988	11
1999	35	Joe Jester	1989	10
2000	19	Jack Welsh		10
2001	13	Michael Conner	1990	10
2002	13	Scott Bridges	1991	6
2003	13	Scott Bridges		6
2004	24	Scott Bridges	1992	8
2005	22	Scott Bridges	1993	9
2006	16	Craig Gentry	1994	8
2007	18	Logan Forsythe	1995	9
2008	11	Logan Forsythe	1996	10
2009	17	Ben Tschepikow	1997	7
2010	17	Collin Kuhn		7
2011	24	Tim Carver	1998	10
			1999	10
PITCHI	NG (min. 3	20% team games)	2000	4
				4
Victori		<b>D</b> '	2001	4
Year	Wins	Player	2002	7
1967	8	Butch Hopkins	2003	8
1968	3	Stephan Reagan	2004	10
1000	3	Joe Fair	2005	10 11
1969	7	Jerry Blackwood	2005	
1970	6 6	Bill Wyles Terry Verhage	2006	9 11
1071	о 7	, ,	2007 2008	5
1971 1972	7 6	Terry Verhage Larry Paulsen	2008	5 9
1972	о 5	Tim Brewer	2009	9
19/3	о 5	Larry Paulsen	2010	9 10
1974	о 5	Gerald Hannahs	2011	10
19/4	5 5	Dennis Pugh		
1975	5 5	Richard Miller		
19/0	5			

g a school-record
Warren Hemm
Warren Hemm
Mark McClain
Tim Lollar Dist. Family
Rich Erwin Steve Krueger
Steve Krueger Scott Tabor
Ed Myers
Charlie Corbell
Kevin Campbell
Fred Farwell
Steve Parker
John Cebuhar
Bobby Edwards
Dennis Fletcher
Mike Oquist
Doug Bennett
Brian Cook
Brian Cook Scott Brocail
Brian Cook
Scott Cunningham
Alan Mahaffev
Matt Carnes
Matt Carnes
Lance Franks
David Walling
David Walling
Gary Hogan Jr.
Cliff Lee
Scott Roehl
Charlie Isaacson
Scott Roehl Jay Sawatski
Charley Boyce
Charley Boyce
Nick Schmidt
Nick Schmidt
<b>Cliff Springston</b>
Dallas Keuchel
Drew Smyly
DJ Baxendale

					-
ERA			1990	96	Doug Bennett
Year	ERA	Player	1991	60	Phillip Stidham
1967	3.48	John Tyra	1992	92.2	Scott Brocail
1968	0.40	not available	1993	97	Brent Birch
	0.00				
1969	2.08	Jerry Blackwood	1994	116.1	Scott Cunningham
1970	2.67	Freddy Howard	1995	100	Alan Mahaffey
1971	1.79	Gerald Hannahs	1996	117	Matt Carnes
1972	2.23	Larry Paulsen	1997	96.1	Matt Carnes
1973	1.91	Tim Brewer	1998	103.1	David Walling
1974	3.16	Gerald Hannahs	1999	121.1	David Walling
					•
1975	3.28	Richard Miller	2000	65.0	Gary Hogan Jr.
1976	2.23	Rich Erwin	2001	82.0	Charlie Isaacson
1977	1.16	Bill Bakewell	2002	90.1	Charlie Isaacson
1978	1.37	Bill Bakewell	2003	93.1	Jarrett Gardner
1979	1.73	Steve Krueger	2004	115.1	Charley Boyce
1980	1.40	John Stanley	2005	122.1	Charley Boyce
1981	2.38	Scott Tabor	2006	116.2	Nick Schmidt
1982	2.59	Scott Tabor	2007	124	Nick Schmidt
1983	2.88	Charlie Corbell	2008	87.2	Cliff Springston
1984	2.36	Dera Clark	2009	108.0	Dallas Keuchel
1985	2.53	Tim Dietz	2010	103.0	Drew Smyly
1986	2.30	Steve Parker	2011	85.1	DJ Baxendale
1987	2.73	Dennis Fletcher			
1988	4.42	Bobby Edwards	Striked	uto	
		,			<b>B</b> I
1989	2.68	Phillip Stidham	Year	K	Player
1990	0.95	Phillip Stidham	1967	91	Butch Hopkins
1991	1.20	Phillip Stidham	1968		not available
1992	3.08	Lyle Beckemeyer	1969	65	Butch Hopkins
1993	2.88	Brian Cook	1970	59	Terry Verhage
1994	3.08	Scott Brocail	1971	55	Terry Verhage
1995	2.20	Rob Quarnstrom	1972	78	, ,
					Larry Paulsen
1996	2.14	Brian Rogers	1973	48	Larry Paulsen
1997	4.52	Lance Franks	1974	83	Gerald Hannahs
1998	2.77	Kevin Vent	1975	75	Richard Miller
1999	3.16	Charlie Isaacson	1976	66	Warren Hemm
2000	4.25	Jeremy Rankin	1977	53	David Rhodes
2001	2.32	Scott Woods	1978	73	David Rhodes
2001	2.62	Scott Woods	1979	75	Rich Erwin
2003	2.67	Boyd Goodner	1980	74	Steve Krueger
2004	1.50	Boyd Goodner	1981	65	Scott Tabor
2005	2.80	Nick Schmidt	1982	76	Darrell Akerfelds
2006	2.77	Shaun Seibert	1983	51	Les Lancaster
2007	2.69	Nick Schmidt	1984	61	Kevin Campbell
2008	3.90	Cliff Springston	1985	90	Fred Farwell
2009	2.19	Stephen Richards	1986	72	Kevin Campbell
2010	2.11	Christian Kowalchuk	1987	106	John Cebuhar
2011	1.58	DJ Baxendale	1988	76	Bobby Edwards
			1989	93	Mike Oquist
Inninas	Pitched		1990	86	Doug Bennett
Year	IP	Player	1991	56	Matt Wagner
1967	68.2	Butch Hopkins	1992	63	Scott Brocail
	00.2	not available			
1968			1993	84	Brent Birch
1969	66	Butch Hopkins	1994	87	Scott Cunningham
1970	76	Terry Verhage	1995	111	Matt Carnes
1971	75	Terry Verhage	1996	105	Matt Carnes
1972	84.2	Larry Paulsen	1997	85	Matt Carnes
1973	48	Larry Paulsen	1998	128	David Walling
1974	68.1	Gerald Hannahs	1999	155	David Walling
					•
1975	74	Richard Miller	2000	77	Cliff Lee
1976	90	Warren Hemm	2001	63	Charlie Isaacson
1977	76.2	Mark McClain	2002	62	Gary Hogan, Jr.
1978	79.1	David Rhodes	2003	59	Charley Boyce
1979	124	Rich Erwin	2004	86	Jay Sawatski
1980	96	Steve Krueger	2005	89	Nick Schmidt
1981	109.2	Scott Tabor	2005	145	Nick Schmidt
1982	80.2	Charlie Corbell	2007	128	Jess Todd
1983	115.2	Charlie Corbell	2008	76	Justin Wells
1984	86.1	Kevin Campbell	2009	79	Mike Bolsinger
1985	120.2	Fred Farwell	2010	114	Drew Smyly
1986	101.2	Kevin Campbell	2011	77	DJ Baxendale
1987	115.2	John Cebuhar			
1988	93.2	Bobby Edwards	Pale de	notoo IIA	modern-era record
					IIIUUUUIII-ELA LECOLU
1989	109	Mike Oquist	(since 1	907).	



# **YEAR-BY-YEAR RESULTS**

v		erall	-	<b>D</b> /		onfere		
Year	<u></u>	<u> </u>	<u> </u>	Pct.	W	L	Pct.	Coach
<u>1897</u>	2	4	0	.333				None Appointed
<u>1901</u>	5	1	0	.833				None Appointed
<u>1902</u>	2	7	0	.222				None Appointed
<u>1903</u>	6	2	0	.750				None Appointed
<u>1905</u>	5	4	0	.556				None Appointed
<u>1908</u>	18	5	0	.783				Hugo Bezdek
<u>1909</u>	12	5	0	.705				Hugo Bezdek
<u>1910</u>	12	8	0	.600				Hugo Bezdek
<u>1911</u>	9	5	0	.791				Hugo Bezdek
<u>1912</u>	7	8	0	.467				Hugo Bezdek
<u>1913</u>	13	6	0	.684				Hugo Bezdek
<u>1914</u>	14	5	0	.737				E.T. Pickering
<u>1915</u>	19	7	0	.731				E.T. Pickering
<u>1916</u>	10	5	0	.667				T.T. McConnell
<u>1919</u>	5	3	0	.625				Claude Watts
1920	3	3	0	.500				Claude Watts
1922	0	6	0	.000	0	6	.000	Norman Coyle
1923	5	11	0	.313	2	5	.286	Francis Schmidt
1924	3	11	0	.214	0	8	.000	Francis Schmidt
1925	5	11	0	.313	1	11	.083	Francis Schmidt
1926	4	13	0	.235	1	10	.091	Francis Schmidt
1927	8	5	0	.615				Francis Schmidt
1928	7	6	0	.538				Francis Schmidt
1929	6	7	0	.461				Francis Schmidt
<u>(Baseba</u>	ll disco	ntinue	ed 193					
<u>1947</u>	4	8	0	.333				Deke Brackett
1948	12	9	0	.571				Deke Brackett
1949	7	5	0	.538				Deke Brackett
1950	6	6	0	.500				Bill Ferrell
1951	10	7	0	.588				Bill Ferrell
1952	6	9	0	.400				Bill Ferrell
1953	7	11	0	.388				Bill Ferrell
1954	5	16	0	.238				Bill Ferrell
1955	11	11	0	.500				Bill Ferrell
1956	14	6	0	.700				Bill Ferrell
1957	6	7	0	.462				Bill Ferrell
1958	8	10	0	.444				Bill Ferrell
1959	6	8	0	.429				Bill Ferrell
1960	14	9	0	.609				Bill Ferrell
1961	9	8	0	.529				Bill Ferrell
1962	13	7	0	.650				Bill Ferrell
1963	13	10	0	.565				Bill Ferrell
1964	8	10	0	.444				Bill Ferrell
1965	3	14	0	.176				Bill Ferrell
1966	4	16	0	.200				Wayne Robbins
1967	15	14	0	.517				Wayne Robbins
1968	13	11	0	.541				Wayne Robbins
1969	18	10	0	.643				Wayne Robbins
1970	19	13	0	.594				Norm DeBriyn
1971	23	18	1	.560				Norm DeBriyn
1972	16	16	0	.500				Norm DeBriyn
1973	23	7	1	.758				Norm DeBriyn
1974	22	21	0	.512	9	15	.375	Norm DeBriyn
1975	20	22	0	.476	8	14	.364	Norm DeBriyn
1976	31	15	1	.670	12	12	.500	Norm DeBriyn
1977	33	18	0	.647	14	10	.583	Norm DeBriyn
1978	31	13	0	.705	18	6	.750	Norm DeBriyn
1979	49	15	0	.766	19	5	.792	Norm DeBriyn
1980	44	22	0	.667	15	8	.652	Norm DeBriyn
1981	31	21	0	.596	12	9	.571	Norm DeBriyn
1982	40	15	2	.719	13	8	.619	Norm DeBriyn
1983	44	21	0	.677	13	8	.619	Norm DeBriyn
			2			~		

	Ove	rall			C	onfere	ence	
Year	W	L	Т	Pct.	W	L	Pct.	Coach
1984	40	16	0	.714	12	9	.571	Norm DeBriyn
1985	51	15	0	.773	13	7	.650	Norm DeBriyn
1986	43	17	0	.717	15	6	.714	Norm DeBriyn
1987	51	16	1	.757	17	4	.810	Norm DeBriyn
1988	39	23	0	.629	12	9	.571	Norm DeBriyn
1989	51	16	0	.761	17	4	.810	Norm DeBriyn
1990	47	15	0	.758	16	5	.762	Norm DeBriyn
1991	40	22	0	.645	10	11	.476	Norm DeBriyn
1992	31	26	0	.544	10	13	.436	Norm DeBriyn
1993	33	26	0	.559	11	16	.407	Norm DeBriyn
1994	30	27	0	.526	13	13	.500	Norm DeBriyn
1995	38	23	0	.623	13	15	.448	Norm DeBriyn
1996	39	20	0	.661	15	15	.500	Norm DeBriyn
1997	36	20	0	.643	15	14	.517	Norm DeBriyn
1998	38	21	0	.644	13	14	.481	Norm DeBriyn
1999	42	23	0	.646	22	8	.733	Norm DeBriyn
2000	24	30	0	.444	8	20	.286	Norm DeBriyn
2001	27	29	0	.482	11	19	.367	Norm DeBriyn
2002	35	28	0	.556	13	14	.481	Norm DeBriyn
2003	35	22	0	.614	14	16	.467	Dave Van Horn
2004	45	24	0	.652	19	11	.633	Dave Van Horn
2005	39	22	0	.639	13	17	.433	Dave Van Horn
2006	39	21	0	.650	18	12	.600	Dave Van Horn
2007	43	21	0	.672	18	12	.600	Dave Van Horn
2008	34	22	0	.586	14	15	.483	Dave Van Horn
2009	41	24	0	.631	14	15	.483	Dave Van Horn
2010	43	21	0	.672	18	12	.600	Dave Van Horn
2011	40	22	0	.645	15	15	.500	Dave Van Horn

## Team Records · Season

All-Time Record/Seasons: All-Time Conference Record/Seasons: 1,912-1,221-6 (.610)/89

Southeastern Conference - 272-271 (.501)/19 Southwest Conference - 264-205 (.563)/24 Combined - 536-476 (.530)/43

## **Razorback All-Time Head Coaching Records**

Coach	W	Ľ	Т	Pct.	Tenure (Yrs.)
None	20	18	0	.527	1897-1905 (9)
Hugo Bezdek	81	37	0	.704	1908-13 (6)
E.T. Pickering	23	12	0	.657	1914-15 (2)
T.T. McConnell	10	5	0	.667	1916 (1)
Claude Watts	8	6	0	.571	1919-20 (2)
Norman Coyle	0	6	0	.000	1922 (0)
Francis Schmidt	38	64	0	.373	1923-29 (7)
Deke Brackett	23	22	0	.511	1947-49 (3)
Bill Ferrell	139	149	0	.483	1950-65 (16)
Wayne Robbins	50	51	0	.495	1966-69 (4)
Norm DeBriyn	1,161	650	6	.640	1970-2002 (33)
Dave Van Horn	359	201	0	.641	2003-Present (9)
Totals	1,912	1,221	6	.610	

# **ARKANSAS VS. ALL OPPONENTS**

Absing Central         2         2         0         0         Molesses State         0         6         3         837         63         12         54         23         23         23         23         23         23         23         23         23         23         23         23         23         23         23         23         23         23         23         23         23         23         23         23         23         23         23         23         23         23         23         23         23         23         23         23         23         23         23         23         23         23         23         23         23         23         23         23         23         23         23         23         23         23         23         23         23         23         23         23         23         23         23         23         23         23         23         23         23         23         23         23         23         23         23         23         23         23         23         23         23         23         23         23         23         23         23         23 <th>Opponent</th> <th>G</th> <th>w</th> <th>L</th> <th>Win%</th> <th>^UA</th> <th>^OPP</th> <th>Home</th> <th>Away</th> <th>Neu.</th> <th>Opponent</th> <th>G</th> <th>w</th> <th>L</th> <th>Win%</th> <th>^UA</th> <th>^OPP</th> <th>Home</th> <th>Away</th> <th>Neu.</th>	Opponent	G	w	L	Win%	^UA	^OPP	Home	Away	Neu.	Opponent	G	w	L	Win%	^UA	^OPP	Home	Away	Neu.
Abbar         P         78         98         98         9         10         93         9         10         93         9         10         93         9         10         93         9         10         93         10         93         10         93         10         93         10         93         10         93         10         93         10         93         10         93         10         93         10         93         10         93         10         93         10         93         10         93         10         93         10         93         10         93         10         93         10         10         10         10         10         10         10         10         10         10         10         10         10         10         10         10         10         10         10         10         10         10         10         10         10         10         10         10         10         10         10         10         10         10         10         10         10         10         10         10         10         10         10         10         10         10 <td></td>																				
Altorn         State         Total         State         State <t< td=""><td></td><td></td><td></td><td></td><td></td><td></td><td></td><td></td><td></td><td></td><td></td><td></td><td></td><td></td><td></td><td></td><td></td><td></td><td></td><td></td></t<>																				
Actors State         1         1         0         100         0         100         10         10         100         10         10         100         10         100         10         100         10         100         100         100         100         100         100         100         100         100         100         100         100         100         100         100         100         100         100         100         100         100         100         100         100         100         100         100         100         100         100         100         100         100         100         100         100         100         100         100         100         100         100         100         100         100         100         100         100         100         100         100         100         100         100         100         100         100         100         100         100         100         100         100         100         100         100         100         100         100         100         100         100         100         100         100         100         100         100         100		1												-						
American Christian         4         1         3         200         3         1.3         0.0         0.0         Marestratic Month         10         7         3         700         80         30         40         220         17           Actions         5         1         3         2         333         44         82         1         Marestratic Month         17         1         10         10         10         10         10         10         10         10         10         10         10         10         10         10         10         10         10         10         10         10         10         10         10         10         10         10         10         10         10         10         10         10         10         10         10         10         10         10         10         10         10         10         10         10         10         10         10         10         10         10         10         10         10         10         10         10         10         10         10         10         10         10         10         10         10         10         10 <t< td=""><td>'</td><td>1</td><td></td><td></td><td></td><td></td><td></td><td></td><td></td><td></td><td></td><td></td><td></td><td>-</td><td></td><td></td><td></td><td></td><td></td><td></td></t<>	'	1												-						
Juben         6B         31         61         37         466         469         157         157         157         157         157         157         157         157         157         157         157         157         157         157         157         157         157         157         157         157         157         157         157         157         157         157         157         157         157         157         157         157         157         157         157         157         157         157         157         157         157         157         157         157         157         157         157         157         157         157         157         157         157         157         157         157         157         157         157         157         157         157         157         157         157         157         157         157         157         157         157         157         157         157         157         157         157         157         157         157         157         157         157         157         157         157         157         157         157         157																		4-0		
Aricens State         9         3         6         333         44         58         2.9         1.0         Missari         1         0         1.000         1.2         1.6         0         0.000         2.1         1.1         0         1.000         1.7         1.8         0         0.000         1.7         1.8         0         0.000         2.5         1.7         0.000         0         0.000         0         0.000         0         0.000         0         0.000         0         0.000         0         0.000         0         0.000         0         0.000         0         0.000         0         0.000         0         0.000         0         0.000         0         0.000         0         0.000         0.000         0.000         0.000         0.000         0.000         0.000         0.000         0.000         0.000         0.000         0.000         0.000         0.000         0.000         0.000         0.000         0.000         0.000         0.000         0.000         0.000         0.000         0.000         0.000         0.000         0.000         0.000         0.000         0.000         0.000         0.000         0.000         0.000 <t< td=""><td></td><td>•</td><td></td><td></td><td></td><td></td><td></td><td></td><td></td><td></td><td></td><td>-</td><td></td><td></td><td></td><td></td><td></td><td></td><td></td><td></td></t<>		•										-								
Bake         Bake         T         D         Point Point         Point Point Point         Point Point Point Point Point Point Point Point Point Point Point Point Point Point Point Point Point Point Point Point Point Point Point Point Point Point Point Point Point Point Point Point Point Point Point Point Point Point Point Point Point Point Point Point Point Point Point Point Point Point Point Point Point Point Point Point Point Point Point Point Point Point Point Point Point Point Point Point Point Point Point Point Point Point Point Point Point Point Point Point Point Point Point Point Point Point Point Point Point Point Point Point Point Point Point Point Point Point Point Point Point Point Point Point Point Point Point Point Point Point Point Point Point Point Point Point Point Point Point Point Point Point Point Point Point Point Point Point Point Point Point Point Point Point Point Point Point Point Point Point Point Point Point Point Point Point Point Point Point Point Point Point Point Point Point Point Point Point Point Point Point Point Point Point Point Point Point Point Point Point Point Point Point Point Point Point Point Point Point Point Point Point Point Point Point Point Point Point Point Point Point Point Point Point Point Point Point Point Point Point Point Point Point Point Point Point Point Point Point Point Point Point Point Point Point Point Point Point Point Point Point Point Point Point Point Point Point Point Point Point Point Point Point Point Point Point Point Point Point Point Point Point Point Point Point Point Point Point Point Point Point Point Point Point Point Point Point Point Point Point Point Point Point Point Point Point Point Point Point Point Point Point Point Point Point Point Point Point Point Point Point Point Point Point Point Point Point Point Point Point Point Point Point Point Point Point Point Point Point Point Point Point Point Point Point Point Point Point Point Point Point Point Point																				
Ball State         3         2         1         6.7         2.1         0.0         Massari State         6.7         4.7         9.87         4.5         2.1         1.6         0.0           Barder         0         0         0.00         5         6         0         0.00         7         0         1.000         7         7         0         1.000         1.0         0         0         0.00         0.00         0.00         0.00         0.00         0.00         0.00         0.00         0.00         0.00         0.00         0.00         0.00         0.00         0.00         0.00         0.00         0.00         0.00         0.00         0.00         0.00         0.00         0.00         0.00         0.00         0.00         0.00         0.00         0.00         0.00         0.00         0.00         0.00         0.00         0.00         0.00         0.00         0.00         0.00         0.00         0.00         0.00         0.00         0.00         0.00         0.00         0.00         0.00         0.00         0.00         0.00         0.00         0.00         0.00         0.00         0.00         0.00         0.00        0.00		-		-																
belleven         3         2         1         1         1         0         11         0         0         11         0         0         11         0         0         10         0         10         0         0         0         0         0         0         0         0         0         0         0         0         0         0         0         0         0         0         0         0         0         0         0         0         0         0         0         0         0         0         0         0         0         0         0         0         0         0         0         0         0         0         0         0         0         0         0         0         0         0         0         0         0         0         0         0         0         0         0         0         0         0         0         0         0         0         0         0         0         0         0         0         0         0         0         0         0         0         0         0         0         0         0         0         0         0         0         <		-		1																
Beneficiant         1         1         0         1.00         5         6         00         6.00         Mascani Valery         1         1         0         1.00         1.00         6.00         6.00         6.00         6.00         Mascani Valery         1         1         1.00         1.00         1.00         1.00         1.00         1.00         1.00         1.00         1.00         1.00         1.00         1.00         1.00         1.00         1.00         1.00         1.00         1.00         1.00         1.00         1.00         1.00         1.00         1.00         1.00         1.00         1.00         1.00         1.00         1.00         1.00         1.00         1.00         1.00         1.00         1.00         1.00         1.00         1.00         1.00         1.00         1.00         1.00         1.00         1.00         1.00         1.00         1.00         1.00         1.00         1.00         1.00         1.00         1.00         1.00         1.00         1.00         1.00         1.00         1.00         1.00         1.00         1.00         1.00         1.00         1.00         1.00         1.00         1.00         1.00         1.00																				
Brigham Young         1         1         1         1         1         1         1         1         1         1         1         1         1         1         0         0         0         0         0         0         0         0         0         0         0         0         0         0         0         0         0         0         0         0         0         0         0         0         0         0         0         0         0         0         0         0         0         0         0         0         0         0         0         0         0         0         0         0         0         0         0         0         0         0         0         0         0         0         0         0         0         0         0         0         0         0         0         0         0         0         0         0         0         0         0         0         0         0         0         0         0         0         0         0         0         0         0         0         0         0         0         0         0         0         0         <		3		-										-						
Bucker         T         1         0         1.000         10         7         0.00         10         Marringsine         2         1         1         10.00         11         11         100         0.00         0.00           Calibane         T         1         0.00         12         1         100         12         10         100         100         100         100         100         100         100         100         100         100         100         100         100         100         100         100         100         100         100         100         100         100         100         100         100         100         100         100         100         100         100         100         100         100         100         100         100         100         100         100         100         100         100         100         100         100         100         100         100         100         100         100         100         100         100         100         100         100         100         100         100         100         100         100         100         100         1000         100 <td></td> <td>1</td> <td></td> <td></td> <td></td> <td></td> <td></td> <td></td> <td></td> <td></td> <td></td> <td>-</td> <td></td> <td>-</td> <td></td> <td></td> <td></td> <td></td> <td></td> <td></td>		1										-		-						
California         7         4         3         571         4         0         2.1         0         1.3         Netrack         10         0         10         0         10         0         10         0         10         0         10         0         10         0         10         0         10         0         10         0         10         0         0         0         0         0         0         0         0         0         0         0         0         0         0         0         0         0         0         0         0         0         0         0         0         0         0         0         0         0         0         0         0         0         0         0         0         0         0         0         0         0         0         0         0         0         0         0         0         0         0         0         0         0         0         0         0         0         0         0         0         0         0         0         0         0         0         0         0         0         0         0         0         0        <	J J	1		•										-						
Cal Stars NetThing         4         1         3         250         270         0.0         1.3         NetTrack         16         8         8         16         150         15         14         1.0         0.0           Carting         0.00         270         10         370         10         370         10         370         10         100         10         10         100         10         10         100         10         10         100         10         10         100         10         10         100         10         10         100         10         10         100         10         100         10         100         10         100         10         100         10         100         10         100         100         100         100         100         100         100         100         100         100         100         100         100         100         100         100         100         100         100         100         100         100         100         100         100         100         100         100         100         100         100         100         100         100         100         1											'			-						
Cal Start Numbridge         3         0         1000         2         1         1         0         0         0         0         Networks         2         1         1         0         0         0         0          Cartarge         2         1         0         1000         3         4         0         0         0         0         0         0         0         0         0         0         0         0         0         0         0         0         0         0         0         0         0         0         0         0         0         0         0         0         0         0         0         0         0         0         0         0         0         0         0         0         0         0         0         0         0         0         0         0         0         0         0         0         0         0         0         0         0         0         0         0         0         0         0         0         0         0         0         0         0         0         0         0         0         0         0         0         0         0 <th< td=""><td></td><td></td><td></td><td></td><td></td><td></td><td></td><td></td><td></td><td></td><td></td><td></td><td></td><td>-</td><td></td><td></td><td></td><td></td><td></td><td></td></th<>														-						
Carthagy         2         1         0         7         6         1         8         10         00         00         00         New Macios         7         6         1         10         10         00         00         4         00         00         00         10         00         00         00         00         00         00         00         00         00         00         00         00         00         00         00         00         00         00         00         00         00         00         00         00         00         00         00         00         00         00         00         00         00         00         00         00         00         00         00         00         00         00         00         00         00         00         00         00         00         00         00         00         00         00         00         00         00         00         00         00         00         00         00         00         00         00         00         00         00         00         00         00         00         00         00         00																				
Central Missang         Construct         Construct <thconstruct< th=""></thconstruct<>														•			-			
Central Oktimissoni State         9         0         1000         68         38         90         0.0         Nicholis State         1         0         1         0.00         2         5         0.00         0.00           Charlinter         2         1         1.000         1000         60         100         North Bakets State         2         2         0.000         7.3         2.0         0.00         0.00           Columation         2         2         0.000         7.3         0.00         7.3         0.00         7.3         0.00         0.00           Columation         3         3         1.000         2.1         7.1         0.00         0.00         0.00         0.00         0.00         0.00         0.00         0.00         0.00         0.00         0.00         0.00         0.00         0.00         0.00         0.00         0.00         0.00         0.00         0.00         0.00         0.00         0.00         0.00         0.00         0.00         0.00         0.00         0.00         0.00         0.00         0.00         0.00         0.00         0.00         0.00         0.00         0.00         0.00         0.00         0.0														-			-			
charlet         1         0         1         0         1         0         1         1         1         1         1         0         0         0         0         0         0         0         0         0         0         0         0         0         0         0         0         0         0         0         0         0         0         0         0         0         0         0         0         0         0         0         0         0         0         0         0         0         0         0         0         0         0         0         0         0         0         0         0         0         0         0         0         0         0         0         0         0         0         0         0         0         0         0         0         0         0         0         0         0         0         0         0         0         0         0         0         0         0         0         0         0         0         0         0         0         0         0         0         0         0         0         0         0         0         0 </td <td></td>																				
Charlorite         2         1         1         5.00         3.4         6         0.0         0.0         1.0         North Bakets Astan         2.2         2.4         2.923         3.8         2.0         0.0         0.0           Caestal Carolina         3         1         2.333         16         2.2         1.0         0.0         2.8         1.0         0.0         1.0         0.0         1.0         0.0         1.0         0.0         1.0         0.0         1.0         0.0         0.0         0.0         0.0         0.0         0.0         0.0         0.0         0.0         0.0         0.0         0.0         0.0         0.0         0.0         0.0         0.0         0.0         0.0         0.0         0.0         0.0         0.0         0.0         0.0         0.0         0.0         0.0         0.0         0.0         0.0         0.0         0.0         0.0         0.0         0.0         0.0         0.0         0.0         0.0         0.0         0.0         0.0         0.0         0.0         0.0         0.0         0.0         0.0         0.0         0.0         0.0         0.0         0.0         0.0         0.0         0.0												-		•						
Clearstart         Constrait         Constrait <thconstrait< th=""> <thconstrait< th=""> <th< td=""><td></td><td>•</td><td></td><td></td><td></td><td></td><td></td><td></td><td></td><td></td><td></td><td>-</td><td></td><td>-</td><td></td><td></td><td></td><td></td><td></td><td></td></th<></thconstrait<></thconstrait<>		•										-		-						
Colorado         2         2         0         100         Colorado         8         7         1         800         000           Dales Expirist         18         8         55         65         64         24         44         400         Northern lines         5         3         1         100         62         55         0         0.00         000           Dales State         3         3         0         1000         22         100         100         100         100         100         100         100         100         100         100         100         100         100         100         100         100         100         100         100         100         100         100         100         100         100         100         100         100         100         100         100         100         100         100         100         100         100         100         100         100         100         100         100         100         100         100         100         100         100         100         100         100         100         100         100         100         100         100         10		6				34			1-2				24	2			74		0-0	0-0
Draiphon         13         8         5         65         66         42         4.1         4.4         0.0         Northern line         3         3         0         0.00         34         10         30         0.00         24         00         0.00          Delaksare         3         0         1.000         22         15         1.0         0.0         22         30         0.00         24         30         0.00         24         30         0.00         24         30         0.00         24         30         0.00         24         30         0.00         24         30         0.00         24         30         0.00         0.00         27         30         0.0         23         0.0         0.00         1         1         1         0         1.00         1         0.0         0.0         1.0         0.00         1.0         0.00         1.0         0.00         1.0         0.00         1.0         0.00         1.0         0.00         1.0         0.00         1.0         0.00         0.00         0.00         0.00         0.00         0.00         0.00         0.00         0.00         0.00         0.00         0.00														-						
Dales         Dales         Participandia         Parinterinterinterint         Partinterint <td></td> <td>-</td> <td></td> <td></td> <td></td> <td></td> <td></td> <td></td> <td></td> <td></td>												-								
Delexare         3         3         0         1.00         2         1.5         1.0         0.00         2.0         Northwesters         1.1         2         1.000         1.00         1.5         1.1         0         1.000         1.00         1.5         1.1         0         1.000         1.00         1.0         0.0         0.0           Delase         6         5         1         8.23         3.9         2.7         5.1         0.0         0.0         Northwest Missue State***         1         1         0         0.00         9         1         0.0         0.0         0.0           Exatem Kinucky         1         1         0         0.00         1         0         0.00         1.0         0.0         0.0         0.0         0.0         0.0         0.0         0.0         0.0         0.0         0.0         0.0         0.0         0.0         0.0         0.0         0.0         0.0         0.0         0.0         0.0         0.0         0.0         0.0         0.0         0.0         0.0         0.0         0.0         0.0         0.0         0.0         0.0         0.0         0.0         0.0         0.0         0.0	0											-		-						
Delta Stata         Delta         2         3         A00         2.7         38         0.0         2.7         38         0.0         0.0         Northweat Missoni Stater 11         9         1         80         1         0.0         0.0         Delta           Eastern Kantuk         1         1         0         1000         1         10         0.0         0.0         100         0.0         100         0.0         100         0.0         100         0.0         100         0.0         100         0.0         100         100         100         100         100         100         100         100         100         100         100         100         100         100         100         100         100         100         100         100         100         100         100         100         100         100         100         100         100         100         100         100         100         100         100         100         100         100         100         100         100         100         100         100         100         100         100         100         100         100         100         100         100         1000				-										-						
Drake         6         5         1         8.33         39         27         5-1         0.0         0.0         Notte Bane         3         2         1         0         0.00         9         1         1.0         0.00         0.0           Eastern Michigen         15         14         0.1         0.00         2.0         0.0         0.00         1.0         0.00         5.83         152         1.0         0.00         1.0         0.00         1.0         0.00         1.0         0.0         0.00         1.0         0.00         1.0         0.0         0.00         1.0         0.00         1.0         0.0         0.0         0.0         0.0         0.0         0.0         0.0         0.0         0.0         0.0         0.0         0.0         0.0         0.0         0.0         0.0         0.0         0.0         0.0         0.0         0.0         0.0         0.0         0.0         0.0         0.0         0.0         0.0         0.0         0.0         0.0         0.0         0.0         0.0         0.0         0.0         0.0         0.0         0.0         0.0         0.0         0.0         0.0         0.0         0.0		-												2				• •		
Eastern Kentugen         19         18         1         9.47         188         44         18.1         0.0         0.0         Note Dame         3         2         1         66         10         0.0         11           Eastern Kentugen         15         14         1         0         1.000         8         0.00         1.00         8         0.00         1.0         0.000         1.000         8         0.00         1.000         1.000         1.000         8         0.00         0.00         0.00         1.000         1.000         1.000         1.000         1.000         1.000         1.000         1.000         1.000         1.000         1.000         1.000         1.000         1.000         1.000         1.000         1.000         1.000         1.000         1.000         1.000         1.000         1.000         1.000         1.000         1.000         1.000         1.000         1.000         1.000         1.000         1.000         1.000         1.000         1.000         1.000         1.000         1.000         1.000         1.000         1.000         1.000         1.000         1.000         1.000         1.000         1.000         1.000         1.000														1						
Estern Kenucky         1         1         0         1         0         1         0         1         0         1         0         0         0         0         0         0         0         0         0         0         0         0         0         0         0         0         0         0         0         0         0         0         0         0         0         0         0         0         0         0         0         0         0         0         0         0         0         0         0         0         0         0         0         0         0         0         0         0         0         0         0         0         0         0         0         0         0         0         0         0         0         0         0         0         0         0         0         0         0         0         0         0         0         0         0         0         0         0         0         0         0         0         0         0         0         0         0         0         0         0         0         0         0         0         0		-		•								-		-			-			
East Traves Bajnist         2         0         2         0.00         1         6         0.4         0         4.2         2.1         0.0           Eckerd         1         1         0         1000         2         0.0         0.0         0.0         0.0         0.0         0.0         0.0         0.0         0.0         0.0         0.0         0.0         0.0         0.0         0.0         0.0         0.0         0.0         0.0         0.0         0.0         0.0         0.0         0.0         0.0         0.0         0.0         0.0         0.0         0.0         0.0         0.0         0.0         0.0         0.0         0.0         0.0         0.0         0.0         0.0         0.0         0.0         0.0         0.0         0.0         0.0         0.0         0.0         0.0         0.0         0.0         0.0         0.0         0.0         0.0         0.0         0.0         0.0         0.0         0.0         0.0         0.0         0.0         0.0         0.0         0.0         0.0         0.0         0.0         0.0         0.0         0.0         0.0         0.0         0.0         0.0         0.0         0.0				-										Ó						
ckerd         i         1         0         1         0         1         0         1         0         1         0         1         0         1         0         1         0         1         0         1         0         1         0         1         0         1         0         1         0         1         0         0         1         0         1         0         1         0         1         0         1         0         0         0         0         0         0         0         0         0         0         0         0         0         0         0         0         0         0         0         0         0         0         0         0         0         0         0         0         0         0         0         0         0         0         0         0         0         0         0         0         0         0         0         0         0         0         0         0         0         0         0         0         0         0         0         0         0         0         0         0         0         0         0         0         0 <td></td>																				
Empire State         13         8         5         6         7         4         10         Oklahoma Ciry         24         23         1         958         217         82         150         8.1         0.0           Evangel         20         0         0         0         0         0         0         0         0         0         0         0         0         0         0         0         0         0         0         0         0         0         0         0         0         0         0         0         0         0         0         0         0         0         0         0         0         0         0         0         0         0         0         0         0         0         0         0         0         0         0         0         0         0         0         0         0         0         0         0         0         0         0         0         0         0         0         0         0         0         0         0         0         0         0         0         0         0         0         0         0         0         0         0         0<																				
evansylle         89         69         2.5         710         669         2.5         710         720         751         720         751         720         751         720         751         720         751         720         751         720         751         720         750         720         750         720         750         720         750         720         750         720         750         720         750         720         750         720         750         720         750         720         750         720         750         720         750         720         750         720         750         720         750         720         750         720         750         720         750         720         750         720         750         720         750         720         750         720         750         720         750         720         750         720         750         720         750         720         750         750         750         750         750         750         750         750         750         750         750         750         750         750         750         750         750         750																				
Florida         47         24         23         511         270         138         8-13         3-2         0maha         2         00         2         0.00         15         0.2         0.0         0         0           Florida Suthe         5         5         0         1.000         34         23         2.0         3.0         0.0         0rogn State         3         2         1         6.67         6.67         6.67         6.67         3.0         0.0         0.0         1.0         0.0         1.0         0.0         1.0         0.0         1.0         1.0         1.0         0.0         0.0         1.0         1.0         0.0         0.0         1.0         1.0         1.0         0.0         0.0         1.0         1.0         1.0         0.0         0.0         1.0         1.0         0.0         0.0         1.0         1.0         0.0         0.0         0.0         1.1         1.0         1.0         1.0         0.0         0.0         1.1         1.0         1.0         1.0         1.0         0.0         1.0         1.0         1.0         1.0         1.0         1.0         1.0         1.0         1.0         1.0<																				
Florids Southern         3         2         1         667         9         64         35         646         672         452         33:14         29:20         2.1           Fordman         1         0         1         000         54         8         0.0         0.0         0.00         1         1         0         1.000         8         1         0.0         0.0         2.1           Fordman         1         0         1.000         2         0         0.00         0.0         0.0         0.0         Particitation         1         1         0.00         8         8         0.0         0.0         1.0           George Mashington         3         2         0         1.000         2.5         1.4         0.0         0.0         2.0         Paperdine         2         1         1.000         11         2.3         0         1.00         0.0         1.0         0.0         0.0         1.0         0.0         1.0         0.0         0.0         1.0         0.0         1.0         0.0         0.0         1.0         0.0         0.0         1.0         0.0         0.0         0.0         0.0         0.0         0.0<																				
Florids State         5         5         0         1         000         5         8         0.0         0.0         0.1         0.000         5         8         0.0         0.0         0.1         0.000         8         0.0         0.0         0.1         0.00         8         0.00         0.0         0.00         0.0         0.0         0.0         0.0         0.0         0.0         0.0         0.0         0.0         0.0         0.0         0.0         0.0         0.0         0.0         0.0         0.0         0.0         0.0         0.0         0.0         0.0         0.0         0.0         0.0         0.0         0.0         0.0         0.0         0.0         0.0         0.0         0.0         0.0         0.0         0.0         0.0         0.0         0.0         0.0         0.0         0.0         0.0         0.0         0.0         0.0         0.0         0.0         0.0         0.0         0.0         0.0         0.0         0.0         0.0         0.0         0.0         0.0         0.0         0.0         0.0         0.0         0.0         0.0         0.0         0.0         0.0         0.0         0.0         0.0																				
Fordmann         1         0         1         00         0         0         0         1         Parific Luthrean         1         1         0         1.000         8         1         0.00         0.0         1.00           Frasso State         1         1         0         1.000         8         8         0.00         1.00         6         4         0.00         0.00         2.0         Perperdine         2         1         1         0         1.000         8         8         0.0         0.0         1.1           Georgia         43         3         0         1.000         17         10         0.0         0.00         2.1         1         1.000         8         8         0.0         0.0         1.1           Georgia         44         1         0.00         17         16         0.0         1.2         Rice*         59         40         18         868         331         218         23.4         11         2.3         10         0.0         0.0         1.2         Rice*         59         4         1         80.0         36         19         0.0         3.1         10         0.0         30.0 <td></td>																				
Georgie Massington         2         2         2         0         1.000         7         10         0.0         0.0         2.0         Pergredme         2         1         1         500         8         8         0.0         0.0         1.1           Georgia         43         24         19         558         294         237         15.6         8.12         1.1         1         1         0         1.000         6         2         1.0         0.0         0.0           Georgia         1         1         2.030         8         10         0.0         0.0         1.2         Rice"         59         40         18         666         331         218         2.34         15.11         2.3           Georgia         2         1         1         0.1000         19         7         1.0         0.0         31         0.0         31         0.0         31         0.0         31         0.0         31         0.0         31         0.0         31         0.0         31         0.0         31         0.0         31         0.0         0.0         31         0.0         0.0         31         0.0         0.0		1																		
Georgia         Washington         3         3         0         1.000         25         14         0.0         0.0         Princeton         1         1         0         1.000         1         27         13.0         2.0         0.0          Georgia         43         24         19         558         294         237         15.6         8.12         1.1         Princeton         1         1         0         1.000         6         2.1         1.0         0.0         0.0         0.0         1.2         Rice*         59         40         18         668         31         2.18         2.34         15.11         2.3           Gonzage         2         1         1         0.00         0.0         0.0         44         0.00         San Diego State         2         2         0.1000         19         0.0         3.0         0.00         1.00         1.00         San Diego State         2         2         0.1000         18         1.00         0.0         1.00         San Diego State         2         2         0.00         1.00         0.0         0.00         1.00         1.00         0.00         1.00         0.00         0.00         0.00		1	-	-			-						-	-			•			
Georgia         43         24         19         558         294         237         15-6         8-12         1-1         Price         59         40         18         686         331         21         2.33         9         10         0.0         0.0         1.2         Rice         59         40         18         686         331         218         23.4         15.11         2.33           Granzga         2         1         1         500         8         10         0.0         0.1         1.40         Saint Louis         9         0         1.000         12         746         8.4         1.0         0.0         0.0         Gamaga         2         0         1.000         12         746         8.4         8.1         8.00         36         19         0.0         3.1         1.0         Saint Louis         9         0         1.00         1.0         Saint Louis         9         0         1.00         1.0         Saint Louis         9         0         1.00         1.0         1.00         Saint Louis         9         0         1.00         1.0         1.00         1.0         1.00         1.0         1.00         1.0         1.00<		_												•						
Georgia Tech         3         1         2         333         9         10         0.0         0.0         1.2         Rine*         59         40         18         686         331         218         23.4         15.11         2.3           Gonzaga         2         1         1         0.1000         19         7         1.0         0.0         0.0         San Diego State         5         4         1         800         36         19         0.0         3.1         1.0           Hawai?         8         4         4         500         51         46         0.0         4.4         0.0         San Diego State         2         2         0         1.000         19         12         0.0         2.0         2.0         0.0         0.0         1.0         Sant Clara         1         1         0.00         10         1.0         1.0         1.0         Sant Clara         1         1         0.0         0.0         Sant Clara         1         1         0.0         0.0         Sant Clara         1         1         1.0         1.0         0.0         0.0         Sant Clara         1         1         1.0         1.0         0.0																				
Gonzapa Grambling State         1         1         500         8         10         0-0         0-1         1-00         Sani Louis         9         9         0         1.000         127         46         8-0         1-0         0-0           Grambling State         1         0         1.000         19         7         10         0-0         San Jues State         2         2         1         800         36         19         0-0         2.0         0-0           Hawai'i Pacific         4         3         1         7.50         31         19         0-0         3.1         0-0         San Jues State         1         1         0         1.000         13         0-0         0-0           Hunsis         5         7         1         9.75         63         35         7.1         0-0         0-0         San Jues State         3         0         1.000         41         11         3.0         0-0         0-0           Hinois State         6         5         1         8.33         66         33         5-1         0-0         0-0         South Carolina         1<1         0         0.0         0-0           Imfaina												-		-						
Hawaii       Barting       8       4       4       500       51       46       0-0       44       0-0       San Jose State       2       2       0       1.000       19       12       0-0       2-0       0-0         Hawaii       Pacific       4       3       1       .750       31       19       0-0       3-1       0-0       San Jose State       1       1       0       1.000       19       12       0-0       0-0       1-0         Hawaii       A       3       0       1.000       33       12       2-0       0-0       10       0       1.000       10       10       1.00       0-0       0-0       0-0       Sinta Clara       3       0       1.000       14       11       3-0       0-0       0-0       0-0       Sinta Clara       3       0       1.000       14       11       3-0       0-0       0-0       Sinta Clara       3       0       1.000       18       7       0-0       1.00       3       0-0       0-0       Sinta Clara       1       1       0       1.000       18       17       11.1       3-0       0-0       0       Sinta Clara       1		2	1	1				0-0						0						
Hawai'i Pacific       4       3       1       750       31       19       0.0       3.1       0.0       Santa Clara       1       1       0       1.000       10       3       0.0       0.0       1.0         Houston       63       37       26       587       370       308       17.7       1416       64       School of the Ozarks       9       8       1       889       81       24       81       0.0       0.0       0.0       0.0       0.0       0.0       0.0       0.0       0.0       0.0       0.0       0.0       0.0       0.0       0.0       0.0       0.0       0.0       0.0       0.0       0.0       0.0       0.0       0.0       0.0       0.0       0.0       0.0       0.0       0.0       0.0       0.0       0.0       0.0       0.0       0.0       0.0       0.0       0.0       0.0       0.0       0.0       0.0       0.0       0.0       0.0       0.0       0.0       0.0       0.0       0.0       0.0       0.0       0.0       0.0       0.0       0.0       0.0       0.0       0.0       0.0       0.0       0.0       0.0       0.0       0.0       0.0 </td <td></td> <td></td> <td></td> <td>-</td> <td></td> <td></td> <td></td> <td></td> <td></td> <td></td> <td></td> <td></td> <td></td> <td>•</td> <td></td> <td></td> <td></td> <td></td> <td></td> <td></td>				-										•						
Houston         63         37         26         587         370         308         17.7         14.16         6.3         School of the 0zarks         9         8         1         889         81         24         8.1         0.0         0.0           Illinois         3         3         0         1.000         33         12         2.0         0.0         1.0         Siena         3         3         0         1.00         41         11         3.0         0.0         0.0           Illinois         6.1         3.35         66         3.5         5.1         0.0         0.0         South Alabama         1         1         0         1.00         1.4         0.0         0.0           Illinois         5.1         8.3         68         9.3         2.1         0.0         0.0         South Dakta         6         0         1.00         48         6         0.0         0.0         0.0         0.0         South Dakta State         4         3         1         7.50         56         10         3.1         0.0         0.0         0.0         Southeast Missouri State         5         4         .556         52         7         54														-						
Illinois-Chicago       8       7       1       8.75       6.3       35       7.1       0.0       0.0       SMU       26       22       4       8.46       135       7.1       1.0       1.1.4       0.0         Illinois-Edwardsville       2       1       1       500       9       8       1.1       0.0       0.00       South Alabama       1       1       0       1.000       8       7       0.0       1.0       0.0         Illinois-Edwardsville       2       1       1       500       8       16       1.0       0.0       0.1       South Dakota       6       6       0       1.000       48       6       6.0       0.0       0.0         Indiana State       15       11       4       7.33       89       68       9.3       2.1       0.0       South Dakota       6       6       0       1.000       48       6       6.0       0.0       0.0         lowa       2       2       0       1.000       16       34       11.0       0.0       Southeast Missouri State       9       5       4       .556       52       37       5.4       0.0       0.0																				
Illinois-Edwardsville         2         1         1         500         9         8         1-1         0.0         0.0         South Alabama         1         1         0         1.000         8         7         0.0         1-0         0.0           Illinois State         6         5         1         8.33         66         33         5-1         0.0         0.0         South Carolina         54         30         24         .566         32         341         15-7         11-13         44           Indiana         2         1         1         0.0         0.0         0.0         South Dakota         6         6         0         1.000         48         6         0         0.0         0.0           lowa         2         2         0         1.000         33         10         0.0         0.0         Southeastmissouristate         9         5         4         .556         52         37         5-4         0.0         0.0         Southeast         Missouristate         9         5         4         .556         10         0.0         0.0         Southeast         Missouristate         9         5         4         .56         0.0 <td></td>																				
Illinois State         6         5         1         8.33         66         33         5.1         0.0         0.0         South Carolina         54         30         24         .556         324         341         15.7         11.13         44           Indiana State         15         11         4         .733         89         68         9.3         2.1         0.0         South Dakota State         4         0         1.000         48         6         6.0         0.0         0.0         0.0           lowa         2         2         0         1.000         116         34         11.0         0.0         South Dakota State         4         4         0         1.000         49         25         4.0         0.0         0.0           kansas         48         36         15         320         23         3.0         0.0         Southeast Misson State         2         2         0         1.000         16         2.00         0.0         0.0         0.0         1.000         25         15         0.0         0.0         0.0         1.0         2.0         1.000         1.000         1.0         0.0         0.0         1.0         0				-																
Indiana       2       1       1       500       8       16       1-0       0-0       0-1       South Dakota       6       6       0       1.000       48       6       6-0       0-0       0-0         Indiana State       15       11       4       7.33       89       68       9-3       2-1       0-0       South Dakota State       4       3       1       7.50       56       10       3-1       0-0       0-0         Iowa       2       2       0       1.000       33       10       1-0       0-0       10       Southeastern State       4       4       0       1.000       49       25       4-0       0-0       0-0         Kansa       48       36       12       7.50       352       215       33.9       3.3       0-0       Southeast Missoni State       2       2       0       1.000       5       15       0-0       0-0       0-0         Kentucky       52       32       20       6.11       1.1       Southeast Missoni State       2       2       0       0.00       5       15       0.0       0-0       0-0         Lamar       8       5				•																
lowa       2       2       0       1.000       33       10       1.0       0.0       1.0       Southeastm State       4       4       0       1.000       49       25       4.0       0.0       0.0         lowa State       11       11       0       1.000       116       34       11-0       0.0       0.0       Southeast Missour State       9       5       4       5.56       52       37       5.4       0.0       0.0         Kansas       48       36       12       750       352       215       33.9       3.0       0.0       Southeast Missour State       9       5       4       5.56       52       37       6.0       0.0       0.0       0.0         Kansas State       48       29       19       6.04       338       234       28.14       0.4       1.1       Southeast Oklahoma State       2       2       0       0.0       0.1         Le Mayne       3       2       3       36       51       30       31       17.7       13.11       22       Southeast Missisipipi       12       4       8       3.33       63       87       2.1       2.7       0.0       0.0				-																
Iowa State         11         11         0         1.000         116         34         11-0         0-0         0-0         Southeast Missouri State         9         5         4         .556         52         37         5-4         0-0         0-0           Kansas         48         36         12         .750         352         215         33.9         0.0         Southeast Missouri State         2         2         0         1.000         29         16         2-0         0-0         0-0           Kantucky         52         32         20         615         390         313         1.77         13.11         2.2         Southern Mississippi         12         4         8         3.33         63         87         2-1         2.7         0-0           Lamar         8         5         3         6.67         15         13         1-0         0-0         1-1         Southwest Baptist         18         18         0         1.000         244         45         18.0         0-0         0-0         0-0         Southwest Baptist         18         18         0         1.000         244         0-0         Stafford         1<         3																				
Kansas       48       36       12       .750       352       215       33.9       3.3       0.0       Southeast Oklahoma State       2       2       0       1.000       29       16       2.0       0.0       0.0       0.1         Kansas State       48       29       19       .604       338       234       28.14       0.4       1.1       Southern California       1       0       1       .000       5       15       0.0       0.0       0.1         Lamar       8       5       3       625       57       46       5.1       0.0       1.1       Southern Illinois       9       3       6       .333       28       54       3.6       0.0       0.0       0.0         Le Mayne       3       2       1       .667       15       13       1.0       0.0       1.1       Southwest Baptist       18       18       0.1000       24       45       18.0       0.00       0.0       0.0       Southern Mississippi       12       4       13       .250       15       21       1.3       0.0       0.0       0.0       0.0       Southern California       1       3       .250       15       0.0 </td <td></td>																				
Kansas State482919.60433823428·140.41·1Southern California101.0005150·00·00·1Kentucky523220.61539031317·713·112·2Southern Illinois936.33328543-60·00·00·1Lamar853.62557465-10·00·2Southern Mississippi1248.33363872·12·70·0Le Moyne321.66715131·00·01·1Southern Mississippi1248.33363872·12·70·0Lincoln2201.000110·01·1Southern State181801.0002444518·00·00·0Long Beach State1367.46173834·32·40·0Staford413.25014210·00·11·2Louisiana College101.0005120·00·10·0St. Cloud State*320.33334302·00·00·1Louisiana College101.0005120·00·10·20·2St. Cloud State*3301.000248 </td <td></td> <td>-</td> <td></td> <td></td> <td></td> <td></td> <td></td> <td></td>														-						
Lamar       8       5       3       .625       57       46       5-1       0-0       0-2       Southern Mississippi       12       4       8       .333       63       87       2-1       2-7       0-0         Le Moyne       3       2       1       .667       15       13       1-0       0-0       1-1       Southwest Baptist       18       18       0       1.000       244       45       18-0       0-0       0-0         Lincoln       2       2       0       1.000       18       2       2-0       0-0       0-0       Southwest Baptist       18       18       0       1.000       244       45       18-0       0-0       0-0         Long Beach State       13       6       7       .461       73       83       4.3       2.4       0-0       Stanford       4       1       3       .250       14       21       0-0       0-1       1.2       Louisiana-Lafayette       5       1       4.200       22       32       1.0       0-2       0-2       St. Edwards       2       1       1.500       14       0-0       0-1       1.0         Louisiana-Lafayette       5       <																				
Le Moyne       3       2       1       .667       15       13       1.0       0.0       1.1       Southwest Baptist       18       18       0       1.000       244       45       18.0       0.0       0.0         Lincoln       2       2       0       1.000       18       2       2.0       0.0       0.0       Southwestern State       4       1       3       .250       15       21       1.3       0.0       0.0         Long Beach State       13       6       7       .461       73       83       4.3       2.4       0.0       Stanford       4       1       3       .250       14       21       0.0       0.1       1.2         Louisiana College       1       0       1       .000       5       12       0.0       0.1       0.0       Stanford       4       1       3       .250       14       21       0.0       0.1       1.2         Louisiana Monroe       14       7       7       .500       88       78       2.1       5.5       0.1       Stephen F. Austin       2       2       0       1.000       24       8       1.0       0.0       1.0														-						
Lincoln       2       2       0       1.000       18       2       2.0       0.0       0.0       Southwestern State       4       1       3       2.50       15       21       1.3       0.0       0.0         Long Beach State       13       6       7       .461       73       83       4.3       2.4       0.0       Stanford       4       1       3       .250       14       21       0.0       0.1       1.2         Louisiana College       1       0       1       .000       5       12       0.0       0.1       0.0       St. Cloud State*       3       2       0       .833       34       30       2-0       0.0       0.0         Louisiana-Monroe       14       7       7       .500       88       78       2.1       5.5       0.1       Stephen F. Austin       2       2       0       1.000       2.4       8       1.0       0.0       0.0       0.0       0.0       0.0       0.0       0.0       0.0       0.0       0.0       0.0       0.0       0.0       0.0       0.0       0.0       0.0       0.0       0.0       0.0       0.0       0.0       0.0       0.																				
Long Beach State       13       6       7       .461       73       83       4.3       2.4       0.0       Stanford       4       1       3       .250       14       21       0.0       0.1       1.2         Louisiana College       1       0       1       .000       5       12       0.0       0.1       0.0       St. Cloud State*       3       2       0       .833       34       30       2.0       0.0       0.0         Louisiana-Lafayette       5       1       4       .200       22       32       1.0       0.2       0.2       St. Edwards       2       1       1       5.00       15       14       0.0       0.1       1.0         Louisiana-Monroe       14       7       7       .500       88       78       2.1       5.5       0.1       Stephen F. Austin       2       2       0       1.000       34       8       0.0       0.0       0.1       1.0         Louisiana Tech       24       21       3       .875       204       98       11.0       6.2       4.1       St. John's       3       3       0       1.000       34       8       0.0       0.0				-																
Louisiana-Lafayette       5       1       4       .200       22       32       1-0       0-2       0-2       St. Edwards       2       1       1       .500       15       14       0-0       0-1       1-0         Louisiana-Monroe       14       7       7       .500       88       78       2-1       5-5       0-1       Stephen F. Austin       2       2       0       1.000       24       8       1-0       0-0       1-0         Louisiana Tech       24       21       3       .875       204       98       11-0       6-2       4-1       St. John's       3       3       0       1.000       24       8       1-0       0-0       0-0       1-0         Loyola (La.)       2       0       2       0.00       11       20       0-0       0-2       0-0       St. Mary's (Texas)       4       2       2       .000       34       15       3-0       0-0       0-0       0-0       15       3       2-0       0-0       0-0       0-0       15       3       2-0       0-0       0-0       0-0       16       4       2       2.500       13       8       0-0       2-2																				
Louisiana-Monroe       14       7       7       .500       88       78       2.1       5.5       0.1       Stephen F. Austin       2       2       0       1.000       24       8       1.0       0.0       1.0         Louisiana Tech       24       21       3       .875       204       98       11.0       6.2       4.1       St. John's       3       3       0       1.000       24       8       1.0       0.0       1.0         Loyola (La.)       2       0       2       0.00       11       20       0.0       0.2       0.0       St. John's       3       3       0       1.000       34       15       3.0       0.0       0.0       0.0         Loyola (La.)       2       0       2       0.00       11       20       0.0       0.2       0.0       St. Mary's (Texas)       4       2       2       500       13       8       0.0       2.2       0.0         Lyola Marymount       1       0       1       0.00       3       8       0.0       0.0       15       13       8       0.0       2.2       0.0       0.0       0.0       0.0       1.0       1.000 </td <td>Louisiana College</td> <td></td> <td></td> <td>•</td> <td></td> <td></td> <td></td> <td></td> <td></td> <td></td> <td></td> <td></td> <td></td> <td>-</td> <td></td> <td></td> <td></td> <td></td> <td></td> <td></td>	Louisiana College			•										-						
Louisiana Tech         24         21         3         .875         204         98         11.0         6-2         4-1         St. John's         3         3         0         1.000         34         15         3-0         0-0         0-0           Loyola (La.)         2         0         2         .000         11         20         0-0         0-2         0-0         St. Mary's (Texas)         4         2         2         .500         13         8         0-0         2-2         0-0           Loyola Marymount         1         0         1         .000         3         8         0-0         0-0         0-1         St. Olaf         2         2         0         1.000         15         3         2-0         0-0         0-0           LSU         77         26         51         .338         382         571         13·18         10·26         3-7         TCU         64         45         19         .703         414         320         25·2         19·17         1-0           Lubbock Christian         4         4         0         1.000         34         9         4-0         0-0         0-0         Texas         81 </td <td></td> <td>•</td> <td></td> <td></td> <td></td> <td></td> <td></td> <td></td>														•						
Loyola (La.)       2       0       2       .000       11       20       0.0       0.2       0.0       St. Mary's (Texas)       4       2       2       .500       13       8       0.0       2.2       0.0         Loyola Marymount       1       0       1       .000       3       8       0.0       0.0       0.1       St. Mary's (Texas)       4       2       2       .500       13       8       0.0       2.2       0.0         Loyola Marymount       1       0       1       .000       3       8       0.0       0.0       0.1       St. Olaf       2       2       0       1.000       15       3       2.0       0.0       0.0         LSU       77       26       51       .338       382       571       13.18       10.26       3.7       TCU       64       45       19       .703       414       320       25.2       19.17       1.0         Lubbock Christian       4       4       0       1.000       34       9       4.0       0.0       0.0       Texns       81       27       44       326       29       13.8       10.15       2.1         Luther																				
Loyola Marymount         1         0         1         .000         3         8         0-0         0-0         0-1         St. Olaf         2         2         0         1.000         15         3         2-0         0-0         0-0         0-0           LSU         77         26         51         .338         382         571         13-18         10-26         3-7         TCU         64         45         19         .703         414         320         25-2         19-17         1-0           Lubbock Christian         4         4         0         1.000         47         9         4-0         0-0         0-0         Tennessee         49         25         24         .510         326         299         13-8         10-15         2-1           Luther         4         4         0         1.000         34         9         4-0         0-0         0-0         Texas         81         27         54         .333         328         539         12-15         13-28         2-11           Maine         1         1         0         0-00         0-0         1-0         Texas A&M         64         29         35																				
Lubbock Christian         4         0         1.000         47         9         4-0         0-0         0-0         Tennessee         49         25         24         .510         326         299         13-8         10-15         2-1           Luther         4         4         0         1.000         34         9         4-0         0-0         0-0         Texas         81         27         54         .333         328         539         12-15         13-28         2-11           Maine         1         0         1.000         14         0         0-0         0-0         Texas         64         29         35         .453         319         337         11-16         16-17         2-2	Loyola Marymount	1	Ō	1	.000	3	8	0-0	0-0	0-1	St. Olaf	2	2	0	1.000	15	3	2-0	0-0	0-0
Luther         4         0         1.000         34         9         4-0         0-0         Texas         81         27         54         .333         328         539         12-15         13-28         2-11           Maine         1         0         1.000         14         0         0-0         0-0         Texas         64         29         35         .453         319         337         11-16         16-17         2-2																				
Maine 1 1 0 1.000 14 0 0.0 0.0 1.0 Texas A&M 64 29 35 .453 319 337 11.16 16.17 2.2																				
		4	3	1		11	11	3-1		0-0										



# **ARKANSAS VS. ALL OPPONENTS**

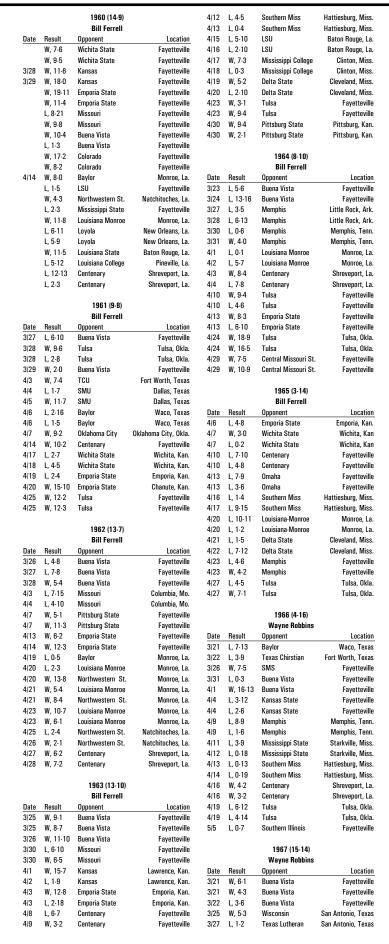
Opponent	G	w	L	Win%	^UA	^OPP	Home	Awav	Neu.
Texas Lutheran	3	1	2	.333	12	14	0-0	1.1	0-1
Texas-Pan American	20	5	15	.250	71	100	1-0	4-11	0-4
Texas-San Antonio	13	10	3	.769	103	53	4-1	6-2	0-0
Texas State	1	1	0	1.000	6	5	1-0	0-0	0-0
Texas Tech	56	42	14	.750	462	300	21-6	20-7	1-1
Texas Wesleyan	7	6	1	.857	60	34	6-1	0-0	0-0
Trinity	4	2	2	.500	21	36	0-0	2-1	0-1
Troy	6	5	1	.833	64	31	3-0	2-1	0-0
Tulane	2	1	1	.500	9	3	0-0	1-1	0-0
Tulsa	41	20	21	.488	221	211	13-7	7-14	0-0
UCLA	2	0	2	.000	7	11	0-2	0-0	0-0
Union	4	1	3	.250	11	18	1-1	0-2	0-0
UNLV	3	0	3	.000	14	24	0-0	0-3	0-0
Upper Iowa	3	2	1	.667	16	17	2-1	0-0	0-0
Utah	3	3	0	1.000	18	7	3-0	0-0	0-0
UT Martin	1	1	0	1.000	6	2	1-0	0-0	0-0
Valparaiso	1	1	0	1.000	7	3	1.0	0-0	0-0
Vanderbilt	49	27	22	.551	302	269	14-9	13-8	0-5
Virginia	1	1	0	1.000	4	3	0-0	0-0	1-0


Opponent	G	W	L	Win%	^UA	^OPP	Home	Away	Neu.
Washington	1	0	1	.000	2	5	0-0	0-0	0-1
Washington State	10	7	3	.700	55	48	5-1	0-1	2-1
Western Illinois	4	4	0	1.000	39	20	4-0	0-0	0-0
Western Kentucky	2	2	0	1.000	13	5	2-0	0-0	0-0
Western Michigan	9	7	2	.778	99	54	2-0	0-0	5-2
West Texas State	2	0	2	.000	7	9	0-0	0-0	0-2
West Virginia	1	1	0	1.000	7	2	0-0	0-0	1-0
Wichita State	42	20	22	.476	211	226	13-2	7-17	0-3
William Carey	1	0	1	.000	0	1	0-0	0-1	0-0
William Jewell	13	10	3	.769	79	37	10-3	0-0	0-0
Wisconsin	9	8	1	.889	72	12	7-1	0-0	1-0
Wisconsin-Milwaukee	9	9	0	1.000	103	32	9-0	0-0	0-0
Wisconsin-Osh Kosh	10	9	1	.900	88	31	9-1	0-0	0-0
Wright State	3	3	0	1.000	21	11	3-0	0-0	0-0
Yankton	5	5	0	1.000	26	11	5-0	0-0	0-0
TOTALS	2589	1625	958	.629	17,309	12,870	1043-341	451-489	131-128

* - includes one tie (Arkansas has six ties in program history), ^ - runs Bold indicates 2012 opponent Records since the 1960 season

## **ARKANSAS RECORD BY DATE**

		Februa	ary			21	27-10	.730	17-3	10-7	0-0	6	12-3	.800	11.2	1.1	0-0
Day	W-L	Win%	Home	Away	Neu.	22	22-13	.629	13-6	8-7	1-0	7	11-6	.647	6-1	5-5	0-0
2	1-0	1.000	0-0	1.0	0-0	23	21-12	.636	13-3	8-9	0-0	8	8-13	.381	5-2	3-9	0-2
3	0-1	.000	0-0	0-1	0-0	24	12-10	.545	7-6	5-4	0-0	9	10-8	.556	5-1	3-7	2-0
4	2-0	1.000	1-0	1-0	0-0	25	25-12	.676	22-6	2-6	1.0	10	7.7	.500	4-1	3-5	0-1
5	1-0	1.000	1-0	0-0	0-0	26	16-13-1	.550	14-9-1	2-3	0-1	11	8-7	.533	4-2	3-5	1.0
6	1-0	1.000	1-0	0-0	0-0	27	24-12	.667	18-4	6-2	0-6	12	14-4	.778	4-0	9-2	1-2
7	1-0	1.000	1-0	0-0	0-0	28	20-14	.588	13-5	6-4	1-5	13	7-11	.389	2-2	2-7	3-2
8	0-0	.000	0-0	0-0	0-0	29	9-17	.346	7-6	2-9	0-2	14	8-12	.400	2-4	3-6	3-2
9	2-3	.400	1-0	1-3	0-0	30	15-11	.577	11-3	4-8	0-0	15	11-12	.478	4-4	5-4	2-4
10	4-3	.571	1-0	2-3	1-0	31	24-6	.800	13-4	9-2	2-0	16	4-10	.286	0-3	2-6	2-1
11	10-1	.909	5-0	4-1	1-0	Totals	597-286-4	.675	430-113-4	4 131-143	36-30	17	8-3	.727	5-1	0-1	3-1
12	5-2	.714	4-0	0-2	1-0							18	4-7	.364	3-2	0-4	1.1
13	6-3	.667	4-1	2-1	0-1			Арг	il			19	7-5	.583	4-2	0-1	3-2
14	8-1-1	.850	5-0	2-0-1	1-1	Day	W-L	Win%	Home	Away	Neu.	20	3-8	.273	1-3	0-1	2-4
15	9-3	.750	6-1	2-1	1-1	1	19-13	.594	9.3	10-8	0-2	21	6-6	.500	4-2	1-0	1-4
16	8-4	.667	6-1	2-2	0-1	2	14-12	.538	4-4	10-7	0-1	22	9-5	.643	0-2	3-1	6-2
17	13-1	.929	9-0	3-1	1-0	3	21-9	.700	11-1	10-7	0-1	23	5-7	.417	1-0	0-0	4-7
18	13-3	.813	9-2	2-1	2-0	4	16-15	.516	8-9	8-6	0-0	24	3-5	.375	0-0	0-0	3-5
19	12-5	.706	11-2	1-3	0-0	5	19-12	.613	15-3	4-9	0-0	25	2-5	.286	0-0	1-0	1-5
20	12-3	.800	10-2	2-0	0-1	6	17-14	.548	14-9	3-5	0-0	26	6-5	.545	0-0	0-1	6-4
21	12-2	.857	10-2	1.0	1-0	7	20-7	.741	14-3	6-4	0-0	27	3-6	.333	0-0	0-0	3-6
22	16-4	.800	16-2	0-2	0-0	8	20-10	.667	17.7	3-3	0-0	28	3-4	.429	1-0	0-1	2-3
23	15-3	.833	14-2	1-1	0-0	9	21-7	.750	16-2	5-5	0-0	29	3-3	.500	1-2	0-0	2-1
24	11-5	.688	10-4	1-1	0-0	10	12-13	.480	7-8	5-5	0-0	30	1-3	.250	1.0	0-0	0-3
25	20-5	.800	19-2	0-3	1-0	11	20-10	.667	11-3	9-7	0-0	31	5-2	.714	0-0	0-1	5-1
26	10-7	.588	9-3	1-3	0-1	12	11-14	.440	7-2	4-12	0-0	Totals	217-214	.503	104-69	56-82	57-63
27	17-7	.708	15-3	2-2	0-2	10	20.11	CAE	14-6	6 5	0.0						
	111	./00	10-0	Z-Z	0-2	13	20-11	.645	14.0	6-5	0-0						
28	14-3	.708 .824	<b>7.0</b>	2-2 2-1	0-2 5-2	13	18-10	.045 .643	14-0	0-5 4-6	u∙u 1.0			Jun	e		
												Day	W-L	Jun Win%	e Home	Away	Neu.
28	14-3	.824	7-0	2.1	5-2 3-0	14	18-10	.643	13-4	4-6	1.0	<b>Day</b> 1	<b>W-L</b> 3-0			<b>Away</b> 0-0	<u>Neu.</u> 2-0
28 29	14-3 6-1	.824 .857	7-0 2-0	2-1 1-1	5-2 3-0	14 15	18-10 23-10	.643 .697	13-4 15-2	4-6 8-8	1-0 0-0			Win%	Home		
28 29	14-3 6-1	.824 .857	7-0 2-0 177-27	2-1 1-1	5-2 3-0	<b>14</b> <b>15</b> 16	<b>18-10</b> <b>23-10</b> 16-11	. <b>643</b> . <b>697</b> .593	13-4 15-2 8-4	<b>4-6</b> 8-8 8-7	<b>1-0</b> <b>0-0</b> 0-0	1	3-0	Win% 1.000	Home 1-0	0-0	2-0
28 29	14-3 6-1	.824 .857 .765	7-0 2-0 177-27	2-1 1-1	5-2 3-0	14 15 16 17	<b>18-10</b> <b>23-10</b> 16-11 <b>19-10</b>	.643 .697 .593 .655	13-4 15-2 8-4 11-2	<b>4-6</b> 8-8 8-7 8-8	<b>1-0</b> <b>0-0</b> 0-0 <b>0-0</b>	1 2	3-0 1-3	Win% 1.000 .250	Home 1-0 0-2	0-0 0-0	2-0 1-1
28 29 Totals	14-3 6-1 229-70-1	.824 .857 .765 Marc	7-0 2-0 177-27	2-1 1-1 34-33-1	5-2 3-0 18-10	<b>14</b> 15 16 <b>17</b> 18	<b>18-10</b> <b>23-10</b> 16-11 <b>19-10</b> 17-11	. <b>643</b> . <b>697</b> .593 . <b>655</b> .607	<b>13-4</b> <b>15-2</b> 8-4 <b>11-2</b> 10-1	<b>4-6</b> 8-8 8-7 <b>8-8</b> 7-10	<b>1-0</b> <b>0-0</b> 0-0 <b>0-0</b> 0-0	1 2 3	3-0 1-3 4-4	Win% 1.000 .250 .500	Home 1-0 0-2 2-1	0-0 0-0 0-0	2-0 1-1 2-3
28 29 Totals <u>Day</u>	14-3 6-1 229-70-1 W-L	.824 .857 .765 Marc Win%	7-0 2-0 177-27 :h <u>Home</u>	2-1 1-1 34-33-1 Away	5-2 3-0 18-10 Neu.	14 15 16 17 18 19	<b>18-10</b> <b>23-10</b> 16-11 <b>19-10</b> 17-11 20-12	.643 .697 .593 .655 .607 .625	<b>13-4</b> <b>15-2</b> 8-4 <b>11-2</b> 10-1 5-4	<b>4-6</b> 8-8 8-7 <b>8-8</b> 7-10 15-7	<b>1-0</b> 0-0 0-0 0-0 0-0 0-1	1 2 3 4	3-0 1-3 4-4 5-1	Win% 1.000 .250 .500 .833	Home 1-0 0-2 2-1 2-1	0-0 0-0 0-0 1-0	2-0 1-1 2-3 2-0
28 29 Totals <u>Day</u> 1	14-3 6-1 229-70-1 <u>W-L</u> 16-9	.824 .857 .765 Marc <u>Win%</u> .640	7-0 2-0 177-27 :h <u>Home</u> 9-3	2-1 1-1 34-33-1 <u>Away</u> 2-5	5-2 3-0 18-10 <u>Neu.</u> 5-1	14 15 16 17 18 19 <b>20</b>	<b>18-10</b> <b>23-10</b> 16-11 <b>19-10</b> 17-11 20-12 <b>17-14</b>	.643 .697 .593 .655 .607 .625 .548	<b>13-4</b> <b>15-2</b> 8-4 <b>11-2</b> 10-1 5-4 <b>13-4</b>	<b>4-6</b> <b>8-8</b> 8-7 <b>8-8</b> 7-10 15-7 <b>2-10</b>	<b>1-0</b> 0-0 0-0 0-0 0-0 0-1 <b>2-0</b>	1 2 3 4 5	3-0 1-3 4-4 5-1 5-3	Win% 1.000 .250 .500 .833 .625	Home 1-0 0-2 2-1 2-1 2-1 2-1	0-0 0-0 0-0 1-0 1-2	2-0 1-1 2-3 2-0 2-0
28 29 Totals <u>Day</u> 1 2	14-3 6-1 229-70-1 <u>W-L</u> 16-9 21-7	.824 .857 .765 Marc <u>Win%</u> .640 .750	7-0 2-0 177-27 th <u>Home</u> 9-3 14-2	2-1 1-1 34-33-1 <u>Away</u> 2-5 3-3	5-2 3-0 18-10 <u>Neu.</u> 5-1 4-2	14 15 16 17 18 19 20 21	<b>18-10</b> <b>23-10</b> 16-11 <b>19-10</b> 17-11 20-12 <b>17-14</b> <b>19-14</b>	.643 .697 .593 .655 .607 .625 .548 .576	<b>13-4</b> <b>15-2</b> 8-4 <b>11-2</b> 10-1 5-4 <b>13-4</b> <b>13-5</b>	<b>4-6</b> <b>8-8</b> 8-7 <b>8-8</b> 7-10 15-7 <b>2-10</b> <b>5-9</b>	1-0 0-0 0-0 0-0 0-0 0-1 2-0 1-0	1 2 3 4 5 6	3-0 1-3 4-4 5-1 5-3 4-4	Win% 1.000 .250 .500 .833 .625 .500	Home 1-0 0-2 2-1 2-1 2-1 2-1 2-1	0-0 0-0 0-0 1-0 1-2 1-1	2-0 1-1 2-3 2-0 2-0 1-2
28 29 Totals <u>Day</u> 1 2 3	14-3 6-1 229-70-1 <u>W-L</u> 16-9 21-7 10-6	.824 .857 .765 Marc <u>Win%</u> .640 .750 .625	7-0 2-0 177-27 ch <u>Home</u> 9-3 14-2 6-2	2-1 1-1 34-33-1 <u>Away</u> 2-5 3-3 1-2	5-2 3-0 18-10 <u>Neu.</u> 5-1 4-2 3-2	14 15 16 17 18 19 20 21 22	18-10 23-10 16-11 19-10 17-11 20-12 17-14 19-14 10-15	.643 .697 .593 .655 .607 .625 .548 .576 .400	13-4 15-2 8-4 10-1 5-4 13-4 13-5 2-4	4-6 8-8 8-7 8-8 7-10 15-7 2-10 5-9 8-11	1-0 0-0 0-0 0-0 0-0 0-1 2-0 1-0 0-0	1 2 3 4 5 6 7	3-0 1-3 4-4 5-1 5-3 4-4 2-0	Win% 1.000 .250 .500 .833 .625 .500 1.000	Home 1-0 0-2 2-1 2-1 2-1 2-1 1-0	0-0 0-0 1-0 1-2 1-1 1-0	2-0 1-1 2-3 2-0 2-0 1-2 0-0
28 29 Totals <u>Day</u> 1 2 3 4	14-3 6-1 229-70-1 <u>W-L</u> 16-9 21-7 10-6 18-6	.824 .857 .765 Marc <u>Win%</u> .640 .750 .625 .750	7-0 2-0 177-27 ch <u>Home</u> 9-3 14-2 6-2 14-2	2-1 1-1 34-33-1 <u>Away</u> 2-5 3-3 1-2 2-3	5-2 3-0 18-10 <u>Neu.</u> 5-1 4-2 3-2 2-1	14 15 16 17 18 19 20 21 22 23	<b>18-10</b> <b>23-10</b> 16-11 <b>19-10</b> 17-11 20-12 <b>17-14</b> <b>19-14</b> <b>10-15</b> 18-14	.643 .697 .593 .655 .607 .625 .548 .576 .400 .563	<b>13-4</b> <b>15-2</b> 8-4 <b>11-2</b> 10-1 5-4 <b>13-4</b> <b>13-5</b> <b>2-4</b> 11-5	4-6 8-8 8-7 8-8 7-10 15-7 2-10 5-9 8-11 7-8	1-0 0-0 0-0 0-0 0-1 2-0 1-0 0-1	1 2 3 4 5 6 7 8	3-0 1-3 4-4 5-1 5-3 4-4 2-0 0-3	Win% 1.000 .250 .500 .833 .625 .500 1.000 .000	Home           1·0           0·2           2·1           2·1           2·1           1·0           0·2	0-0 0-0 1-0 1-2 1-1 1-0 0-1	2-0 1-1 2-3 2-0 2-0 1-2 0-0 0-2
28 29 Totals 1 2 3 4 5	14-3 6-1 229-70-1 <u>W-L</u> 16-9 21-7 10-6 18-6 22-4	.824 .857 .765 Marc Win% .640 .750 .625 .750 .846	7-0 2-0 177-27 sh Home 9-3 14-2 6-2 14-2 18-1	2-1 1-1 34-33-1 2-5 3-3 1-2 2-3 4-3	5-2 3-0 18-10 <u>Neu.</u> 5-1 4-2 3-2 2-1 0-0	14 15 16 17 18 19 20 21 22 23 23 24	18-10 23-10 16-11 19-10 17-11 20-12 17-14 19-14 19-14 10-15 18-14 17-11	.643 .697 .593 .655 .607 .625 .548 .576 .400 .563 .607	13-4 15-2 8-4 10-1 5-4 13-4 13-5 2-4 11-5 6-6	4-6 8-8 8-7 8-8 7-10 15-7 2-10 5-9 8-11 7-8 11-3	1-0 0-0 0-0 0-0 0-1 2-0 1-0 0-1 0-1 0-2	1 2 3 4 5 6 7 8 9	3-0 1-3 4-4 5-1 5-3 4-4 2-0 0-3 0-1	Win% 1.000 .250 .500 .833 .625 .500 1.000 .000 .000	Home           1.0           0.2           2.1           2.1           2.1           0.0           0.0	0-0 0-0 0-0 1-0 1-2 1-1 1-0 0-1 0-1	2-0 1-1 2-3 2-0 2-0 1-2 0-0 0-2 0-0
28 29 Totals 1 2 3 4 5 6	14-3 6-1 229-70-1 16-9 21-7 10-6 18-6 22-4 18-9	.824 .857 .765 Marc Win% .640 .750 .625 .750 .846 .667	7-0 2-0 177-27 ch Home 9-3 14-2 6-2 14-2 18-1 12-5	2-1 1-1 34-33-1 2-5 3-3 1-2 2-3 4-3 4-3	5-2 3-0 18-10 Neu. 5-1 4-2 3-2 2-1 0-0 2-1	14 15 16 17 18 19 20 21 22 23 24 25	<b>18-10</b> <b>23-10</b> 16-11 <b>19-10</b> 17-11 20-12 <b>17-14</b> <b>19-14</b> <b>10-15</b> 18-14 <b>17-11</b> 13-14	.643 .697 .593 .655 .607 .625 .548 .576 .400 .563 .607 .481	<b>13-4</b> <b>15-2</b> 8-4 <b>11-2</b> 10-1 5-4 <b>13-4</b> <b>13-5</b> <b>2-4</b> 11-5 <b>6-6</b> 6-1	4-6 8-8 8-7 8-8 7-10 15-7 2-10 5-9 8-11 7-8 11-3 6-13	1-0 0-0 0-0 0-0 0-1 2-0 1-0 0-0 0-1 0-1 0-2 1-0	1 2 3 4 5 6 7 8 9 10	3-0 1-3 4-4 5-1 5-3 4-4 2-0 0-3 0-1 0-0	Win% 1.000 .250 .500 .833 .625 .500 1.000 .000 .000 .000	Home           1.0           0.2           2.1           2.1           2.1           0.0           0.0           0.0           0.0           0.0	0-0 0-0 1-0 1-2 1-1 1-0 0-1 0-1 0-0	2-0 1-1 2-3 2-0 2-0 1-2 0-0 0-2 0-0 0-0
28 29 Totals 1 2 3 4 5 6 7	14-3 6-1 229-70-1 16-9 21-7 10-6 18-6 22-4 18-9 13-8	.824 .857 .765 Marc Win% .640 .750 .625 .750 .846 .667 .619	7-0 2-0 177-27 th Home 9-3 14-2 6-2 14-2 18-1 12-5 12-2	2-1 1-1 34-33-1 2-5 3-3 1-2 2-3 4-3 4-3 4-3 0-5	5-2 3-0 18-10 5-1 4-2 3-2 2-1 0-0 2-1 1-1	14 15 16 17 18 19 20 21 22 23 24 25 26	<b>18-10</b> <b>23-10</b> 16-11 <b>19-10</b> 17-11 20-12 <b>17-14</b> <b>19-14</b> <b>10-15</b> 18-14 <b>17-11</b> 13-14 11-14	.643 .697 .593 .655 .607 .625 .548 .576 .400 .563 .607 .481 .440	13-4 15-2 8-4 10-1 5-4 13-4 13-5 2-4 11-5 6-6 6-1 6-3	4-6 8-8 8-7 8-8 7-10 15-7 2-10 5-9 8-11 7-8 11-3 6-13 5-10	1-0 0-0 0-0 0-0 0-1 2-0 1-0 0-1 0-1 0-2 1-0 0-1	1 2 3 4 5 6 7 8 9 10 11	3-0 1-3 4-4 5-1 5-3 4-4 2-0 0-3 0-1 0-0 1-0	Win%           1.000           .250           .500           .833           .625           .500           1.000           .000           .000           .000           .000           .000	Home           1.0           0.2           2.1           2.1           2.1           0.0           0.0           0.0           0.0           0.0           0.0           0.0           0.0           0.0           0.0	0-0 0-0 1-0 1-2 1-1 1-0 0-1 0-1 0-0 0-0	2-0 1-1 2-3 2-0 2-0 1-2 0-0 0-2 0-0 0-0 0-0 0-0
28 29 Totals 1 2 3 4 5 6 7 8	14-3 6-1 229-70-1 16-9 21-7 10-6 18-6 22-4 18-9 13-8 18-4-1	.824 .857 .765 Marc Win% .640 .750 .625 .750 .846 .667 .619 .804	7-0 2-0 177-27 sh Home 9-3 14-2 6-2 14-2 18-1 12-5 12-2 17-1-1	2·1 1·1 34·33·1 2·5 3·3 1·2 2·3 4·3 4·3 4·3 0·5 1·3	5-2 3-0 18-10 5-1 4-2 3-2 2-1 0-0 2-1 1-1 0-0	14 15 16 17 18 19 20 21 22 23 24 25 26 27	<b>18-10</b> <b>23-10</b> 16-11 <b>19-10</b> 17-11 20-12 <b>17-14</b> <b>19-14</b> <b>10-15</b> 18-14 <b>17-11</b> 13-14 11-14 <b>20-13</b>	.643 .697 .593 .655 .607 .625 .548 .576 .400 .563 .607 .481 .440 .606	13.4 15-2 8-4 11-2 10-1 5-4 13-4 13-5 2-4 13-5 6-6 6-1 6-3 5-3	4-6 8-8 8-7 8-8 7-10 15-7 2-10 5-9 8-11 7-8 11-3 6-13 5-10 14-10	1-0 0-0 0-0 0-1 2-0 1-0 0-1 0-1 1-0 0-1 1-0 0-1	1 2 3 4 5 6 7 8 9 10 11 12	3-0 1-3 4-4 5-1 5-3 4-4 2-0 0-3 0-1 0-0 1-0 1-1	Win% 1.000 .250 .500 .833 .625 .500 1.000 .000 .000 1.000 1.000 .500	Home           1-0           0-2           2-1           2-1           2-1           0-0           0-0           0-0           0-0           1-0           1-0           1-0           1-0           1-0           1-0           1-0           1-0	0.0 0.0 1.0 1.2 1.1 1.0 0.1 0.1 0.0 0.0 0.0	2-0 1-1 2-3 2-0 2-0 1-2 0-0 0-2 0-0 0-0 0-0 0-0 0-0
28 29 Totals 1 2 3 4 5 6 7 8 9	14-3 6-1 229-70-1 16-9 21-7 10-6 18-6 22-4 18-9 13-8 18-4-1 16-12	.824 .857 .765 Marce Win% .640 .750 .640 .750 .640 .846 .667 .619 .804 .804 .571	7-0 2-0 177-27 sh Home 9-3 14-2 6-2 14-2 18-1 12-5 12-2 17-1-1 14-7	2·1 1·1 34·33·1 2·5 3·3 1·2 2·3 4·3 4·3 4·3 0·5 1·3 2·5	5-2 3-0 18-10 5-1 4-2 3-2 2-1 0-0 2-1 1-1 0-0 0-0 0-0	14 15 16 17 18 19 20 21 22 23 24 25 26 27 28	18-10 23-10 16-11 19-10 17-11 20-12 17-14 19-14 10-15 18-14 13-14 11-14 20-13 13-10	.643 .697 .593 .655 .607 .625 .548 .576 .400 .563 .607 .481 .440 .606 .565	13.4 15-2 8-4 11-2 10-1 5-4 13-4 13-5 2-4 11-5 6-6 6-1 6-3 5-3 5-3 7-3	4-6 8-8 8-7 8-8 7-10 15-7 2-10 5-9 8-11 7-8 11-3 6-13 5-10 14-10 6-6	1-0 0-0 0-0 0-1 2-0 1-0 0-1 0-1 1-0 0-1 1-0 0-1	1 2 3 4 5 6 7 8 9 10 11 12 13	3.0 1.3 4.4 5.1 5.3 4.4 2.0 0.3 0.1 0.0 1.0 1.1 1.1	Win%           1.000           .250           .500           .833           .625           .500           1.000           .000           .000           .000           .000           .000           .000           .000           .000           .000           .000           .000           .000           .000           .000           .000	Home           1.0           0.2           2.1           2.1           2.1           0.0           0.0           0.0           0.0           0.0           1.0           0.0           0.0           1.0           1.0           0.0           0.0           0.0           0.0           0.0           0.0           0.0           0.0	0-0 0-0 1-0 1-2 1-1 1-0 0-1 0-1 0-0 0-0 0-0 0-1 0-1	2.0 1.1 2.3 2.0 2.0 1.2 0.0 0.2 0.0 0.0 0.0 0.0 0.0 0.0 1.0
28 29 Totals 1 2 3 4 5 6 7 8 9 10	14-3 6-1 229-70-1 16-9 21-7 10-6 18-6 22-4 18-9 13-8 18-4-1 16-12 27-5	.824 .857 .765 Marce Win% .640 .750 .640 .750 .640 .846 .667 .619 .804 .571 .844	7-0 2-0 177-27 8- <b>Home</b> 9-3 14-2 6-2 14-2 18-1 12-5 12-2 17-1-1 14-7 22-3	2·1 1·1 34·33·1 2·5 3·3 1·2 2·3 4·3 4·3 4·3 0·5 1·3 2·5 5·2	5-2 3-0 18-10 5-1 4-2 3-2 2-1 0-0 2-1 1-1 0-0 0-0 0-0 0-0	14 15 16 17 18 19 20 21 22 23 24 25 26 27 28 29	18-10 23-10 16-11 19-10 17-11 20-12 17-14 19-14 10-15 18-14 17-11 13-14 20-13 13-10 19-6	.643 .697 .593 .655 .607 .625 .548 .576 .400 .563 .481 .440 .606 .565 .760	13.4 15.2 8.4 11.2 10.1 5.4 13.4 13.5 2.4 11.5 6.6 6.1 6.3 5.3 7.3 14.1 13.3	4-6 8-8 8-7 8-8 7-10 15-7 2-10 5-9 8-11 7-8 11-3 6-13 5-10 14-10 6-6 4-3	1-0 0-0 0-0 0-0 0-1 2-0 1-0 0-1 0-1 1-0 0-1 1-0 0-1 1-0 0-1 1-2	1 2 3 4 5 6 7 8 9 10 11 12 13 14	3.0 1.3 4.4 5.1 5.3 4.4 2.0 0.3 0.1 0.0 1.0 1.1 1.1 0.0	Win% 1.000 .250 .500 .833 .625 .500 1.000 .000 .000 1.000 .500 .500 .500 .000	Home 1.0 0.2 2.1 2.1 2.1 1.0 0.0 0.0 0.0 1.0 1.0 0.0 0	0-0 0-0 1-0 1-2 1-1 1-0 0-1 0-1 0-0 0-0 0-0 0-1 0-1 0-0	2.0 1.1 2.3 2.0 2.0 1.2 0.0 0.2 0.0 0.0 0.0 0.0 1.0 0.0
28 29 Totals 1 2 3 4 5 6 7 8 9 10 11	14-3 6-1 229-70-1 10-6 18-6 22-4 18-9 21-7 10-6 18-6 22-4 18-9 13-8 18-4-1 16-12 27-5 18-5	.824 .857 .765 Marc Win% .640 .750 .625 .750 .846 .667 .619 .804 .571 .844 .571	7-0 2-0 177-27 8- <b>Home</b> 9-3 14-2 6-2 14-2 18-1 12-5 12-2 17-1-1 14-7 22-3 16-2	2·1 1·1 34·33·1 2·5 3·3 1·2 2·3 4·3 4·3 4·3 4·3 1·3 2·5 5·2 2·3	5-2 3-0 18-10	14 15 16 17 18 19 20 21 22 23 24 25 26 27 28 29 30	18-10 23-10 16-11 19-10 17-11 20-12 17-14 19-14 10-15 18-14 17-11 13-14 20-13 13-10 19-6 18-8	.643 .697 .593 .655 .607 .625 .548 .576 .400 .563 .607 .481 .440 .606 .565 .760 .692	13.4 15.2 8.4 11.2 10.1 5.4 13.4 13.5 2.4 11.5 6.6 6.1 6.3 5.3 7.3 14.1 13.3	4-6 8-8 8-7 8-8 7-10 15-7 2-10 5-9 8-11 7-8 11-3 6-13 5-10 14-10 6-6 4-3 5-4	1-0 0-0 0-0 0-0 0-1 2-0 1-0 0-0 0-1 0-2 1-0 0-1 1-0 0-1 1-2 0-1	1 2 3 4 5 6 7 8 9 10 11 12 13 14 15	3.0 1.3 4.4 5.1 5.3 4.4 2.0 0.3 0.1 0.0 1.0 1.1 1.1 0.0 0.1	Win% 1.000 .250 .500 .833 .625 .500 1.000 .000 1.000 .500 .500 .000 .000 .500 .000	Home           1-0           0-2           2-1           2-1           2-1           1-0           0-0           0-0           1-0           0-0           1-0           0-0           1-0           0-0           0-0           0-0           0-0           0-0           0-0           0-0           0-0           0-0           0-0	0-0 0-0 1-0 1-2 1-1 1-1 0-1 0-1 0-0 0-0 0-0 0-1 0-1 0-0 0-0	2.0 1.1 2.3 2.0 2.0 1.2 0.0 0.2 0.0 0.0 0.0 0.0 1.0 0.0 0.0 1.0 0.0 0
28 29 Totals 2 3 4 5 6 7 8 9 10 11 12	14-3 6-1 229-70-1 229-70-1 10-6 18-6 22-4 18-9 13-8 18-4-1 16-12 27-5 18-5 13-11-1	.824 .857 .765 Marc <u>Win%</u> .640 .750 .846 .667 .846 .667 .819 .804 .571 .844 .783 .540	7-0 2-0 177-27 th Home 9-3 14-2 6-2 14-2 18-1 12-5 12-2 17-1-1 14-7 22-3 16-2 11-5-1	2·1 1·1 34·33·1 Away 2·5 3·3 1·2 2·3 4·3 4·3 4·3 0·5 1·3 2·5 5·2 2·3 1·6	5-2 3-0 18-10 Neu. 5-1 4-2 3-2 2-1 0-0 2-1 1-1 0-0 0-0 0-0 0-0 0-0 1-0	14 15 16 17 18 19 20 21 22 23 24 25 26 27 28 29 30	18-10 23-10 16-11 19-10 17-11 20-12 17-14 19-14 10-15 18-14 17-11 13-14 20-13 13-10 19-6 18-8	.643 .697 .593 .655 .607 .625 .548 .576 .400 .563 .607 .481 .440 .606 .565 .760 .692	13.4 15.2 8.4 11.2 10.1 5.4 13.4 13.5 2.4 11.5 6.6 6.1 6.3 5.3 7.3 14.1 13.3 305.115	4-6 8-8 8-7 8-8 7-10 15-7 2-10 5-9 8-11 7-8 11-3 6-13 5-10 14-10 6-6 4-3 5-4	1-0 0-0 0-0 0-0 0-1 2-0 1-0 0-0 0-1 0-2 1-0 0-1 1-0 0-1 1-2 0-1	1 2 3 4 5 6 7 8 9 10 11 12 13 14 15 16	3-0 1-3 4-4 5-1 5-3 4-4 2-0 0-3 0-1 0-0 1-0 1-1 1-1 0-0 0-1 0-0 0-1 0-0	Win% 1.000 .250 .500 .500 1.000 .000 .000 .000 .500 .500 .000 .000 .000 .000 .000 .000 .000	Home           1-0           0-2           2-1           2-1           2-1           1-0           0-0           0-0           0-0           1-0           0-0           0-0           0-0           0-0           0-0           0-0           0-0           0-0           0-0           0-0           0-0           0-0           0-0           0-0           0-0           0-0	0-0 0-0 1-0 1-2 1-1 1-1 0-1 0-1 0-0 0-0 0-0 0-1 0-1 0-0 0-0	2.0 1.1 2.3 2.0 2.0 1.2 0.0 0.2 0.0 0.0 0.0 0.0 0.0 1.0 0.0 0.1 0.0
28 29 Totals 1 2 3 4 5 6 7 8 9 10 11 12 13	14-3 6-1 229-70-1 16-9 21-7 10-6 18-6 22-4 18-9 13-8 18-4-1 16-12 27-5 18-5 13-11-1 24-5	.824 .857 .765 Marc Win% .640 .750 .625 .750 .846 .667 .619 .804 .541 .844 .783 .540 .828	7-0 2-0 177-27 th Home 9-3 14-2 6-2 14-2 18-1 12-5 12-2 17-1-1 14-7 22-3 16-2 11-5-1 21-2	2·1 1·1 34-33-1 Away 2·5 3·3 1·2 2·3 4·3 4·3 0·5 1·3 2·5 5·2 2·3 1·6 3·1	5-2 3-0 18-10 Neu. 5-1 4-2 3-2 2-1 0-0 2-1 1-1 0-0 0-0 0-0 0-0 0-0 0-0 0	14 15 16 17 18 19 20 21 22 23 24 25 26 27 28 29 30	18-10 23-10 16-11 19-10 17-11 20-12 17-14 19-14 10-15 18-14 17-11 13-14 20-13 13-10 19-6 18-8	.643 .697 .593 .655 .607 .625 .576 .576 .400 .563 .607 .481 .440 .606 .565 .760 .692 .601	13.4 15.2 8.4 11.2 10.1 5.4 13.4 13.5 2.4 11.5 6.6 6.1 6.3 5.3 7.3 14.1 13.3 305.115	4-6 8-8 8-7 8-8 7-10 15-7 2-10 5-9 8-11 7-8 11-3 6-13 5-10 14-10 6-6 4-3 5-4	1-0 0-0 0-0 0-0 0-1 2-0 1-0 0-0 0-1 0-2 1-0 0-1 1-0 0-1 1-2 0-1	1 2 3 4 5 6 7 8 9 10 11 12 13 14 15 16 17	3-0 1-3 4-4 5-1 5-3 4-4 2-0 0-3 0-1 0-0 1-0 1-1 1-1 0-0 0-1 0-0 1-0 1	Win% 1.000 .250 .500 .833 .625 .500 1.000 .000 .000 1.000 .500 .500 .500 .000 .000 .000 .000 .000 .000 .000 .000 .000 .000 .000 .500 .500 .500 .000 .000 .000 .000 .000 .000 .000 .000 .000 .000 .000 .000 .000 .000 .000 .000 .000 .000 .000 .000 .000 .000 .000 .000 .000 .000 .000 .000 .000 .000 .000 .000 .000 .000 .000 .000 .000 .000 .000 .000 .000 .000 .000 .000 .000 .000 .000 .000 .000 .000 .000 .000 .000 .000 .000 .000 .000 .000 .000 .000 .000 .000 .000 .000 .000 .000 .000 .000 .000 .000 .000 .000 .000 .000 .000 .000 .000 .000 .000 .000 .000 .000 .000 .000 .000 .000 .000 .000 .000 .000 .000 .000 .000 .000 .000 .000 .000 .000 .000 .000 .000 .000 .000 .000 .000 .000 .000 .000 .000 .000 .000 .000 .000 .000 .000 .000 .000 .000 .000 .000 .000 .000 .000 .000 .000 .000 .000 .000 .000 .000 .000 .000 .000 .000 .000 .000 .000 .000 .000 .000 .000 .000 .000 .000 .000 .000 .000 .000 .000 .000 .000 .000 .000 .000	Home           1-0           0-2           2-1           2-1           2-1           1-0           0-0           0-0           0-0           1-0           0-0           0-0           0-0           0-0           0-0           0-0           0-0           0-0           0-0           0-0           0-0           0-0           0-0           0-0           0-0	0-0 0-0 1-0 1-2 1-1 1-1 0-1 0-1 0-0 0-0 0-1 0-1 0-1 0-0 0-0	2.0 1.1 2.3 2.0 2.0 1.2 0.0 0.2 0.0 0.0 0.0 0.0 0.0 0
28 29 Totals 1 2 3 4 5 6 7 8 9 10 11 12 13 14	14-3 6-1 229-70-1 16-9 21-7 10-6 18-6 22-4 18-9 13-8 18-4-1 16-12 27-5 18-5 13-11-1 24-5 23-6	.824 .857 .765 Marce Win% .640 .750 .625 .750 .846 .667 .619 .804 .571 .844 .783 .540 .828 .540	7-0 2-0 177-27 th Home 9-3 14-2 6-2 14-2 18-1 12-5 12-2 17-1-1 14-7 22-3 16-2 11-5-1 21-2 19-2	2·1 1·1 34-33-1 Away 2·5 3·3 1·2 2·3 4·3 4·3 0·5 1·3 2·5 5·2 2·3 1·6 3·1 1·4	5-2 3-0 18-10 Neu. 5-1 4-2 3-2 2-1 0-0 2-1 1-1 0-0 0-0 0-0 0-0 0-0 0-0 0	14 15 16 17 18 19 20 21 22 23 24 25 26 27 28 29 30 Totals	18-10 23-10 16-11 19-10 17-11 20-12 17-14 19-14 10-15 18-14 17-11 13-14 11-14 20-13 13-10 19-6 18-8 518-344	.643 .697 .593 .655 .607 .625 .540 .563 .607 .481 .440 .606 .565 .760 .692 .601 Ma	13.4 15.2 8.4 11.2 10.1 5.4 13.4 13.5 2.4 11.5 6.6 6.1 6.3 5.3 7.3 14.1 13.3 305.115 y	4-6 8-8 8-7 8-8 7-10 15-7 2-10 5-9 8-11 7-8 11-3 6-13 5-10 14-10 6-6 4-3 5-4 206-216	1.0 0.0 0.0 0.0 0.1 2.0 1.0 0.1 0.1 0.1 1.0 0.1 1.0 0.1 1.2 0.1 7.13	1 2 3 4 5 6 7 8 9 10 11 12 13 14 15 16 17 18	3-0 1-3 4-4 5-1 5-3 4-4 2-0 0-3 0-1 0-0 1-0 1-1 1-1 0-0 0-1 0-0 1-0 0-1 0-0 1-0 0-1	Win% 1.000 .250 .500 .833 .625 .500 1.000 .000 1.000 .500 .500 .000 .000 .000 .000 .000 1.000 .000 .000 .000 .000 .000 .000 .000 .000 .000 .000 .000 .000 .000 .000 .000 .000 .000 .000 .000 .000 .000 .000 .000 .000 .000 .000 .000 .000 .000 .000 .000 .000 .000 .000 .000 .000 .000 .000 .000 .000 .000 .000 .000 .000 .000 .000 .000 .000 .000 .000 .000 .000 .000 .000 .000 .000 .000 .000 .000 .000 .000 .000 .000 .000 .000 .000 .000 .000 .000 .000 .000 .000 .000 .000 .000 .000 .000 .000 .000 .000 .000 .000 .000 .000 .000 .000 .000 .000 .000 .000 .000 .000 .000 .000 .000 .000 .000 .000 .000 .000 .000 .000 .000 .000 .000 .000 .000 .000 .000 .000 .000 .000 .000 .000 .000 .000 .000 .000 .000 .000 .000 .000 .000 .000 .000 .000 .000 .000 .000 .000 .000 .000 .000 .000 .000	Home 1.0 0.2 2.1 2.1 2.1 1.0 0.0 0.0 0.0 1.0 1.0 0.0 0	0-0 0-0 1-0 1-2 1-1 1-0 0-1 0-1 0-0 0-0 0-0 0-0 0-0 0-0	2.0 1.1 2.3 2.0 2.0 1.2 0.0 0.2 0.0 0.0 0.0 0.0 0.0 0
28 29 Totals 1 2 3 4 5 6 7 8 9 10 11 12 13 14 15	14-3 6-1 229-70-1 16-9 21-7 10-6 18-6 22-4 18-9 13-8 18-4-1 16-12 27-5 18-5 13-11-1 24-5 23-6 20-11	.824 .857 .765 Marce Win% .640 .750 .625 .750 .846 .667 .619 .804 .571 .844 .783 .540 .828 .793 .645	7-0 2-0 177-27 th Home 9-3 14-2 6-2 14-2 18-1 12-5 12-2 17-1-1 14-7 22-3 16-2 11-5-1 21-2 19-2 18-5	2·1 1·1 34-33-1 Away 2·5 3·3 1·2 2·3 4·3 4·3 0·5 1·3 2·5 5·2 2·3 1·6 3·1 1·4 0·5	5-2 3-0 18-10 Neu. 5-1 4-2 3-2 2-1 0-0 2-1 1-1 0-0 0-0 0-0 0-0 0-0 1-0 0-2 3-0 2-1	14 15 16 17 18 20 21 22 23 24 25 26 27 28 29 30 Totals Day	18-10 23-10 16-11 19-10 17-11 20-12 17-14 19-14 10-15 18-14 17-11 13-14 11-14 20-13 13-10 19-6 18-8 518-344 W-L	.643 .697 .593 .655 .607 .625 .546 .576 .400 .563 .607 .481 .440 .606 .565 .760 .692 .601 Ma Win%	13.4 15.2 8.4 11.2 10.1 5.4 13.4 13.5 2.4 11.5 6.6 6.1 6.3 5.3 7.3 14.1 3.3 305.115 y Home	4-6 8-8 8-7 8-8 7-10 15-7 2-10 5-9 8-11 7-8 11-3 6-13 5-10 14-10 6-6 4-3 5-4 206-216 Away	1-0 0-0 0-0 0-1 2-0 1-0 0-1 0-1 1-0 0-1 1-0 0-1 1-2 0-1 7-13 Neu.	1 2 3 4 5 6 7 8 9 10 11 12 13 14 15 16 17 18 19	3-0 1-3 4-4 5-1 5-3 4-4 2-0 0-3 0-1 0-0 1-0 1-1 1-1 1-1 0-0 0-1 0-0 1-0 0-1 0-2	Win% 1.000 .250 .500 .833 .625 .500 1.000 .000 1.000 .500 .500 .000 .000 1.000 .000 1.000 .000 1.000 .000 .000 .000 .000 .000 .000 .000 .000 .000 .000 .000 .000 .000 .000 .000 .000 .000 .000 .000 .000 .000 .000 .000 .000 .000 .000 .000 .000 .000 .000 .000 .000 .000 .000 .000 .000 .000 .000 .000 .000 .000 .000 .000 .000 .000 .000 .000 .000 .000 .000 .000 .000 .000 .000 .000 .000 .000 .000 .000 .000 .000 .000 .000 .000 .000 .000 .000 .000 .000 .000 .000 .000 .000 .000 .000 .000 .000 .000 .000 .000 .000 .000 .000 .000 .000 .000 .000 .000 .000 .000 .000 .000 .000 .000 .000 .000 .000 .000 .000 .000 .000 .000 .000 .000 .000 .000 .000 .000 .000 .000 .000 .000 .000 .000 .000 .000 .000 .000 .000 .000 .000 .000 .000 .000 .000 .000 .000 .000 .000 .000 .000 .000 .000 .000	Home 1.0 0.2 2.1 2.1 2.1 1.0 0.0 0.0 0.0 1.0 1.0 0.0 0	0-0 0-0 1-0 1-2 1-1 1-0 0-1 0-1 0-0 0-0 0-0 0-0 0-0 0-0	2.0 1.1 2.3 2.0 2.0 1.2 0.0 0.2 0.0 0.0 0.0 0.0 0.0 0
28 29 Totals 1 2 3 4 5 6 7 8 9 10 11 12 13 14 15 16	14-3 6-1 229-70-1 16-9 21-7 10-6 18-6 22-4 18-9 13-8 18-4-1 16-12 27-5 18-5 13-11-1 24-5 23-6 20-11 24-4	.824 .857 .765 Marce Win% .640 .750 .846 .667 .619 .804 .571 .844 .783 .540 .828 .783 .645 .857	7-0 2-0 177-27 *h Home 9-3 14-2 6-2 14-2 18-1 12-5 12-2 17-1-1 14-7 22-3 16-2 11-5-1 21-2 11-5-1 21-2 18-5 17-1	2·1 1·1 34-33-1 Away 2·5 3·3 1·2 2·3 4·3 4·3 0·5 1·3 2·5 5·2 2·3 1·6 3·1 1·4 0·5 6·2	5-2 3-0 18-10 Neu. 5-1 4-2 3-2 2-1 0-0 2-1 1-1 0-0 0-0 0-0 0-0 0-0 0-0 0	14 15 16 17 18 19 20 21 22 23 24 25 26 27 28 29 30 Totals 1 2 29 30 Totals	18-10 23-10 16-11 19-10 17-11 20-12 17-14 19-14 10-15 18-14 17-11 13-14 11-14 20-13 13-10 19-6 18-8 518-344 W-L 8-12 10-14 11-5	.643 .697 .593 .655 .607 .625 .548 .548 .563 .607 .481 .440 .606 .565 .760 .692 .601 Ma Win% .400	13.4 15.2 8.4 11.2 10.1 5.4 13.5 2.4 11.5 6.6 6.1 6.3 5.3 7.3 14.1 13.3 305.115 y Home 5.10	4-6 8-8 8-7 8-8 7-10 15-7 2-10 5-9 8-11 7-8 11-3 6-13 5-10 14-10 6-6 4-3 5-4 206-216 Away 2-2	1.0 0.0 0.0 0.0 0.1 2.0 0.1 0.0 0.1 0.2 1.0 0.1 1.0 0.1 1.0 0.1 1.2 0.1 7.13 Neu. 1.0	1 2 3 4 5 6 7 8 9 10 11 12 13 14 15 16 17 18 19 <b>Totals</b>	3-0 1-3 4-4 5-1 5-3 4-4 2-0 0-3 0-1 0-0 1-0 1-1 1-1 1-1 0-0 0-1 0-0 1-0 0-1 0-2	Win% 1.000 .250 .500 .833 .625 .500 1.000 .000 .000 1.000 .500 .000 1.000 1.000 1.000 .000	Home 1.0 0.2 2.1 2.1 2.1 1.0 0.0 0.0 0.0 1.0 1.0 0.0 0	0-0 0-0 1-0 1-2 1-1 1-0 0-1 0-1 0-0 0-0 0-0 0-0 0-0 0-0	2.0 1.1 2.3 2.0 2.0 1.2 0.0 0.2 0.0 0.0 0.0 0.0 0.0 0
28 29 Totals 2 3 4 5 6 7 8 9 10 11 12 13 14 15 16 17 18 19	14-3 6-1 229-70-1 229-70-1 10-6 18-6 22-4 18-9 13-8 18-4-1 16-12 27-5 18-5 13-11-1 24-5 23-6 20-11 24-4 25-11 24-4 25-11 17-10 18-13-1	.824 .857 .765 Marc Win% .640 .750 .846 .667 .619 .804 .571 .844 .571 .844 .571 .844 .540 .828 .793 .645 .857 .694 .630 .578	7-0 2-0 177-27 8- 	2·1 1·1 34-33-1 2·5 3·3 1·2 2·3 4·3 4·3 4·3 4·3 0·5 1·3 2·5 5·2 2·3 1·6 3·1 1·4 0·5 6·2 7·7 8·4 7·9	5-2 3-0 18-10 5-1 4-2 3-2 2-1 0-0 2-1 1-1 0-0 0-0 0-0 0-0 0-0 0-0 2-1 1-0 0-0 0-0 0-0 1-0 0-2 3-0 1-1 1-1 4-2 1-1 1-1 1-1 1-1 1-1 1-1 1-1 1	14 15 16 17 18 19 20 21 22 23 24 25 26 27 28 29 30 Totals 1 2 3 3 4	18-10 23-10 16-11 19-10 17-11 20-12 17-14 19-14 10-15 18-14 10-15 18-14 17-11 13-14 20-13 13-10 19-6 18-8 518-344 <u>W-L</u> 8-12 10-14	.643 .697 .593 .655 .607 .625 .548 .576 .400 .563 .607 .481 .400 .665 .565 .760 .692 .601 Ma Win% .400 .407 .688 .500	13.4 15.2 8.4 11.2 10.1 5.4 13.4 13.5 2.4 11.5 6.6 6.1 6.3 5.3 7.3 14.1 13.3 305.115 y Home 5.0 8.9 8.3 10.6	4-6 8-8 8-7 15-7 2-10 5-9 8-11 7-8 11-3 6-13 5-10 14-10 6-6 4-3 5-4 206-216 Away 2-2 2-5 3-2 0-4	1-0 0-0 0-0 0-0 0-1 2-0 1-0 0-1 0-1 1-0 0-1 1-2 0-1 7-13 Neu. 1-0 0-0 0-0 0-0 0-0	1 2 3 4 5 6 7 8 9 10 11 12 13 14 15 16 17 18 19 <b>Totals</b>	3.0 1.3 4.4 5.1 5.3 4.4 2.0 0.3 0.1 0.0 1.0 1.1 1.1 0.0 0.1 0.0 1.0 0.1 0.2 <b>28.25</b>	Win% 1.000 .250 .500 .833 .625 .500 1.000 .000 .000 1.000 .500 .000 1.000 1.000 1.000 .000	Home 1.0 0.2 2.1 2.1 2.1 1.0 0.0 0.0 0.0 1.0 1.0 0.0 0	0-0 0-0 1-0 1-2 1-1 1-0 0-1 0-1 0-0 0-0 0-0 0-0 0-0 0-0	2.0 1.1 2.3 2.0 2.0 1.2 0.0 0.2 0.0 0.0 0.0 0.0 0.0 0
28 29 Totals 1 2 3 4 5 6 7 8 9 10 11 12 13 14 15 16 17 18	14-3 6-1 229-70-1 16-9 21-7 10-6 18-6 22-4 18-9 13-8 18-4 16-12 27-5 18-5 13-11-1 24-5 23-6 20-11 24-4 25-11 17-10	.824 .857 .765 Marc .65 .750 .625 .750 .846 .667 .619 .804 .571 .844 .571 .844 .783 .540 .828 .793 .645 .857 .694 .630	7-0 2-0 177-27 8 Home 9-3 14-2 6-2 14-2 18-1 12-5 12-2 17-1-1 14-7 22-3 16-2 11-5-1 21-2 19-2 18-5 17-1 14-4 8-5	2·1 1·1 34-33-1 2·5 3·3 1·2 2·3 4·3 4·3 4·3 4·3 0·5 1·3 2·5 5·2 2·3 1·6 3·1 1·4 0·5 6·2 7·7 8·4	5-2 3-0 18-10 5-1 4-2 3-2 2-1 0-0 2-1 1-1 0-0 0-0 0-0 0-0 0-0 0-0 0	14 15 16 17 18 19 20 21 22 23 24 25 26 27 28 29 30 Totals 1 2 29 30 Totals	18-10 23-10 16-11 19-10 17-11 20-12 17-14 19-14 10-15 18-14 17-11 13-14 11-14 20-13 13-10 19-6 18-8 518-344 W-L 8-12 10-14 11-5	.643 .697 .593 .655 .607 .625 .548 .576 .400 .563 .607 .481 .400 .606 .565 .760 .692 .601 Ma Wim% .400 .417 .688	13.4 15.2 8.4 11.2 10.1 5.4 13.4 13.5 2.4 11.5 6.6 6.1 6.3 5.3 7.3 14.1 13.3 305.115 y <u>Home</u> 5.10 8.9 8.3	4-6 8-8 8-7 8-8 7-10 15-7 2-10 5-9 8-11 7-8 11-3 6-13 5-10 14-10 6-6 4-3 5-4 206-216 Away 2-2 2-5 3-2	1-0 0-0 0-0 0-1 2-0 1-0 0-1 0-1 1-0 0-1 1-0 0-1 1-2 0-1 7-13 <b>Neu.</b> 1-0 0-0 0-0	1 2 3 4 5 6 7 8 9 10 11 12 13 14 15 16 17 18 19 <b>Totals</b>	3.0 1.3 4.4 5.1 5.3 4.4 2.0 0.3 0.1 0.0 1.0 1.1 1.1 0.0 0.1 0.0 1.0 0.1 0.2 <b>28.25</b>	Win% 1.000 .250 .500 .833 .625 .500 1.000 .000 .000 1.000 .500 .000 1.000 1.000 1.000 .000	Home 1.0 0.2 2.1 2.1 2.1 1.0 0.0 0.0 0.0 1.0 1.0 0.0 0	0-0 0-0 1-0 1-2 1-1 1-0 0-1 0-1 0-0 0-0 0-0 0-0 0-0 0-0	2.0 1.1 2.3 2.0 2.0 1.2 0.0 0.2 0.0 0.0 0.0 0.0 0.0 0





Bill 'Groundhog' Ferrell coached the Razorbacks from 1950-65 and compiled a 139-149 record.

3/28	L, 3-13	Indiana	San Antonio, Texas		W, 3·1
3/28	L, 0-4	Texas-Pan American	San Antonio, Texas		W, 2·1
3/29	L, 4·10	Texas·Pan American	San Antonio, Texas		
3/29	L, 1-2	Texas-Pan American	San Antonio, Texas		
3/31	W, 8-6	St. Edwards	San Antonio, Texas		
4/1	W, 11-9	Trinity	San Antonio, Texas	Date	Result
4/4	W, 4·1	SMU	Fayetteville	3/22	W, 13-3
4/4	W, 8·7	SMU	Fayetteville	3/24	L, 0-1
4/8	W, 8-5	William Jewell	Fayetteville	3/25	L, 2·7
4/8	L, 2-8	William Jewell	Fayetteville	3/26	W, 4·2
4/15	L, 1-8	Memphis	Memphis, Tenn.	3/27	W, 4·2
4/15	W, 4·0	Memphis	Memphis, Tenn.		L, 0·1
4/17	W, 12-9	Delta State	Cleveland, Miss.	4/1	W, 164
	W, 8·1	Pittsburg State	Fayetteville	4/1	W, 14-
	W, 6-2	Pittsburg State	Fayetteville	4/5	L, 5-12
4/22	L, 5-6	SW Missouri St.	Springfield, Mo.	4/5	W, 7-4
4/22	L, 3-4	SW Missouri St.	Springfield, Mo.	4/5	W, 4·1
4/29	W, 2-1	Oklahoma Baptist	Fayetteville	4/8	W, 5·2
4/29	W, 6·0	Oklahoma Baptist	Fayetteville	4/8	W, 6·1
5/8	L, 2-13	Kansas State	Manhattan, Kan.	4/12	L, 0-6
5/8	L, 2-3	Kansas State	Manhattan, Kan.	4/12	W, 10-3
5/9	L, 3-6	Wichita State	Wichita, Kan.	4/18	W, 5∙2
	W, 8-5	Emporia State	Emporia, Kan.	4/19	W, 2·0
	L, 4-5	Emporia State	Emporia, Kan.	4/21	L, 13-1
				4/22	L, 3-8
		1968 (13-11)		4/26	W, 10-6
		Wayne Robbins		4/26	L, 4-6
Date	Result	Opponent	Location	4/30	W, 12-
3/23	L, 0-4	East Texas Baptist	Marshall, Texas	4/30	L, 0-4
3/23	L, 1·2	East Texas Baptist	Marshall, Texas	5/3	W, 3·0
3/25	W, 3-2	St. Mary's (Texas)	San Antonio, Texas	5/3	W, 18-0
3/26	L, O-1	Air Force	San Antonio, Texas	5/6	W, 3·2
3/27	L, 4-8	Missouri	San Antonio, Texas	5/6	L, 0·2
3/28	L, 2·7	Texas-Pan American	Edinburg, Texas		
3/29	L, 5-10	Texas-Pan American	Edinburg, Texas		
3/30	L, 7-19	Trinity	San Antonio, Texas		
4/5	L, 12-13	Morningside	Fayetteville	Date	Result
4/6	W, 29-4	Morningside	Fayetteville		W, 8·1
	W, 4·3	Yankton	Fayetteville	3/23	L, 6·8
	W, 7·2	Yankton	Fayetteville		L, 7·8
4/9	W, 12-3	Oklahoma City	Fayetteville		W, 10-9
	W, 4·3	Yankton	Fayetteville	3/25	L, 5-11
4/12	L, 11-19	Mississippi State	Starkville, Miss.	3/26	L, 0·1
4/15	L, 4·7	Memphis	Fayetteville	3/28	L, 1·10
4/15	W, 13-7	Memphis	Fayetteville	3/28	W, 8·7
4/22	L, 0-12	Oklahoma Baptist	Fayetteville	3/28	W, 4·3
4/22	W, 4·3	Oklahoma Baptist	Fayetteville	4/4	W, 5·0
4/27	W, 8·4	Pittsburg State	Pittsburg, Kan.	4/4	L, 0·4
4/27	W, 3·0	Pittsburg State	Pittsburg, Kan.	4/8	W, 7·2
	W, 12-9	SMS	Springfield, Mo.	4/8	L, 2·3

w, J·1	Lvanger	i ayetteville
W, 2·1	Evangel	Fayetteville
	1969 (18·10)	
	Wavne Robbins	
Result	Opponent	Location
W. 13-3	Mississippi College	Clinton, Miss.
L, 0-1	Mississippi College	Clinton, Miss.
L, 2-7	Belhaven	Jackson, Miss.
W. 4.2	Belhaven	Jackson, Miss.
W, 4-2 W, 4-2	Belhaven	Jackson, Miss.
L, 0-1	William Carev	Hattiesburg, Miss.
W, 16-4	Buena Vista	Favetteville
W, 14-1	Buena Vista	Fayetteville
L, 5-12	Upper Iowa	Fayetteville
W. 7-4	Upper Iowa	Fayetteville
W, 4-1	Upper Iowa	Fayetteville
W, 5-2	Yankton	Fayetteville
W, 6-1	Yankton	Favetteville
L, 0-6	Memphis	Memphis, Tenn.
W, 10-3	Memphis	Memphis, Tenn.
W, 5-2	Oklahoma Baptist	Shawnee, Okla,
W, 2-0	Oklahoma City	Oklahoma City, Okla.
L, 13-14	TCU	Fort Worth, Texas
L, 3·8	SMU	Dallas, Texas
W, 10-6	Kansas State	Fayetteville
L, 4-6	Kansas State	Fayetteville
W, 12-1	William Jewell	Fayetteville
L, 0·4	William Jewell	Fayetteville
W, 3-0	Evangel	Springfield, Mo.
W, 18-0	Evangel	Springfield, Mo.
W, 3-2	SMS	Fayetteville
L, 0-2	SMS	Fayetteville
	1970 (19-13)	
	Norm DeBriyn	
Result	Opponent	Location
W, 8-1	St. Mary's (Texas)	San Antonio, Texas

Evangel

Favetteville

	Norm Debrign	
Result	Opponent	Location
W, 8·1	St. Mary's (Texas)	San Antonio, Texas
L, 6-8	Texas-Pan American	Edinburg, Texas
L, 7-8	St. Edwards	Austin, Texas
W, 10-5	NE Missouri St.	San Antonio, Texas
L, 5·11	Texas Lutheran	Seguin, Texas
L, 0-1	St. Mary's (Texas)	San Antonio, Texas
L, 1·10	Minnesota	San Antonio, Texas
W, 8·7	Minnesota	San Antonio, Texas
W, 4·3	Texas · Pan America	n Edinburg, Texas
W, 5·0	Nebraska · Kearney	Fayetteville
L, 0-4	Nebraska · Kearney	Fayetteville
W, 7·2	William Jewell	Fayetteville
L, 2-3	William Jewell	Fayetteville



4/11	L, 7-8	Tulsa	Tulsa, Okla.	4/1	L, 0·10	Texas-Pan America	n Edinburg, Texas	3/8	W, 10-0	Lincoln	Fayetteville	3/22	L, 2-5	Texas A&M*	College Station, Texas
4/13	W, 9-6	Oklahoma Baptist	Fayetteville	4/1	L, 0-5	Texas-Pan America	0.	3/10	W, 12-4	William Jewell	Fayetteville	3/23	L, 1-15	Texas A&M*	College Station, Texas
4/13	L, 4-9	Oklahoma Baptist	Fayetteville	4/2	L, 2·5	Rice	Edinburg, Texas	3/11	W, 3·2	William Jewell	Fayetteville	3/23	L, 0-15	Texas A&M*	College Station, Texas
4/15	W, 5-3	Oklahoma State	Fayetteville	4/3	L, 3-4	Rice	Edinburg, Texas		L, 3-15	Tulsa	Fayetteville	3/27	W, 1-0	Oral Roberts	Tulsa, Okla.
4/15	W, 3-1	Oklahoma State	Fayetteville	4/6	W, 4-3	Abeline Christian	Fayetteville		L, 3-4	Tulsa	Fayetteville	3/27	L, O-1	Oral Roberts	Tulsa, Okla.
4/18	W, 6-4	SW. Missouri St.	Springfield, Mo.	4/6	W, 11-1	Abeline Christian	Fayetteville		L, 4-5	Northeastern (Okla.) St.	Fayetteville	3/25	W, 5-4	Lamar	Fayetteville
4/21	W, 9-4	Oklahoma City	Fayetteville		W, 8-1	Carthage	Fayetteville		W, 2·0	Northeastern (Okla.) St.	Fayetteville	3/29	L, 4·19	Texas*	Fayetteville
4/21	W, 9-3	Oklahoma City	Fayetteville		T, 2-2	Carthage	Fayetteville	3/18	W, 9-4	Drake	Fayetteville	3/30	L, 2-3	Texas*	Fayetteville
4/29	W, 7-0	Oral Roberts	Fayetteville	4/13	W, 6-2	SMS	Fayetteville	3/18	W, 4-2	Drake	Fayetteville	3/30	W, 8-5	Texas*	Fayetteville
4/29	W, 8-0	Oral Roberts	Fayetteville	4/13	L, 2-3	SMS	Fayetteville	3/20	W, 9-6	St. Cloud State	Fayetteville	4/2	L, 4-5	Oklahoma City	Oklahoma City, Okla.
5/2	W, 7-6	Memphis	Memphis, Tenn.	4/17	W, 6-0	Pittsburg State	Fayetteville	3/22	W, 9-6	Missouri	Columbia, Mo.	4/2	W, 9-0	Oklahoma City	Oklahoma City, Okla.
5/2	W, 7-3	Memphis	Memphis, Tenn.	4/17	W, 11-1	Pittsburg State	Fayetteville	3/22	L, 1-3	Missouri	Columbia, Mo.	4/6	L, 5-6	Rice*	Fayetteville
5/4	L, 0-6	Mississippi State	Starkville, Miss.	4/19	W, 11-0	Oklahoma City	Oklahoma City, Okla.	3/25	L, 4-8	Oral Roberts	Tulsa, Okla.	4/6	W, 6·3	Rice*	Fayetteville
5/4	L, 0-1	Mississippi State	Starkville, Miss.	4/19	W, 13-1	Oklahoma City	Oklahoma City, Okla.	3/25	W, 2·1	Oral Roberts	Tulsa, Okla.	4/6	W, 9-7	Rice*	Fayetteville
5/8	L, 6-9	Vanderbilt	Covington, Tenn.	4/21	L, 4-6	Oklahoma State	Stillwater, Okla.	3/28	L, 4-5	West Texas State	Tulsa, Okla.	4/9	W, 9-5	SW Missouri St.	Springfield. Mo.
5/11	L, 1-2	Oklahoma	Fayetteville	4/21	L, 4.7	Oklahoma State	Stillwater, Okla.	3/30	L, 2-3	Tulsa	Tulsa, Okla.	4/9	W, 10-8	SW Missouri St.	Springfield. Mo.
5/11	W, 5-2	Oklahoma	Fayetteville	4/24	W, 6-5	Memphis	Fayetteville	3/31	W, 1.0	Buena Vista	Tulsa, Okla.		L, 2-8	TCU* TCU*	Fort Worth, Texas
5/12 5/12	W, 10-0 W, 6-0	Evangel	Springfield, Mo.	4/24 4/27	W, 4·3 W, 6·1	Memphis Oral Reports	Fayetteville Tulsa, Okla.	4/1 4/1	L, 0·3 L, 3·4	Tulsa West Texas State	Tulsa, Okla. Tulsa, Okla.	4/13 4/13	L, 5·6 L, 3·5	TCU*	Fort Worth, Texas Fort Worth, Texas
5/12	₩, 0-0	Evangel	Springfield, Mo.	4/27	w, o•i L, 4·6	Oral Roberts Oral Roberts	Tulsa, Okia. Tulsa, Okia.	4/1	L, 3-4 L, 3-5	West Texas State Tulsa	Tulsa, Okia. Tulsa, Okia.	4/15	L, 3·5 W, 6·4	Evangel	Springfield. Mo.
		1971 (23-18)		4/27 5/4	L, 4·0 W, 12·11	Oral Roberts	Fayetteville	4/2	L, 3-5 L, 2-6	Southwestern (Okla.) St		4/15	W, 6-4 W, 5-3	Evangel	Springfield. Mo.
		Norm DeBriyn		5/4	L, 2-5	Oral Roberts	Fayetteville	4/0	L, 2-0 W, 8-5	Missouri Western	. Fayetteville	4/19	W, 9-3 W, 9-3	Texas Tech*	Fayetteville
Date	Result	Opponent	Location	5/5	W, 12-1	Evangel	Springfield, Mo.	4/7	W, 4-3	Missouri Western	Fayetteville	4/20	W, 15-6	Texas Tech*	Fayetteville
3/3	L, 3-4	Tulsa	Tulsa, Okla.	5/5	W, 13-0	Evangel	Springfield, Mo.	4/11	W, 5.0	Pittsburg State	Fayetteville	4/20	W, 7-6	Texas Tech*	Fayetteville
3/3	L, 2-18	Tulsa	Tulsa, Okla.	5/7	L, 4-6	Creighton	Omaha, Neb.	4/11	W, 9∙0	Pittsburg State	Fayetteville	4/27	L, 0-8	Houston*	Houston. Texas
3/17	W, 6-2	Drake	Favetteville	5/7	W, 2∙0	Creighton	Omaha, Neb.	4/18	L, 2.7	SMS	Springfield, Mo.		L, 5-6	Houston*	Houston. Texas
3/17	L, 6·7	Drake	Fayetteville	5/8	L, 2·3	Creighton	Omaha, Neb.	4/18	W, 8.7	SMS	Springfield, Mo.		L, 3·8	Houston*	Houston. Texas
3/20	W, 13-3	Oklahoma Baptist	Shawnee, Okla.	5/8	L, 1-2	Creighton	Omaha, Neb.	4/22	L, 2-4	Union	Jackson, Tenn.		/C Game		
3/20	L, 2·4	Oklahoma Baptist	Shawnee, Okla.	5/15	W, 5-2	Union	Fayetteville	4/22	L, 2-6	Union	Jackson, Tenn.				
	W, 8-7	St. Cloud State	Fayetteville	5/15	L, 2-6	Union	Fayetteville	5/2	L, 2-3	Oklahoma	Norman, Okla.		1	975 (20·22; 8·14 7	th SWC)
3/25	W, 5-1	Buena Vista	Fayetteville					5/2	L, 3-4	Oklahoma	Norman, Okla.			Norm DeBriy	ı
3/25	W, 3-2	Buena Vista	Fayetteville			1972 (16-16)						Date	Result	Opponent	Location
3/29	W, 3-2	Trinity	San Antonio, Texas			Norm DeBriyn				1973 (23-7)		3/1	L, 0·3	Kansas State	Fayetteville
3/29	L, 2·4	St. Mary's (Texas)	San Antonio, Texas	Date	Result	Opponent	Location			Norm DeBriyn		3/1	W, 6-1	Kansas State	Fayetteville
3/31	W, 6-1	Texas Lutheran	Seguin, Texas	3/8	W, 8-2	Lincoln	Fayetteville	Date	Result	Opponent	Location	3/2	L, 4-5	Kansas State	Fayetteville
		ALC: NOT		$-\nu$		20022220	1. A. ( M. C. )		W, 3·1	Southern Methodist	Dallas, Texas	3/2	W, 11-1	Kansas State	Fayetteville
		2.56	1. 1. 1	11	19	172-24	1		W, 4·3	Southern Methodist	Dallas, Texas	3/4	W, 7-6	Northeastern (Ok	
ille.		1.11		1.1			2 C	3/14	W, 9∙7	Kansas State	Fayetteville	3/4	W, 8-6	Northeastern (Ok	
11	11	6 600	B. 16		- C			3/14 3/17	W, 8-2	Kansas State Notre Dame Las	Fayetteville	3/7	L, 2-11 W E 4	Baylor*	Fayetteville
- 57		1.20	- Aller					3/17	W, 6-5 W, 8-4		, Cruces, N. Mex.	3/8 3/8	W, 5-4	Baylor*	Fayetteville
	-	1.84						3/17	w, 8-4 L, 0-10	Tulsa	, Cruces, N. Mex. Tulsa, Okla.	3/8	W, 7·4 W, 4·1	Baylor* SMU*	Fayetteville Dallas, Texas
	1	1.4 3	-			100	.*	3/10	L, 0·10 T, 17·17	St. Cloud State	Fayetteville	3/17	W, 4.1 W, 3.2	Baker	Fayetteville
		1.4	100			1 der to	e . Sec.	3/22	W, 11-10	Drake	Fayetteville	3/17	₩, 3·2 L, 0·2	Baker	Fayetteville
	· • /			8175-		26	1.1	3/22	W, 3-2	Drake	Fayetteville	3/21	W, 4-1	Texas A&M*	Fayetteville
		100		60.0	ile.		2 - 22	3/27	W, 4-0	St. Olaf	Fayetteville	3/22	L, 2-3	Texas A&M*	Fayetteville
- 12	- La					14	1.0	0/27	W, 6-1		ahoma City, Okla.	3/22	L, D-5	Texas A&M*	Fayetteville
	- 11	~					r		W, 10-0	,	ahoma City, Okla.	3/24	W, 15-6	Nebraska	Fayetteville
100		~~	200			11/02	arrise A		W, 7.5	SMS	Fayetteville	3/24	W, 10-4	Nebraska	Fayetteville
		*		100	1.1		Charles and		W, 13-4	SMS	Fayetteville	3/25	L, 4-5	Nebraska	Fayetteville
103						/	1	4/14	W, 1-0	Memphis	Fayetteville	3/25	W, 4·2	Nebraska	Fayetteville
150		1.1						4/14	L, 0-3	Memphis	Fayetteville	3/29	L, 1-6	Texas*	Austin, Texas
100			A						W, 5-4	Evangel	Fayetteville	3/29	L, 1-5	Texas*	Austin, Texas
11		100	INT I		/		Sec. di		W, 11-0	Evangel	Fayetteville	3/29	L, 2·3	Texas*	Austin, Texas
11	100			100	All shits				W, 5-4	Oral Roberts	Tulsa, Okla.	3/3	W, 9·2	Northeastern (Ok	a.) St. Fayetteville
				Provide State	-1				L, 0-2	Oral Roberts	Tulsa, Okla.	3/3	W, 4·0	Northeastern (Ok	
	1			1100	1	10		4/21	W, 8·2	Oklahoma City	Fayetteville	4/4	W, 5∙0	Rice*	Houston, Texas
	11			11				4/21	W, 3·2	Oklahoma City	Fayetteville	4/5	L, 1·5	Rice*	Houston, Texas
					111			4/24	W, 2·0	Tulsa	Fayetteville	4/5	L, 0-9	Rice*	Houston, Texas
	1		111		114			4/24	L, 2-7	Tulsa	Fayetteville	4/8	L, 7-8	Southwestern (OI	
			New York		1			4/27	W, 5-1	Creighton	Omaha, Neb.	4/8	L, 4-7	Southwestern (Ol	
1		44	7 2 3	×.	-			4/27	W, 11-2	Creighton	Omaha, Neb.		L, 8-9	TCU*	Forth Worth, Texas
	100	100	2 100	-	115	-		4/28	W, 3-1	Creighton	Omaha, Neb.		L, 1-13	TCU*	Forth Worth, Texas
	1.58	1507 4	· · ·	-				4/28	L, 2-6	Creighton Trinity	Omaha, Neb. Arlington, Texas	4/12	L, 2-4 W 5 1	TCU* Oral Roberts	Forth Worth, Texas
	-	1500							L, 0-6 L, 2-4	Trinity Texas Pan American	• ·	4/15 4/15	W, 5-1 W 4-2		Fayetteville Eavetteville
	100	a charles and	and in the local division of the local divis					J/28+	L, Z-4	Texas Pan-American	Arlington, Texas	4/15 4/18	W, 4-2 W, 6-4	Oral Roberts Texas Tech*	Fayetteville Lubbock, Texas
		Contraction States							10	974 (22-21; 9-15 7th SW	C)		w, o.4 L, 5.14	Texas Tech*	Lubbock, Texas
379	-								13	Norm DeBriyn	-,		L, 11-13	Texas Tech*	Lubbock, Texas
	-		ALC: NO.					Date	Result	Opponent	Location	4/13	L, 11-13 L, 0-6	American Christia	
	the second second		Concession in which the Real Property lies in which the Real P		-		and the second second	3/2	W, 8-4	Northeastern (Okla.) St.	Fayetteville		L, 1-2	American Christia	
100	Stores	10000	Contraction of the local division of the loc					3/2	W, 4·1	Northeastern (Okla.) St.	Fayetteville		W, 5-1	Houston*	Houston, Texas
000	· · ·	A 4815 ( 19 )						3/5	W, 4·0	Missouri Western	Fayetteville	4/26	W, 3·0	Houston*	Houston, Texas
					in the second	-	1.70	3/5	W, 5-2	Missouri Western	Fayetteville		L, 3-10	Houston*	Houston, Texas
120			The second s		_A.	Acres in the	100	3/6	L, 1-12	Creighton	Fayetteville		/C Game		
		Sec. 12	And the second second		and the	2.0		3/6	W, 12-4	Creighton	Fayetteville				
		Contract of the	100		-	and the second se		3/8	L, 6-7	Baylor*	Waco, Texas		19	/6 (31-15-1; 12-12	5th SWC)
		and the second second	ALC: STORE	Contraction of the local division of the loc	1			3/9	L, 2-7	Baylor*	Waco, Texas			Norm DeBriy	n
100		100 C	10000					3/9	L, 0-9	Baylor*	Waco, Texas	Date	Result	Opponent	Location
		State Street	1023		1000			3/12		Kansas St.	Fayetteville	2/28	W, 2·0	Northeastern (Ok	
	-	1000	987	1						Kansas St.	Fayetteville	2/28	W, 7-6	Northeastern (Ok	
	10		1000	1000	1000	ALC: NO.		3/15	W, 4-2	SMU*	Fayetteville	3/5	L, 4-9	Houston*	Houston, Texas
Ark	ansas' l	egendary skipp	er Norm DeBriyi	n took	over the	e Razorback pr	ogram in 1970		W, 11-3 W, 6-2	SMU* SMU*	Fayetteville Favetteville	3/6 3/6	L, O-1	Houston* Houston*	Houston, Texas Houston, Texas
7///															

Arkansas' legendary skipper Norm DeBriyn took over the Razorback program in 1970 and built it into a national power over his 33 years at the helm; he won a school-record 1,161 games and three conference titles.

mighting menu, mio.	-1/27	1,00	Houston	Houston. Toxus
oringfield, Mo.	4/27	L, 3·8	Houston*	Houston. Texas
ackson, Tenn.	* - SW	C Game		
ackson, Tenn.				
Vorman, Okla.		1	975 (20-22; 8-14 7th SV	/C)
Vorman, Okla.			Norm DeBriyn	
	Date	Result	Opponent	Location
	3/1	L, 0·3	Kansas State	Fayetteville
	3/1	W, 6-1	Kansas State	Fayetteville
Location	3/2	L, 4·5	Kansas State	Fayetteville
Dallas, Texas	3/2	W, 11-1	Kansas State	Fayetteville
Dallas, Texas	3/4	W, 7-6	Northeastern (Okla.) St	
Fayetteville	3/4	W, 8-6	Northeastern (Okla.) St	. Fayetteville
Fayetteville	3/7	L, 2-11	Baylor*	Fayetteville
uces, N. Mex.	3/8	W, 5-4	Baylor*	Fayetteville
uces, N. Mex.	3/8	W, 7-4	Baylor*	Fayetteville
Tulsa, Okla.	-,-	W, 4.1	SMU*	Dallas, Texas
Fayetteville	3/17	W, 3-2	Baker	Fayetteville
Fayetteville	3/17	L, 0-2	Baker	Fayetteville
Fayetteville	3/21	W, 4-1	Texas A&M*	Fayetteville
Fayetteville	3/22	L, 2-3	Texas A&M*	Fayetteville
na City, Okla.	3/22	L, 0.5	Texas A&M*	Fayetteville
na City, Okla.	3/24	W, 15-6	Nebraska	Fayetteville
Fayetteville	3/24	W, 10.4	Nebraska	Fayetteville
Fayetteville	3/25	L, 4·5	Nebraska	Fayetteville
Fayetteville	3/25	W, 4·2	Nebraska	Fayetteville
Fayetteville	3/29	L, 1.6	Texas*	Austin, Texas
Fayetteville	3/29	L, 1.5	Texas*	Austin, Texas
Fayetteville	3/29	L, 2-3	Texas*	Austin, Texas
Tulsa, Okla.	3/3	W, 9·2	Northeastern (Okla.) St	
Tulsa, Okla.	3/3	W, 4.0	Northeastern (Okla.) St	
Fayetteville	4/4	W, 5.0	Rice*	Houston, Texas
Fayetteville	4/5	L, 1.5	Rice*	Houston, Texas
Fayetteville	4/5	L, 0-9	Rice*	Houston, Texas
Fayetteville	4/8	L, 7-8	Southwestern (Okla.) S	
Omaha, Neb.	4/8	L, 4-7	Southwestern (Okla.) S	,
Omaha, Neb.	4/11	L, 8-9		orth Worth, Texas
Omaha, Neb.	4/12	L, 1.13		orth Worth, Texas
Omaha, Neb.	4/12	L, 2-4		orth Worth, Texas
ington, Texas	4/15	W, 5·1	Oral Roberts	Fayetteville
ington, Texas	4/15	W, 4·2	Oral Roberts	Fayetteville
ington, rexus	4/18	W, 6-4	Texas Tech*	Lubbock, Texas
	4/19	L, 5-14	Texas Tech*	Lubbock, Texas
	4/19	L, 11-13	Texas Tech*	Lubbock, Texas
Location	4/21	L, 0-6	American Christian	Fayetteville
Fayetteville	4/21	L, 1-2	American Christian	Fayetteville
Fayetteville	4/25	W, 5-1	Houston*	Houston, Texas
Fayetteville	4/25	W, 3.0	Houston*	Houston, Texas
Fayetteville	4/20	W, 3.0 L, 3.10	Houston*	Houston, Texas
Fayetteville		C Game	Houston	HUUSLUII, TEXAS
Fayetteville	. 3W	C Gallie		
Waco, Texas		10	76 (31·15·1; 12·12 5th S	
Waco, Texas Waco, Texas		13	Norm DeBriyn	WG)
Waco, Texas Waco, Texas	Dete	Result	-	Logation
Fayetteville	Date 2/28	W, 2-0	Opponent Northeastern (Okla.) St	Location . Fayetteville
Fayetteville Fayetteville	2/28	W, 7-6	Northeastern (Okla.) St	
Fayetteville Fayetteville	3/5	L, 4-9	Houston*	Houston, Texas
Fayetteville	3/6	L, 0-1	Houston*	Houston, Texas
Fayetteville	3/6	L, 2-3	Houston*	Houston, Texas
Fayetteville Fayetteville	3/10	W, 11-0	Baker	Fayetteville
Fayetteville	3/11	W, 9·7	Baker	Fayetteville

3/16 W, 6-2

3/18 W, 4-2

3/18 L, 3-9

Mankato St. Mankato St.



3/12	W. 7·0	Missouri Southern	Fayetteville	4/11	L, 3-4	Oklahoma	Norman, Okla.	4/29	W, 6-5	Texas A&M*	Fayetteville		L, 8-9	Missouri Southern	Joplin, Mo.
3/12	T, 0-0 (12)		Fayetteville	4/15	L, 3-8	Rice*	Houston, Texas	5/3	L, 2-3	Tulsa	Tulsa, Okla.		W, 6-5	Missouri Southern	Joplin, Mo.
3/13	W, 9-1	Southwest Baptist	Fayetteville	4/16	W, 7·1	Rice*	Houston, Texas	5/12	L, O-1	Baylor!	Austin, Texas		L, 6·7	Wichita State	Wichita, Kan.
3/13	W, 6-1	Southwest Baptist	Fayetteville	4/16	W, 9-4	Rice*	Houston, Texas	5/13	L, 0-5	Texas A&M!	Austin, Texas		L, 4-5	Wichita State	Wichita, Kan.
3/14	W, 6-4	William Jewell	Fayetteville	4/19	L, 3-6	Tulsa	Fayetteville		/C Game			5/12	W, 6-1	Baylor!	Austin, Texas
3/15	W, 1-0	Tulsa	Fayetteville	4/19	L, 1-6	Tulsa	Fayetteville	!∙SW	C Tourname	nt		5/13	L, 2·6	Texas!	Austin, Texas
3/15	W, 1.0	Tulsa	Fayetteville		L, 1.5	Texas*	Fayetteville				1 014/0	5/14	W, 6-2	Texas A&M!	Austin, Texas
3/19 3/20	W, 5-4 W, 4-3	Texas Tech* Texas Tech*	Fayetteville	4/23 4/23	L, 1·7 W, 1·0	Texas* Texas*	Fayetteville Fayetteville		19	79 (49-15; 19-5 2r Norm DeBriyı		5/14 5/25	L, 6·12 W, 12·11	Texas! George Washington+	Austin, Texas Tallahassee, Fla.
3/20	W, 4·3 W, 10·2	Texas Tech*	Fayetteville Fayetteville		w, 1.0 L, 2.5	Texas A&M!	Austin, Texas	Date	Result	Opponent	Location	5/26	W, 12.11 W, 9.1	• •	Tallahassee, Fla.
3/22	W, 6-5	Luther	Fayetteville		L, 1-8	Texas!	Austin, Texas	2/23	W, 7-1	William Jewell	Fayetteville	5/26	W, 8-6		Tallahassee, Fla.
3/22	W, 13-3	Luther	Fayetteville		VC Game		,	2/23	W, 13-2	William Jewell	Fayetteville	5/27	W, 4·3		Tallahassee, Fla.
3/23	W, 2-0	Mankato State	Fayetteville	! - SW	C Tournam	ent		2/27	W, 5-0	Missouri Southerr	n Fayetteville	6/1	W, 5-4	Pepperdine#	Omaha, Neb.
3/23	W, 2·0	Mankato State	Fayetteville					2/27	W, 3-2	Missouri Southerr	n Fayetteville	6/3	W, 10-3	Arizona#	Omaha, Neb.
3/26	W, 17-2	SMU*	Dallas, Texas		19	978 (31·13; 18·6 2nd SWC	C)	3/2	W, 2-0	Texas*	Fayetteville	6/5	W, 9-4	Texas#	Omaha, Neb.
3/27	W, 10-1	SMU*	Dallas, Texas	_		Norm DeBriyn		3/3	L, 2·3	Texas*	Fayetteville	6/6	L, 10-13	Cal State-Fullerton#	Omaha, Neb.
3/27	W, 2-1	SMU*	Dallas, Texas	Date	Result	Opponent Missouri Couthour	Location	3/3	L, O-1	Texas*	Fayetteville	6/8	L, 1-2	Cal State-Fullerton#	Omaha, Neb.
3/29 3/29	L, 2-5 W, 7-3	Illinois - Edwards Illinois - Edwards	Fayetteville Fayetteville	2/17 2/17	W, 5-3 W, 6-0	Missouri Southern Missouri Southern	Fayetteville Fayetteville	3/4 3/4	L, 2-3 L, 5-18	Southern Illinois Southern Illinois	Fayetteville Fayetteville		/C Game C Tourname	ant	
3/29	W, 7-5 W, 6-5	Oral Roberts	Tulsa, Okla.	2/17	W, 0.0 W, 9.4	Tulsa	Fayetteville	3/4	W, 5-0	Southern minors Southwest Baptis	-		CAA East Re		
3/30	L, 3-6	Oral Roberts	Tulsa, Okla.	2/25	L, 0-10	Tulsa	Fayetteville	3/5	W, 9-2	Southwest Baptis	,		llege World	•	
4/2	W, 7.5	TCU*	Fayetteville	3/3	W, 5-4	Texas*	Austin, Texas	3/6	W, 4-1	Tulsa	Fayetteville				
4/3	L, 5-6	TCU*	Fayetteville	3/4	W, 2·1	Texas*	Austin, Texas	3/6	W, 8-1	Tulsa	Fayetteville		19	980 (44-22; 15-8 3rd SW	C)
4/3	W, 7·6	TCU*	Fayetteville	3/4	L, 3-18	Texas*	Austin, Texas	3/9	W, 6-3	Rice*	Houston, Texas			Norm DeBriyn	
4/6	W, 11-3	SMS	Fayetteville	3/6	W, 7-6	Northwestern Missouri S	,	3/10	W, 7-2	Rice*	Houston, Texas	Date	Result	Opponent	Location
4/6	W, 8-5	SMS	Fayetteville	3/6	L, 2·4	Northwestern Missouri S	,	3/10	W, 12-3	Rice*	Houston, Texas	2/15	W, 9-3	Texas · Pan American	Edinburg, Texas
4/9	L, 0-5	Baylor*	Waco, Texas	3/10	W, 6-0	Rice*	Fayetteville	3/16	W, 12-1	Baylor*	Fayetteville	2/15	L, 0·2	Texas · Pan American	Edinburg, Texas
4/10 4/10	L, 0-2 L, 2-5	Baylor*	Waco, Texas Waco, Texas	3/11 3/11	W, 1-0 w.c.o	Rice* Rice*	Fayetteville Fayetteville	3/17 3/17	W, 5-1 L, 0-4	Baylor*	Fayetteville	2/16 2/16	L, 1·3 L, 0·5	Texas - Pan American	Edinburg, Texas
4/10	L, 2-5 W, 4-1	Baylor* Rice*	Waco, Texas Favetteville	3/17	W, 6·0 L, 11·12	Baylor*	Fayetteville Waco, Texas	3/17	L, 0.4 W, 13-0	Baylor* Missouri Western	Fayetteville Fayetteville	2/10	L, 0-5 W, 4-2	Texas - Pan American Texas - Pan American	Edinburg, Texas Edinburg, Texas
4/17	W, 4-1	Rice*	Fayetteville	3/18	W, 7-6	Baylor*	Waco, Texas	3/19	W, 7-6 (11)	Missouri Western	Fayetteville	2/17	L, 2-3	Texas · Pan American	Edinburg, Texas
4/17	W, 1-0	Rice*	Fayetteville	3/18	L, 8-9	Baylor*	Waco, Texas	3/23	W, 7-1	TCU*	Fort Worth, Texas	2/22	W, 15-0	Missouri Southern	Fayetteville
4/23	L, 1-10	Texas*	Austin, Texas	3/20	W, 5-1	Luther	Fayetteville	3/24	W, 10-1	TCU*	Fort Worth, Texas	2/22	W, 7-0	Missouri Southern	Fayetteville
4/24	L, 3-6	Texas*	Austin, Texas	3/20	W, 10-0	Luther	Fayetteville	3/24	W, 9-4	TCU*	Fort Worth, Texas	2/23	W, 10-0	Tulsa	Fayetteville
4/24	W, 5·2	Texas*	Austin, Texas	3/21	W, 6·3	Missouri Western	Fayetteville	3/26	W, 6-2	Eastern Michigan	Fayetteville	2/23	W, 12-0	Tulsa	Fayetteville
4/27	W, 2·0	American Christian	Fayetteville	3/21	L, 8-9	Missouri Western	Fayetteville	3/26	W, 1·0	Eastern Michigan	Fayetteville	2/29	W, 2-0	SMU*	Dallas, Texas
4/27	L, 0-1	American Christian	Fayetteville	3/24	W, 6-3	TCU*	Fayetteville	3/27	W, 7-4	lowa	Fayetteville	3/1	L, 1-2	SMU*	Dallas, Texas
4/30	L, 6·7 L, 1·3	Texas A&M*	Fayetteville	3/25 3/25	W, 4·3 W, 7·2	TCU* TCU*	Fayetteville Fayetteville	3/27 3/30	W, 6∙0 W, 3∙1	Eastern Michigan SMU*	Fayetteville	3/1 3/7	L, 1-9 W, 2-1	SMU* Taxaa Taab*	Dallas, Texas
5/1 5/1	L, 1-3 L, 5-7	Texas A&M* Texas A&M*	Fayetteville Fayetteville	3/25	W, 7-2 W, 5-2	SMU*	Fayetteville Dallas, Texas	3/30	W, 3-1 W, 3-1	SMU*	Fayetteville Fayetteville	3/8	w, 2·1 L, 3·5	Texas Tech* Texas Tech*	Fayetteville Fayetteville
	VC Game	TEXAS AGAI	Tayetteville	4/1	W, 9-2 W, 9-2	SMU*	Dallas, Texas	3/31	W, 9-2	SMU*	Fayetteville	3/8	W, 9-2	Texas Tech*	Fayetteville
		ter 12 innings		4/1	W, 6-4	SMU*	Dallas, Texas	4/3	W, 5-1	SMS	Fayetteville	3/9	W, 6-5	Southern Illinois	Fayetteville
		<b>U</b>		4/5	L, 4-15	SMS	Springfield, Mo.	4/3	W, 4-3	SMS	Fayetteville	3/9	L, 4-8	Southern Illinois	Fayetteville
	197	77 (33·18; 14·10 4th SW	/C)	4/5	W, 3·2	SMS	Springfield, Mo.	4/6	L, 8-9	Texas Tech*	Lubbock, Texas	3/10	W, 11-6	Northwestern Missouri	St. Fayetteville
		Norm DeBriyn		4/7	W, 6-1	Texas Tech*	Fayetteville	4/7	W, 6-2	Texas Tech*	Lubbock, Texas	3/10	W, 7·1	Northwestern Missouri	St. Fayetteville
Date	Result	Opponent	Location	4/8	W, 13-2	Texas Tech*	Fayetteville	4/7	W, 12-9	Texas Tech*	Lubbock, Texas	3/11	L, 3-7	Oral Roberts	Fayetteville
2/19	W, 11-2	Northeastern (Okla.) St.	Fayetteville	4/8	W, 2·1	Texas Tech*	Fayetteville	4/13	W, 4.0	South Dakota	Fayetteville		L, O-5	Oral Roberts	Fayetteville
2/19	W, 5-0	Northeastern (Okla.) St.	Fayetteville	4/13	W, 4-0	North Texas	Fayetteville	4/13	W, 7.0	South Dakota	Fayetteville	3/12	W, 10-3	Southwest Baptist	Fayetteville
2/22 2/22	W, 7·0 L, 0·2	Oral Roberts Oral Roberts	Fayetteville Fayetteville	4/13 4/14	W, 12-0 W, 9-0	North Texas North Texas	Fayetteville Fayetteville	4/14 4/14	W, 7·1 W, 8·1	South Dakota South Dakota	Fayetteville Fayetteville	3/12 3/13	W, 11-1 W, 16-2	Southwest Baptist Baker	Fayetteville Fayetteville
2/22	L, 0-2 L, 0-6		ge Station, Texas	4/14	W, 5.0 W, 6.0	North Texas	Fayetteville	4/14	w, o∙i L, 2∙5	Oral Roberts	Tulsa, Okla.	3/13	W, 10-2 W, 9-4	Baker	Fayetteville
2/26	L, 3-4		ge Station, Texas	4/21	W, 6-5	Houston*	Houston, Texas	4/20	W, 5-3	Houston*	Fayetteville	3/14	W, 8-4	Kansas State	Fayetteville
2/26	L, 0-4		ge Station, Texas	4/22	W, 5-1	Houston*	Houston, Texas	4/21	W, 3-0	Houston*	Fayetteville	3/14	W, 8-3	Kansas State	Fayetteville
3/1	W, 2·0	Southwestern (Okla.) St	. Fayetteville	4/22	L, 4-14	Houston*	Houston, Texas	4/21	W, 11-10 (8	Houston*	Fayetteville	3/15	W, 9·0	Wisconsin	Fayetteville
3/2	W, 11-0	NE (Okla.) St.	Fayetteville	4/25	W, 8-6	Tulsa	Tulsa, Okla.	4/27	L, 0-6	Texas A&M*	College Station, Texas	3/15	W, 3·0	Wisconsin	Fayetteville
3/4	W, 5-3	Houston*	Fayetteville		L, 1-6	Texas A&M*	Fayetteville	4/28	W, 2-0 (11	) Texas A&M*	College Station, Texas		W, 9-0	Wisconsin	Fayetteville
3/5	W, 2·0	Houston*	Fayetteville	4/29	L, 0-5	Texas A&M*	Fayetteville	4/28	W, 9-1	Texas A&M*	College Station, Texas	3/16	W, 9-0	Wisconsin	Fayetteville
3/5	L, 0-5	Houston*	Fayetteville												
3/7 3/7	W, 6-0	Baker	Fayetteville Fayetteville												
3/9	W, 11-1 W, 6-0	Baker Missouri Southern	Fayetteville												
3/9	W, 7-6	Missouri Southern	Fayetteville											-	
3/10	W, 5-1	William Jewell	Fayetteville							-	(m			<b>a</b> 1	
3/10	W, 2-0	William Jewell	Fayetteville						-				100	100	
3/13	W, 8-0	Creighton	Fayetteville		<b>x</b>		767		N			-			
3/14	W, 4·1	lowa State	Fayetteville	-6	10			-	1	in the second	(	15.2		T T	-1
3/14	W, 2-0	lowa State	Fayetteville				7		ar -12	12	25	0	Car	North A	18
3/15	L, 1-2	Tulsa	Tulsa, Okla.			N	a staries		344	1		- <b>1</b>	100		
3/15	L, 4-6	Tulsa	Tulsa, Okla.	1.	0.000		1111 S	20	1.78			-81	-124	No. No.	

3/15 L, 4-6 Tulsa Tulsa, Okla. 3/18 W, 13-10 Texas Tech* Lubbock, Texas 3/19 L, 4·7 Texas Tech* Lubbock, Texas Lubbock, Texas 3/19 W, 14-7 Texas Tech* 3/23 W, 4-3 Eastern Michigan Fayetteville Eastern Michigan 3/23 W, 8-1 Fayetteville 3/25 W, 1-0 SMU* Fayetteville 3/26 SMU* W, 4·1 Fayetteville 3/26 W, 3-1 SMU* Fayetteville TCU* Forth Worth, Texas L, 2·5 TCU* W, 3-0 Forth Worth, Texas TCU* Forth Worth, Texas W, 6-5 Fayetteville W, 4·3 SMS SMS Fayetteville W, 6·3 L, 3-5 Baylor* Fayetteville

Fayetteville

Fayetteville

Norman, Okla.



Arkansas' 1979 team made the school's first appearance in the College World Series and finished second.

4/1

4/2

4/2

4/5 4/5

4/8

4/9 W, 6·1

W, 5·2 4/9

4/11 W, 5·2

Baylor*


Baylor*

Oklahoma



0.04			
3/21	W, 13-6	Houston*	Houston, Texas
3/22	W, 4·2	Houston*	Houston, Texas
3/22	L, 6-11	Houston*	Houston, Texas
3/28	W, 4·2	Texas A&M*	Fayetteville
3/28	L, 5-8	Texas A&M*	Fayetteville
4/1	W, 2·1	Centenary	Fayetteville
4/1	W, 7-5	Centenary	Fayetteville
4/4	W, 2·1	Texas*	Austin, Texas
4/5	L, 3-15	Texas*	Austin, Texas
4/5	W, 8-6	Texas*	Austin, Texas
4/11	W, 14-6	Rice*	Fayetteville
4/12	W, 5·2	Rice*	Fayetteville
4/12	L, 8-9	Rice*	Fayetteville
4/15	W, 8·3	Tulsa	Tulsa, Okla.
4/15	W, 17-6	Tulsa	Tulsa, Okla.
4/18	L, 1·2	Baylor*	Waco, Texas
4/19	W, 3·2	Baylor*	Waco, Texas
4/19	W, 7·6	Baylor*	Waco, Texas
4/23	L, 6·7 (11)	Mississippi St.	Greenville, Miss.
4/25	W, 5-1	TCU*	Fayetteville
4/26	W, 3·2	TCU*	Fayetteville
4/26	W, 18-17	TCU*	Fayetteville
4/29	W, 7-6	Oklahoma State	Tulsa, Okla.
5/3	W, 4·2	Oral Roberts	Tulsa, Okla.
5/4	L, 2-6	Wichita State	Wichita, Kan.
5/4	L, 0-14	Wichita State	Wichita, Kan.
5/7	W, 19-10	Texas A&M!	College Station, Texas
5/8	L, 4-6	Texas!	College Station, Texas
5/9	W, 6·5	Texas Tech!	College Station, Texas
5/9	W, 8·7	Texas!	College Station, Texas
5/10	L, 4·9	Texas!	College Station, Texas
5/22	W, 3·2	Oral Roberts +	Tulsa, Okla.
5/23	L, 0-6	Missouri +	Tulsa, Okla.
5/24	L, 1.7	California+	Tulsa, Okla.
* - SV	/C Game		
!∙SW	C Tournamer	nt	
+ · N(	CAA Midwest	Regional	
		-	

## **ALL - TIME RESULTS**




Kevin McReynolds was the Southwest Conference's first triple crown winner in 1980. He was drafted No. 6 overall by the Padres in 1981 and ended his career at Arkansas leading 12 offensive categories.

5/10	L, 4-9	Texas!	College Station, Texas		1 4/14 0/1		in numbuo nout		- 011011	ne categorie					
5/22	W, 3-2	Oral Roberts +	Tulsa, Okla.	5/2	L, 2-8	Oral Roberts	Tulsa, Okla.	4/24	L, 8-11	Texas Tech*	Fayetteville	4/10	L, 8-12	Houston*	Fayetteville
5/23	L, 0-6	Missouri +	Tulsa, Okla.	5/15	L, 2·7	Houston!	Austin, Texas	4/28	L, 7-8	Mississippi State	Greenville, Miss.	4/11	W, 9·1	Houston*	Fayetteville
5/24	L, 1·7	California+	Tulsa, Okla.	5/16	W, 5-4	Rice!	Austin, Texas	4/30	W, 4·2	Dallas Baptist	Fayetteville	4/16	W, 7·1	Texas Tech*	Lubbock, Texas
* - SW	/C Game			5/17	W, 9-3	Houston!	Austin, Texas	4/30	W, 6-1	Dallas Baptist	Fayetteville	4/16	W, 8-7	Texas Tech*	Lubbock, Texas
	C Tourname	ent		5/18	L, 1-11	Texas!	Austin, Texas	5/1	L, 1-3	Dallas Baptist	Fayetteville	4/17	L, 9-10	Texas Tech*	Lubbock, Texas
	CAA Midwe			* - SV	/C Game			5/1	W, 7·2	Dallas Baptist	Fayetteville	4/19	W, 6-3	SMS	Springfield, Mo.
				! - SW	C Tourname	nt		5/8	W, 10-3	Oral Roberts	Fayetteville	4/19	L, 2-3	SMS	Springfield, Mo.
	19	181 (31-21; 12-9 2)	nd SWC)					5/8	L, 1-9	Oral Roberts	Fayetteville	4/23	W, 4-3	TCU*	Fort Worth, Texas
		Norm DeBriv			198	2 (40·15·2; 13·8 3rd SW	C)	5/9	L, 4-9	Oral Roberts	Tulsa, Okla.	4/23	W, 10-5	TCU*	Fort Worth, Texas
Date	Result	Opponent	Location			Norm DeBriyn	•,	5/9	W, 10-4	Oral Roberts	Tulsa, Okla.	4/24	W, 9-3	TCU*	Fort Worth, Texas
2/21	L, 4-5 (11		Favetteville	Date	Result	Opponent	Location	5/14	W, 9-6	Houston!	College Station, Texas	4/26	L, 2-9	Mississippi State	Greenville, Miss.
2/21	W, 8-2	Missouri Souther		2/20	W, 7-2	Missouri Southern	Fayetteville	5/15	L, 0-8	Texas!	College Station, Texas	4/27	W, 5-3	Mississippi State	Helena, Ark.
2/24	W, 3-2 W, 7-4	Missouri Souther		2/20	W, 14-2	Missouri Southern	Fayetteville	5/16	L, 8-9	Houston!	College Station, Texas	4/29	L, 9-19	Dallas Baptist	Fort Smith, Ark.
			,	2/26	W, 14-2 W, 5-0	Northeastern (Okla.) St.	Fayetteville		C Game	nouston:	oollege otation, Texas	4/30	W, 8-4	Dallas Baptist	Fayetteville
2/28	W, 25-5	Western Michigar		2/26	W, 3.0 W, 7.1	Northeastern (Okla.) St.	Fayetteville		C Tournam	ant		4/30	W, 8-7	Dallas Baptist	Fayetteville
3/1	W, 17-10	Eastern Michigan	Lakeland, Fla.	3/2	L, 0-3	Southern Illinois	Fayetteville	: • 3₩		ent		4/30 5/6	W, 6-3	Oral Roberts	Fayetteville
3/2	W, 7.5	Missouri	Lakeland, Fla.		L, 0.3 W, 2.1	Southern Illinois			1	002 /44 21. 12 0 2.		5/6		Oral Roberts	,
3/3	L, 5-7	Eastern Michigan	Lakeland, Fla.	3/2			Fayetteville		1	983 (44-21; 13-8 2r			W, 11-3		Fayetteville
3/3	L, 6-8	Missouri	Lakeland, Fla.	3/7	W, 3-1	Northwest Missouri St.	Fayetteville	<b>.</b>		Norm DeBriy		5/7	L, 3-8	Oral Roberts	Tulsa, Okla.
3/4	L, 3-5	Florida Southern	Lakeland, Fla.	3/7	W, 4-1	Northwest Missouri St.	Fayetteville	Date	Result	Opponent	Location	5/7	W, 4-1	Oral Roberts	Tulsa, Okla.
3/5	W, 13-3	Florida Southern	Lakeland, Fla.	3/8	W, 3-0	Northwest Missouri St.	Fayetteville	2/18	W, 8-7	Texas Wesleyan	Fayetteville	5/13	W, 4·3	Houston!	Austin, Texas
3/6	W, 6-2	Eastern Michigan	Lakeland, Fla.	3/8	T, 7-7	Northwest Missouri St.	Fayetteville	2/19	L, 0-2	Texas Wesleyan	Fayetteville	5/14	L, 2-9	Texas!	Austin, Texas
3/6	W, 9·8	Eastern Michigan	Lakeland, Fla.	3/9	W, 12-4	South Dakota	Fayetteville	2/19	W, 11.5	Texas Wesleyan	Fayetteville	5/15	W, 9·7	Houston!	Austin, Texas
3/7	W, 15-11	Western Michiga	n Lakeland, Fla.	3/9	W, 10-0	South Dakota	Fayetteville	2/22	W, 19∙3	Northeastern (Okl		5/15	W, 5-4	Texas!	Austin, Texas
3/10	L, 3-6	Oral Roberts	Fayetteville	3/13	W, 3-1	TCU*	Fayetteville	2/25	W, 11·3	Missouri Southerr	n Fayetteville	5/16	L, 0-14	Texas!	Austin, Texas
3/10	L, 6-11	Oral Roberts	Fayetteville	3/13	W, 2-1	TCU*	Fayetteville	2/25	W, 8-6	Missouri Southerr	n Fayetteville	5/20	L, 3-5	Coastal Carolina	Fayetteville
3/13	W, 4-1	TCU*	Fort Worth, Texas	3/13	W, 8-4	TCU*	Fayetteville	2/26	W, 10-1	Southwest Baptis	t Fayetteville	5/21	L, 7-13	Coastal Carolina	Fayetteville
3/14	L, 5-6	TCU*	Fort Worth, Texas	3/14	W, 11·1	Missouri Western	Fayetteville	2/26	W, 8-2	Southwest Baptis	t Fayetteville	5/21	W, 6-4	Coastal Carolina	Fayetteville
3/14	L, 5-6	TCU*	Fort Worth, Texas	3/15	W, 11·0	Missouri Western	Fayetteville	3/1	L, 3·7	Southern Illinois	Fayetteville	5/26	L, 6-7	Oral Roberts +	Stillwater, Okla.
3/16	W, 15-2	Missouri Western	Fayetteville	3/15	W, 7-0	Missouri Western	Fayetteville	3/1	W, 6·2	Southern Illinois	Fayetteville	5/27	L, 3-6	Wichita State+	Stillwater, Okla.
3/16	W, 10-0	Missouri Western		3/16	W, 5·1	Evangel	Fayetteville	3/5	L, 4-11	Oklahoma	Norman, Okla.	* - SV	/C Game		
3/17	W, 20-9	Southwest Bapti		3/16	W, 4-1	Evangel	Fayetteville	3/5	W, 14-3	Oklahoma	Norman, Okla.	! - SW	C Tournam	ent	
3/17	W, 8-3	Southwest Bapti		3/17	W, 10-2	North Dakota State	Fayetteville	0.0	W, 13-4	Oklahoma City	Oklahoma City, Okla.	+ . M(	CAA Midwe	st Regional	
3/20	W, 11-3		st Favetteville					3/0						•	
0/20		Baylor*			W. 10-1	North Dakota State	Favetteville	3/6 3/6		Oklahoma	Norman, Okla,	1.110			
3/21		Baylor* Baylor*	Fayetteville	3/17	W, 10-1 W. 8-2	North Dakota State Bavlor*	Fayetteville Waco, Texas	3/6	W, 7·2	Oklahoma Bavlor*	Norman, Okla. Favetteville	14	1	984 (40·16: 12·9 4th	SWC)
3/21	W, 3·1	Baylor*	Fayetteville Fayetteville	3/17 3/19	W, 8-2	Baylor*	Waco, Texas	3/6 3/11	W, 7·2 W, 8·5	Baylor*	Fayetteville	14	1	984 (40·16; 12·9 4th Norm DeBrivn	SWC)
3/21	W, 3·1 W, 12·0	Baylor* Baylor*	Fayetteville Fayetteville Fayetteville	3/17 3/19 3/20	W, 8-2 W, 8-7	Baylor* Baylor*	Waco, Texas Waco, Texas	3/6 3/11 3/12	W, 7-2 W, 8-5 W, 5-3	Baylor* Baylor*	Fayetteville Fayetteville			Norm DeBriyn	
3/21 3/27	W, 3·1 W, 12·0 W, 3·2	Baylor* Baylor* Rice*	Fayetteville Fayetteville Fayetteville Houston, Texas	3/17 3/19 3/20 3/20	W, 8-2 W, 8-7 L, 4-5 (10)	Baylor* Baylor* Baylor*	Waco, Texas Waco, Texas Waco, Texas	3/6 3/11 3/12 3/12	W, 7-2 W, 8-5 W, 5-3 L, 2-3	Baylor* Baylor* Baylor*	Fayetteville Fayetteville Fayetteville	Date	Result	Norm DeBriyn Opponent	Location
3/21 3/27 3/28	W, 3·1 W, 12·0 W, 3·2 L, 4·5	Baylor* Baylor* Rice* Rice*	Fayetteville Fayetteville Fayetteville Houston, Texas Houston, Texas	3/17 3/19 3/20 3/20 3/21	W, 8-2 W, 8-7 L, 4-5 (10) W, 5-3	Baylor* Baylor* Baylor* Indiana	Waco, Texas Waco, Texas Waco, Texas Fayetteville	3/6 3/11 3/12 3/12 3/13	W, 7-2 W, 8-5 W, 5-3 L, 2-3 W, 12-1	Baylor* Baylor* Baylor* Kansas State	Fayetteville Fayetteville Fayetteville Fayetteville	<u>Date</u> 2/17	Result W, 6-2	Norm DeBriyn Opponent Texas Wesleyan	Location Fayetteville
3/21 3/27 3/28 3/28	W, 3-1 W, 12-0 W, 3-2 L, 4-5 L, 3-4	Baylor* Baylor* Rice* Rice* Rice*	Fayetteville Fayetteville Fayetteville Houston, Texas Houston, Texas Houston, Texas	3/17 3/19 3/20 3/20 3/21 3/26	W, 8-2 W, 8-7 L, 4-5 (10) W, 5-3 T, 4-4 (11)	Baylor* Baylor* Baylor* Indiana Rice*	Waco, Texas Waco, Texas Waco, Texas Fayetteville Fayetteville	3/6 3/11 3/12 3/12 3/13 3/14	W, 7·2 W, 8·5 W, 5·3 L, 2·3 W, 12·1 W, 9·4	Baylor* Baylor* Baylor* Kansas State Missouri Western	Fayetteville Fayetteville Fayetteville Fayetteville Fayetteville	<u>Date</u> 2/17 2/18	Result W, 6·2 W, 9·8	Norm DeBriyn Opponent Texas Wesleyan Texas Wesleyan	Location Fayetteville Fayetteville
3/21 3/27 3/28 3/28 4/3	W, 3-1 W, 12-0 W, 3-2 L, 4-5 L, 3-4 W, 7-0	Baylor* Baylor* Rice* Rice* Rice* Texas*	Fayetteville Fayetteville Fayetteville Houston, Texas Houston, Texas Houston, Texas Fayetteville	3/17 3/19 3/20 3/20 3/21 3/26 3/27	W, 8-2 W, 8-7 L, 4-5 (10) W, 5-3 T, 4-4 (11) W, 2-1	Baylor* Baylor* Baylor* Indiana Rice* Rice*	Waco, Texas Waco, Texas Waco, Texas Fayetteville Fayetteville Fayetteville	3/6 3/11 3/12 3/12 3/13 3/14 3/14	W, 7-2 W, 8-5 W, 5-3 L, 2-3 W, 12-1 W, 9-4 W, 13-2	Baylor* Baylor* Baylor* Kansas State Missouri Western Missouri Western	Fayetteville Fayetteville Fayetteville Fayetteville Fayetteville Fayetteville	<u>Date</u> 2/17 2/18 2/18	Result W, 6-2 W, 9-8 W, 13-5	Norm DeBriyn Opponent Texas Wesleyan Texas Wesleyan Texas Wesleyan	Location Fayetteville Fayetteville Fayetteville
3/21 3/27 3/28 3/28 4/3 4/4	W, 3-1 W, 12-0 W, 3-2 L, 4-5 L, 3-4 W, 7-0 L, 4-5	Baylor* Baylor* Rice* Rice* Rice* Texas* Texas*	Fayetteville Fayetteville Fayetteville Houston, Texas Houston, Texas Houston, Texas Fayetteville Fayetteville	3/17 3/19 3/20 3/20 3/21 3/26 3/27 3/27	W, 8-2 W, 8-7 L, 4-5 (10) W, 5-3 T, 4-4 (11) W, 2-1 W, 17-2	Baylor* Baylor* Baylor* Indiana Rice* Rice* Rice*	Waco, Texas Waco, Texas Waco, Texas Fayetteville Fayetteville Fayetteville Fayetteville	3/6 3/11 3/12 3/12 3/13 3/14 3/14 3/15	W, 7.2 W, 8.5 W, 5.3 L, 2.3 W, 12.1 W, 9.4 W, 13.2 W, 7.5	Baylor* Baylor* Baylor* Kansas State Missouri Western Missouri Western Central Missouri S	Fayetteville Fayetteville Fayetteville Fayetteville Fayetteville Fayetteville State Fayetteville	Date 2/17 2/18 2/18 2/25	Result W, 6-2 W, 9-8 W, 13-5 W, 3-2	Norm DeBriyn Opponent Texas Wesleyan Texas Wesleyan Texas Wesleyan Eastern Michigan	Location Fayetteville Fayetteville Fayetteville Lakeland, Fla.
3/21 3/27 3/28 3/28 4/3 4/4 4/4	W, 3-1 W, 12-0 W, 3-2 L, 4-5 L, 3-4 W, 7-0 L, 4-5 L, 6-8	Baylor* Baylor* Rice* Rice* Rice* Texas* Texas* Texas*	Fayetteville Fayetteville Fayetteville Houston, Texas Houston, Texas Houston, Texas Fayetteville Fayetteville Fayetteville	3/17 3/19 3/20 3/21 3/21 3/26 3/27 3/27 3/28	W, 8·2 W, 8·7 L, 4·5 (10) W, 5·3 T, 4·4 (11) W, 2·1 W, 17·2 W, 6·1	Baylor* Baylor* Baylor* Indiana Rice* Rice* Rice*	Waco, Texas Waco, Texas Waco, Texas Fayetteville Fayetteville Fayetteville Fayetteville Fayetteville	3/6 3/11 3/12 3/12 3/13 3/14 3/14 3/15 3/15	W, 7-2 W, 8-5 W, 5-3 L, 2-3 W, 12-1 W, 9-4 W, 13-2 W, 7-5 W, 5-0	Baylor* Baylor* Baylor* Kansas State Missouri Western Missouri Western Central Missouri S Central Missouri S	Fayetteville Fayetteville Fayetteville Fayetteville Fayetteville Fayetteville State Fayetteville State Fayetteville	Date 2/17 2/18 2/18 2/25 2/26	Result W, 6-2 W, 9-8 W, 13-5 W, 3-2 L, 10-15	Norm DeBriyn Opponent Texas Wesleyan Texas Wesleyan Texas Wesleyan Eastern Michigan Western Michigan	Location Fayetteville Fayetteville Fayetteville Lakeland, Fla. Lakeland, Fla.
3/21 3/27 3/28 3/28 4/3 4/4 4/4 4/4	W, 3-1 W, 12-0 W, 3-2 L, 4-5 L, 3-4 W, 7-0 L, 4-5 L, 6-8 W, 4-0	Baylor* Baylor* Rice* Rice* Rice* Texas* Texas* Texas* Texas A&M*	Fayetteville Fayetteville Fayetteville Houston, Texas Houston, Texas Fayetteville Fayetteville Fayetteville College Station, Texas	3/17 3/19 3/20 3/21 3/26 3/27 3/27 3/28 4/2	W, 8·2 W, 8·7 L, 4·5 (10) W, 5·3 T, 4·4 (11) W, 2·1 W, 17·2 W, 6·1 W, 8·1	Baylor* Baylor* Indiana Rice* Rice* Rice* Rice* Rice* Texas*	Waco, Texas Waco, Texas Waco, Texas Fayetteville Fayetteville Fayetteville Fayetteville Fayetteville Austin, Texas	3/6 3/11 3/12 3/13 3/13 3/14 3/14 3/15 3/15 3/16	W, 7-2 W, 8-5 W, 5-3 L, 2-3 W, 12-1 W, 9-4 W, 13-2 W, 7-5 W, 5-0 W, 12-3	Baylor* Baylor* Baylor* Kansas State Missouri Western Central Missouri S Central Missouri S Central Missouri S	Fayetteville Fayetteville Fayetteville Fayetteville Fayetteville Fayetteville State Fayetteville State Fayetteville State Fayetteville	Date 2/17 2/18 2/18 2/25 2/26 2/27	Result W, 6-2 W, 9-8 W, 13-5 W, 3-2 L, 10-15 L, 0-4	Norm DeBriyn Opponent Texas Wesleyan Texas Wesleyan Texas Wesleyan Eastern Michigan Western Michigan Missouri	Location Fayetteville Fayetteville Fayetteville Lakeland, Fla. Lakeland, Fla. Lakeland, Fla.
3/21 3/27 3/28 3/28 4/3 4/4 4/4 4/10 4/11	W, 3-1 W, 12-0 W, 3-2 L, 4-5 L, 3-4 W, 7-0 L, 4-5 L, 6-8 W, 4-0 L, 2-9	Baylor* Baylor* Rice* Rice* Texas* Texas* Texas* Texas Texas A&M*	Fayetteville Fayetteville Fayetteville Houston, Texas Houston, Texas Fayetteville Fayetteville Fayetteville College Station, Texas College Station, Texas	3/17 3/19 3/20 3/21 3/26 3/27 3/27 3/28 4/2 4/3	W, 8-2 W, 8-7 L, 4-5 (10) W, 5-3 T, 4-4 (11) W, 2-1 W, 17-2 W, 6-1 W, 8-1 L, 5-11	Baylor* Baylor* Baylor* Indiana Rice* Rice* Rice* Rice* Texas* Texas*	Waco, Texas Waco, Texas Waco, Texas Fayetteville Fayetteville Fayetteville Fayetteville Fayetteville Austin, Texas Austin, Texas	3/6 3/11 3/12 3/12 3/13 3/14 3/14 3/15 3/15 3/16 3/16	W, 7·2 W, 8·5 W, 5·3 L, 2·3 W, 12·1 W, 9·4 W, 13·2 W, 7·5 W, 5·0 W, 12·3 W, 8·1	Baylor* Baylor* Baylor* Kansas State Missouri Western Central Missouri S Central Missouri S Central Missouri S Central Missouri S	Fayetteville Fayetteville Fayetteville Fayetteville Fayetteville Fayetteville State Fayetteville State Fayetteville State Fayetteville	Date 2/17 2/18 2/18 2/25 2/26 2/27 2/29	Result W, 6-2 W, 9-8 W, 13-5 W, 3-2 L, 10-15 L, 0-4 W, 8-1	Norm DeBriyn Opponent Texas Wesleyan Texas Wesleyan Texas Wesleyan Eastern Michigan Western Michigan Missouri Eastern Michigan	Location Fayetteville Fayetteville Lakeland, Fla. Lakeland, Fla. Lakeland, Fla.
3/21 3/27 3/28 3/28 4/3 4/4 4/4 4/10 4/11 4/11	W, 3-1 W, 12-0 W, 3-2 L, 4-5 L, 3-4 W, 7-0 L, 4-5 L, 6-8 W, 4-0 L, 2-9 W, 19-6	Baylor* Baylor* Rice* Rice* Texas* Texas* Texas* Texas A&M* Texas A&M* Texas A&M*	Fayetteville Fayetteville Fayetteville Houston, Texas Houston, Texas Houston, Texas Fayetteville Fayetteville Fayetteville College Station, Texas College Station, Texas	3/17 3/19 3/20 3/21 3/26 3/27 3/28 4/2 4/3 4/3	W, 8-2 W, 8-7 L, 4-5 (10) W, 5-3 T, 4-4 (11) W, 2-1 W, 17-2 W, 6-1 W, 8-1 L, 5-11 L, 2-5	Baylor* Baylor* Baylor* Indiana Rice* Rice* Rice* Rice* Texas* Texas* Texas*	Waco, Texas Waco, Texas Waco, Texas Fayetteville Fayetteville Fayetteville Fayetteville Austin, Texas Austin, Texas	3/6 3/11 3/12 3/13 3/14 3/14 3/15 3/15 3/16 3/16 3/17	W, 7·2 W, 8·5 W, 5·3 L, 2·3 W, 12·1 W, 9·4 W, 13·2 W, 7·5 W, 5·0 W, 12·3 W, 8·1 W, 5·0	Baylor * Baylor * Baylor * Kansas State Missouri Western Gentral Missouri 5 Central Missouri 5 Central Missouri 5 Central Missouri 5 Notre Dame	Fayetteville Fayetteville Fayetteville Fayetteville Fayetteville Fayetteville State Fayetteville State Fayetteville State Fayetteville State Fayetteville Fayetteville	Date 2/17 2/18 2/18 2/25 2/26 2/27 2/29 3/1	Result W, 6-2 W, 9-8 W, 13-5 W, 3-2 L, 10-15 L, 0-4 W, 8-1 W, 13-8	Norm DeBriyn Opponent Texas Wesleyan Texas Wesleyan Texas Wesleyan Eastern Michigan Western Michigan Western Michigan Western Michigan	Location Fayetteville Fayetteville Lakeland, Fla. Lakeland, Fla. Lakeland, Fla. Lakeland, Fla.
3/21 3/27 3/28 3/28 4/3 4/4 4/10 4/11 4/11 4/17	W, 3·1 W, 12·0 W, 3·2 L, 4·5 L, 3·4 W, 7·0 L, 4·5 L, 6·8 W, 4·0 L, 2·9 W, 19·6 L, 3·5	Baylor* Baylor* Rice* Rice* Texas* Texas* Texas* Texas A&M* Texas A&M* Texas A&M* Houston*	Fayetteville Fayetteville Fayetteville Houston, Texas Houston, Texas Fayetteville Fayetteville Fayetteville College Station, Texas College Station, Texas College Station, Texas Fayetteville	3/17 3/19 3/20 3/21 3/26 3/27 3/27 3/27 3/28 4/2 4/3 4/3 4/3	W, 8-2 W, 8-7 L, 4-5 (10) W, 5-3 T, 4-4 (11) W, 2-1 W, 17-2 W, 6-1 W, 8-1 L, 5-11 L, 2-5 W, 6-5	Baylor* Baylor* Baylor* Indiana Rice* Rice* Rice* Rice* Rice* Rice* Rice* Rice* Rice* Rice* Rice* Rice* Rice* Rice* Rice* Rice* Rice* Rice* Rice* Rice* Rice* Rice* Rice* Rice* Rice* Rice* Rice* Rice* Rice* Rice* Rice* Rice* Rice* Rice* Rice* Rice* Rice* Rice* Rice* Rice* Rice* Rice* Rice* Rice* Rice* Rice* Rice* Rice* Rice* Rice* Rice* Rice* Rice* Rice* Rice* Rice* Rice* Rice* Rice* Rice* Rice* Rice* Rice* Rice* Rice* Rice* Rice* Rice* Rice* Rice* Rice* Rice* Rice* Rice* Rice* Rice* Rice* Rice* Rice* Rice* Rice* Rice* Rice* Rice* Rice* Rice* Rice* Rice* Rice* Rice* Rice* Rice* Rice* Rice* Rice* Rice* Rice* Rice* Rice* Rice* Rice* Rice* Rice* Rice* Rice* Rice* Rice* Rice* Rice* Rice* Rice* Rice* Rice* Rice* Rice* Rice* Rice* Rice* Rice* Rice* Rice* Rice* Rice* Rice* Rice* Rice* Rice* Rice* Rice* Rice* Rice* Rice* Rice* Rice* Rice* Rice* Rice* Rice* Rice* Rice* Rice* Rice* Rice* Rice* Rice* Rice* Rice* Rice* Rice* Rice* Rice* Rice* Rice* Rice* Rice* Rice* Rice* Rice* Rice* Rice* Rice* Rice* Rice* Rice* Rice* Rice* Rice* Rice* Rice* Rice* Rice* Rice* Rice* Rice* Rice* Rice* Rice* Rice* Rice* Rice* Rice* Rice* Rice* Rice* Rice* Rice* Rice* Rice* Rice* Rice* Rice* Rice* Rice* Rice* Rice* Rice* Rice* Rice* Rice* Rice* Rice* Rice* Rice* Rice* Rice* Rice* Rice* Rice* Rice* Rice* Rice* Rice* Rice* Rice* Rice* Rice* Rice* Rice* Rice* Rice* Rice* Rice* Rice* Rice* Rice* Rice* Rice* Rice* Rice* Rice* Rice* Rice* Rice* Rice* Rice* Rice* Rice* Rice* Rice* Rice* Rice* Rice* Rice* Rice* Rice* Rice* Rice* Rice* Rice* Rice* Rice* Rice* Rice* Rice* Rice* Rice* Rice* Rice* Rice* Rice* Rice* Rice* Rice* Rice* Rice* Rice* Rice* Rice* Rice* Rice* Rice* Rice* Rice* Rice* Rice* Rice* Rice* Rice* Rice* Rice* Rice* Rice* Rice* Rice* Rice* Rice* Rice* Rice* Rice* Rice* Rice* Rice* Rice* Rice* Rice* Rice* Rice* Rice* Rice* Rice* Rice* Rice* Rice* Rice* Rice* Rice* Rice* Rice* Rice* Rice* Rice* Rice* Rice* Rice* Rice* Rice* Rice* Rice* Rice* Rice* Rice* Rice* Rice* Rice* Rice* Rice* Rice* Rice* Rice* Rice* Rice* Rice* Rice* Rice* Rice* Rice	Waco, Texas Waco, Texas Waco, Texas Fayetteville Fayetteville Fayetteville Fayetteville Fayetteville Austin, Texas Austin, Texas Fayetteville	3/6 3/11 3/12 3/13 3/14 3/14 3/15 3/15 3/16 3/16 3/17 3/19	W, 7·2 W, 8·5 W, 5·3 L, 2·3 W, 12·1 W, 9·4 W, 13·2 W, 7·5 W, 5·0 W, 12·3 W, 8·1 W, 5·0 L, 1·6	Baylor* Baylor* Baylor* Kansas State Missouri Western Central Missouri S Central Missouri S Central Missouri S Central Missouri S Central Missouri S Rotre Dame Rice*	Fayetteville Fayetteville Fayetteville Fayetteville Fayetteville Fayetteville State Fayetteville State Fayetteville State Fayetteville Fayetteville Fayetteville Houston, Texas	Date 2/17 2/18 2/25 2/26 2/27 2/29 3/1 3/1	Result W, 6-2 W, 9-8 W, 13-5 W, 3-2 L, 10-15 L, 0-4 W, 8-1 W, 13-8 W, 5-1	Norm DeBriyn Opponent Texas Wesleyan Texas Wesleyan Texas Wesleyan Eastern Michigan Western Michigan Western Michigan Florida Southern	Location Fayetteville Fayetteville Fayetteville Lakeland, Fla. Lakeland, Fla. Lakeland, Fla. Lakeland, Fla.
3/21 3/27 3/28 3/28 4/3 4/4 4/10 4/11 4/11 4/11 4/17 4/18	W, 3.1 W, 12-0 W, 3.2 L, 4-5 L, 3.4 W, 7-0 L, 4-5 L, 6-8 W, 4-0 L, 2-9 W, 19-6 L, 3-5 W, 15-4	Baylor* Baylor* Rice* Rice* Texas* Texas* Texas* Texas &&M* Texas A&M* Texas A&M* Houston*	Fayetteville Fayetteville Fayetteville Houston, Texas Houston, Texas Fayetteville Fayetteville College Station, Texas College Station, Texas College Station, Texas College Station, Texas	3/17 3/19 3/20 3/21 3/26 3/27 3/27 3/28 4/2 4/3 4/3 4/9 4/10	W, 8-2 W, 8-7 L, 4-5 (10) W, 5-3 T, 4-4 (11) W, 2-1 W, 17-2 W, 6-1 W, 8-1 L, 5-11 L, 2-5 W, 6-5 L, 2-5	Baylor* Baylor* Baylor* Indiana Rice* Rice* Rice* Rice* Rice* Texas* Texas* Texas* Texas A&M* Texas A&M*	Waco, Texas Waco, Texas Waco, Texas Fayetteville Fayetteville Fayetteville Fayetteville Austin, Texas Austin, Texas Fayetteville Fayetteville	3/6 3/11 3/12 3/13 3/14 3/14 3/15 3/15 3/16 3/16 3/17 3/19 3/19	W, 7·2 W, 8·5 W, 5·3 L, 2·3 W, 12·1 W, 9·4 W, 13·2 W, 7·5 W, 5·0 W, 12·3 W, 8·1 W, 5·0 L, 1·6 L, 2·3 (12	Baylor* Baylor* Baylor* Kansas State Missouri Western Central Missouri 5 Central Missouri 5 Central Missouri 5 Central Missouri 5 Notre Dame Rice*	Fayetteville Fayetteville Fayetteville Fayetteville Fayetteville Fayetteville State Fayetteville State Fayetteville State Fayetteville Fayetteville Houston, Texas Houston, Texas	Date 2/17 2/18 2/25 2/26 2/27 2/29 3/1 3/1 3/2	Result W, 6-2 W, 9-8 W, 13-5 W, 3-2 L, 10-15 L, 0-4 W, 8-1 W, 13-8 W, 5-1 W, 9-4	Norm DeBriyn Opponent Texas Wesleyan Texas Wesleyan Texas Wesleyan Eastern Michigan Wissouri Eastern Michigan Western Michigan Florida Southern Western Michigan	Location Fayetteville Fayetteville Lakeland, Fla. Lakeland, Fla. Lakeland, Fla. Lakeland, Fla. Lakeland, Fla. Lakeland, Fla.
3/21 3/27 3/28 3/28 4/3 4/4 4/4 4/10 4/11 4/11 4/17 4/18 4/18	W, 3.1 W, 12-0 W, 3.2 L, 4.5 L, 3.4 W, 7-0 L, 4.5 L, 6-8 W, 4-0 L, 2-9 W, 19-6 L, 3-5 W, 15-4 W, 2-1	Baylor* Baylor* Rice* Rice* Texas* Texas* Texas A&M* Texas A&M* Texas A&M* Houston* Houston*	Fayetteville Fayetteville Fayetteville Houston, Texas Houston, Texas Fayetteville Fayetteville College Station, Texas College Station, Texas College Station, Texas Fayetteville Fayetteville Fayetteville Fayetteville Fayetteville	3/17 3/19 3/20 3/21 3/26 3/27 3/27 3/28 4/2 4/3 4/3 4/3 4/9 4/10 4/10	W, 8-2 W, 8-7 L, 4-5 (10) W, 5-3 T, 4-4 (11) W, 2-1 W, 6-1 L, 5-11 L, 2-5 W, 6-5 L, 2-5 W, 16-9	Baylor* Baylor Baylor* Indiana Rice* Rice* Rice* Rice* Texas* Texas* Texas* Texas* Texas A&M* Texas A&M*	Waco, Texas Waco, Texas Waco, Texas Fayetteville Fayetteville Fayetteville Fayetteville Austin, Texas Austin, Texas Austin, Texas Fayetteville Fayetteville Fayetteville	3/6 3/11 3/12 3/13 3/14 3/14 3/15 3/15 3/16 3/16 3/17 3/19 3/19 3/20	W, 7-2 W, 8-5 W, 5-3 L, 2-3 W, 12-1 W, 9-4 W, 13-2 W, 7-5 W, 5-0 W, 12-3 W, 8-1 W, 5-0 L, 1-6 L, 2-3 (12 W, 7-4 (1	Baylor* Baylor* Baylor* Kansas State Missouri Western Missouri Western Central Missouri S Central Missouri S Central Missouri S Notre Dame Rice*	Fayetteville Fayetteville Fayetteville Fayetteville Fayetteville Fayetteville State Fayetteville State Fayetteville State Fayetteville Fayetteville Houston, Texas Houston, Texas	Date 2/17 2/18 2/25 2/26 2/27 2/29 3/1 3/1 3/2 3/2	Result W, 6-2 W, 9-8 W, 13-5 W, 3-2 L, 10-15 L, 0-4 W, 8-1 W, 13-8 W, 5-1 W, 9-4 W, 4-1	Norm DeBriyn Opponent Texas Wesleyan Texas Wesleyan Texas Wesleyan Eastern Michigan Missouri Eastern Michigan Western Michigan Florida Southern Western Michigan Eastern Michigan	Location Fayetteville Fayetteville Lakeland, Fla. Lakeland, Fla. Lakeland, Fla. Lakeland, Fla. Lakeland, Fla. Lakeland, Fla. Lakeland, Fla.
3/21 3/27 3/28 3/28 4/3 4/4 4/10 4/11 4/11 4/11 4/17 4/18	W, 3.1 W, 12-0 W, 3.2 L, 4-5 L, 3.4 W, 7-0 L, 4-5 L, 6-8 W, 4-0 L, 2-9 W, 19-6 L, 3-5 W, 15-4	Baylor* Baylor* Rice* Rice* Texas* Texas* Texas* Texas &&M* Texas A&M* Texas A&M* Houston*	Fayetteville Fayetteville Fayetteville Houston, Texas Houston, Texas Fayetteville Fayetteville College Station, Texas College Station, Texas College Station, Texas College Station, Texas	3/17 3/19 3/20 3/21 3/26 3/27 3/27 3/28 4/2 4/3 4/3 4/3 4/9 4/10 4/11	W, 8-2 W, 8-7 L, 4-5 (10) W, 5-3 T, 4-4 (11) W, 2-1 W, 6-1 L, 5-11 L, 2-5 W, 6-5 L, 2-5 W, 16-9 W, 7-2	Baylor* Baylor* Baylor* Indiana Rice* Rice* Rice* Rice* Texas* Texas* Texas* Texas* Texas A&M* Texas A&M* Texas A&M* Ole Miss	Waco, Texas Waco, Texas Waco, Texas Fayetteville Fayetteville Fayetteville Fayetteville Ayetteville Austin, Texas Austin, Texas Austin, Texas Fayetteville Fayetteville Fayetteville	3/6 3/11 3/12 3/13 3/14 3/14 3/15 3/15 3/16 3/16 3/17 3/19 3/19 3/20 3/27	W, 7-2 W, 8-5 W, 5-3 L, 2-3 W, 12-1 W, 9-4 W, 13-2 W, 7-5 W, 5-0 W, 12-3 W, 8-1 W, 5-0 L, 1-6 L, 2-3 (12 W, 7-4 (1 L, 4-9	Baylor* Baylor* Baylor* Kansas State Missouri Western Central Missouri Scentral Missouri Central Missouri Scentral Missouri S Central Missouri S Notre Dame Rice* 2) Rice*	Fayetteville Fayetteville Fayetteville Fayetteville Fayetteville Fayetteville State Fayetteville State Fayetteville State Fayetteville Houston, Texas Houston, Texas Houston, Texas Little Rock, Ark.	Date 2/17 2/18 2/25 2/26 2/27 2/29 3/1 3/1 3/2 3/2 3/10	Result W, 6-2 W, 9-8 W, 13-5 W, 3-2 L, 10-15 L, 0-4 W, 8-1 W, 13-8 W, 5-1 W, 9-4 W, 4-1 W, 3-2	Norm DeBriyn Opponent Texas Wesleyan Texas Wesleyan Eastern Michigan Western Michigan Western Michigan Eastern Michigan Florida Southern Western Michigan Florida Southern Western Michigan Indiana State	Location Fayetteville Fayetteville Lakeland, Fla. Lakeland, Fla. Lakeland, Fla. Lakeland, Fla. Lakeland, Fla. Lakeland, Fla. Lakeland, Fla. Lakeland, Fla.
3/21 3/27 3/28 3/28 4/3 4/4 4/4 4/10 4/11 4/11 4/17 4/18 4/18	W, 3.1 W, 12-0 W, 3.2 L, 4.5 L, 3.4 W, 7-0 L, 4.5 L, 6-8 W, 4-0 L, 2-9 W, 19-6 L, 3-5 W, 15-4 W, 2-1	Baylor* Baylor* Rice* Rice* Texas* Texas* Texas A&M* Texas A&M* Texas A&M* Houston* Houston*	Fayetteville Fayetteville Fayetteville Houston, Texas Houston, Texas Fayetteville Fayetteville College Station, Texas College Station, Texas College Station, Texas Fayetteville Fayetteville Fayetteville Fayetteville Fayetteville	3/17 3/19 3/20 3/21 3/26 3/27 3/28 4/2 4/3 4/3 4/3 4/3 4/9 4/10 4/10 4/11 4/16	W, 8-2 W, 8-7 L, 4-5 (10) W, 5-3 T, 4-4 (11) W, 2-1 W, 17-2 W, 6-1 W, 8-1 L, 5-11 L, 5-11 L, 2-5 W, 6-5 L, 2-5 W, 16-9 W, 7-2 L, 3-7	Baylor* Baylor* Baylor* Indiana Rice* Rice* Rice* Rice* Texas* Texas* Texas* Texas* Texas* Texas & & M* Texas A&M* Ole Miss Houston*	Waco, Texas Waco, Texas Waco, Texas Fayetteville Fayetteville Fayetteville Fayetteville Fayetteville Austin, Texas Austin, Texas Fayetteville Fayetteville Fayetteville Fayetteville Houston, Texas	3/6 3/11 3/12 3/13 3/14 3/14 3/15 3/15 3/16 3/16 3/17 3/19 3/19 3/20 3/27	W, 7-2 W, 8-5 W, 5-3 L, 2-3 W, 12-1 W, 9-4 W, 13-2 W, 7-5 W, 5-0 W, 12-3 W, 8-1 W, 5-0 L, 1-6 L, 2-3 (12 W, 7-4 L, 1-6	Baylor* Baylor* Baylor* Kansas State Missouri Western Central Missouri S Central Missouri S Central Missouri S Central Missouri S Notre Dame Rice* 2) Rice* 0) Rice* Texas*	Fayetteville Fayetteville Fayetteville Fayetteville Fayetteville Fayetteville State Fayetteville State Fayetteville State Fayetteville Fayetteville Houston, Texas Houston, Texas Houston, Texas Little Rock, Ark.	Date 2/17 2/18 2/25 2/26 2/27 2/29 3/1 3/1 3/2 3/2 3/10 3/10	Result W, 6-2 W, 9-8 W, 13-5 W, 3-2 L, 10-15 L, 0-4 W, 8-1 W, 13-8 W, 5-1 W, 9-4 W, 9-4 W, 4-1 W, 3-2 W, 7-3	Norm DeBriyn Opponent Texas Wesleyan Texas Wesleyan Eastern Michigan Western Michigan Western Michigan Beastern Michigan Florida Southern Western Michigan Indiana State Indiana State	Location Fayetteville Fayetteville Lakeland, Fla. Lakeland, Fla. Lakeland, Fla. Lakeland, Fla. Lakeland, Fla. Lakeland, Fla. Lakeland, Fla. Lakeland, Fla. Fayetteville Fayetteville
3/21 3/27 3/28 3/28 4/3 4/4 4/4 4/10 4/11 4/11 4/17 4/18 4/18 4/24	W, 3·1 W, 12-0 W, 3·2 L, 4-5 L, 3·4 W, 7·0 L, 4-5 L, 6-8 W, 4-0 L, 2-9 W, 19-6 L, 3-5 W, 15-4 W, 2-1 W, 13-4	Baylor* Baylor* Rice* Rice* Texas* Texas* Texas & Texas & M* Texas A&M* Texas A&M* Houston* Houston* Houston* Texas Tech*	Fayetteville Fayetteville Fayetteville Houston, Texas Houston, Texas Fayetteville Fayetteville College Station, Texas College Station, Texas College Station, Texas Fayetteville Fayetteville Fayetteville Fayetteville Fayetteville	3/17 3/19 3/20 3/21 3/26 3/27 3/27 3/28 4/2 4/3 4/2 4/3 4/9 4/10 4/10 4/11 4/16 4/17	W, 8-2 W, 8-7 L, 4-5 (10) W, 5-3 T, 4-4 (11) W, 2-1 W, 2-1 W, 6-1 W, 8-1 L, 5-11 L, 2-5 W, 6-5 L, 2-5 W, 16-9 W, 7-2 L, 3-7 L, 0-2	Baylor* Baylor* Baylor* Indiana Rice* Rice* Rice* Rice* Rice* Rice* Rice* Rice* Rice* Rice* Rice* Rice* Rice* Rice* Rice* Rice* Rice* Rice* Rice* Rice* Rice* Rice* Rice* Rice* Rice* Rice* Rice* Rice* Rice* Rice* Rice* Rice* Rice* Rice* Rice* Rice* Rice* Rice* Rice* Rice* Rice* Rice* Rice* Rice* Rice* Rice* Rice* Rice* Rice* Rice* Rice* Rice* Rice* Rice* Rice* Rice* Rice* Rice* Rice* Rice* Rice* Rice* Rice* Rice* Rice* Rice* Rice* Rice* Rice* Rice* Rice* Rice* Rice* Rice* Rice* Rice* Rice* Rice* Rice* Rice* Rice* Rice* Rice* Rice* Rice* Rice* Rice* Rice* Rice* Rice* Rice* Rice* Rice* Rice* Rice* Rice* Rice* Rice* Rice* Rice* Rice* Rice* Rice* Rice* Rice* Rice* Rice* Rice* Rice* Rice* Rice* Rice* Rice* Rice* Rice* Rice* Rice* Rice* Rice* Rice* Rice* Rice* Rice* Rice* Rice* Rice* Rice* Rice* Rice* Rice* Rice* Rice* Rice* Rice* Rice* Rice* Rice* Rice* Rice* Rice* Rice* Rice* Rice* Rice* Rice* Rice* Rice* Rice* Rice* Rice* Rice* Rice* Rice* Rice* Rice* Rice* Rice* Rice* Rice* Rice* Rice* Rice* Rice* Rice* Rice* Rice* Rice* Rice* Rice* Rice* Rice* Rice* Rice* Rice* Rice* Rice* Rice* Rice* Rice* Rice* Rice* Rice* Rice* Rice* Rice* Rice* Rice* Rice* Rice* Rice* Rice* Rice* Rice* Rice* Rice* Rice* Rice* Rice* Rice* Rice* Rice* Rice* Rice* Rice* Rice* Rice* Rice* Rice* Rice* Rice* Rice* Rice* Rice* Rice* Rice* Rice* Rice* Rice* Rice* Rice* Rice* Rice* Rice* Rice* Rice* Rice* Rice* Rice* Rice* Rice* Rice* Rice* Rice* Rice* Rice* Rice* Rice* Rice* Rice* Rice* Rice* Rice* Rice* Rice* Rice* Rice* Rice* Rice* Rice* Rice* Rice* Rice* Rice* Rice* Rice* Rice* Rice* Rice* Rice* Rice* Rice* Rice* Rice* Rice* Rice* Rice* Rice* Rice* Rice* Rice* Rice* Rice* Rice* Rice* Rice* Rice* Rice* Rice* Rice* Rice* Rice* Rice* Rice* Rice* Rice* Rice* Rice* Rice* Rice* Rice* Rice* Rice* Rice* Rice* Rice* Rice* Rice* Rice* Rice* Rice* Rice* Rice* Rice* Rice* Rice* Rice* Rice* Rice* Rice* Rice* Rice* Rice* Rice* Rice* Rice* Rice* Rice* Rice* Rice* Rice* Rice* Rice* Rice* Rice* Rice* Rice* Rice* Rice* Rice* Rice* Rice* Rice* Rice* Rice* Rice* Rice	Waco, Texas Waco, Texas Waco, Texas Fayetteville Fayetteville Fayetteville Fayetteville Fayetteville Austin, Texas Austin, Texas Fayetteville Fayetteville Fayetteville Houston, Texas Houston, Texas	3/6 3/11 3/12 3/13 3/14 3/14 3/15 3/15 3/16 3/16 3/16 3/17 3/19 3/20 3/27 3/27	$\begin{array}{c} W, \ 7\cdot 2 \\ W, \ 8\cdot 5 \\ W, \ 5\cdot 3 \\ L, \ 2\cdot 3 \\ W, \ 12\cdot 1 \\ W, \ 9\cdot 4 \\ W, \ 13\cdot 2 \\ W, \ 7\cdot 5 \\ W, \ 5\cdot 0 \\ W, \ 7\cdot 5 \\ W, \ 5\cdot 0 \\ W, \ 8\cdot 1 \\ W, \ 5\cdot 0 \\ L, \ 1\cdot 6 \\ L, \ 2\cdot 3 \ (12 \\ W, \ 7\cdot 4 \ (1 \\ L, \ 4\cdot 9 \\ L, \ 1\cdot 6 \\ L, \ 9\cdot 11 \end{array}$	Baylor* Baylor* Baylor* Kansas State Missouri Western Central Missouri S Central Missouri S Central Missouri S Central Missouri S Central Missouri S Notre Dame Rice* 2) Rice* 0) Rice* Texas* Texas*	Fayetteville Fayetteville Fayetteville Fayetteville Fayetteville Fayetteville State Fayetteville State Fayetteville State Fayetteville Fayetteville Houston, Texas Houston, Texas Little Rock, Ark. Little Rock, Ark.	Date 2/17 2/18 2/18 2/25 2/26 2/27 2/29 3/1 3/1 3/1 3/2 3/10 3/10 3/11	Result W, 6·2 W, 9·8 W, 13·5 W, 3·2 L, 10·15 L, 0·4 W, 8·1 W, 5·1 W, 9·4 W, 4·1 W, 3·2 W, 7·3 W, 6·3	Norm DeBriyn Opponent Texas Wesleyan Texas Wesleyan Eastern Michigan Western Michigan Missouri Eastern Michigan Florida Southern Western Michigan Eastern Michigan Indiana State Indiana State	Location Fayetteville Fayetteville Lakeland, Fla. Lakeland, Fla. Lakeland, Fla. Lakeland, Fla. Lakeland, Fla. Lakeland, Fla. Lakeland, Fla. Lakeland, Fla. Fayetteville Fayetteville
3/21 3/27 3/28 3/28 4/3 4/4 4/10 4/11 4/11 4/11 4/17 4/18 4/18 4/18 4/24 4/25	W, 3·1 W, 12·0 W, 3·2 L, 4·5 L, 3·4 W, 7·0 L, 4·5 L, 6·8 W, 4·0 L, 2·9 W, 19·6 L, 3·5 W, 19·4 W, 2·1 W, 13·4 W, 8·5	Baylor* Baylor* Rice* Rice* Texas* Texas* Texas & Texas A&M* Texas A&M* Texas A&M* Houston* Houston* Houston* Texas Tech*	Fayetteville Fayetteville Fayetteville Houston, Texas Houston, Texas Fayetteville Fayetteville College Station, Texas College Station, Texas College Station, Texas Fayetteville Fayetteville Fayetteville Fayetteville Lubbock, Texas	3/17 3/19 3/20 3/21 3/26 3/27 3/27 3/27 3/28 4/2 4/3 4/3 4/9 4/10 4/11 4/16 4/17 4/17	W, 8-2 W, 8-7 L, 4-5 (10) W, 5-3 T, 4-4 (11) W, 2-1 W, 17-2 W, 6-1 W, 8-1 L, 2-5 W, 6-5 L, 2-5 W, 7-2 L, 3-7 L, 0-2 W, 1-0 (10)	Baylor* Baylor* Baylor* Indiana Rice* Rice* Rice* Texas* Texas* Texas* Texas & M* Texas A&M* Texas A&M* Die Miss Houston* Houston*	Waco, Texas Waco, Texas Waco, Texas Fayetteville Fayetteville Fayetteville Fayetteville Austin, Texas Austin, Texas Austin, Texas Fayetteville Fayetteville Fayetteville Fayetteville Fayetteville Houston, Texas Houston, Texas	3/6 3/11 3/12 3/13 3/14 3/14 3/15 3/16 3/16 3/16 3/16 3/17 3/19 3/19 3/20 3/27 3/27 3/27 3/27	$\begin{array}{c} W, \ 7 \cdot 2 \\ W, \ 8 \cdot 5 \\ W, \ 5 \cdot 3 \\ W, \ 5 \cdot 3 \\ W, \ 12 \cdot 1 \\ W, \ 9 \cdot 4 \\ W, \ 13 \cdot 2 \\ W, \ 7 \cdot 5 \\ W, \ 5 \cdot 0 \\ L, \ 1 \cdot 6 \\ L, \ 2 \cdot 3 \ (12 \\ W, \ 7 \cdot 4 \ (1 \\ L, \ 4 \cdot 9 \\ L, \ 1 \cdot 6 \\ L, \ 9 \cdot 11 \\ W, \ 10 \cdot 8 \end{array}$	Baylor* Baylor* Baylor* Kansas State Missouri Western Central Missouri S Central Missouri S Central Missouri S Central Missouri S Otre Dame Rice* Ol Rice* Texas* Texas* Texas* Texas*	Fayetteville Fayetteville Fayetteville Fayetteville Fayetteville State Fayetteville State Fayetteville State Fayetteville State Fayetteville Houston, Texas Houston, Texas Houston, Texas Little Rock, Ark. Little Rock, Ark. Little Rock, Ark.	Date 2/17 2/18 2/25 2/26 2/27 2/29 3/1 3/1 3/2 3/10 3/10 3/11 3/13	Result W, 6-2 W, 9-8 W, 3-5 W, 3-2 L, 10-15 L, 0-4 W, 8-1 W, 8-1 W, 5-1 W, 5-1 W, 9-4 W, 4-1 W, 3-2 W, 7-3 W, 6-3 W, 18-5	Norm DeBriyn Opponent Texas Wesleyan Texas Wesleyan Texas Wesleyan Eastern Michigan Western Michigan Missouri Eastern Michigan Florida Southern Western Michigan Eastern Michigan Indiana State Indiana State Indiana State Indiana State	Location Fayetteville Fayetteville Lakeland, Fla. Lakeland, Fla. Lakeland, Fla. Lakeland, Fla. Lakeland, Fla. Lakeland, Fla. Lakeland, Fla. Fayetteville Fayetteville Fayetteville
3/21 3/27 3/28 3/28 4/3 4/4 4/4 4/10 4/11 4/11 4/11 4/17 4/18 4/18 4/24 4/25 4/25	W, 3·1 W, 12·0 W, 3·2 L, 4·5 L, 3·4 W, 7·0 L, 4·5 L, 6·8 W, 4·0 L, 2·9 W, 19·6 L, 3·5 W, 19·6 L, 3·5 W, 12·4 W, 2·1 W, 13·4 W, 8·5 L, 5·7	Baylor* Baylor* Rice* Rice* Texas* Texas* Texas* Texas & Texas A&M* Texas A&M* Houston* Houston* Houston* Houston* Texas Tech* Texas Tech*	Fayetteville Fayetteville Fayetteville Houston, Texas Houston, Texas Fayetteville Fayetteville College Station, Texas College Station, Texas College Station, Texas College Station, Texas Lubbock, Texas Lubbock, Texas	3/17 3/19 3/20 3/21 3/26 3/27 3/27 3/28 4/2 4/3 4/3 4/9 4/10 4/10 4/11 4/16 4/17 4/17 4/20	W, 8-2 W, 8-7 L, 4-5 (10, 5-3) T, 4-4 (11) W, 2-1 W, 2-1 W, 2-1 W, 17-2 W, 8-1 L, 5-11 L, 2-5 W, 8-3 L, 2-5 W, 16-9 W, 7-2 L, 3-7 L, 0-2 W, 1-0 (10) W, 9-8	Baylor* Baylor* Baylor* Indiana Rice* Rice* Rice* Texas* Texas* Texas* Texas* Texas A&M* Texas A&M* Ole Miss Houston* Houston* Houston*	Waco, Texas Waco, Texas Waco, Texas Fayetteville Fayetteville Fayetteville Fayetteville Fayetteville Austin, Texas Austin, Texas Austin, Texas Fayetteville Fayetteville Fayetteville Fayetteville Houston, Texas Houston, Texas Fayetteville	3/6 3/11 3/12 3/13 3/14 3/14 3/15 3/16 3/16 3/16 3/16 3/17 3/19 3/19 3/20 3/27 3/27 3/27 4/1 4/2	$\begin{array}{c} W, \ 7 \cdot 2 \\ W, \ 8 \cdot 5 \\ W, \ 5 \cdot 3 \\ L, \ 2 \cdot 3 \\ W, \ 5 \cdot 3 \\ W, \ 5 \cdot 3 \\ W, \ 5 \cdot 3 \\ W, \ 1 \cdot 3 \cdot 2 \\ W, \ 1 \cdot 3 \cdot 2 \\ W, \ 7 \cdot 5 \\ W, \ 5 \cdot 0 \\ W, \ 1 \cdot 2 \cdot 3 \\ W, \ 5 \cdot 0 \\ W, \ 1 \cdot 2 \cdot 3 \\ W, \ 5 \cdot 0 \\ L, \ 1 \cdot 6 \\ L, \ 2 \cdot 3 \ (1 2 \\ W, \ 7 \cdot 4 \ (1 \\ L, \ 4 \cdot 9 \\ L, \ 1 \cdot 6 \\ L, \ 9 \cdot 1 \\ H, \ 1 \cdot 6 \\ L, \ 9 \cdot 1 \\ H, \ 1 \cdot 6 \\ H, \ 9 \cdot 1 \\ H, \ 1 \cdot 6 \\ H, \ 9 \cdot 1 \\ H, \ 1 \cdot 6 \\ H, \ 9 \cdot 1 \\ H, \ 1 \cdot 6 \\ H, \ 9 \cdot 1 \\ H, \ 1 \cdot 6 \\ H, \ 9 \cdot 1 \\ H, \ 1 \cdot 6 \\ H, \ 9 \cdot 1 \\ H, \ 1 \cdot 6 \\ H, \ 9 \cdot 1 \\ H, \ 1 \cdot 6 \\ H, \ 9 \cdot 1 \\ H, \ 1 \cdot 6 \\ H, \ 9 \cdot 1 \\ H, \ 1 \cdot 6 \\ H, \ 9 \cdot 1 \\ H, \ 1 \cdot 6 \\ H, \ 9 \cdot 1 \\ H, \ 1 \cdot 6 \\ H, \ 1 \cdot 6 \\ H, \ 3 \cdot 0 \\ H, \ 1 \cdot 6 \\ H, \ 3 \cdot 0 \\ H, \ 1 \cdot 6 \\ H, \ 1 \cdot $	Baylor* Baylor* Baylor* Kansas State Missouri Western Central Missouri S Central Missouri S Central Missouri S Central Missouri S Notre Dame Rice* 2) Rice* 2) Rice* 10 Rice* Texas* Texas* Texas & & M* Texas A&M*	Fayetteville Fayetteville Fayetteville Fayetteville Fayetteville Fayetteville State Fayetteville State Fayetteville State Fayetteville Houston, Texas Houston, Texas Houston, Texas Little Rock, Ark. Little Rock, Ark. College Station, Texas	Date 2/17 2/18 2/18 2/25 2/26 2/27 2/29 3/1 3/1 3/1 3/2 3/10 3/10 3/11	Result W, 6-2 W, 9-8 W, 13-5 W, 3-2 L, 10-15 L, 0-4 W, 8-1 W, 13-8 W, 5-1 W, 9-4 W, 4-1 W, 3-2 W, 7-3 W, 6-3 W, 18-5 W, 6-5	Norm DeBriyn Opponent Texas Wesleyan Texas Wesleyan Eastern Michigan Mestern Michigan Eastern Michigan Eastern Michigan Fiorida Southern Western Michigan Eastern Michigan Eastern Michigan Indiana State Indiana State Indiana State Indiana State Illinois	Location Fayetteville Fayetteville Lakeland, Fla. Lakeland, Fla. Lakeland, Fla. Lakeland, Fla. Lakeland, Fla. Lakeland, Fla. Lakeland, Fla. Lakeland, Fla. Fayetteville Fayetteville Fayetteville Fayetteville
3/21 3/27 3/28 3/28 4/3 4/4 4/4 4/10 4/11 4/11 4/11 4/17 4/18 4/18 4/25 4/25 4/25 4/27	W, 3-1 W, 12-0 W, 3-2 L, 4-5 L, 3-4 W, 7-0 L, 4-5 L, 6-8 W, 4-0 L, 2-9 W, 19-6 L, 3-5 W, 15-4 W, 15-4 W, 2-1 W, 13-4 W, 8-5 V, 8-5 V, 8-5 V, 8-5 V, 8-7 V, 6-4	Baylor* Baylor* Rice* Rice* Texas* Texas* Texas A&M* Texas A&M* Texas A&M* Houston* Houston* Houston* Texas Tech* Texas Tech* SMS	Fayetteville Fayetteville Fayetteville Houston, Texas Houston, Texas Fayetteville Fayetteville College Station, Texas College Station, Texas College Station, Texas Fayetteville Fayetteville Fayetteville Fayetteville Lubbock, Texas Lubbock, Texas Fayetteville	3/17 3/19 3/20 3/21 3/26 3/27 3/27 3/27 3/28 4/2 4/3 4/3 4/9 4/10 4/11 4/16 4/17 4/17	W, 8-2 W, 8-7 L, 4-5 (10) W, 5-3 T, 4-4 (11) W, 2-1 W, 17-2 W, 6-1 W, 8-1 L, 2-5 W, 6-5 L, 2-5 W, 7-2 L, 3-7 L, 0-2 W, 1-0 (10)	Baylor* Baylor* Baylor* Indiana Rice* Rice* Rice* Texas* Texas* Texas* Texas & M* Texas A&M* Texas A&M* Die Miss Houston* Houston*	Waco, Texas Waco, Texas Waco, Texas Fayetteville Fayetteville Fayetteville Fayetteville Austin, Texas Austin, Texas Austin, Texas Fayetteville Fayetteville Fayetteville Fayetteville Fayetteville Houston, Texas Houston, Texas	3/6 3/11 3/12 3/13 3/14 3/14 3/15 3/16 3/16 3/16 3/16 3/17 3/19 3/19 3/20 3/27 3/27 3/27 3/27	$\begin{array}{c} W, \ 7 \cdot 2 \\ W, \ 8 \cdot 5 \\ W, \ 5 \cdot 3 \\ W, \ 5 \cdot 3 \\ W, \ 12 \cdot 1 \\ W, \ 9 \cdot 4 \\ W, \ 13 \cdot 2 \\ W, \ 7 \cdot 5 \\ W, \ 5 \cdot 0 \\ L, \ 1 \cdot 6 \\ L, \ 2 \cdot 3 \ (12 \\ W, \ 7 \cdot 4 \ (1 \\ L, \ 4 \cdot 9 \\ L, \ 1 \cdot 6 \\ L, \ 9 \cdot 11 \\ W, \ 10 \cdot 8 \end{array}$	Baylor* Baylor* Baylor* Kansas State Missouri Western Central Missouri S Central Missouri S Central Missouri S Central Missouri S Otre Dame Rice* Ol Rice* Texas* Texas* Texas* Texas*	Fayetteville Fayetteville Fayetteville Fayetteville Fayetteville State Fayetteville State Fayetteville State Fayetteville State Fayetteville Houston, Texas Houston, Texas Houston, Texas Little Rock, Ark. Little Rock, Ark. Little Rock, Ark.	Date 2/17 2/18 2/25 2/26 2/27 2/29 3/1 3/1 3/2 3/10 3/10 3/11 3/13	Result W, 6-2 W, 9-8 W, 3-5 W, 3-2 L, 10-15 L, 0-4 W, 8-1 W, 8-1 W, 5-1 W, 5-1 W, 9-4 W, 4-1 W, 3-2 W, 7-3 W, 6-3 W, 18-5	Norm DeBriyn Opponent Texas Wesleyan Texas Wesleyan Texas Wesleyan Eastern Michigan Western Michigan Missouri Eastern Michigan Florida Southern Western Michigan Eastern Michigan Indiana State Indiana State Indiana State Indiana State	Location Fayetteville Fayetteville Lakeland, Fla. Lakeland, Fla. Lakeland, Fla. Lakeland, Fla. Lakeland, Fla. Lakeland, Fla. Lakeland, Fla. Fayetteville Fayetteville Fayetteville
3)21 3)27 3)28 3)28 4)3 4)4 4)4 4)10 4)11 4)11 4)17 4)18 4)18 4)24 4)25 4)25 4)27 4)27	W, 3·1 W, 12·0 W, 3·2 L, 4·5 L, 3·4 W, 7·0 L, 4·5 L, 6·8 W, 4·0 L, 2·9 K, 19·6 L, 3·5 W, 15·4 W, 2·1 W, 13·4 W, 8·4 L, 5·7 W, 6·4 L, 3·4	Baylor* Baylor* Rice* Rice* Texas* Texas* Texas & & & & & & & & & & & & & & & & & & &	Fayetteville Fayetteville Fayetteville Houston, Texas Houston, Texas Fayetteville Fayetteville College Station, Texas College Station, Texas College Station, Texas Fayetteville Fayetteville Fayetteville Lubbock, Texas Lubbock, Texas Fayetteville Fayetteville Fayetteville Fayetteville Fayetteville Fayetteville Fayetteville Fayetteville Fayetteville	3/17 3/19 3/20 3/21 3/26 3/27 3/27 3/28 4/2 4/3 4/3 4/9 4/10 4/10 4/11 4/16 4/17 4/17 4/20	W, 8-2 W, 8-7 L, 4-5 (10, 5-3) T, 4-4 (11) W, 2-1 W, 2-1 W, 2-1 W, 17-2 W, 8-1 L, 5-11 L, 2-5 W, 8-3 L, 2-5 W, 16-9 W, 7-2 L, 3-7 L, 0-2 W, 1-0 (10) W, 9-8	Baylor* Baylor* Baylor* Indiana Rice* Rice* Rice* Texas* Texas* Texas* Texas* Texas A&M* Texas A&M* Ole Miss Houston* Houston* Houston*	Waco, Texas Waco, Texas Waco, Texas Fayetteville Fayetteville Fayetteville Fayetteville Fayetteville Austin, Texas Austin, Texas Austin, Texas Fayetteville Fayetteville Fayetteville Fayetteville Houston, Texas Houston, Texas Fayetteville	3/6 3/11 3/12 3/13 3/14 3/14 3/15 3/16 3/16 3/16 3/16 3/17 3/19 3/19 3/20 3/27 3/27 3/27 4/1 4/2	$\begin{array}{c} W, \ 7 \cdot 2 \\ W, \ 8 \cdot 5 \\ W, \ 5 \cdot 3 \\ L, \ 2 \cdot 3 \\ W, \ 5 \cdot 3 \\ W, \ 5 \cdot 3 \\ W, \ 5 \cdot 3 \\ W, \ 1 \cdot 3 \cdot 2 \\ W, \ 1 \cdot 3 \cdot 2 \\ W, \ 7 \cdot 5 \\ W, \ 5 \cdot 0 \\ W, \ 1 \cdot 2 \cdot 3 \\ W, \ 5 \cdot 0 \\ W, \ 1 \cdot 2 \cdot 3 \\ W, \ 5 \cdot 0 \\ L, \ 1 \cdot 6 \\ L, \ 2 \cdot 3 \ (1 2 \\ W, \ 7 \cdot 4 \ (1 \\ L, \ 4 \cdot 9 \\ L, \ 1 \cdot 6 \\ L, \ 9 \cdot 1 \\ H, \ 1 \cdot 6 \\ L, \ 9 \cdot 1 \\ H, \ 1 \cdot 6 \\ H, \ 9 \cdot 1 \\ H, \ 1 \cdot 6 \\ H, \ 9 \cdot 1 \\ H, \ 1 \cdot 6 \\ H, \ 9 \cdot 1 \\ H, \ 1 \cdot 6 \\ H, \ 9 \cdot 1 \\ H, \ 1 \cdot 6 \\ H, \ 9 \cdot 1 \\ H, \ 1 \cdot 6 \\ H, \ 9 \cdot 1 \\ H, \ 1 \cdot 6 \\ H, \ 9 \cdot 1 \\ H, \ 1 \cdot 6 \\ H, \ 9 \cdot 1 \\ H, \ 1 \cdot 6 \\ H, \ 9 \cdot 1 \\ H, \ 1 \cdot 6 \\ H, \ 9 \cdot 1 \\ H, \ 1 \cdot 6 \\ H, \ 9 \cdot 1 \\ H, \ 1 \cdot 6 \\ H, \ 1 \cdot 6 \\ H, \ 3 \cdot 0 \\ H, \ 1 \cdot 6 \\ H, \ 3 \cdot 0 \\ H, \ 1 \cdot 6 \\ H, \ 1 \cdot $	Baylor* Baylor* Baylor* Kansas State Missouri Western Central Missouri S Central Missouri S Central Missouri S Central Missouri S Notre Dame Rice* 2) Rice* 2) Rice* 10 Rice* Texas* Texas* Texas & & M* Texas A&M*	Fayetteville Fayetteville Fayetteville Fayetteville Fayetteville Fayetteville State Fayetteville State Fayetteville State Fayetteville Houston, Texas Houston, Texas Houston, Texas Little Rock, Ark. Little Rock, Ark. College Station, Texas	Date 2/17 2/18 2/25 2/26 2/27 2/29 3/1 3/1 3/2 3/10 3/10 3/11 3/13 3/14	Result W, 6-2 W, 9-8 W, 13-5 W, 3-2 L, 10-15 L, 0-4 W, 8-1 W, 13-8 W, 5-1 W, 9-4 W, 4-1 W, 3-2 W, 7-3 W, 6-3 W, 18-5 W, 6-5	Norm DeBriyn Opponent Texas Wesleyan Texas Wesleyan Eastern Michigan Mestern Michigan Eastern Michigan Eastern Michigan Fiorida Southern Western Michigan Eastern Michigan Eastern Michigan Indiana State Indiana State Indiana State Indiana State Illinois	Location Fayetteville Fayetteville Lakeland, Fla. Lakeland, Fla. Lakeland, Fla. Lakeland, Fla. Lakeland, Fla. Lakeland, Fla. Lakeland, Fla. Lakeland, Fla. Fayetteville Fayetteville Fayetteville Fayetteville
3)21 3)27 3)28 3)28 4)3 4)4 4)4 4)10 4)11 4)11 4)11 4)11 4)11 4	$\begin{array}{c} \text{W}, \ 3^{\text{.1}} \\ \text{W}, \ 12^{\text{.0}} \\ \text{W}, \ 12^{\text{.0}} \\ \text{U}, \ 3^{\text{.2}} \\ \text{L}, \ 4^{\text{.5}} \\ \text{U}, \ 3^{\text{.6}} \\ \text{U}, \ 4^{\text{.6}} \\ \text{U}, \ 4^{\text{.6}} \\ \text{U}, \ 2^{\text{.9}} \\ \text{W}, \ 19^{\text{.6}} \\ \text{U}, \ 2^{\text{.9}} \\ \text{W}, \ 13^{\text{.6}} \\ \text{W}, \ 2^{\text{.1}} \\ \text{W}, \ 8^{\text{.5}} \\ \text{L}, \ 5^{\text{.7}} \\ \text{W}, \ 8^{\text{.5}} \\ \text{L}, \ 3^{\text{.6}} \\ \text{L}, \ 3^{\text{.6}} \\ \text{U}, \ 3^{\text{.6}} \ \text{U}, \ 3^{.6$	Baylor* Baylor* Rice* Rice* Texas* Texas* Texas* Texas A&M* Texas A&M* Texas A&M* Houston* Houston* Houston* Houston* Texas Tech* Texas Tech* Texas Tech* Texas Tech* SMS Mississippi State	Fayetteville Fayetteville Fayetteville Houston, Texas Houston, Texas Fayetteville Fayetteville College Station, Texas College Station, Texas College Station, Texas College Station, Texas Fayetteville Fayetteville Fayetteville Lubbock, Texas Lubbock, Texas Fayetteville Fayetteville Fayetteville Fayetteville Fayetteville Fayetteville Fayetteville Fayetteville Fayetteville Fayetteville Fayetteville Fayetteville Fayetteville Fayetteville Fayetteville Fayetteville Fayetteville Fayetteville	3/17 3/19 3/20 3/21 3/26 3/27 3/27 3/27 3/27 3/27 3/27 3/27 4/3 4/3 4/10 4/10 4/11 4/16 4/17 4/17 4/12 4/20 4/20	W, 8-2 W, 8-7 U, 4-5 (1) W, 5-3 T, 4-4 (11) W, 2-1 W, 2-1 W, 2-1 W, 17-2 W, 6-1 L, 2-5 W, 6-5 L, 2-5 W, 16-9 W, 7-2 L, 3-7 L, 0-2 W, 9-8 W, 9-8 W, 6-2	Baylor* Baylor* Baylor* Indiana Rice* Rice* Rice* Rice* Texas* Texas* Texas* Texas* Texas & M** Texas A&M* Ole Miss Houston* Houston* Houston* SMS	Waco, Texas Waco, Texas Waco, Texas Fayetteville Fayetteville Fayetteville Fayetteville Fayetteville Fayetteville Fayetteville Fayetteville Fayetteville Houston, Texas Houston, Texas Houston, Texas Fayetteville Fayetteville Fayetteville Fayetteville Fayetteville Fayetteville Fayetteville Fayetteville	3/6 3/11 3/12 3/13 3/14 3/15 3/16 3/16 3/16 3/16 3/17 3/19 3/20 3/27 3/27 3/27 3/27 3/27 4/1 4/2 4/2	$\begin{array}{c} W, \ 7 \cdot 2 \\ W, \ 8 \cdot 5 \\ W, \ 5 \cdot 3 \\ L, \ 2 \cdot 3 \\ W, \ 12 \cdot 1 \\ W, \ 9 \cdot 4 \\ W, \ 13 \cdot 2 \\ W, \ 7 \cdot 5 \\ W, \ 5 \cdot 0 \\ L, \ 1 \cdot 6 \\ L, \ 2 \cdot 3 \\ W, \ 5 \cdot 0 \\ L, \ 1 - 6 \\ L, \ 4 \cdot 9 \\ L, \ 1 - 6 \\ L, \ 9 \cdot 11 \\ W, \ 10 \cdot 8 \\ W, \ 3 \cdot 0 \\ W, \ 10 \cdot 9 \\ W, \ 10 \cdot 10 \\ W, $	Baylor* Baylor* Baylor* Kansas State Missouri Western Central Missouri Central Missouri Central Missouri S Central Missouri S Notre Dame Rice* 2) Rice* 2) Rice* Texas* Texas* Texas* Texas* Texas & A&M* Texas A&M*	Fayetteville Fayetteville Fayetteville Fayetteville Fayetteville Fayetteville State Fayetteville State Fayetteville State Fayetteville Fayetteville Houston, Texas Houston, Texas Houston, Texas Little Rock, Ark. Little Rock, Ark. College Station, Texas College Station, Texas	Date 2 17 2 18 2 25 2 26 2 27 2 29 3 1 3 2 3 2 3 10 3 2 3 10 3 10 3 11 3 13 3 14 3 16 3 17	Result W, 6-2 W, 9-8 W, 13-5 L, 10-15 L, 0-4 W, 8-1 W, 5-1 W, 5-1 W, 9-4 W, 4-1 W, 3-2 W, 7-3 W, 4-3 W, 6-3 W, 10-9	Norm DeBriyn Opponent Texas Wesleyan Texas Wesleyan Eastern Michigan Western Michigan Western Michigan Western Michigan Florida Southern Western Michigan Florida Southern Western Michigan Indiana State Indiana State Indiana State Ilinois Iliinois	Location Fayetteville Fayetteville Lakeland, Fla. Lakeland, Fla. Lakeland, Fla. Lakeland, Fla. Lakeland, Fla. Lakeland, Fla. Lakeland, Fla. Lakeland, Fla. Fayetteville Fayetteville Fayetteville Fayetteville Fayetteville Fayetteville

2/10	w 0 2	Dellos Pentist	Favattavilla	1127	WEA	Poulor*
3/19	W, 8-2	Dallas Baptist	Fayetteville	4/27	W, 5-4	Baylor*
3/20	L, 3-6	Dallas Baptist	Fayetteville	4/27	L, 8-11	Baylor*
3/20	W, 3-0	Dallas Baptist	Fayetteville	4/30	L, 2-16	Mississip
3/21	W, 21-0	Southwest Baptist		5/1	W, 13-1	Mississip
3/21	W, 33-4	Southwest Baptist	Fayetteville	5/3	W, 10-4	Kansas
3/22	W, 6-0	Eastern Illinois	Fayetteville	5/4	W, 6·5	Kansas
3/22	W, 16-2	Eastern Illinois	Fayetteville	5/4	W, 6·2	Kansas
3/23	W, 6·2	School of the Ozar	ks Fayetteville	5/6	W, 14-4	Oklahoma
3/25	W, 5-3	Rice*	Fayetteville	5/9	W, 6-4	Oral Robe
3/25	W, 6-3	Rice*	Fayetteville	5/10	W, 5-1	Oral Robe
3/26	L, 2·7	Rice*	Fayetteville	5/11	W, 9·5	Oral Robe
3/30	L, 2-5	Texas*	Austin, Texas	5/15	W, 11-2	Louisiana
3/31	L, 5-7	Texas*	Austin, Texas	5/17	W, 6-4	Baylor!
3/31	W, 13-4	Texas*	Austin, Texas	5/18	W, 9-5	Texas!
4/6	L, 8-10	Texas A&M*	Fayetteville	5/19	W, 10-6	Texas!
4/7	W, 1.0	Texas A&M*	Fayetteville	5/23	W, 20-13	Eastern k
4/7	W, 4.0	Texas A&M*			W, 13-9	George N
			Fayetteville	5/24		
4/9	W, 12·1	Missouri Southern	Fayetteville	5/25	W, 7.6	Florida St
4/14	L, 5-6	Houston*	Houston, Texas	5/26	W, 7.5	Georgia T
4/14	W, 17-4	Houston*	Houston, Texas	5/31	W, 1·0	South Ca
4/15	L, 3·4	Houston*	Houston, Texas	6/3	L, 4-5	Mississip
4/17	W, 9-5	SMS	Fayetteville	6/6	W, 10-4	Stanford
4/17	W, 5·1	SMS	Fayetteville	6/8	L, 7-8	Texas#
4/20	L, 6-8	Texas Tech*	Fayetteville	* - SW	C Game	
4/21	L, 8-9	Texas Tech*	Fayetteville	! • SW(	C Tournamen	t
4/21	W, 9·7	Texas Tech*	Fayetteville	+ · NC	AA South II I	Regional
4/24	L, 8-9	Mississippi St.	Greenville, Miss.	# · Coll	lege World Se	eries
4/25	W, 10-9 (10)	Mississippi St.	Little Rock, Ark.			
4/28	W, 6-5	TCU*	Fayetteville		198	6 (43-17)
4/28	W, 8-5	TCU*	Fayetteville			Norm
4/29	W, 6-5 (10)		Fayetteville	Date	Result	Opponent
5/4	W, 13-1	Oral Roberts	Fayetteville	2/15	W, 10-0	North Te:
5/4	W, 12-4	Oral Roberts	Fayetteville	2/15	W, 9-0	North Te
5/5	L, 8-9	Oral Roberts	Tulsa, Okla.	2/15	W, 3.0 W, 26.1	North Te
5/5	W, 3.1	Oral Roberts	Tulsa, Okla.	2/20	L, 7-8	Kansas S
5/11	L, 1-8	Texas!	Austin, Texas	2/22	L, 7-8	LSU
5/12	L, 1-8	Rice!	Austin, Texas	2/23	W, 7·6	LSU
	C Game			2/24	L, 0-3	Tulane
! - SWC	C Tournamen	t		2/25	L, 3-5	Nicholls S
				2/26	L, 3-5	Louisiana
	198	5 (51·15; 13·7 3rd	I SWC)	2 27	W, 12-2	Louisiana
		Norm DeBriyn		3/1	W, 6·2	Memphis
Date	Result	Opponent	Location	3/8	W, 6·5 (10)	
2/9	L, 2-5	Miami	Coral Gables, Fla.	3/9	L, 1·5	Indiana S
2/9	L, 1-2	Miami	Coral Gables, Fla.	3/9	W, 2·1	Indiana S
2/10	L, 0-4	Miami	Coral Gables, Fla.	3/10	W, 12-3	Indiana S
2/16	W, 4·0	Oklahoma City	Fayetteville	3/11	W, 12-0	Missouri
2/16	W, 20-13	Oklahoma City	Fayetteville	3/15	W, 6·0	Rice*
2/17	W, 5·2	Oklahoma City	Fayetteville	3/15	W, 10-5	Rice*
2/22	W, 5-1	Kansas State	Fayetteville	3/15	W, 15-7	Rice*
2/25	W, 12·1	Missouri Southern	Fayetteville	3/16	W, 4·0	lowa Sta
2/25		Missouri Southern			W, 4.0 W, 12.5	Western
	W, 8-3		Fayetteville	3/17	, .	
3/1	W, 15-4	Lubbock Christian	Fayetteville	3/18	W, 7·2	Western
3/2	W, 15·1	Lubbock Christian	Fayetteville	3/19	W, 14-3	Wisconsi
3/2	W, 4·1	Lubbock Christian	Fayetteville	3/19	W, 4·3	Wisconsi
3/3	W, 11-3	Northwest Missou		3/21	L, 0-8	Texas*
3/4	W, 18-8	Northeast Missour		3/22	W, 3·0	Texas*
3/5	W, 15-6	Southeast Oklahon	na St. Fayetteville	3/22	L, 3-12	Texas*
3/8	W, 9·7	Indiana State	Fayetteville	3/23	W, 18-8	Evansville
3/9	W, 7·2	Indiana State	Fayetteville	3/24	W, 4·0	Evansville
3/9	W, 3·1	Indiana State	Fayetteville	3/25	W, 9·8	Evansville
3/17	W, 8·4	Rice*	Houston, Texas	3/28	L, 0-6	Texas A8
3/17	L, 2-13	Rice*	Houston, Texas	3/29	W, 10-0	Texas A8
3/18	W, 10-0	Missouri Western	Fayetteville	3/29	L, 2-5	Texas A8
3/18	W, 4·0	Missouri Western	Fayetteville	4/1	L, 9·11	Oklahoma
3/19	W, 4·3	School of the Ozar		4/4	W, 15-6	Houston*
3/19	W, 6-0	School of the Ozar	,	4/5	W, 3-2	Houston*
	W, 5-4	Texas*	Fayetteville	4/5		Houston*
3/22					W, 10-6	
3/23	W, 2·1	Texas*	Fayetteville	4/8	W, 6·2	SMS
3/23	L, 3-13	Texas*	Fayetteville	4/11	W, 20-3	Texas Te
3/26	L, 1-3	Oklahoma State	Stillwater, Okla.	4/12	W, 9·4	Texas Te
3/29	L, 2-6		College Station, Texas	4/12	W, 8-3	Texas Te
3/31	W, 6·4		College Station, Texas	4/15	L, 7-8	Oklahoma
3/31	W, 15-4	Texas A&M*	College Station, Texas	4/18	W, 13-3	TCU*
4/2	L, 6-14	Oklahoma State	Fayetteville	4/20	W, 7-6	TCU*
4/5	W, 16-12	Houston*	Fayetteville	4/20	W, 6·5 (10)	TCU*
4/6	W, 5·4	Houston*	Fayetteville	4/21	W, 15-4	Northeas
		Houston*	Fayetteville	4/25	L, 8-10	Baylor*
4/6	L, 9-10					
	L, 9·10 W, 14·4	Texas Tech*	Lubbock, Texas	4/26	L, 4-6	Baylor*
4/6 4/12	W, 14·4					
4/6 4/12 4/13	W, 14·4 W, 14·11	Texas Tech*	Lubbock, Texas	4/26	W, 10-7	Baylor*
4/6 4/12 4/13 4/13	W, 14-4 W, 14-11 W, 22-5	Texas Tech* Texas Tech*	Lubbock, Texas Lubbock, Texas	4/26 4/30	W, 10-7 W, 4-1	Baylor* Missouri
4/6 4/12 4/13 4/13 4/16	W, 14-4 W, 14-11 W, 22-5 W, 6-5	Texas Tech* Texas Tech* SMS	Lubbock, Texas Lubbock, Texas Fayetteville	4/26 4/30 5/2	W, 10·7 W, 4·1 W, 9·3	Baylor* Missouri Murray S
4/6 4/12 4/13 4/13 4/16 4/19	W, 14·4 W, 14·11 W, 22·5 W, 6·5 W, 19·7	Texas Tech* Texas Tech* SMS TCU*	Lubbock, Texas Lubbock, Texas Fayetteville Fort Worth, Texas	4/26 4/30 5/2 5/3	W, 10-7 W, 4-1 W, 9-3 W, 3-2	Baylor* Missouri Murray S Murray S
4/6 4/12 4/13 4/13 4/16 4/19 4/20	W, 14-4 W, 14-11 W, 22-5 W, 6-5 W, 19-7 L, 3-4	Texas Tech* Texas Tech* SMS TCU* TCU*	Lubbock, Texas Lubbock, Texas Fayetteville Fort Worth, Texas Fort Worth, Texas	4/26 4/30 5/2 5/3 5/8	W, 10-7 W, 4-1 W, 9-3 W, 3-2 W, 7-5	Baylor* Missouri Murray S Murray S Oral Robe
4/6 4/12 4/13 4/13 4/16 4/19 4/20 4/20	W, 14-4 W, 14-11 W, 22-5 W, 6-5 W, 19-7 L, 3-4 W, 12-6	Texas Tech* Texas Tech* SMS TCU* TCU* TCU*	Lubbock, Texas Lubbock, Texas Fayetteville Fort Worth, Texas Fort Worth, Texas Fort Worth, Texas Fort Worth, Texas	4/26 4/30 5/2 5/3 5/8 5/9	W, 10-7 W, 4-1 W, 9-3 W, 3-2 W, 7-5 W, 15-6	Baylor* Missouri Murray S Murray S Oral Robe Oral Robe
4/6 4/12 4/13 4/13 4/16 4/19 4/20	W, 14-4 W, 14-11 W, 22-5 W, 6-5 W, 19-7 L, 3-4	Texas Tech* Texas Tech* SMS TCU* TCU*	Lubbock, Texas Lubbock, Texas Fayetteville Fort Worth, Texas Fort Worth, Texas	4/26 4/30 5/2 5/3 5/8	W, 10-7 W, 4-1 W, 9-3 W, 3-2 W, 7-5	Baylor* Missouri Murray S Murray S Oral Robe

4/27	W, 5-4	Baylor*	Fayetteville
4/27	L, 8-11	Baylor*	
	L, 0-11 L, 2-16	Mississippi State	Fayetteville
4/30 5/1	L, 2-16 W, 13-1		Greenville, Miss.
		Mississippi State	Little Rock, Ark.
5/3	W, 10-4	Kansas	Fayetteville
5/4	W, 6-5	Kansas Kansas	Fayetteville
5/4	W, 6-2		Fayetteville
5/6	W, 14-4	Oklahoma Christian	Fayetteville
5/9	W, 6-4	Oral Roberts	Fayetteville
5/10	W, 5-1	Oral Roberts	Fayetteville
5/11	W, 9-5	Oral Roberts	Tulsa, Okla.
5/15	W, 11-2	Louisiana-Lafayette!	Fayetteville
5/17	W, 6-4	Baylor!	Fayetteville
5/18	W, 9-5	Texas!	Fayetteville
5/19	W, 10·6	Texas!	Fayetteville
5/23	W, 20-13	Eastern Kentucky+	Tallahassee, Fla.
5/24	W, 13·9	George Mason+	Tallahassee, Fla.
5/25	W, 7-6	Florida State+	Tallahassee, Fla.
5/26	W, 7-5	Georgia Tech+	Tallahassee, Fla.
5/31	W, 1·0	South Carolina#	Omaha, Neb.
6/3	L, 4-5	Mississippi State#	Omaha, Neb.
6/6	W, 10-4	Stanford#	Omaha, Neb.
6/8	L, 7·8	Texas#	Omaha, Neb.
* - SW	C Game		
	Tournamen	t	
+ • NC	AA South II I	Regional	
	ege World Se	•	
,, JUII			
	100	6 (43-17; 15-6 3rd SW	C)
	198		01
Date	Recult	Norm DeBriyn Opponent	Location
Date 2/15	Result W 10.0		Location
2/15	W, 10-0 W 0.0	North Texas	Fayetteville
2/15	W, 9-0	North Texas	Fayetteville
2/16	W, 26-1	North Texas	Fayetteville
2/20	L, 7-8	Kansas State	Fayetteville
2/22	L, 7-8		Baton Rouge, La.
2/23	W, 7-6		Baton Rouge, La.
2/24	L, 0-3		New Orleans, La.
2/25	L, 3-5	Nicholls State	Thibodaux, La.
2/26	L, 3-5	Louisiana-Lafayette	Lafayette, La.
2/27	W, 12-2	Louisiana Tech	Ruston, La.
3/1	W, 6·2	Memphis	Little Rock, Ark.
3/8	W, 6-5 (10)	Wichita State	Fayetteville
3/9	L, 1-5	Indiana State	Fayetteville
3/9	W, 2·1	Indiana State	Fayetteville
3/10	W, 12·3	Indiana State	Fayetteville
3/11	W, 12-0	Missouri Western	Fayetteville
3/15	W, 6·0	Rice*	Fayetteville
3/15	W. 10-5	Rice*	Fayetteville
3/15	W, 15-7	Rice*	Fayetteville
3/16	W, 4·0	lowa State	Fayetteville
3/17	W, 12-5	Western Illinois	Fayetteville
3/18	W, 7-2	Western Illinois	Fayetteville
3/19	W, 14-3	Wisconsin - Osh Kosh	Fayetteville
3/19	W, 4-3	Wisconsin - Osh Kosh	Fayetteville
3/21	L, 0-8	Texas*	Austin, Texas
3/22	W, 3-0	Texas*	Austin, Texas
3/22	w, 3.0 L, 3.12	Texas*	Austin, Texas Austin, Texas
3/23	W, 18-8 W, 4-0	Evansville Evansville	Fayetteville
3/24	W, 4·U W, 9·8	Evansville Evansville	Fayetteville Fayetteville
3/25		Evansville Toxos A 8.M*	Fayetteville
3/28	L, 0-6 W 10.0	Texas A&M*	Fayetteville
3/29	W, 10-0	Texas A&M* Texas A&M*	Fayetteville
3/29	L, 2-5		Fayetteville
4/1	L, 9-11 W 15 C	Oklahoma State	Fayetteville
4/4	W, 15-6	Houston*	Houston, Texas
4/5	W, 3·2	Houston*	Houston, Texas
4/5	W, 10-6	Houston*	Houston, Texas
4/8	W, 6·2	SMS	Fayetteville
4/11	W, 20-3	Texas Tech*	Fayetteville
4/12	W, 9·4	Texas Tech*	Fayetteville
4/12	W, 8·3	Texas Tech*	Fayetteville
4/15	L, 7-8	Oklahoma State	Stillwater, Okla.
4/18	W, 13-3	TCU*	Fayetteville
4/20	W, 7·6	TCU*	Fayetteville
4/20	W, 6-5 (10)	TCU*	Fayetteville
4/21	W, 15-4	Northeastern (Okla.) St.	Fayetteville
4/25	L, 8-10	Baylor*	Waco, Texas
4/26	L, 4-6	Baylor*	Waco, Texas
4/26	W, 10-7	Baylor*	Waco, Texas
4/30	W, 4-1	Missouri Southern	Fayetteville
5/2	W, 9-3	Murray State	Fayetteville
5/3	W, 3-2	Murray State	Fayetteville
5/8	W, 7-5	Oral Roberts	Fayetteville
5/9	W, 15-6	Oral Roberts	Tulsa, Okla.
5/11	W, 12-3	Wichita State	Wichita, Kan.
-, - 1	., .20	21010	



Jeff King was the heart of a dangerous Razorback lineup in the mid-1980s. He finished his career as the all-time leader in home runs, RBI, runs scored and total bases. King was the No. 1 overall pick of the Pirates in the 1986 MLB Draft.

5/12		Oral Roberts	Tulsa, Okla.	3/31	W, 14-2	Missouri-St. Louis	Fayetteville
5/16	L, 0-4	Texas A&M!	College Station, Texas	4/3	W, 2·0	Texas Tech*	Lubbock, Texas
5/22	W, 4·3	Oregon State +	Stillwater, Okla.	4/4	W, 8-6	Texas Tech*	Lubbock, Texas
5/23	L, 0·2	Stanford +	Stillwater, Okla.	4/4	W, 9·0	Texas Tech*	Lubbock, Texas
5/24	L, 0·1	Oregon State+	Stillwater, Okla.	4/7	W, 16·2	Evangel	Fayetteville
* - SW	C Game			4/10	W, 9-7	TCU*	Fort Worth, Texas
!∙SW	C Tournamen	ıt		4/11	L, 6-7	TCU*	Fort Worth, Texas
+ · NC	AA Midwest	Regional		4/11	W, 13·7	TCU*	Fort Worth, Texas
				4/15	W, 12-11	Oklahoma	Fayetteville
	1983	7 (51-16-1; 17-4 2	nd SWC)	4/17	W, 5-3	Baylor*	Fayetteville
		Norm DeBriyr	1	4/18	W, 8-0	Baylor*	Fayetteville
Date	Result	Opponent	Location	4/18	W, 6-5	Baylor*	Fayetteville
2/14	W, 3·1	Memphis	Memphis, Tenn.	4/20	W, 12·1	School of the Ozarks	Fayetteville
2/14	T, 2·2	Memphis	Memphis, Tenn.	4/21	W, 9·8	Oklahoma State	Fayetteville
2/21	W, 21-5	Memphis	Fayetteville	4/24	W, 4·3	Rice*	Houston, Texas
2/22	W, 14·7	Memphis	Fayetteville	4/25	W, 5·1	Rice*	Houston, Texas
2/23	W, 4·3	Missouri Southern	Fayetteville	4/25	W, 3·0	Rice*	Houston, Texas
2/23	W, 13·10	Missouri Southern	Fayetteville	4/28	W, 14·10	SE Oklahoma St.	Fayetteville
2/25	L, 4-6	Hawaii Pacific	Honolulu, Hawaii	4/29	W, 20·5	Missouri Southern	Fayetteville
2/26	W, 10·7	Hawaii Pacific	Honolulu, Hawaii	5/1	L, 5-9	Texas*	Fayetteville
2/27	L, 4-8	Hawaii	Honolulu, Hawaii	5/2	W, 9·3	Texas*	Fayetteville
2/28	L, 5·6 (10)	Hawaii	Honolulu, Hawaii	5/2	L, 1·4	Texas*	Fayetteville
3/1	W, 9·7 (10)	Hawaii	Honolulu, Hawaii	5/7	W, 14-4	Oral Roberts	Fayetteville
3/2	W, 7-4	Hawaii	Honolulu, Hawaii	5/8	W, 17-5	Oral Roberts	Fayetteville
3/6	L, 3·4	Kansas State	Fayetteville	5/10	L, 2·10	Oral Roberts	Tulsa, Okla.
3/7	W, 12·7	Kansas State	Fayetteville	5/10	L, 11·12 (10)	Missouri	Columbia, Mo.
3/8	W, 13-4	North Texas	Fayetteville	5/15	W, 4·3	Texas A&M!	Austin, Texas
3/9	W, 13-3	Lubbock Christian	Fayetteville	5/17	L, 10-3	Texas!	Austin, Texas
3/10	W, 20·10	St. Louis	Fayetteville	5/17	W, 14-9	Houston!	Austin, Texas
3/11	W, 9·0	St. Louis	Fayetteville	5/18	L, 2·3	Texas!	Austin, Texas
3/11	W, 15-5	St. Louis	Fayetteville	5/22	W, 10.7	Middle Tennessee+	Huntsville, Ala.
3/13	W, 10-3	Northern Iowa	Fayetteville	5/22	W, 7·2	West Virginia+	Huntsville, Ala.
3/14	W, 8-3	Western Kentucky	Fayetteville	5/23	W, 6-5 (10)	Clemson +	Huntsville, Ala.
3/15	W, 5-2	Western Kentucky	Fayetteville	5/24	W, 4·2	Clemson +	Huntsville, Ala.
3/15	L, 5·11	Washington State	Fayetteville	5/30	L, 6-13	Texas#	Omaha, Neb.
3/20	W, 17·10	Texas A&M*	College Station, Texas	5/31	W, 5-4	Georgia#	Omaha, Neb.
3/21	W, 8-2	Texas A&M*	College Station, Texas	6/3	L, 2-5	LSU#	Omaha, Neb.
3/21	W, 7-3	Texas A&M*	College Station, Texas	* - SW	/C Game		
3/25	L, 1-8	Oklahoma State	Stillwater, Okla.	! - SW	C Tournamen	ıt	
3/27	L, 3-4	Houston*	Fayetteville	+ · N0	CAA South I F	Regional	
3/28	W, 10·3	Houston*	Fayetteville	# - Col	llege World S	eries	
3/28	W, 12-6	Houston*	Fayetteville				
3/31	W, 11·2	Missouri-St. Louis	Fayetteville				



1988 (39-23; 12-9 3rd SWC) Norm DeBriyn								
Date	Result	Opponent .	Loca					
2/13	W, 12-4	Missouri Southern	Fayette					
2/14 2/18	W, 17-5 L, 11-12	Missouri Southern Arizona	Fayette Tucson, J					
2/19	L, 3-4	Arizona	Tucson, I					
2/20	W, 7·2	Arizona	Tucson, J					
2/27	W, 12-3	Kansas	Fayette					
2/27 2/28	W, 19·4 W, 5·3	Kansas Kansas	Fayette Fayette					
3/4	W, 3-3 W, 8-7	Kansas State	Fayette					
3/5	W, 9-5	Kansas State	Fayette					
3/6	W, 10·1	North Texas	Fayette					
3/7	W, 5-4	North Texas North Texas	Fayette					
3/7 3/9	W, 6·5 W, 9·0	Benedictine	Fayette Fayette					
3/12	L, 9-11	Indiana State	Fayette					
3/12	L, 9-13	Indiana State	Fayette					
3/13		Nebraska	Fayette					
3/13 3/16	L, 5·8 W, 16·3	Nebraska Wisconsin-Osh Kosh	Fayette Fayette					
3/18	W, 4·2	Louisiana Tech	Shreveport					
3/19	L, 4-5	Oklahoma State	Shreveport					
3/20	W, 12·2	Centenary	Shreveport					
3/21		Northern Iowa	Fayette					
3/22 3/22	W, 17·0 W, 15·2	Northern Iowa Northern Iowa	Fayette Fayette					
	W, 13-2 W, 13-5	Texas Wesleyan	Fayette					
3/25	W, 5·0	Texas A&M*	Fayette					
3/26	L, 1-6	Texas A&M*	Fayette					
3/26	L, 6-8	Texas A&M*	Fayette					
3/28 4/1	L, 6-9 L, 2-8	Dallas Baptist Houston*	Fayette Houston, Te					
4/2		Houston*	Houston, Te					
4/2	L, 5-6 (10)		Houston, Te					
4/5		Evangel	Fayette					
4/8		Texas Tech*	Fayette					
4/9 4/9	L, 8-11 W, 5-4	Texas Tech* Texas Tech*	Fayette Fayette					
4/11	W, 6-5	Oklahoma State	Stillwater, C					
4/12	L, 3-11	Oklahoma	Norman, C					
4/15	W, 3·2	TCU*	Fayette					
4/16 4/16	L, 1-3 W, 3-2	TCU* TCU*	Fayette Fayette					
4/18	W, 3.2 W, 16.3	Southwest Baptist	Fayette					
4/22	W, 4·2	Baylor*	Waco, To					
4/23	L, 5·7	Baylor*	Waco, Te					
4/23	W, 11-10	Baylor*	Waco, To					
4/25 4/26	W, 10-5 W, 15-13	Southeastern (Okla.) St. Southeastern (Okla.) St.	-					
4/27	W, 8-6	Missouri	Fayette					
5/7	W, 5·0	Texas*	Austin, To					
5/8	L, 1-8	Texas*	Austin, To					
5/8 5/10	L, 2·15 L, 5·9	Texas* SMS	Austin, To Springfield,					
	W, 6-1	Rice*	Fayette					
	W, 10.1	Rice*	Fayette					
5/14	W, 9-8	Rice*	Fayette					
		Oral Roberts	Fayette					
	L, 3-11 L, 3-4	Oral Roberts Texas A&M!	Tulsa, C Fayette					
	L, 1-7	Texas!	Fayette					
	L, 3-8	Loyola Marymount+	-					
		Oklahoma State+	Stillwater, C					
	C Game							
	C Tournamen AA Midwest							
		Ū						
	1989	9 (51·16; 17·4 T·1st SW Norm DeBriyn	/C)					
Date	Result	Opponent	Loca					
	W, 5-1	Wichita State	Fayette					
2/24 2/25	W, 6-2 W, 3-2	Missouri Southern Kansas	Fayette Fayette					
2/25		Kansas	Fayette					
2/26		Kansas	Fayette					
2/28	W, 8-4	Kentucky	Lakeland,					
3/1		Penn State	Lakeland,					
3/1 3/2	L, 2-6 L, 2-6	Kentucky Western Michigan	Lakeland, Lakeland,					
3/2		Eckerd	Lakeland,					
3/4		Western Michigan	Lakeland,					
3/10		lowa State	Fayette					
3/11	W, 9·4	lowa State	Fayette					

3/11 W, 9-4

3/12 W, 4·1

Nebraska

Fayetteville 3/21 W, 4-1

Louisiana Tech

	3/13	W, 9·1	Stephen F. Austin	Faye
	3/14	W, 13-4	Wisconsin-Osh Kosh	Faye
Location Fayetteville	3/15 3/17	W, 9-4 W, 3-2	Wisconsin-Osh Kosh Northwestern St.	Faye Shrevep
Fayetteville	3/18	L, 2-10	Oklahoma State	Shrevep
Tucson, Ariz.	3/19	L, 4·8	Louisiana-Lafayette	Shrevep
Tucson, Ariz.	3/20	W, 14·4	Northern Iowa	Faye
Tucson, Ariz.	3/21	W, 12·1	Southwest Baptist	Faye
Fayetteville	3/22	W, 14-5	School of the Ozarks	Faye
Fayetteville Fayetteville	3/22 3/24	W, 10-0 W, 10-1	School of the Ozarks Houston*	Faye Faye
Fayetteville	3/24	W, 10-1 W, 3-0	Houston*	Faye
Fayetteville	3/25	W, 8-3	Houston*	Faye
Fayetteville	3/27	W, 11-3	St. Olaf	Faye
Fayetteville	3/31	W, 12·0	Texas Tech*	Lubbock
Fayetteville	4/1	W, 3-2	Texas Tech*	Lubbock
Fayetteville	4/1	W, 6-5	Texas Tech*	Lubbock
Fayetteville Fayetteville	4/4 4/5	W, 10-4 W, 6-4	Oklahoma State Evangel	Stillwate Faye
Fayetteville	4/7	₩, 5-4 ₩, 5-4	TCU*	Fort Worth
Fayetteville	4/8	W, 8-6	TCU*	Fort Worth
Fayetteville	4/8	W, 11-3	TCU*	Fort Worth
hreveport, La.	4/9	W, 11·1	Southeastern (Okla.)	
hreveport, La.	4/10	L, 8-10	Dallas Baptist	Faye
hreveport, La.	4/11	W, 7-4	Missouri	Columb
Fayetteville Fayetteville	4/14 4/15	W, 8-4 W, 9-1	Baylor* Baylor*	Faye Faye
Fayetteville	4/15	W, 10-3	Baylor*	Faye
Fayetteville	4/19	W, 9-8	Northeastern (Okla.)	
Fayetteville	4/21	W, 10·2	Rice*	Houston
Fayetteville	4/22	L, 1·3	Rice*	Houston
Fayetteville	4/22	W, 8-4	Rice*	Houston
Fayetteville ouston, Texas	4/26 4/28	L, 2-3 L, 4-5	Oklahoma Texas*	Faye
ouston, Texas	4/20	L, 4·5 W, 8·4	Texas*	Faye Faye
ouston, Texas	4/29	W, 14-7	Texas*	Faye
Fayetteville	4/30	W, 9-4	Kansas State	Faye
Fayetteville	5/1	L, 2·7	Kansas State	Faye
Fayetteville	5/5	W, 11-9 (16)		llege Station
Fayetteville	5/6	L, 2-3		llege Station
llwater, Okla. Vorman, Okla.	5/7 5/10	L, 0·9 W, 10·6	Texas A&M* Co Oklahoma State	llege Station Faye
Fayetteville	5/18	L, 3-8		llege Station
Fayetteville	5/19	W, 5-4		llege Station
Fayetteville	5/20	L, 1-9		llege Station
Fayetteville	5/25	L, 5·7	Le Moyne+	Waterbury
Waco, Texas	5/26	W, 8-2	George Washington +	
Waco, Texas Waco, Texas	5/28 5/29	W, 9·2 W, 1·0	Illinois + Arizona State +	Waterbury Waterbury
Fayetteville	5/29	W, 1-0 W, 6-5	Le Moyne+	Waterbury
Fayetteville	6/2	L, 1-3	Wichita State#	Omah
Fayetteville	6/4	W, 7-3	North Carolina#	Omah
Austin, Texas	6/6	L, 8-4	Wichita State#	Omah
Austin, Texas		C Game		
Austin, Texas		C Tournamen AA Midwest		
ringfield, Mo. Fayetteville		lege World S		
Fayetteville	// 001	lege Hona o		
Fayetteville		199	90 (47-15; 16-5 1st S	WC)
Fayetteville			Norm DeBriyn	
Tulsa, Okla. Favattavilla	Date	Result	Opponent Missouri Couthant	L
Fayetteville Fayetteville	2/16 2/17	W, 12-6 W, 2-1	Missouri Southern Kansas State	Faye Faye
llwater, Okla.	2/17	W, 5-1	Kansas State	Faye
llwater, Okla.	2/18	L, 4-5	Kansas State	Faye
	2/24	L, 4·10	Kansas	Faye
	2/25	W, 3-2	Kansas	Faye
	3/2	W, 12-11	SMS	Faye
	3/3 3/3	W, 14-4 W, 10-7	St. Louis St. Louis	Faye Faye
	3/4	W, 10-7 W, 9-1	Northwood Institute	Faye
Location	3/8	W, 17-9	Northwest Missouri S	
Fayetteville	3/9	W, 8-1	Wisconsin	Faye
Fayetteville	3/9	L, 4-6	Wisconsin	Faye
Fayetteville	3/10	W, 9-0	Wisconsin	Faye
Fayetteville Fayetteville	3/10	W, 16-2 W 5 1	Wisconsin George Washington	Faye
Fayetteville Lakeland, Fla.	3/12 3/13	W, 5-1 L, 5-6	George Washington Brigham Young	Fresn Fresn
Lakeland, Fla.	3/13	U, 5-0 W, 7-4	Gonzaga	Fresh
Lakeland, Fla.	3/15	W, 14-0	Maine	Fresh
Lakeland, Fla.	3/16	W, 9-2	Eastern Michigan	Fresn
Lakeland, Fla.	3/17	W, 6-4	Fresno State	Fresn
Lakeland, Fla.	3/19	W, 7-5	Wisconsin-Osh Kosh	Faye
Fayetteville Fayetteville	3/20 3/21	W, 13-2 W, 6-3	Wisconsin-Osh Kosh Louisiana Tech	Faye Faye
Fayetteville	3/21	₩, 6-3 ₩, 4-1	Louisiana Tech	Faye

Fayetteville	3/23	W, 6·1	Houston*
Fayetteville	3/24	W, 6-4	Houston*
Fayetteville	3/24	L, 0-6	Houston*
Shreveport, La.	3/27	W, 8-3	Evangel
Shreveport, La.	3/30	W, 6-5	Texas Tech*
Shreveport, La.	3/31	W, 7·6	Texas Tech*
Fayetteville	3/31	W, 12-4	Texas Tech*
Fayetteville	4/1	W, 4·2	Indiana State
Fayetteville	4/4	L, 1-5	School of the Ozark
Fayetteville	4/6	W, 10-3	TCU*
Fayetteville	4/7	W, 4·3	TCU*
Fayetteville	4/7	W, 7·3	TCU*
Fayetteville	4/8	W, 9-5	Centenary
Fayetteville	4/13	W, 13-3	Baylor*
ubbock, Texas	4/14	L, 1·2	Baylor*
ubbock, Texas	4/14	W, 3-2	Baylor*
ubbock, Texas	4/16	W, 10-6	Dallas Baptist
tillwater, Okla.	4/17	W, 12-5	Northeastern (Okla
Fayetteville	4/18	W, 7·2	SMS
t Worth, Texas	4/20	W, 9-1	Rice*
t Worth, Texas	4/21	L, 1-2 (11)	Rice*
t Worth, Texas	4/21	W, 6-5	Rice*
Fayetteville	4/23	W, 10-3	Oral Roberts
Fayetteville	4/24	W, 7·5	Oklahoma State
Columbia, Mo.	4/27	W, 13-11	Texas*
Fayetteville	4/28	L, 3-4	Texas*
Fayetteville	4/28	W, 6-5	Texas*
Fayetteville	5/5	L, 3·4	Texas A&M*
Fayetteville	5/5	W, 6-2	Texas A&M*
louston, Texas	5/6	W, 13-4	Texas A&M*
louston, Texas	5/12	W, 6-4	Wichita State
louston, Texas	5/13	L, 0-3	Wichita State
Fayetteville	5/17	W, 7-5	Rice!
Fayetteville	5/18	L, 4·11	Texas!
Fayetteville	5/19	L, 1·7	Houston!
Fayetteville	5/25	L, 5·8	Fordham+
Fayetteville	5/26	L, 6·7	Wichita State+
Fayetteville		/C Game	
Station, Texas		C Tourname	
Station, Texas	+ · N(	CAA Midwes	t Regional
Station, Texas			
Fayetteville		1991	I (40-22; 10-11 T-4
Station, Texas			Norm DeBriyn
Station, Texas	Date	Result	Opponent
Station, Texas	2/12	W, 6-2	Northeastern (Okla
aterbury, Conn.	2/15	W, 7-5	Missouri Southern
aterbury, Conn.	2/16	L, 0-6	Kansas State
aterbury, Conn.	2/16	W, 3-2	Kansas State
aterbury, Conn.			
aterbury, Conn.			
Omaha, Neb.			
Omaha, Neb.			100
Omaha, Neb.			

		-
Houston*	Houston, Texas	I
Houston*	Houston, Texas	
Houston*	Houston, Texas	
Evangel	Fayetteville	
Texas Tech*	Fayetteville	
Texas Tech*	Fayetteville	
Texas Tech*	Fayetteville	
Indiana State	Fayetteville	
School of the Ozarks	Fayetteville	
TCU*	Fayetteville	
TCU*	Fayetteville	
TCU*	Fayetteville	
Centenary	Fayetteville	
Baylor*	Waco, Texas	
Baylor*	Waco, Texas	
Baylor*	Waco, Texas	
Dallas Baptist	Fayetteville	
Northeastern (Okla.) St.	Fayetteville	
SMS	Fayetteville	
Rice*	Fayetteville	
Rice*	Fayetteville	
Rice*	Fayetteville	
Oral Roberts	Fayetteville	
Oklahoma State	Stillwater, Okla.	
Texas*	Austin, Texas	
Texas*	Austin, Texas	
Texas*	Austin, Texas	
Texas A&M*	Fayetteville	
Texas A&M*	Fayetteville	
Texas A&M*	Fayetteville	
Wichita State	Wichita, Kan.	
Wichita State	Wichita, Kan.	
Rice!	Austin, Texas	
Texas!	Austin, Texas	
Houston!	Austin, Texas	
Fordham+	Wichita, Kan.	
Wichita State+	Wichita, Kan.	
nt Game		
t Regional		
(40-22; 10-11 T-4th S\	NC)	
Norm DeBriyn	,	
Opponent	Location	
Northeastern (Okla.) St.	Fayetteville	
Missouri Southern	Fayetteville	
K 0		L

ouston, Texas	2/17	W, 3·2 (10)	Kansas State	Fayetteville
ouston, Texas	2/19	W, 15-5	School of the Ozark	s Fayetteville
ouston, Texas	2/21	W, 2·1	Oral Roberts	Fayetteville
Fayetteville	2/22	W, 8·1	Kansas	Fayetteville
Fayetteville	2/23	W, 6-5	Kansas	Fayetteville
Fayetteville	2/24	W, 17·3	Kansas	Fayetteville
Fayetteville	2/27	W, 12·2	Hawaii Pacific	Honolulu, Hawaii
Fayetteville	2/28	W, 5-4	Hawaii Pacific	Honolulu, Hawaii
Fayetteville	3/1	L, 3-9	Hawaii	Honolulu, Hawaii
Fayetteville	3/2	W, 17-9	Hawaii	Honolulu, Hawaii
Fayetteville	3/2	L, 1-2	Hawaii	Honolulu, Hawaii
Fayetteville	3/6	W, 4-3	Nebraska	Fayetteville
Fayetteville	3/6	L, 3-5	Nebraska	Fayetteville
Waco, Texas	3/8	L, 3-4	Rice*	Houston, Texas
Waco, Texas	3/9	W, 8-4	Rice*	Houston, Texas
Waco, Texas	3/9	L, 8-9	Rice*	Houston, Texas
Fayetteville	3/11	W, 6-5	Eastern Michigan	Fayetteville
Fayetteville	3/12	W, 12-4	Eastern Michigan	Fayetteville
Fayetteville	3/13	W, 7-5	Northwest Missour	i St. Fayetteville
Fayetteville	3/14	W, 8-3	New Mexico	Shreveport, La
Fayetteville	3/15	L, 2·3	New Orleans	Shreveport, La
Fayetteville	3/16	L, 2-11	Lousiana Lafayette	• •
Fayetteville	3/17	W, 7·3	Centenary	Shreveport, La
llwater, Okla.	3/18	W, 3-0	Wisconsin-Osh Kosl	.,
Austin, Texas	3/19	L, 5-9	Oklahoma State	Stillwater, Okla
Austin, Texas	3/20	W, 11-2	Oklahoma	Norman, Okla
Austin, Texas	3/22	L, 3-9	Texas A&M*	College Staion, Texas
Fayetteville	3/23	L, 0-2	Texas A&M*	College Staion, Texas
Fayetteville	3/23	W, 7-4	Texas A&M*	College Staion, Texas
Fayetteville	3/27	W, 14-2	Lamar	Fayetteville
Wichita, Kan.	3/28	W, 6·5	Lamar	Fayetteville
Wichita, Kan.	3/29	L, 3-4	Houston*	Fayetteville
Austin, Texas	3/30	W, 6-2	Houston*	Fayetteville
Austin, Texas	3/30	L, 5-6	Houston*	Fayetteville
Austin, Texas	4/2	W, 10-0	Evangel	Fayetteville
Wichita, Kan.	4/5	L, 1-4	Texas Tech*	Lubbock, Texas
Wichita, Kan.	4/6	W, 18-10	Texas Tech*	Lubbock, Texas
	4/6 4/8	W, 6·2 W, 6·2	Texas Tech* Central Oklahoma	Lubbock, Texas
	4/8 4/9	W, 6·2 W, 9·4	Oklahoma State	Fayetteville Fayetteville
	4/9	w, 9:4 L, 1:4	TCU*	Fort Worth, Texas
	4/12	L, 1.4 W, 12.2	TCU*	Fort Worth, Texas
	4/13	W, 12-2 W, 12-6	TCU*	Fort Worth, Texas
Location	4/14 4/16	W, 12-6 L, 3-11	Missouri	Columbia, Mo.
Fayetteville	4/10	W, 13-5	Baylor*	Fayetteville
Fayetteville	4/19	W, 13-5 W, 7-6	Baylor*	Fayetteville
Fayetteville	4/20	w, 7.6 L, 6.7	Baylor*	Fayetteville
Fayetteville	4/20	L, 0-7 L, 4-7	Dallas Baptist	Fayetteville
ayerreame	7122	L, T''	Dundo Daptiot	rayerreville



Phillip Stidham was a dominating player for the Razorbacks in the late '80s and early '90s. He was a freshman All-American in 1989 and three-time All-Southwest Conference selection for Arkansas.

Location Fayetteville Fresno, Calif. Fresno, Calif. Fresno, Calif. Fresno, Calif. Fresno, Calif.

Fresno, Calif. Fayetteville

Fayetteville

Fayetteville

Fayetteville



															8-11 - 1
4/24	W. 1·0	SMS	Fayetteville	3/6	L, 2-3	Georgia Tech	Minneapolis, Minn.	4/1	W, 6-0	Vanderbilt*	Nashville, Tenn.	3/10	W, 10-1	Southern Miss	Hattiesburg, Miss.
4/26	, .	Indiana State	Terre Haute, Ind.	3/7	L, 5-6	Cal State-Fullerton	Minneapolis, Minn.	4/2	W, 12-7	Vanderbilt*	Nashville, Tenn.	3/11	L, 3-4 (12)	Southern Miss	Hattiesburg, Miss.
4/27	W, 6-5	Indiana State	Terre Haute, Ind.	3/13	W, 8-3	Eastern Illinois	Fayetteville	4/3	W, 7.5	Vanderbilt*	Nashville, Tenn.		W, 8·2	Southern Miss	Hattiesburg, Miss.
4/27	W, 8·3	Indiana State	Terre Haute, Ind.	3/14	W, 8-7	Eastern Illinois	Fayetteville	4/6	L, 2·11	Oklahoma	Norman, Okla.	3/15	W, 7-4	Wisconsin-Osh Kosh	Fayetteville
4/30	L, 4·6	SMS	Springfield, Mo.	3/14	W, 7·1	Eastern Illinois	Fayetteville	4/8	L, 2-5	Florida*	Gainesville, Fla.	3/17	W, 5-4	Oregon State	San Jose, Calif.
5/3	L, 2-4	Texas*	Fayetteville	3/15	L, 3-6	Memphis	Memphis, Tenn.	4/9	L, 7-8	Florida*	Gainesville, Fla.	3/17	W, 10-3	Santa Clara	San Jose, Calif.
5/4	L, 2-3 W, 4-2	Texas*	Fayetteville	3/17	L, 7-8 W 12.2	Memphis Northern Winsis	Memphis, Tenn.	4/10	L, 2-3 (11)	Florida*	Gainesville, Fla.	3/18	W, 12-8	San Jose State	San Jose, Calif.
5/4 5/11	W, 4·2 W, 10·1	Texas* Wichita State	Fayetteville Fayetteville	3/20 3/21	W, 12·2 W, 11·3	Northern Illinois Northern Illinois	Fayetteville Fayetteville	4/12 4/15	L, 1·3 W, 7·6	Oral Roberts Auburn*	Tulsa, Okla. Fayetteville	3/19 3/20	W, 7-4 L, 6-18	San Jose State Oklahoma State	San Jose, Calif. Stillwater, Okla.
5/12		Wichita State	Fayetteville	3/21	W, 11-5	Northern Illinois	Fayetteville	4/16	L, 3-6	Auburn*	Fayetteville	3/21	W, 7-0	Oral Roberts	Tulsa, Okla.
	WC Game		,	3/23	W, 8-0	Oklahoma	Fayetteville	4/17	W, 10-0	Auburn*	Fayetteville	3/22	L, 9-22	Oklahoma State	Fayetteville
				3/24	W, 8-4	SMS	Fayetteville	4/19	W, 16·7	SMS	Springfield, Mo.	3/24	L, 0-7	Tennessee*	Knoxville, Tenn.
	1992	(31-26; 10-13 3rd SEC	West)	3/25	W, 5-2	Northeastern (Okla.)	St. Fayetteville	4/20	L, 2·12	Oral Roberts	Fayetteville	3/25	L, 4-5 (12)	Tennessee*	Knoxville, Tenn.
_		Norm DeBriyn		3/27	W, 7-2	Georgia*	Fayetteville	4/23	L, 3-11	LSU*	Baton Rouge, La.	3/26	L, 4-5	Tennessee*	Knoxville, Tenn.
Date 2/14	Result W, 12·1	Opponent Missouri Couthana	Location	3/27	W, 11-1	Georgia*	Fayetteville	4/23	L, 4-16	LSU*	Baton Rouge, La.	3/29	W, 11-0	Northeastern (Okla.) S	,
2/14	W, 12-1 L, 13-18	Missouri Southern Kansas State	Fayetteville Fayetteville	3/28 3/30	W, 5·4 (10) W, 4·3	Georgia* Wichita State	Fayetteville Fayetteville	4/24 4/27	W, 6·5 W, 4·0	LSU* Northeastern (Okla.)	Baton Rouge, La. St. Fayetteville	3/31 4/1	W, 10-7 W, 15-5	Vanderbilt* Vanderbilt*	Fayetteville Fayetteville
2/15	W, 13-18	Kansas State	Fayetteville	3/31	W, 4-5 W, 13-5	Oral Roberts	Fayetteville	4/27	L, 9-10	Mississippi State*	Starkville, Miss.	4/1	L, 6-7 (10)		Fayetteville
2/16	W, 19-9	Kansas State	Fayetteville	4/3	L, 11-18	South Carolina*	Columbia, S.C.	4/30	W, 12-11	Mississippi State*	Starkville, Miss.	4/4	W, 8-2 (11)		Tulsa, Okla.
2/21	W, 13-5	Kansas	Fayetteville	4/3	L, 1-8	South Carolina*	Columbia, S.C.	5/1	W, 14-4	Mississippi State*	Starkville, Miss.	4/5	L, 1-5	Wichita State	Wichita, Kan.
2/22	L, 4·7	Kansas	Fayetteville	4/4	L, 3-5	South Carolina*	Columbia, S.C.	5/6	W, 6-5	Alabama*	Fayetteville	4/7	W, 5-4	Florida*	Fayetteville
2/23	L, 1-4	Kansas	Fayetteville	4/5	L, 1-9	Wichita State	Wichita, Kan.	5/7	W, 14-6	Alabama*	Fayetteville	4/8	W, 13-5	Florida*	Fayetteville
2/28	W, 9-1	Central Missouri State	Fayetteville Favetteville	4/9	W, 1.0	Kentucky* Kentucky*	Fayetteville	5/8	W, 7-3	Alabama*	Fayetteville	4/9	L, 2-5	Florida*	Fayetteville . Favetteville
2/29 3/1	W, 6·5 (11) W, 7·2	Northwestern St. Northwestern St.	Fayetteville Fayetteville	4/10 4/10	L, 3·9 W, 8·4	Kentucky*	Fayetteville Fayetteville	5/13 5/14	L, 6·12 L, 2·7	Ole Miss* Ole Miss*	Fayetteville Fayetteville	4/12 4/14	W, 10·6 L, 1·7	Southeast Missouri St Auburn*	Auburn, Ala.
3/4	W, 15-8	SMS	Fayetteville	4/17	W, 8-7	Auburn*	Auburn, Ala.	5/15	W, 8-5	Ole Miss*	Fayetteville		L, 1-3	Auburn*	Auburn, Ala.
3/6	W, 14-3	Illinois State	Fayetteville	4/17	L, 1.6	Auburn*	Auburn, Ala.	5/19	L, 1-3	Auburn!	Oxford, Miss.	4/16	L, 7-11	Auburn*	Auburn, Ala.
3/7	W, 6-5 (10)	Illinois State	Fayetteville	4/18	L, 3-8	Auburn*	Auburn, Ala.	5/20	L, 4-6	LSU!	Oxford, Miss.	4/21	L, 3-10	LSU*	Fayetteville
3/8	W, 15·4	Illinois State	Fayetteville	4/19	W, 4·1	Oklahoma State	Fayetteville	* - SE	C Game			4/23	L, 7·13	LSU*	Fayetteville
3/12	L, 1-6	Gonzaga	Seattle, Wash.	4/20	W, 16-1	Oral Roberts	Tulsa, Okla.	! - SE(	C Western D	Division Tournament		4/23	W, 5·3	LSU*	Fayetteville
3/13	L, 4-8	Washington State	Seattle, Wash.	4/21	L, 7-9	Northeastern (Okla.)						4/25	L, 0-5	Oral Roberts	Tulsa, Okla.
3/14 3/15	W, 1·0 W, 8·1	Tennessee Regifie Lutheren	Seattle, Wash. Seattle, Wash.	4/24 4/24	L, 0·3 L, 2·4	LSU* LSU*	Fayetteville Fayetteville		1995	i (38-23; 13-15 5th SE	C West)	4/26	W, 9-1 W, 16, 1	Oral Roberts Mississippi State*	Fayetteville
3/15	L, 7-11	Pacific Lutheran Kansas State	Manhattan, Kan.	4/24	L, 2·4 L, 2·8	LSU*	Fayetteville	Date	Result	Norm DeBriyn Opponent	Location	4/28 4/29	W, 16-1 W, 10-9	Mississippi State*	Fayetteville Fayetteville
3/17	L, 5-6	Kansas	Lawrence, Kan.	4/26	L, 1-4	Oklahoma State	Stillwater, Okla.	2/10	W, 5-4	Missouri Southern	Fayetteville	4/30	W, 12-7	Mississippi State*	Fayetteville
3/18	L, 2-3	Wisconsin-Osh Kosh	Fayetteville	4/28	L, 10-11	SMS	Springfield, Mo.	2/17	W, 12-10	Kansas	Fayetteville	5/2	₩, 5·2	Northwestern St.	Fayetteville
3/21	W, 1·0	Georgia*	Athens, Ga.	5/1	L, 3-5	Mississippi State*	Fayetteville	2/18	W, 8-2	Kansas	Fayetteville	5/5	W, 12·4	Alabama*	Tuscaloosa, Ala.
3/21	W, 5·3	Georgia*	Athens, Ga.	5/1	L, 4-6	Mississippi State*	Fayetteville	2/19	W, 8-6	Kansas	Fayetteville	5/6	W, 9·3	Alabama*	Tuscaloosa, Ala.
3/25	L, 3-5	Oral Roberts	Fayetteville	5/2	W, 8-3	Mississippi State*	Fayetteville	2/21	W, 10-1	Southwest Baptist	Fayetteville	5/7	L, 4-7	Alabama*	Tuscaloosa, Ala.
3/26	W, 13-3	School of the Ozarks	Fayetteville	5/8	L, 2-4	Alabama*	Tuscaloosa, Ala.	2/24	W, 8-5	Evansville	Fayetteville	5/12	L, 1-3	Ole Miss*	Oxford, Miss.
3/28 3/28	W, 8-3 W, 7-2	South Carolina* South Carolina*	Fayetteville Fayetteville	5/8 5/9	W, 8-1 L, 1-10	Alabama* Alabama*	Tuscaloosa, Ala. Tuscaloosa, Ala.	2/25 2/26	W, 6·5 L, 2·3	Evansville Evansville	Fayetteville Fayetteville	5/13 5/14	L, 2-11 W, 5-4	Ole Miss* Ole Miss*	Oxford, Miss. Oxford, Miss.
3/28	L, 11-20	South Carolina*	Fayetteville	5/12	W, 5-1	Lamar	Fayetteville	3/4	L, 2·3 W, 9·7	TCU	Fayetteville	5/14	W, 5-4 W, 1-0	Memphis	Memphis, Tenn.
3/30	W, 10-0	Evangel	Fayetteville	5/13	W, 12-10	Lamar	Fayetteville	3/5	W, 8-4	TCU	Fayetteville	5/18	W, 5-2	Ole Miss!	Starkville, Miss.
3/31	L, 4·7	Oklahoma State	Fayetteville	5/13	L, 7·14	Lamar	Fayetteville	3/5	W, 3-2	TCU	Fayetteville	5/19	W, 5·2	Alabama!	Starkville, Miss.
4/4	L, 6-14	Kentucky*	Lexington, Ky.	5/15	W, 8-7	Ole Miss*	Oxford, Miss.	3/8	W, 9-8	Central Missouri St.	Fayetteville	5/20	L, 7-8	Alabama!	Starkville, Miss.
4/4	W, 10-9	Kentucky*	Lexington, Ky.	5/15	W, 5-1	Ole Miss*	Oxford, Miss.								
4/5	L, 7-10	Kentucky*	Lexington, Ky.	5/16	L, 1·3	Ole Miss*	Oxford, Miss.	100 March	1						and American Street
4/7				E100					and the second second	and the second se					the second se
4/8 4/11	W, 5-4	Wichita State	Wichita, Kan.	5/20	W, 5-2	Mississippi State!	Baton Rouge, La.								
	L, 4-22	Wichita State	Wichita, Kan. Wichita, Kan.	5/21	L, 1·3	Auburn!	Baton Rouge, La.								
			Wichita, Kan. Wichita, Kan. Fayetteville	5/21 5/22			•		~		and the				
4/11 4/12	L, 4-22 W, 9-7 W, 4-1	Wichita State Auburn*	Wichita, Kan. Wichita, Kan.	5/21 5/22 * - SE	L, 1-3 L, 7-13	Auburn! LSU!	Baton Rouge, La.		~	1					
4/11	L, 4-22 W, 9-7 W, 4-1 L, 4-14	Wichita State Auburn* Auburn*	Wichita, Kan. Wichita, Kan. Fayetteville Fayetteville Fayetteville	5/21 5/22 * - SE	L, 1-3 L, 7-13 C Game	Auburn! LSU!	Baton Rouge, La.		~				-		
4/11 4/12 4/14 4/18	L, 4-22 W, 9-7 W, 4-1 L, 4-14 W, 6-5 L, 2-12	Wichita State Auburn* Auburn* Auburn* Northeastern (Okla.) St LSU*	Wichita, Kan. Wichita, Kan. Fayetteville Fayetteville Fayetteville t. Fayetteville Baton Rouge, La.	5/21 5/22 * - SE	L, 1-3 L, 7-13 C Game C Tournamen	Auburn! LSU! t (30-27; 13-13 4th SE	Baton Rouge, La. Baton Rouge, La.			1			•		
4/11 4/12 4/14 4/18 4/18	L, 4-22 W, 9-7 W, 4-1 L, 4-14 W, 6-5 L, 2-12 L, 4-12	Wichita State Auburn* Auburn* Auburn* Northeastern (Okla.) St LSU* LSU*	Wichita, Kan. Wichita, Kan. Fayetteville Fayetteville Fayetteville t. Fayetteville Baton Rouge, La. Baton Rouge, La.	5/21 5/22 * - SE ! - SE	L, 1-3 L, 7-13 C Game C Tournamen <b>1994</b>	Auburn! LSU! t (30-27; 13-13 4th SE Norm DeBriyn	Baton Rouge, La. Baton Rouge, La.			1			6		
4/11 4/12 4/14 4/18 4/18 4/19	L, 4-22 W, 9-7 W, 4-1 L, 4-14 W, 6-5 L, 2-12 L, 4-12 L, 4-8	Wichita State Auburn* Auburn* Auburn* Northeastern (Okla.) St LSU* LSU*	Wichita, Kan. Wichita, Kan. Fayetteville Fayetteville Fayetteville t. Fayetteville Baton Rouge, La. Baton Rouge, La.	5/21 5/22 * - SE ! - SE	L, 1-3 L, 7-13 C Game C Tournamen <b>1994</b> Result	Auburn! LSU! (30-27; 13-13 4th SE Norm DeBriyn Opponent	Baton Rouge, La. Baton Rouge, La. EC West) Location			1			6		
4/11 4/12 4/14 4/18 4/18 4/19 4/21	L, 4-22 W, 9-7 W, 4-1 L, 4-14 W, 6-5 L, 2-12 L, 4-12 L, 4-8 W, 9-8 (10)	Wichita State Auburn* Auburn* Auburn* Northeastern (Okla.) St LSU* LSU* LSU* Centenary	Wichita, Kan. Wichita, Kan. Fayetteville Fayetteville Fayetteville t. Fayetteville Baton Rouge, La. Baton Rouge, La. Fayetteville	5/21 5/22 * - SE ! - SE <u>Date</u> 2/11	L, 1-3 L, 7-13 C Game C Tournamen <b>1994</b> <u>Result</u> L, 3-7	Auburn! LSU! t (30-27; 13-13 4th SE Norm DeBriyn Opponent TCU	Baton Rouge, La. Baton Rouge, La. C West) Fort Worth, Texas						6		
4/11 4/12 4/14 4/18 4/18 4/19	L, 4-22 W, 9-7 W, 4-1 L, 4-14 W, 6-5 L, 2-12 L, 4-12 L, 4-8	Wichita State Auburn* Auburn* Auburn* Northeastern (Okla.) St LSU* LSU*	Wichita, Kan. Wichita, Kan. Fayetteville Fayetteville Fayetteville Baton Rouge, La. Baton Rouge, La.	5/21 5/22 * - SE ! - SE <u>Date</u> 2/11 2/12	L, 1-3 L, 7-13 C Game C Tournamen <b>1994</b> Result	Auburn! LSU! (30-27; 13-13 4th SE Norm DeBriyn Opponent	Baton Rouge, La. Baton Rouge, La. EC West) Location								
4/11 4/12 4/14 4/18 4/18 4/19 4/21 4/23	L, 4-22 W, 9-7 W, 4-1 L, 4-14 W, 6-5 L, 2-12 L, 4-12 L, 4-8 W, 9-8 (10) W, 13-3	Wichita State Auburn* Auburn* Auburn* Northeastern (Okla.) St LSU* LSU* LSU* Centenary Dallas Baptist	Wichita, Kan. Wichita, Kan. Fayetteville Fayetteville Fayetteville Baton Rouge, La. Baton Rouge, La. Baton Rouge, La. Fayetteville Fayetteville	5/21 5/22 * - SE ! - SE <u>Date</u> 2/11 2/12	L, 1-3 L, 7-13 C Game C Tournamen <b>1994</b> <u>Result</u> L, 3-7 L, 4-21	Auburn! LSU! (30-27; 13-13 4th SP Norm DeBriyn Opponent TCU TCU	Baton Rouge, La. Baton Rouge, La. C West) Location Fort Worth, Texas Fort Worth, Texas								
4/11 4/12 4/14 4/18 4/18 4/19 4/21 4/23 4/25 4/25 4/25	L, 4-22 W, 9-7 W, 4-1 L, 4-14 W, 6-5 L, 2-12 L, 4-12 L, 4-12 L, 4-8 W, 9-8 (10) W, 13-3 L, 0-2 L, 2-3 L, 6-7	Wichita State Auburn* Auburn* Auburn* Northeastern (Okla.) St LSU* LSU* LSU* Centenary Dallas Baptist Mississippi State* Mississippi State*	Wichita, Kan. Wichita, Kan. Fayetteville Fayetteville Fayetteville Baton Rouge, La. Baton Rouge, La. Baton Rouge, La. Fayetteville Starkville, Miss. Starkville, Miss.	5/21 5/22 * - SE ! - SE 2/11 2/12 2/13 2/18 2/19	L, 1-3 L, 7-13 C Game C Tournamen 1994 L, 3-7 L, 4-21 L, 4-6 (13) L, 3-5 L, 2-4	Auburn! LSU! (30-27; 13-13 4th SE Norm DeBriyn Opponent TCU TCU TCU Kansas Kansas	Baton Rouge, La. Baton Rouge, La. C West) Fort Worth, Texas Fort Worth, Texas Fort Worth, Texas Fort Worth, Texas Fayetteville Fayetteville					\$	at at		
4/11 4/12 4/14 4/18 4/19 4/21 4/23 4/25 4/25 4/25 4/26 4/30	L, 4-22 W, 9-7 W, 4-1 L, 4-14 W, 6-5 L, 2-12 L, 4-12 L, 4-12 L, 4-8 W, 9-8 (10) W, 13-3 L, 0-2 L, 2-3 L, 6-7 W, 12-10	Wichita State Auburn* Auburn* Auburn* Northeastern (Okla.) St LSU* LSU* LSU* Centenary Dallas Baptist Mississippi State* Mississippi State* SMS	Wichita, Kan. Wichita, Kan. Fayetteville Fayetteville Fayetteville Baton Rouge, La. Baton Rouge, La. Baton Rouge, La. Fayetteville Fayetteville Starkville, Miss. Starkville, Miss. Starkville, Miss.	5/21 5/22 * - SE ! - SE 2/11 2/12 2/13 2/18 2/19 2/20	L, 1-3 L, 7-13 C Game C Tournamen <b>1994</b> L, 3-7 L, 4-21 L, 4-6 (13) L, 3-5 L, 2-4 W, 5-3	Auburn! LSU! t (30-27; 13-13 4th SE Norm DeBriyn Opponent TCU TCU TCU TCU TCU Kansas Kansas Kansas	Baton Rouge, La. Baton Rouge, La. C West) Location Fort Worth, Texas Fort Worth, Texas Fort Worth, Texas Fort Worth, Texas Fayetteville Fayetteville					R	attai		
4/11 4/12 4/14 4/18 4/18 4/19 4/21 4/23 4/25 4/25 4/25 4/26 4/30 5/2	L, 4-22 W, 9-7 W, 4-1 L, 4-14 W, 6-5 L, 2-12 L, 4-12 L, 4-12 L, 4-8 W, 9-8 (10) W, 13-3 L, 0-2 L, 2-3 L, 6-7 W, 12-10 L, 2-11	Wichita State Auburn* Auburn* Auburn* Northeastern (Okla.) St LSU* LSU* LSU* Centenary Dallas Baptist Mississippi State* Mississippi State* SMS Alabama*	Wichita, Kan. Wichita, Kan. Fayetteville Fayetteville Baton Rouge, La. Baton Rouge, La. Baton Rouge, La. Fayetteville Fayetteville Starkville, Miss. Starkville, Miss. Starkville, Miss.	5/21 5/22 * - SE ! - SE 2/11 2/12 2/13 2/18 2/19 2/20 2/22	L, 1-3 L, 7-13 C Game C Tournamen <b>1994</b> <b>Result</b> L, 3-7 L, 4-21 L, 4-6 (13) L, 3-5 L, 2-4 W, 5-3 W, 15-6	Auburn! LSU! t (30-27; 13-13 4th SE Norm DeBriyn Opponent TCU TCU TCU TCU TCU TCU Kansas Kansas Southwest Baptist	Baton Rouge, La. Baton Rouge, La. EC West) Location Fort Worth, Texas Fort Worth, Texas Fort Worth, Texas Fayetteville Fayetteville Fayetteville					A.	and a		
4/11 4/12 4/14 4/18 4/19 4/21 4/23 4/25 4/25 4/26 4/30 5/2 5/2	L, 4-22 W, 9-7 W, 4-1 L, 4-14 W, 6-5 L, 2-12 L, 4-12 L, 4-8 W, 9-8 (10) W, 13-3 L, 0-2 L, 2-3 L, 0-2 L, 2-3 L, 6-7 W, 12-10 L, 2-11 L, 3-4	Wichita State Auburn* Auburn* Auburn* Northeastern (Okla.) St LSU* LSU* LSU* Centenary Dallas Baptist Mississippi State* Mississippi State* SMS Alabama*	Wichita, Kan. Wichita, Kan. Fayetteville Fayetteville Baton Rouge, La. Baton Rouge, La. Baton Rouge, La. Fayetteville Fayetteville Starkville, Miss. Starkville, Miss. Starkville, Miss. Starkville, Miss.	5/21 5/22 * - SE ! - SE 2/11 2/12 2/13 2/18 2/19 2/20 2/22 2/25	L, 1.3 L, 7.13 C Game C Tournamen <b>1994</b> L, 3.7 L, 4.21 L, 4.6 (13) L, 3.5 L, 2.4 W, 5.3 W, 15.6 W, 22.4	Auburn! LSU! (30-27; 13-13 4th SE Norm DeBriyn Opponent TCU TCU TCU TCU TCU Kansas Kansas Kansas Kansas Southwest Baptist Kansas State	Baton Rouge, La. Baton Rouge, La. Et West) Fort Worth, Texas Fort Worth, Texas Fort Worth, Texas Fayetteville Fayetteville Fayetteville Fayetteville					A	and a		
4/11 4/12 4/14 4/18 4/19 4/21 4/23 4/25 4/25 4/25 4/26 4/30 5/2 5/2 5/2 5/3	L, 4-22 W, 9-7 W, 4-1 L, 4-14 W, 6-5 L, 2-12 L, 4-12 L, 4-12 L, 4-8 W, 9-8 (10) W, 13-3 L, 0-2 L, 2-3 L, 0-7 W, 12-10 L, 2-11 L, 3-4 W, 7-3	Wichita State Auburn* Auburn* Auburn* Northeastern (Okla.) St LSU* LSU* LSU* Centenary Dallas Baptist Mississippi State* Mississippi State* SMS Alabama* Alabama*	Wichita, Kan. Wichita, Kan. Fayetteville Fayetteville Fayetteville Baton Rouge, La. Baton Rouge, La. Baton Rouge, La. Fayetteville Fayetteville Starkville, Miss. Starkville, Miss. Starkville, Miss. Starkville, Miss. Springfield, Mo. Fayetteville Fayetteville Fayetteville	5/21 5/22 * - SE ! - SE 2/11 2/12 2/13 2/18 2/19 2/20 2/22 2/25 2/26	L, 1-3 L, 7-13 C Game C Tournamen 1994 L, 3-7 L, 4-21 L, 4-6 (13) L, 3-5 L, 2-4 W, 15-6 W, 15-6 W, 22-4 L, 10-11	Auburn! LSU! (30-27; 13-13 4th SE Norm DeBriyn Opponent TCU TCU TCU TCU TCU Kansas Kansas Southwest Baptist Kansas State Kansas State	Baton Rouge, La. Baton Rouge, La. Et West) Fort Worth, Texas Fort Worth, Texas Fort Worth, Texas Fort Worth, Texas Fort Worth, Texas Fayetteville Fayetteville Fayetteville Fayetteville Fayetteville					3	and a		
4/11 4/12 4/14 4/18 4/19 4/21 4/23 4/25 4/25 4/26 4/30 5/2 5/2	L, 4-22 W, 9-7 W, 4-1 L, 4-14 W, 6-5 L, 2-12 L, 4-12 L, 4-8 W, 9-8 (10) W, 13-3 L, 0-2 L, 2-3 L, 0-2 L, 2-3 L, 6-7 W, 12-10 L, 2-11 L, 3-4	Wichita State Auburn* Auburn* Auburn* Northeastern (Okla.) St LSU* LSU* LSU* Centenary Dallas Baptist Mississippi State* Mississippi State* SMS Alabama*	Wichita, Kan. Wichita, Kan. Fayetteville Fayetteville Baton Rouge, La. Baton Rouge, La. Baton Rouge, La. Fayetteville Fayetteville Starkville, Miss. Starkville, Miss. Starkville, Miss. Starkville, Miss.	5/21 5/22 * - SE ! - SE 2/11 2/12 2/13 2/18 2/19 2/20 2/22 2/25 2/26 2/27	L, 1.3 L, 7.13 C Game C Tournamen <b>1994</b> L, 3.7 L, 4.21 L, 4.6 (13) L, 3.5 L, 2.4 W, 5.3 W, 15.6 W, 22.4	Auburn! LSU! (30-27; 13-13 4th SE Norm DeBriyn Opponent TCU TCU TCU TCU TCU Kansas Kansas Kansas Kansas Southwest Baptist Kansas State	Baton Rouge, La. Baton Rouge, La. Et West) Fort Worth, Texas Fort Worth, Texas Fort Worth, Texas Fayetteville Fayetteville Fayetteville Fayetteville					A	inda a		
4/11 4/12 4/14 4/18 4/18 4/18 4/21 4/23 4/25 4/25 4/26 4/30 5/2 5/2 5/3 5/9	L, 4-22 W, 9-7 W, 4-1 L, 4-14 W, 6-5 L, 2-12 L, 4-12 L, 4-12 L, 4-12 L, 4-12 L, 4-12 L, 4-12 L, 4-12 L, 4-12 L, 4-18 W, 9-8 (10) W, 13-3 L, 0-2 L, 2-3 L, 6-7 W, 12-10 L, 2-11 L, 3-4 W, 7-3 L, 4-8	Wichita State Auburn* Auburn* Auburn* Northeastern (Okla.) St LSU* LSU* LSU* Centenary Dallas Baptist Mississippi State* Mississippi State* Mississippi State* SMS Alabama* Alabama* Alabama* Ole Miss*	Wichita, Kan. Wichita, Kan. Fayetteville Fayetteville Fayetteville Baton Rouge, La. Baton Rouge, La. Baton Rouge, La. Fayetteville Fayetteville Starkville, Miss. Starkville, Miss. Springfield, Mo. Fayetteville Fayetteville Fayetteville Fayetteville Fayetteville	5/21 5/22 * - SE ! - SE 2/11 2/12 2/13 2/18 2/19 2/20 2/22 2/25 2/26	L, 1-3 L, 7-13 C Game C Tournamen 1994 L, 3-7 L, 4-21 L, 4-6 (13) L, 3-5 L, 2-4 W, 15-6 W, 224 W, 15-6 W, 224 L, 10-11 W, 4-1	Auburn! LSU! t (30-27; 13-13 4th SE Norm DeBriyn Opponent TCU TCU TCU TCU TCU Kansas Kansas Kansas Southwest Baptist Kansas State Kansas State Kansas State	Baton Rouge, La. Baton Rouge, La. Et West) Location Fort Worth, Texas Fort Worth, Texas Fort Worth, Texas Fort Worth, Texas Fayetteville Fayetteville Fayetteville Fayetteville Fayetteville Fayetteville					\$	and a		
4/11 4/12 4/14 4/18 4/18 4/19 4/21 4/23 4/25 4/25 4/25 4/26 4/30 5/2 5/2 5/2 5/3 5/9 5/9	L, 4-22 W, 9-7 W, 4-1 L, 4-14 W, 6-5 L, 2-12 L, 4-12 L, 4-12 L, 4-12 L, 4-12 L, 4-8 W, 12-10 L, 2-11 L, 3-4 W, 7-3 H, 4-8 W, 15-3	Wichita State Auburn* Auburn* Auburn* Northeastern (Okla.) St LSU* LSU* LSU* LSU* Centenary Dallas Baptist Mississippi State* Mississippi State* Mississippi State* Mississippi State* Alabama* Alabama* Alabama* Ole Miss* Ole Miss*	Wichita, Kan. Wichita, Kan. Fayetteville Fayetteville Fayetteville Baton Rouge, La. Baton Rouge, La. Baton Rouge, La. Fayetteville Fayetteville Starkville, Miss. Starkville, Miss. Starkville, Miss. Starkville, Miss. Starkville, Miss.	5/21 5/22 * - SE ! - SE 2/11 2/12 2/13 2/18 2/19 2/20 2/22 2/25 2/26 2/27 3/2	L, 1-3 L, 7-13 C Game C Tournamen <b>1994</b> L, 3-7 L, 4-21 L, 4-6 (13) L, 3-5 L, 2-4 W, 5-3 W, 15-6 W, 22-4 L, 10-11 W, 4-1 W, 4-1 W, 4-3	Auburn! LSU! t (30-27; 13-13 4th SE Norm DeBriyn Opponent TCU TCU TCU TCU TCU Kansas Kansas Southwest Baptist Kansas State Kansas State Kansas State Missouri Southern	Baton Rouge, La. Baton Rouge, La. Et West) Location Fort Worth, Texas Fort Worth, Texas Fort Worth, Texas Fort Worth, Texas Fayetteville Fayetteville Fayetteville Fayetteville Fayetteville Fayetteville					\$	and a		
4/11 4/12 4/14 4/18 4/19 4/21 4/23 4/25 4/25 4/26 4/30 5/2 5/3 5/9 5/9 5/9 5/9 5/13 5/14	L, 4-22 W, 9-7 W, 4-1 L, 4-14 W, 6-5 L, 2-12 L, 4-12 L, 4-12 L, 4-8 W, 9-88 (10) W, 13-3 L, 0-2 L, 2-3 L, 0-2 L, 2-3 L, 0-7 W, 12-10 L, 2-11 L, 3-4 W, 7-3 L, 4-8 W, 15-3 W, 10-0 W, 8-6 L, 1-8	Wichita State Auburn* Auburn* Auburn* Northeastern (Okla.) Sti LSU* LSU* LSU* Centenary Dallas Baptist Mississippi State* Mississippi State* Mississippi State* Mississippi State* Mississippi State* Alabama* Alabama* Alabama* Ole Miss* Ole Miss* South Carolina! LSU!	Wichita, Kan. Wichita, Kan. Fayetteville Fayetteville Fayetteville Baton Rouge, La. Baton Rouge, La. Baton Rouge, La. Fayetteville Starkville, Miss. Starkville, Miss. Starkvi	5/21 5/22 * - SE 2/11 2/11 2/12 2/13 2/18 2/19 2/20 2/22 2/25 2/26 2/27 3/2 3/4 3/5 3/6	L, 1-3 L, 7-13 C Game C Tournamen <b>1994</b> L, 3-7 L, 4-21 L, 4-6 (13) L, 3-5 L, 2-4 W, 5-3 W, 15-6 W, 224 L, 10-11 W, 4-1 W, 10-3 W, 13-6 W, 11-5 W, 13-1	Auburn! LSU! t (30-27; 13-13 4th SE Norm DeBriyn Opponent TCU TCU TCU TCU TCU Kansas Kansas Kansas Kansas Kansas Kansas Southwest Baptist Kansas State Kansas State Kansas State Missouri Southern Southeastern (Okla.) Centenary	Baton Rouge, La. Baton Rouge, La. Baton Rouge, La. C West) Fort Worth, Texas Fort Worth, Texas Fort Worth, Texas Fort Worth, Texas Fayetteville Fayetteville Fayetteville Fayetteville Fayetteville St. Fayetteville Fayetteville Fayetteville Fayetteville					A	in the second seco		
4/11 4/12 4/14 4/18 4/19 4/21 4/23 4/25 4/26 4/30 5/2 5/3 5/9 5/9 5/9 5/9 5/10 5/10 5/14 5/15	L, 4-22 W, 9-7 W, 4-1 L, 4-14 W, 6-5 L, 2-12 L, 4-12 L, 4-12 L, 4-12 L, 4-12 L, 4-12 L, 4-18 L, 2-3 L, 6-7 W, 12-10 L, 2-11 L, 3-4 W, 15-3 W, 10-0 W, 8-6 L, 1-8 L, 5-9	Wichita State Auburn* Auburn* Auburn* Northeastern (Okla.) St LSU* LSU* LSU* LSU* Centenary Dallas Baptist Mississippi State* Mississippi State* Mississippi State* Mississippi State* Alabama* Alabama* Alabama* Ole Miss* Ole Miss*	Wichita, Kan. Wichita, Kan. Fayetteville Fayetteville Bayetteville Baton Rouge, La. Baton Rouge, La. Baton Rouge, La. Fayetteville Fayetteville Starkville, Miss. Starkville, Miss. Fayetteville Fayetteville Fayetteville Fayetteville Fayetteville Starkville, Miss.	5/21 5/22 * - SE 2/11 2/12 2/13 2/13 2/13 2/14 2/20 2/22 2/26 2/27 3/2 3/4 3/5 3/6 3/11	L, 1-3 L, 7-13 C Game C Tournamen <b>1994</b> L, 3-7 L, 4-21 L, 4-6 (13) L, 2-4 W, 5-3 W, 15-6 W, 22-4 L, 10-3 W, 4-1 W, 10-3 W, 13-6 W, 13-6 W, 13-1 W, 13-1W, 13-1W, 13-1W, 13-1W, 13-1W, 13-1W, 13-1W, 13-1W, 13-1W, 13-	Auburn! LSU! t (30-27; 13-13 4th SE Norm DeBriyn Opponent TCU TCU TCU TCU TCU Kansas Kansas Kansas Southwest Baptist Kansas State Kansas State Kansas State Missouri Southern Southeastern (Okla.) Centenary Southern Miss	Baton Rouge, La. Baton Rouge, La. Et West) Location Fort Worth, Texas Fort Worth, Texas Fort Worth, Texas Fort Worth, Texas Fort Worth, Texas Fort Worth, Texas Fort Worth, Texas Fayetteville Fayetteville Fayetteville Fayetteville Fayetteville Fayetteville Fayetteville Fayetteville Fayetteville Fayetteville					A	in the second seco		
4/11 4/12 4/14 4/18 4/19 4/21 4/25 4/25 4/26 4/26 5/2 5/2 5/2 5/2 5/3 5/9 5/10 5/13 5/14 5/14 5/14 5/14	L, 4-22 W, 9-7 W, 4-1 L, 4-14 L, 4-12 L, 4-12 L, 4-12 L, 4-8 W, 9-8 L, 2-12 L, 4-8 W, 13-3 L, 0-2 L, 2-3 L, 6-7 W, 12-10 L, 2-11 L, 3-4 W, 7-3 L, 4-8 W, 15-3 W, 10-0 W, 8-6 L, 1-8 W, 10-0 W, 8-6 L, 5-9 EC Game	Wichita State Auburn* Auburn* Auburn* Northeastern (Okla.) St LSU* LSU* LSU* Centenary Dallas Baptist Mississippi State* Mississippi State* Mississippi State* Mississippi State* Alabama* Alabama* Alabama* Ole Miss* Ole Miss* Ole Miss* South Carolina!	Wichita, Kan. Wichita, Kan. Fayetteville Fayetteville Fayetteville Baton Rouge, La. Baton Rouge, La. Baton Rouge, La. Fayetteville Starkville, Miss. Starkville, Miss. Starkvi	5/21 5/22 * - SE 2/11 2/12 2/13 2/18 2/19 2/20 2/22 2/25 2/26 2/27 3/2 3/4 3/5 3/6 3/11 3/12	L, 1-3 L, 7-13 C Game C Tournamen <b>1994</b> Result L, 3-7 L, 4-21 L, 4-6 (13) L, 3-5 L, 2-4 W, 5-3 W, 15-6 W, 22-4 L, 10-11 W, 4-1 W, 10-3 W, 13-6 W, 11-5 W, 13-1 W, 4-2 W, 16-9	Auburn! LSU! (30-27; 13-13 4th SE Norm DeBriyn Opponent TCU TCU TCU TCU TCU TCU Kansas Southwest Baptist Kansas Southwest Baptist Kansas State Kansas State Kansas State Missouri Southern Southern Miss Southern Miss	Baton Rouge, La. Baton Rouge, La. Et West) Et Worth, Texas Fort Worth, Texas Fort Worth, Texas Fort Worth, Texas Fort Worth, Texas Fayetteville Fayetteville Fayetteville Fayetteville Fayetteville Fayetteville Fayetteville Fayetteville Fayetteville Fayetteville Fayetteville Fayetteville Fayetteville					A	in the second seco		
4/11 4/12 4/14 4/18 4/19 4/21 4/25 4/25 4/26 4/26 5/2 5/2 5/2 5/2 5/3 5/9 5/10 5/13 5/14 5/14 5/14 5/14	L, 4-22 W, 9-7 W, 4-1 L, 4-14 W, 6-5 L, 2-12 L, 4-12 L, 4-12 L, 4-12 L, 4-12 L, 4-12 L, 4-18 L, 2-3 L, 6-7 W, 12-10 L, 2-11 L, 3-4 W, 15-3 W, 10-0 W, 8-6 L, 1-8 L, 5-9	Wichita State Auburn* Auburn* Auburn* Northeastern (Okla.) St LSU* LSU* LSU* Centenary Dallas Baptist Mississippi State* Mississippi State* Mississippi State* Mississippi State* Alabama* Alabama* Alabama* Ole Miss* Ole Miss* Ole Miss* South Carolina!	Wichita, Kan. Wichita, Kan. Fayetteville Fayetteville Fayetteville Baton Rouge, La. Baton Rouge, La. Baton Rouge, La. Fayetteville Starkville, Miss. Starkville, Miss. Starkvi	5/21 5/22 * - SE ! - SE 2/11 2/12 2/13 2/18 2/19 2/20 2/22 2/25 2/26 2/27 3/2 3/4 3/5 3/6 3/11 3/12 3/13	L, 1-3 L, 7-13 C Game C Tournamen 1994 - L, 3-7 L, 4-21 L, 4-21 L, 4-21 L, 4-21 L, 4-21 L, 4-6 (13) L, 3-5 L, 2-4 L, 2-4 L, 10-11 W, 15-6 W, 12-6 W, 15-6 W, 10-3 W, 13-6 W, 11-5 W, 13-1 W, 4-2 W, 16-9 L, 8-9 (10)	Auburn! LSU! (30-27; 13-13 4th SE Norm DeBriyn Opponent TCU TCU TCU TCU TCU Kansas Kansas Southwest Baptist Kansas State Kansas State Southern Miss Southern Miss	Baton Rouge, La. Baton Rouge, La. Et West) Et Worth, Texas Fort Worth, Texas Fort Worth, Texas Fort Worth, Texas Fayetteville Fayetteville Fayetteville Fayetteville Fayetteville Fayetteville Fayetteville Fayetteville Fayetteville Fayetteville Fayetteville Fayetteville Fayetteville Fayetteville Fayetteville Fayetteville Fayetteville					A	and a		
4/11 4/12 4/14 4/18 4/19 4/21 4/25 4/25 4/26 4/26 5/2 5/2 5/2 5/2 5/3 5/9 5/10 5/13 5/14 5/14 5/14 5/14	L, 4-22 W, 9-7 W, 4-1 L, 4-14 W, 6-5 L, 2-12 L, 4-12 L, 4-12 L, 4-12 L, 4-8 W, 13-3 L, 0-2 L, 2-3 L, 0-7 W, 12-0 L, 0-2 L, 2-3 L, 0-7 W, 12-0 L, 0-2 L, 2-3 L, 0-7 W, 12-0 L, 0-2 L, 2-3 L, 0-7 W, 12-11 L, 3-4 W, 15-3 L, 0-2 L, 2-3 L, 0-7 W, 12-11 L, 3-4 W, 15-3 L, 0-2 L, 2-3 L, 0-7 W, 12-11 L, 3-4 W, 15-3 C, 0-0 W, 12-10 L, 0-2 L, 2-3 L, 0-7 W, 12-10 L, 0-2 L, 2-3 L, 0-6 W, 10-0 W, 10-0 W, 8-6 L, 1-8 L, 0-6 W, 10-0 W, 8-6 L, 1-8 L, 0-6 W, 10-0 W, 8-6 L, 1-8 L, 0-2 W, 10-0 W, 8-6 L, 1-8 L, 0-6 W, 10-0 W, 8-6 L, 1-8 L, 0-6 W, 10-0 W, 8-6 L, 1-8 L, 0-6 W, 10-0 W, 8-6 L, 1-8 L, 0-7 W, 10-0 W, 10	Wichita State Auburn* Auburn* Auburn* Northeastern (Okla.) St LSU* LSU* LSU* LSU* Centenary Dallas Baptist Mississippi State* Mississippi State* Mississippi State* Mississippi State* Mississippi State* Mississippi State* Mississippi State* Mississippi State* Mississippi State* Mississippi State* SMS Alabama* Alabama* Ole Miss* Ole Miss* South Carolina! LSU! South Carolina!	Wichita, Kan. Wichita, Kan. Fayetteville Fayetteville Fayetteville Baton Rouge, La. Baton Rouge, La. Baton Rouge, La. Fayetteville Starkville, Miss. Starkville, Miss. Starkvi	5/21 5/22 * - SE 2/11 2/12 2/13 2/18 2/19 2/20 2/22 2/25 2/26 2/27 3/2 2/26 3/4 3/5 3/6 3/11 3/13	L, 1-3 L, 7-13 C Game C Tournamen 1994 L, 3-7 L, 4-2 L, 4-2 L, 4-6 (13) L, 3-5 L, 2-4 W, 15-6 W, 22-4 L, 10-11 W, 10-3 W, 10-3 W, 13-6 W, 11-5 W, 13-1 W, 4-2 W, 16-9 W, 16-9 W, 10-5	Auburn! LSU! (30-27; 13-13 4th SE Norm DeBriyn Opponent TCU TCU TCU TCU TCU Kansas Kansas Kansas Kansas Kansas Kansas Kansas Southwest Baptist Kansas State Kansas State Kansas State Kansas State Missouri Southern Southern Miss Southern Miss Southern Miss Southern Miss Oklahoma State	Baton Rouge, La. Baton Rouge, La. Baton Rouge, La. C West) Fort Worth, Texas Fort Worth, Texas Fort Worth, Texas Fayetteville Fayetteville Fayetteville Fayetteville Fayetteville Fayetteville Fayetteville Fayetteville Fayetteville Fayetteville Fayetteville Fayetteville Fayetteville Fayetteville Fayetteville Fayetteville Fayetteville Fayetteville Fayetteville					81	and a		
4/11 4/12 4/14 4/18 4/19 4/21 4/25 4/25 4/26 4/26 5/2 5/2 5/2 5/2 5/3 5/9 5/10 5/13 5/14 5/14 5/14 5/14	L, 4-22 W, 9-7 W, 4-1 L, 4-14 W, 6-5 L, 2-12 L, 4-12 L, 4-12 L, 4-12 L, 4-8 W, 13-3 L, 0-2 L, 2-3 L, 0-7 W, 12-0 L, 0-2 L, 2-3 L, 0-7 W, 12-0 L, 0-2 L, 2-3 L, 0-7 W, 12-0 L, 0-2 L, 2-3 L, 0-7 W, 12-11 L, 3-4 W, 15-3 L, 0-2 L, 2-3 L, 0-7 W, 12-11 L, 3-4 W, 15-3 L, 0-2 L, 2-3 L, 0-7 W, 12-11 L, 3-4 W, 15-3 C, 0-0 W, 12-10 L, 0-2 L, 2-3 L, 0-7 W, 12-10 L, 0-2 L, 2-3 L, 0-6 W, 10-0 W, 10-0 W, 8-6 L, 1-8 L, 0-6 W, 10-0 W, 8-6 L, 1-8 L, 0-6 W, 10-0 W, 8-6 L, 1-8 L, 0-2 W, 10-0 W, 8-6 L, 1-8 L, 0-6 W, 10-0 W, 8-6 L, 1-8 L, 0-6 W, 10-0 W, 8-6 L, 1-8 L, 0-6 W, 10-0 W, 8-6 L, 1-8 L, 0-7 W, 10-0 W, 10	Wichita State Auburn* Auburn* Auburn* Northeastern (Okla.) St LSU* LSU* LSU* Centenary Dallas Baptist Mississippi State* Mississippi State* Mississippi State* SMS Alabama* Alabama* Alabama* Ole Miss* Ole Miss* Ole Miss* Ole Miss* Ole Miss* South Carolina! LSU! South Carolina!	Wichita, Kan. Wichita, Kan. Fayetteville Fayetteville Fayetteville Baton Rouge, La. Baton Rouge, La. Baton Rouge, La. Fayetteville Starkville, Miss. Starkville, Miss. Starkvi	5/21 5/22 * - SE 2/11 2/12 2/13 2/18 2/19 2/20 2/22 2/25 2/26 2/27 3/2 3/4 3/15 3/11 3/15 3/16	L, 1-3 L, 7-13 C Game C Tournamen <b>1994</b> Result L, 3-7 L, 4-21 L, 4-6 (13) L, 2-4 U, 5-3 W, 15-6 W, 22-4 L, 10-11 W, 10-3 W, 13-6 W, 11-5 W, 13-6 W, 11-5 W, 13-6 W, 11-5 W, 13-6 W, 11-5 W, 13-6 W, 11-5 W, 13-6 W, 13-6 W, 11-5 W, 13-6 W, 13-7 W, 13-6 W, 13-7 W, 13-6 W, 13-7 W, 13-7W, 13	Auburn! LSU! (30-27; 13-13 4th SE Norm DeBriyn Opponent TCU TCU TCU TCU TCU Kansas Kansas Kansas Southwest Baptist Kansas State Kansas State Kansas State Missouri Southern Southeastern (Okla.) Centenary Centenary Southern Miss Southern Miss Southern Miss Southern Miss Oklahoma State Memphis	Baton Rouge, La. Baton Rouge, La. Baton Rouge, La. Context Context Con					\$1000 A			
4/11 4/12 4/14 4/18 4/19 4/21 4/25 4/25 4/26 4/26 5/2 5/2 5/2 5/2 5/3 5/9 5/10 5/13 5/14 5/14 5/14 5/14	L, 4-22 W, 9-7 W, 4-1 L, 4-14 W, 6-5 L, 2-12 L, 4-12 L, 4-12 L, 4-12 L, 4-12 L, 4-18 L, 2-8 K, 9-8 (10) W, 13-3 L, 0-2 L, 2-3 L, 6-7 W, 12-10 L, 2-11 L, 3-4 W, 15-3 W, 10-0 W, 8-6 L, 1-8 L, 5-9 EC Game C Tournamen 1993	Wichita State Auburn* Auburn* Auburn* Northeastern (Okla.) St LSU* LSU* LSU* LSU* Centenary Dallas Baptist Mississippi State* Mississippi State* Mississippi State* Mississippi State* Mississippi State* Mississippi State* Mississippi State* Mississippi State* Mississippi State* Mississippi State* SMS Alabama* Alabama* Ole Miss* Ole Miss* South Carolina! LSU! South Carolina!	Wichita, Kan. Wichita, Kan. Fayetteville Fayetteville Fayetteville Baton Rouge, La. Baton Rouge, La. Baton Rouge, La. Fayetteville Starkville, Miss. Starkville, Miss. Starkvi	5/21 5/22 * - SE 2/11 2/12 2/13 2/18 2/19 2/20 2/22 2/25 2/26 2/27 3/2 2/26 3/4 3/5 3/6 3/11 3/13	L, 1-3 L, 7-13 C Game C Tournamen 1994 L, 3-7 L, 4-2 L, 4-2 L, 4-6 (13) L, 3-5 L, 2-4 W, 15-6 W, 22-4 L, 10-11 W, 10-3 W, 10-3 W, 13-6 W, 11-5 W, 13-1 W, 4-2 W, 16-9 W, 16-9 W, 10-5	Auburn! LSU! (30-27; 13-13 4th SE Norm DeBriyn Opponent TCU TCU TCU TCU TCU Kansas Kansas Kansas Kansas Kansas Kansas Kansas Southwest Baptist Kansas State Kansas State Kansas State Kansas State Missouri Southern Southern Miss Southern Miss Southern Miss Southern Miss Oklahoma State	Baton Rouge, La. Baton Rouge, La. Baton Rouge, La. C West) Fort Worth, Texas Fort Worth, Texas Fort Worth, Texas Fayetteville Fayetteville Fayetteville Fayetteville Fayetteville Fayetteville Fayetteville Fayetteville Fayetteville Fayetteville Fayetteville Fayetteville Fayetteville Fayetteville Fayetteville Fayetteville Fayetteville Fayetteville Fayetteville					\$101:			
4/11 4/12 4/14 4/18 4/18 4/19 4/21 4/23 4/25 4/25 4/26 4/30 5/2 5/3 5/9 5/9 5/10 5/10 5/14 5/15 * . SEC	L, 4-22 W, 9-7 W, 4-1 L, 4-14 W, 6-5 L, 2-12 L, 4-12 L, 4-12 L, 4-12 L, 4-12 L, 4-18 L, 2-8 K, 9-8 (10) W, 13-3 L, 0-2 L, 2-3 L, 6-7 W, 12-10 L, 2-11 L, 3-4 W, 15-3 W, 10-0 W, 8-6 L, 1-8 L, 5-9 EC Game C Tournamen 1993	Wichita State Auburn* Auburn* Auburn* Northeastern (Okla.) St LSU* LSU* LSU* Centenary Dallas Baptist Mississippi State* Mississippi State* Missis	Wichita, Kan. Wichita, Kan. Fayetteville Fayetteville Fayetteville Baton Rouge, La. Baton Rouge, La. Baton Rouge, La. Fayetteville Fayetteville Starkwille, Miss. Starkwille, Miss. Starkwille, Miss. Starkwille, Miss. Starkwille, Miss. Starkwille, Miss. Starkwille, Miss. Starkwille, Miss. Starkwille, Miss. Starkwille, Miss. New Orleans, La. New Orleans, La.	5/21 5/22 * - SE ! - SE 2/11 2/12 2/13 2/18 2/20 2/22 2/25 2/26 2/26 2/27 3/2 3/4 3/5 3/6 3/11 3/12 3/13 3/15	L, 1-3 L, 7-13 C Game C Tournamen <b>1994</b> L, 3-7 L, 4-21 L, 4-6 (13) L, 3-5 L, 2-4 W, 5-3 W, 15-6 W, 22-4 L, 10-11 W, 40-1 W, 10-3 W, 11-5 W, 13-6 W, 13-7 W, 1	Auburn! LSU! (30-27; 13-13 4th SE Norm DeBriyn Opponent TCU TCU TCU TCU Kansas Southwest Baptist Kansas Southwest Baptist Kansas State Kansas State Kansas State Missouri Southern Southern Miss Southern Miss Memphis	Baton Rouge, La. Baton Rouge, La. Baton Rouge, La. Context Context Con					AU	and a		
4/11 4/12 4/14 4/18 4/19 4/21 4/25 4/25 4/25 4/26 4/30 5/2 5/3 5/9 5/9 5/13 5/14 5/15 * - SEC <u>Date</u> 2/13 2/14	L, 4-22 W, 9-7 W, 4-1 L, 4-14 W, 6-5 L, 2-12 L, 4-12 L, 4-12 L, 4-12 L, 4-12 L, 4-12 L, 4-12 L, 4-18 L, 2-8 K, 9-8 K, 12-10 L, 2-11 L, 3-4 K, 12-10 L, 2-11 L, 3-4 K, 12-10 L, 2-11 L, 3-4 K, 12-10 L, 4-8 W, 15-3 K, 10-0 W, 8-6 C Game C Tournamen 1993 Result W, 17-1 W, 10-5	Wichita State Auburn* Auburn* Auburn* Northeastern (Okla.) St LSU* LSU* LSU* Centenary Dallas Baptist Mississippi State* Mississippi State* Mississippi State* Mississippi State* SMS Alabama* Alabama* Alabama* Alabama* Ole Miss* Ole Miss* Ole Miss* Ole Miss* South Carolina! LSU! South Carolina! LSU! South Carolina! t t (33-26; 11-16 4th SEC Norm DeBriyn Opponent Missouri Southern	Wichita, Kan. Wichita, Kan. Fayetteville Fayetteville Fayetteville Baton Rouge, La. Baton Rouge, La. Baton Rouge, La. Fayetteville Starkville, Miss. Starkville, Miss. Starkville, Miss. Starkville, Miss. Starkville, Miss. Starkville, Miss. Starkville, Miss. Newsther Kanton Fayetteville Fayetteville Fayetteville Fayetteville Fayetteville Fayetteville Fayetteville Fayetteville Starkville, Miss. Starkville, M	5/21 5/22 * - SE 2/11 2/12 2/13 2/18 2/19 2/20 2/22 2/25 2/26 2/27 3/2 3/5 3/6 3/11 3/12 3/15 3/16 3/17 3/19 3/20 3/21	L, 1-3 L, 7-13 C Game C Tournamen 1994 Result L, 3-7 L, 4-21 L, 4-6 (13) L, 2-4 W, 5-3 W, 15-6 W, 22-4 L, 10-11 W, 10-3 W, 15-6 W, 10-1 W, 10-3 W, 13-6 W, 11-5 W, 11-5 W, 11-5 W, 10-3 W, 13-1 W, 10-3 W, 13-1 W, 10-3 U, 13-1 U, 13-1 W, 10-3 U, 13-1 W, 13-1 W, 13-1 W, 13-1 W, 13-1 W, 13-1 U, 13-1 W, 13-1 U, 13-1 W, 13-1 U, 13-	Auburn! LSU! (30-27; 13-13 4th SE Norm DeBriyn Opponent TCU TCU TCU TCU TCU TCU Kansas Kansas Kansas Kansas Kansas Southwest Baptist Kansas State Kansas State Kansas State Missouri Southern Southern Miss Southern Miss Memphis UNLV UNLV	Baton Rouge, La. Baton Rouge, La. Baton Rouge, La. Context Context Con					AU	ARA I		
4/11 4/12 4/14 4/18 4/18 4/19 4/21 4/23 4/25 4/26 4/30 5/2 5/3 5/9 5/9 5/10 5/13 5/14 5/15 * . SE( 2/15 * . SE( 2/14 2/13 2/14 2/12	L, 4-22 W, 9-7 W, 4-1 L, 4-14 W, 6-5 L, 2-12 L, 4-12 L, 4-12 L, 4-12 L, 4-12 L, 4-8 W, 13-3 L, 0-2 L, 2-3 L, 6-7 W, 12-10 L, 2-11 L, 3-4 W, 15-3 W, 10-0 W, 8-6 L, 1-8 L, 5-9 EC Game C Tournamen <b>1993</b> <b>Result</b> W, 10-1	Wichita State Auburn* Auburn* Auburn* Northeastern (Okla.) St LSU* LSU* LSU* Centenary Dallas Baptist Mississippi State* Mississippi State* Mississippi State* SMS Alabama* Alabama* Alabama* Ole Miss* Ole Miss* Ole Miss* Ole Miss* Ole Miss* Ole Miss* Ole Miss* South Carolina! LSU! South Carolina! t t (33-26; 11-16 4th SEC Norm DeBriyn Opponent Missouri Southern Missouri Southern Kasaas State	Wichita, Kan. Wichita, Kan. Fayetteville Fayetteville Fayetteville Baton Rouge, La. Baton Rouge, La. Baton Rouge, La. Fayetteville Fayetteville Starkville, Miss. Starkville, Miss. New Orleans, La. New Orleans, La. New Orleans, La.	5/21 5/22 * - SE ! - SE 2/11 2/12 2/13 2/18 2/19 2/20 2/22 2/25 2/26 2/26 2/27 3/2 3/4 3/5 3/11 3/12 3/13 3/15 3/16 3/17 3/19 3/20	L, 1-3 L, 7-13 C Game C Tournamen <b>1994</b> L, 3-7 L, 4-21 L, 4-6 (13) L, 3-5 L, 2-4 W, 5-3 W, 15-6 W, 22-4 L, 10-11 W, 4-1 W, 10-3 W, 13-6 W, 11-5 W, 13-6 W, 11-5 W, 13-6 W, 10-3 W, 10-3 W, 10-3 W, 10-3 W, 10-5 W, 7-1 W, 6-3 L, 3-9 L, 4-7 (11) L, 7-8 W, 13-9	Auburn! LSU! (30-27; 13-13 4th SE Norm DeBriyn Opponent TCU TCU TCU TCU TCU Kansas Kansas Southwest Baptist Kansas State Kansas State Missouri Southern Southern Miss Southern Miss Memphis UNLV UNLV UNLV UNLV	Baton Rouge, La. Baton Rouge, La. Baton Rouge, La. Context Context Con					A	Real 1		
4/11 4/12 4/14 4/18 4/19 4/21 4/25 4/25 4/26 4/26 4/20 5/2 5/2 5/3 5/9 5/9 5/10 5/13 5/14 5/14 5/14 5/14 5/14 2/13 2/14 2/13	L, 4-22 W, 9-7 W, 4-1 L, 4-14 L, 4-12 L, 4-12 L, 4-12 L, 4-12 L, 4-8 W, 9-8 (10) W, 13-3 L, 0-2 L, 2-3 L, 0-2 L, 2-5 L, 0-7 W, 10-0 L, 2-5 L, 0-7 W, 10-0 L, 2-5 L, 0-7 W, 10-0 L, 2-5 L, 0-7 W, 10-0 W, 8-6 L, 1-5 L, 5-5 W, 10-0 W, 8-6 L, 10-5 W, 10-0 W, 10-0 W, 10-0 W, 10-0 W, 10-1 W, 10-1 W, 10-0 W, 10-0 W, 10-0 W, 10-1 W, 10-1 W, 10-1 W, 10-1 W, 10-1 W, 10-1 W, 10-1 W, 10-1 W, 10-5 W, 10-1 W, 10-5 W, 10-1 W, 10-5 W, 10-1 W, 10-5 W, 10-5W	Wichita State Auburn* Auburn* Auburn* Northeastern (Okla.) St LSU* LSU* LSU* LSU* Centenary Dallas Baptist Mississippi State* Mississippi State* Mississippi State* Mississippi State* Mississippi State* Mississippi State* Mississippi State* Mississippi State* Alabama* Alabama* Alabama* Alabama* Ole Miss* Ole Miss* Ole Miss* Ole Miss* South Carolina! LSU! South Carolina! t t t Charle Ath SEC Norm DeBriyn Opponent Missouri Southern Missouri Southern Missouri Southern Missouri Southern Missouri Southern Missouri Southern Missouri Southern	Wichita, Kan. Wichita, Kan. Fayetteville Fayetteville Fayetteville Baton Rouge, La. Baton Rouge, La. Baton Rouge, La. Baton Rouge, La. Fayetteville Fayetteville Starkville, Miss. Starkville, Miss. Starkville, Miss. Starkville, Miss. Starkville, Miss. Starkville, Miss. Starkville, Miss. Starkville, Miss. New Orleans, La. New Orleans, La. New Orleans, La. New Orleans, La. New Orleans, La. New Orleans, La. New Orleans, La.	5/21 5/22 * - SE ! - SE 2/11 2/12 2/13 2/18 2/19 2/20 2/22 2/25 2/26 2/26 2/27 3/2 3/4 3/5 3/6 3/11 3/12 3/13 3/15 3/17 3/19 3/20 3/21	L, 1-3 L, 7-13 C Game C Tournamen <b>1994</b> J, 3-7 L, 4-21 L, 4-6 (13) L, 3-5 L, 2-4 W, 5-3 W, 15-6 W, 22-4 L, 10-11 W, 4-1 W, 10-3 W, 13-6 W, 11-5 W, 13-6 W, 13-6 W, 13-6 W, 13-6 W, 13-6 W, 10-5 W, 7-1 L, 3-9 L, 4-7 (11) L, 7-8 W, 13-8 L, 4-8	Auburn! LSU! (30-27; 13-13 4th SE Norm DeBriyn Opponent TCU TCU TCU TCU TCU TCU Kansas Southwest Baptist Kansas Southwest Baptist Kansas State Kansas State Kansas State Missouri Southern Southern Miss Southern Miss Southern Miss Southern Miss Southern Miss Southern Miss Southern Miss Southern Miss Southern Miss Memphis Memphis UNLV UNLV UNLV UNLV Oklahoma State Tennessee*	Baton Rouge, La. Baton Rouge, La. Baton Rouge, La. EC West) EC West) EC Worth, Texas Fort Worth, Texas Fort Worth, Texas Fort Worth, Texas Fayetteville Fayetteville Fayetteville Fayetteville Fayetteville Fayetteville Fayetteville Fayetteville Fayetteville Fayetteville Fayetteville Fayetteville Fayetteville Fayetteville Fayetteville Fayetteville Fayetteville Fayetteville Fayetteville Fayetteville Fayetteville Fayetteville St. Las Vegas, Nev. Las Vegas, Nev. Las Vegas, Nev. Stillwater, Okla. Fayetteville					A	All		
4/11 4/12 4/14 4/18 4/18 4/25 4/25 4/25 4/26 4/20 5/2 5/2 5/3 5/9 5/10 5/13 5/14 5/14 5/15 * . SEC 2/13 2/14 2/13 2/14 2/22 2/27	L, 4-22 W, 9-7 W, 4-1 L, 4-14 W, 6-5 L, 2-12 L, 4-12 L, 4-12 L, 4-8 W, 13-3 L, 0-2 L, 2-3 L, 2-3 L, 2-3 L, 2-3 L, 2-3 L, 2-11 L, 2-11 L, 2-11 L, 2-11 L, 2-11 L, 2-11 L, 2-11 L, 2-11 L, 2-13 W, 12-10 W, 15-3 W, 10-0 W, 8-6 L, 1-8 L, 5-9 C Game C Tournamen <b>1993</b> <b>Result</b> W, 17-1 W, 10-5 W, 10-1 W, 21-5 L, 1-3	Wichita State Auburn* Auburn* Auburn* Northeastern (Okla.) St LSU* LSU* LSU* LSU* Centenary Dallas Baptist Mississippi State* Mississippi State* Ole Miss* Ole Miss* South Carolina! t South Carolina!	Wichita, Kan. Wichita, Kan. Fayetteville Fayetteville Fayetteville Baton Rouge, La. Baton Rouge, La. Baton Rouge, La. Fayetteville Fayetteville Starkville, Miss. Starkville, Miss. Starkville, Miss. Starkville, Miss. Starkville, Miss. Starkville, Miss. Starkville, Miss. Starkville, Miss. New Drieans, La. New Orleans, La.	5/21 5/22 * - SEE ! - SEE 2/11 2/12 2/13 2/18 2/19 2/20 2/22 2/25 2/26 2/27 3/2 3/4 3/5 3/6 3/11 3/12 3/13 3/15 3/16 3/17 3/19 3/20 3/21	L, 1-3 L, 7-13 C Game C Tournamen 1994 · Result L, 3-7 L, 4-21 L, 4-21 L, 4-21 L, 4-21 L, 4-21 L, 4-21 L, 4-21 L, 4-21 L, 3-7 L, 2-24 L, 10-11 W, 15-6 W, 10-3 W, 10-3 W, 10-3 W, 10-3 W, 10-5 W, 10-5 W, 7-1 W, 6-9 L, 3-9 L, 4-7 (11) L, 7-8 W, 13-9 L, 4-8 L, 10-12 (10) C M, 10-9 C M, 10-5 W, 10-7 W, 1	Auburn! LSU! (30-27; 13-13 4th SE Norm DeBriyn Opponent TCU TCU TCU TCU TCU TCU TCU Kansas Southwest Baptist Kansas State Kansas State Kansas State Kansas State Kansas State Kansas State Kansas State Missouri Southern Southern Miss Southern Miss Memphis UNLV UNLV UNLV UNLV UNLV UNLV UNLV UNLV Centensee* Tennessee*	Baton Rouge, La. Baton Rouge, La. Baton Rouge, La. EC West) EC West) Fort Worth, Texas Fort Worth, Texas Fort Worth, Texas Fayetteville Fayetteville Fayetteville Fayetteville Fayetteville Fayetteville Fayetteville Fayetteville Fayetteville Fayetteville Fayetteville Fayetteville Fayetteville Fayetteville Fayetteville Fayetteville Fayetteville Fayetteville Fayetteville Fayetteville Fayetteville Fayetteville Fayetteville Fayetteville Fayetteville Fayetteville Fayetteville Fayetteville Fayetteville Fayetteville Fayetteville Fayetteville Fayetteville Fayetteville Fayetteville Fayetteville Fayetteville Fayetteville Fayetteville Fayetteville					81	and a		
4/11 4/12 4/14 4/18 4/19 4/21 4/25 4/25 4/26 4/26 4/20 5/2 5/2 5/3 5/9 5/9 5/10 5/13 5/14 5/14 5/14 5/14 5/14 2/13 2/14 2/13	L, 4-22 W, 9-7 W, 4-1 L, 4-14 L, 4-12 L, 4-12 L, 4-12 L, 4-12 L, 4-8 W, 9-8 (10) W, 13-3 L, 0-2 L, 2-3 L, 0-2 L, 2-5 L, 0-7 W, 10-0 L, 2-5 L, 0-7 W, 10-0 L, 2-5 L, 0-7 W, 10-0 L, 2-5 L, 0-7 W, 10-0 W, 8-6 L, 1-5 L, 5-5 W, 10-0 W, 8-6 L, 10-5 W, 10-0 W, 10-0 W, 10-0 W, 10-0 W, 10-1 W, 10-1 W, 10-0 W, 10-0 W, 10-0 W, 10-1 W, 10-1 W, 10-1 W, 10-1 W, 10-1 W, 10-1 W, 10-1 W, 10-1 W, 10-5 W, 10-1 W, 10-5 W, 10-1 W, 10-5 W, 10-1 W, 10-5 W, 10-5W	Wichita State Auburn* Auburn* Auburn* Northeastern (Okla.) St LSU* LSU* LSU* LSU* Centenary Dallas Baptist Mississippi State* Mississippi State* Mississippi State* Mississippi State* Mississippi State* Mississippi State* Mississippi State* Mississippi State* Alabama* Alabama* Alabama* Ole Miss* Ole Miss* Ole Miss* Ole Miss* South Carolina! LSU! South Carolina! t t t CNOT DeBriyn Opponent Missouri Southern Missouri Southern Missouri Southern Missouri Southern Missouri Southern Missouri Southern Missouri Southern Missouri Southern Missouri Southern Missouri Southern	Wichita, Kan. Wichita, Kan. Fayetteville Fayetteville Fayetteville Baton Rouge, La. Baton Rouge, La. Baton Rouge, La. Baton Rouge, La. Fayetteville Fayetteville Starkville, Miss. Starkville, Miss. Starkville, Miss. Starkville, Miss. Starkville, Miss. Starkville, Miss. Starkville, Miss. Starkville, Miss. New Orleans, La. New Orleans, La. New Orleans, La. New Orleans, La. New Orleans, La. New Orleans, La. New Orleans, La.	5/21 5/22 * - SE 2/11 2/12 2/13 2/18 2/19 2/20 2/22 2/25 2/26 2/27 3/2 3/5 3/6 3/11 3/12 3/13 3/15 3/16 3/17 3/19 3/20 3/21 3/23 3/25 3/26 3/27	L, 1-3 L, 7-13 C Game C Tournamen <b>1994</b> J, 3-7 L, 4-21 L, 4-6 (13) L, 3-5 L, 2-4 W, 5-3 W, 15-6 W, 22-4 L, 10-11 W, 4-1 W, 10-3 W, 13-6 W, 11-5 W, 13-6 W, 13-6 W, 13-6 W, 13-6 W, 13-6 W, 10-5 W, 7-1 L, 3-9 L, 4-7 (11) L, 7-8 W, 13-8 L, 4-8	Auburn! LSU! (30-27; 13-13 4th SE Norm DeBriyn Opponent TCU TCU TCU TCU TCU TCU Kansas Southwest Baptist Kansas Southwest Baptist Kansas State Kansas State Kansas State Missouri Southern Southern Miss Southern Miss Southern Miss Southern Miss Southern Miss Southern Miss Southern Miss Southern Miss Southern Miss Memphis Memphis UNLV UNLV UNLV UNLV Oklahoma State Tennessee*	Baton Rouge, La. Baton Rouge, La. Baton Rouge, La. EC West) EC West) Fort Worth, Texas Fort Worth, Texas Fort Worth, Texas Fayetteville Fayetteville Fayetteville Fayetteville Fayetteville Fayetteville Fayetteville Fayetteville Fayetteville Fayetteville Fayetteville Fayetteville Fayetteville Fayetteville Fayetteville Fayetteville Fayetteville Fayetteville Fayetteville Fayetteville Fayetteville Fayetteville Fayetteville St. Las Vegas, Nev. Las Vegas, Nev. Las Vegas, Nev. Stillwater, Okla. Fayetteville	Aller	n William	s was Arkansas'	First All-SEC performance		arning th	e honor in both 19	92 and 1994.

Fayetteville


3/31 W, 7-4

Minneapolis, Minn.

Oral Roberts

3/5 W, 11-4 Minnesota





Matt Carnes pitched for the Hogs from 1995-97. He set the school record with 301 strikeouts before Nick Schmidt broke his record in 2007.

5/21	1.07	10111	Ctarluille Miss	417	1.7.0	C	Athene Ce
5/21	L, 6-7	LSU!	Starkville, Miss.	4/7	L, 7-6	Georgia*	Athens, Ga.
5/27	L, 3-10	Stanford +	Wichita, Kan.	4/10	L, 7-8 (10)	Oral Roberts	Tulsa, Okla.
5/28	L, 10-14	Texas Tech+	Wichita, Kan.	4/13	W, 9-2	Auburn*	Fayetteville
	C Game			4/13	W, 9-6	Auburn*	Fayetteville
		vision Tournament		4/14	L, 2-4	Auburn*	Fayetteville
+ · N(	CAA Midwest	t I Regional		4/16	W, 4-2	Missouri Southern	Fayetteville
				4/19	W, 3-2	LSU*	Baton Rouge, La.
	1996	39-20; 15-15 4th SE	C West)	4/20	L, 4·11	LSU*	Baton Rouge, La.
		Norm DeBriyn		4/21	L, 4-9	LSU*	Baton Rouge, La.
Date	Result	Opponent	Location	4/24	W, 18-5	Oral Roberts	Fayetteville
2/7	W, 15·2	Missouri Southern	Fayetteville	4/26	L, 6·8	Mississippi State*	Starkville, Miss.
2/10	W, 9·6	Texas-San Antonio	San Antonio, Texas	4/27	W, 6-2	Mississippi State*	Starkville, Miss.
2/10	W, 10-7	Texas-San Antonio	San Antonio, Texas	4/28	L, 6-10	Mississippi State*	Starkville, Miss.
2/11	W, 18-1	Texas-San Antonio	San Antonio, Texas	5/1	W, 7·3	Northeastern (Okla.) St	. Fayetteville
2/13	W, 11-9	Oklahoma City	Fayetteville	5/3	W, 9·3	Alabama*	Fayetteville
2/16	W. 13-6	Northwestern St.	Natchitoches, La.	5/4	L, 3-7	Alabama*	Fayetteville
2/17	W. 14-5	Northwestern St.	Natchitoches, La.	5/5	L. 2-3	Alabama*	Fayetteville
2/18	W, 10-5	Northwestern St.	Natchitoches, La.	5/10	W. 18-4	Ole Miss*	Oxford, Miss.
2/20	W. 19-7	Oral Roberts	Fayetteville	5/11	L. 2-3	Ole Miss*	Oxford, Miss.
2/21	W, 6-0	SMS	Springfield, Mo.	5/12	W, 8-3	Ole Miss*	Oxford, Miss.
2/23		Kansas State	Fayetteville	5/15	L, 5-7	Kentucky!	Birmingham, Ala.
2/24	W, 9-5	Kansas State	Fayetteville	5/23	L, 5-6	Oklahoma State +	Lubbock, Texas
2/25	W, 11-3	Kansas State	Fayetteville	5/24	L, 5-15	Southern California+	Lubbock, Texas
2/27	W, 9-8	Oklahoma	Fayetteville		C Game		
3/1	W, 14-0	lowa State	Fayetteville		C Tournamen	+	
3/2	W, 21-5	lowa State	Fayetteville		CAA Central		
3/3	W, 12-2	lowa State	Fayetteville		JAA Oonti ui	in negional	
3/5	W, 10-5	Pittsburg State	Fayetteville		1007	(36-20; 15-14 5th SEC	West)
3/9	L, 3-9	Tennessee*	Fayetteville		1337	Norm DeBriyn	W63t/
3/9	L, 3-3 L, 3-4	Tennessee*	Fayetteville	Date	Result	Opponent	Location
3/10	Ľ, 3.4 W, 15.3	Tennessee*	Fayetteville	2/9	W, 10-6	Louisiana - Monroe	Fayetteville
3/13	W, 15-0	Wichita State	Fayetteville	2/5	W, 10-0 W, 24-1	Missouri Southern	Fayetteville
3/15	w, 5.0 L, 2.5	Vanderbilt*	,	2/11	W, 24-1 W, 26-6	lowa	Arlington, Texas
		Vanderbilt*	Fayetteville	2/14		Kansas State	Arlington, Texas
3/16	W, 6-3	Vanderbilt*	Fayetteville		L, 6-7		•
3/17	W, 16-11		Fayetteville	2/16	W, 11-1	Texas - Arlington	Arlington, Texas
3/18	L, 3-8	Kansas	Lawrence, Kan.	2/19	W, 14-6	Oklahoma City	Fayetteville
3/23	W, 16-9	Kentucky*	Lexington, Ky.	2/22	W, 8-4	Texas · San Antonio	Fayetteville
3/23	L, 5-6	Kentucky*	Lexington, Ky.	2/22	W, 13-5	Texas - San Antonio	Fayetteville
3/24	W, 7.5	Kentucky*	Lexington, Ky.	2/23	L, 2·7	Texas - San Antonio	Fayetteville
3/26	W, 8-3	Southeast Missouri S		2/28	W, 6-4	Navy	Millington, Texas
3/29	W, 8-1	South Carolina*	Fayetteville	2/28	L, 5-8	Notre Dame	Millington, Texas
3/30	W, 2·1	South Carolina*	Fayetteville	3/4	W, 22-6	Central Missouri St.	Fayetteville
3/31	L, 2-13	South Carolina*	Fayetteville	3/7	L, 3-5	Tennessee*	Knoxville, Tenn.
4/2	W, 3-2	Oral Roberts	Tulsa, Okla.	3/8	L, 10-13	Tennessee*	Knoxville, Tenn.
4/5	L, 3-7	Georgia*	Athens, Ga.	3/9	L, 12-13	Tennessee*	Knoxville, Tenn.
4/6	W, 4·3	Georgia*	Athens, Ga.	3/10	W, 21·11	lowa State	Fayetteville

3/14	W, 13-4	Vanderbilt*	Nashville, Tenn.	2/14	W, 4·1	Texas-San Antonio	San Antonio, Texas
3/15	L, 10-13 (12)	Vanderbilt*	Nashville, Tenn.	2/15	W, 10-5	Texas-San Antonio	San Antonio, Texas
3/16	W, 18-5	Vanderbilt*	Nashville, Tenn.	2/18	W, 13·4	Pittsburg State	Fayetteville
3/18	W, 8-5	Kansas	Fayetteville	2/20	W, 16·0	Eastern Illinois	Fayetteville
3/19	L, 2-8	Kansas	Fayetteville	2/21	L, 4-5	Eastern Illinois	Fayetteville
3/21	L, 5-11	Kentucky*	Fayetteville	2/22	W, 8-1	Eastern Illinois	Fayetteville
3/22	W, 9-8 (10)		Fayetteville	2/23	W, 20-2	Southwest Baptist	Fayetteville
3/23	W, 11-4	Kentucky*	Fayetteville	2/24	L, 2·4	SMS	Fayetteville
3/25	W, 5-4	Northwestern St.	Fayetteville	2 27	W, 9-0	Tulane	New Orleans, La.
3/26	W, 13-8	Northwestern St.	Fayetteville	2/28	W, 6·5 (10)	LSU	New Orleans, La.
3/28	W, 11-8	South Carolina*	Columbia, S.C.	3/1	L, 6-13	New Orleans	New Orleans, La.
3/29	L, 9-14	South Carolina*	Columbia, S.C.	3/4	W, 9-6	Oklahoma City	Fayetteville
3/30	W, 30-7	South Carolina*	Columbia, S.C.	3/6	W, 11-1	South Carolina*	Fayetteville
4/1	W, 4-3	Missouri	Fayetteville	3/8	W, 17-16	South Carolina*	Fayetteville
4/2	W, 12-8	Missouri Southern	Fayetteville	3/10	W, 9-1	Baylor	Fayetteville
4/5	W, 11·2	Georgia*	Fayetteville	3/13	W, 5-3	Vanderbilt*	Fayetteville
4/5	W, 15-6	Georgia*	Fayetteville	3/14	W, 10-4	Vanderbilt*	Fayetteville
4/6	W, 17-8	Georgia*	Fayetteville	3/15	L, 4-9	Vanderbilt*	Fayetteville
4/9	W, 8-0	Louisiana Tech	Fayetteville	3/18	W, 12·7	Kansas	Lawrence, Kan.
4/9	W, 3-2	Louisiana Tech	Fayetteville	3/20	L, 5-9	LSU*	Baton Rouge, La.
4/11	W, 14-13 (10)	Ole Miss*	Fayetteville	3/21	L, 3-6	LSU*	Baton Rouge, La.
4/12	W, 12·7	Ole Miss*	Fayetteville	3/22	L, 6-27	LSU*	Baton Rouge, La.
4/13	W, 8-6	Ole Miss*	Fayetteville	3/24	W, 4·2	Central Michigan	Fayetteville
4/15	W, 8-6	Missouri	Columbia, Mo.	3/25	W, 7·2	Central Michigan	Fayetteville
4/18	L, 4·11	Auburn*	Auburn, Ala.	3/27	W, 12·10	Ole Miss*	Oxford, Miss.
4/19	W, 9-5	Auburn*	Auburn, Ala.	3/28	W, 16-8	Ole Miss*	Oxford, Miss.
4/20	L, 3-12	Auburn*	Auburn, Ala.	3/29	L, 10-13	Ole Miss*	Oxford, Miss.
4/22	W, 11.6	Oral Roberts	Tulsa, Okla.	3/31	W, 19·8	Louisiana Tech	Fayetteville
4/23	W, 15-5	Oral Roberts	Fayetteville	4/1	L, 3-7	Oklahoma State	Tulsa, Okla.
4/25	L, 10-11	Alabama*	Tuscaloosa, Ala.	4/3	W, 11-8	Alabama*	Fayetteville
4/26	L, 2·13	Alabama*	Tuscaloosa, Ala.	4/4	L, 1-9	Alabama*	Fayetteville
4/29	L, 7-9 (10)	Wichita State	Wichita, Kan.	4/5	L, 3-5	Alabama*	Fayetteville
5/2	L, 8-13	LSU*	Fayetteville	4/7	W, 5-3	Long Beach State	Fayetteville
5/3	L, 5-11	LSU*	Fayetteville	4/8	W, 12·9	Long Beach State	Fayetteville
5/4	W, 16-1	LSU*	Fayetteville	4/10	L, 2-11	Auburn*	Fayetteville
5/9	W, 8-5	Mississippi State*	Fayetteville	4/11	L, 5-6	Auburn*	Fayetteville
5/10	L, 5-13	Mississippi State*	Fayetteville	4/12	W, 4·2	Auburn*	Fayetteville
5/11	L, 10-17	Mississippi State*	Fayetteville	4/15	W, 19-7	Oral Roberts	Fayetteville
5/14	L, 3·7	Auburn!	Columbus, Ga.	4/17	W, 11-8	Tennessee*	Knoxville, Tenn.
* - SE(	C Game			4/21	W, 11-2	Missouri Southern	Fayetteville
! · SEC	Tournament			4/22	W, 8-5	Oral Roberts	Tulsa, Okla.
				4/24	W, 17-1	Kentucky*	Lexington, Ky.
	1998 (	38-21; 13-14 5th SEC	West)	4/25	L, 5-15	Kentucky*	Lexington, Ky.
		Norm DeBriyn		4/26	L, 3-4	Kentucky*	Lexington, Ky.
Date	Result	Opponent	Location	4/28	W, 16-5	Wichita State	Fayetteville
2/11	W 24-5	Missouri Southern	Favetteville	5/1	1 6.7	Florida*	Favetteville

Florida*

Fayetteville

L, 6-7

1998 (38-21; 13-14 5th SEC West)							
	Norm DeBriyn						
Date	Result	Opponent	Location	4/28			
2/11	W, 24·5	Missouri Southern	Fayetteville	5/1			



Ryan Lundquist is Arkansas' single-season home run leader with 24 during the 1997 season.

5/2	L. 9-13	Florida*	Fayetteville	3/19	W. 11-4	LSU*	Fayetteville
5/3	W. 4-3	Florida*	Favetteville	3/20	L. 4·10	LSU*	Fayetteville
5/8	W, 14-10 (10)	Mississippi State*	Starkville, Miss.	3/21	W, 7-6	LSU*	Fayetteville
5/9	L, 3-17	Mississippi State*	Starkville, Miss.	3/23	W, 7-6	Kansas	Fayetteville
5/10	W, 8-3	Mississippi State*	Starkville, Miss.	3/24	L, 6-9	Kansas	Fayetteville
5/13	W, 8-4	LSU!	Hoover, Ala.	3/26	W, 10-6	Tennessee*	Fayetteville
5/14	W, 10-3	Mississippi State!	Hoover, Ala.	3/27	W, 7-3	Tennessee*	Fayetteville
5/16	W. 7-3	Mississippi State!	Hoover, Ala.	3/28	W. 13-12	Tennessee*	Fayetteville
5/17	L. 5.7	Auburn!	Hoover, Ala.	3/31	W. 18-2	Centenary	Fayetteville
5/21	L, 4-8	Arizona State+	Wichita, Kan.	4/2	W, 8-1	Florida*	Gainesville, Fla.
5/22	W. 3.2 (11)	Wichita State+	Wichita, Kan.	4/3	W. 6-5	Florida*	Gainesville, Fla.
5/23	L, 0-2	Georgia Tech+	Wichita, Kan.	4/4	W. 10-5	Florida*	Gainesville, Fla.
* - SE	C Game			4/6	L, 3-6	UCLA	Fayetteville
! - SEC	Tournamen	t		4/7	L, 4-5	UCLA	Fayetteville
	CAA Midwest			4/9	W, 15-2	Kentucky*	Fayetteville
				4/10	W, 10-1	Kentucky*	Fayetteville
19	99 (42-23: 2	22-8 1st SEC West; S	EC Champions)	4/11	W, 9-5	Kentucky*	Fayetteville
		Norm DeBriyn		4/14	W. 15-6	Oral Roberts	Tulsa, Okla.
Date	Result	Opponent	Location	4/16	L, 5-6	Vanderbilt*	Nashville, Tenn.
2/6	W. 7.6	Missouri Southern	Fayetteville	4/17	W. 5-2	Vanderbilt*	Nashville, Tenn.
2/12	L, 2-6	Louisiana-Lafeyette	Lafayette, La.	4/18	W, 10-7	Vanderbilt*	Nashville, Tenn.
2/13	L, 6-8	Louisiana-Monroe	Lafayette, La.	4/21	L, 5-12	Oral Roberts	Fayetteville
2/14	L, 8-10	Dallas Baptist	Lafayette, La.	4/23	L, 3-8	Alabama*	Tuscaloosa, Ala.
2/19	W, 12-2	Texas · San Antonio	Fayetteville	4/24	L, 8-15	Alabama*	Tuscaloosa, Ala.
2/20	W, 10-4	lowa State	Fayetteville	4/25	L, 8-9	Alabama*	Tuscaloosa, Ala.
2/21	W, 5-3	Texas · San Antonio	Fayetteville	4/27	L, 4-5 (14)	Wichita State	Wichita, Kan.
2/21	W, 18-7	lowa State	Fayetteville	4/30	W, 6-4	Mississippi State*	Fayetteville
2/23	W, 10-8	Oklahoma City	Fayetteville	5/1	W, 7-4	Mississippi State*	Fayetteville
2/26	W, 8-3	Eastern Illinois	Fayetteville	5/2	W, 7-5	Mississippi State*	Fayetteville
2/27	W, 17-2	Eastern Illinois	Fayetteville	5/7	W, 8-1	Ole Miss*	Fayetteville
2/28	W, 10-3	Eastern Illinois	Fayetteville	5/8	W, 9-4	Ole Miss*	Fayetteville
3/2	L, 3-9	SMS	Springfield, Mo.	5/9	W, 7-4	Ole Miss*	Fayetteville
3/5	L, 4-5 (12)	Long Beach St.	Long Beach, Calif.	5/14	W, 8-2	South Carolina*	Columbia, S.C.
3/6	W, 11-4	Long Beach State	Long Beach, Calif.	5/15	L, 6-16	South Carolina*	Columbia, S.C.
3/7	L, 0-8	Long Beach State	Long Beach, Calif.	5/16	W, 13-5	South Carolina*	Columbia, S.C.
3/12	L, 4-11	Auburn*	Auburn, Ala.	5/19	W, 6-4	Kentucky!	Hoover, Ala.
3/13	W, 20-9	Auburn*	Auburn, Ala.	5/20	L, 2·3 (11)	Auburn!	Hoover, Ala.
3/14	L, 12-13	Auburn*	Auburn, Ala.	5/21	W, 9-8	LSU!	Hoover, Ala.
3/16	W, 10-3	Louisiana Tech	Ruston, La.	5/22	W, 9-5	Auburn!	Hoover, Ala.
3/17	W, 10-8	Louisiana-Monroe	Monroe, La.	5/22	W, 9-6	Auburn!	Hoover, Ala.



Charlie Isaacson won 21 games for Arkansas from 1999-2002. He earned All-America honors following the 1999 season.



Norm DeBriyn accepting the 1999 SEC Championship trophy after his Razorbacks posted a 22-8 record in conference play for their first SEC crown.

5/23	L, 3-9	Alabama!	Hoover, Ala.	4/29	W, 12·10	Kentucky*	Fayetteville
5/28	W, 10-6	Delaware +	Fayetteville	4/30	W, 8-5	Kentucky*	Fayetteville
5/29	L, 8-9 (10)	SMS+	Fayetteville	5/2	W, 7-2	SMS	Fayetteville
5/29	L, 4·12	Clemson +	Fayetteville	5/5	L, 2-8	South Carolina*	Fayetteville
* - SE	C Game			5/6	W, 11-10	South Carolina*	Fayetteville
! • SE(	C Tourname	nt		5/7	W, 9-3	South Carolina*	Fayetteville
+ · N(	CAA Fayette	ville Regional		5/12	W, 6-1	Ole Miss*	Oxford, Miss.
				5/13	L, 5-12	Ole Miss*	Oxford, Miss.
	2000	) (24-30; 8-20 6th S	EC West)	5/14	W, 8-1	Ole Miss*	Oxford, Miss.
		Norm DeBriyn		* - SE	C Game		
Date	Result	Opponent	Location				

Date	Result	Opponent	Location	_			
2/5	W, 18-5	Missouri Southern	Fayetteville				
2/11	W, 4·3	Southeast Missouri St.	Fayetteville			Norm DeBriyn	
2/12	W, 3·1	Southeast Missouri St.	Fayetteville	Date	Result	Opponent	Location
2/13	L, 7·8	Southeast Missouri St.	Fayetteville	2/4	W, 25-6	Missouri Southern	Fayetteville
2/18	W, 1-0	Washington State	Arlington, Texas	2/9	L, 6-7	Texas-San Antonio	San Antonio, Texas
2/19	L, 5-8	Texas-Arlington	Arlington, Texas	2/10	L, 2-4	Texas-San Antonio	San Antonio, Texas
2/20	L, 2·13	Nebraska	Arlington, Texas	2/11	W, 4·1	Texas-San Antonio	San Antonio, Texas
2/22	W, 7-3	Oklahoma City	Fayetteville	2/17	W, 12-4	Long Beach State	Fayetteville
2/25	L, 8-9	Long Beach State	Fayetteville	2/18	W, 6·3	Long Beach State	Fayetteville
2/26	L, 3·16	Long Beach State	Fayetteville	2/21	W, 14-4	Oklahoma City	Fayetteville
2/27	L, 6-8	Long Beach State	Fayetteville	2/23	W, 6·2	Eastern Illinois	Fayetteville
2/29	W, 7.6 (10)	Centenary	Fayetteville	2/25	W, 10-4	Eastern Illinois	Fayetteville
3/1	W, 21·9	Centenary	Fayetteville	2/25	W, 17-4	Eastern Illinois	Fayetteville
3/4	W, 15-5	Miami (Ohio)	Fayetteville	2/27	L, 4-8	Northwestern St.	Fayetteville
3/5	W, 5·1	Miami (Ohio)	Fayetteville	3/2	L, 0-6	Minnesota	Minneapolis, Minn.
3/7	W, 7-4	St. Louis	Fayetteville	3/3	W, 6-4	San Diego State	Minneapolis, Minn.
3/8	W, 14-4	St. Louis	Fayetteville	3/4	L, 2-8	Miami	Minneapolis, Minn.
3/10	W, 10-5	Tennessee*	Knoxville, Tenn.	3/6	L, 1-4	Evansville	Fayetteville
3/11	W, 14-5	Tennessee*	Knoxville, Tenn.	3/7	W, 5·1	Evansville	Fayetteville
3/12	L, 0-14	Tennessee*	Knoxville, Tenn.	3/9	L, 5-16	South Carolina*	Columbia, S.C.
3/14	L, 4·10	Nebraska	Fayetteville	3/10	L, 4·7	South Carolina*	Columbia, S.C.
3/15	L, 3·10	Nebraska	Fayetteville	3/11	L, 3-9	South Carolina*	Columbia, S.C.
3/17	L, 6-11	Auburn*	Fayetteville	3/13	L, 0-5	Wichita State	Wichita, Kan.
3/18	L, 7·10	Auburn*	Fayetteville	3/16	W, 8-5	Georgia*	Fayetteville
3/19	L, 11-21	Auburn*	Fayetteville	3/17	W, 20-3	Georgia*	Fayetteville
3/21	W, 10·8	Oklahoma State	Stillwater, Okla.	3/18	L, 6-7	Georgia*	Fayetteville
3/22	W, 10·3	Kansas	Lawrence, Kan.	3/20	W, 2·0	Kansas State	Shreveport, La.
3/24	L, 7-8 (11)	Florida*	Fayetteville	3/20	L, 1·12	Louisiana Tech	Shreveport, La.
3/25	L, 7-8 (10)	Florida*	Fayetteville	3/21	W, 5·0	Centenary	Shreveport, La.
3/26	L, 4·7	Florida*	Fayetteville	3/23	L, 4-7	Florida*	Gainesville, Fla.
3/28	L, 1-2	Oklahoma State	Fayetteville	3/24	L, 4-8	Florida*	Gainesville, Fla.
3/31	L, 2·3	Mississippi State*	Starkville, Miss.	3/25	L, 1·4	Florida*	Gainesville, Fla.
4/7	L, 3-12	LSU*	Baton Rouge, La.	3/27	W, 6-5	Kansas	Fayetteville
4/8	L, 5-12	LSU*	Baton Rouge, La.	3/30	W, 6-5	Mississippi State*	Fayetteville
4/9	L, 11-17	LSU*	Baton Rouge, La.	3/31	L, 3-9	Mississippi State*	Fayetteville
4/11	W, 5-4	Oral Roberts	Tulsa, Okla.	4/1	L, 2·10	Mississippi State*	Fayetteville
4/14	L, 5-6	Alabama*	Fayetteville	4/3	L, 9-10	SMS	Springfield, Mo.
4/15	L, 7-8	Alabama*	Fayetteville	4/6	W, 3·2	Ole Miss*	Fayetteville
4/16	L, 8-9	Alabama*	Fayetteville	4/7	L, 6-11	Ole Miss*	Fayetteville
4/18	L, 4-8	Oral Roberts	Fayetteville	4/8	W, 10-3	Ole Miss*	Fayetteville
4/21	L, 2·10	Georgia*	Athens, Ga.	4/10	W, 5-4	Oklahoma	Norman, Okla.
4/22	L, 8-14	Georgia*	Athens, Ga.	4/13	L, 1·10	Auburn*	Auburn, Ala.
4/23	L, 5-15	Georgia*	Athens, Ga.	4/14	L, 4·11	Auburn*	Auburn, Ala.
4/25	W, 15·14	Wichita State	Wichita, Kan.	4/15	L, 5-10	Auburn*	Auburn, Ala.
4/28	L, 6·7	Kentucky*	Fayetteville	4/17	W, 4·2	Oral Roberts	Tulsa, Okla.

- Car

#### Knoxville, Tenn. 4/20 L, 7-8 Tennessee* 4/21 Knoxville, Tenn. L. 3-6 Tennessee* 4/22 Knoxville, Tenn. W, 14·1 Tennessee* 4/24 L, 5-6 Oklahoma State Tulsa, Okla. 4/27 L. 4-5 Kentucky* Lexinaton, Ky. 4/28 W, 16-11 Kentucky* Lexington, Ky. 4/29 W. 9-5 Lexinaton, Ky. Kentucky 5/1 W. 10-0 Oral Roberts Favetteville 5/4 LSU* Favetteville W. 8-1 LSU* 5/5 W. 5-4 Favetteville 5/6 W 4.3 LSII* Favetteville Tuscaloosa, Ala, 5/11 L. 6-11 Alahama* 5/12 L. 9-10 Alabama* Tuscaloosa, Ala. 5/13 L. 6-8 Alahama* Tuscaloosa, Ala. * - SEC Game 2002 (35-28: 13-14 5th SEC West) Norm DeBriyn Date Result Opponent Location 2/11 W, 13-1 Missouri Southern Fayetteville 2/12 W, 5-4 Oklahoma City Fayetteville 2/15 W. 18-1 Air Force Arlington, Texas 2/16 L, 2-3 SMS Arlington, Texas 2/17 W, 7·1 Texas · Arlington Arlington, Texas 2/22 L, 1.7 Long Beach State Long Beach, Calif. Long Beach State 2/23 L, 0-4 Long Beach, Calif. 2/24 W, 5-3 Long Beach State Long Beach, Calif. 2/27 W, 7·1 Missouri Valley Fayetteville 3/5 W, 10·1 SMS Fayetteville McNeese State 3/8 W, 5·2 Fayetteville 3/9 L, 9-14 McNeese State Fayetteville 3/10 L, 1-4 McNeese State Fayetteville 3/12 L, 1.7 Oklahoma Norman, Okla. 3/15 L, 3-10 Georgia⁴ Athens, Ga. 3/16 Athens, Ga. L. 4-8 Georgia⁴ Athens, Ga. 3/17 W, 16-12 (10) Georgia* 3/19 W, 11.10 Columbia, Mo. Missouri 3/20 W. 6-4 Saint Louis St. Louis, Mo. 3/22 Fayetteville L, 5-9 Alabama* Fayetteville 3/23 Alabama* W. 10-0 3/24 Favetteville L. 1-4 Alabama* 3/26 Favetteville W. 16-4 Centenary 3/27 W. 10-2 Favetteville Centenary 3/30 Vanderhilt Nashville Tenn 1 3.4 Springfield, Mo. 4/3 W. 7-4 SMS 4/5 W. 7-4 South Carolina Favetteville 4/6 W, 8-7 (15) South Carolina* Favetteville 4/9 W, 9-6 Oklahoma Fayetteville 4/12 L. 4-17 Mississippi State* Starkville, Miss. 4/13 W, 7.3 Mississippi State* Starkville, Miss. 4/14 L, 4-6 Mississippi State* Starkville, Miss. 4/16 W. 14.0 Oral Roberts Tulsa, Okla 4/17 W. 5-1 Pittsburg (Kan.) State Fayetteville 4/19 L, 9-14 Tennessee* Fayetteville 4/20 W, 7-6 (12) Tennessee* Fayetteville 4/21 W, 9·2 Tennessee* Fayetteville 4/23 L, 2·3 Wichita State Fayetteville 4/26 L, 0-3 150* Baton Rouge, La. 4/27 L, 0-8 LSU* Baton Rouge, La. 4/29 L, 5-13 LSU* Baton Rouge, La. Fayetteville 4/30 W, 6-3 Oral Roberts 5/1 SMS Fayetteville L, 7·10 5/3 W, 5·1 Kentucky* Fayetteville 5/4 L, 2-5 Kentucky* Fayetteville 5/5 L, 0-1 Kentucky* Fayetteville 5/10 W, 5-4 Ole Miss* Oxford, Miss. 5/11 W, 11-5 Ole Miss* Oxford, Miss. 5/12 W, 10-8 Ole Miss* Oxford, Miss. Southeast Missouri St. 5/14 Fayetteville L, 1-5 5/15 Southeast Missouri St. Fayetteville L, 4-5 5/17 W. 18-5 Auburn* Favetteville 5/18 L, 3-7 Auburn* Fayetteville 5/19 Favetteville W. 4-1 Auburn* 5/22 L. 1-10 South Carolina! Hoover, Ala. 5/23 Hoover, Ala. W. 7-3 Auburn! South Carolina! 5/24 Hoover, Ala. L. 1-4 5/31 Oklahoma + Wichita Kan W 8-5 6/1 W. 7.6 Oral Roberts + Wichita, Kan. 6/2 W. 11-6 Oral Roberts+ Wichita, Kan. 6/7 W 9.6 Clemsons Clemson, S.C. 6/8 L, 7-8 Clemson\$ Clemson, S.C. 6/9 1 4.7 Clemsons Clemson, S.C.

* · SEC Game ! · SEC Tournament

+ · NCAA Wichita Regional

\$ - NCAA Clemson Super Regional

	2003	(35-22; 14-16 6th SE	C We
		Dave Van Horn	
Date	Result	Opponent	
2/11	W, 9-5	Creighton	
2/14	W, 5·1	Eastern Illinois	
2/15	W, 17-3	Eastern Illinois	
2/21	W, 8-1	Navy	Μ
2/23	W, 10-9	Memphis	Μ
3/1		Illinois - Chicago	
3/1	W, 6-4	Illinois - Chicago	
3/2	W, 13-2	Illinois - Chicago	
3/4	W, 6·2	Western Michigan	
3/5	W, 4·3	Western Michigan	
3/7	L, 8-9	Kansas State	Ma
3/9	W, 12-4	Kansas State	
3/10	W, 4-3	Kansas State	
3/10	W, 18-5	Kansas State	
3/11	W, 2·1	Kansas	
3/14	L, 2·7	South Carolina*	(
3/16	W, 2·1	South Carolina*	(
3/16	W, 4·1	South Carolina*	
3/19	W, 14-9	Centenary	S
3/19	W, 19-7	Louisiana Tech	S
3/21	L, 3-4 (10)	Mississippi State*	
3/22	L, 3-8	Mississippi State*	
3/23	L, 1-5	Mississippi State*	
3/25	W, 5-4	SMS	
3/28	W, 9·2	Kentucky*	
3/29	W, 2-1	Kentucky*	
3/30	W, 10-9	Kentucky*	
4/1	W, 9-3	Oral Roberts	
4/4	W. 9-4	Georgia*	
4/5	W, 14-3	Georgia*	
4/6	L, 4-10	Georgia*	
4/11	L, 4-6	Vanderbilt*	
4/12	W, 17-7	Vanderbilt*	
4/13	W, 8-5	Vanderbilt*	
4/15	W, 8-2	Oral Roberts	
4/18	W, 9-7	Auburn*	
4/19	W, 11-6	Auburn*	
4/20	L, 2-5	Auburn*	
4/20	L, 2-5 L, 5-6 (10)	Wichita State	
4/22	L, 3-0 (10) L, 2-10	Alabama*	Tu
4/25	L, 2-10 L, 3-6	Alabama*	Tu
4/26 4/27	L, 3·6 L, 2·14	Alabama*	Tu
			ru
4/29 5/2 5/3 5/4	L, 2-14 W, 7-3 L, 2-5 W, 7-6 W, 6-3	Alabana Missouri Southern Ole Miss* Ole Miss* Ole Miss*	'

2002 /25 22. 14 16 6+6 656

C West)	5/9	L, 0-1 (12)	Tennessee*	К
	5/10	L, 1-8	Tennessee*	К
Location	5/11	L, 3-4 (11)	Tennessee*	К
Fayetteville	5/16	L, 3·11	LSU*	
Fayetteville	5/17	W, 6-5 (10)	LSU*	
Fayetteville	5/18	L, 2-6	LSU*	
Memphis, Tenn.	5/22	L, 4·5	LSU!	
Memphis, Tenn.	5/23	L, 7-8 (11)	Ole Miss!	
Fayetteville	5/30	L, 2-3	Lamar +	
Fayetteville	5/31	W, 10·7	Bucknell +	
Fayetteville	5/31	L, 6·7 (11)	Lamar +	
Fayetteville	* -SEC	Game		
Fayetteville	! -SEC	Tournament		
Manhattan, Kan.	+ · NC	AA Austin R	egional	
Fayetteville			-	
Fayetteville	200	)4 (45-24; 1	9-11 1st SEC We	st; SEC C
Fayetteville			Dave Van Hor	n
Fayetteville	Date	Result	Opponent	
Columbia, S.C.	2/13	W, 2·0	Louisiana Tech	
Columbia, S.C.	2/14	W, 22·2	Louisiana Tech	
Columbia, S.C.	2/15	W, 13·2	Louisiana Tech	
Shreveport, La.	2/20	W, 14·7	St. John's	
Shreveport, La.	2/21	W, 6-5	St. John's	
Fayetteville	2/22	W, 14·3	St. John's	
Fayetteville	2/24	W, 7·1	McNeese State	
Fayetteville	2/25	W, 7-2	McNeese State	
Fayetteville	2/27	L, 1·3	New Mexico	College
Lexington, Ky.	2/27	L, 5-7	Texas A&M	College
Lexington, Ky.	2/28	W, 13-3	New Mexico	College
Lexington, Ky.	2/28	W, 6-4	Texas A&M	College
Fayetteville	2/29	L, 7-9	Texas A&M	College
Fayetteville	2/29	W, 5-2	New Mexico	College
Fayetteville	3/6	L, 1-4	Texas-Pan Americ	an E
Fayetteville	3/7	L, 4·11	Texas-Pan Americ	an Ei
Fayetteville	3/12	W, 4·3	Illinois - Chicago	
Fayetteville	3/14	L, 1·9	Illinois - Chicago	
Fayetteville	3/16	W, 10-9	Centenary	
Tulsa, Okla.	3/17	W, 15-3	Centenary	
Auburn, Ala.	3/19	L, 1·11	Florida*	G
Auburn, Ala.	3/20	W, 8·2	Florida*	G
Auburn, Ala.	3/21	L, 6-7 (10)	Florida*	G
Wichita, Kan.	3/26	W, 5·3	South Carolina*	
Tuscaloosa, Ala.	3/27	W, 5-4	South Carolina*	
Tuscaloosa, Ala.	3/28	L, 2·10	South Carolina*	
Tuscaloosa, Ala.	3/30	W, 10-4	Wichita State	
Fayetteville	4/2	L, 3-6	Alabama*	
Fayetteville	4/3	W, 7·2	Alabama*	
Fayetteville	4/4	W, 11-6	Alabama*	

Favetteville

4/6

L, 5-6 (16) SMS

# **ALL - TIME RESULTS**


Knoxville, Tenn.	4/9	W, 11-8	LSU*	Baton Rouge, La
Knoxville, Tenn.	4/10	W, 11·10	LSU*	Baton Rouge, La
Knoxville, Tenn.	4/11	W, 7-5	LSU*	Baton Rouge, La
Fayetteville	4/13	L, 4-6	Oral Roberts	Fayetteville
Fayetteville	4/16	W, 6-3	Vanderbilt*	Nashville, Tenn
Fayetteville	4/17	W, 9-4	Vanderbilt*	Nashville, Tenn
Hoover, Ala.	4/18	L, 8-14	Vanderbilt*	Nashville, Tenn
Hoover, Ala.	4/20	W, 5-2	Oklahoma State	Fayetteville
Austin, Texas	4/23	W, 9-4	Kentucky*	Fayetteville
Austin, Texas	4/24	W, 5-4	Kentucky*	Fayetteville
Austin, Texas	4/25	W, 11·10	Kentucky*	Fayetteville
	4/27	W, 8-4	Oral Roberts	Tulsa, Okla
	4/30	L, 3-9	Tennessee*	Fayetteville
	5/1	W, 4·1	Tennessee*	Fayetteville
	5/2	W, 5-3	Tennessee*	Fayetteville
SEC Champions)	5/7	L, O-1	Ole Miss*	Oxford, Miss
	5/8	W, 3·1	Ole Miss*	Oxford, Miss
Location	5/9	L, 3-5	Ole Miss*	Oxford, Miss
Fayetteville	5/11	W, 13·2	Texas-Pan American	Fayetteville
Fayetteville	5/15	L, 2-3	Mississippi State*	Starkville, Miss
Fayetteville	5/16	L, 4-5	Mississippi State*	Starkville, Miss
Fayetteville	5/16	W, 4-2	Mississippi State*	Starkville, Miss
Fayetteville	5/21	W, 9-7	Auburn*	Fayetteville
Fayetteville	5/22	L, 4·7	Auburn*	Fayetteville
Fayetteville	5/23	W, 15-3	Auburn*	Fayetteville
Fayetteville	5/26	L, 6-8	Tennessee!	Hoover, Ala
llege Station, Texas	5/27	W, 4·3	Ole Miss!	Hoover, Ala
llege Station, Texas	5/28	W, 4·1	Tennessee!	Hoover, Ala
llege Station, Texas	5/29	L, 2-3	South Carolina!	Hoover, Ala
llege Station, Texas	6/4	W, 4·1	Le Moyne+	Fayetteville
llege Station, Texas	6/5	L, 1-4	Wichita State+	Fayetteville
llege Station, Texas	6/5	W, 10-7	Missouri +	Fayetteville
Edinburg, Texas	6/6	W, 11-9	Wichita State+	Fayetteville
Edinburg, Texas	6/6	W, 4-3	Wichita State+	Fayetteville
Fayetteville	6/11	W, 7-5	Florida State\$	Fayetteville
Fayetteville	6/12	W, 4·2	Florida State\$	Fayetteville
Fayetteville	6/18	L, 2-13	Texas#	Omaha, Neb
Fayetteville	6/19	L, 2-7	Arizona#	Omaha, Neb
Gainesville, Fla.		C Game		
Gainesville, Fla.		C Tournamer		
Gainesville, Fla.			ville Regional	
Fayetteville			ville Super Regional	
Fayetteville	# - Col	llege World S	Series	
Fayetteville				



Fayetteville

Fayetteville


Baum Stadium has become the crown jewel of collegiate baseball stadiums and is regularly referred to as the best collegiate stadium in the country.



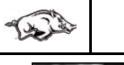
Dave Van Horn took over the Arkansas program in 2003 and boasts a 359-201 record with the Razorbacks.

	2005 (3	39-22; 13-17 T5th SE	C West)	5/7	W, 3·2 (10)	Florida*	Fayetteville
		Dave Van Horn		5/8	L, 10-11	Florida*	Fayetteville
Date	Result	Opponent	Location	5/13	W, 5-4	Alabama*	Tuscaloosa, Ala.
2/11	W, 13-3	Dallas Baptist	Dallas, Texas	5/14	L, 2-5	Alabama*	Tuscaloosa, Ala.
2/12	W, 8-1	Dallas Baptist	Arlington, Texas	5/15	W, 3-2	Alabama*	Tuscaloosa, Ala.
2/13	W, 2·1	Texas-Arlington	Arlington, Texas	5/20	L, 3-5	Ole Miss*	Fayetteville
2/13	W, 4-1 (12)	Texas-Arlington	Arlington, Texas	5/21	L, 2·10	Ole Miss*	Fayetteville
2/18	W, 5-2	Louisiana Tech	Ruston, La.	5/22	L, 1-9	Ole Miss*	Fayetteville
2/19	L, 8-10	Louisiana Tech	Ruston, La.	5/25	L, 8-9	Florida!	Hoover, Ala.
2/20	W, 9-4	Louisiana Tech	Ruston, La.	5/26	L, 4-5	Alabama!	Hoover, Ala.
2/25	W, 5-4	Minnesota	Fayetteville	6/3	W, 9-5	Miami (Ohio)+	Austin, Texas
2/26	W, 12-3	Minnesota	Fayetteville	6/4	W, 9-2	Texas+	Austin, Texas
2/27	W, 4·3	Minnesota	Fayetteville	6/5	L, 8-19	Texas +	Austin, Texas
3/3	W, 7-4	Illinois-Chicago	Fayetteville	6/6	L, 2-5	Texas+	Austin, Texas
3/5	W, 15-4	Illinois-Chicago	Fayetteville	* - SE	C Game		
3/6	W, 9-2	Illinois-Chicago	Fayetteville		C Tournamen	t	
3/8	W, 11-7	Oklahoma State	Stillwater, Okla.	+ - N	CAA Austin R	egional	
3/11	W, 17-2	Eastern Illinois	Fayetteville				
3/12	W, 12-1	Eastern Illinois	Fayetteville		2006 (	39-21; 18-12 2nd SEC	West)
3/13	W, 6-0	Eastern Illinois	Fayetteville			Dave Van Horn	
3/18	W, 9-1	South Carolina*	Columbia, S.C.	Date	Result	Opponent	Location
3/19	L, 3-12	South Carolina*	Columbia, S.C.	2/10	W, 4-1	George Mason^	Mobile, Ala
3/20	W, 5-3	South Carolina*	Columbia, S.C.	2/11	W, 3-0	Oklahoma State [^]	Mobile, Ala.
3/22	W, 10-1	Centenary	Shreveport, La.	2/12	W, 8-7	South Alabama^	Mobile, Ala
3/23	W, 14-1	Centenary	Shreveport, La.	2/17	W, 5-2	TCU%	Edinburg, Texas
3/25	L, 3-5	Mississippi State*	Fayetteville	2/18	W, 15.7	Stephen F. Austin&	Edinburg, Texas
3/26	L, 4-13	Mississippi State*	Fayetteville	2/19	W, 13-2	Texas-Pan American&	Edinburg, Texas
3 27	W, 10.5	Mississippi State*	Fayetteville	2/24	W, 10-9	Louisiana Tech	Fayetteville
¥/1	L, 1.5	Auburn*	Auburn, Ala.	2/24	W, 13-2	Louisiana Tech	Fayetteville
4/2	L, 7.8	Auburn*	Auburn, Ala.	2/25	W, 10-2	Louisiana Tech	Fayetteville
1/3	W, 8-6	Auburn*	Auburn, Ala.	2/28	L, 2-5	Washington\$	Honolulu
4/5	W, 9-3	Northern Colorado	Fayetteville	3/1	W, 12-4	Texas-Arlington\$	Honolulu
1/6	W, 7-4	Northern Colorado	Fayetteville	3/2	W, 5-1	Hawai'i\$	Honolulu
1/8	W, 6-5	Vanderbilt*	Fayetteville	3/3	₩, 5·1 ₩, 5·3	Texas-Arlington\$	Honolulu
1/9		Vanderbilt*	Fayetteville	3/4	W, 7-1	Texas-Arlington\$	Honolulu
1/10	W, 3.0	Vanderbilt*	Fayetteville	3/10	W, 6-5	Cal State Northridge	Fayetteville
1/12	W, 15-8	Oral Roberts	Tulsa, Okla.	3/11	W, 8-1	Cal State Northridge	Fayetteville
1/13	W, 14-5	SMS	Fayetteville	3/12	W, 8-6	Cal State Northridge	Fayetteville
1/15	W, 14-5 W, 4-1	Tennessee*	Knoxville, Tenn.	3/17	L, 3-6	Florida*	Gainesville, Fla
4/16	L, 2-8	Tennessee*	Knoxville, Tenn.	3/18	L, 3-0 W, 4-2	Florida*	Gainesville, Fla
1/17	L, 2-8 L, 3-4	Tennessee*	Knoxville, Tenn.	3/19	W, 4·2 L, 7·8	Florida*	Gainesville, Fla
4/19	L, 3-4 W, 9-4	SMS	Springfield, Mo.	3/21	L, 7-8 W, 10-2	Centenary	Fayetteville
4/19 1/22	w, 9:4 L, 7:10	LSU*	Fayetteville	3/21	W, 10-2 W, 8-5	Centenary	Fayetteville
+/22 1/23		LSU*	-	3/22	w, o-s L, O-2	Georgia*	
	L, 0-7		Fayetteville			•	Fayetteville
4/24	L, 0-6 W E 2	LSU*	Fayetteville	3/25	L, 7-8	Georgia*	Fayetteville
1/26	W, 5-2	Oral Roberts	Fayetteville	3/26	W, 5-4 (10)	-	Fayetteville
1/30	W, 8-5	Kentucky*	Lexington, Ky.	3/28		Wichita State	Wichita, Kan
1/30	L, 8-11	Kentucky*	Lexington, Ky.	3/31	W, 6-1	Tennessee*	Fayetteville
5/1	L, 1.7	Kentucky*	Lexington, Ky.	4/1	L, 6-11	Tennessee*	Fayetteville
5/6	W, 4·1	Florida*	Fayetteville	4/2	W,13-11	Tennessee*	Fayetteville

4/4 4/7	L, 5·10 L. 1·7	Missouri State Vanderbilt*	Fayetteville Nashville, Tenn.		2007 (	43-21; 18-12 1st SEC Dave Van Horn	; West)
4/8	W, 5-3	Vanderbilt*	Nashville, Tenn.	Date	Result	Opponent	Location
4/9	W. 4-3	Vanderbilt*	Nashville, Tenn.	2/2	W. 4.2	Louisiana Tech	Ruston, La.
4/11	L, 2-4	Missouri State	Springfield, Mo.	2/3	L, 2.9	Louisiana Tech	Ruston, La.
4/14	W, 10.9	Kentucky*	Fayetteville	2/4	W, 6-2	Louisiana Tech	Ruston, La.
4/15	W, 10-6	Kentucky*	Fayetteville	2/9	W, 13-1	Troy	Troy, Ala.
4/16	L, 5-7	Kentucky*	Favetteville	2/10	L, 8-13	Trov	Troy, Ala.
4/18	W. 2.1	Northern Colorado	Fayetteville	2/11	W, 16-2	Troy	Troy, Ala.
4/19	L, 2-4	Northern Colorado	Fayetteville	2/18	W, 8-3	Wisconsin-Milwaukee	
4/22	W. 6-2	Mississippi State*	Starkville, Miss.	2/18	W, 28-2	Wisconsin-Milwaukee	,
4/22	L, 8-9	Mississippi State*	Starkville, Miss.	2/19	W, 8-1	Wisconsin-Milwaukee	,
4/23	W, 6-4	Mississippi State*	Starkville, Miss.	2/23	W. 12-1	Illinois State	Fayetteville
4/28	L, 6-7	LSU*	Baton Rouge, La.	2/24	L, 10-12	Illinois State	Fayetteville
4/29	W, 4·2	LSU*	Baton Rouge, La.	2/25	W, 9-8 (10)	Illinois State	Fayetteville
4/30	L, 5-7	LSU*	Baton Rouge, La.	3/2	L, 4-5	Ole Miss^	, Minneapolis, Minn.
5/2	L, 4-5	Oral Roberts	Tulsa, Okla.	3/4	W, 5-1	Minnesota^	Minneapolis, Minn.
5/5	W, 4-3 (11)	Alabama*	Fayetteville	3/4	L, 5·10	Minnesota^	Minneapolis, Minn.
5/6	W, 13-6	Alabama*	Fayetteville	3/9	W, 8-7	Kansas	Fayetteville
5/7	W, 5-3	Alabama*	Fayetteville	3/10	W, 4·0	Kansas	Fayetteville
5/12	W, 12-3	Ole Miss*	Oxford, Miss.	3/11	W, 5-2	Kansas	Fayetteville
5/13	L, 3-7	Ole Miss*	Oxford, Miss.	3/13	W, 10-2	Oral Roberts	Fayetteville
5/14	L, 4-5	Ole Miss*	Oxford, Miss.	3/16	W, 10-2	Kentucky*	Lexington, Ky.
5/18	W, 6-3	Auburn*	Fayetteville	3/17	L, 5·7	Kentucky*	Lexington, Ky.
5/19	W, 10-5	Auburn*	Fayetteville	3/18	W, 14-5	Kentucky*	Lexington, Ky.
5/20	W, 11-2	Auburn*	Fayetteville	3/21	W, 16·14	Centenary	Shreveport, La.
5/24	L, 4-9	Ole Miss!	Hoover, Ala.	3/23	W, 8·7 (10)	Vanderbilt	Fayetteville
5/25	L, 3-4	Alabama!	Hoover, Ala.	3/24	L, 3-6	Vanderbilt	Fayetteville
6/2	L, 3-4 (11)	Oral Roberts +	Fayetteville	3/25	W, 8-3	Vanderbilt	Fayetteville
6/3	W, 6-2	Princeton +	Fayetteville	3/27	L, 3-5	Oral Roberts	Tulsa, Okla.
6/4	L, 5-6	Oklahoma State+	Fayetteville	3/30	W, 6-2	Tennessee*	Knoxville, Tenn.
^ - Jag	uar Invitatio	nal		3/31	W, 4·3	Tennessee*	Knoxville, Tenn.
% - Al (	Dgletree Clas	ssic		4/1	W, 11·7	Tennessee*	Knoxville, Tenn.
\$ - Raiı	nbow Baseba	all Tournament		4/3	W, 14·6	Northern Colorado	Fayetteville
* - SEC	Game			4/4	W, 9-7	Northern Colorado	Fayetteville
	Tournament			4/6	L, 9-11	Mississippi State*	Fayetteville
+ · NC	AA Fayettev	ille Regional		4/7	L, 1-2	Mississippi State*	Fayetteville
				4/8	W, 9·3	Mississippi State*	Fayetteville
				4/11	W, 2·0	Missouri State	Fayetteville



Scott Hode hit .293 with seven home runs and a team-leading 53 RBI to lead Arkansas to the College World Series in 2004.





In three years at Arkansas, Nick Schmidt went 22-8 with a 2.83 ERA. The southpaw was the No. 23 pick of the San Diego Padres in the 2007 MLB Draft, Arkansas' highest pick since Jeff King went No. 1 in 1986

4/14	W, 14·3	Florida*	Fayetteville	3/19	W, 9-4	Nebraska
4/14	W, 7·1	Florida*	Fayetteville	3/21	L, 7-8 (11)	LSU*
4/15	W, 10-7	Florida*	Fayetteville	3/22	W, 14-13 (10)	LSU*
4/18	W, 16-2	Missouri State	Springfield, Mo.	3/23	L, 2·4	LSU*
4/20	L, 1·6	Georgia*	Athens, Ga.	3/25	W, 9·0	Centenary
4/21	W, 7-6 (10)		Athens, Ga.	3/26	L, 1-5	Centenary
4/22	W, 9-3	Georgia*	Athens, Ga.	3/29	L, 5-6 (12)	Vanderbilt
4/25	W, 10-2	Wichita State	Fayetteville	3/30	L, 2-6	Vanderbil
4/27	W, 12·1	Auburn*	Auburn, Ala.	4/1	W, 7.6 (10)	
4/28	L, 9-11	Auburn*	Auburn, Ala.	4/4	L, 2·5	Auburn*
4/29	W, 8-1	Auburn*	Auburn, Ala.	4/5	W, 5-4	Auburn*
5/4	L, 5-6	LSU*	Fayetteville	4/6	L, 10-12 (10)	
5/5	W, 5-0	LSU*	Fayetteville	4/8	L, 4·9	Oral Robe
5/6	L, 3-5	LSU*	Fayetteville	4/11	W, 2-1	Florida*
5/11	L, 0.10	Alabama*	Tuscaloosa, Ala.	4/12	L, 1-6	Florida*
5/12	W, 12-5	Alabama*	Tuscaloosa, Ala.	4/13	W, 10-4	Florida*
5/13	L, 5-9	Alabama*	Tuscaloosa, Ala.	4/15	L, 2-12	Oral Robe
5/17	L, 4-5	Ole Miss*	Fayetteville	4/16	W, 9-1	Alcorn St
5/18	W, 4-3 (10)		Fayetteville	4/18	W, 5-4	Tennesse
5/19	L, 0-5	Ole Miss*	Fayetteville	4/19	W, 5-4 (10)	
5/23	W, 6-0	Alabama!	Hoover, Ala.	4/20	L, 6-7 (10)	Tennesse
5/24	W, 6-0	South Carolina!	Hoover, Ala.	4/22	W. 9-2	Northern
5/26	W, 3-2	South Carolina!	Hoover, Ala.	4/23	W, 9-1	Northern
5/27	L, 4.7	Vanderbilt!	Hoover, Ala.	4/25	L, 4-12	Ole Miss*
6/1	W, 9-0	Albany+	Fayetteville	4/26	W, 13-11 (10)	
6/2	L, 3-14	Oklahoma State+	Fayetteville	4/27	W, 12-4	Ole Miss*
6/3	W, 6-0	Creighton +	Fayetteville	4/30	W, 14-6	Missouri
6/3	L, 6-7	Oklahoma State+	Fayetteville	5/2	L, 7-11	Alabama*
	iry Queen Cla		Tuyottovino	5/3	L, 6-11	Alabama*
	C Game	3310		5/4	W, 5-4	Alabama*
	Tournament			5/9	W, 12-11	South Ca
	AA Fayettev			5/10	W, 6-3	South Ca
1.110	AATayettev	ille riegional		5/11	W, 4-2	South Ca
	2000	34-24; 14-15 4th	SEC Wast)	5/12	W, 4-2 W, 12-3	Mississip
	2000 (	Dave Van Hor		5/12	W, 12-5 L, 5-6	Mississip
Date	Result	Opponent	Location	5/16	L, 5-6	Mississip
2/22	W,9-4	Wright State	Fayetteville	5/17	W, 15-10	Mississip
2/22	W, 5-4	Wright State	Fayetteville	5/19	W, 13-10 W, 12-6	Western I
2/23	W, 7-3	Wright State	Fayetteville	5/30	L, 3-4	Pepperdin
2/27	W, 2-1	Kansas	Fayetteville	5/31	L, J-4 L, 1-5	Stanford-
2/29	W, 2-1 W, 9-8	Louisiana Tech [^]	College Station, Texas		minos Pizza C	
3/1	W, 5-0 L, 7-15	Texas A&M^	College Station, Texas		C Game	103316
3/2	W, 8-6	Ohio State [^]	College Station, Texas		CAA Stanford	Pagional
3/5	W, 3.0 W, 13.1	South Dakota Sta	-	+ · NU	AA Staillolu	пеуюпа
3/5	W, 13-1 W, 20-4	South Dakota Sta	,		2000/	41-24; 14
		South Dakota Sta Siena			2009 (	
3/7	W, 14-5	Siena	Fayetteville	D-4-	Decula	Dave \
3/8	W, 17-2		Fayetteville	Date	Result	Opponent
3/9	W, 10-4	Siena	Fayetteville	2/20	W, 4-2	Washingt
3/11	L, 5-6	Arizona State	Tempe, Ariz.	2/20	W, 7-5 (10)	•
3/12	L, 4-7	Arizona State	Tempe, Ariz.	2/22	W, 4·3	Washingt
3/14	W, 5-1	Georgia*	Fayetteville	2/24	L, 3-9	Kansas
3/15	L, 11-15	Georgia*	Fayetteville	2/25	W, 9-8 (10)	
3/16	L, 2·13	Georgia*	Fayetteville	2/27	W, 8-7 (10)	
3/18	L, 1-6	Nebraska	Lincoln, Neb.	3/3	W, 7-3	Valparais

86.		
	Nebraska	Lincoln, Neb.
1)	LSU*	Baton Rouge, La.
(10)	LSU*	Baton Rouge, La.
	LSU*	Baton Rouge, La.
	Centenary	Fayetteville
	Centenary	Fayetteville
2)	Vanderbilt*	Nashville, Tenn.
	Vanderbilt*	Nashville, Tenn.
10)	Missouri State	Springfield, Mo.
	Auburn*	Fayetteville
	Auburn*	Fayetteville
10)	Auburn*	Fayetteville
	Oral Roberts	Fayetteville
	Florida*	Gainesville, Fla.
	Florida*	Gainesville, Fla.
	Florida*	Gainesville, Fla.
	Oral Roberts	Tulsa, Okla.
	Alcorn State	Fayetteville
	Tennessee*	Fayetteville
10)	Tennessee*	Fayetteville
0)	Tennessee*	Fayetteville
	Northern Colorado	Fayetteville
	Northern Colorado	Fayetteville
	Ole Miss*	Oxford, Miss.
(10)	Ole Miss*	Oxford, Miss.
	Ole Miss*	Oxford, Miss.
	Missouri State	Fayetteville
	Alabama*	Fayetteville
	Alabama*	Fayetteville
	Alabama*	Fayetteville
1	South Carolina*	Fayetteville
	South Carolina*	Fayetteville
	South Carolina*	Fayetteville
	Mississippi Valley State	Fayetteville
	Mississippi State*	Starkville, Miss.
	Mississippi State*	Starkville, Miss.
0	Mississippi State*	Starkville, Miss.
	Western Illinois	Fayetteville
	Pepperdine +	Palo Alto, Calif.
	Stanford+	Palo Alto, Calif.
za C	lassic	

## 9 (41-24; 14-15 4th SEC West)


#### Dave Van Horn

Date	Result	Opponent	Location
2/20	W, 4·2	Washington St.	Fayetteville
2/20	W, 7-5 (10)	Washington St.	Fayetteville
2/22	W, 4-3	Washington St.	Fayetteville
2/24	L, 3-9	Kansas	Fayetteville
2/25	W, 9-8 (10)	Kansas	Fayetteville
2/27	W, 8·7 (10)	Western Illinois	Fayetteville
3/3	W, 7·3	Valparaiso	Fayetteville

3/6	W, 5-4 (10)	California
3/7	L, 6-12	California
3/8	W, 13-3	California
3/10	L, 3-8	Centenary
3/13	W, 11-4	Florida*
3/14	W, 8-4	Florida*
3/15	W, 4·2	Florida*
3/17	W, 7·3	Nebraska
3/18	L, 4·7	Nebraska
3/20	W, 3·2	Auburn*
3/21	W, 10-6	Auburn*
3/22	W, 12-6	Auburn*
3/25	W, 10-0	Missouri St.

W. 20-9	Mississippi State*	Fayetteville					
W. 5-1		Favetteville					
		Fayetteville					
	Missouri St.	Springfield, Mo.					
	South Carolina*	Columbia, S.C.					
	South Carolina*	Columbia, S.C.					
, -		Columbia, S.C.					
	Arizona St.	Fayetteville					
	Arizona St.	Fayetteville					
L, 0-9	Vanderbilt*	Fayetteville					
L. 6-13	Vanderbilt*	Fayetteville					
	LaMonroe	Fayetteville					
	La.·Monroe	Fayetteville					
		Athens, Ga.					
		Athens, Ga.					
		Athens, Ga.					
	-	Tulsa, Okla.					
		Knoxville, Tenn.					
		Knoxville, Tenn.					
		Knoxville, Tenn.					
	Oklahoma	Favetteville					
	LSU*	Fayetteville					
	LSU*	Fayetteville					
	LSU*	Fayetteville					
	Alabama*	Tuscaloosa, Ala.					
L, 6-8	Alabama*	Tuscaloosa, Ala.					
L, 5-6	Alabama*	Tuscaloosa, Ala.					
W, 3-2	Oral Roberts	Fayetteville					
L, 5-7	Ole Miss*	Fayetteville					
L, 3-9	Ole Miss*	Fayetteville					
L, 3-16	Ole Miss*	Fayetteville					
W, 8-5	Florida!	Hoover, Ala.					
L, 1-2 (10)	Georgia!	Hoover, Ala.					
W, 10.7	Florida!	Hoover, Ala.					
L, 1·11 (7)	Vanderbilt!	Hoover, Ala.					
W, 10·3	Washington St.+	Norman, Okla.					
W, 17·6	Oklahoma +	Norman, Okla.					
W, 11-0	Oklahoma +	Norman, Okla.					
W, 7·2	Florida St.\$	Tallahassee, Fla.					
W, 9-8	Florida St.\$	Tallahassee, Fla.					
W, 10-6	Cal St. Fullerton%	Omaha, Neb.					
L, 1-9	LSU%	Omaha, Neb.					
W, 4-3 (12)	Virginia%	Omaha, Neb.					
L, 5-14	LSU%	Omaha, Neb.					
* - SEC Game							
Tournament							
AA Norman I	Regional						
\$ - NCAA Tallahassee Super Regional							
	L, 4-12 W, 6-4 W, 6-4 W, 7-4 W, 7-4 W, 7-4 W, 7-4 W, 7-4 U, 7-3 W, 8-7 L, 0-9 L, 6-13 L, 2-3 U, 10-9 U, 10-9 U	W. 5-1         Mississippi State*           L, 4-12         Mississippi State*           W, 2-0         South Carolina*           L, 1-9         South Carolina*           W, 7-4         South Carolina*           W, 7-3         Arizona St.           W, 8-7         Arizona St.           U, 0-9         Vanderbilt*           L, 2-3         La. Monroe           W, 3-4         Georgia*           W, 2-0         Georgia*           W, 9-6         Oral Roberts           W, 9-7         Tennessee*           L, 4-5         Tennessee*           W, 9-7         Intensese*           W, 9-7         Intensese*           W, 9-7         Intensese*           W, 11-4         LSU*           L, 0-5         LSU*           L, 1-2         Alabama*           W, 3-2         Oral Roberts           L, 5-6         Alabama*           W, 3-2         Oral Roberts           L, 5-7         Det Miss*					





Fayetteville

Fayetteville

Fayetteville

Fayetteville

. Fayetteville

Fayetteville

Auburn, Ala.

Auburn, Ala.

Auburn, Ala.

Fayetteville

Shreveport, La. Fayetteville Fayetteville

Jess Todd was an integral part of Arkansas' stellar pitching staff in 2007. He was one of three pitchers to be drafted in the first two rounds of the MLB Draft.

Auburn, Ala. Auburn, Ala.



In the first No. 1 vs. No. 1 matchup in Baum Stadium history, the Razorbacks swept a two-game midweek series against Arizona State in 2009.

	2010	(43-21; 18-12 2nd SEC	West)	4/7	W, 32-8	Saint Louis	Fayetteville	6/5	W, 6-4	Washington State+	Fayetteville	3/19	L, 5-9	Auburn*
		Dave Van Horn		4/9	W, 8-3	Mississippi State*	Starkville, Miss.	6/6	L, 7·10	Washington State+	Fayetteville	3/20	L, 7-8	Auburn*
Date	Result	Opponent	Location	4/10	W, 8-5	Mississippi State*	Starkville, Miss.	6/7	W, 7·2	Washington State+	Fayetteville	3/22	W, 7·2	Memphis%
2/19	W, 10-2	Ball State	Fayetteville	4/11	W, 13-3	Mississippi State*	Starkville, Miss.	6/12	L, 6·7 (12)	Arizona State\$	Tempe, Ariz.	3/23	W, 7·3	Memphis
2/20	L, 2·5	Ball State	Fayetteville	4/13	W, 4·3 (11)	New Mexico	Fayetteville	6/13	L, 5·7 (12)	Arizona State\$	Tempe, Ariz.	3/25	W, 2·1	Vanderbilt*
2/21	W, 9·3	Ball State	Fayetteville	4/14	W, 5-4	New Mexico	Fayetteville	* - SE	C Game			3/26	L, 1-4	Vanderbilt*
2/26	W, 10-1	Troy	Fayetteville	4/16	W, 10·2	Georgia*	Fayetteville	% - Ga	ame played at	Dickey-Stephens Park		3/27	L, 1·2	Vanderbilt*
2/27	W, 10-8	Troy	Fayetteville	4/17	W, 10·2	Georgia*	Fayetteville	! - SE(	C Tournamen	t		4/1	L, 3-5	Alabama*
2/28	W, 7·6	Troy	Fayetteville	4/18	W, 13-5	Georgia*	Fayetteville	+ · N(	CAA Fayettev	ille Regional		4/2	L, 3-5	Alabama*
3/2	W, 15·3	Kansas	Fayetteville	4/20	W, 9-5	Oral Roberts	Fayetteville	\$ - NC	AA Tempe S	uper Regional		4/3	W, 4·3	Alabama*
3/5	W, 7·3	California	Berkeley, Calif.	4/23	W, 8-3	Florida*	Gainesville, Fla.					4/6	W, 6-5	Texas State
3/6	W, 9-5	California	Berkeley, Calif.	4/24	L, 2·8	Florida*	Gainesville, Fla.	2011 (40-22; 15-15 1st SEC West)			4/8	W, 2·0	LSU*	
3/7	L, 0-6	California	Berkeley, Calif.	4/25	L, 1-2	Florida*	Gainesville, Fla.			Dave Van Horn		4/9	W, 4·3	LSU*
3/9	L, 2·3	South Dakota State	Fayetteville	4/28	W, 5-4	Missouri State	Fayetteville	Date	Result	Opponent	Location	4/10	W, 5·4	LSU*
3/10	W, 21-2	South Dakota State	Fayetteville	4/30	W, 9-4	Auburn*	Fayetteville	2/18	W, 5-0	Delaware State	Fayetteville	4/12	W, 2·1	Missouri State
3/12	W, 14-6	Wisconsin-Milwaukee	Fayetteville	5/1	L, 7·8	Auburn*	Fayetteville	2/19	W, 9·2	Delaware State	Fayetteville	4/15	W, 6-5	Mississippi State*
3/13	W, 7·0	Wisconsin-Milwaukee	Fayetteville	5/2	L, 2·13	Auburn*	Fayetteville	2/20	W, 10-0	Delaware State	Fayetteville	4/16	W, 6-1	Mississippi State*
3/14	W, 3-2 (10)	Wisconsin-Milwaukee	Fayetteville	5/7	W, 11-4	Ole Miss*	Oxford, Miss.	2/25	W, 3-2	Utah	Fayetteville	4/17	L, 3·5	Mississippi State*
3/19	W, 6-3	LSU*	Baton Rouge, La.	5/8	L, 2·3	Ole Miss*	Oxford, Miss.	2/26	W, 5-4	Utah	Fayetteville	4/19	W, 6-5	Oral Roberts
3/20	L, 7-8	LSU*	Baton Rouge, La.	5/9	W, 7·0	Ole Miss*	Oxford, Miss.	2/27	W, 10-1	Utah	Fayetteville	4/23	L, 2·3	Kentucky*
3/21	L, 1.5	LSU*	Baton Rouge, La.	5/11	W, 5-4 (10)	Louisiana Tech%	North Little Rock	3/1	L, 6-8	McNeese State	Fayetteville	4/23	L, 1·3	Kentucky*
3/23	W, 3·2	McNeese State	Lake Charles, La.	5/14	L, 2·3	South Carolina*	Fayetteville	3/2	W, 8-3	McNeese State	Fayetteville	4/24	W, 5·1 (6)	Kentucky*
3/24	W, 7·6	McNeese State	Lake Charles, La.	5/15	L, 0-5	South Carolina*	Fayetteville	3/4	W, 15-6	Wisconsin-Milwaukee	Fayetteville	4/29	W, 10·4	Georgia*
3/26	W, 9-8	Alabama*	Fayetteville	5/16	L, 3-5	South Carolina*	Fayetteville	3/5	W, 13-9	Wisconsin-Milwaukee	Fayetteville	4/30	L, 0·3	Georgia*
3/27	W, 4·3	Alabama*	Fayetteville	5/18	L, 2-5	Oklahoma	Norman, Okla.	3/6	W, 7·3	Wisconsin-Milwaukee	Fayetteville	5/1	L, 5-6	Georgia*
3/28	W, 10-5	Alabama*	Fayetteville	5/20	L, 3·4	Vanderbilt*	Nashville, Tenn.	3/10	W, 12-4	San Diego State	San Diego, Calif.	5/3	W, 10·0	SE Missouri State
3/30	W, 18-2	Centenary	Fayetteville	5/21	W, 4·3	Vanderbilt*	Nashville, Tenn.	3/11	W, 11-6	San Diego State	San Diego, Calif.	5/4	L, 5·6	SE Missouri State
3/31	W, 9-4	Centenary	Fayetteville	5/22	W, 7-5	Vanderbilt*	Nashville, Tenn.	3/12	L, 2·3	San Diego State	San Diego, Calif.	5/5	W, 4·3	Florida*
4/2	L, 8-12	Kentucky*	Fayetteville	5/26	L, 0·2	Vanderbilt!	Hoover, Ala.	3/13	W, 5-2	San Diego State	San Diego, Calif.	5/6	W, 5·3	Florida*
4/3	W, 10·1	Kentucky*	Fayetteville	5/27	L, 4-5	Florida!	Hoover, Ala.	3/15	W, 4·2	Kansas	Fayetteville	5/7	L, 3·5	Florida*
4/4	W, 17·16	Kentucky*	Fayetteville	6/4	W, 19·7	Grambling State +	Fayetteville	3/18	W, 6-5 (11)	Auburn*	Auburn, Ala.	5/13	W, 6-2	South Carolina*
												5/14	L, 5·6	South Carolina*
1.1	1 April	1			2	N See		1 b 1	de-1	CONTRACTOR OF		5/15	L, 1·7	South Carolina*
	Contraction of the		A DECK MARKED IN COLUMN	100		CONTRACTOR OF THE R. O. L.	AND A DESCRIPTION OF A	TAXABLE IN CO.	The second se	ADD AND A DESCRIPTION OF	And in case of the local division of the loc			



Arkansas advanced to the College World Series for the sixth time in program history with a two-game sweep of Florida State in the 2009 Tallahasssee Super Regional.

Auburn	Auburn, Ala.
Memphis%	North Little Rock
Memphis	Memphis, Tenn.
Vanderbilt*	Fayetteville
Vanderbilt*	Fayetteville
Vanderbilt*	Fayetteville
Alabama*	Tuscaloosa, Ala.
Alabama*	Tuscaloosa, Ala.
Alabama*	Tuscaloosa, Ala.
Texas State	Fayetteville
LSU*	Fayetteville
LSU*	Fayetteville
LSU*	Fayetteville
Missouri State	Springfield, Mo.
Mississippi State*	Fayetteville
Mississippi State*	Fayetteville
Mississippi State*	Fayetteville
Oral Roberts	Tulsa, Okla.
Kentucky*	Lexington, Ky.
Kentucky*	Lexington, Ky.
Kentucky*	Lexington, Ky.
Georgia*	Athens, Ga.
Georgia*	Athens, Ga.
Georgia*	Athens, Ga.
SE Missouri State	Fayetteville
SE Missouri State	Fayetteville
Florida*	Fayetteville
Florida*	Fayetteville
Florida*	Fayetteville
South Carolina*	Columbia, S.C.
South Carolina*	Columbia, S.C.
South Carolina*	Columbia, S.C.
UT Martin	Fayetteville
Ole Miss*	Fayetteville
Ole Miss*	Fayetteville
Ole Miss*	Fayetteville
Alabama!	Hoover, Ala.
Mississippi State!	Hoover, Ala.
Alabama!	Hoover, Ala.
Vanderbilt!	Hoover, Ala.
Charlotte +	Tempe, Ariz.
New Mexico+	Tempe, Ariz.
Charlotte +	Tempe, Ariz.
Arizona State+	Tempe, Ariz.
Diekov Stanbone Park	

% - Game played at Dickey-Stephens Park

! · SEC Tournament

W, 11-3

5/17 W, 6-2

5/21 W, 5-3 5/25 L, 4-7

5/26 W, 7-2

5/27 W.4-1

6/4 W, 3-0

6/5

6/5 L. 4-13

5/19 L, 1·2

5/28 L, 2-3 6/3 L, 2-3

* · SEC Game

5/21 W, 2·0

+ · NCAA Tempe Regional



Founded in 1871, the University of Arkansas is the flagship institution of the University of Arkansas System. Located in Fayetteville in Arkansas' northwest corner, the U of A is the state's foremost partner and resource for education and economic development.

The U of A offers 213 baccalaureate, master's, doctoral, professional and specialist degree programs. In keeping with its status as Arkansas' land-grant university, the U of A has a 140-year-old mandate to educate, to conduct basic and applied research, and to extend knowledge and resources to the people of Arkansas and beyond through public engagement and service. The Carnegie Foundation for the Advancement of Teaching recently classified the U of A as a national research university with a very high level of research activity, based on the number of doctoral degrees awarded, research grants received, and other factors. The U of A is the only Arkansas institution with such a ranking, and is among just 108 institutions in the United States (out of 4,633) to have received that classification.

The U of A has enormous influence over Arkansans' social, cultural, and recreational life, especially the widespread passion for the university's

## **IMPORTANT LINKS FOR FUTURE RAZORBACKS**

-ArkansasRazorbacks.com -- the official site of the Razorback Athletic Department

-http://www.uark.edu -- the official site of the University of Arkansas

-http://admissions.uark.edu - the official site of the Arkansas Admissions Office

-http://finaid.uark.edu - the official site of the Arkansas Financial Aid Office

-http://www.uark.edu/home/visitor.php - welcome visitors

-http://www.uark.edu/home/11374.php - about Fayetteville /Northwest Arkansas

-http://parking.uark.edu/ - where to park

-http://www.uark.edu/ua/bookstor/ - the bookstore

-http://www.arkansasalumni.org/traditions/index.php - Arkansas traditions

-http://www.uark.edu/home/11028.php - campus life

-http://newswire.uark.edu/ - today's news on campus

athletics teams, the Arkansas Razorbacks. The U of A's location in northwest Arkansas is viewed as one of the university's strongest attributes. Fayetteville is widely recognized as one of the best college communities in the U.S. The city's Dickson Street district abuts the U of A campus and features scores of restaurants, shops, and entertainment venues. Northwest Arkansas is a vibrant economic region with a national reputation for its high quality of life.


Three of the U.S.'s largest corporations have their world headquarters in the region: Tyson Foods, J.B. Hunt Transportation, and the world's largest retailer, Walmart Corp. Because of their presence, many other corporations have established primary or secondary headquarters in Northwest Arkansas. Their close proximity to the U of A campus, along with their executives' and employees' active involvement in university life, offers students and faculty exceptional opportunities for research partnerships, internships, and post-graduation employment.

## OLD MAIN

One of the original buildings on Arkansas' campus, Old Main symbolizes the strong connection to the past and the focus upon the future which come together in the present at the University of Arkansas. Completed in 1875, Old Main stood the test of time until the mid-1980s when age and modern building codes threatened to send it to the wrecking ball as had happened to its sister building at the University of Illinois. A major fund-raising campaign by alumni totally renovated Old Main. Reopening in 1992, the building maintains the feel of a Victorian-era building with high ceilings and elaborate wooden trim. Just below the surface of the period hardwood floors, Old Main is hard-wired to the internet and built to last well into its second century.

Even with renovation, Old Main remained unfinished until 2005. One of the gifts during the Campaign for the Twenty-First Century specified the installation of a clock, originally planned for the blank faces of the south tower.

As mentioned, Old Main was built from shared plans with its counterpart on the Illinois campus, with one important difference. The north tower of Arkansas' Old Main is taller than the south tower. Legend says this was symbolic of the Civil War as the lead engineer was a northern veteran.



The U of A boasts one of the most unique features and traditions found on any college or university campus: Senior Walk, a nearly three-mile stretch of concrete sidewalks criss-crossing campus into which the names of every U of A graduate is engraved. More than 140,000 names currently appear, grouped alphabetically by year of graduation. Senior Walk epitomizes the university's emphasis on "putting students first," a philosophy captured in its tag line, "the YOU of A."

The U of A features distinctive architecture, including its signature building, Old Main, finished in 1875. As the original administrative facility, the iconic building now houses the J. William Fulbright College of Arts and Sciences. The college is named in honor of former U of A President (and, later, U.S. Senator) J. William Fulbright, who helped create the prestigious international scholarship and fellowship programs that bear his name. The U of A's distinctive Fulbright Peace Fountain, designed by architect Fay Jones, recognizes its namesake's role in promoting peaceful resolution of world conflicts.

Academically, the U of A is organized into ten schools and colleges: the Dale Bumpers College of Agricultural, Food and Life Sciences; the College of Education and Health Professions; the College of Engineering; the J. William Fulbright College of Arts and Sciences; and the Sam M. Walton College of Business. The university also features the Fay Jones School of Architecture, the Graduate School, the Honors College, the School of Law and the Global Campus, which provides academic outreach and programs to more than 15,000 learners a year.

The U of A's total annual operating budget for FY2011 is \$528 million. Tuition and fee revenues make up the largest source of revenues, followed by an annual state appropriation. Almost 77 percent of all full-time undergraduate students receive some form of financial aid. U of A

## **COLLEGES AND SCHOOLS**

Honors College - http://honorscollege.uark.edu/

- Dale Bumpers College of Agricultural, Food and Life Sciences - http://bumperscollege.uark.edu/
- Fay Jones School of Architecture http://architecture.uark.edu/
- J. William Fulbright College of Arts and Sciences http://fulbright.uark.edu/
- Sam M. Walton College of Business http://waltoncollege.uark.edu/
- College of Education and Health Professions http://coehp.uark.edu/

College of Engineering - http://www.engr.uark.edu/home/

Global Campus - http://globalcampus.uark.edu/

Graduate School - http://grad.uark.edu/

School of Law - http://law.uark.edu/

undergraduate tuition rates were ranked 38th lowest in the nation among land-grant universities, in keeping with the university's emphasis on keeping itself accessible and affordable.

In September 2010, the U of A enrolled a record 21,406 students. The student body consisted of students from all 50 states and more than 100 countries. More than 300 student organizations also exist on campus. There are plenty of things to do on- and off-campus. The HPER Center, the university's state-of-the-art recreational facility, offers a great place to climb, swim, run, lift weights, do aerobics and yoga, or play basketball. Cultural and recreational options include attending lectures, readings, and theatrical performances, shopping opportunities, and listening to live music on nearby Dickson Street.

In 2009, University Chancellor G. David Gearhart presented a long-range strategic plan that was formally endorsed by the elected leaders of the faculty, staff, and student body. The plan emphasizes a commitment to "students first," and outlines goals and strategies to ensure that all students receive the resources and support they need to achieve their academic goals. The plan also emphasizes the U of A's commitment to transparency and accountability to the people of Arkansas in its operation.

More information about the U of A may be found at www.uark.edu.

## SENIOR WALK

The University of Arkansas is proud to be the last university in the nation maintaining what once was a common tradition of etching its graduates' names into the campus sidewalks. The 100,000th graduate's name went down in cement during the 1990s. The names on Senior Walk stretch over three miles of campus sidewalks.

The story of Senior Walk is a perfect example of how the University of Arkansas brings its commitment to the past together with innovations for the future. When the costs involved in hand-etching names into concrete forced numerous other universities to give up, the University of Arkansas turned to its physical plant and engineering school grads to create a one-of-a-kind computerized sandblasting machine -- the SandHog. Each summer, the SandHog roars across the front lawn of Old Main, etching the names of graduates into sidewalks.



## CHANCELLOR DR. G. DAVID GEARHART

Dr. G. David Gearhart became the chancellor of the University of Arkansas on July 1, 2008, following 10 years of service to the university as vice chancellor for university advancement. Previously he was senior vice president of Penn State University, during which time he was named a Fulbright Scholar, studying at Oxford University in Oxford, England.

His Bachelor of Arts degree is from Westminster College in Missouri. Both his law degree and his doctor of education degree are from the University of Arkansas. He is a native of Fayetteville.

Prior to being appointed chancellor, Dr. Gearhart oversaw the Campaign for the Twenty-First Century, the most successful capital campaign in Arkansas

history, which raised more than \$1 billion for academic programs.

As chancellor, Dr. Gearhart instituted the first tuition freeze in 24 years and implemented a \$220 million campus building renovation and refurbishment plan, as well as a campus-wide energy savings plan. He has also undertaken a renewed emphasis on the arts on campus, including the establishment of the "All Steinway Campus."

Dr. Gearhart has additionally implemented a major cost savings program that has already resulted in over \$29.4 million in cost reduction and savings to the flagship campus. Campus enrollment has also grown by nearly 4,000 students in the past three years to almost 22,000 students. At the same time, diversity in the student body has increased significantly.

He and his wife of more than 35 years, Jane, have two children and two grandchildren.

## FACULTY ATHLETIC REPRESENTATIVE DR. SHARON HUNT

Chancellor G. David Gearhart appointed Dr. Sharon Hunt to be the faculty athletics representative (FAR) for the University of Arkansas in August 2010.

Dr. Hunt is the first woman and non-lawyer to hold the post. Dr. Hunt has been on the University of Arkansas faculty for 21 years and has served as head of the recently renamed Department of Health, Human Performance and Recreation in the College of Education and Health Professions for that entire time except for the 2000-01 academic year, when she served as interim dean of the college. On June 30, 2011, Dr. Hunt stepped down as Department Head and returned to the faculty at the rank of Professor giving her more time to devote to the FAR position.

A high school athlete, Hunt's involvement with collegiate athletics dates back to her own college days at the University of Arkansas when she played extramural sports with the women's basketball and tennis teams prior to the enactment of Title IX.

After receiving her bachelor's and master's degrees in physical education from the university, she went on to earn a doctor of education degree from the University of Georgia, where she taught a variety of sportactivity courses as a graduate assistant. Upon the completion of her doctoral degree, she joined the faculty of the University of Kentucky for 13 years, where she taught both undergraduate and graduate courses and served as the graduate coordinator for the Department of Health, Physical Education and Recreation. In 1990, she and her family returned to Fayetteville.

The FAR's responsibilities lie in three broad areas: academic integrity within the athletics program, student-athlete well-being, and institutional control of the athletics program. Dr. Hunt is involved in the student-athlete advisory council on campus and chairs the Academic Credential Review Committee and Athletic's Academic Integrity Committee, and serves as an ex-officio member of the Faculty Athletics Committee. In addition, she travels to represent the University of Arkansas at various SEC and NCAA meetings.

Dr. Hunt was instrumental in establishing the graduate athletic training education program in the College of Education and Health Professions, and she has worked closely with athletics on that program. The athletics department provides support to students in the athletic training education program in the form of a stipend, books and travel to the Arkansas Athletic Trainers' Association annual meeting. Two endowed scholarships for athletic training students in honor of longtime Razorback trainers Dean Weber and the late Bill Ferrell were established through the athletics department.

Dr. Hunt has been married to David Hunt since 1973, and they have an adult son and daughter as well as a grandson.







## **VICE CHANCELLOR FOR INTERCOLLEGIATE ATHLETICS & DIRECTOR OF ATHLETICS JEFF LONG**

Entering his fourth full year as Vice Chancellor and Director of Athletics, Jeff Long has guided the University of Arkansas' Department of Intercollegiate Athletics through a period of unprecedented transition while revitalizing a tradition-rich athletics program encompassing 19 sports and more than 460 student-athletes.

Long leads a comprehensive athletics program uniformly committed to the development of student-athletes academically, athletically and socially. A part of Chancellor G. David Gearhart's Executive Committee, Long is helping to chart the course for the future of higher education at the University of Arkansas while integrating Razorback Athletics into the campus community. In each of the past two years, Razorback Athletics has made a \$1 million gift to support the university's academic mission bringing the department's support of the greater university community to nearly \$4 million.

In Long's tenure, Arkansas has captured eight conference championships and advanced to 53 post-season competitions, including the school's first Bowl Championship Series appearance in football, while drawing more than a million fans annually to campus to cheer on the Razorbacks. In 2010-11, Arkansas finished in the top 25 of the NACDA Sports Directors Cup for the third time in the past four years, marking the first time in school history that has been accomplished.

In the classroom, the Razorbacks continue to set new standards including posting a student-athlete grade point average exceeding 3.0 for an unprecedented third consecutive year. Arkansas exceeds the national APR multi-year rate by more than 10 points in 18 sports and has seen a steady rise in graduation success rates.

Student-athlete development has also been a priority including the establishment of the Razorback Leadership Academy, the first of its kind in the Southeastern Conference. In the community, Razorback student-athletes are more active than ever volunteering more than 3,300 hours of time for more than 80 agencies, organizations and schools.

Long was selected to replace legendary athletic director and former Razorback football coach Frank Broyles and even before he officially took the reins on Jan. 1, 2008, Arkansas announced that it would combine its previously independent men's and women's athletic programs into one combined athletic program. Long adeptly blended the men's and women's athletic departments into one unified department and established a new administrative structure.

He has recruited some of the nation's most successful coaches to Arkansas including head football coach Bobby Petrino and head men's basketball coach Mike Anderson. He also signed head baseball coach Dave Van Horn to a long-term deal to remain in Fayetteville. In fact, Arkansas is one of only four schools in the nation to boast coaches who have made a BCS bowl game, the Elite Eight and the College World Series.

Long has also worked tirelessly to maintain long-time relationships and to forge new relationships for the benefit of the Razorback program including extending Arkansas' relationship with War Memorial Stadium and helping re-establish the Razorbacks' presence in Texas, partnering with former Razorback Jerry Jones to develop the Southwest Classic, a 10-year football series with Texas A&M played at the spectacular Cowboys Stadium.

As economic indicators were beginning to point toward challenging economic times, Long signed Arkansas to a deal with IMG College to form Razorback Sports Properties that guarantees the Razorback program \$73 million during the course of the decade-long agreement. Long also negotiated an extensive all sports apparel and footwear agreement with NIKE, Inc. that will outfit all 19 Razorback sports programs through the 2014-15 season.

Working alongside the Razorback Foundation leadership team, the athletic department recently launched the "Answer the Call" campaign to help meet the growing financial needs of fielding a nationally competitive all sports program. More than 2,600 new members have joined the Razorback Foundation while helping generate much needed support for Razorback student-athletes.

A number of athletic facilities have also seen a transformation with Bud Walton Arena undergoing extensive renovations, including replacement of the lower seating bowl and the addition of courtside seating, ribbon boards and a courtside club room. In the spring of 2009, a new synthetic playing surface was installed at Donald W. Reynolds Razorback Stadium.

With an eye towards the future, Long commissioned a master plan to assess the future facility needs of the program. Construction of a new football center is already underway with a targeted completion date in 2013.

A veteran administrator with a track record of the highest commitment to the concept of "student-athlete," Long has had more than two decades experience in athletic administration at the Division I level including at the University of Pittsburgh, University of Oklahoma, University of Michigan, Virginia Tech University, Eastern Kentucky University and Rice University. Long also understands the coach's perspective from time spent in coaching staff positions at Duke University, University of Michigan and North Carolina State University.

His experience as an athletic director and administrator in America's most prestigious conferences – the Big 12, Big Ten, Big East, Atlantic Coast and now SEC - gives Long a uniquely informed perspective on intercollegiate athletics. During his career, Long has served in five of the six Bowl Championship Series leagues.

On the forefront of NCAA governance, Long has served on the NCAA Management Council, the NCAA's Sports Wagering Task Force and as a member of the Executive Committee of the Division I-A Athletic Directors' Association. Long currently serves on the NCAA Championships\Sports Management Cabinet.

Prior to assuming his current roles at Arkansas, Long served for four years as the athletic director at the University of Pittsburgh. Long redefined Pitt athletics, most notably through the "Quest for Excellence" campaign that raised nearly \$34 million to enhance the student-athlete experience. During his tenure the Panthers' were selected as the No. 17 overall program in the nation in the December 2006 Sports Illustrated on Campus' All-Sport Rankings.



The Longs: (l-r): Stephanie, Christina, Jeff and Fanny.

Before arriving at Pitt, Long was senior associate athletic director at Oklahoma for two and a half years overseeing external affairs for the Sooners. In addition, Long was the primary administrator for the Sooners' highly successful football and men's basketball programs, along with sport supervision of baseball, wrestling and both golf teams.

Long's first appointment as a director of athletics was at Eastern Kentucky where he served for two and a half years. Prior to Eastern, Long had a brief stay with Virginia Tech as an associate athletics director.

He began his career in college athletic administration at Michigan, hired by legendary coach and athletics director, the late Bo Schembechler. During his seasons with the Wolverines, Long was promoted through a series of posts to the position of associate athletics director.

A former two-sport athlete at Ohio Wesleyan, Long earned seven varsity letters for the Bishops in football and baseball before completing his degree in economics in 1982. He started his post-graduate career in athletics working on head coach Tom Reed's staff as a graduate assistant football coach at the cradle of coaches, Miami University of Ohio. Long earned his master's in education at Miami in 1983, moving on to football staff positions at Rice, Duke and N.C. State prior to joining Michigan.

An Ohio native from Kettering, Long is married to the former Fanny Gellrich of Ann Arbor, Mich. The Longs have two daughters, Stephanie and Christina.



## **ARKANSAS SENIOR STAFF**



#### BEV LEWIS ASSOCIATE VICE CHANCELLOR & EXECUTIVE ASSOCIATE AD

Bev Lewis has served the University of Arkansas and its Razorback athletic programs for more than three decades.

The former women's athletic director prior to the department merger in 2007-08, Lewis now serves as the associate vice chancellor and executive associate athletic director for administration and sport programs. Lewis is also the coordinator of a five-member sport administrator group that provides day-to-day administrative support for each of Arkansas' 19 sports. Lewis is the sport administrator for men's and women's cross country, men's and women's track and field, men's and women's golf, gymnastics, softball and volleyball. In addition, Lewis is the primary administrator working with the Razorbacks' strength and conditioning units and athletic training and sports medicine program as well as overseeing the media relations and new media divisions. She also serves as a liaison to the faculty senate and the faculty athletic committee, and coordinates the department's NCAA certification, Title IX compliance and strategic planning. Lewis was elected to the 2011-12 Southeastern Conference Executive Committee assisting the league office in a leadership role.

The largest portion of her service to the university was her 19-year tenure as the Director of Women's Athletics. As a result of her strong emphasis on the classroom, Razorback female student-athletes received numerous academic honors including national academic All-American of the year, team academic national titles and the university's first two SEC/H. Boyd McWhorter Scholar-Athletes of the Year.

Her leadership was also a part of the success of the university's Campaign for the Twenty-First Century. Lewis directed Women's Athletics to over \$11.5 million in direct support for women's teams. During the campaign, Lewis received one of her greatest personal honors as Bob and Marilyn Bogle requested that Arkansas' \$6 million facility be named the Bev Lewis Center for Women's Athletics.

Athletics. In 1998, she was voted into the University Of Arkansas Hall Of Honor by the university's letterwinners in recognition of her contributions both as a coach and an administrator.

Lewis served collegiate athletics at the highest level as an administrator, first with the NCAA Championship Cabinet and recently on the NCAA Management Council. Prior to assuming the duties of AD, Lewis was women's cross country and track coach. Her Arkanasa coaching milestones included the first women's squad to achieve a national ranking and the first conference championship team with the 1988 Southwest Conference Cross Country Championships.

Lewis earned her bachelor's degree from Central Michigan in 1979 and followed it with her master's from Purdue prior to her arrival at Arkansas in 1981. Her husband, Harley, is the former

Her husband, Harley, is the former athletic director at the University of Montana, former assistant director of championships with the NCAA, and former development officer at Arkansas.



SENIOR ASSOCIATE AD FOR INTERNAL OPERATIONS

Overseeing Razorback facilities, event management and equipment operations, Matt Trantham joined the University of Arkansas in 2008 as the senior associate athletic director for internal operations.

Supervising several major projects in his first year with the Razorbacks, Trantham guided the \$2.5 million renovation of Bud Walton Arena and the \$1.3 million restoration of synthetic playing surface at Donald W. Reynolds Razorback stadium in 2008-09.

This year, he is overseeing the Master Plan currently underway for all athletic facilities. One of the first projects within the master plan is scheduled to begin in the 2011-12 academic year with the expansion of the football practice facilities including meeting rooms, academic center and offices.

Prior to joining Arkansas, Trantham began his career with the University of Oklahoma in July 1999 as the promotions director for the athletic department where he worked with all 20 of OU's teams. He was named assistant athletic director for event management in 2004 and was promoted to associate athletic director in 2006.

In his role as associate AD for event management, Trantham oversaw more than 500 events a year, coordinated the efforts of more than 1,500 event staff members and was responsible for activities within 13 athletic facilities. He also served as OU's liaison with all postseason events including both Big 12 and NCAA championship competitions. Prior to joining the Sooners, Trantham spent five seasons in professional sports in Washington, D.C. Trantham earned his bachelor's of science degree in business management from Centenary College in 1990 and a master's degree in sports management from the United States Sports Academy in 1998.

Trantham and wife Kristen are parents of two sons, Will and Davis; and two daughters, Morgan and Paige.



JON FAGG SENIOR ASSOCIATE AD FOR COMPLIANCE AND STUDENT - ATHLETE SERVICES

Jon Fagg joined the University of Arkansas as a senior associate athletic director for compliance and studentathlete services in the summer of 2008, overseeing all aspects of compliance and academics. He serves as a member of the senior management group for the Razorbacks.

Fagg supervises NCAA and Southeastern Conference rules compliance and education. He reports directly to the vice chancellor and director of athletics, and has an informational reporting relationship on compliance issues with the university's Office of the General Counsel.

In addition to compliance, Fagg also supervises the student-athlete services department which advises and offers support to more than 450 Razorback student-athletes.

Fagg joined the Razorback staff after spending the past seven years at North Carolina State. Hired in March 2001, he served four and half years as an assistant athletics director for compliance before being promoted to associate athletics director for compliance in the fall of 2005.

While with the Wolfpack, Fagg's responsibilities included coordinating all aspects of the NCAA compliance program, including rules education for intercollegiate staff and related university personnel, and advisement, education and interpretations regarding NCAA rules and regulations.

Prior to his tenure at North Carolina State, Fagg spent three years as the assistant athletics director for compliance at Fresno State. He also served one year as director of compliance for the Big South Conference.

His first athletics administrative experience came at Mars Hill College where he handled compliance duties as well as serving as an assistant coach for the football team for three seasons. His coaching experience also includes a stint as an assistant coach at Davidson from February 1992 to June 1993 and as a GA coach at his alma mater, the University of Arizona, from January 1991 to February 1992.

Fagg and his wife Amanda have three children: Jon Madison and twins, Reed and Ellie.



#### CHRIS WYRICK SENIOR ASSOCIATE AD FOR DEVELOPMENT

Chris Wyrick joined the University of Arkansas in May 2008 and returns to the Athletic Department as a senior associate athletic director for development after spending the past year leading the highly successful Razorback Seat Value Plan (RSVP) as part of the Answer the Call Campaign for the Razorback Foundation. Wyrick's duties for Razorback Athletics include leading the capital gifts and major gift fund-raising efforts to support of the department's facilities master plan. He will continue to be the primary contact between Razorback Athletics and the Razorback Foundation. He also oversees the Razorback Ticket Office and serves as the liaison with Associated Student Government.

Prior to spending the past year assisting the Razorback Foundation, Wyrick served as the senior associate athletic director for external affairs, which included oversight for marketing and promotions, collegiate licensing program, media relations, multi-media partners and the athletic department web site. He also worked with the associate athletic director for finance and business in supervision of the Razorback Ticket Office while also serving as the sport administrator for men's basketball and men's and women's golf at Arkansas

In 2010, Wyrick served as the executive director of RSVP, or Razorback Seat Value Plan, working with the department to develop a plan that aligned fans' seat locations with their Razorback Foundation donor classifications. The year-long effort, which generated more than 2,600 members, encouraged fans to "Answer the Call" giving them the opportunity to select their football seat location.

A native of Greensboro, N.C., Wyrick joined Arkansas after two years at South Carolina where he was associate athletics director for development. Prior to USC, he spent six years at Vanderbilt as an administrator.

A 1992 graduate of North Carolina State with a degree in political science, Wyrick and his wife Merrily have two daughters, Caroline and Caitlin.



## **ARKANSAS SENIOR STAFF**



CLAYTON HAMILTON Associate AD Chief Financial Officer

C l a y t o n Hamilton joined the Razorbacks in January 2010, assuming the role of Chief Financial Officer

with oversight of the department's financial affairs, business operations, and human resources. Hamilton has over 15 years of financial management experience, including stops at Colorado, Florida State, the Dallas Cowboys, and the Cleveland Cavaliers. He is an active member of the College Management Athletic Business Association, having most recently served as president in 2009, and has served on various NCAA strategic task forces. He is also a past recipient of the College Athletic Business Manager of the Year Award. A native of Arkansas, Hamilton graduated from the University of Arkansas in 1994 with a bachelor's degree in accounting. He obtained a master's degree in sports management from the US Sports Academy in 1997, and his CPA certification from the State of Arkansas in 1998. Hamilton and his wife Stephanie have two children, Lauren and Caylee.



#### CHRIS POHL Associate AD for Events

A former championships director for the NCAA, Chris Pohl joined Arkansas in 2002 to manage marketing and promotion for

the women's sports after 11 years at the NCAA. Pohl moved into event management in 2008 and oversees the event management department which coordinates all home and postseason events for the Razorbacks. Her primary sport responsibilities include football, men's and women's basketball and swimming and diving. A 1981 graduate of Central Michigan and basketball letterwinner, she earned her master's in 1984 from Penn State.



## BRIAN PRACHT Associate AD for Marketing

Brian Pracht joined the Razorbacks in July 2010, with more than 15 years of collegiate marketing and

promotions experience working at Wichita State, Long Beach State and the Southland Conference. His responsibilities at Arkansas include overseeing marketing, promotions, ticket sales, licensing, in addition to serving as the staff liaison with International Sports Properties (IMG College) and Razorback Sports Properties (RSP).

Pracht graduated in 1994 with a bachelor's degree in business administration from Emporia State in Kansas. He and his wife Amy have two daughters, Caroline and Lily.



## TRACEY STEHLIK Associate AD for Compliance

Starting her 28th year with the University of Arkansas, Tracey Stehlik serves as associate athletic

director for compliance. In addition, Stehlik serves as the sport administrator for women's basketball, swimming and diving and men's and women's tennis. She began her career as an assistant women's basketball coach, and was a part of the staff that won the only women's hoops conference championships at Arkansas. Stehlik worked in a variety of administrative roles since leaving the court including compliance and game management. She and husband Wayne have two daughters, Mollie and Maggie.

## **KEVIN TRAINOR** Associate AD for Public Relations

Starting his 17th season at Arkansas, Kevin Trainor is in his fourth year as associate athletic director and his second as the department's Public Relations Director. He also serves as a sports administrator for baseball. Trainor was a nearly 20year veteran in the media relations office before assuming his current role. A university graduate in journalism in 1994, he earned his master's at Arkansas in 2005. Trainor and his wife, the former Ruth Whitehead, are the parents of two daughters, Emma and Ellie.



**JUSTIN MALAND** Assistant AD for Facilities

Justin Maland joined the Razorbacks in 1999 and is beginning his fifth year as an assistant AD for facilities

in 2011. A Harrison, Ark., native and former college student-athlete, Maland oversees all competition and practice venues, offices and facility expansion for the Razorbacks. He is currently working on the Razorbacks' master plan for facilities which includes upcoming additions for football. Maland earned his master's in sports management from Arkansas in 2001. He is married to the former Sarah Parnell, and the Malands are the parents of two children, Macy and Jack.



#### ERIC A. WOOD Assistant AD for Student-Athlete Development

Eric A. Wood joined the university in 2009 working to develop programs that contribute to

the personal growth and character development of Razorback studentathletes. Wood worked in a similar role at the ACC and is the current chair of the NCAA Student-Athlete Affairs Advisory Committee. He also spent a year at Wake Forest and at the University of New Haven. Wood is a 1998 graduate of Sacred Heart University and was a three-year letterman in football. He earned his Master's Degree from Clemson in 2000. Wood and his wife Celia have a daughter, Eliana Jewel.

## **RAZORBACK SUPPORT SERVICES**



#### ACADEMIC SERVICES

Recognizing the difficulty of balancing the demands of athletic competition at the highest level and completion of the rigorous academic standards of a Carnegie researchlevel university, the Razorback Athletic Department provides support services through both facilities and personnel to guide Arkansas student-athletes to their ultimate goal: University of Arkansas diploma.

The key components of the Student-Athlete Academic Support and Achievement (SAASA) are personal development, career development, academic tutoring, study hall facilities, class attendance monitoring and incentive awards recognizing academic achievement.

#### THE BOGLE ACADEMIC CENTER

There is no higher priority for the University of Arkansas Athletic Department than the academic progress of its scholarathletes. Thanks to the generous gift of Bob and Marilyn Bogle, the home of the Razorback Athletic Department's Student-Athlete Academic Support and Achievement program is the Bob and Marilyn Bogle Academic Center. The 15,000-square foot Bogle Academic Center is located in the east side of Donald W. Reynolds Razorback Stadium. Under the overall direction of Senior Associate Athletic Director Jon Fagg, the Bogle Academic Center houses the Arkansas Razorbacks Academic Support Program, the Razorback Office of Student Life and the Career Development Program.

Associate Athletic Director for Academics and Student-Athlete Development Eric Wood oversees the staff of professionals dedicated to directing student-athletes to reach their personal academic goals, and to do so in ways that balance their academic, athletic and personal lives.

#### STUDY HALL AND TUTORS

A quiet setting for uninterrupted study, the Bogle Academic Center provides three types of study hall space. The computer lab has more than 30 stations for individual computer-based study. An open study hall is available for group or individual study, and monitored by staff members of the SAASA. There are 17 individual study carrels that provide space for tutors to meet with student-athletes for individual instruction in specific subjects.

Each Razorback team sets its own criteria for study hall attendance. The use of tutors is a key element for academic success, allowing for individualized assistance and for reaching academic excellence in advanced subjects.

#### STUDENT-ATHLETE DEVELOPMENT

The mission of the Student-Athlete Development Office is to contribute to the personal growth and character development of Razorback student-athletes through holistic programming for success in life.

The Student-Athlete Development Office continues to expand its commitment to the offerings and opportunities in the following areas:

- * Academic Excellence
- * Athletic Excellence
- * Career Development and Graduate School Preparation
- * Community Service
- * Personal Development
- * Health and Wellness
- * Leadership and Character Development
- * Financial Planning
- **Our Goals**

* Provide the resources to support the academic progress toward intellectual development and graduation for our student-athletes.

* Provide career development programs that will enable our student-athletes to develop and pursue career and life goals.

* Engage our student-athletes in experiences involving the university, local, state, national, and global communities through services.

* Support the development of a well-balanced lifestyle, decision-making skills, encouraging emotional well-being, and personal growth for our student-athletes.



## **RAZORBACK SUPPORT SERVICES**



* Invest in the personal development of our student-athletes through various programs that enable them to be successful in the classroom, the community, and in their athletic activities.

The Student-Athlete Development Office coordinated more than 3,000 hours dedicated to service in Northwest Arkansas and worldwide. Razorback student-athletes worked with more than 80 agencies giving of their time and energy last season.

Razorback student-athletes took advantage of the Razorback Leadership Academy, the first of its kind in the SEC in 2010-11 as well. Student-athletes, coaches and staff were shown steps to become better leaders on their teams, in the classroom, in the workplace and in life.

Finally, student-athletes participated in Hogs in Transition, a program designed to help Razorbacks make the move to life after college and athletics. Student-athletes took part in career fairs, corporate office visits and interview training.

#### **COMPLIANCE**

The University of Arkansas Department of Intercollegiate Athletics is proud to have your interest and support in the Razorbacks. The Razorback Athletics Compliance Office works hard to educate its student-athletes, coaches, staff and boosters on the rules and regulations mandated by the Southeastern Conference and the NCAA.

SEC and NCAA rules and regulations can be complex, and every situation is different. The Razorback Compliance Office makes every effort to disseminate information, and they encourage student-athletes, coaches, staff and boosters to contact them if there are questions.

The Razorback Athletics Department is proud of your support of the Razorbacks, but we caution you that inadvertent actions by our fans may jeopardize the department, current student-athletes or potential student-athletes.

#### MARKETING

The excitement of the University of Arkansas athletic teams continues to grow each season in the Southeastern Conference. Razorback football began a new era under head coach Bobby Petrino. Basketball coaches Mike Anderson and Tom Collen are bringing great excitement to Bud Walton Arena. Razorback baseball has witnessed an explosion of fans at Baum Stadium. State-of-the-art facilities, the nation's best coaches and players and the greatest fans in college athletics come together for some of the most exciting events that take place in the state of Arkansas.

The Razorback marketing staff is a big part of the behindthe-scenes success of all 19 teams at the university. They assist in the branding of our image, getting information to our fans and helping to fill our venues.

Their work is evident in our stadiums, on the scoreboards and during pre-event, halftime and post-events. They work with sponsors, maintain the department's Facebook page and welcome new fans with creative ticket and suite packages.

The Razorback Marketing Office also handles the department's licensing and trademark guidelines making sure the fans get the Razorback quality they have come to expect.

#### SPIRIT SQUAD

Along with being a Razorback, serving as a Razorback cheerleader has a long tradition at the University of Arkansas. Currently, the Razorbacks have two squads, a Red and White, that inspire the crowds at all home sporting events.

Arkansas also has a dance team, the Razorback Pom Squad, which performs at halftime of many events. Members of the Pom Squad also serve at baseball games as RBI Girls. Arkansas has a team of uniformed mascots, led by the original Big Red, the Fighting Razorback. Sue E. joined the family along with kid-sized Pork Chop in the late 1990s. Boss Hog is a 9-foot-tall inflatable mascot that rounds out the team.

Jean Nail serves as the coordinator for cheerleaders and mascots. She is assisted by Kraig Jimenez and Brooke Bailey. For more information on the cheer squads and tryouts, go to the Spirit Squad section of ArkansasRazorbacks.com.

#### SPORTS MEDICINE

The University of Arkansas Sports Medicine staff is committed to provide each Razorback student-athlete with state-of-the-art medical care. The goal of our sports medicine program is to assist every student-athlete in staying healthy and injury free. The athletic training staff, in conjunction with our team physicians, will coordinate the delivery of professional and comprehensive preventative, treatment, rehabilitation, and counseling services.

## **RAZORBACK FOUNDATION. INC.**

Performing the vital role of supporting the student-athletes at the University of Arkansas with financial support, the Razorback Foundation, Inc., is in its fourth decade of working alongside the athletic department to advance Razorback Athletics.

The goal of the foundation is ensuring that the more than 460 student-athletes at Arkansas have the equipment, facilities and overall support to achieve the goals of graduation and athletic achievement.

The Foundation embarked on a new campaign "Answer the Call" for the 2011 football season.

At the close of this campaign, approximately 2,600 new donors joined the Razorback Foundation. Every membership level saw an increase with a thirty percent increase in the top three classifications. The number of former letterwinners supporting the Razorback Foundation has grown to over 1,000, and with the recent hiring of head basketball coach Mike Anderson, membership numbers are expected to continue to increase.

The Foundation, officially incorporated and relocated off cam-





Harold Horton Executive Director



Stacy Allen Charlotte Faucette Receptionist Member Relations



Norm DeBrivn Associate Director



Sean Rochelle Associate Director



Assistant Director



Jessica Dorrell Assistant Director



**Jackie Rollins** Office Manager



pus in 1988, has helped provide financial aid for the construction of the Broyles Athletic Center (football and administrative offices), Charlie Baum Stadium at George Cole Field (baseball), John McDonnell Field (outdoor track and field), Randal Tyson Track Center (indoor track and field), Dills Indoor Tennis Center, the George M. Billingsley Tennis Center (outdoor), Donald W. Reynolds Razorback Stadium (football) and has already begun fundraising efforts for several of the Capital Campaign Master Plan facilities.

Chief Financial

Officer

## **MISSION STATEMENT**

The stated mission of the Razorback Foundation, Inc., is to support the athletic endeavors of the University of Arkansas Razorbacks.

The Foundation assists our student-athletes by providing for scholarships, facilities and various programs that enable them to realize their dreams of achieving a quality college education while participating in athletics on a nationally competitive level.

## MEMBERSHIP LEVELS

The opportunity to participate in the annual fund giving to the Razorback Foundation, Inc., has several levels, beginning at the \$50 Razorback level and continuing up to Broyles-Matthews Scholarship Platinum (\$20,000 or more). For more information about levels of giving and benefits, please visit the foundation's website at RazorbackFoundation.com.



## **FRANK BROYLES**

**Athletic Director Emeritus** 

J. Frank Broyles and long-time assistant, Donita Ritchie, joined forces with the Razorback Foundation in 2008 and are instrumental in all facets of the fundraising process. Coach Broyles closed out a 50-year career of service to the university and now offers consultation and expertise for various fundraising opportunities, facility planning and donor relations.



Donita Ritchie Admin. Asst. to Frank Broyles



The University of Arkansas Razorback Athletics Facilities Master Plan was announced in the fall of 2011. Included in the plan are expansions to Baum Stadium, which include the addition of luxury suites in left and right field, a concourse that goes around the entire stadium and a new center field entrance to the stadium.

HOG PEN CLUB

# BUILDING THE

一日本 しいたち なる いていの

TO GAR



和自己的 的现在分词不 法法



@ ARKRAZORBACKS

**ARKANSASRAZORBACKS.com** 

ARKANSASRAZORBACKS

