

18 NATIONAL CHAMPIONSHIPS $\,\gg\,$ 140 First team all-americans $\,\gg\,$ 73 Postseason games $\,\gg\,$ 40 Bowl victories $\,\gg\,$ 28 Sec championships



ALABAMA 📨 ARKANSAS

NOVEMBER 20, 2021 / 2:39 P.M. CT / TUSCALOOSA, ALA. BRYANT-DENNY STADIUM (100,077)

TV: CBS

(Play-by-Play: Brad Nessler, Analyst: Gary Danielson, Sideline: Jamie Erdahl)

RADIO: CRIMSON TIDE SPORTS NETWORK

(Play-by-Play: Eli Gold, Analyst: John Parker Wilson, Sideline: Rashad Johnson, Host: Chris Stewart) CTSN on Sirius/XM/SXM App: 81/81/81

CRIMSON TIDE

2021 Record/SEC Record
CFP/AP/AFCA Coaches Poll2/2/2
Head Coach Nick Saban
Record at Alabama (Years) 179-24* (15th)
Head CoachNick Saban Record at Alabama (Years) 179-24* (15th) Career Record (Years) 270-66-1* (26th)

RAZORBACKS

2021 Record/SEC Record	7-3/3-3
CFP/AP/AFCA Coaches Poll .	25/21/22
Head Coach	. Sam Pittman
Record at Arkansas (Years) .	10-10 (2nd)
Career Record (Years)	10-10 (2nd)

INSIDE THE SERIES

Overall: 32nd meeting (Alabama leads, 24-7 (21-8 NCAA)) **In Tuscaloosa:** Alabama leads, 11-3 (8-4 NCAA)

Current Streak: Alabama, Won 14

*174-24/265-66-1 after vacations

Last Meeting: Dec. 12, 2020 (W, 52-3)

Series Notes: Alabama and Arkansas will meet for the 32nd time on Saturday afternoon. The Crimson Tide leads the all-time series, 24-7 (21-8 NCAA), and have won 14 straight against the Razorbacks. That streak includes last season's 52-3 win in Fayetteville to close out regularseason play on Dec. 12, and also the last contest in Tuscaloosa, a 48-7 finish on Oct. 26, 2019. Alabama head coach Nick Saban is 17-2 (16-2 NCAA) in his career against Arkansas, including a perfect 14-0 (13-0 NCAA) mark at the Capstone. Arkansas head coach Sam Pittman is in his second season as a head coach and is 0-1 against the Tide following last season's matchup.

SOCIAL MEDIA: 📑 🧿



Follow us on Twitter at @AlabamaFTBL

Follow **ALABAMA FOOTBALL** on the social media sites listed for up-to-date news, exclusive content and more.

2021 SCHEDULE

2/2/2 ALABAMA (9-1, 5-1 SEC) -

S4 vs. 14/16 Miami%	ABC	W. 44-13
S11 MERCER	SEC Network	W, 48-14
S18 at 11/9 Florida*	CBS	W, 31-29.
S25 SOUTHERN MISS	SEC Network	W, 63-14
02 12/12 OLE MISS*	CBS	W, 42-21
09 at RV/RV Texas A&M*	CBS	L, 38-41
016 at RV/RV Mississippi State*	ESPN	W, 49-9
023 TENNESSEE*	ESPN	W, 52-24
N6 LSU*	ESPN	W, 20-14
N13 NEW MEXICO STATE	SEC Network	W, 59-3
N20 25/21/22 ARKANSAS*	CBS	2:39 p.m.
N27 at Auburn*	TBA	TBA

25/21/22 ARKANSAS (7-3, 3-3 SEC)

S4	RICE	SEC Network+	W, 38-17
S11	15/15 TEXAS	ESPN	W, 40-21
S18	GEORGIA SOUTHERN	SEC Network	W, 45-10
S25	vs. 7/5 Texas A&M*#	CBS	W, 20-10
	at 2/2 Georgia*	ESPN	L, 0-37
09	at 17/17 Ole Miss*	ESPN	L, 51-52
016	RV/RV AUBURN*	CBS	L, 23-38
023	ARKANSAS-PINE BLUFF	SEC Network	W, 45-3
N6	RV/RV/17 MISSISSIPPI STATE*	SEC Network	W, 31-28
N13	at LSU*	SEC Network	W, 16-13 (OT)
N20	at 2/2/2 Alabama*	CBS	2:39 p.m.
N26	MISSOURI*	CBS	2:30 p.m.

* - Conference game

% - Mercedes-Benz Stadium (Atlanta, Ga.)

- AT&T Stadium (Arlington, Texas)

BOLD indicates home game

Rankings listed are College Football Playoff/Associated Press/Coaches All times Central

THE UNIVERSITY OF ALABAMA / CRIMSON TIDE / FOOTBALL NOTES

CRIMSON TIDE FOOTBALL MEDIA SERVICES						
MONDAY	TUESDAY	WEDNESDAY	THURSDAY	FRIDAY	SATURDAY	SUNDAY
MEDIA DAY Noon - Coach Saban 12:20 p.m Players	PRACTICE 1 p.m Players	SEC COACHES TELECONFERENCE 11 a.m. PRACTICE 6 p.m Coach Saban	NO MEDIA AVAILABILITY	NO MEDIA AVAILABILITY	ARKANSAS 2:39 p.m. (CBS)	OFF DAY

All times CT

MONDAY

Noon - Coach Saban Press Conference – Alabama head coach Nick Saban will be available to the media for his weekly press conference in the Naylor Stone Media Room in the Mal Moore Athletic Facility at 12 p.m. Media will be asked to participate over a Zoom call. If you are requesting to be added to the e-mail list that receives the link, please contact Josh Maxson. Selected players that have been requested 24 hours in advance will be available on the same Zoom link in the Naylor Stone Media Room following Coach Saban's press conference at 12:20 p.m. Player requests should be made by contacting Josh Maxson or Alex Thompson. Josh can be reached by e-mail (jmaxson@ia.ua.edu) or phone (205) 348-6084. Requests must be made no later than 5 p.m. CT on Sunday.

MONDAY PRESS CONFERENCE SCHEDULE

11:00 a.m. - Game notes posted on RollTide.com

Noon - Coach Saban available via Zoom in the Naylor Stone Media Room 12:20 p.m. - Selected players available via Zoom in the Naylor Stone Media Room

3 p.m. – Press conference video posted on RollTide.com

TUESDAY

1 p.m. – Selected players available via Zoom in the Naylor Stone Media Room

WEDNESDAY

10 a.m.-12:10 p.m. – SEC Weekly Teleconference – Nick Saban (11-11:10 a.m.) - 1-877-381-5694 (Confidential). Contact SEC Office 1-205-458-3000 for weekly passcode to access the call

6 p.m. – Coach Saban available to the media via Zoom following practice in the Naylor Stone Media Room

THURSDAY

No media availability

FRIDAY

No media availability

ALABAMA ATHLETICS COMMUNICATIONS Phone: (205) 348-6084 Fax: (205) 348-8841

Assistant Athletics Director, Football Communications:

Josh Maxson Office: (205) 348-3631 e-mail: jmaxson@ia.ua.edu

Deputy Director of Athletics, External:

Jessica Paré (Logistics/Credentials) Phone: (205) 394-5985 e-mail: jpare@ia.ua.edu

Assistant Director of Athletics Communications: Alex Thompson (Football Players/Notes) Phone: (440) 666-7615 e-mail: athompson@ia.ua.edu Assistant Director of Athletics Communications: Cami Moore (Notes/Game Program) Phone: (859) 396-0368 e-mail: cmmoore@ia.ua.edu

Director of Athletics Communications: Aaron Jordan (Football Stats) Phone: (205) 913-1979 e-mail: ajordan@ia.ua.edu

Associate Director of Athletics Communications: Roots Woodruff (Football Credentials) Phone: (205) 394-2758 e-mail: rwoodruff@ia.ua.edu

ON THE INTERNET

RollTide.com – Alabama's official athletics website serves as a resource for in-depth information on current and historical Crimson Tide student-athletes, coaches and teams. The football page includes links to rosters, coaching staff, notes packages, practice reports and schedules as well as Tide TV and all of Alabama's rich football history and tradition.

SECsportsmedia.com – Media covering the Southeastern Conference have its own website to get the latest information on the league. Through the services of Sports Systems, Inc., the site has the latest updated standings, results, schedules, statistics, notes and PDF versions of all SEC releases and media guides. On the site, the SEC has a digital image platform that provides access to the SEC's latest photographs, images, logos and links to all of the SEC school media web sites and home pages.

CRIMSON TIDE VIDEO FTP – Links to download footage for broadcast television use only will be emailed when footage is made available. For questions or to be added to the list, please contact Christopher England by e-mail at cengland@ia.ua.edu.

ALABAMA PLAYERS – Interview requests for Alabama players should be made through Alex Thompson (athompson@ia.ua.edu). Player interviews are usually conducted at Monday's press conference beginning at 12:30 p.m. and before practice on Tuesday. All player requests for Monday's press conference need to be made by 5 p.m. on the Sunday before so that proper notice can be given to the players. Players are off limits for interviews beginning Thursday.

GAME CREDENTIALS – Media should apply for credentials at www.RollTide.com/ media. All credentials are held at media will call, which is located in the northwest corner of Bryant-Denny Stadium at Ticket Window 8, located next to Gate 4. The media will call window opens three hours prior to kickoff. Any questions can be directed to Roots Woodruff (rwoodruff@ia.ua.edu).

> Assistant Director of Athletics Communications: Nathan Sheehan Phone: (847) 846-9894 e-mail: nsheehan@ia.ua.edu

> Assistant Director of Athletics Communications: Stephanie Withey Phone: (864) 380-3852 e-mail: swithey@ia.ua.edu

SENIOR DAY: Saturday's game with Arkansas will be Alabama's Senior Day. The 2021 senior class has posted a 47-4 record over the past four seasons, winning two Southeastern Conference Championships and the 2020 College Football Playoff National Championship. Honored at Saturday's ceremonies will be: Christopher Allen (LB), Braxton Barker (QB), Bret Bolin (WR), Josh Jobe (DB), Phidarian Mathis (DL), Jaylen Moody (LB), Chris Owens (OL), Ty Perine (P), Kendall Randolph (OL/TE), LaBryan Ray (DL), Sam Reed (DB), Joshua Robinson (DB), Brian Robinson Jr. (RB), Major Tennison (TE) and Daniel Wright (DB).

THE FRIENDLY CONFINES OF BRYANT-DENNY STADIUM: Alabama has won 60 of the last 62 games at its home stadium following the Crimson Tide's 59-3 win over New Mexico State on Nov. 13. Alabama boasts the best all-time home winning percentage in the FBS with an .837 (283-54-3) mark at Bryant-Denny Stadium since its opening in 1929. Boise State's Albertsons Stadium (276-60), which opened in 1970, is second at .821, while Georgia Southern's Paulson Stadium (205-45), which debuted in 1984, ranks third at .820. Oklahoma's Gaylord Family-Oklahoma Memorial Stadium (1923) is fourth at .817 (413-87-15) with Marshall's Joan C. Edwards Stadium (1991) ranking fifth at .816 (173-39). The Crimson Tide is 95-8 (.922) at Bryant-Denny Stadium during Nick Saban's tenure, including an 91-5 (.948) record since the 2008 season.

Home Winning Percentage (Current Stadium)

School	Stadium Name (Opened) F	Record (Percentage)
1. ALABAMA	BRYANT-DENNY STADIUM (1929)	283-54-3 (.837)
2. Boise State	Albertsons Stadium (1970)	276-60 (.821)
3. Georgia Southern	Paulson Stadium (1984)	205-45 (.820)
4. Oklahoma	Gaylord Family-Oklahoma Memorial Stadium (19	923) 413-87-15 (.817)
5. Marshall	Joan C. Edwards Stadium (1991)	173-39 (.816)

SABAN'S HOME RECORD: Alabama head coach Nick Saban is 153-20 (.884) in home games during his collegiate head coaching career. He owns an advantage at every stop he has made as a college head coach, including a 95-8 (.922) mark while at UA. Following the Crimson Tide's 59-3 win over New Mexico State on Nov. 13, Saban has won 64 of his last 67 contests at Bryant-Denny Stadium.

SEC RECORD FOR 10-WIN SEASONS: Alabama extended its record for most consecutive 10-win seasons in SEC history to 13 when it defeated Arkansas on Dec. 12, 2020, in Fayetteville. The Crimson Tide finished the 2020 regular season at a perfect 10-0 mark against an all-SEC schedule, making Alabama the only team in league history to win 10 conference games in a season. It also marked the Crimson Tide's fifth undefeated regular season (excluding conference championship games) under head coach Nick Saban, joining 2008, 2009, 2016 and 2018. In the Tide's previous 10-plus win seasons, UA finished with a 12-2 record in 2008 and 2014; 14-0 in 2009; 10-3 in 2010; 12-1 in 2011; 13-1 in 2012 and 2017; 11-2 in 2013 and 2019; 14-1 in 2015, 2016 and 2018; and a perfect 13-0 in 2020. Alabama will look to secure its 10th win of the season against Arkansas.

BEATING THE BEST: The Crimson Tide is 69-17 (.802) against the Associated Press Top 25 since the start of 2008. Alabama is 3-0 against AP Top 25 teams this season, including a 44-13 win against then-No. 14 Miami in the 2021 Chick-fil-A Kickoff Game on Sept. 4, a 31-29 triumph at then-No. 11 Florida on Sept. 18 and a 42-21 win over then-No. 12 Ole Miss in the Crimson Tide's Southeastern Conference home opener on Oct. 2.

PRONUNCIATION GUIDE

#5 JAVON Baker	JAY-von
#70 JAVION Cohen	
#92 Justin EBOIGBE	, ,
#55 EMIL EKIYOR Jr.	
#84 AGIYE Hall	
#2 DeMarcco HELLAMS	
#52 Braylen INGRAHAM .	
#14 THAIU Jones-Bell	
#37 DEMOUY Kennedy	
#19 Keanu KOHT	
#81 Cameron LATU	
#48 PHIDARIAN Mathis	
#30 King MWIKUTA	
#45 Robbie OUZTS .	
#99 Ty PERINE	
#16 Will REICHARD	
#23 JAHQUEZ Robinson	
#10 Henry TO'OTO'O	

ALABAMA FOOTBALL

QUICK FACTS

Location	Tuscaloosa, Ala.
Enrollment	38,320
Founded	April 12, 1831
Conference	Southeastern (West)
Colors	Crimson and White
Nickname	Crimson Tide
President	Dr. Stuart Bell
Director of Athletics	Greg Byrne
Faculty Athletics Representative	Dr. James King

FOOTBALL HISTORY

First Season	1892
All-Time Record	938-332-43 (.731)
All-Time SEC Record	430-171-20 (.709)
National Championships	18
SEC Championships	28
First Team All-Americans	140 players, 161 times
First Team All-Conference	269 players, 357 times
Bowl Appearances/Postseason Games	68/73
Bowl Victories	40

COACHING STAFF

Head Coach	Nick Saban
Alma Mater	Kent State, 1973
Collegiate Career Record (Years)	270-66-1 (26th)
Alabama Record (Years)	179-24 (15th)
Offensive Coordinator	Bill O'Brien
Alma Mater	Brown, 1992
Defensive Coordinator	Pete Golding
Alma Mater	Delta State, 2005

TEAM INFORMATION

Δ

2020 Overall Record		13-0
2020 SEC Record/Fini	sh	10-0/First (West), First (Overall)
2020 Bowl	Rose Bow	/I (College Football Playoff Semifinal)
Bowl Result		Alabama 31, Notre Dame 14
CFP National Champio	onship	Alabama 52, Ohio State 24
Final Ranking		No. 1 Associated Press
		No. 1 USA TODAY Coaches

2021 SOUTHEASTERN CONFERENCE STANDINGS

EASTERN DIVISION

School	Overall	SEC
%Georgia	10-0	8-0
Kentucky	7-3	5-3
Tennessee	5-5	3-4
Missouri	5-5	2-4
South Carolina	5-5	2-5
Florida	5-5	2-5
Vanderbilt	2-8	0-6

WESTERN DIVISION

School	Overall	SEC
Alabama	9-1	5-1
Ole Miss	8-2	4-2
Mississippi State	6-4	4-3
Texas A&M	7-3	4-3
Auburn	6-4	3-3
Arkansas	7-3	4-3 3-3 3-3 2-5
LSU	4-6	2-5

% - SEC Divisional Champion



IN-SEASON & POSTSEASON HONORS

Will Anderson Jr.

Bednarik Player of the Week (Ole Miss)
Bronko Nagurski Player of the Week (Mississippi State)
Bednarik Player of the Week (Mississippi State)
Bednarik Player of the Week (LSU)
Walter Camp Player of the Year (Semifinalist)
Bednarik Award (Semifinalist)
Associated Press Midseason All-America
CBS Sports Midseason All-America
The Sporting News Midseason All-America
Rotary Lombardi Award (Semifinalist)
Nagurski Trophy (Finalist)

Christian Harris

Butkus Award (Semifinalist) Rotary Lombardi Award (Semifinalist)

Phidarian Mathis

Reese's Senior Bowl Defensive Player of the Week (LSU)

Chris Owens

William V. Campbell Trophy (Semifinalist)

Evan Neal

Associated Press Midseason All-America
CBS Sports Midseason All-America
The Sporting News Midseason All-America
Rotary Lombardi Award (Semifinalist)
Outland Trophy (Semifinalist)

Brian Robinson Jr.

Maxwell Award Player of the Week (Ole Miss) Walter Camp Offensive Player of the Week (Ole Miss) Reese's Senior Bowl Offensive Player of the Week (Ole Miss)

Jameson Williams

Biletnikoff Award (Semifinalist)

Bryce Young

2.700.00.00
Davey O'Brien National Quarterback of the Week (Miami)
Davey O'Brien Great 8 of the Week (Miami)
Manning Stars of the Week (Miami)
Davey O'Brien Great 8 of the Week (Mercer)
Manning Stars of the Week (Mississippi State)
Davey O'Brien Great 8 of the Week (Mississippi State)
Manning Stars of the Week (Tennessee)
Davey O'Brien Great 8 of the Week (Tennessee)
Walter Camp Player of the Year (Semifinalist)
Davey O'Brien National Quarterback Award (Semifinalist)
Maxwell Award (Semifinalist)
Associated Press Midseason All-America

DOMINATING THE AP TOP 25: Alabama's season-opening win over then-No. 14 Miami in the 2021 Chickfil-A Kickoff Game was head coach Nick Saban's 22nd career win by 25-plus points against a ranked opponent. Saban is the all-time leader for the most wins by 25-plus points in the Associated Press Poll era (since 1936), passing Bobby Bowden's previous record of 20. Saban is also the NCAA record holder with 23 career wins of 20-plus points against AP top-15 opponents, including Alabama's 42-21 win against then-No. 12 Ole Miss on Oct. 2. Twenty of Saban's 23 20-plus point wins against AP top-15 opponents have come at the Capstone.

ALABAMA IN THE AP POLL: Alabama's No. 2 ranking in the most recent Associated Press Poll on Nov. 14 marked the 225th consecutive week that the Crimson Tide has appeared in the poll. That streak is the longest active streak in college football. The 225 weeks more than triples second-place Georgia with the Bulldogs appearing in the poll for 78 consecutive weeks. Clemson previously held the second-longest streak behind the Crimson Tide with 107 straight appearances but did not appear in the Week 6 iteration of the 2021 poll. Before that, Ohio State held the second-longest streak with 132 straight weeks but did not appear in the Week 2 iteration of the 2020 poll. Alabama's 225 straight weeks tops the Crimson Tide's previous program-long streak of 71 straight weeks under head coach Gene Stallings in the mid-1990s.

ALABAMA IN THE AP SINCE 2008: Alabama began the 2008 season at No. 24 in the Associated Press Preseason Poll. The Crimson Tide opened the year with a dominant 34-10 win over then-No. 9 Clemson in Atlanta, and since that win over the Tigers, UA has not been ranked lower than No. 17 in 221 polls that have followed. According to College Poll Archive, the Tide has now spent 96.7 percent of the 12-plus years ranked in the top 10. A whopping 87.6 percent of that time Alabama has been ranked in the top five. The Crimson Tide has also been ranked No. 1 a total of 105 times since 2008. Only 13 other teams have earned the No. 1 ranking over that time, with the second-most appearances coming from Clemson at 23.

ONE AND ONLY: Since the start of the College Football Playoff era in 2014, Alabama has only lost one game by 13-plus points. The Crimson Tide's lone loss by 13-plus points or more in that time period came in the Crimson Tide's 44-16 loss to Clemson in the College Football Playoff National Championship on Jan. 7, 2019. To compare, Clemson has four losses by 13-plus points in the same time span, while Oklahoma has five and Ohio State has six.

35 OF 45: The Nov. 16 release of the College Football Playoff Rankings had the Crimson Tide as the No. 2 team for the third straight week. Alabama has made 35 appearances in the top four of the 45-week, all-time selection committee rankings. Of those 35 top-four appearances, Alabama has made 23 debuts at No. 1, which is more than every other team combined in CFP history. The Crimson Tide finished last season as national champions making Alabama the only No. 1 seed in the initial rankings to go on and win it all in the history of the Playoff.

ALABAMA HAS THE MOST WINS SINCE 2008: Dating back to the start of the 2008 season, Alabama has won 172 games, which is the most in the Football Bowl Subdivision. Ohio State is second with 153 wins followed closely by Clemson at 149. Oklahoma is fourth with 146 victories, while Boise State is fifth with 143 wins.

Total Wins (since 2008)

Tea	m	Wins	2008+09+10+11+12+13+14+15+16+17+18+19+20+21
1.	ALABAMA	172	12+14+10+12+13+11+12+14+14+13+14+11+13+9
2.	Ohio State	153	10+11+12+6+12+12+14+12+11+12+13+13+7+8
3.	Clemson	149	7+9+6+10+11+11+10+14+14+12+15+14+10+6
4.	Oklahoma	146	12+14+12+12+11+8+12+9+10+11+10+12+5+8
5.	Boise State	143	12+8+12+10+10+11+8+11+11+12+12+12+9+5

COACHING ASSIGNMENTS

Robert Gillespie - Running Backs . Pete Golding - Defensive Coordinator/Inside Linebackers . Charles Kelly - Associate Defensive Coordinator/Safeties . Doug Marrone - Offensive Line . Bill O'Brien - Offensive Coordinator/Quarterbacks . Freddie Roach - Defensive Line . Sal Sunseri - Outside Linebackers . Drew Svoboda - Special Teams Coordinator/Tight Ends .	Field Box Field Box Field Box Field
Drew Svoboda - Special leams Coordinator/light Ends Holmon Wiggins - Assistant Head Coach of Offense/Wide Receivers Jay Valai - Cornerbacks	Field

NON-OFFENSIVE TOUCHDOWNS IN THE SABAN ERA: Alabama recorded its 85th non-offensive touchdown in the Nick Saban era on Oct. 16, after Jordan Battle returned a 40-yard interception for a score at Mississippi State. It marked his first touchdown of the season and the second pick-six of his career. It also marked the Crimson Tide's fifth non-offensive touchdown of the season through only seven games at the time, tying last season's total (13 games). Since Saban's arrival in 2007, no team in college football has totaled more non-offensive scores than the Crimson Tide. During Saban's tenure, Alabama recorded a single-season record 15 in 2016, which led the Football Bowl Subdivision and was the most in a season by any FBS team in the last 20 years. The Crimson Tide also scored a non-offensive touchdown in 10 consecutive games dating from to the CFP Semifinal against Michigan State on Dec. 31, 2015 to the Texas A&M game on Oct. 22, 2016 for 14 non-offensive touchdowns in that span – four interceptions, four punt returns, five fumble recoveries and a kickoff return.

Non-Offensive TDs in the Saban Era

Season	INT	FR	KOR	PR	BkPR	Totals
2021	1	_	2	_	2	5
2020	3	1	_	1	—	5
2019	2	1	1	1	2	7
2018	4	1	1	1	—	7
2017	2	_	_	_	—	2
2016	6	5	_	3	1	15
2015	4		1	4	1	10
2014		1	_		—	1
2013	3		1	2	1	7
2012	1	1	1	_	—	3
2011	3	_	_	1	1	5
2010	2		1		1	4
2009	2	1	_	1	_	4
2008	4	1		4	—	9
2007	_	_	_	1	—	1
TOTALS	37	12	8	19	9	85

ALABAMA BOASTS EFFICIENCY ON BOTH SIDES OF THE BALL: Alabama is one of only two teams in college football to rank in the top five in both offensive and defensive efficiency. The Crimson Tide has the second-most efficient offensive team nationally, according to ESPN, while the defense ranks fifth. Alabama is second in overall efficiency at 90.1 percent. Only Georgia joins the Tide in the top five of both with the No. 1 ranked defense and the No. 3 offense.

OFFENSIVE NOTES

FIRST 10 STARTS AT OB: Bryce Young is off to a hot start as the Crimson Tide's starting quarterback in 2021. Young is completing 70.9 percent of his passes (232-327) for 3,025 yards with 33 touchdowns compared to just three interceptions. After his performance against New Mexico State last weekend, he ranks second nationally in passing efficiency (180.1), third in passing touchdowns and fifth in points responsible for (212). Entering Week 12 against Arkansas, he is also the SEC's leader in passing touchdowns and points responsible for. Through the first 10 starts of his career, his numbers rank right alongside the Tide's past three signal-callers in their first 10 starts for the Crimson Tide. All three are now starting in the NFL.

Comp%	Yards	TD	INT	NCAA/NFL Eff.
176-270/65.2	2,050	17	6	145.30/99.77
146-215/67.9	2,525	28	2	207.67/143.31
209-275/76.0	3,368	29	4	210.77/145.54
232-327/70.9	3,025	33	3	180.12/129.57
	Comp% 176-270/65.2 146-215/67.9 209-275/76.0	Comp%Yards176-270/65.22,050146-215/67.92,525209-275/76.03,368	Comp% Yards TD 176-270/65.2 2,050 17 146-215/67.9 2,525 28 209-275/76.0 3,368 29	Comp%YardsTDINT176-270/65.22,050176146-215/67.92,525282209-275/76.03,368294

ALABAMA IN THE CFP POLL

The College Football Playoff was introduced during the 2014 season with the first ever rankings being released on Oct. 28, 2014. The selection committee members meet weekly on Mondays and Tuesdays to produce rankings. The committee's rankings are announced on ESPN each Tuesday evening for the final six weeks of the season. Alabama holds the record for the most games played (11) and wins (8) in the history of the CFP. The Crimson Tide is also one of only two teams to have appeared in five of the six College Football Playoffs along with Clemson. Alabama has gone 5-1 in CFP Semifinal matchups and owns a 3-2 mark in CFP National Championship Games, claiming titles in 2015, 2017 and 2020.

COLLEGE FOOTBALL PLAYOFF TOP 25 (NOV. 2)

			Previous
Rank	Team	Record	Rank
1	Georgia	8-0	-
2	ALABAMA	7-1	-
3	Michigan State	8-0	-
4	Oregon	7-1	-
5	Ohio State	7-1	-
6	Cincinnati	8-0	-
7	Michigan	7-1	-
8	Oklahoma	9-0	-
9	Wake Forest	8-0	-
10	Notre Dame	7-1	-
11	Oklahoma State	7-1	-
12	Baylor	7-1	-
13	AUBURN	6-2	-
14	TEXAS A&M	6-2	-
15	BYU	7-2	-
16	OLE MISS	6-2	-
17	MISSISSIPPI STATE	5-3	-
18	Kentucky	6-2	-
19	NC State	6-2	-
20	Minnesota	6-2	-
21	Wisconsin	5-3	-
22	lowa	6-2	-
23	Fresno State	7-2	-
24	San Diego State	7-1	-
25	Pittsburgh	6-2	-

2021 Opponents in BOLD

SABAN AMONG THE BEST

TOP WINNING PERCENTAGE (DIVISION I) BY ACTIVE COACHES (10+ YEARS)

Dabo Swinney	Clemson (13th)	147-36	.8032
NICK SABAN	ALABAMA (26TH)	270-66-1	.8027
Jimbo Fisher	Texas A&M (12th)	116-36	.763
Brian Kelly	Notre Dame (18th)	164-62	.726
David Shaw	Stanford (11th)	93-43	.684

ALABAMA IN THE AP RANKINGS

Alabama has been ranked in 836 of the 1,197 Associated Press college football polls since 1936, according to the AP Poll Archive. The Crimson Tide owns a 514-133-8 (.791) all-time record in games when ranked in the Associated Press college football poll, including a 155-21 (.881) mark under head coach Nick Saban. Alabama is also ranked in the AP poll for the 225th consecutive week, topping its previous streak set in the mid-1990s when UA was ranked for 71 straight weeks under head coach Gene Stallings. The 225 consecutive weeks is the second-longest stretch by any program in the poll's history, trailing only Nebraska's all-time mark of 348 consecutive weeks. Alabama has started eight seasons at No. 1 (2021, 2018, 2017, 2016, 2013, 2010, 1978, 1966).

Previous

ASSOCIATED PRESS TOP 25 (WEEK 12)

				11001003
Rank	Team (FPV)	Record	Points	Rank
1	Georgia (62)	10-0	1,550	1
2	ALABAMA	9-1	1,449	3
3	Cincinnati	10-0	1,420	2
4	Oregon	9-1	1,353	5
5	Ohio State	9-1	1,341	6
6	Notre Dame	9-1	1,175	7
7	Michigan State	9-1	1,161	8
8	Michigan	9-1	1,134	9
9	Oklahoma State	9-1	1,106	10
10	OLE MISS	8-2	943	12
11	Baylor	8-2	882	18
12	Oklahoma	9-1	870	4
13	Wake Forest	9-1	851	13
14	BYU	8-2	671	14
15	UTSA	10-0	591	15
16	TEXAS A&M	7-3	583	11
17	Houston	9-1	509	17
18	lowa	8-2	491	19
19	Wisconsin	7-3	467	20
20	Pittsburgh	8-2	358	25
21	ARKANSAS	7-3	277	-
22	Louisiana	9-1	261	24
23	San Diego State	9-1	239	-
24	Utah	7-3	141	-
25	NC State	7-3	95	-

Others Receiving Votes: MISSISSIPPI STATE 52, AUBURN 43, Appalachian State 32, Penn State 31, Coastal Carolina 28, Utah State 12, Kansas State 12, SMU 9, Kentucky 9, Purdue 4.

2021 Opponents in BOLD

RECORDS ON RECORDS FOR BRYCE YOUNG: While Bryce Young's stats stack up against the nation and former Alabama quarterbacks, his performances through Week 11 have also set a handful of Crimson Tide records.

- Bryce Young's four touchdown passes against then-No. 14/16 Miami on Sept. 4 was the most touchdown
 passes by any Alabama quarterback in their debut as a starter. He passed Mac Jones and Joe Namath,
 who recorded three touchdown passes in 2019 and 1962, respectively. Moreover, with his four touchdown
 passes, Young tied Tua Tagovailoa (2019 vs. Duke) and Bo Wallace (Ole Miss 2014 vs. Boise State) for
 the Chick-fil-A Kickoff Game record for most touchdown passes in a game.
- Young became the only player in Alabama history to record seven touchdown passes in his first two career starts, completing four touchdown passes against then-No. 14/16 Miami on Sept. 4 and three touchdown passes against Mercer on Sept. 11.
- The sophomore became just the second player in Alabama history to throw 10 touchdown passes through his first three career starts, tacking on three touchdown passes at then-No. 11/9 Florida on Sept. 18 to join Mac Jones.
- Against Southern Miss on Sept. 25, Young set a school record for the best completion percentage in a single game (minimum of 20 completions) at the time, completing 20-of-22 (.909) passes against the Golden Eagles. In that same matchup, he tied for the second-most touchdown passes in a single game in school history with five.
- Young completed 7-of-7 passing attempts in the first quarter against then-No. 12/12 Ole Miss on Oct. 2, the second straight season a Crimson Tide quarterback completed all passes against the Rebels in the opening frame.
- Against Tennessee on Oct. 23, Young became the first quarterback in Alabama history to throw for 350plus yards, while also scoring two touchdowns rushing.
- Young tied his own record from earlier this season for the second-most touchdown passes in a game with five against New Mexico State on Nov. 13, recording all five of those scores in the first half. He also set the school record for best completion percentage in a single game (with a minimum of 20 completions), completing 21-of-23 (.913) passes against the Aggies. In the contest against NMSU, Young completed 13-of-13 passes (183 yards) to start the game. Those 13 straight completions are tied for sixth all-time in consecutive completions in Alabama history, while it is the most consecutive completions by any quarterback to begin a game in Alabama history.

YOUNG RANKS HIGH WITH PFF: Sophomore quarterback Bryce Young is the No. 2 rated passer nationally by Pro Football Focus with a passing grade of 92.0. His overall offensive grade is also second nationally at 92.2, along with the second-best adjusted completion percentage of 82.0, which takes into account dropped passes. His NFL passer rating of 129.6 is tops in college football along with his adjusted completion percentage under pressure (74.0 percent) and his 14 touchdowns passes while pressured. Young also boasts the fourth-lowest percentage of turnover-worthy plays at 1.8 percent (just seven turnover-worthy plays in 10 games this season).

BETTER ON 3RD DOWN: Alabama sophomore quarterback Bryce Young has been fantastic on third down in his first season as the Crimson Tide's starting quarterback. He is completing 76.5 percent of his third down pass attempts (62-81) for 928 yards with 10 touchdowns and three interceptions. Young has converted first downs on 49 of those 81 third-down tries (60.5 percent), while he is boasting a passer efficiency rating of 206.1 (NCAA) and 137.8 (NFL) on third down. In all, Young has guided the Alabama offense to the No. 1 third-down conversion percentage in the nation (56.6 percent) after defeating New Mexico State on Nov. 13.

94-YARD TOUCHDOWN: Bryce Young's 94-yard touchdown pass to Jameson Williams against then-No. 14/16 Miami on Sept. 4 tied for the second-longest touchdown pass in program history. The Young pass matched Freddie Kitchens' pass to Michael Vaughn against Florida on Dec. 7, 1996, and Mac Jones' connection with Jaylen Waddle against Louisiana on Sept. 29, 2018. The longest touchdown pass in program history is AJ McCarron's throw to Amari Cooper at Auburn on Nov. 30, 2013 (99 yards). Heading into Week 11 against New Mexico State, Young's 94-yard touchdown pass remains the longest in the Southeastern Conference this season.

WILLIAMS, GO LONG: Jameson Williams has been a consistent and explosive threat for the Crimson Tide, leading the team in receiving yards (1,028) and receiving touchdowns (10). After his performance against New Mexico State on Nov. 13, Williams ranks second in the SEC and 13th nationally for yards per reception at 20.16. Williams caught his seventh reception of at least 55 yards or more against LSU on Nov. 6, connecting with Bryce Young on a 58-yard touchdown catch. In total, Williams has eight receptions of 50 yards or more in 2021, with seven of those eight plays resulting in a touchdown. Williams caught his third reception of at least 75 yards this season with his 75-yard touchdown grab in the third quarter at Mississippi State on Oct. 16. It followed Williams' 94-yard touchdown pass against then-No. 14/16 Miami on Sept. 4 and his 81-yard reception against Southern Miss on Sept. 25. He is the first Alabama receiver since Amari Cooper in 2014 with at least three 70-plus yard receptions in a single season.

ALABAMA'S 1K CLUB: Wide receiver Jameson Williams has made an instant impact during his short time with the Crimson Tide. The Ohio State transfer has totaled 100-plus yards on five occasions this season, including four of his last five games and three straight contests heading into the Arkansas matchup, to total an Alabama-leading 1,028 receiving yards on the season. His 158-yard performance against New Mexico State on Nov. 13 pushed the junior past the 1,000-yard receiving marker for the season, making him just the 12th Alabama wideout to go over 1,000 yards in a single season in program history and the 10th under head coach Nick Saban.

Alabama Single-Season Receiving Yards List

Rank	Player	Year	Yards (Receptions)	
1.	DeVonta Smith	2020	1,856 (117)	
2.	Amari Cooper	2014	1,727 (124)	
3.	Jerry Jeudy	2018	1,315 (68)	
4.	DeVonta Smith	2019	1,256 (68)	
5.	Jerry Jeudy	2019	1,163 (73)	
<u>.</u>	Julio Jones	2010	1,133 (78)	
7.	DJ Hall	2006	1,056 (62)	
8.	Calvin Ridley	2015	1,045 (89)	
9.	JAMESON WILLIAMS	2021	1,028 (51)	

BIG GAME B-ROB: Brian Robinson Jr. has been the Tide's workhorse back so far this season, leading UA in attempts (164), yards (823) and rushing touchdowns (14). Those numbers have been impressive in SEC action, over the last six games and against top 25 teams. He is averaging 99.0 ypg with 11 touchdowns and 4.2 yards per carry in league play, while averaging 102.5 yards per game over the last six contests with 12 touchdowns. Robinson Jr. has 309 yards and five touchdowns in three games against ranked teams, including a 171-yard performance against then-No. 12/12 Ole Miss.

B-ROB COMING ON: Alabama senior running back Brian Robinson Jr. has waited patiently for his opportunity to be the Crimson Tide's "RB1" and in his fifth year that is exactly what he has become. Robinson Jr. has 823 yards through nine games (91.4 yards per game/5.0 yards per carry) this season, while recording 14 touchdowns. Robinson Jr. has totaled 2,184 rushing yards in his career, which ranks 18th on the career rushing yards list. Additionally, the Tuscaloosa native has contributed 29 rushing scores for his career, a number that is tied for 10th on the Alabama career list.

Alabama Career Rushing Yards List

Rank	Player	Years	Rushing Yards	
14.	Sherman Williams	1991-94	2,486	
15.	Eddie Lacy	2010-12	2,402	
16.	Shaud Williams	2002-03	2,288	
17.	Ricky Moore	1981-84	2,270	
18.	BRIAN ROBINSON JR.	2017-Present	2,184	

Alabama Career Rushing Touchdowns List

Rank	Player	Years	Rushing TDs	
6.	Trent Richardson	2009-11	35	
7.	Johnny Musso	1969-71	34	
8.	Bobby Humphrey	1985-88	33	
9.	Eddie Lacy	2010-12	30	
10.	BRIAN ROBINSON JR.	2017-Present	29	
	Tony Nathan	1975-78		

ALABAMA IN THE COACHES POLL

The Crimson Tide has enjoyed much success in the coaches' rankings over the past half century. The United Press International debuted the coaches poll in 1950 and ran the poll through the 1990 season. USA TODAY has administered the poll for the past 31 seasons (1991-2021) with the AFCA coming on the title sponsor of the poll at the start of the 2021 season. Alabama was ranked No. 1 in the 2010 preseason coaches poll after starting out the 2009 preseason poll at No. 5. Alabama remained in the top five the entire season, reaching No. 1 after defeating Florida in the SEC Championship and holding the position to claim the national championship after defeating Texas in Pasadena. The Tide then claimed the No. 1 spot to close out the 2011, 2012, 2015, 2017 and 2020 seasons. The Tide has compiled four UPI (1961, 1964, 1973 and 1979) and seven USA TODAY (1992, 2009, 2011, 2012, 2015, 2017 and 2020) coaches poll national titles.

USA TODAY COACHES TOP 25 (WEEK 12)

				Previous
Rank	Team (FPV)	Record	Points	Rank
1	Georgia (62)	10-0	1,550	1
2	ALABAMA	9-1	1,464	2
3	Cincinnati	10-0	1,401	3
4	Ohio State	9-1	1,363	5
5	Oregon	9-1	1,320	6
6	Notre Dame	9-1	1,181	7
7	Michigan	9-1	1,153	8
8	Michigan State	9-1	1,139	9
9	Oklahoma State	9-1	1,102	10
10	OLE MISS	8-2	948	12
11	Oklahoma	9-1	878	4
12	Wake Forest	9-1	847	13
13	Baylor	8-2	826	18
14	lowa	8-2	637	14
15	BYU	8-2	605	15
16	TEXAS A&M	7-3	560	11
17	Houston	9-1	541	17
18	UTSA	10-0	528	16
19	Pittsburgh	8-2	446	22
20	Wisconsin	7-3	407	24
21	Louisiana	9-1	239	25
22	ARKANSAS	7-3	212	-
23	San Diego State	9-1	210	-
24	NC State	7-3	138	19
25	Utah	7-3	133	-

Others Receiving Votes: Kentucky 113. SMU 45, Coastal Carolina 34, Appalachian State 31, **MISSISSIPPI STATE 26**, Penn State 20, **AUBURN 18**, Utah State 9, Purdue 7, Louisville 5, Kansas State 4, Fresno State 4, Clemson 4, Arizona State 2.

2021 Opponents in BOLD

2021 COACHING STAFF PLAYERS OF THE WEEK

The Alabama coaching staff recognizes players of the week after each game. Below is a game-by-game look at the winners.

MIAMI (ANNOUNCED SEPT. 5)

Offense	Darian Dalcourt, Cameron Latu, John Metchie III, Bryce Young
Defense	Will Anderson Jr., Jalyn Armour-Davis
Specialists	Will Reichard

MERCER (ANNOUNCED SEPT. 12)

Offense JoJo Earle, Evan Neal Defense Christian Harris, Kool-Aid McKinstry, Drew Sanders Specialists Jase McClellan

FLORIDA (ANNOUNCED SEPT. 19)

Offense	Jase McClellan, Brian Robinson Jr.
Defense	Will Anderson Jr., Phidarian Mathis
Specialists	Jordan Battle

SOUTHERN MISS (ANNOUNCED SEPT. 26)

Offense	Roydell Williams, Bryce Young
Defense	Will Anderson Jr., Christian Harris
Specialists	Slade Bolden, Javlen Moody, Jameson Williams

OLE MISS (ANNOUNCED OCT. 3)

Offense	Javion Cohen, Darrian Dalcourt, Emil Ekiyor Jr., Evan Neal,
	Chris Owens, Kendall Randolph, Brian Robinson Jr.
Defense	Will Anderson Jr., Jordan Battle, DeMarcco Hellams,
	Phidarian Mathis
Specialists	Jaylen Moody

TEXAS A&M (ANNOUNCED OCT. 10)

Offense	Brian Robinson Jr., Jameson Williams
Defense	DJ Dale
Specialists	Ja'Corey Brooks, Will Reichard

MISSISSIPPI STATE (ANNOUNCED OCT. 17)

Offense	John Metchie III, Brian Robinson Jr., Bryce Young
Defense	Will Anderson Jr., Jalyn Armour-Davis, Jordan Battle,
	Josh Jobe, Henry To'oTo'o
Specialists	Slade Bolden, Ja'Corey Brooks, Will Reichard,
	Jameson Williams

TENNESSEE (ANNOUNCED OCT. 24)

	. ,
Offense	John Metchie III, Evan Neal, Brian Robinson Jr., Bryce Young
Defense	Will Anderson Jr., Jalyn Armour-Davis, DeMarcco Hellams,
	Hanny Tata Tata
	Henry To'oTo'o
Constaliate	Dama we Kanna du
Specialists	Demouy Kennedy
	, , ,

LSU (ANNOUNCED NOV. 7)

Uttense	Jameson Williams
Defense	Will Anderson Jr., Jordan Battle, Phidarian Mathis,
	Dallas Turner
Specialists	Jordan Battle, Slade Bolden, JoJo Earle

NEW MEXICO STATE (ANNOLINCED NOV 14)

Offense	Evan Neal, Brian Robinson Jr., Bryce Young
Defense	Will Anderson Jr., Jalyn Armour-Davis, Jordan Battle
Specialists	Slade Bolden, Demouy Kennedy, Christian Leary,
	DeVonta Smith

ARKANSAS (ANNOUNCED NOV. 21)

Offense Defense Specialists

AUBURN (ANNOUNCED NOV. 28)

Offense Defense Specialists **30-OR-MORE IN 34 STRAIGHT:** Alabama set the all-time FBS record for scoring at least 30 points in consecutive games with 34 following the Tide's 52-24 win against Tennessee on Oct. 23. The streak started with a 42-3 triumph over Duke on Aug. 31, 2019 and ended with a 20-14 win against LSU on Nov. 6, 2021. UCF previously held the record of scoring 30-or-more points in 31 straight games from 2017-19. UA has scored 30-or-more points in 40 of 42 games, dating back to the 2018 season.

40-OR-MORE SINCE 2018: Alabama has scored 40-or-more points on 38 occasions in the last 51 games. Thirty-eight leads the nation for scoring 40-or-more points since the start of the 2018 season. Ohio State has the second-most instances of scoring 40-or-more points in that time frame (30 of 47), while Oklahoma follows in third (29 of 49).

Scoring 40-or-More Points Since 2018

Team		40-or-More Points/Total Games	Percent 74.51%	
1. ALABAMA		38/51		
2.	Ohio State	30/47	63.83%	
3.	Oklahoma	29/49	59.18%	
4.	Clemson	29/51	56.86%	
5.	UCF	22/45	48.89%	

OPENING DRIVE TOUCHDOWNS: The Crimson Tide has won 47 of its last 48 games when scoring a touchdown on the first offensive possession of the game, thanks to Brian Robinson Jr.'s eight-yard touchdown rushing against Tennessee on Oct. 23. The Tide's lone loss when scoring on the opening drive during that stretch came at Texas A&M on Oct. 9.

SCORING STREAK CONTINUES: Alabama extended its school record for consecutive games with a score to 278 against New Mexico State on Nov. 13, thanks to Jameson Williams' 50-yard scoring reception in the first quarter against the Aggies. The Tide was last held off the scoreboard in a 9-0 loss to Auburn on Nov. 18, 2000. Alabama owns a 222-56 (.799) record over the course of the current streak.

BIG POINTS vs. THE SEC: Last season, Alabama defeated Kentucky by a 60-point margin with a final score of 63-3 on Nov. 21, 2020. The win against the Wildcats was the Crimson Tide's seventh 50-plus point victory over a Southeastern Conference opponent under head coach Nick Saban. For perspective, since Saban's arrival in 2007, the rest of the SEC has only combined for seven 50-point victories in league play over that span.

Date	Opponent	Final Score (Margin)
Sept. 30, 2017	Ole Miss	66-3 (63)
Nov. 21, 2020	Kentucky	63-3 (60)
Sept. 23, 2017	Vanderbilt	59-0 (59)
Oct. 18, 2014	Texas A&M	59-0 (59)
Sept. 15, 2018	Ole Miss	62-7 (55)
Oct. 19, 2013	Arkansas	52-0 (52)
Sept. 15, 2012	Arkansas	52-0 (52)

600+ YARDS OF TOTAL OFFENSE: Alabama eclipsed the 600-plus yard marker for the 12th time in program history by rolling up 606 yards of total offense against Southern Miss on Sept. 25. The Crimson Tide reached the 600-yard plateau four times last season. During the 2020 campaign, the Tide first rolled up 723 yards at Ole Miss on Oct. 10 before producing 650 at LSU on Dec. 5. Two weeks later, the Crimson Tide posted 605 yards of total offense against Florida in the SEC Championship Game on Dec. 19 before pairing with Ohio State on Jan. 11.

500+ YARDS OF TOTAL OFFENSE: Alabama recorded 587 yards of total offense against New Mexico State on Nov. 13, marking the 46th time in the last 95 games (dating to the start of the 2015 season) that the Crimson Tide has eclipsed the 500-yard mark, and the fifth instance this season. Alabama went over the 500-yard marker in eight of 13 games during the 2020 national championship run and nine of 13 total contests in 2019. The 2018 season saw UA set the Alabama single-season record with 500 or more yards in 12 of 15 games.

400+ YARDS OF TOTAL OFFENSE: Alabama has gained 400-plus yards of total offense in 48 of its last 51 games, a stretch that began on Sept. 1, 2018 in the season opener against Louisville. The only three instances in which the Crimson Tide did not eclipse the 400-plus yards of total offense mark during that span was against Tennessee on Oct. 19, 2019 (373), at then-No. 11/9 Florida on Sept. 18, 2021 (331) and against LSU on Nov. 6, 2021 (308).

BALL PROTECTION: In the last 187 games, dating back to the start of the 2008 season, Alabama has turned the ball over only 202 times (112 fumbles, 90 interceptions) for 1.08 turnovers per game. Since 2009, the Tide has turned the ball over only 184 times in 176 games (1.05/game). The 184 turnovers since 2009 includes 72 interceptions in 4,612 attempts (1 INT every 64.1 attempts) by UA starting quarterbacks and 31 lost fumbles in 4,696 carries (one fumble lost every 151.5 carries) by the Tide's top two running backs.

DEFENSIVE NOTES

SPENDING TIME IN THE BACKFIELD: Alabama head coach Nick Saban talks more about "affecting the quarterback" than he does sacks, and even though Will Anderson Jr. has 12.5 sacks and 24 tackles for loss – both national bests in 2021 – Anderson Jr. has been a force in the Crimson Tide's rush defense, helping the unit rank third nationally, allowing just 8.15 yards per game. He has also been credited with a teamhigh 34 pressures by the Alabama coaching staff.

Alabama Single-Season Sacks List

Rank	Player	Year	Total Sacks (Yards)
1.	Derrick Thomas	1988	27.0 (-204 yards)
2	Derrick Thomas	1987	18.0 (-142 yards)
3.	WILL ANDERSON JR.	2021	12.5 (-72 YARDS)

Alabama Single-Season Tackles for Loss List

Rank	Player	Year	Total TFL (Yards)
1.	Derrick Thomas	1988	39.0 (-250 yards)
2	Wallace Gilberry	2007	27.0 (-99 yards)
3.	WILL ANDERSON JR.	2021	24.0 (-96 YARDS)

WILL ANDERSON JR. KEEPS GETTING BETTER: Linebacker Will Anderson Jr. ranks first in the nation in both sacks (12.5 sacks/1.25 pg) and tackles for loss (24.0 TFL/2.4 pg) through 10 games. He recorded at least one tackle for loss in 9-of-10 games in 2021, while posting a career-high four (-35 yards) at Mississippi State on Oct. 16 and against LSU (-13 yards) on Nov. 6. He has recorded sacks in 7-of-10 games and has at least 1.5 sacks in four straight contests. His four sacks at Mississippi State on Oct. 16 matched Derrick Thomas for the second-most in a game in school history (Thomas also had a five-sack game).

HISTORIC PACE: Will Anderson Jr. not only leads the country in sacks and tackles for loss, but the sophomore is on a historic pace compared to past Alabama greats. Derrick Thomas' career sack numbers have always seemed unreachable in today's game of football, but Anderson Jr. is doing his best to keep pace. In 22 career games, Anderson Jr. has 19.5 sacks, which averages out to .89 sacks per game. Thomas finished his Alabama career with 52 sacks in 49 career games, a ratio of 1.06 sacks per game. For comparison, Jonathan Allen and Kindal Moorehead rank second and third in career sacks. Their sacks-per-game ratio is .50 for Allen and .52 for Moorehead. Anderson Jr. is actually averaging more tackles per loss per game (1.50 or 34.5 in 23 games) than Thomas did (1.39 or 68 in 49 games).

ANDERSON JR. RANKED HIGH: Pro Football Focus grades every play of the college football season and Will Anderson Jr.'s efforts have certainly stood out in 2021. The sophomore ranks second in total pressures among all defenders with 60 through 10 games – those 60 pressures include sacks, quarterback hits and quarterback pressures. Anderson Jr. also ranks second with 39 hurries and seventh in quarterback hits with 11. He is sixth in their PRP metric at 11.6, which combines sacks, hits and hurries relative to how many times they rush the passer.

DEFENSE SINCE A&M: Alabama's defense is one of the best in the nation and has been all season, ranking third nationally against the rush (81.5 ypg) and fifth in total defense (288.3 ypg) for the entire year. However, the unit's play has been markedly better since a 41-38 loss on a field goal as time expired at Texas A&M on Oct. 9. Since the loss to the Aggies, the Crimson Tide defense is allowing just 12.5 points per game (50 points), 269.8 total yards a game (1,079 yards), 45.5 rushing yards per game (182 yards) and 224.3 passing yards per game (897 yards). That includes holding Mississippi State and New Mexico State without touchdowns and allowing the Bulldogs and Aggies to gain just minus-1 and nine rushing yards, respectively. The Tide limited Tennessee to only 65 yards rushing and 347 total yards, while limiting LSU to 186 passing yards and 295 total yards.

TURNOVERS, TURNOVERS, TURNOVERS: Alabama has forced at least one turnover in 88 of the last 95 contests dating back to the start of the 2015 season. During the current run, Alabama has forced 158 turnovers (103 interceptions, 55 fumbles) and returned 37 of those miscues for touchdowns. The Crimson Tide ranks 35th nationally and third in the Southeastern Conference in turnovers gained with 16 this season. UA also is tied for 14th nationally and ranks second in the conference for turnover margin at plus .80.

HOLDING OPPONENTS UNDER 200: New Mexico State's 138 yards of total offense on Nov. 13 of this season marked the 54th time in the last 190 games under Nick Saban (since the start of the 2008 season) that the Crimson Tide defense has held the opposition to fewer than 200 yards of total offense.

Fewest Total Yards Allowed under Nick Saban

Yards Allowed	Opponent	Date
78	at Vanderbilt	Sept. 23, 2017
84	Chattanooga	Nov. 21, 2009
90	Kent State	Sept. 3, 2011
92 92	ULM	Sept. 26, 2015
92	LSU	Jan. 9, 2012
108	Tennessee	Oct. 21, 2017

HARD TO FIND THE END ZONE AGAINST THE TIDE: Since the start of the 2009 season, no team has allowed fewer touchdowns than the Crimson Tide. Alabama has surrendered only 295 touchdowns over the last 176 games. That is 59 fewer than the second most in the nation (Wisconsin with 354).

Fewest TDs Allowed since 2009

Те	am	Touchdowns
1.	ALABAMA	295
2.	Wisconsin	354
3.	lowa	366
4.	LSU	385
5.	Florida	387

SHUTOUTS SINCE 2007: Since head coach Nick Saban arrived in 2007, Alabama has recorded 24 shutouts, including 12 in Southeastern Conference play. With its 41-0 win over Mississippi State on Halloween night of last season, the Crimson Tide defense has 10 more shutouts than its nearest competitor over that span. Ranking second in shutouts during that time is Ohio State with 14.

TOUGH SLEDDING ON THE GROUND: Alabama's defense has been a force in the run game since head coach Nick Saban's arrival on campus. More recently, the Crimson Tide has given up just 63 rushing scores in the last 95 games, dating to the start of the 2015 season. The Crimson Tide allowed 11 rushing touchdowns in 2018 after allowing only nine rushing touchdowns in 2017. The Tide defense led the nation in 2016 with five rushing touchdowns allowed, one year after giving up just seven rushing scores through 15 games in 2015, the second-lowest total in the country. Since Saban arrived in 2007, the Crimson Tide has allowed 121 rushing touchdowns. Iowa is No. 2 in that category, giving up 160 since 2007, followed by Ohio State at 177, and Utah, who ranks fourth, at 179. TCU (207) rounds out the group at No. 5.

Fewest Rushing Touchdowns Allowed (FBS teams since 2007)

1.	ALABAMA	121
2.	lowa	160
3.	Ohio State	177
4.	Utah	179
5.	TCU	207

RUSHING DEFENSE: UA has surrendered only 29 individual 100-yard rushing performances dating back to the 2005 season, a mark that is the fewest in the nation. Since head coach Nick Saban's arrival in 2007, the Tide has allowed 29 players to rush for more than 100 yards in a game.

1.	ALABAMA	29
2.	Ohio State	39
3.	Boston College	56
4.	Boise State	58
5.	Penn State	66

10 POINTS OR LESS: Alabama's trademark has been its defense ever since head coach Nick Saban's arrival on campus in 2007. Since that first season in Tuscaloosa, Saban-coached defenses have held the Crimson Tide's opponents to 10 points or less on 96 occasions. Dating back to the start of the 2015 season, UA's defense has limited the opposition to 10 or fewer points 40 times across 95 total contests.

Opponents Held t	to 10 Points or Less Under Nick Saban	
Year	10 Points or Less Games/Games	Shutouts
2021	2/10	0
2020	3/13	1
2019	6/12	0
2018	5/15	2
2017	9/14	2
2016	9/15	2
2015	6/15	2
2014	7/14	2
2013	9/13	3
2012	7/14	4
2011	9/13	3
2010	8/13	0
2009	7/14	1
2008	7/14	2
2007	2/13	0

SPECIAL TEAMS NOTES

UP AND GOOD: Placekicker Will Reichard has made 24 of his last 27 field goals. During that stretch, he recorded a nation-leading 19 straight field-goal makes, a streak that began at South Carolina on Sept. 14, 2019 and ended against Mercer on Sept. 11, 2021. The junior is 10-of-13 on field goals this year, including 4-for-6 from beyond 40 vards.

REICHARD FROM 50-PLUS: Will Reichard connected on a 51-yard field goal in the second quarter against then-No. 14/16 Miami on Sept. 4, helping Alabama to a 20-0 lead. It marked the second-longest field goal in his career, only behind his 52-yard field goal made against then-No. 3/3 Georgia on Oct. 17, 2020. With Reichard's 51-yard field goal in the 2021 season opener, he owns the Crimson Tide's only two 50-or-more yard field goals since Adam Griffith connected from 50 yards against Auburn on Nov. 28 2015

SCOOP AND SCORE: Alabama recorded its 84th non-offensive touchdown in the Nick Saban era against Texas A&M on Oct. 9, when King Mwikuta recovered a blocked punt in the Aggies end zone, thanks to Ja'Corey Brooks' block. It marked Mwikuta's first career touchdown and the Crimson Tide's second blocked punt return for a touchdown in 2021. Jase McClellan scored the season's first on a 33-yard blocked punt by linebacker Chris Braswell in the home opener against Mercer on Sept. 11.

GETTING TO THE PUNTER: The Crimson Tide's punt return unit has been effective at getting to the opposing punter this season. Through 10 games, Alabama has blocked three punts, returning one of those for a score. The three blocked punts is the most since the 2019 squad recorded three over the 13-game season.

TWO FOR NO. 1: Jameson Williams recorded two touchdowns off a pair of kickoff returns against Southern Miss on Sept. 25, marking the first time any Alabama player has ever scored on two kickoff returns in a single game. Williams' first kickoff return for a touchdown, which happened on the game's opening kickoff, went for 100 yards to mark the eighth 100-yard kickoff return in program history. Tyrone Prothro was the latest Crimson Tide player to record a 100-yard kickoff return (at Kentucky on Oct. 9, 2004), while Gary Martin was the last Alabama player to record a 100-yard kickoff return for a touchdown on the opening drive (at Miami on Dec. 7, 1963). Williams' two kickoff returns marked Alabama's 27th and 28th kickoff returns for touchdown in school history. Jaylen Waddle was the last Alabama player to record a kickoff return for a touchdown when he did so at Auburn on Nov. 20, 2019 (98 yards). Williams' couple of scores marked the seventh and eighth kickoff returns for a touchdown under Saban.

2021 PRESEASON ALL-SEC TEAM

First Team (8) Will Anderson Jr. Christian Harris Josh Jobe Phidarian Mathis

John Metchie III Malachi Moore Evan Neal Henry To'oTo'o

Second Team (5) Jordan Battle Jahleel Billingsley Emil Ekiyor Jr. LaBryan Ray

Will Reichard

Third Team (3) Christopher Allen DJ Dale Brian Robinson Jr.

PAGE 10

SERIES NOTES

THE ALABAMA-ARKANSAS SERIES: Alabama and Arkansas will meet for the 32nd time on Saturday afternoon. The Crimson Tide leads the all-time series, 24-7-0 (21-8 NCAA), and won last year's meeting, 52-3, in Fayetteville to close out the regular season. Alabama has won the last 14 meetings between the two schools, including a 48-7 finish in the Hogs' last trip to Tuscaloosa on Oct. 26, 2019.

Arkansas	(UA leads	. 24-7: 21-8 a	fter vacations	and forfeits)
Annouo	(on loud	, , 0 0	ntor vaoationo	unu iononoj

Date	Result	Site	Score	Total
Jan. 1, 1962	W	N*	10-3	10-3
Jan. 1, 1980	W	N*	24-9	34-12
Sept. 19, 1992	W	A**	38-11	72-23
Sept. 18, 1993	&W	Н	43-3	115-26
Sept. 17, 1994	W	А	13-6	128-32
Sept. 16, 1995	L	Н	19-20	147-52
Sept. 21, 1996	W	A**	17-7	164-59
Sept. 20, 1997	L	Н	16-17	180-76
Sept. 26, 1998	L	А	6-42	186-118
Sept. 25, 1999	W	Н	35-28	221-146
Sept. 23, 2000	L	А	21-28	242-174
Sept. 22, 2001	W	Н	31-10	273-184
Sept. 28, 2002	W	А	30-12	303-196
Sept. 27, 2003	L/20T	Н	31-34	334-230
Sept. 25, 2004	L	А	10-27	344-257
Sept. 24, 2005	%W	Н	24-13	368-270
Sept. 23, 2006	L/20T	А	23-24	391-294
Sept. 15, 2007	&W	Н	41-38	432-332
Sept. 20, 2008	W	А	49-14	481-346
Sept. 26, 2009	W	Н	35-7	516-353
Sept. 25, 2010	W	А	24-20	540-373
Sept. 24, 2011	W	Н	38-14	578-387
Sept. 15, 2012	W	А	52-0	630-387
Oct. 19, 2013	W	Н	52-0	682-387
Oct. 11, 2014	W	А	14-13	696-400
Oct. 10, 2015	W	Н	27-14	723-414
Oct. 8, 2016	W	А	49-30	772-444
Oct. 14, 2017	W	Н	41-9	813-453
Oct. 6, 2018	W	А	62-31	875-484
<u>Oct. 26, 2019</u>	W	Н	48-7	923-491
Dec. 12, 2020	W	A	52-3	975-494

*Sugar Bowl (New Orleans, La.)

**Little Rock, Ark.

&Later forfeited per NCAA ruling

%Later vacated per NCAA ruling

ARKANSAS SERIES IN THE SABAN ERA: The Crimson Tide is undefeated against the Razorbacks since head coach Nick Saban arrived in Tuscaloosa with a 14-0 record during his tenure. In the 14 matchups under Saban, Alabama has outscored Arkansas by a 584-200 margin. On the defensive side of the ball, the Tide has limited the Hogs to less than 10 points in six of the 14 games, including back-to-back shutouts in 2012 and 2013. More recently, Alabama has outscored the Hogs, 252-80, over the last five matchups and totaled 41-or-more points in each of those games.

SABAN VS. ARKANSAS: Alabama head coach Nick Saban is 17-2 (16-2 after vacations) against Arkansas, with his only two losses coming in his first three years at LSU (2000 and 2002). Saban's losses to Arkansas came in War Memorial Stadium in Little Rock, Ark. Saban is undefeated against the Razorbacks in Baton Rouge, Fayetteville and Tuscaloosa.

Saban vs. Arkansas (Saban leads, 17-2; 16-2 after vacations)

Date	Result	Site	Score
Nov. 24, 2000	L	А	3-14
Nov. 23, 2001	W	Н	41-38
Nov. 29, 2002	L	А	20-21
Nov. 28, 2003	W	Н	55-24
Nov. 26, 2004	W	А	43-14
Sept. 15, 2007	%W	Н	41-38
Sept. 20, 2008	W	А	49-14
Sept. 26, 2009	W	Н	35-7
Sept. 25, 2010	W	А	24-20
Sept. 24, 2011	W	Н	38-10
Sept. 15, 2012	W	А	52-0
Oct. 19, 2013	W	Н	52-0
<u>Oct. 11, 2014</u>	W	А	14-13
Oct. 10, 2015	W	Н	27-14
Oct. 8, 2016	W	А	49-30
Oct. 14, 2017	W	Н	41-9
Oct. 6, 2018	W	А	62-31
Oct. 26, 2019	W	Н	48-7
Dec. 12, 2020	W	А	52-3
%Later vacated per NC	ΔΔ ruling		

%Later vacated per NCAA ruling

GENERAL NOTES

SABAN MOVING UP SEC WINS LIST: Alabama head coach Nick Saban's 139 conference wins (including SEC championship games) are second on the SEC career conference wins list. Saban ranks first in league history in SEC regular season winning percentage at .827 (139-29). He is also second in SEC history in winning percentage in all games at .847 (221-40). Additionally, Saban is second on the league's career wins list at 221 victories.

SEC Regular Season Conference Victories*

	Coach	School(s)	Wins
1.	Paul "Bear" Bryant	Kentucky 1946-53/Alabama 1958-82	159
2.	NICK SABAN	LSU 2000-04/Alabama 2007-Present	139
3.	Steve Spurrier	Florida 1990-2001/South Carolina 2005-15	131
4.	Johnny Vaught	Ole Miss 1947-70, 1973	106
5.	Vince Dooley	Georgia 1964-88	105

SEC Regular Season Conference Winning Percentage*#

	Coach	School(s)	Pct.				
1.	NICK SABAN	LSU 2000-04/Alabama 2007-Present	.827				
2.	Robert Neyland	Tennessee 1926-34, 1936-40, 46-52	.787				
3.	Frank Thomas	Alabama 1931-46	.765				
4.	Paul "Bear" Bryant	Kentucky 1946-53/Alabama 1958-82	.764				
5.	Urban Meyer	Florida 2005-10	.750				

Regular Season Victories - All Games*

	Coach	School(s)	Wins				
1.	Paul "Bear" Bryant	Kentucky 1946-53/Alabama 1958-82	292				
2.	NICK SABAN	LSU 2000-04/Alabama 2007-Present	221				
3.	Steve Spurrier	Florida 1990-2001/South Carolina 2005-15	206				
		Georgia 1964-88	201				
5.	Dan McGugin	Vanderbilt 1904-17, 1919-34	197				
*_	* - all categories include SEC Championship Games: # - minimum five vears						

* - all categories include SEC Championship Games; # - minimum five years

MOST WINS BY ACTIVE HEAD COACH: Alabama head coach Nick Saban's 265 career wins are the most career victories by an active FBS head coach. Saban ranks one win ahead of North Carolina's Mack Brown, who has 264, with Notre Dame's Brian Kelly close behind in third, collecting 261 career wins across his stops.

	Wins		
1.	NICK SABAN	ALABAMA	265
2.	Mack Brown	North Carolina	264
3.	Brian Kelly	Notre Dame	261
4.	Kirk Ferentz	lowa	188
5.	Willie Fritz	Tulane	184

159-8 UNDER SABAN WHEN LEADING AT THE HALF: Under head coach Nick Saban, Alabama is 159-8 (.952) when leading at the half. UA is also 143-4 (.973) when leading by seven or more points at the break during the Saban era. The Crimson Tide has held the lead in 76 of its last 95 games dating back to the start of the 2015 season.

ALABAMA'S TV RECORD: Alabama's matchup against New Mexico State on Nov. 13 was the Tide's 454th televised game. Alabama has compiled a 313-137-4 (.794) all-time record in televised games (not including pay-per-view, tape-delayed or closed-circuit telecasts).

174 NATIONAL TV APPEARANCES IN 189 GAMES: Alabama's matchup against Arkansas on Saturday, Nov. 20 will be its 174th nationally televised game since the start of the 2008 season, including every contest since the start of 2014.

RETURNING SUCCESS: The Alabama Crimson Tide welcomes back 13 starters and 50 lettermen for the 2021 season. On offense, 23 letterwinners and three starters return, while the defense will have 23 lettermen and nine starters back on the field, with one starting specialist returning. On defense, the Tide welcomes back nine starters from a unit that was playing its best football at the end of the year, while adding one impact transfer. Linebacker Christian Harris returns to anchor the middle of the defense with Tennessee transfer Henry To'oTo'o entering the fray at the other middle linebacker position. At outside linebacker, Alabama welcomes back Shaun Alexander National Freshman of the Year Will Anderson Jr. and redshirt senior Christopher Allen. The outside linebacker group will be bolstered by sophomores Chris Braswell and Drew Sanders to mix with some of nation's top recruits at the position. The defensive front will be led by redshirt seniors Phidarian Mathis and LaBryan Ray. Joining them are juniors Byron Young and Justin Eboigbe. The Tide's secondary will be anchored by senior Josh Jobe at cornerback and junior Jordan Battle at safety. The star position features both sophomores Malachi Moore and Brian Branch. DeMarcco Hellams and Daniel Wright bring a wealth of starting experience back to the second safety spot and Marcus Banks leads a contingent at the second cornerback position that includes incoming freshman Kool-Aid McKinstry. The offensive side of the football will feature a mostly new cast for the 2021 season. The Crimson Tide returns only three starters from last year's record-breaking squad - wide receiver John Metchie III and offensive linemen Evan Neal and Emil Ekiyor Jr. Metchie III will take the lead as the Tide's primary wide receiver in 2021 after the departure of four first round NFL Draft picks over the past two seasons at the position. Alabama landed transfer Jameson Williams from Ohio State to bolster the position with a bevy of young talent already in place, including Javon Baker, Traeshon Holden, Thaiu Jones-Bell, Agiye Hall, Ja'Corey Brooks, Christian Leary and JoJo Earle. At running back, Brian Robinson Jr. returns for his fifth year. Trey Sanders, Jase McClellan and Roydell Williams join Robinson Jr. to make up one of the deepest backfields in college football. Bryce Young, Paul Tyson and Jalen Milroe competed all spring for the starting guarterback job. Ekiyor Jr. and Neal return to anchor the offensive front. Jahleel Billingsley, Cameron Latu and Major Tennison return at tight end. Returner Will Reichard was a perfect 98-of-98 on kicks last season, including 14-of-14 on field goals.

NEW HIRES: Saban's 2021 coaching staff features five new faces in Bill O'Brien (offensive coordinator/quarterbacks), Drew Svoboda (special teams coordinator/tight ends), Doug Marrone (offensive line), Robert Gillespie (running backs) and Jay Valai (cornerbacks).

A DOZEN OF YOUR BEST: For the 12 seasons from 2009-20, Alabama won 151 games and lost 15, which is a .910 winning percentage. That's the best success rate across a dozen seasons for any major-college football program since 1900, passing Oklahoma's .909 mark from 1947-58, a span that included the Sooners' record 47-game winning streak.

SIX RINGS IN 12 SEASONS: The Crimson Tide's win in the 2021 College Football Playoff National Championship Game helped Alabama claim its sixth national title in the last 12 seasons, making UA the first team in the Associated Press Poll era (since 1936) to win six championships over a 12-season span. The only other team in college football history to win six titles in a quarter of a century or less was also Alabama, coming across a 19-season stretch from 1961-79.

THREE DECADES OF SABAN: Alabama head coach Nick Saban has claimed six national titles during his time with the Crimson Tide and seven across his collegiate head coaching career. With Alabama's win in the 2021 College Football Playoff National Championship Game, Saban became the first head coach to win an Associated Press/ Coaches Poll National Championship in three different decades - the 2000s, the 2010s and the 2020s. Saban's first national championship came in 2003 at LSU, six seasons before he came to Tuscaloosa and captured the crown in 2009. The 2010s saw Saban win national titles in 2011, 2012, 2015 and 2017, while his most recent one came last season on Jan. 11, 2021.

SIGN WITH THE TIDE, LEAVE WITH A RING: Since Nick Saban's arrival at Alabama in 2007, members of each one of his recruiting classes have won at least one national championship. The 2009 class tops the list with three to their name while the 2008, 2010, 2011, 2012, 2014, 2015 and 2017 classes each achieved two national titles during their time in Tuscaloosa. The 2007, 2013, 2016, 2018, 2019 and 2020 classes can each claim one national title with the latter group still having time to add to that number.

TWO UNDEFEATED TITLES: Alabama completed the perfect season, finishing 2020 with a 13-0 record. The 13-0 mark was the Crimson Tide's second undefeated national championship season during the BCS/CFP era, joining the 2009 edition of the Tide that went 14-0. The two undefeated national titles paired UA with Florida State (1999 and 2013) as the only programs to produce multiple undefeated seasons during the BCS/CFP era. Alabama was also the 52nd undefeated national champion during the Associated Press Poll era.

ALABAMA WINS 28th SEC CHAMPIONSHIP: With its 52-46 win over then-No. 7/11/11 Florida in the 2020 Southeastern Conference Championship Game on Dec. 19, Alabama captured its 28th SEC title. The Crimson Tide has won six of the last eight league crowns (2012, 2014, 2015, 2016, 2018, 2020) and is unbeaten in its last seven SEC Championship Game appearances (2009, 2012, 2014, 2015, 2016, 2018, 2020).

MAKING IT TO 13: Alabama's dominant 52-24 win over then-No. 3/3/3 Ohio State in the 2021 College Football Playoff National Championship capped off a perfect 13-0 season for the Crimson Tide. In what proved to be one of the most challenging campaigns in recent memory, UA was able to reach the 13-win milestone for the eighth time in school history. The eight seasons of at least 13 wins are the most by any school in Football Bowl Subdivision records. Alabama finished 14-0 in 2009; 13-1 in 2012 and 2017; 14-1 in 2015, 2016 and 2018; and wrapped up the 2020 campaign at 13-0 to match the 1992 squad.

THE 12-WIN CLUB: With the win against No. 4/4/4 Notre Dame in the College Football Playoff Semifinal at the Rose Bowl on Jan. 1, 2021, Alabama reached the 12-win mark for the 10th time in the last 13 seasons under head coach Nick Saban. The Crimson Tide also reached the 12-win plateau in 2008 (12), 2009 (14), 2011 (12), 2012 (13), 2014 (12), 2015 (14), 2016 (14), 2017 (13), 2018 (14) and 2020. Across those 10 seasons with 12-or-more wins, Alabama has won six Southeastern Conference titles and six national championships, including three College Football Playoff national titles in 2015, 2017 and 2020.

SEC WESTERN DIVISION TITLE: Alabama's 55-17 win at LSU on Dec. 5, 2021 clinched the program's 15th SEC Western Division title (13th outright). The Crimson Tide went on to represent the Western Division against SEC Eastern Division champion Florida in the SEC Championship Game on Dec. 19, 2021 at Mercedes-Benz Stadium in Atlanta. The appearance in ATL was Alabama's 13th in the SEC Championship with the Crimson Tide holding a record of 9-4 across that stretch.

TOUGH TO GET SABAN'S TIDE TWICE: During his tenure at Alabama, head coach Nick Saban has suffered 24 total losses. Of those 24 losses, the Crimson Tide and Saban have had the opportunity to face the team that beat them at a later date on 21 occasions. In those 21 rematches, Alabama owns an 19-2 mark when avenging its previous loss. The only two times the Crimson Tide has fallen in back-to-back games against the same opponent is LSU (2010-11) and Ole Miss (2014-15). Alabama has not yet had the opportunity to bounce back from a loss against Clemson (2018), Utah (2009) and Texas A&M (2021). The 2020 season saw Alabama avenge three of its previous losses, first with Auburn. The Crimson Tide fell to the Tigers in 2019 but bounced back with a dominant 41-13 win on Nov. 28, 2020. Alabama then followed that up with an even more impressive win one week later at LSU by a score of 55-17 to pay back the Tigers for a 2019 loss in Bryant-Denny Stadium. The revenge tour wrapped up in the 2021 College Football Playoff National Championship Game as the Crimson Tide was pitted against Ohio State, who defeated UA in the 2014 College Football Playoff Semifinal at the Sugar Bowl. Alabama came out on top this time, cruising past the Buckeyes, 52-24, for the Tide's 18th national championship.

LONGEST TOP-FIVE STREAK: The Crimson Tide's Nov. 24, 2019, ranking at No. 5 in the Associated Press Top 25 marked the 68th consecutive AP poll in which Alabama had been ranked in the top-five. That stretch of top-five rankings was the longest streak in the poll's history, surpassing the previous record of 54 straight weeks set by Miami (Fla.) from Oct. 8, 2000 through Oct. 26, 2003. Alabama's run in the top-five began on Nov. 8, 2015, following a dominant 30-16 victory by the seventh-ranked Tide over then-No. 4 LSU at Bryant-Denny Stadium and concluded in a 45-48 loss at then No. 16 Auburn on Nov. 30, 2019. During that span, the Crimson Tide maintained a 57-5 (.919) record and claimed two national championships to go with three Southeastern Conference titles.

THE 2010s WERE THE TIDE'S DECADE: Alabama won 124 games during the 2010s to lead all NCAA Football Bowl Subdivision teams and tie for college football's all-time mark. Ohio State was second on the wins list during the last decade with 116. Alabama has been the wins leader in two other decades in program history, including the 1960s (85 wins) and 1970s (103 wins). Predating the creation of the NCAA, Penn won 124 games and Harvard won 116 as major college football powers in the 1890s.

SABAN IN HIS FIRST 20-YEARS: Alabama's 45-40 win over Clemson in the 2016 College Football Playoff Championship Game was head coach Nick Saban's 191st victory in his first 20 years as a college head coach. That total is the second-most in FBS history for a coach in the first 20 seasons of his career. Former Nebraska head coach Tom Osborne won 195 games in the opening two decades of his tenure in Lincoln. Long-time Penn State head coach Joe Paterno ranks third with 187. Saban's five national championships in 20 seasons tops both Osborne (none) and Paterno (one).

10-YEAR RUN: Nick Saban entered the 2021 season with a 127-12 (.914) record over his previous 10 seasons in Tuscaloosa (2011-20), which is the best of any major college school over a 10-year span since Bud Wilkinson and Oklahoma in the late 1940s through the late 1950s. UA's 127 wins over that decade are the most for any FBS school during a 10-year span in the Associated Press poll era (since 1936).

ALABAMA vs. NO. 1: Alabama is tied with Miami (Fla.) for the most wins alltime against the Associated Press Poll's No. 1 team since the poll was introduced in 1936. The Crimson Tide has compiled nine wins against the AP's top-ranked team in program history, most recently against No. 1 Clemson in the 2017 College Football Playoff Semifinal at the Allstate Sugar Bowl. Six of those nine wins have come during the Nick Saban era with the first being Alabama's victory over defending national champion Florida in the 2009 SEC Championship Game to send the Crimson Tide to the BCS National Championship Game against Texas. Three of the next four occurred in national title games, including LSU (2011), Notre Dame (2012) and Clemson (2015). The sixth win during the Saban era came when the Crimson Tide took down top-ranked Mississippi State inside Bryant-Denny Stadium on Nov. 15, 2014.

Most Wins All-Time vs. AP No. 1 (since 1936)

1.	ALABAMA	9
	Miami (Fla.)	
3.	Notre Dame	8
4.	Oklahoma	7
	Purdue	
	USC	
7.	Auburn	5
	Ohio State	
9.	Arkansas	4
	Penn State	
	Texas	
	UCLA	
	Wisconsin	

LEADING THE WAY TO THE NFL: Alabama has had more draft picks over the last 13 drafts (106) than any other program in the nation. An impressive 39 of those picks have been first-round selections. The list of 106 features nine Super Bowl champions, 22 Pro Bowl selections, nine First Team All-Pro members and one Offensive Rookie of the Year. The 2021 Draft featured 10 former Alabama standouts that heard their name called across the three-day event. Following the 2021 edition, the Crimson Tide has now had 51 players taken in the last five NFL Drafts, marking five consecutive years that Alabama has had nine or more players drafted.

2021 NFL DRAFT: The Crimson Tide saw 10 former players selected in the 2021 NFL Draft, including six first-round picks in wide receiver Jaylen Waddle (No. 6, Miami Dolphins), defensive back Patrick Surtain II (No. 9 Denver Broncos), wide receiver DeVonta Smith (No. 10, Philadelphia Eagles), quarterback Mac Jones (No. 15, New England Patriots), offensive lineman Alex Leatherwood (No. 17, Las Vegas Raiders) and running back Najee Harris (No. 24, Pittsburgh Steelers). Offensive lineman Landon Dickerson (No. 37, Philadelphia Eagles) and defensive lineman Christian Barmore (No. 38, New England Patriots) followed in round two. Offensive lineman Deonte Brown was selected as the 193rd overall pick, while long snapper Thomas Fletcher was selected as the 222nd overall pick, both going in the sixth round to the Carolina Panthers. Alabama has now had at least nine players selected in five consecutive drafts and has produced multiple first-round picks in 10 of the last 13 NFL Drafts with single first-round selections in 2009, 2015 and 2016.

SABAN AND FIRST ROUND NFL DRAFT PICKS: Since the advent of the NFL Draft, Alabama head coach Nick Saban has produced the most first rounders of any NCAA Division I head coach with 44 players chosen in the opening round of the draft, including 39 while at Alabama. The Crimson Tide's six first-round selections in the 2021 NFL Draft extended Saban's all-time mark, producing 11 more first-rounders than second-place Joe Paterno (33). After the 2021 NFL Draft, Alabama became the first school in the modern draft era to have four wide receivers drafted in the first round in a two-year span (2020 – Henry Ruggs III, Jerry Jeudy; 2021 – DeVonta Smith, Jaylen Waddle) and one of just two schools (Oklahoma) to have quarterbacks selected in the first round in back-to-back years (2020 –Tua Tagovailoa; 2021 – Mac Jones). With the first-round selection of Tagovailoa in the 2020 NFL Draft, Saban has produced at least one first-rounder at every starting position on offense and defense during his illustrious collegiate head coaching career.

Coach		School(s)	First Round Picks		
1.	NICK SABAN	Toledo, Michigan State, LS	U, Alabama	44	
2.	Joe Paterno	Penn State		33	
3.	Bobby Bowden	Samford, West Virginia, Florid	la State	32	

Most NFL First Round Draft Picks by Head Coach (Through 2021 Draft)

CRIMSON TIDE IN THE NFL: Alabama began the 2021-22 NFL season with a leaguehigh 53 players active on NFL rosters. The 53 total players was three better than second-place Ohio State's 50. LSU ranked third with 46 active players while Georgia and Notre Dame were tied at 35 apiece to round out the top-five. Below is a look at where former Crimson Tide standouts are currently playing.

ALABAMA PLAYERS IN THE NFL

ALADAIVIA PLATERO IIV		
Jonathan Allen	Washington Football Team	Defensive Tackle
Anthony Averett	Baltimore Ravens	Cornerback
Christian Barmore	New England Patriots	Defensive Tackle
Bradley Bozeman	Baltimore Ravens	Offensive Guard/Center
*Deonte Brown	Carolina Panthers	Offensive Guard
Isaiah Buggs	Pittsburgh Steelers	Defensive End
^James Carpenter	Baltimore Ravens	Offensive Tackle
*Ha Ha Clinton-Dix	Las Vegas Raiders	Safety
Landon Collins	Washington Football Team	Safety
Amari Cooper	Dallas Cowboys	Wide Receiver
^Lester Cotton Sr.	Las Vegas Raiders	Offensive Guard
Raekwon Davis	Miami Dolphins	Defensive Tackle
Landon Dickerson	Philadelphia Eagles	Offensive Lineman
^Gehrig Dieter	Kansas City Chiefs	Wide Receiver
Trevon Diggs	Dallas Cowboys	Cornerback
Kenyan Drake	Las Vegas Raiders	Running Back
Rashaan Evans	Tennessee Titans	Linebacker
*Minkah Fitzpatrick	Pittsburgh Steelers	Safety
*Thomas Fletcher	Carolina Panthers	Long Snapper
^DJ Fluker	Las Vegas Raiders	Offensive Tackle
^Miller Forristall	Cleveland Browns	Tight End
^Robert Foster	Dallas Cowboys	Wide Receiver
*Shaun Dion Hamilton	Detroit Lions	Linebacker
Da'Shawn Hand	Detroit Lions	Defensive End
Damien Harris	New England Patriots	Running Back
Najee Harris	Pittsburgh Steelers	Running Back
Ronnie Harrison	Cleveland Browns	Safety
J.C. Hassenauer	Pittsburgh Steelers	Center
*Derrick Henry	Tennessee Titans	Running Back
Dont'a Hightower	New England Patriots	Linebacker
O.J. Howard	Tampa Bay Buccaneers	Tight End
Marlon Humphrey	Baltimore Ravens	Cornerback
Jalen Hurts	Philadelphia Eagles	Quarterback
Mark Ingram II	New Orleans Saints	Running Back
Eddie Jackson	Chicago Bears	Safety
Kareem Jackson	Denver Broncos	Safety
Josh Jacobs	Las Vegas Raiders	Running Back
*Anfernee Jennings	New England Patriots	Linebacker
	V	

Jerry Jeudy	Denver Broncos	Wide Receiver
*Julio Jones	Tennessee Titans	Wide Receiver
Mac Jones	New England Patriots	Quarterback
Ryan Kelly	Indianapolis Colts	Center
Dre Kirkpatrick	San Francisco 49ers	Cornerback
^Jared Mayden	Philadelphia Eagles	Defensive Back
Alex Leatherwood	Las Vegas Raiders	Offensive Tackle
Terrell Lewis	Los Angeles Rams	Outside Linebacker
*AJ McCarron	Atlanta Falcons	Quarterback
Xavier McKinney	New York Giants	Safety
*Dylan Moses	Jacksonville Jaguars	Linebacker
C.J. Mosley	New York Jets	Linebacker
Da'Ron Payne	Washington Football Team	Defensive Tackle
^Ross Pierschbacher	New York Jets	Center/Offensive Guard
Reggie Ragland	New York Giants	Linebacker
Jarran Reed	Kansas City Chiefs	Defensive Tackle
*Calvin Ridley	Atlanta Falcons	Wide Receiver
A'Shawn Robinson	Los Angeles Rams	Defensive Tackle
Cam Robinson	Jacksonville Jaguars	Offensive Lineman
Cam Sims	Washington Football Team	Wide Receiver
DeVonta Smith	Philadelphia Eagles	Wide Receiver
*Irv Smith Jr.	Minnesota Vikings	Tight End
^Savion Smith	San Francisco 49ers	Cornerback
Damion Square	Las Vegas Raiders	Defensive Lineman
Patrick Surtain II	Denver Broncos	Cornerback
Tua Tagovailoa	Miami Dolphins	Quarterback
Deionte Thompson	Arizona Cardinals	Safety
Carson Tinker	Tampa Bay Buccaneers	Long Snapper
Dalvin Tomlinson	Minnesota Vikings	Defensive Tackle
Jaylen Waddle	Miami Dolphins	Wide Receiver
Levi Wallace	Buffalo Bills	Cornerback
Jonah Williams	Cincinnati Bengals	Offensive Tackle
Quinnen Williams	New York Jets	Defensive Lineman
Jedrick Wills Jr.	Cleveland Browns	Offensive Tackle
Mack Wilson	Cleveland Browns	Linebacker
* - Reserve/Injured		

^ - Practice Squad

Team listed is as of Nov. 9, 2021

OFF-THE-FIELD NOTES

ALABAMA DEGREES: Alabama's success on the field over the past 14 seasons under Nick Saban has coincided with the Tide's success in the classroom. The 2021 squad is no exception as Alabama enters the season with 11 players who already have degrees in hand. The list of 11 includes: Christopher Allen, Slade Bolden, Tommy Brown, Phidarian Mathis, Chris Owens, Kendall Randolph, LaBryan Ray, Brian Robinson Jr., Major Tennison, Daniel Wright and Stephon Wynn Jr. In fact, Owens earned his bachelor's and master's degrees prior to the start of last season. Since 2013, Alabama has seen 208 degrees earned (graduate and undergraduate) by players who were still suiting up for the Crimson Tide after having graduated. Since the 2010 season, Alabama has seen an impressive 27 players earn a master's degree before stepping foot on the field for the final time.

GRADUATING WITH THE BEST: The Alabama football team has not only been dominant on the field, but also in the classroom. The Crimson Tide posted a program record of 990 in the latest Academic Progress Rate (APR) figures released by the NCAA, which bettered the national average for Football Bowl Subdivision (FBS) teams by 22 points and earning public recognition from the NCAA for their APR score figuring in the top-10 percentile nationally among all football teams. The Tide also moved up to an 85 in the most recent Graduation Success Rate (GSR) figures. Alabama's 85 ranked third amongst Southeastern Conference football programs, marking the 11th year in a row that the Tide football squad has ranked in the top four in the SEC by GSR.

ACADEMIC PROWESS: The Tide has been a model of success on the football field, but the team has generated plenty of accolades in the classroom as well. Below are some of the academic highlights under Nick Saban.

- Mac Jones was indicative of Alabama's athletic and academic success in 2020-21. The quarterback of Alabama's 2020 CFP National and SEC Championship squad and a first-round pick by the New England Patriots, he was named the CoSIDA Academic All-American of the Year, an honor that recognizes the top scholar-athlete in all of NCAA Division I regardless of sport or gender.
- Jones is the fourth Crimson Tide student-athlete to earn the prestigious accolade, giving Alabama the most honorees in the award's history, joining Brooke Pancake (women's golf/2012), Barrett Jones (football/2013) and Kim Jacob (gymnastics/2014).
- Mac Jones and Landon Dickerson both earned First Team Football Academic All-America honor following the 2020 season.
- Following Mac Jones and Landon Dickerson in 2020, a total of 25 Alabama football players have now earned Academic All-America recognition 30 times with Barrett Jones, Johnny Musson and Randy Hall all earning multiple honors
- A total of 11 UA players will took the field with their degrees in hand for the season opener against.
- The Tide's continual success on the football field over the past dozen years has coincided with its success in the classroom. The Tide's last six national title teams (2009, 2011, 2012, 2015, 2017, 2020) included 139 players who had earned their degrees prior to game time.
- The 2020 squad was no exception as Alabama led the nation in terms of graduates on its roster with 25 entering bowl season. The Tide also led the nation in graduates on its roster during postseason play in 2015 (29), 2014 (22) and 2013 (28).
- Including Mac Jones following the 2020 season, Alabama student-athletes have been voted the SEC Scholar-Athlete of the Year for their respective sports a conference-record 62 times spanning 13 different teams since the honor's inception in 2003, tallying more than a dozen better than the next closest school. That total includes a league-record eight honorees last academic year.

CRIMSON TIDE IN THE COMMUNITY: Alabama football continues give back to Tuscaloosa and the surrounding areas in terms of community service projects, including taking part in 18 Habitat for Humanity builds (one for each Alabama football national championship) as part of Habitat's partnership with the Nick's Kids Foundation. Additionally, team members volunteer their time across numerous activities, including in schools, hospitals, local food banks, retirement homes and on campus.

ALABAMA ATHLETICS AS A WHOLE: The University of Alabama has built a total program, winning championships on the field while bringing home numerous academic accolades in the classroom.

- Since 2008, Crimson Tide athletics teams have won 12 national championships in five different sports and 31 SEC championships in nine different sports. Overall, Tuscaloosa is home to 28 national and 112 SEC team titles in its program's history.
- In addition to team championships, Alabama student-athletes have won a total of 107 individual titles in nine different sports.
- Academically, UA's more than 600 student-athletes averaged over a 3.3 grade point average during 2020-21. All 17 programs earned better than a 2.8 GPA with 15 earning better than a 3.0. A total of 10 Tide teams earned over a 3.5 GPA for the year, marking the 11th year in a row that at least five teams have met that standard.
- As impressive as those numbers are, perhaps nowhere has Alabama Athletics' continued academic prowess been on better display as when it comes to the CoSIDA Academic All-America program. The Tide was once again among the national leaders when it comes to Academic All-Americans, totaling a schoolrecord 18 during the 2020-21 academic year. That total makes Alabama the only school to earn double-digit honors the last eight years in a row.
- With its 2020-21 tally, Alabama has earned Academic All-America honors 174 times since 2000 and 96 times over the past eight years. Overall, Alabama leads the Southeastern Conference with a total of 210 Academic All-American honors and is ranked fifth all-time among NCAA Division I schools after breaking into the exclusive 200-plus club this past year.

- The Crimson Tide also added to its list of CoSIDA Academic All-Americans of the Year in 2020-21, when Mac Jones was recognized as the premiere scholarathlete regardless of sport or gender. Jones' honors are the fourth for Alabama, giving the Tide the most in the award's history.
- On the conference level, Tide student-athletes have been voted SEC Scholar-Athlete of the Year for their respective sports a league-record 62 times since the honor's inception in 2003, tallying more than a dozen better than the next closest school over that span. Alabama's total includes a single-season, conferencerecord eight honors during the 2019-20 academic year.

InterInterPartPartPartPartPartPartPartPartPartPartPartPartPartPartPartPartPartPartPartPartPartPartPartPartPartPartPartPartPartPartPartPartPartPartPartPartPartPartPartPartPartPartPartPartPartPartPartPartPartPartPartPartPartPartPartPartPartPartPartPartPartPartPartPartPartPartPartPartPartPartPartPartPartPartPartPartPartPartPartPartPartPartPartPartPartPartPartPartPartPartPartPartPartPartPartPartPartPartPartPartPartPartPartPartPartPartPartPartPartPartPartPartPartPartPartPartPartPartPartPartPartPartPartPartPartPartPartPartPartPartPartPartPartPartPartPartPartPartPartPartPartPartPartPartPartPartPartPartPartPartPartPartPartPart <th< th=""><th></th><th>А</th><th></th><th>TUUTDALI</th><th>L LAREER</th><th></th><th></th><th></th><th></th><th></th></th<>		А		TUUTDALI	L LAREER					
Dipse March (2) 0.5										
Distantian 385. 1-1 184 184 184 7-2	Chase Allen (KO)									
Weil Anderson L. CS-23 [b10] [b10] b110 - 2 2 2 hand non-bar [10] [10] [10] [10] [10] [10] [10] [10] [10] [10] [10] [10] [10] [10] [10] [10] [10] [10] [10] [10] [10] [10] [10] [10] [10] [10] [10] [10] [10] [10] [10] [10] [10] [10] [10] [10] [10] [10] [10] [10] [10] [10] [10] [10] [10] [10] [10] [10] [10] [10] [10] [10] [10] [10] [10] [10] [10] [10] [10] [10] [10] [10] [10] [10] [10] [10] [10] [10] [10] [10] [10] [10] [10] [10] [10] [10] [10] [10] <										
Jame Bark (50 7.6 9.0 Jahos Minopin 17.5 16.1 17.4 9.0	Will Anderson Jr.	23-23	10-10	13-13	_	_		23		
Banda Barger Banda Barger Ba										
data Birlo 13-10 13-12 13-4 -38 93 State Subtrage Super S										
ablane Bingray 37.5 16.1 12.4 9.0 20 </td <td></td>										
Condex Basching 7-0										
$ \begin{tabular}{ c c c c c c c c c c c c c c c c c c c$										
Brief Brach 72.6 116.3 17.3		37-8		13-3	13-0	1-0 (RS)		36	1	
Date Brand 10.0 10.0 10.0 10.0 10 Joint Status (P) 10.1 10.1 10.1 10.1 10.1 10.1 10.1 10.1 10.1 10.1 10.1 10.1 10.1 10.1 10.1 10.1 10.1 10.1 10.1 10.1 10.1 10.1 10.1 10.1 10.1 10.1 10.1 10.1 10.1 10.1 10.1 10.1 10.1 10.1 10.1 10.1 10.1 10.1 10.1 10.1 10.1 10.1 10.1 10.1 10.1 10.1 10.1 10.1 10.1 10.1 10.1 10.1 10.1 10.1 10.1 10.1 10.1 10.1 10.1 10.1 10.1 10.1 10.1 10.1 10.1 10.1 10.1 10.1 10.1 10.1 10.1 10.1 10.1 10.1 10.1 10.1 10.1 10.1 10.1 10.1						_	_			
Jack Deep Brands 16-3 16-9 <td></td>										
Tomm Brave 25-1 8-1 10-0 8-0 RS 5 1 Jamil Barroghts 0.4 0.0 0.0 0.0 0 0.0 Jamil Barroghts 0.4 0.0 0.0										
Jones Burnip IP 10-10 178 <td></td>										
Jami Baragins 9.0 3.0 6.0										
Damin Data and Data 24 9 9 9 60 7.0		9-0	3-0		_	_				
Dible 33:1 10-1 10-1 23 3 Justin Frongle 33:14 10-3 13:3 10-2						—	_		—	
Job Farb 101 10-1										
Jusin Existy 32-14 10-3 13-8 10-2 27 Internets Registed 1-10 1-0 1 Internets Registed 1-10 1-0 1 Appending 5-0 1 Appending 5-0 36 Appending 5-0 <td></td>										
Find Export A 33-23 10-10 13-13 B-0 20 / B0/10 23										
Terrence Engagent II 1-0 </td <td></td> <td></td> <td></td> <td></td> <td></td> <td>2-0 (RS)</td> <td></td> <td></td> <td></td> <td></td>						2-0 (RS)				
Damiesa Goorge J. 10-1 7-1 3-0 </td <td></td>										
Montell Goodwine 2-0 2-0										
Agne Hall 6-0 5-0	Monkell Goodwine									
$\begin{array}{c} Christian Harris & 36.35 & 10.10 & 13.13 & 13.12 & & & 36 & 32 \\ Concellent Harris & 36.36 & 10.7 & 13.3 & 13.2 & & & 36 & 2 \\ Concellent Hobert (SM) & 10.10 & 10.10 & & & & & & & & $	Agiye Hall	5-0	5-0			_	_			
Kneeland Hibbett (N) 10-10 10-0 5-0 - - - - 10 10 Brayken Ingraham 4-0 - 2-0 20 (PS) - - - - - - - - - - - - - - - - - - - - - - - - - - - - - - - - - - - - - - - - - - - - - - - - - - - - - - - - - - - - - - - - - - - - - - - - - - - - - - - - - - - - - - - -										
Taeshon Holden 150 100 50 10 Khytea Jackson 7.0 7.0 TR										
Braylen Ingaham 4.0 2.0 2.0 (R)S -										
Kinga Jackson 7.0 7.0 TR — — — 4 — Josh Job 4823 98 1313 122 140 — 8 1 Sam Johnson P 44 — 44 — — — — — — — — — — — — — — — — — — — — — — — — — — — — — — — — — … … … … … … … … … … … … … … … … … … … … … … … … … … … … … … … … … … … … … … … … … … … … … … … <										
$ \begin{array}{cccccccccccccccccccccccccccccccccccc$										
$ \begin{array}{cccccccccccccccccccccccccccccccccccc$										
$ \begin{array}{c c c c c c c c c c c c c c c c c c c $			_	4-4						
Amari Kipht 9-0 6-0 2-0 1-0 1 Jab Marine Lataman 10-0 10-0 10 JC Latham 10-0 10-0 10 JC Latham 10-0 10-0 10 Cameron Latu 35-9 10-9 12-0 11-0 2-0(RS) 1 Christian Lazuy 3-0 <t< td=""><td></td><td></td><td></td><td></td><td></td><td>—</td><td></td><td></td><td>—</td><td></td></t<>						—			—	
$ \begin{array}{c c c c c c c c c c c c c c c c c c c $										
JC Latham 10-0 10-0 13 9 Deonte Lawson 4-0 4-0 1 Christin Lawson 4-0 4-0 1 Share Lee 24-13 6-0 5-0 13-13 10 10 10								<u> </u>		
$ \begin{array}{c c c c c c c c c c c c c c c c c c c $										
$ \begin{array}{c c c c c c c c c c c c c c c c c c c $										
$ \begin{array}{c} \mbox{Christian Leary} & 3-0 & 3-0 & & & & & & $										
Jack Marin 4.0 4.0 TR 1 1 10 0 10 10 11 11 11 10 11 11 11 11 11 11 11 11 11 11 11 11 11 11 11 11					_		_	1		
Phidarian Mathis 50-15 10-7 13-6 12-2 15-0 PS 25 7 Jase McClelan 18-1 5-1 13-0					13-13	—		5	—	
$ \begin{array}{cccccccccccccccccccccccccccccccccccc$										
Kool-Aid McKinstry 10-2 10-2 1 John Metchie III 36-21 10-10 13-11 13-0 36 21 Jaler Miroe 4-0 4-0 1 Jaler Miroe 4-0 4-0 1 Malachi Moore 21-18 10-8 11-10 10 7 King Mwikuta 30-0 9-0 11-0 10-0 13 13 Bobbie Ouzts 10-0 10-0 10 V Parine (P) 6-5 <td></td>										
Seth McLauphin 8-0 6-0 2.0 1 John Metchie III 38-21 10-10 13-11 13-0 36 21 Jahen Miroe 4-0 4-0 1 Jaylen Moody 50-0 10-0 13-0 12-0 14-0 41 Malachi Moore 21-18 10-8 11-10 10 7 King Mwikuta 30-0 9-0 11-0 10-0 13 13 Robie Outs 10-0 10-0 10 Vip Perine (P) 6-5										
$ \begin{array}{c c c c c c c c c c c c c c c c c c c $										
Jalen Miroe 4-0 4-0 1 Jayien Moody 50-0 10-0 13-0 14-0 41 Maachi Moore 21-18 10-8 11-10 10 7 King Mwikuta 30-0 9-0 11-0 10-0 13 13 Robbie Outs 10-0 10-0 10 Chis Gwens 48-17 10-10 11-3 11-4 13-0 3-0 19 12 Y Perine (P) 6-5 -										
$ \begin{array}{c c c c c c c c c c c c c c c c c c c $				_	_	_	_	1	_	
King Mwikuta 30.0 9.0 11.0 10.0 $$ $$ 5 $$ Evan Neal 35.35 10.10 12.12 13.13 $$ $$ 13 13 Bobbie Outs 10.0 10.0 $$ $$ $$ $$ $$ $$ $$ $$ $$ $$ $$ $$ $$ $$ $$ $$ $$ $$ $$ $$ $$ $$ $$ $$ $$ $$ $$ $$ $$ $$ $$ $$ $$ $$ $$ $$ $$ $$ $$ $$ $$ $$ $$ $$ $$ $$ $$ $$ $$ $$ $$ $$ $$ $$ $$ $$ $$ $$ $$ $$ $$ $$ $$ $$ $$ $$ $$ $$ $$ $$ $$ $$ $$ $$ $$ $$	Jaylen Moody	50-0	10-0				_			
Evan Neal 35-35 10-10 12-12 13-13 13 13 Robbie Ouzts 10-0 10-0 10 Chris Owens 48-17 10-10 11-3 11-4 13-0 3-0 19 12 Ty Perine (P) 6-5 6-5 Redall Randolph 36-13 10-4 13-6 13-3 RS 36 LaByran Ray 39-9 8-2 7-3 3-3 (RS) 15-1 6-0 8 LaByran Ray 39-9 8-2 7-3 3-3 (RS) 15-0 11-0 6 6 Jahquez Robinson Jr. 61-9 9-9 13-0 13-0 15-0 11-0 6 6 Quandarius Robinson Jr. 61-9 9-9 13-0 13-0 15-0 11-0 6 6 Devards Robinson Jr. 10-0 1-0 1 Devards Sinth									· · · · · · · · · · · · · · · · · · ·	
Robie Outs 10-0 10-0 10 Chris Owens 48-17 10-10 11-3 11-4 13-0 3-0 19 12 VPerine (P) 6-5 6-5										
$\begin{array}{c c c c c c c c c c c c c c c c c c c $										
Ty Perine (P) 6-5 6-5 <	Chris Owens									
Pierce Quick 8-0 1-0 3-0 4-0 (RS) <t< td=""><td></td><td></td><td></td><td></td><td></td><td></td><td></td><td></td><td></td><td></td></t<>										
Kendall Randolph 36-13 10-4 13-6 13-3 — RS 36 — LaBryan Ray 39-9 8-2 7-3 3-3 (RS) 15-1 6-0 8 — Will Reichard (PK) 28-28 10-10 13-13 5-5 — — 23 23 Brian Robinson Jr. 61-9 9-9 13-0 15-0 11-0 6 6 Jahquez Robinson 1-0 1-0 — — — — 1 — Quandarrius Robinson 6-0 6-0 RS — — — 1 — Drew Sanders 20-3 7-3 13-0 — — — 1 — — DeVonta Smith 4-0 4-0 RS — — — 20 — — — 20 — — — 21 — — 10 10 10-0 10 10 10 10 10 </td <td>Pierce Quick</td> <td>8-0</td> <td>1-0</td> <td>3-0</td> <td>4-0 (RS)</td> <td></td> <td></td> <td></td> <td></td> <td></td>	Pierce Quick	8-0	1-0	3-0	4-0 (RS)					
Will Reichard (PK) 28-28 10-10 13-13 5-5 23 23 Brian Robinson Jr. 61-9 9-9 13-0 13-0 15-0 11-0 6 6 Jahquez Robinson 1-0 1-0 Quandarius Robinson 6-0 60 RS 1	Kendall Randolph	36-13	10-4	13-6	13-3	—				
Brian Robinson Jr. 61-9 9-9 13-0 13-0 15-0 11-0 6 6 Jahquez Robinson 1-0 1-0 <										
Jahquez Robinson 1-0 1-0 -										
Quandarrius Robinson 6-0 6-0 RS 1 Drew Sanders 20-3 7-3 13-0 2 Trey Sanders 12-0 8-0 4-0 RS 1 DeVonta Smith 4-0 4-0 2 Tim Smith 20-0 10-0 20 Kristian Story 8-0 8-0 RS 20 Major Tennison 35-1 1-0 12-0 13-1 4-0 (RS) 5-0 Henry To'oTo'o 10-10 TR 10 10 Dallas Turner 10-3 10-3 10 2 Paul Tyson 11-0 10-0 1-0 (RS) 10 Jameson Williams<										
Drew Sanders 20-3 7-3 13-0 2 Trey Sanders 12-0 8-0 4-0 RS 1 DeVonta Smith 4-0 4-0 RS 1 DeVonta Smith 20-0 4-0 20 Tim Smith 20-0 10-0 10-0 20 Kristian Story 8-0 8-0 RS 20 Major Tennison 35-1 1-0 12-0 13-1 4-0 (RS) 5-0 Henry To'oTo'o 10-10 TR 10 10 Dallas Turner 10-3 10-3 10 Jameson Williams 10-10 TR 10 - Jameson Williams 18-0 10-0<										
Trey Sanders 12-0 8-0 4-0 RS 1 DeVonta Smith 4-0 4-0 2 Tim Smith 20-0 10-0 10-0 20 Kristian Story 8-0 8-0 RS 20 Major Tennison 35-1 1-0 12-0 13-1 4-0 (RS) 5-0 Henry To'oTo'o 10-10 TR 10 10 Dallas Turner 10-3 10-3 10 2 Paul Tyson 11-0 10-0 1-0 (RS) 10 Jameson Williams 10-10 TR 10 Jameson Williams 18-0 10-0 Ro 10 Daniel Wright 54-12 10-2 13-10 13-0 4-0 (RS) 14-0 36 <td></td>										
DeVonta Smith 4-0 4-0 2 Tim Smith 20-0 10-0 10-0 20 Kristian Story 8-0 8-0 RS 2 Major Tennison 35-1 1-0 12-0 13-1 4-0 (RS) 5-0 Henry To'oTo'o 10-10 10 TR 10 10 Dallas Turner 10-3 10-3 10 2 Paul Tyson 11-0 10-0 10 Jameson Williams 10-10 10 TR 10 Jameson Williams 18-0 10-0 10 Daniel Wright 54-12 10-2 13-10 13-0 4-0 (RS) 14-0 36 Stephon Wynn Jr. 20-0 6-0 2-0 9-0 3-0 (RS) 1										
Tim Smith 20-0 10-0 10-0 20 Kristian Story 8-0 8-0 RS 2 Major Tennison 35-1 1-0 12-0 13-1 4-0 (RS) 5-0 Henry To'o To'o 10-10 10 12-0 13-1 4-0 (RS) 5-0 Jallas Turner 10-3 10-10 TR 10 10 Paul Tyson 11-0 10-0 1-0 (RS) 10 2 Paul Tyson 11-0 10-10 TR 10 10 10 10 10 10 10 10 10 </td <td>DeVonta Smith</td> <td>4-0</td> <td>4-0</td> <td>_</td> <td></td> <td></td> <td></td> <td>2</td> <td></td> <td></td>	DeVonta Smith	4-0	4-0	_				2		
Major Tennison 35-1 1-0 12-0 13-1 4-0 (RS) 5-0 — — — — — — — — — — — — — — — — — — — — … 10 10 10 Dallas Turner 10-3 10-3 — — — — — 10 10 2 2 2 2 2 2 2 2 2 2 2 2 2 2 2 2 2 2 2 2 2 2 2 2 2 2 2 2 2 2 2 2 2 2 2 2 2 2 2 2 2 2 2 2 2 2 2 2 3 0 10 10 2 2 2 2 2 2 2 2 2 2	Tim Smith		10-0			_	_			
Henry To'oTo'o 10-10 10-10 TR 10 10 Dallas Turner 10-3 10-3 10 2 Paul Tyson 11-0 10-0 1-0 (RS) 10 2 Jameson Williams 10-10 10-0 1-0 (RS) 10 Jameson Williams 18-0 10-0 8-0 10 10 10 10 10 10 10 10 10 10 10 10 10										
Dallas Turner 10-3 10-3 10 2 Paul Tyson 11-0 10-0 1-0 (RS) 10 Jameson Williams 10-10 10-10 TR 10 Roydell Williams 18-0 10-0 8-0 10 Daniel Wright 54-12 10-2 13-10 13-0 4-0 (RS) 14-0 36 Stephon Wynn Jr. 20-0 6-0 2-0 9-0 3-0 (RS) 1 Bryce Young 19-10 10-10 9-0 11 10										
Paul Tyson 11-0 10-0 1-0 (RS) 10 Jameson Williams 10-10 10-10 TR 10 10 Roydell Williams 18-0 10-0 8-0 10 Daniel Wright 54-12 10-2 13-10 13-0 4-0 (RS) 14-0 36 Stephon Wynn Jr. 20-0 6-0 2-0 9-0 3-0 (RS) 1 Bryce Young 19-10 10-10 9-0 11 10										
Jameson Williams 10-10 TR — — — 10 10 Roydell Williams 18-0 10-0 8-0 — — — 10 — Daniel Wright 54-12 10-2 13-10 13-0 4-0 (RS) 14-0 36 — Stephon Wynn Jr. 20-0 6-0 2-0 9-0 3-0 (RS) — 1 — Bryce Young 19-10 10-10 9-0 — — — 11 10										
Roydell Williams 18-0 10-0 8-0 10 Daniel Wright 54-12 10-2 13-10 13-0 4-0 (RS) 14-0 36 Stephon Wynn Jr. 20-0 6-0 2-0 9-0 3-0 (RS) 1 Bryce Young 19-10 10-10 9-0 11 10										
Daniel Wright 54-12 10-2 13-10 13-0 4-0 (RS) 14-0 36 — Stephon Wynn Jr. 20-0 6-0 2-0 9-0 3-0 (RS) — 1 — Bryce Young 19-10 10-10 9-0 — — 11 10										
Stephon Wynn Jr. 20-0 6-0 2-0 9-0 3-0 (RS) — 1 — Bryce Young 19-10 10-10 9-0 — — — 11 10			10-2							
Bryce Young 19-10 10-10 9-0 — — — 11 10	Stephon Wynn Jr.	20-0	6-0	2-0				1	—	
Byron Young 36-8 10-2 13-1 13-5 — — 36 —	Bryce Young	19-10	10-10	9-0	_		_			
	Byron Young	36-8	10-2	13-1	13-5	_		36	_	

ALABAMA'S MILESTONE VICTORIES

Win	Result of Game (Date and Site)
1	Alabama 56, Birmingham HS 0 Nov. 11, 1892 - Birmingham, Ala.
<u>100</u>	Alabama 49, Ole Miss 0 Oct. 11, 1919 - Tuscaloosa, Ala.
<u>150</u>	Alabama 34, Florida 0 Nov. 14, 1925 - Montgomery, Ala.
200	Alabama 28, George Washington 6 Oct. 8, 1932 - Washington, D.C.
<u>250</u>	<u>Alabama 26, Kentucky 6</u> Oct. 29, 1938 - Lexington, Ky.
<u>300</u>	<u>Alabama 54, SW Louisiana 0</u> Oct. 12, 1946 - Tuscaloosa, Ala.
<u>350</u>	<u>Alabama 33, Georgia 12</u> Oct. 31, 1953 - Athens, Ga.
<u>400</u>	Alabama 36, Miami (Fla.) 3 Nov. 10, 1962 - Tuscaloosa, Ala.
<u>450</u>	Alabama 17, Southern Miss 14 Sept. 28, 1968 - Mobile, Ala.
500	<u>Alabama 21, LSU 7</u> Nov. 22, 1973 - Baton Rouge, La.
550	Alabama 35, Virginia Tech 0 Oct. 28, 1978 - Tuscaloosa, Ala.
<u>600</u>	Alabama 28, Southern Miss 16 Nov. 12, 1983 - Birmingham, Ala.
<u>650</u>	Alabama 32, LSU 16 Nov. 11, 1989 - Baton Rouge, La.
700	Alabama 23, Ole Miss 9 Oct. 21, 1995 - Oxford, Miss.
<u>750</u>	Alabama 34, Tennessee 14 Oct. 26, 2002 - Knoxville, Tenn.
800	Alabama 30, Mississippi State 10 Nov. 13, 2010 - Tuscaloosa, Ala.
<u>850</u>	<u>Alabama 42, Missouri 13</u> Dec. 6, 2014 - Atlanta, Ga.
<u>900</u>	<u>Alabama 29, LSU 0</u> Nov. 3, 2018 - Baton Rouge, La.

ALABAMA'S 10-WIN FOOTBALL SEASONS [40]

192010-1192510-0193010-0193410-0194510-0195210-2196111-0196210-2196410-1196611-0197111-1197210-2197311-1197411-1197511-1197912-0198010-2198610-3198910-2199111-1199213-0199412-1199510-3200210-3200812-2200914-0201010-3201112-1201514-1201614-1201713-1201814-1201911-2202013-0	Year	Record
193010-0193410-0194510-0195210-2196111-0196210-2196410-1197611-1197711-1197511-1197711-1197811-1197912-0198010-2198610-3198910-2199111-1199213-0199412-1199510-3200210-3200812-2201010-3201112-1201213-1201311-2201412-2201514-1201814-1201911-2201814-1201911-2201914-1201911-2201514-1201911-2201914-1201911-2201514-1201911-2201914-1201911-2201112-1201213-1201311-2201412-2201514-1201911-2201911-2201911-2201911-2201911-2201911-2201911-2201911-2201911-2201911-2201911-2	1920	10-1
193410-0194510-0195210-2196111-0196210-2196410-1196611-0197111-1197210-2197311-1197511-1197511-1197811-1197912-0198010-2198610-3199910-2199111-1199513-0199412-1199510-3200210-3200812-2201010-3201112-1201213-1201311-2201412-2201514-1201814-1201911-2201814-1201911-2201914-1201911-2201514-1201911-2201911-2	1925	10-0
194510-0195210-2196111-0196210-2196410-1196611-0197111-1197210-2197311-1197511-1197711-1197811-1197912-0198010-2198610-3199910-2199111-1199213-0199412-1199510-3200210-3201010-3201112-1201412-2201514-1201814-1201911-2201112-1201514-1201814-1201911-2201914-1201911-2201514-1201911-2201914-1201911-2201112-1201514-1201911-2201911-2201911-2201911-2201911-2201911-2201911-2201911-2201911-2201911-2201911-2201911-2201911-2201911-2201911-2201911-2201911-2201911-2201911-2	1930	10-0
1952 10-2 1961 11-0 1962 10-2 1964 10-1 1976 11-0 1971 11-1 1972 10-2 1973 11-1 1975 11-1 1975 11-1 1977 11-1 1978 11-1 1979 12-0 1980 10-2 1980 10-2 1986 10-3 1989 10-2 1991 11-1 1992 13-0 1994 12-1 1996 10-3 2002 10-3 2008 12-2 2009 14-0 2010 10-3 2011 12-1 2012 13-1 2013 11-2 2014 12-2 2015 14-1 2016 14-1 2017 13-1 2018 14-1 2019 11-2 2014	1934	10-0
196111-0196210-2196410-1196611-0197111-1197210-2197311-1197411-1197511-1197711-1197811-1197912-0198010-2198610-3198910-2199111-1199213-0199412-1199610-3200210-3200812-2200914-0201010-3201112-1201213-1201311-2201412-2201514-1201614-1201713-1201814-1201911-2201911-2201911-2201911-1	1945	10-0
1962 10-2 1964 10-1 1966 11-0 1971 11-1 1972 10-2 1973 11-1 1975 11-1 1977 11-1 1978 11-1 1979 12-0 1980 10-2 1980 10-2 1986 10-3 1989 10-2 1991 11-1 1992 13-0 1994 12-1 1995 10-3 2002 10-3 2003 12-2 2004 12-1 1995 10-3 1999 10-3 2010 10-3 2011 12-1 2012 13-1 2013 11-2 2014 12-2 2015 14-1 2016 14-1 2017 13-1 2018 14-1 2019 <td>1952</td> <td>10-2</td>	1952	10-2
1964 10-1 1966 11-0 1971 11-1 1972 10-2 1973 11-1 1974 11-1 1975 11-1 1977 11-1 1979 12-0 1980 10-2 1980 10-2 1980 10-2 1986 10-3 1991 11-1 1992 13-0 1994 12-1 1996 10-3 2002 10-3 2008 12-2 2009 14-0 2010 10-3 2011 12-1 2012 13-1 2013 11-2 2014 12-2 2015 14-1 2016 14-1 2017 13-1 2018 14-1 2019 11-2	1961	11-0
196611-0197111-1197210-2197311-1197411-1197511-1197711-1197811-1197912-0198010-2198610-3199111-1199213-0199412-1199510-3200210-3200812-2200914-0201010-3201112-1201213-1201311-2201412-2201514-1201614-1201713-1201814-1201911-2	1962	10-2
1971 $11-1$ 1972 $10-2$ 1973 $11-1$ 1973 $11-1$ 1974 $11-1$ 1975 $11-1$ 1977 $11-1$ 1977 $11-1$ 1978 $11-1$ 1979 $12-0$ 1980 $10-2$ 1986 $10-3$ 1989 $10-2$ 1991 $11-1$ 1992 $13-0$ 1994 $12-1$ 1996 $10-3$ 2002 $10-3$ 2008 $12-2$ 2009 $14-0$ 2010 $10-3$ 2011 $12-1$ 2012 $13-1$ 2013 $11-2$ 2014 $12-2$ 2015 $14-1$ 2016 $14-1$ 2017 $13-1$ 2018 $14-1$ 2019 $11-2$	1964	10-1
1972 $10-2$ 1973 $11-1$ 1973 $11-1$ 1974 $11-1$ 1975 $11-1$ 1977 $11-1$ 1978 $11-1$ 1979 $12-0$ 1980 $10-2$ 1986 $10-3$ 1989 $10-2$ 1991 $11-1$ 1992 $13-0$ 1994 $12-1$ 1996 $10-3$ 2002 $10-3$ 2008 $12-2$ 2009 $14-0$ 2011 $12-1$ 2012 $13-1$ 2013 $11-2$ 2014 $12-2$ 2015 $14-1$ 2016 $14-1$ 2018 $14-1$ 2019 $11-2$	1966	11-0
$\begin{array}{c ccccccccccccccccccccccccccccccccccc$	1971	11-1
$\begin{array}{c ccccccccccccccccccccccccccccccccccc$	1972	10-2
197511-1197711-1197811-1197912-0198010-2198610-3198910-2199111-1199213-0199412-1199610-3200210-3200812-2200914-0201010-3201112-1201213-1201311-2201412-2201514-1201614-1201713-1201814-1201911-2	1973	11-1
197711-1197811-1197912-0198010-2198610-3198910-2199111-1199213-0199412-1199610-3200210-3200812-2200914-0201010-3201112-1201213-1201311-2201412-2201514-1201614-1201713-1201814-1201911-2	1974	11-1
197811-1197912-0198010-2198610-3198910-2199111-1199213-0199412-1199510-3200210-3200812-2200914-0201010-3201112-1201514-1201614-1201713-1201814-1201911-2	1975	11-1
197912-0198010-2198610-3198910-2199111-1199213-0199412-1199610-3200210-3200812-2200914-0201010-3201112-1201213-1201311-2201412-2201514-1201614-1201713-1201814-1201911-2	1977	11-1
198010-2198610-3198910-2199111-1199213-0199412-1199610-3199910-3200210-3200812-2200914-0201010-3201112-1201213-1201311-2201412-2201514-1201614-1201713-1201814-1201911-2	1978	11-1
198610-3198910-2199111-1199213-0199412-1199610-3199910-3200210-3200812-2200914-0201010-3201112-1201213-1201311-2201412-2201514-1201614-1201713-1201914-1	1979	12-0
$\begin{array}{c cccc} 1989 & 10-2 \\ 1991 & 11-1 \\ 1992 & 13-0 \\ 1994 & 12-1 \\ 1996 & 10-3 \\ 1999 & 10-3 \\ 2002 & 10-3 \\ 2002 & 10-3 \\ 2008 & 12-2 \\ 2009 & 14-0 \\ 2010 & 10-3 \\ 2010 & 10-3 \\ 2011 & 12-1 \\ 2012 & 13-1 \\ 2012 & 13-1 \\ 2013 & 11-2 \\ 2014 & 12-2 \\ 2015 & 14-1 \\ 2015 & 14-1 \\ 2016 & 14-1 \\ 2018 & 14-1 \\ 2019 & 11-2 \end{array}$	1980	10-2
$\begin{array}{c ccccc} 1991 & 11-1 \\ 1992 & 13-0 \\ 1994 & 12-1 \\ 1996 & 10-3 \\ 1999 & 10-3 \\ 2002 & 10-3 \\ 2002 & 10-3 \\ 2008 & 12-2 \\ 2009 & 14-0 \\ 2010 & 10-3 \\ 2010 & 10-3 \\ 2011 & 12-1 \\ 2012 & 13-1 \\ 2012 & 13-1 \\ 2013 & 11-2 \\ 2014 & 12-2 \\ 2015 & 14-1 \\ 2015 & 14-1 \\ 2016 & 14-1 \\ 2018 & 14-1 \\ 2019 & 11-2 \end{array}$	1986	10-3
199213-0199412-1199610-3199910-3200210-3200812-2200914-0201010-3201112-1201213-1201311-2201412-2201514-1201614-1201713-1201814-1201911-2	1989	10-2
199412-1199610-3199910-3200210-3200812-2200914-0201010-3201112-1201213-1201311-2201412-2201514-1201614-1201713-1201814-1201911-2	1991	11-1
199610-3199910-3200210-3200812-2200914-0201010-3201112-1201213-1201311-2201412-2201514-1201614-1201713-1201814-1201911-2	1992	13-0
199910-3200210-3200812-2200914-0201010-3201112-1201213-1201311-2201412-2201514-1201614-1201713-1201814-1201911-2	1994	12-1
200210-3200812-2200914-0201010-3201112-1201213-1201311-2201412-2201514-1201614-1201713-1201814-1201911-2	1996	10-3
200812-2200914-0201010-3201112-1201213-1201311-2201412-2201514-1201614-1201713-1201814-1201911-2	1999	10-3
200914-0201010-3201112-1201213-1201311-2201412-2201514-1201614-1201713-1201814-1201911-2	2002	10-3
201010-3201112-1201213-1201311-2201412-2201514-1201614-1201713-1201814-1201911-2	2008	12-2
201112-1201213-1201311-2201412-2201514-1201614-1201713-1201814-1201911-2	2009	14-0
201213-1201311-2201412-2201514-1201614-1201713-1201814-1201911-2	2010	10-3
201311-2201412-2201514-1201614-1201713-1201814-1201911-2	2011	12-1
201412-2201514-1201614-1201713-1201814-1201911-2	2012	13-1
2015 14-1 2016 14-1 2017 13-1 2018 14-1 2019 11-2	2013	11-2
2016 14-1 2017 13-1 2018 14-1 2019 11-2	2014	12-2
2017 13-1 2018 14-1 2019 11-2	2015	14-1
2018 14-1 2019 11-2	2016	14-1
2019 11-2	2017	13-1
	2018	14-1
<u>2020 13-0</u>	2019	11-2
	2020	13-0

BRYANT-DENNY STADIUM ALL-TIME OPPONENTS

Opponent	Record
ARKANSAS	12-2
Arkansas State	2-0
Auburn	6-5
BYU	1-0
Central Florida	0-1
Charleston Southern Chattanooga	<u> </u>
Cincinnati	2-0
The Citadel	1-0
Clemson	6-0
Colorado State	2-0
Duke	1-0
Duquesne	2-0
Florida	8-4
Florida Atlantic Florida International	2-0
Florida State	2-0
Fresno State	
Furman	3-0
Georgia	6-2
Georgia Southern	1-0
Georgia State	
Hawai'i	1-0
Houston	5-0
Howard	9-0
Kent State Kentucky	<u> </u>
LSU	<u> </u>
Louisiana (Lafayette)	
Louisiana Tech	0-1
ULM	2-1
Louisville	2-0
MERCER	4-0
Memphis	4-0
Miami (Fla.) Middle Tennessee	<u> </u>
Millsaps	1-0
OLE MISS	20-2
Mississippi College	
Mississippi State	
Missouri	1-0
NEW MEXICO STATE	2-0
N.C. State North Texas	4-0
Northern Illinois	0-1
Oglethorpe	1-0
Oklahoma	0-1
Penn State	2-2
Pensacola N.A.S.	1-0
Richmond	1-0
Rutgers	1-0
San Jose State	1-0
Sewanee South Carolina	<u>1-0</u> 8-1
SOUTHERN MISS	22-1-1
Southwestern Presbyterian	1-0
Tampa	1-0
Temple	1-0
TENNESSEE	9-3
Texas A&M	4-1
TCU	0-2
Tulane Tulsa	<u>2-0</u> 3-0
UCLA	0-1
Utah State	2-0
Vanderbilt	15-1
Villanova	0-1
Virginia Tech	7-0
Washington	1-0
Western Carolina	5-0
Western Kentucky	
Wichita State BOLD indicates 2021 home opponents	1-0
BUU U Indicates 2021 home annonents	



PREVIOUS COACHING EXPERIENCE

Miami Dolphins	Head Coach (2005-06)
LSU	Head Coach (2000-04)
Michigan State	Head Coach (1995-99)
Cleveland Browns	Def. Coordinator (1991-94)
Toledo	Head Coach (1990)
Houston Oilers	Secondary (1988-89)
Michigan State	Defensive Coordinator
	Secondary (1983-87)

YEAR-BY-YEAR RECORD

TOLEDO Year 1990) (9-2, .818) Overall 9-2	Conf. 7-1	Notes MAC Champs
MICHIG	AN STATE	(34-24-1, .585)	
Year	Overall	Conf.	Notes
1995	6-5-1	4-3-1	Independence Bowl

Independence Bowl	4-3-1	6-5-1	1995
Sun Bowl	5-3	6-6	1996
Aloha Bowl	4-4	7-5	1997
	4-4	6-6	1998
Second Place Big Ten	6-2	9-2	1999

LSU (48-16, .750)

Year	Overall	Cor	if. Notes
2000	8-4	5-3	Peach Bowl
2001	10-3	5-3	SEC Champions; Sugar Bowl
2002	8-5	5-3	SEC West Champions, Cotton Bowl
2003	13-1	7-1	BCS and SEC Champions
2004	9-3	6-2	Capital One Bowl

MIAMI DOLPHINS (15-17, .469)

Year	Overall	Notes
2005	9-7	Dolphins' 5-game improvement
2006	6-10	was among NFL's best

ALABAMA [179-24, .882] (174-24, .879)

ALADAMA [175 24, 1002] (174 24, 1075)			
Year	Overall	Conf.	Notes
2007	%2-6 (7-6)	1-4 (4-4	 Independence Bowl
2008	12-2	8-0	Sugar Bowl
2009	14-0	8-0	BCS and SEC Champions
2010	10-3	5-3	Capital One Bowl Champs
2011	12-1	7-1	BCS National Champions
2012	13-1	7-1	BCS and SEC Champions
2013	11-2	7-1	Sugar Bowl
2014	12-2	7-1 S	EC Champions; CFB Playoff
2015	14-1	7-1	CFP and SEC Champions
2016	14-1	8-0 SE	C and Peach Bowl Champions
2017	13-1	7-1	CFP National Champions
2018	14-1	8-0 SE	C and Orange Bowl Champions
2019	11-2	6-2	Citrus Bowl Champions
2020	13-0	10-0	CFP and SEC Champions
2021	9-1	5-1	
% Five wins later vacated by NCAA			
COLLEG	E: [2	70-66-1,	.803] 265-66-1 (.800)
TOTAL:	[2	85-83-1.	.774] 280-83-1 (.771)

ALABAMA HEAD COACH NICK SABAN

• Saban has compiled a 270-66-1 (.803) record as a college head coach. He has seven national championships – six at Alabama – 10 conference championships and 21 of his teams have played in postseason bowl games, including a trip to the BCS National Championship Game following the 2003, 2009, 2011 and 2012 seasons and the College Football Playoff Semifinals in six of the last seven seasons including five of the last six CFP National Championship Games.

• Saban is the only coach to win four BCS national championships, the only coach to win back-to-back BCS national championships and the only coach to win three CFP National Championships. He has won seven titles in his last 16 years coaching college football, most recently capturing the CFP National Championship following the 2020 season. Saban is one of three college coaches in the poll era (since 1936) to win three national championships in four years (2009, 2011-12). His title in 2020 moved him past Paul "Bear" Bryant for the most national championships in the poll era with seven.

• In 2009, Saban produced Alabama's first national championship in 17 years by guiding the Crimson Tide to a 14-0 season with dominant wins over Florida in the SEC championship and Texas in the Citi BCS National Championship Game. He then followed that up with his second BCS championship in three years with a 21-0 shutout of LSU following the 2011 season at the Allstate BCS National Championship Game. Saban made it back-to-back BCS national championships in 2012 with a 42-14 win over Notre Dame in the Discover BCS National Championship Game. He took down Clemson, 45-40, to capture title No. 5 following the 2015 season in the CFP National Championship Game and took home his sixth national championship - and fifth at Alabama - in 2017 with a 26-23 overtime win over Georgia in the 2018 CFP National Championship Game. Saban's most recent title came in dominating fashion as the Crimson Tide defeated Ohio State, 52-24, in the 2021 CFP National Championship Game in Miami Gardens, Fla.

• In addition to the on-field success, the 2011 team was also recognized with the Disney Spirit Award, which was presented to snapper Carson Tinker, for the team's response to the community following the tornado that devastated Tuscaloosa on April 27, 2011. The Tide also had extensive success in the classroom that year with 38 SEC Academic Honor Roll selections, a league record, and produced an Academic All-American in Barrett Jones.

• A five-season run at LSU (2000-04) produced a record of 48-16 (.750), one national championship (2003), two Southeastern Conference championships and three SEC West Division championships. The Tigers constructed a 28-12 (.700) record against SEC opponents under Saban's guidance. He was named the 2003 National Coach of the Year by the Associated Press and earned both the Paul W. "Bear" Bryant National Coach of the Year Award and the Eddie Robinson Coach of the Year Award by the Football Writers Association of America.

• Saban served as head coach at Michigan State from 1995-99, his second stint at the East Lansing school as he also spent 1983-87 as the Spartans' defensive coordinator/secondary coach. Saban led MSU to a 34-24-1 (.585) record as head coach, including four postseason appearances. In 1999, Saban led his final Spartans team to a No. 7 national ranking as MSU finished in a tie for second in the Big Ten. The Spartans defeated Notre Dame, Michigan, Ohio State and Penn State in the same year for the first time since 1965 and recorded six wins at home for the first time since the 1912 season.

• Saban's first head coaching position came at the University of Toledo in 1990, as he guided the Rockets to a record of 9-2 that year, finishing as co-champions of the Mid-American Conference. The Rockets ranked among the NCAA leaders in both total defense (12th at 284.8 yards) and scoring defense (16th at 16.2 points) and missed posting an undefeated record by a mere five points.

• A native of Fairmont, W.Va., Saban is a 1973 graduate of Kent State University where he earned a bachelor's degree in business. He earned a master's degree in sports administration from Kent State in 1975. Born October 31, 1951, Saban and his wife, the former Terry Constable, have two children, Nicholas and Kristen. They have one granddaughter, Amélie, and one grandson, James.

• At Michigan State, the Sabans started the Nick's Kids Foundation, which is dedicated to raising awareness for deserving organizations throughout the state of Alabama and the southeast. Thanks to the generosity of the donors and the efforts of Nick and Terry Saban, the Nick's Kids Foundation has donated over \$10 million dollars to many deserving organizations and causes since arriving in Tuscaloosa.

• Personally, Nick and Terry have given over \$1 million dollars to their First Generation Scholarship at The University of Alabama and have pledged \$1 million dollars to The Crimson Standard Initiative. They have also made major contributions to their church, St. Francis Catholic Church, to build the Saban Catholic Student Center that was completed in August of 2016. Their most recent project is the Saban Center.

SABAN PERSONAL QUICK FACTS

October 31, 1951 Terry Nicholas and Kristen Amélie Saban, James Nickolas Setas Kent State Kent S Bachelor's Degree Maste Business (1973) Sports

Kent State Master's Degree Sports Administration (1975)

FOOTBALL

PAGE 18

SABAN YEAR-BY-YEAR RESULTS [PRIOR TO ALABAMA]

1990 - TOLEDO (9-2-0, 7-1 MAC)

Date	Opponent	Score	
Sept. 8	at Miami (Ohio)	W, 20-14	
Sept. 15	Northern Illinois	W, 23-14	
Sept. 22	at Ball State	W, 28-16	
Sept. 29	at Ohio	W, 27-20	
Oct. 6	Eastern Michigan	W, 37-23	
Oct. 13	Bowling Green	W, 19-13	
Oct. 20	at Central Michigan	L, 12-13	
Oct. 27	Kent State	W, 28-14	
Nov. 3	at Western Michigan	W, 37-9	
Nov. 10	Navy	L, 10-14	
Nov. 17	Arkansas State	W, 43-28	

1995 - MICHIGAN STATE (6-5-1, 4-3-1 Big 10)

Date	Opponent	Score
Sept. 9	Nebraska	L, 10-50
Sept. 16	at Louisville	W, 30-7
Sept. 23	at Purdue	T, 35-35
<u>Sept. 30</u>	Boston College	W, 25-21
Oct. 7	lowa (HC)	L, 7-21
Oct. 14	at Illinois	W, 27-21
Oct. 21	Minnesota	W, 34-31
Oct. 28	at Wisconsin	L, 14-45
Nov. 4	Michigan	W, 28-25
Nov. 11	at Indiana	W, 31-13
Nov. 25	Penn State	L, 20-24
Dec. 29	vs. LSU (Independence Bowl)	L, 26-45

1996 - MICHIGAN STATE (6-6, 5-3 Big 10)

Date	Opponent	Score
Aug. 31	Purdue	W, 52-14
Sept. 7	at Nebraska	L, 14-55
Sept. 21	Louisville	L, 20-30
<u>Sept. 28</u>	Eastern Michigan	W, 47-0
Oct. 5	at lowa	L, 30-37
Oct. 12	Illinois (HC)	W, 42-14
Oct. 19	at Minnesota	W, 27-9
Oct. 26	Wisconsin	W, 30-13
Nov. 2	at Michigan	L, 29-45
Nov. 9	Indiana	W, 38-15
Nov. 23	at Penn State	L, 29-32
Dec. 31	vs. Stanford (Sun Bowl)	L, 0-38

1997 - MICHIGAN STATE (7-5, 4-4)

Date	Opponent	Score
Sept. 6	Western Michigan	W, 42-10
Sept. 13	Memphis	W, 51-21
Sept. 20	at Notre Dame	W, 23-7
<u>Oct. 4</u>	Minnesota (HC)	W, 31-10
<u>Oct. 11</u>	at Indiana	W, 38-6
Oct. 18	at Northwestern	L, 17-19
Oct. 25	Michigan	L, 7-23
Nov. 1	Ohio State	L, 13-37
Nov. 8	at Purdue	L, 21-22
Nov. 22	at Illinois	W, 27-17
Nov. 29	Penn State	W, 49-14
Dec. 25	vs. Washington (Aloha Bowl)	L, 23-51

1998 - MICHIGAN STATE (6-6, 4-4 Big 10)

Date	Opponent	Score
Aug. 29	Colorado State	L, 16-23
Sept. 5	at Oregon	L, 14-48
Sept. 12	Notre Dame	W, 45-23
Sept. 26	at Michigan	L, 17-29
Oct. 3	Central Michigan	W, 38-7
Oct. 10	Indiana (HC) (2 OT)	W, 38-31
Oct. 24	at Minnesota	L, 18-19
<u>Oct. 31</u>	Northwestern	W, 29-5
Nov. 7	at Ohio State	W, 28-24
Nov. 14	Purdue	L, 24-25
Nov. 21	Illinois	W, 41-9
Nov. 28	at Penn State	L, 28-51

1999 - MICHIGAN STATE (9-2, 6-2 Big 10)

1555 101101	10/11 01/11 (5 2, 0 2 Dig 10)	
Date	Opponent	Score
Sept. 2	Oregon	W, 27-20
Sept. 11	Eastern Michigan	W, 51-7
Sept. 18	at Notre Dame	W, 23-13
Sept. 25	at Illinois	W, 27-10
Oct. 2	lowa (HC)	W, 49-3
Oct. 9	Michigan	W, 34-31
Oct. 16	at Purdue	L, 28-52
Oct. 30	at Wisconsin	L, 10-40
Nov. 6	Ohio State	W, 23-7
Nov. 13	at Northwestern	W, 34-0
Nov. 20	Penn State	W, 35-28

2000 - LSU (8-4, 5-3 SEC)

Date	Opponent	Score
Sept. 2	Western Carolina	W, 58-0
Sept. 9	Houston	W, 28-13
Sept. 16	at Auburn	L, 17-34
Sept. 23	UAB (HC)	L, 10-13
Sept. 30	Tennessee (OT)	W, 38-31
Oct. 7	at Florida	L, 9-41
Oct. 14	Kentucky	W, 34-0
Oct. 21	Mississippi State (OT)	W, 45-38
Nov. 4	Alabama	W, 30-28
Nov. 11	at Ole Miss	W, 20-9
Nov. 24	at Arkansas	L, 3-14
Dec. 29	vs. Georgia Tech (Peach Bowl)	W, 28-14

2001 - LSU (10-3, 5-3 SEC)

Opponent	Score
Tulane	W, 48-17
Utah State	W, 31-14
at Tennessee	L, 18-26
Florida	L, 15-44
at Kentucky	W, 29-25
at Mississippi State	W, 42-0
Ole Miss	L, 24-35
at Alabama	W, 35-21
Middle Tennessee (HC)	W, 30-14
Arkansas	W, 41-38
Auburn	W, 27-14
vs. Tennessee (SEC Championship)	W, 30-21
vs. Illinois (Sugar Bowl)	W, 47-34
	Tulane Utah State at Tennessee Florida at Kentucky at Mississippi State Ole Miss at Alabama Middle Tennessee (HC) Arkansas Auburn vs. Tennessee (SEC Championship)

2002 - LSU (8-5, 5-3 SEC)

L

Date	Opponent	Score
Sept. 1	at Virginia Tech	L, 8-26
Sept. 7	The Citadel	W, 35-10
Sept. 14	Miami (Ohio)	W, 33-7
Sept. 28	Mississippi State	W, 31-13
Oct. 5	Louisiana-Lafayette (HC)	W, 48-0
Oct. 12	at Florida	W, 36-7
Oct. 19	South Carolina	W, 38-14
Oct. 26	at Auburn	L, 7-32
Nov. 9	at Kentucky	W, 33-30
Nov. 16	Alabama	L, 0-31
Nov. 23	Ole Miss	W, 14-13
Nov. 29	at Arkansas	L, 20-21
Jan. 1	vs. Texas (Cotton Bowl)	L, 20-35

2003 - LSU (13-1, 7-1 SEC)

Date	Opponent	Score
Aug. 30	Louisiana-Monroe	W, 49-7
Sept. 6	at Arizona	W, 59-13
Sept. 13	Western Illinois	W, 35-7
Sept. 20	Georgia	W, 17-10
Sept. 27	at Mississippi State	W, 41-6
Oct. 11	Florida	L, 7-19
<u>Oct. 18</u>	at South Carolina	W, 33-7
Oct. 25	Auburn	W, 31-7
Nov. 1	Louisiana Tech (HC)	W, 49-10
Nov. 15	at Alabama	W, 27-3
Nov. 22	at Ole Miss	W, 17-14
Nov. 29	Arkansas	W, 55-24
Dec. 6	vs. Georgia (SEC Championship)	W, 34-13
Jan. 4	vs. Oklahoma (BCS Championship)	W, 21-14

2004 1911/0.2 6.2 950

2004 - LSU (9-3, 6-2 SEC)		
Date	Opponent	Score
Sept. 4	Oregon State (OT)	W, 22-21
Sept. 11	Arkansas State	W, 55-3
Sept. 18	at Auburn	L, 9-10
Sept. 25	Mississippi State	W, 55-0
Oct. 2	at Georgia	L, 16-45
Oct. 9	at Florida	W, 24-21
Oct. 23	Troy (HC)	W, 24-20
Oct. 30	Vanderbilt	W, 24-7
Nov. 13	Alabama	W, 26-10
Nov. 20	Ole Miss	W, 27-24
Nov. 26	Arkansas	W, 43-14
Jan. 1	vs. Iowa (Capital One Bowl)	L, 25-30

2007 - ALABAMA (2-6, 1-4 SEC) [7-6, 4-4 SEC]

Date	Opponent	Score
Sept. 1	Western Carolina	%W, 52-6
Sept. 8	at Vanderbilt	%W, 24-10
Sept. 15	Arkansas	%W, 41-38
Sept. 22	Georgia (OT)	L, 23-26
Sept. 29	vs. Florida State (Jacksonville)	L, 14-21
Oct. 6	Houston (HC)	%W, 30-24
Oct. 13	at Ole Miss	%W, 27-24
Oct. 20	Tennessee	W, 41-17
Nov. 3	LSU	L, 34-41
Nov. 10	at Mississippi State	L, 12-17
Nov. 17	Louisiana-Monroe	L, 14-21
Nov. 25	at Auburn	L, 10-17
Dec. 30	vs. Colorado (Independence Bowl)	W, 30-24
% Later vac	ated by NCAA ruling	

2008 - ALABAMA (12-2, 8-0 SEC)

Date	Opponent	Score
Aug. 30	vs. Clemson (Atlanta)	W, 34-10
Sept. 6	Tulane	W, 20-6
Sept. 13	Western Kentucky	W, 41-7
Sept. 20	at Arkansas	W, 49-14
Sept. 27	at Georgia	W, 41-30
Oct. 4	Kentucky	W, 17-14
Oct. 18	Ole Miss	W, 24-20
Oct. 25	at Tennessee	W, 29-9
Nov. 1	Arkansas State (HC)	W, 35-0
Nov. 8	at LSU (OT)	W, 27-21
Nov. 15	Mississippi State	W, 32-7
Nov. 29	Auburn	W, 36-0
Dec. 6	vs. Florida (SEC Championship)	L, 20-31
Jan. 1	vs. Utah (Sugar Bowl)	L, 17-31

2009 - ALABAMA (14-0, 8-0 SEC)

Date	Opponent	Score
Sept. 5	vs. Virginia Tech (Atlanta)	W, 34-24
Sept. 12	Florida International	W, 40-14
Sept. 19	North Texas	W, 53-7
Sept. 26	Arkansas	W, 35-7
Oct. 3	at Kentucky	W, 38-20
Oct. 10	at Ole Miss	W, 22-3
Oct. 17	South Carolina (HC)	W, 20-6
Oct. 24	Tennessee	W, 12-10
Nov. 7	LSU	W, 24-15
Nov. 14	at Mississippi State	W, 31-3
Nov. 21	Chattanooga	W, 45-0
Nov. 27	at Auburn	W, 26-21
Dec. 5	vs. Florida (SEC Championship)	W, 32-13
Jan. 7	vs. Texas (BCS Championship)	W, 37-21

SABAN YEAR-BY-YEAR RESULTS [AT ALABAMA]

2010 - ALABAMA (10-3, 5-3 SEC)

Date	Opponent	Score
Sept. 4	San Jose State	W, 48-3
Sept. 11	Penn State	W, 24-3
Sept. 18	at Duke	W, 62-13
Sept. 25	at Arkansas	W, 24-20
Oct. 2	Florida	W, 31-6
Oct. 9	at South Carolina	L, 21-35
Oct. 16	Ole Miss (HC)	W, 23-10
Oct. 23	at Tennessee	W, 41-10
Nov. 6	at LSU	L, 21-24
Nov. 13	Mississippi State	W, 30-10
Nov. 18	Georgia State	W, 63-7
Nov. 26	Auburn	L, 27-28
Jan. 1	vs. Michigan State (Capital One Bowl)	W, 49-7

2011 - ALABAMA (12-1, 7-1 SEC)

2011 - ALADAWIA (12-1, 7-1 3LG)		
Date	Opponent	Score
Sept. 3	Kent State	W, 48-7
Sept. 10	at Penn State	W, 27-11
Sept. 17	North Texas	W, 41-0
Sept. 24	Arkansas	W, 38-14
Oct. 1	at Florida	W, 38-10
Oct. 8	Vanderbilt	W, 34-0
Oct. 15	at Ole Miss	W, 52-7
Oct. 22	Tennessee	W, 37-6
Nov. 5	LSU (OT)	L, 6-9
Nov. 12	at Mississippi State	W, 24-7
Nov. 19	Georgia Southern	W, 45-21
Nov. 26	at Auburn	W, 42-14
Jan. 9	vs. LSU (BCS Championship)	W, 21-0

2012 - ALABAMA (13-1, 7-1 SEC)

Date	Opponent	Score
Sept. 1	vs. Michigan (Arlington)	W, 41-14
Sept. 8	Western Kentucky	W, 35-0
Sept. 15	at Arkansas	W, 52-0
Sept. 22	Florida Atlantic	W, 40-7
Sept. 29	Ole Miss	W, 33-14
Oct. 13	at Missouri	W, 42-10
Oct. 20	at Tennessee	W, 44-13
Oct. 27	Mississippi State	W, 38-7
Nov. 3	at LSU	W, 21-17
Nov. 10	Texas A&M	L, 24-29
Nov. 17	Western Carolina	W, 49-0
Nov. 24	Auburn	W, 49-0
Dec. 1	vs. Georgia (SEC Championship)	W, 32-28
Jan. 7	vs. Notre Dame (BCS Championship)	W, 42-14

2013 - ALABAMA (11-2, 7-1 SEC)

Date	Opponent	Score
Aug. 31	vs. Virginia Tech (Atlanta)	W, 35-10
Sept. 14	at Texas A&M	W, 49-42
Sept. 21	Colorado State	W, 31-6
Sept. 28	Ole Miss	W, 25-0
<u>Oct. 5</u>	Georgia State	W, 45-3
Oct. 12	at Kentucky	W, 48-7
Oct. 19	Arkansas	W, 52-0
Oct. 26	Tennessee	W, 45-10
Nov. 9	LSU	W, 38-17
Nov. 16	at Mississippi State	W, 20-7
Nov. 23	Chattanooga	W, 49-0
Nov. 30	at Auburn	L, 28-34
Jan. 2	vs. Oklahoma (Sugar Bowl)	L, 31-45

2014 - ALABAMA (12-2, 7-1 SEC)

Date Opponent		Score	
Aug. 30	vs. West Virginia (Atlanta)	W, 33-23	
Sept. 6	Florida Atlantic	W, 41-0	
Sept. 13	Southern Miss	W, 52-12	
Sept. 20	Florida	W, 42-21	
Oct. 4	at Ole Miss	L, 17-23	
Oct. 11	at Arkansas	W, 14-13	
Oct. 18	Texas A&M	W, 59-0	
Oct. 25	at Tennessee	W, 34-20	
Nov. 8	at LSU (OT)	W, 20-13	
Nov. 15	Mississippi State	W, 25-20	
Nov. 22	Western Carolina	W, 48-14	
Nov. 29	Auburn	W, 55-44	
Dec. 6	vs. Missouri (SEC Championship)	W, 42-13	
Jan. 1	vs. Ohio State (CFP Semifinal)	L, 35-42	

2015 - ALABAMA (14-1, 7-1 SEC)

Date	Opponent	Score
Sept. 5	vs. Wisconsin (Arlington)	W, 35-17
Sept. 12	Middle Tennessee	W, 37-10
Sept. 19	Ole Miss	L, 37-43
Sept. 26	Louisiana-Monroe	W, 34-0
Oct. 3	at Georgia	W, 38-10
Oct. 10	Arkansas	W, 27-14
Oct. 17	at Texas A&M	W, 41-23
Oct. 24	Tennessee	W, 19-14
Nov. 7	LSU	W, 30-16
Nov. 14	at Mississippi State	W, 31-6
Nov. 21	Charleston Southern	W, 56-6
Nov. 28	at Auburn	W, 29-13
Dec. 5	vs. Florida (SEC Championship)	W, 29-15
Dec. 31	vs. Michigan State (CFP Semifinal)	W, 38-0
Jan. 11	vs. Clemson (CFP Championship)	W, 45-40

2016 - ALABAMA (14-1, 8-0 SEC)

Date	Opponent	Score
Sept. 3	vs. USC (Arlington)	W, 52-6
Sept. 10	Western Kentucky	W, 38-10
Sept. 17	at Ole Miss	W, 48-43
Sept. 24	Kent State	W, 48-0
Oct. 1	Kentucky	W, 34-6
<u>Oct. 8</u>	at Arkansas	W, 49-30
<u>Oct. 15</u>	at Tennessee	W, 49-10
<u>Oct. 22</u>	Texas A&M	W, 33-14
Nov. 5	at LSU	W, 10-0
Nov. 12	Mississippi State	W, 51-3
Nov. 19	Chattanooga	W, 31-3
Nov. 26	Auburn	W, 30-12
Dec. 3	vs. Florida (SEC Championship)	W, 54-16
Dec. 31	vs. Washington (CFP Semifinal)	W, 24-7
Jan. 9	vs. Clemson (CFP Championship)	L, 31-35

2017 - ALABAMA (13-1, 7-1 SEC)

Date	Opponent	Score
Sept. 2	vs. Florida State (Atlanta)	W, 24-7
Sept. 9	Fresno State	W, 41-10
Sept. 16	Colorado State	W, 41-23
Sept. 23	at Vanderbilt	W, 59-0
Sept. 30	Ole Miss	W, 66-3
Oct. 7	at Texas A&M	W, 27-19
Oct. 14	Arkansas	W, 41-9
Oct. 21	Tennessee	W, 45-7
Nov. 4	LSU	W, 24-10
Nov. 11	at Mississippi State	W, 31-24
Nov. 18	Mercer	W, 56-0
Nov. 25	at Auburn	L. 14-26
Jan. 1	vs. Clemson (CFP Semifinal)	W, 24-6
Jan. 8	vs. Georgia (CFP Championship) (OT)	W, 26-23

2018 - ALABAMA (14-1, 8-0 SEC)		
Opponent	Score	
vs. Louisville (Orlando)	W, 51-14	
Arkansas State	W, 57-7	
at Ole Miss	W, 62-7	
Texas A&M	W, 45-23	
Louisiana	W, 56-14	
at Arkansas	W, 65-31	
Missouri (HC)	W, 39-10	
at Tennessee	W, 58-21	
at LSU	W, 29-0	
Mississippi State	W, 24-0	
The Citadel	W, 50-17	
Auburn	W, 52-21	
vs. Georgia (SEC Championship)	W, 35-28	
vs. Oklahoma (CFP Semifinal)	W, 45-34	
vs. Clemson (CFP Championship)	L, 16-44	
	Opponent vs. Louisville (Orlando) Arkansas State at Ole Miss Texas A&M Louisiana at Arkansas Missouri (HC) at Tennessee at LSU Mississippi State The Citadel Auburn vs. Georgia (SEC Championship) vs. Oklahoma (CFP Semifinal)	

2019 - ALABAMA (11-2, 6-2 SEC)

Date	Opponent	Score
Aug. 31	vs. Duke (Atlanta)	W, 42-3
Sept. 7	New Mexico State	W, 62-10
Sept. 14	at South Carolina	W, 47-23
Sept. 21	Southern Miss	W, 49-7
Sept. 28	Ole Miss	W, 59-31
Oct. 12	at Texas A&M	W, 47-28
Oct. 19	Tennessee	W, 35-13
Oct. 26	Arkansas	W, 48-7
Nov. 9	LSU	L, 41-46
Nov. 16	at Mississippi State	W, 38-7
Nov. 23	Western Carolina	W, 66-3
Nov. 30	at Auburn	L, 45-48
Jan. 1	vs. Michigan	W, 35-16
	-	

2020 - ALABAMA (13-0, 10-0 SEC)

Date	Opponent	Score	
Sept. 26	at Missouri	W, 38-19	
Oct. 3	Texas A&M	W, 52-24	
Oct. 10	at Ole Miss	W, 63-48	
Oct. 17	Georgia	W, 41-24	
Oct. 24	at Tennessee	W, 48-17	
Oct. 31	Mississippi State	W, 41-0	
Nov. 21	Kentucky	W, 63-3	
Nov. 28	Auburn	W, 42-13	
Dec. 5	at LSU	W, 55-17	
Dec. 12	at Arkansas	W, 52-3	
Dec. 19	vs. Florida (SEC Championship)	W, 52-46	
Jan. 1	vs. Notre Dame (CFP Semifinal)	W, 31-14	
Jan. 11	vs. Ohio State (CFP Championship)	W, 52-24	

2021 - ALABAMA (9-1, 5-1 SEC)

Date Opponent		Score
Sept. 4	vs. Miami (Atlanta)	W, 44-13
Sept. 11	Mercer	W, 48-14
Sept. 18	at Florida	W, 31-29
Sept. 25	Southern Miss	W, 63-14
Oct. 2	Ole Miss	W, 42-21
Oct. 9	at Texas A&M	L, 38-41
Oct. 16	at Mississippi State	W, 49-9
Nov. 6	LSU W, 20-	
Nov. 13	New Mexico State	W, 59-3

INDIVIDUAL Kickoff Returned for a Touchdown	Alabama:	Jameson Williams vs. Southern Miss in Tuscaloosa, Sept. 25, 2021 (100 yards) Jameson Williams vs. Southern Miss in Tuscaloosa, Sept. 25, 2021 (83 yards)
	Opponent:	Devon Achane, Texas A&M in College Station, Oct. 9, 2021 (96 yards)
Punt Returned for a Touchdown	Alabama:	DeVonta Smith vs. Arkansas in Fayetteville, Dec. 12, 2020 (84 yards)
	Opponent:	Antonio Callaway, Florida in Atlanta, Dec. 5, 2015 (85 yards)
Intercontion Deturned for a Touchdown	Alabama:	lardan Pattle va Mississinni State in Starkvilla, Ost 16, 2021 (40 varda)
Interception Returned for a Touchdown	Opponent:	Jordan Battle vs. Mississippi State in Starkville, Oct. 16, 2021 (40 yards) Smoke Monday; Zakoby McClain, Auburn in Auburn, Nov. 30, 2019 (29 yards; 100 yards)
Fumble Return/Recovery for a Touchdown	Alabama: Opponent:	Malachi Moore vs. Tennessee in Knoxville, Oct. 24, 2020 (28 yards) John Youngblood, Ole Miss in Oxford, Sept. 17, 2016 (44 yards)
	орронені.	
Blocked Punt Returned for a Touchdown	Alabama:	Ja'Corey Brooks (blk)/King Mwikuta (ret) vs. Texas A&M in College Station, Oct. 9, 2021 (0 yards)
	Opponent:	Thomas Davis, Georgia in Athens, Oct. 4, 2003 (7 yards)
Blocked FG Returned for a Touchdown	Alabama:	Dont'a Hightower (blk)/Dre Kirkpatrick (ret) vs. Ga. Southern in Tuscaloosa, Nov. 19, 2011 (55 yards)
	Opponent:	Cornelius Washington (blk)/Alec Ogletree (ret), Georgia in Atlanta, Dec. 1, 2012 (55 yards)
Blocked PAT for Two-Point Conversion	Alabama:	Kenny Smith, Kecalf Bailey vs. East Carolina in Tuscaloosa, Oct. 17, 1998
	Opponent:	Jabari Zuniga (blk)/David Reese (ret), Florida in Atlanta, Dec. 3, 2016
Blocked Punt	Alabama:	Christian Leary vs. New Mexico State in Tuscaloosa, Nov. 13, 2021
	Opponent:	De'Shawn Rucker, Tennessee in Tuscaloosa, Oct. 23, 2021
Blocked PAT	Alabama:	Xavier McKinney vs. LSU in Tuscaloosa, Nov. 9, 2019
	Opponent:	Jayden Peevy, Texas A&M in College Station, Oct. 12, 2019
Blocked Field Goal	Alabama:	Will Anderson Jr. vs. Notre Dame in Arlington, Jan. 1, 2021
	Opponent:	Cornelius Washington, Georgia in Atlanta, Dec. 1, 2012
300-399 Yards Total Offense	Alabama: Opponent:	366, Bryce Young vs. Mississippi State in Starkville, Oct. 16, 2021 (348 passing, 18 rushing) 309, Hendon Hooker, Tennessee in Tuscaloosa, Oct. 23, 2021 (282 passing, 27 rushing)
	opponona.	
400+ Yards Total Offense	Alabama:	413, Bryce Young vs. Tennessee in Tuscaloosa, Oct. 23, 2021 (371 passing, 42 rushing)
	Opponent:	408, Kyle Trask, Florida in Atlanta, Dec. 19, 2020 (408 passing, 0 rushing)
100 Yards Rushing	Alabama:	107, Brian Robinson Jr. vs. Tennessee in Tuscaloosa, Oct. 23, 2021
	Opponent:	104, Tyrion Davis-Price, LSU in Tuscaloosa, Nov. 6, 2021
200 Yards Rushing	Alabama:	206, Najee Harris vs. Ole Miss in Oxford, Oct. 10, 2020
200 Tarus hushing	Opponent:	230, Ezekiel Elliott, Ohio State in New Orleans, Jan. 1, 2015
250 Yards Rushing	Alabama: Opponent:	271, Derrick Henry vs. Auburn in Auburn, Nov. 28, 2015 256, Bo Jackson, Auburn in Birmingham, Dec. 3, 1983
	opponent.	
300 Yards Rushing	Alabama:	Has not occurred
	Opponent:	Has not occurred
Three Rushing Touchdowns	Alabama:	Brian Robinson Jr. vs. Tennessee in Tuscaloosa, Oct. 23, 2021
··· u ···· <i>h</i> ·····	Opponent:	Clyde Edwards-Helaire, LSU in Tuscaloosa, Nov. 9, 2019
	A1	Duion Dahingan Jr. v. Ola Missis Translands Oct. 0.0004
Four Rushing Touchdowns	Alabama: Opponent:	Brian Robinson Jr. vs. Ole Miss in Tuscaloosa, Oct. 2, 2021 N/A
		i i i i i i i i i i i i i i i i i i i
Five Rushing Touchdowns	Alabama:	Najee Harris vs. Ole Miss in Oxford, Oct. 10, 2020
	Opponent:	N/A
Two 100-Yard Rushers	Alabama:	Jalen Hurts (132); Bo Scarbrough (109) vs. Tennessee in Knoxville, Oct. 15, 2016
	Opponent:	Snoop Conner (128); Jerrion Ealy (120), Ole Miss in Oxford, Oct. 10, 2020
Three or More 100 Vard Puebers	Alabama	1/ James Taylor 112. Willow Jackson 120. Calin Culling 127. Dishard Todd 1021 up Va Tash in Tursalanan Ort 27 1022
Three or More 100-Yard Rushers	Alabama: Opponent:	4 (James Taylor, 142; Wilbur Jackson, 138; Calvin Culliver, 127; Richard Todd, 102), vs. Va. Tech in Tuscaloosa, Oct. 27, 1973 Has not occurred
	Spponont.	

FOOTBALL

300-399 Yards Passing	Alabama: Opponent:	302, Bryce Young vs. LSU in Tuscaloosa, Nov. 6, 2021 300, Will Rogers III, Mississippi State in Starkville, Oct. 16, 2021
400-499 Yards Passing	Alabama: Opponent:	464, Mac Jones vs. Ohio State in Miami Gardens, Jan. 11, 2021 408, Kyle Trask, Florida in Atlanta, Dec. 19, 2020
500-599 Yards Passing	Alabama: Opponent:	Has not occurred 528, Rohan Davey, LSU in Tuscaloosa, Nov. 3, 2001
Three Passing Touchdowns	Alabama: Opponent:	Bryce Young vs. Texas A&M in College Station, Oct. 9, 2021 Hendon Hooker, Tennessee in Tuscaloosa, Oct. 23, 2021
Four Passing Touchdowns	Alabama: Opponent:	Bryce Young vs. Mississippi State in Starkville, Oct. 16, 2021 Deshaun Watson, Clemson in Glendale, Jan. 11, 2016
Five Passing Touchdowns	Alabama: Opponent:	Bryce Young vs. New Mexico State in Tuscaloosa, Nov. 13, 2021 Johnny Manziel, Texas A&M in College Station, Sept. 14, 2013
Six Passing Touchdowns	Alabama: Opponent:	Tua Tagovailoa vs. Ole Miss in Tuscaloosa, Sept. 28, 2019 Danny Wuerffel, Florida in Atlanta, Dec. 7, 1996
Three Interceptions Thrown	Alabama: Opponent:	Blake Sims vs. Ohio State in New Orleans, Jan. 1, 2015 Will Rogers III, Mississippi State in Starkville, Oct. 16, 2021
Four Interceptions Thrown	Alabama: Opponent:	Andrew Zow vs. Central Florida in Tuscaloosa, Oct. 28, 2000 Drew Little, Georgia State in Tuscaloosa, Nov. 18, 2010
Five Interceptions Thrown	Alabama: Opponent:	Jeff Rutledge vs. Nebraska in Lincoln, Sept. 17, 1977 Kent Austin, Ole Miss in Tuscaloosa, Sept. 17, 1983
10 or More Receptions in a Game	Alabama: Opponent:	10, Jameson Williams vs. LSU in Tuscaloosa, Nov. 6, 2021 11, Elijah Moore, Ole Miss in Oxford, Oct. 10, 2020
100-199 Yards Receiving	Alabama: Opponent:	158, Jameson Williams vs. New Mexico State in Tuscaloosa, Nov. 13, 2021 152, Cedric Tillman, Tennessee in Tuscaloosa, Oct. 23, 2021
200-299 Yards Receiving	Alabama: Opponent:	215, DeVonta Smith vs. Ohio State in Miami Gardens, Jan. 11, 2021 206, Sammie Coates, Auburn in Tuscaloosa, Nov. 29, 2014
Two 100-Yard Receivers	Alabama: Opponent:	123, Jameson Williams; 121 John Metchie III vs. Tennessee in Tuscaloosa, Oct. 23, 2021 153, Kadarius Toney; 129, Kyle Pitts, Florida in Atlanta, Dec. 19, 2020
Four or More Field Goals in a Game	Alabama: Opponent:	5, Adam Griffith vs. Auburn in Auburn, Nov. 28, 2015 4, Anders Carlson, Auburn in Auburn, Nov. 30, 2019
50-Yard or Longer Field Goal	Alabama: Opponent:	51, Will Reichard vs. Miami in Atlanta, Sept. 4, 2021 50, Ethan Albertson, New Mexico State in Tuscaloosa, Nov. 13, 2021
Two Interceptions in a Game	Alabama: Opponent:	Jordan Battle vs. Mississippi State in Starkville, Oct. 16, 2021 Daniel Thomas, Auburn in Tuscaloosa, Nov. 26, 2016
Three Interceptions in a Game	Alabama: Opponent:	Minkah Fitzpatrick vs. Arkansas in Fayetteville, Oct. 8, 2016 Has not occurred
Three Quarterback Sacks in a Game	Alabama: Opponent:	Isaiah Buggs vs. Texas A&M in Tuscaloosa, Sept. 22, 2018 (3.5 total sacks) Kevin Dodd, Clemson in Glendale, Jan. 11, 2016
Four Quarterback Sacks in a Game	Alabama: Opponent:	Will Anderson Jr. vs. Mississippi State in Starkville, Oct. 16, 2021 Has not occurred
Five Quarterback Sacks in a Game	Alabama: Opponent:	Derrick Thomas vs. Texas A&M in College Station, Dec. 1, 1988 Has not occurred

TEAM Shutout (Defensive)	Alabama:	vs. Mississippi State (41-0) in Tuscaloosa, Oct. 31, 2020
	Opponent:	Auburn (9-0) in Tuscaloosa, Nov. 18, 2000
Safety	Alabama:	vs. Missouri in Tuscaloosa, Oct. 13, 2018 (Quinnen Williams sack)
	Opponent:	vs. Texas A&M in College Station, Oct. 7, 2017 (blocked punt out of back of end zone)
Held to No Offensive Touchdowns	Alabama:	vs. LSU in Tuscaloosa, Nov. 5, 2011
	Opponent:	New Mexico State in Tuscaloosa, Nov. 13, 2021
30 First Downs in a Game	Alabama:	30 vs. New Mexico State in Tuscaloosa, Nov. 13, 2021
	Opponent:	31 by Ole Miss in Oxford, Oct. 10, 2020
Held Under 10 First Downs	Alabama:	8 vs. LSU in Baton Rouge, Nov. 13, 2004
	Opponent:	6 by Mississippi State in Tuscaloosa, Nov. 10, 2018
450-499 Yards Total Offense	Alabama:	451 vs. Ole Miss in Tuscaloosa, Oct. 2, 2021 (241 passing, 210 rushing)
	Opponent:	462 by Florida in Atlanta, Dec. 19, 2020 (408 passing, 54 rushing)
500-599 Yards Total Offense	Alabama:	587 vs. New Mexico State in Tuscaloosa, Nov. 13, 2021 (340 passing, 247 rushing)
	Opponent:	559 by LSU in Tuscaloosa, Nov. 9, 2019 (393 passing, 166 rushing)
600-699 Yards Total Offense	Alabama:	606 vs. Southern Miss in Tuscaloosa, Sept. 25, 2021 (395 passing, 211 rushing)
	Opponent:	647 by Ole Miss in Oxford, Oct. 10, 2020 (379 passing, 268 rushing)
	A La harman	
700+ Yards Total Offense	<u>Alabama:</u> Opponent:	723 vs. Ole Miss in Oxford, Oct. 10, 2020 (417 passing, 306 rushing) Has not occurred
800+ Yards Total Offense	Alabama: Opponent:	833 vs. Virginia Tech in Tuscaloosa, Oct. 27, 1973 (748 rushing, 85 passing) Has not occurred
	* !	
<u>Held Under 200 Yards Total Offense in a G</u>		172 vs. Tulane in Tuscaloosa, Sept. 13, 2008 (73 passing, 99 rushing) 138 by New Mexico State in Tuscaloosa, Nov. 13, 2021 (129 passing, 9 rushing)
	Opponent:	130 by New Mexico State in Tuscaloosa, Nov. 13, 2021 (125 passing, 5 fusining)
300+ Yards Rushing in a Game	Alabama:	306 vs. Ole Miss in Oxford, Oct. 10, 2020
	Opponent:	302 by Georgia Southern in Tuscaloosa, Nov. 19, 2011
400+ Yards Rushing in a Game	Alabama:	409 vs. Tennessee in Knoxville, Oct. 15, 2016
	Opponent:	485 by USC in Birmingham, Sept. 12, 1970
	opponenti	
450+ Yards Rushing in a Game	Alabama:	496 vs. Vanderbilt in Nashville, Sept. 23, 2017
450+ Yards Rushing in a Game	-1.1.	496 vs. Vanderbilt in Nashville, Sept. 23, 2017 485 by USC in Birmingham, Sept. 12, 1970
-	Alabama:	
450+ Yards Rushing in a Game 500+ Yards Rushing in a Game	Alabama: Opponent:	485 by USC in Birmingham, Sept. 12, 1970
500+ Yards Rushing in a Game	Alabama: Opponent: Alabama: Opponent:	485 by USC in Birmingham, Sept. 12, 1970 514 vs. Mississippi State in Starkville, Nov. 1, 1986 Has not occurred
500+ Yards Rushing in a Game	Alabama: Opponent: Alabama:	485 by USC in Birmingham, Sept. 12, 1970 514 vs. Mississippi State in Starkville, Nov. 1, 1986
500+ Yards Rushing in a Game 600+ Yards Rushing in a Game	Alabama: Opponent: Alabama: Opponent: Alabama: Opponent:	485 by USC in Birmingham, Sept. 12, 1970 514 vs. Mississippi State in Starkville, Nov. 1, 1986 Has not occurred 748 vs. Virginia Tech in Tuscaloosa, Oct. 27, 1973 Has not occurred
	Alabama: Opponent: Alabama: Opponent: Alabama:	485 by USC in Birmingham, Sept. 12, 1970 514 vs. Mississippi State in Starkville, Nov. 1, 1986 Has not occurred 748 vs. Virginia Tech in Tuscaloosa, Oct. 27, 1973
500+ Yards Rushing in a Game 600+ Yards Rushing in a Game 700+ Yard Rushing in a Game	Alabama: Opponent: Alabama: Opponent: Alabama: Opponent: Alabama: Opponent:	485 by USC in Birmingham, Sept. 12, 1970 514 vs. Mississippi State in Starkville, Nov. 1, 1986 Has not occurred 748 vs. Virginia Tech in Tuscaloosa, Oct. 27, 1973 Has not occurred 748 vs. Virginia Tech in Tuscaloosa, Oct. 27, 1973 Has not occurred
500+ Yards Rushing in a Game 600+ Yards Rushing in a Game 700+ Yard Rushing in a Game	Alabama: Opponent: Alabama: Opponent: Alabama: Opponent: Alabama:	485 by USC in Birmingham, Sept. 12, 1970 514 vs. Mississippi State in Starkville, Nov. 1, 1986 Has not occurred 748 vs. Virginia Tech in Tuscaloosa, Oct. 27, 1973 Has not occurred 748 vs. Virginia Tech in Tuscaloosa, Oct. 27, 1973
500+ Yards Rushing in a Game 600+ Yards Rushing in a Game 700+ Yard Rushing in a Game Held Under 100 Yards Rushing in a Game	Alabama: Opponent: Alabama: Opponent: Alabama: Opponent: Alabama: Opponent: Alabama: Opponent:	485 by USC in Birmingham, Sept. 12, 1970 514 vs. Mississippi State in Starkville, Nov. 1, 1986 Has not occurred 748 vs. Virginia Tech in Tuscaloosa, Oct. 27, 1973 Has not occurred 748 vs. Virginia Tech in Tuscaloosa, Oct. 27, 1973 Has not occurred 6 vs. LSU in Tuscaloosa, Nov. 6, 2021 9 by New Mexico State in Tuscaloosa, Nov. 13, 2021
500+ Yards Rushing in a Game 600+ Yards Rushing in a Game	Alabama: Opponent: Alabama: Opponent: Alabama: Opponent: Alabama: Opponent: Alabama:	485 by USC in Birmingham, Sept. 12, 1970 514 vs. Mississippi State in Starkville, Nov. 1, 1986 Has not occurred 748 vs. Virginia Tech in Tuscaloosa, Oct. 27, 1973 Has not occurred 748 vs. Virginia Tech in Tuscaloosa, Oct. 27, 1973 Has not occurred 6 vs. LSU in Tuscaloosa, Nov. 6, 2021
500+ Yards Rushing in a Game 600+ Yards Rushing in a Game 700+ Yard Rushing in a Game Held Under 100 Yards Rushing in a Game Negative Yards Rushing in a Game	Alabama: Opponent: Alabama: Opponent: Alabama: Opponent: Alabama: Opponent: Alabama: Opponent: Alabama: Opponent: Alabama: Opponent:	485 by USC in Birmingham, Sept. 12, 1970 514 vs. Mississippi State in Starkville, Nov. 1, 1986 Has not occurred 748 vs. Virginia Tech in Tuscaloosa, Oct. 27, 1973 Has not occurred 748 vs. Virginia Tech in Tuscaloosa, Oct. 27, 1973 Has not occurred 6 vs. LSU in Tuscaloosa, Nov. 6, 2021 9 by New Mexico State in Tuscaloosa, Nov. 13, 2021 Has not occurred -1 by Mississippi State in Starkville, Oct. 16, 2021
500+ Yards Rushing in a Game 600+ Yards Rushing in a Game 700+ Yard Rushing in a Game Held Under 100 Yards Rushing in a Game	Alabama: Opponent: Alabama: Opponent: Alabama: Opponent: Alabama: Opponent: Alabama: Opponent: Alabama: Opponent: Alabama: Opponent: Alabama:	485 by USC in Birmingham, Sept. 12, 1970 514 vs. Mississippi State in Starkville, Nov. 1, 1986 Has not occurred 748 vs. Virginia Tech in Tuscaloosa, Oct. 27, 1973 Has not occurred 748 vs. Virginia Tech in Tuscaloosa, Oct. 27, 1973 Has not occurred 6 vs. LSU in Tuscaloosa, Nov. 6, 2021 9 by New Mexico State in Tuscaloosa, Nov. 13, 2021 Has not occurred -1 by Mississippi State in Starkville, Oct. 16, 2021 340 vs. New Mexico State in Tuscaloosa, Nov. 13, 2021
500+ Yards Rushing in a Game 600+ Yards Rushing in a Game 700+ Yard Rushing in a Game Held Under 100 Yards Rushing in a Game Negative Yards Rushing in a Game 300-399 Yards Passing	Alabama: Opponent: Alabama: Opponent: Alabama: Opponent: Alabama: Opponent: Alabama: Opponent: Alabama: Opponent: Alabama: Opponent: Alabama: Opponent:	485 by USC in Birmingham, Sept. 12, 1970 514 vs. Mississippi State in Starkville, Nov. 1, 1986 Has not occurred 748 vs. Virginia Tech in Tuscaloosa, Oct. 27, 1973 Has not occurred 748 vs. Virginia Tech in Tuscaloosa, Oct. 27, 1973 Has not occurred 6 vs. LSU in Tuscaloosa, Nov. 6, 2021 9 by New Mexico State in Tuscaloosa, Nov. 13, 2021 Has not occurred -1 by Mississippi State in Starkville, Oct. 16, 2021 340 vs. New Mexico State in Tuscaloosa, Nov. 13, 2021 300 by Mississippi State in Starkville, Oct. 16, 2021
500+ Yards Rushing in a Game 500+ Yards Rushing in a Game 700+ Yard Rushing in a Game Held Under 100 Yards Rushing in a Game Negative Yards Rushing in a Game	Alabama: Opponent: Alabama: Opponent: Alabama: Opponent: Alabama: Opponent: Alabama: Opponent: Alabama: Opponent: Alabama: Opponent: Alabama:	485 by USC in Birmingham, Sept. 12, 1970 514 vs. Mississippi State in Starkville, Nov. 1, 1986 Has not occurred 748 vs. Virginia Tech in Tuscaloosa, Oct. 27, 1973 Has not occurred 748 vs. Virginia Tech in Tuscaloosa, Oct. 27, 1973 Has not occurred 6 vs. LSU in Tuscaloosa, Nov. 6, 2021 9 by New Mexico State in Tuscaloosa, Nov. 13, 2021 Has not occurred -1 by Mississippi State in Starkville, Oct. 16, 2021 340 vs. New Mexico State in Tuscaloosa, Nov. 13, 2021

500 Yards Passing	Alabama:	Has not occurred
	Opponent:	528 by LSU in Tuscaloosa, Nov. 3, 2001
Held Under 100 Yards Passing	Alabama:	57 vs. Washington in Atlanta, Dec. 31, 2016
	Opponent:	82 by Mississippi State in Starkville, Nov. 16, 2019
200 Yards in Punt Returns	Alabama:	204 vs. LSU in Baton Rouge, Nov. 10, 1947
	Opponent:	Has not occurred
200 Yards in Kickoff Returns	Alabama: Opponent:	250 vs. Boston College in Birmingham, Sept. 8, 1984 243 (8) by Virginia Tech in Atlanta, Sept. 5, 2009
	opponent.	
Scored 50-59 Points in a Game	Alabama:	59 vs. New Mexico State in Tuscaloosa, Nov. 13, 2021
	Opponent:	51 by Tennessee in Tuscaloosa, Oct. 26, 2003
Scored 60-69 Points in a Game	Alabama:	63 vs. Southern Miss in Tuscaloosa, Sept. 25, 2021
	Opponent:	Has not occurred
Scored 70-79 Points in a Game	Alabama:	77 vs. Virginia Tech in Tuscaloosa, Oct. 27, 1973
	Opponent:	78 by Vanderbilt in Nashville, Oct. 20, 1906
Scored 80-89 Points in a Game	Alabama: Opponent:	89 vs. Delta State in Tuscaloosa, Sept. 21, 1950 Has not occurred
	opponent.	
Scored 90 or More Points in a Game	Alabama:	110 vs. Marion Institute in Tuscaloosa, Sept. 30, 1922
	Opponent:	Has not occurred
Four Interceptions Thrown in a Game	Alabama:	vs. Kent State in Tuscaloosa, Sept. 3, 2011 (AJ McCarron, 2; Phillip Sims, 2)
· · · · · · · · · · · · · · · · · · ·	Opponent:	by Western Carolina in Tuscaloosa, Nov. 23, 2019 (Tyrie Adams 4)
Five Interceptions Thrown in a Game	Alabama:	ve Benn State in Tueselesse, Oct. 20, 1000 (Cany Hellingewerth A: Danny Weedson, 1)
	Opponent:	vs. Penn State in Tuscaloosa, Oct. 29, 1990 (Gary Hollingsworth, 4; Danny Woodson, 1) by Ole Miss in Tuscaloosa, Sept. 17, 1983 (Kent Austin, 5)
Five or More Quarterback Sacks in a Game	Alabama: Opponent:	7 vs. New Mexico State in Tuscaloosa, Nov. 13, 2021 5 by Mississippi State in Starkville, Nov. 11, 2017
	opponent.	
Five or More Fumbles	Alabama:	7 vs. South Carolina in Columbia, Sept. 29, 2001 (lost two)
	Opponent:	5 by Florida in Atlanta, Dec. 19, 2020 (lost two)
40 Minutes Time of Possession	Alabama:	40:26 vs. Tennessee in Tuscaloosa, Oct. 23, 2021
	Opponent:	N/A
Five Turnovers	Alabama:	vs. Ole Miss in Tuscaloosa, Sept. 19, 2015 (3 INT, 2 FUM)
	Opponent:	by Western Carolina in Tuscaloosa, Nov. 23, 2019 (4 INT, 1 FUM)
Six Turnovers	Alabama: Opponent:	vs. Arkansas in Tuscaloosa, Sept. 25, 1999 by Tennessee in Knoxville, Oct. 26, 2002
	υμυπεπι.	
Penalized for 100 Yards	Alabama:	111 vs. Louisville in Orlando, Sept. 1, 2018
	Opponent:	106 by Mississippi in Tuscaloosa, Oct. 17, 2010
Penalized for Less Than 20 Yards	Alabama:	15 yards vs. Southern Miss in Tuscaloosa, Sept. 21, 2019
	Opponent:	15 by New Mexico State in Tuscaloosa, Nov. 13, 2021
15 or Moro Popolition	Alabama	16 va Middle Tennesses in Tuesdages, Aug. 21, 2002
15 or More Penalties	Alabama: Opponent:	<u>16 vs. Middle Tennessee in Tuscaloosa, Aug. 31, 2002</u> 15 by Mississippi State in Starkville, Nov. 11, 2000
Recovered Onside Kick	Alabama:	vs. Clemson in Glendale, Jan. 11, 2016 (Adam Griffith kick/Marlon Humphrey recovery)
	Opponent:	by Notre Dame in Arlington, Jan. 1, 2021

CRIMSON TIDE SPORTS NETWORK

The multimedia rights holder for The University of Alabama is Crimson Tide Sports Marketing. CTSM is a property of LEARFIELD, headquartered in Plano, Texas. Jim Carabin serves as the network's general manager. CTSM may be reached by calling (205) 348-9600.

Alabama Football on Radio and TV

Live Radio:	Crimson Tide Sports Network
	CTSN on Sirius/XM/SXM App: 81/81/81
Live TV:	CBS
	Brad Nessler, Gary Danielson, Jamie Erdahl

CTSN Media Services

Saturday, Nov. 20	11:30 a.m. (CT)	APS Crimson Tide Pregame Show Join Roger Hoover and Tyler Watts from The Grocery Brewpub in Downtown Tuscaloosa with Eli Gold live in the press box from Bryant-Denny Stadium					
	12:30 p.m.	Conecuh Sausage Crimson Tide Tailgate Show Roger Hoover, Rashad Johnson, Chris Stewart and John Parker Wilson preview today's game					
	1:30 p.m.	Nick Saban Interview Eli Gold chats with Alabama head coach Nick Saban about today's game					
	1:40 p.m.	Everwood Countdown to Kickof Join Eli Gold, John Parker Wilson, Rashad Johnson and Chris Stewart live from Bryant-Denny Stadium					
	2:39 p.m.	Kickoff Eli Gold with the play-by-play, John Parker Wilson with color commentary and Rashad Johnson from the sidelines; Chris Stewart is your host for the broadcast					
	5:30 p.m.	Regions Bank 5th Quarter Show Eli Gold, John Parker Wilson and Rashad Johnson with game stats and analysis along with the Nick Saban press conference and player interviews					
	6:30 p.m.	Everwood Crimson Tide Postgame Party Join Roger Hoover and Tyler Watts from The Grocery Brewpub in Downtown Tuscaloosa with more postgame reports and analysis					



Anniston	WHMA-FM 95.3 WAFN-FM 92.7
Arab	
Ashland	WCKF-FM 100.7
Atlanta	WMLB-AM 1690
Birmingham	WBHJ-HD2 95.7
Birmingham	WBPT-FM 106.9
Birmingham	WENN-AM 1320
Birminham Birmingham	<u>W261BX-FM 100.1</u> WPYA-FM 97.3
	WFTA-FIVI 97.3 WKNU-FM 106.3
Brewton Centre	WEIS-AM 990, WEIS-FM 100.5
	WUUQ-FM 97.3, WUUQ-FM 99.3
Chattanooga, Tenn.	WKOM-FM 101.7
Columbia, Tenn. Columbus, Ga.	WIOL-FM 95.7
Cookeville, Tenn.	WICE-THE 53.7
Corinth, Miss.	WADI-FM 95.3
Cowan, Tenn.	WZYX-AM 1440
Cullman	WEMH-AM 1340
	WTM-AM 1400, WWTM-FM 94.3
Dothan	WBBK-FM 93.1
Fayette	WLDX-AM 990, WLDX-FM 97.1
Fayetteville, Tenn.	WEBX ANI 330, WEBX HII 37.1 WEKR-AM 1240
Florence	WYTK-FM 93.9
Ft. Walton Beach, Fla	
	570, WAAX-FM 101.9, WGMZ-FM 93.1
Georgiana/Greenville	
Haleyville	WWWH-FM 92.7
Hartsville, Tenn.	WTNK-AM 1090, WTNK-FM 93.5
Hattiesburg, Miss.	WFOR-AM 950, WFOR-FM 92.7
Hiland, Fla.	W292DM-FM 106.3
Honolulu, Hawaii	KKEA-AM 1420
Huntsville	WZZN-FM 97.7
Jackson, Ala.	WHOD-FM 94.5
Jackson, Miss.	WJQS-AM 1400, WJQS-FM 106.3
Lawrenceburg, Tenn.	WDXE-AM 1370
Linden/Demopolis	WINL-FM 98.5
Lynchburg, Tenn.	WHMT-AM 740, WHMT-FM 105.1
Meridian	WALT-AM 910, WALT-FM 102.1
Mobile	WNSP-FM 105.5, WZEW-FM 92.1
Monroeville	WMFC-FM 99.3
Montgomery	WLWI-AM 1440, WXFX-FM 95.1,
	WXFX-HD3 95.1-3
Murfreesboro, Tenn.	WPRT-FM 97.5
Nashville, Tenn. (Pegram)	WPRT-FM 102.5, WBUZ-HD2 102.9
Opelika/Auburn	WZMG-AM 96.7
Орр	WAMI-FM 102.3
Panama City Beach, F	
Pensacola, Fla.	WPNN-AM 790, WPNN-FM 103.7
Port St. Joe / Apalach	
Russellville	WGOL-AM 920, WGOL-FM 100.7
Scottsboro	WKEA-FM 98.3
Selma	WDXX-FM 100.1
Spartanburg, S.C.	WASC-AM 1530
Sylacauga	WFEB-AM 1340, WFEB-FM 100.9
Tallassee	WTLS-AM 1300, WTLS-FM 106.5
	M 95.3, WTUIG-FM 97.5, W261BT
	WNPT-FM 102.9, WTBC-AM 1230,
	WTSK-AM 790
Vernon	WJEC-FM 106.5
West Point, Ga.	WPCH-AM 1310
Winfield	WKXM-AM 1300, WKXM-FM 97.7

2021 ALABAMA ROSTER

			_				_	
NUMERICAL ROSTER	<u>No.</u>	Name	Pos.	Class	Ht.	Wt.	Exp.	Hometown/Last School
1 Kool-Aid McKinstry DB	82	Chase Allen	PK	So.	6-2	188	1L	Colleyville, Texas/Colleyville Heritage
1 Jameson Williams WR	4	Christopher Allen	LB	R-Sr.	6-4	242	3L	Baton Rouge, La./Southern Lab School
2 DeMarcco Hellams DB	31	Will Anderson Jr.	LB	So.	6-4	243	1L	Hampton, Ga./Dutchtown
2DeMarcco HellamsDB2Jalen MilroeQB3Daniel WrightDB	5	Jalyn Armour-Davis	DB	R-Jr.	6-1	192	2L	Mobile, Ala./St. Paul's
3 Daniel Wright DB	12	Terrion Arnold	DB	Fr.	6-0	188	HS	Tallahassee, Fla./John Paul II Catholic
4Christopher AllenLB4Brian Robinson Jr.RB5Jalyn Armour-DavisDB5Javon BakerWR6Khyree JacksonDB	5 7	Javon Baker	WR	So.	6-2	206	1L	Atlanta, Ga./McEachern
4 Brian Robinson Jr. RB		Braxton Barker	QB	R-Jr.	6-1	202	SQ	Birmingham, Ala./Spain Park
5 Jalyn Armour-Davis DB 5 Javon Baker WR	59	Anquin Barnes Jr.	DL	Fr.	6-5	305	HS	Montgomery, Ala./Robert E. Lee
6 Khyree Jackson DB	9	Jordan Battle	DB	Jr.	6-1	210	2L	Fort Lauderdale, Fla./St. Thomas Aquinas
	26 19	Jonathan Bennett	RB	So.	5-8 6-4	178	SQ	Birmingham, Ala./Oak Mountain
6Trey SandersRB7Braxton BarkerQB7Ja'Corey BrooksWR8Christian HarrisLB	40	Jahleel Billingsley Kendrick Blackshire	TE	Jr. Fr.		230 232	2L HS	Chicago, III./Phillips Academy
7 Ja'Corey Brooks WR	40 18	Slade Bolden	LB		6-2			Duncanville, Texas/Duncanville West Monroe, La./West Monroe
8 Christian Harris LB	36	Bret Bolin	WR WR	R-Jr. R-Sr.	5-11 6-0	194 176	2L SQ	Lemont, III./Lemont/Indiana
8 John Metchie III WR	51	Tanner Bowles	OL	R-So.	6-5	293	1L	Glasgow, Ky./Glasgow
9 Jordan Battle DB	84	Jacoby Boykins	WR	Fr.	5-11	182	HS	Houston, Texas/Lamar
9 Bryce Young QB	14	Brian Branch	DB	So.	6-0	190	1L	Tyrone, Ga./Sandy Creek
10 JoJo Earle WR	41	Chris Braswell	LB	So.	6-3	240	SQ	Baltimore, Md./St. Frances Academy
10 Henry To'oTo'o LB	33	Jackson Bratton	LB	So.	6-3	240	SQ	Muscle Shoals, Ala./Muscle Shoals
11 Traeshon Holden WR	58	James Brockermeyer	OL	50. Fr.	6-3	223	HS	Fort Worth, Texas/All Saints Episcopal
11 Kristian Story DB	76	Tommy Brockermeyer	OL	Fr.	6-5	305	HS	Fort Worth, Texas/All Saints Episcopal
12 Terrion Arnold DB	70	Ja'Corey Brooks	WR	Fr.	6-2	190	HS	Miami, Fla./IMG Academy
12 Christian Leary RB	7 75	Tommy Brown	OL	R-Jr.	6-7	320	пз 2L	Santa Ana, Calif./Mater Dei
13 Malachi Moore DB	56	Colin Bryant	TE	Fr.	6-3	218	HS	Mount Pleasant, S.C./Wando
14 Brian Branch DB	86	J'Kolbe Bulock	WR	Fr.	6-3	175	HS	Frisco, Texas/Memorial
14 Thaiu Jones-Bell WR	86	James Burnip	P	R-Fr.	6-6	216	TR	Mount Macedon, Victoria AU/Victoria University, Melbourne
15 Dallas Turner LB	98	Jamil Burroughs	DL	So.	6-3	312	1L	Powder Springs, Ga./McEachern
16 Will Reichard PK	90 87	Caden Clark	TE	50. Fr.	6-4	258	HS	Akron, Ohio/Archbishop Hoban
17 Paul Tyson QB	70	Javion Cohen	OL	So.	6-4	305	по 1L	Phenix City, Ala./Central
18 Slade Bolden WR	97	Keelan Cox	DL	So.	6-5	240	TR	Missouri City, Texas/Manvel/Tyler J.C.
18 LaBryan Ray DL	29	Elijah Crockett	RB	50. Fr.	5-11	240	HS	Chino Hills, Calif./Ruben S. Ayala
19 Jahleel Billingsley TE	71	Darrian Dalcourt	OL	Jr.	6-3	300	2L	Havre de Grace, Md./St. Frances Academy
19 Stone Hollenbach QB	94	DJ Dale	DL	Jr.	6-3	300	2L 2L	Birmingham, Ala./Clay-Chalkville
19 Keanu Koht LB	10	JoJo Earle	WR	Fr.	5-10	170	HS	Aledo, Texas/Aledo
20 Drew Sanders LB	92	Justin Eboigbe	DL	Jr.	6-5	285	2L	Forest Park, Ga./Forest Park
21 Brylan Lanier DB	38	Jalen Edwards	DB	R-So.	6-0	177	SQ	Columbus, Miss./Eufaula
21 Jase McClellan RB	55	Emil Ekiyor Jr.	OL	R-Jr.	6-3	324	2L	Indianapolis, Ind./Cathedral
23 Jahquez Robinson DB	43	Robert Ellis	TE	So.	6-0	220	SQ	Enterprise, Ala./Enterprise
23 Roydell Williams RB	43 69	Terrence Ferguson II	OL	50. Fr.	6-4	290	HS	Fort Valley, Ga./Peach
24 Clark Griffin DB	54	Kyle Flood Jr.	LB	So.	6-0	209	SQ	Middlesex, N.J./St. Joseph
25 Camar Wheaton RB	74	Damieon George Jr.	OL	So.	6-6	339	SQ	Houston, Texas/North Shore
26Jonathan BennettRB27DeVonta SmithDB	95	Monkell Goodwine	DL	Fr.	6-4	291	HS	Upper Marlboro, Md./Rock Creek Christian Academy
	24	Clark Griffin	DB	So.	5-9	195	SQ	Mountain Brook. Ala./Mountain Brook
28Josh JobeDB29Elijah CrockettRB	84	Agiye Hall	WR	Fr.	6-3	195	HS	Valrico, Fla./Bloomingdale
	67	Donovan Hardin	OL	So.	6-3	285	SQ	Dublin, Ohio/Dublin Scioto
29Blake PughDB30King MwikutaLB	8	Christian Harris	LB	Jr.	6-2	232	2L	Baton Rouge, La./University Lab
30 DJ Rias WR	2	DeMarcco Hellams	DB	Jr.	6-1	208	2L	Washington, D.C./DeMatha Catholic
31 Will Anderson Jr. LB	51	Kneeland Hibbett	SN	Fr.	6-2	235	HS	Florence, Ala./Florence
31 Shatarius Williams WR	11	Traeshon Holden	WR	So.	6-3	208	1L	Kissimmee, Fla./Narbonne
32 Deontae Lawson LB	19	Stone Hollenbach	QB	R-So.	6-3	208	SQ	Catawissa, Pa./Southern Columbia
33 Jackson Bratton LB	83	Richard Hunt	TE	R-So.	6-7	235	SQ	Memphis, Tenn./Briarcrest Christian
34 Quandarrius Robinson LB	52	Braylen Ingraham	DL	R-So.	6-4	298	SQ	Fort Lauderdale, Fla./St. Thomas Aquinas
35 Shane Lee LB	36	lan Jackson	LB	Fr.	6-1	235	HS	Prattville, Ala./Prattville
35 Austin Owens RB	6	Khyree Jackson	DB	Jr.	6-3	197	TR	Upper Marlboro, Md./Wise/East Mississippi C.C.
36 Bret Bolin WR	28	Josh Jobe	DB	Sr.	6-1	194	3L	Miami, Fla./Cheshire Academy (Conn.)
36 Ian Jackson LB	58	Christian Johnson	LB	Fr.	6-5	230	HS	Flowery Branch, Ga./IMG Academy
37 Demouy Kennedy RB	98	Sam Johnson	P	So.	6-3	215	1L	Birmingham, Ala./Oak Mountain
37 Sam Willoughby WR	14	Thaiu Jones-Bell	WR	So.	6-0	190	SQ	Hallandale, Fla./Miami Carol City
38 Jalen Edwards DB	96	Tim Keenan III	DL	Fr.	6-2	335	HS	Birmingham, Ala./Ramsay
39 Carson Ware DB	37	Demouy Kennedy	RB	So.	6-3	220	1L	Theodore, Ala./Theodore
40 Kendrick Blackshire LB	78	Amari Kight	OL	R-So.	6-7	318	SQ	Alabaster, Ala./Thompson
41 Chris Braswell LB	19	Keanu Koht	LB	Fr.	6-4	223	HS	Vero Beach, Fla./Vero Beach
42 Jaylen Moody LB	89	Grant Krieger	WR	Jr.	6-2	192	SQ	Pittsburgh, Pa./Pine-Richland
	21	Brylan Lanier	DB	Fr.	6-1	170	HS	Tuscaloosa, Ala./Paul W. Bryant
	93	Jah-Marien Latham	DL	So.	6-3	278	SQ	Reform, Ala./Pickens County

2021 ALABAMA ROSTER

NUU			No.	Name	Pos	Class	Ll+	Wt.	Evn	Hometown/Last School
<u>NU</u> 42	MERICAL ROSTER Sam Reed	DB	65	JC Latham	Pos. OL	Class Fr.	Ht. 6-6	325	Exp. HS	Oak Creek, Wis./IMG Academy
4Z 43	Robert Ellis	TE	81	Cameron Latu	TE	R-Jr.	6-5	250	2L	Salt Lake City, Utah/Olympus
43	Jordan Smith	LB	32	Deontae Lawson	LB	Fr.	6-2	226	HS	Mobile, Ala./Mobile Christian
44	Damon Payne Jr.	DL	12	Christian Leary	RB	Fr.	5-10	175	HS	Orlando, Fla./Edgewater
44	Charlie Skehan	TE	35	Shane Lee	LB	Jr.	6-0	240	2L	Burtonsville, Md./St. Frances Academy
45	Robbie Ouzts	TE	89	Kyle Mann	DL	So.	6-0	270	SQ	Powder Springs, Ga./McEachern
45	Joshua Robinson	DB	95	Jack Martin	P	Jr.	6-2	222	TR	Dothan, Ala./Northview/Troy
47	Byron Young	DL	48	Phidarian Mathis	DL	R-Sr.	6-4	312	3L	Wisner, La./Neville
48	Phidarian Mathis	DL	21	Jase McClellan	RB	So.	5-11	212	1L	Aledo, Texas/Aledo
49	Kaine Williams	DB	1	Kool-Aid McKinstry	DB	Fr.	6-1	190	HS	Birmingham, Ala./Pinson Valley
50	Gabe Pugh	SN	56	Seth McLaughlin	OL	So.	6-4	295	SQ	Buford, Ga./Buford
50	Tim Smith	DL	8	John Metchie III	WR	Jr.	6-0	195	2L	Brampton, Canada/St. James School (Md.)
51	Tanner Bowles	OL	2	Jalen Milroe	QB	Fr.	6-2	212	HS	Katy, Texas/Tompkins
51	Kneeland Hibbett	SN	42	Jaylen Moody	LB	Sr.	6-2	225	3L	Conway, S.C./Conway
52	Braylen Ingraham	DL	13	Malachi Moore	DB	So.	6-0	190	1L	Trussville, Ala./Hewitt-Trussville
52	Carter Short	SN	30	King Mwikuta	LB	Jr.	6-5	238	2L	West Point, Ga./Troup County
53	Kade Wehby	SN	73	Evan Neal	OL	Jr.	6-7	350	2L	Okeechobee, Fla./IMG Academy
54	Kyle Flood Jr.	LB	45	Robbie Ouzts	TE	Fr.	6-4	260	HS	Rock Hill, S.C./Rock Hill
55	Emil Ekiyor Jr.	OL	35	Austin Owens	RB	Fr.	6-1	175	HS	Double Springs, Ala./Winston County
55	Bennett Whisenhunt	LB	79	Chris Owens	OL	Gr.	6-3	305	4L	Arlington, Texas/Lamar
56	Colin Bryant	TE	44	Damon Payne Jr.	DL	Fr.	6-4	297	HS	Belleville, Mich./Belleville
56	Seth McLaughlin	OL	99	Ty Perine	P/PK	Jr.	6-1	218	1L	Prattville, Ala./Prattville
57	Chase Quigley	DL	29	Blake Pugh	DB	Fr.	6-0	175	HS	Birmingham, Ala./Mountain Brook
58	James Brockermeyer	OL	50	Gabe Pugh	SN	R-So.	6-5	273	SQ	Tuscaloosa, Ala./Northridge
58	Christian Johnson	LB	72	Pierce Quick	OL	R-So.	6-5	306	SQ	Trussville, Ala./Hewitt-Trussville
59	Anquin Barnes Jr.	DL	57	Chase Quigley	DL	Fr.	6-1	236	HS	Libertyville, III./Libertyville
61	Graham Roten	OL	85/60	Kendall Randolph	TE/OL	R-Sr.	6-4	298	2L	Madison, Ala./Bob Jones
62 CE	Jackson Roby	OL	18	LaBryan Ray	DL	R-Sr.	6-5	285	3L	Madison, Ala./James Clemens
65	JC Latham	OL	42	Sam Reed	DB	Jr.	6-1	165	SQ	Mountain Brook, Ala./Mountain Brook
67 68	Donovan Hardin	OL OL	16	Will Reichard	PK	Jr.	6-1	197	2L	Hoover, Ala./Hoover
	Alajujuan Sparks Jr.	0L	30	DJ Rias	WR	So.	5-9	186	WO	Phenix City, Ala./Central
69 70	Terrence Ferguson II Javion Cohen	OL OL	77	Jaeden Roberts	OL	Fr.	6-5	328	HS	Houston, Texas/North Shore
71	Darrian Dalcourt	OL	23	Jahquez Robinson	DB	So.	6-2	197	SQ	Jacksonville, Fla./Sandalwood
72	Pierce Quick	OL	45	Joshua Robinson	DB	R-Sr.	5-9	180	SQ	Hoover, Ala./Hoover
73	Evan Neal	OL	34	Quandarrius Robinson	LB	So.	6-5	220	SQ	Birmingham, Ala./Jackson-Olin
74	Damieon George Jr.	OL	4	Brian Robinson Jr.	RB	R-Sr.	6-1	225	4L	Tuscaloosa, Ala./Hillcrest
75	Tommy Brown	OL	62	Jackson Roby	OL	Sr.	6-5	285	SQ	Huntsville, Ala./Huntsville
76	Tommy Brockermeyer	ÖL	61	Graham Roten	OL	Fr.	6-3	285	HS	Fairview, Tenn./Christ Presbyterian Academy
77	Jaeden Roberts	ŐĹ	20	Drew Sanders	LB	So.	6-5	244	1L	Denton, Texas/Ryan
78	Amari Kight	ŌĹ	6	Trey Sanders	RB	R-So.	6-0	214	1L	Port Saint Joe, Fla./IMG Academy
79	Chris Owens	ŌL	97	Reid Schuback	PK	Fr.	6-0	185	HS	Poway, Calif./Poway
80	Adam Thorsland	TE	52	Carter Short	SN	Fr.	5-10	190	HS	Hoover, Ala./Hoover
81	Cameron Latu	TE	44	Charlie Skehan	TE	So.	6-1	232	SQ	Columbia, S.C./Cardinal Newman
82	Chase Allen	PK	27	DeVonta Smith	DB	Fr.	6-0	185	HS	Cincinnati, Ohio/La Salle
83	Richard Hunt	TE	43	Jordan Smith	LB	So.	5-10	210	SQ	Chelsea, Ala./Chelsea
84	Jacoby Boykins	WR	50	Tim Smith	DL	So.	6-4	308	1L	Gifford, Fla./Sebastian River
84	Agiye Hall	WR	11	Kristian Story	DB	So.	6-1	209	SQ	Lanett, Ala./Lanett
85	Kendall Randolph	TE/OL	68	Alajujuan Sparks Jr.	OL	So.	6-4	345		Hoover, Ala./Hoover
86	J'Kolbe Bulock	WR	88	Major Tennison	TE	R-Sr.	6-5	252	3L	Flint, Texas/Bullard
86	James Burnip	Р	80	Adam Thorsland	TE	Fr.	6-5	232	HS	Walhalla, S.C./Walhalla
87	Caden Clark	TE	10	Henry To'oTo'o	LB	Jr.	6-2	228	TR	Sacramento, Calif./De La Salle/Tennessee
88	Major Tennison	TE	15	Dallas Turner	LB	Fr.	6-4	245	HS	Fort Lauderdale, Fla./St. Thomas Aquinas
89	Grant Krieger	WR	17	Paul Tyson	QB	R-So.	6-5	228	SQ	Trussville, Ala./Hewitt-Trussville
89	Kyle Mann	DL	39	Carson Ware	DB	R-So.	6-1	190	SQ	Muscle Shoals, Ala./Muscle Shoals
90	Stephon Wynn Jr.	DL	53	Kade Wehby	SN	Fr.	5-9	185	HS	Plantation, Fla./St. Thomas Aquinas
92	Justin Eboigbe	DL	25	Camar Wheaton	RB	Fr.	5-11	190	HS	Garland, Texas/Lakeview Centennial
93	Jah-Marien Latham	DL	55	Bennett Whisenhunt	LB	So.	6-1	222	SQ	Vestavia Hills, Ala./Vestavia Hills
94	DJ Dale	DL	1	Jameson Williams	WR	Jr.	6-2	189	TR	St. Louis, Mo./Cardinal Ritter College Prep/Ohio State
95	Monkell Goodwine	DL	49	Kaine Williams	DB	Fr.	6-2	203	HS	Marrero, La./John Ehret
95	Jack Martin	Р	23	Roydell Williams	RB	So.	5-10	208	1L	Hueytown, Ala./Hueytown
96 07	Tim Keenan III Kaalan Cax	DL	31	Shatarius Williams	WR	So.	6-3	187	SQ	Demopolis, Ala./Demopolis
97	Keelan Cox Roid Sobubook	DL	37	Sam Willoughby	WR	So.	5-10	165	SQ	Vestavia Hills, Ala./Vestavia Hills
97 00	Reid Schuback	РК ID	3	Daniel Wright	DB	R-Sr.	6-1	195	3L	Fort Lauderdale, Fla./Boyd Anderson
98 08	Jamil Burroughs	DL P	90	Stephon Wynn Jr.	DL	R-Jr.	6-4	310	1L	Anderson, S.C./IMG Academy
98 99	Sam Johnson Ty Perine	Р Р/РК	9	Bryce Young	QB	So.	6-0	194	1L	Pasadena, Calif./Mater Dei
33			47	Byron Young	DL	Jr.	6-3	292	2L	Laurel, Miss./West Jones

ALABAMA CRIMSON TIDE DEPTH CHART

DEFE	ISE						
DE	48 92 98	Phidarian Mathis Justin Eboigbe Jamil Burroughs	6-4 6-5 6-3	312 285 312	R-Sr. Jr. So.	Wisner, La. Forest Park, Ga. Powder Springs, Ga.	OR
NG	94 50	DJ Dale Tim Smith Stephon Wynn Jr.	6-3 6-4 6-4	300 308 310	Jr. So. R-Jr.	Birmingham, Åla. Gifford, Fla.	OR
DE	90 47 18	Byron Young LaBryan Ray	<u> </u>	292 285	Jr. R-Sr.	Anderson, S.C. Laurel, Miss. Madison, Ala.	OR
SAM	15 20	Dallas Turner Drew Sanders	6-4 6-5	245 244	Fr. So.	Sort Lauderdale, Fla. Denton, Texas	OR
MIKE	10 42 35	Henry ToʻoToʻo Jaylen Moody Shane Lee	6-2 6-2 6-0	228 225 240	Jr. Sr. Jr.	Sacramento, Calif. Conway, S.C. Burtonsville, Md.	OR
WILL	8 42 32	Christian Harris Jaylen Moody Deontae Lawson	6-2 6-2 6-2	232 225 226	Jr. Sr. Fr.	Baton Rouge, La. Conway, S.C. Mobile, Ala.	OR
JACK	31 41	Will Anderson Jr. Chris Braswell	6-4 6-3	243 240	So. So.	Hampton, Ga. Baltimore, Md.	
CB	28 6	Josh Jobe Khyree Jackson	6-1 6-3	194 197	Sr. Jr.	Miami, Fla. Upper Marlboro, Md.	
CB FS	5 1 2	Jalyn Armour-Davis Kool-Aid McKinstry DeMarcco Hellams	6-1 6-1 6-1	192 190 208	R-Jr. Fr. Jr.	Mobile, Ala. Birmingham, Ala. Washington, D.C.	OR
00	3 27	Daniel Wright DeVonta Smith	6-1 6-0	195 185	R-Sr. Fr.	Fort Lauderdale, Fla. Cincinnati, Ohio	
SS	9 13 11	Jordan Battle Malachi Moore Kristian Story	6-1 6-0 6-1	210 190 209	Jr. So. So.	Fort Lauderdale, Fla. Trussville, Ala. Lanett, Ala.	
STAR	13 14	Malachi Moore Brian Branch	6-0 6-0	190 190	So. So.	Trussville, Ala. Tyrone, Ga.	OR
OFFE	ISE						
LT	73	Evan Neal	6-7	350	Jr.	Okeechobee, Fla.	
LG	78 70 75	Amari Kight Javion Cohen Tommy Brown	6-7 6-4 6-7	318 305 320	<u>R-So.</u> So. R-Jr.	Alabaster, Ala. Phenix City, Ala. Santa Ana, Calif.	
С	65 71	JC Latham Darrian Dalcourt	6-6 6-3	325 300	Fr. Jr.	Oak Creek, Wis. Havre de Grace, Md.	OR
RG	79 55 77	Chris Owens Emil Ekiyor Jr. Jaeden Roberts	6-3 6-3 6-5	<u>305</u> 324 328	<u>Gr.</u> R-Jr. Fr.	Arlington, Texas Indianapolis, Ind. Houston, Texas	OR
RT	69 79 74	Terrence Ferguson II Chris Owens Damieon George Jr.	6-4 6-3 6-6	<u>290</u> 305 339	<u>Fr.</u> Gr. So.	Fort Valley, Ga. Arlington, Texas Houston, Texas	OR
TE	85/60 81	Kendall Randolph Cameron Latu	<u>6-4</u> 6-5	298 250	R-Sr. R-Jr.	Madison, Ala. Salt Lake City, Utah	
QB	88 19 9	Major Tennison Jahleel Billingsley Bryce Young	6-5 6-4 6-0	252 230 194	R-Sr. Jr. So.	Flint, Texas Chicago, III. Pasadena, Calif.	OR
	17 2	Paul Tyson Jalen Milroe	6-5 6-2	228 212	R-So. Fr.	Trussville, Ala. Katy, Texas	
RB WR (Z)	4 6 1	Brian Robinson Jr. Trey Sanders Jameson Williams	6-1 6-0 6-2	225 214 189	R-Sr. R-So. Jr.	Tuscaloosa, Ala. Port Saint Joe, Fla. St. Louis, Mo.	
	11 7	Traeshon Holden Ja'Corey Brooks	6-3 6-2	208 190	So. Fr.	Kissimmee, Fla. Miami, Fla.	OR
WR (X)	8 84 5	John Metchie III Agiye Hall Javon Baker	6-0 6-3 6-2	195 195 206	Jr. Fr. So.	Brampton, Canada Valrico, Fla. Atlanta, Ga.	OR
WR (H)	18 14	Slade Bolden Thaiu Jones-Bell	5-11 6-0	194 290	R-Jr. So.	West Monroe, La. Hallandale, Fla.	OR
SPECI	AL TEAM	S					
PK/KO	16 95	Will Reichard Jack Martin	6-1 6-2	197 222	Jr. Jr.	Hoover, Ala. Dothan, Ala.	
HOLD	17 9	Paul Tyson Bryce Young	6-5 6-0	222 228 194	R-So. So.	Trussville, Ala. Pasadena, Calif.	
P	86 95 99	James Burnip Jack Martin Ty Perine	6-6 6-2 6-1	216 222 218	R-Fr. Jr. Jr.	Mount Macedon, Victoria A Dothan, Ala. Prattville, Ala.	U OR
SN PR	51 18	Kneeland Hibbett Slade Bolden	6-2 5-11	235 194	Fr. R-Jr.	Florence, Ala. West Monroe, La.	
KOR	1	Kool-Aid McKinstry Jameson Williams	6-1 6-2	190 189	Fr. Jr.	Birmingham, Ala. St. Louis, Mo.	AND
	18	Slade Bolden	5-11	194	R-Jr.	West Monroe, La	

SCHEDULE/RESULTS/RECORD BREAKDOWN

Date	Opponent		Score	Overall	Conference	Time	Attend
Sep 4, 2021	vs #15 Miami	W	44-13	1-0	0-0	3:34	71829
Sep 11, 2021	MERCER	W	48-14	2-0	0-0	03:10	95396
* Sep 18, 2021	at #11 Florida	W	31-29	3-0	1-0	03:29	90887
Sep 25, 2021	SOUTHERN MISS	W	63-14	4-0	1-0	03:09	100077
* Oct 2, 2021	#12 OLE MISS	W	42-21	5-0	2-0	03:14	100077
* Oct 9, 2021	at Texas A&M	L	38-41	5-1	2-1	03:37	106815
* Oct 16, 2021	at Mississippi State	W	49-9	6-1	3-1	03:20	53796
* Oct 23, 2021	TENNESSEE	W	52-24	7-1	4-1	03:33	100077
* Nov 6, 2021	LSU	W	20-14	8-1	5-1	03:29	100077
Nov 13, 2021	NEW MEXICO ST.	W	59-3	9-1	5-1	03:09	97011

TEAM STATISTICS

Team Statistics	UA	OPP
SCORING	0A	
Points Per Game	440	182
Points Off Turnovers	82	17
FIRST DOWNS	244	169
Rushing	87	55
Passing	140	89
Penalty	17	25
RUSHING YARDAGE	1621	836
Yards gained rushing	1872	1132
Yards lost rushing	251	296
Rushing Attempts	374	316
Average Per Rush	4.3	2.6
Average Per Game	162.1	83.6
TDs Rushing	20	7
PASSING YARDAGE	3226	2067
Comp-Att-Int	246-350-3	193-307-12
Average Per Pass	9.2	6.7
Average Per Catch	13.1	10.7
Average Per Game	322.6	206.7
TDs Passing	34	14
TOTAL OFFENSE	4847	2903
Total Plays	724	623
Average Per Play	6.7	4.7
Average Per Game	484.7	290.3
KICK RETURNS: #-Yards	17-428	19-316
PUNT RETURNS: #-Yards	26-278	8-47
INT RETURNS: #-Yards	12-144	3-17
KICK RETURN AVERAGE	25.2	16.6
PUNT RETURN AVERAGE	10.7	5.9
INT RETURN AVERAGE	12.0	5.7
FUMBLES-LOST	12.0	8-4
PENALTIES-Yards	71-653	66-504
Average Per Game	65.3	50.4
PUNTS-Yards	30-1128	58-2399
Average Per Punt	37.6	41.4
Net punt average	36.0	35.9
KICKOFFS-Yards	80-4632	40-2325
Average Per Kick	57.9	58.1
Net kick average	41.5	36.2
TIME OF POSSESSION/Game	32:44	27:16
3RD-DOWN Conversions	81/143	43/138
3rd-Down Pct	57%	31%
4TH-DOWN Conversions	7/10	13/22
4th-Down Pct	70%	59%
SACKS BY-Yards	34-198	24-166
MISC YARDS	0	24-100
TOUCHDOWNS SCORED	59	22
FIELD GOALS-ATTEMPTS	11-14	10-10
ON-SIDE KICKS	0-0	0-0
RED-ZONE SCORES	(47-50) 94%	(20-23) 87%
RED-ZONE SCORES	(38-50) 76%	(13-23) 87%
PAT-ATTEMPTS		• •
ATTENDANCE	(57-58) 98% 592715	(20-21) 95% 251498
Games/Avg Per Game Neutral Site Games	6/98786	3/83833
Neural Sile Games		1/71829

BREAKDOWN

Overall	9-1
Home	6-0
Away	2-1
Neutral	1-0
SEC	5-1
Non-Conference	4-0
Overtime	0-0
Day	5-0
Night	4-1
Televised	9-1
Non-Televised	0-0
vs. Top 25	3-0
vs. Top 15	3-0
vs. Top 10	0-0
vs. Top 5	0-0
Scores First	7-0
Opponent Scores First	2-1
Leading after 1st Qtr	7-0
Trailing after 1st Qtr	2-1
Tied after 1st Qtr	0-0
Leading at Half	9-0
Trailing at Half	0-1
Tied at Half	0-0
Leading after 3rd Qtr	9-0
Trailing after 3rd Qtr	0-1
Tied after 3rd Qtr	0-0
Wins Coin Toss	3-1
Loses Coin Toss	6-0
Natural Grass	8-1
Artificial Surface	1-0

SCORE BY QUARTERS								
	1st	2nd	3rd	4th	ОТ	Total		
Alabama	115	149	86	96	-	446		
Opponents	47	26	58	51	-	182		

ALABAMA GAME-BY-GAME STATISTICS

TEAM STATISTICS Rushing Receiving Passing Kick Returns Punt Returns tot yds <u>cmp-a</u>tt-int Date Opponent yds td no. yds td no Off Sep 4 vs Miami 38 147 1 20 28 354 4 94 28-39-0 354 4 94 1 17 0 17 3 20 0 10 501 3 41 MERCER 34 158 2 16 20 266 20-31-0 266 3 41 424 Sep 11 3 31 0 24 7 118 1 33 Sep 18 at Florida 28 91 23 22 240 3 29 22-35-0 240 3 29 2 51 0 30 0 0 0 331 0 1 SOUTHERN MISS 23 3 0 Sep 25 33 211 1 55 395 6 81 23-26-1 395 6 81 177 2 100 3 -2 0 606 2 29 50 210 4 21 20 241 2 29 0 22 Oct 2 OLE MISS 241 20-26-1 3 40 2 0 2 451 1 Oct 9 at Texas A&M 34 153 0 24 28 369 3 40 28-48-1 369 3 40 0 0 0 0 3 36 1 20 522 2 29 348 4 75 20-28-0 348 0 45 at Mississippi State 41 195 20 4 75 2 65 0 543 Oct 16 1 2 0 2 65 2 58 Oct 23 TENNESSEE 49 203 5 16 31 371 2 65 31-43-0 371 1 10 0 10 0 0 0 0 574 2 58 22 26 24 302 24-37-0 302 22 0 31 308 Nov 6 LSU 6 1 15 1 3 0 17 NEW MEXICO ST. 41 247 3 63 30 340 5 50 30-37-0 340 5 50 0 15 71 0 587 Nov 13 15 24 5 1 Alabama 374 1621 20 63 246 3226 34 94 246-350-3 3226 34 94 17 428 2 100 26 278 2 33 4847 836 7 37 193 2067 14 70 193-307-12 2067 14 70 1 96 316 19 316 8 47 0 18 2903

Games: 10 · Avg/rush: 4.3 · Avg/catch: 13.1 · Pass effic: 178.05 · KR avg: 25.2 · PR avg: 10.7 · All purpose avg/game: 569.7 · Total offense avg/gm: 484.7

			Та	ckles		Sacks	Fun	nble	Pass	Defens	e	blkd	PAT /	Attempt	S		off	
Date	Opponent	ua	а	total	tfl-yds	no-yds	ff	fr-yds	int-yds	qbh	brup	kick	kick	rush	rcv	saf	t/o	pts
Sep 4	vs Miami	25	48	73	7.0-25	4.0-21	1	1-0	2-12	0	4	0	5-5	0	0	0	10	44
Sep 11	MERCER	29	38	67	8.0-40	3.0-16	0	0-0	2-0	1	5	1	6-6	0	0	0	7	48
Sep 18	at Florida	38	38	76	9.0-26	1.0-2	0	0-0	1-4	4	3	0	4-4	0	0	0	7	31
Sep 25	SOUTHERN MISS	32	28	60	6.0-27	2.0-19	0	0-0	1-6	9	1	0	9-9	0	0	0	7	63
Oct 2	OLE MISS	34	38	72	7.0-26	2.0-13	1	1-0	0-0	7	1	0	6-6	0	0	0	7	42
Oct 9	at Texas A&M	28	26	54	4.0-16	0.0-0	0	0-0	1-0	0	2	1	3-3	0	1	0	3	38
Oct 16	at Mississippi State	41	24	65	9.0-61	7.0-53	0	0-0	3-75	2	2	0	7-7	0	0	0	14	49
Oct 23	TENNESSEE	29	22	51	5.0-14	3.0-10	0	0-0	1-47	0	0	0	7-7	0	0	0	7	52
Nov 6	LSU	37	40	77	8.0-35	5.0-29	1	1-0	1-0	8	6	0	2-3	0	0	0	13	20
Nov 13	NEW MEXICO ST.	43	12	55	12.0-44	7.0-35	1	1-0	0-0	4	5	1	8-8	0	0	0	7	59
Alabam	а	336	314	650	75.0-314	34.0-198	4	4-0	12-144	35	29	3	57-58	0	1	0	82	446
		377	426	803	66.0-278	24.0-166	9	5-4	3-17	29	16	1	20-21	0	0	0	17	182

					Pun	ting					Field	Goals			Ki	ckoffs		
Date	Opponent	no.	yds	avg	long	blkd	tb	fc	50+	i20	md-att	long	blkd	no.	yds	avg	tb	ob
Sep 4	vs Miami	2	62	31.0	36	0	0	0	0	0	3-3	51	0	9	567	63.0	8	1
Sep 11	MERCER	3	130	43.3	44	0	0	1	0	1	2-3	40	0	9	525	58.3	2	1
Sep 18	at Florida	4	170	42.5	48	0	0	2	0	0	1-1	24	0	6	337	56.2	2	0
Sep 25	SOUTHERN MISS	2	78	39.0	40	0	0	1	0	0	0-0	0	0	10	591	59.1	5	0
Oct 2	OLE MISS	1	37	37.0	37	0	0	1	0	0	0-0	0	0	7	453	64.7	4	1
Oct 9	at Texas A&M	4	140	35.0	43	0	0	1	0	2	3-3	38	0	8	484	60.5	5	1
Oct 16	at Mississippi State	3	112	37.3	45	0	0	1	0	2	0-0	0	0	8	445	55.6	5	0
Oct 23	TENNESSEE	3	85	28.3	46	1	0	1	0	0	1-2	45	0	9	510	56.7	6	0
Nov 6	LSU	6	238	39.7	47	0	0	3	0	3	0-1	0	0	4	174	43.5	0	0
Nov 13	NEW MEXICO ST.	2	76	38.0	39	0	0	0	0	1	1-1	29	0	10	546	54.6	3	0
Alabam	a	30	1128	37.6	48	1	0	11	0	9	11-14	51	0	80	4632	57.9	40	4
		58	2399	41.4	60	3	2	15	12	13	10-10	50	0	40	2325	58.1	18	2

Alabama Inside Opponent Red-Zone

				Times	Times	Total		Rush	Pass	FGs		Failed	to scor	e inside	RZ	
Date	Opponent		Score	In RZ	Scored	Pts	TDs	TDs	TDs	Made	FGA D)owns	Int	Fumb	Half	Game
Sep 4, 2021	vs Miami	W	44-13	4	4	20	2	1	1	2	0	0	0	0	0	0
Sep 11, 2021	MERCER	W	48-14	8	7	41	5	2	3	2	1	0	0	0	0	0
Sep 18, 2021	at Florida	W	31-29	4	4	24	3	1	2	1	0	0	0	0	0	0
Sep 25, 2021	SOUTHERN MISS	W	63-14	4	4	28	4	1	3	0	0	0	0	0	0	0
Oct 2, 2021	OLE MISS	W	42-21	7	6	42	6	4	2	0	0	0	1	0	0	0
Oct 9, 2021	at Texas A&M	L	38-41	6	5	24	2	0	2	3	0	0	1	0	0	0
Oct 16, 2021	at Mississippi State	W	49-9	2	2	14	2	2	0	0	0	0	0	0	0	0
Oct 23, 2021	TENNESSEE	W	52-24	7	7	49	7	5	2	0	0	0	0	0	0	0
Nov 6, 2021	LSU	W	20-14	2	2	14	2	1	1	0	0	0	0	0	0	0
Nov 13, 2021	NEW MEXICO ST.	W	59-3	6	6	38	5	2	3	1	0	0	0	0	0	0
	Totals			50	47	294	38	19	19	9	1	0	2	0	0	0

47 of 50 (94.0%)

OPPONENT GAME-BY-GAME STATISTICS

OPPONENT STATISTICS Receiving Kick Returns Punt Returns Rushing Passing tot Date Opponent nc td no yds td cmp-att-int vds td no. yds td no vds td off vds Sep 4 vs Miami 23-31-2 1 29 0 Sep 11 MERCER 2 60 10-18-2 2 60 0 19 at Florida 0 30 17-27-1 0 30 0 14 Sep 18 -2 Sep 25 SOUTHERN MISS 0 19 2 26 11-24-1 2 26 0 22 1 42 Oct 2 OLE MISS 21-29-0 0 Oct 9 at Texas A&M 1 16 3 34 21-31-1 3 34 0 6 5 2 0 43 0 43 Oct 16 at Mississippi State -1 35-55-3 3 70 2 34 Oct 23 TENNESSEE 3 70 19-28-1 0 12 Nov 6 LSU 17-33-1 NEW MEXICO ST. 19-31-0 Nov 13 Opponents 193-307-12 374 1621 20 63 246 3226 34 94 246-350-3 3226 34 94 26 278 2 33 4847 17 428 2 100

Games: 10 • Avg/rush: 2.6 • Avg/catch: 10.7 • Pass effic: 126.65 • KR avg: 16.6 • PR avg: 5.9 • All purpose avg/game: 328.3 • Total offense avg/gm: 290.3

			Та	ckles		Sacks	Fun	nble	Pass I	Defense	e	blkd	PAT A	Attempt	s		off	
Date	Opponent	ua	а	total	tfl-yds	no-yds	ff	fr-yds	int-yds	qbh	brup	kick	kick	rush	rcv	saf	t/o	pts
Sep 4	vs Miami	35	60	95	10.0-38	1.0-7	2	1-0	0-0	0	1	0	1-1	0	0	0	3	13
Sep 11	MERCER	43	28	71	5.0-16	2.0-8	1	0-0	0-0	3	0	0	2-2	0	0	0	0	14
Sep 18	at Florida	25	48	73	6.0-17	2.0-9	0	0-0	0-0	6	7	0	2-3	0	0	0	0	29
Sep 25	SOUTHERN MISS	38	28	66	4.0-17	2.0-11	1	0-0	1-13	1	0	0	2-2	0	0	0	7	14
Oct 2	OLE MISS	37	56	93	6.0-17	3.0-11	0	0-0	1-1	4	0	0	3-3	0	0	0	0	21
Oct 9	at Texas A&M	34	44	78	5.0-27	4.0-26	0	1-4	1-3	5	3	0	5-5	0	0	0	7	41
Oct 16	at Mississippi State	24	68	92	5.0-22	2.0-16	0	0-0	0-0	3	0	0	0-0	0	0	0	0	9
Oct 23	TENNESSEE	53	40	93	8.0-28	2.0-14	2	1-0	0-0	5	0	1	3-3	0	0	0	0	24
Nov 6	LSU	39	22	61	8.0-53	4.0-43	2	1-0	0-0	2	4	0	2-2	0	0	0	0	14
Nov 13	NEW MEXICO ST.	49	32	81	9.0-43	2.0-21	1	1-0	0-0	0	1	0	0-0	0	0	0	0	3
Oppone	ents	377	426	803	66.0-278	24.0-166	9	5-4	3-17	29	16	1	20-21	0	0	0	17	182
		336	314	650	75.0-314	34.0-198	4	4-0	12-144	35	29	3	57-58	0	1	0	82	446

					Pun	iting					Field	Goals			Ki	ickoffs		
Date	Opponent	no.	yds	avg	long	blkd	tb	fc	50+	i20	md-att	long	blkd	no.	yds	avg	tb	ob
Sep 4	vs Miami	5	236	47.2	54	0	0	0	2	1	2-2	37	0	3	191	63.7	2	0
Sep 11	MERCER	8	289	36.1	54	1	0	0	1	1	0-0	0	0	3	123	41.0	0	0
Sep 18	at Florida	2	94	47.0	53	0	0	1	1	1	1-1	25	0	6	385	64.2	4	0
Sep 25	SOUTHERN MISS	9	401	44.6	60	0	1	2	2	3	0-0	0	0	3	169	56.3	0	0
Oct 2	OLE MISS	2	103	51.5	56	0	0	1	1	1	0-0	0	0	4	216	54.0	0	1
Oct 9	at Texas A&M	5	177	35.4	50	1	0	1	1	0	2-2	38	0	7	447	63.9	6	1
Oct 16	at Mississippi State	5	203	40.6	48	0	0	1	0	2	3-3	44	0	4	256	64.0	2	0
Oct 23	TENNESSEE	7	310	44.3	54	0	0	6	2	2	1-1	25	0	5	255	51.0	2	0
Nov 6	LSU	5	201	40.2	53	0	0	1	1	0	0-0	0	0	3	189	63.0	2	0
Nov 13	NEW MEXICO ST.	10	385	38.5	50	1	1	2	1	2	1-1	50	0	2	94	47.0	0	0
Oppone	nts	58	2399	41.4	60	3	2	15	12	13	10-10	50	0	40	2325	58.1	18	2
		30	1128	37.6	48	1	0	11	0	9	11-14	51	0	80	4632	57.9	40	4

Opponents Inside Alabama Red-Zone

				Times	Times	Total		Rush	Pass	FGs		Failed	to score	e inside	RZ	
Date	Opponent		Score	In RZ	Scored	Pts	TDs	TDs	TDs	Made	FGA D	owns	Int	Fumb	Half	Game
Sep 4, 2021	vs Miami	W	44-13	3	2	6	0	0	0	2	0	1	0	0	0	0
Sep 11, 2021	MERCER	W	48-14	0	0	0	0	0	0	0	0	0	0	0	0	0
Sep 18, 2021	at Florida	W	31-29	4	4	23	3	3	0	1	0	0	0	0	0	0
Sep 25, 2021	SOUTHERN MISS	W	63-14	2	2	14	2	0	2	0	0	0	0	0	0	0
Oct 2, 2021	OLE MISS	W	42-21	4	3	21	3	2	1	0	0	1	0	0	0	0
Oct 9, 2021	at Texas A&M	L	38-41	3	3	17	2	1	1	1	0	0	0	0	0	0
Oct 16, 2021	at Mississippi State	W	49-9	2	2	6	0	0	0	2	0	0	0	0	0	0
Oct 23, 2021	TENNESSEE	W	52-24	2	2	10	1	0	1	1	0	0	0	0	0	0
Nov 6, 2021	LSU	W	20-14	3	2	14	2	0	2	0	0	1	0	0	0	0
Nov 13, 2021	NEW MEXICO ST.	W	59-3	0	0	0	0	0	0	0	0	0	0	0	0	0
	Totals			23	20	111	13	6	7	7	0	3	0	0	0	0

20 of 23 (87.0%)

TEAM COMPARISON GAME-BY-GAME

			First [Downs		Rushing			Passing		Total Offense	Return	Turn-
Opponent	Score	Total	Rush	Pass	Pen	Number-Yar	ds	Com	p-Att-Int	Yards	Plays-Yards	Yards	Overs
Miami	44 - 13	28 / 18	8 / 7	18 / 8	2/3	38-147 / 31	-87	28-39-0	/ 23-31-2	354 / 179	77-501 / 62-266	49 / 0	1/3
MERCER	48 - 14	23 / 13	9/3	12 / 7	2/3	34-158 / 36	-68	20-31-0	/ 10-18-2	266 / 168	65-424 / 54-236	149 / 67	0 / 2
Florida	31 - 29	19 / 25	6 / 12	9/1	0 4/3	28-91 / 43	-246	22-35-0	/ 17-27-1	240 / 194	63-331 / 70-440	55 / 12	0 / 1
SOUTHERN MISS	63 - 14	22 / 11	8/3	13 / 7	1/1	33-211 / 33	-82	23-26-1	/ 11-24-1	395 / 131	59-606 / 57-213	181 / 90	1 / 1
OLE MISS	42 - 21	27 / 18	11 / 7	14 / 8	2/3	50-210 / 34	-78	20-26-1	/ 21-29-0	241 / 213	76-451 / 63-291	42 / 38	1 / 1
Texas A&M	38 - 41	25 / 24	6 / 7	17 / 1	3 2/4	34-153 / 27	-94	28-48-1	/ 21-31-1	369 / 285	82-522 / 58-379	36 / 107	2 / 1
Mississippi State	49 - 9	22 / 24	11 / 6	11 / 1	5 0/3	41-195 / 19	1	20-28-0	/ 35-55-3	348 / 300	69-543 / 74-299	142 / 0	0/3
TENNESSEE	52 - 24	32 / 10	11 / 2	18 / 7	3/1	49-203 / 26	-64	31-43-0	/ 19-28-1	371 / 282	92-574 / 54-346	57 / 18	1 / 1
LSU	20 - 14	16 / 16	4 / 5	12 / 8	0/3	26-6 / 40	-109	24-37-0	/ 17-33-1	302 / 186	63-308 / 73-295	53 / 23	1 / 2
NEW MEXICO ST.	59 - 3	30 / 10	13 / 3	16 / 6	1/1	41-247 / 27	-9	30-37-0	/ 19-31-0	340 / 129	78-587 / 58-138	86 / 29	1 / 1
Totals	446 - 182	244 / 169	87 / 55	140 / 8	9 17 / 25	374-1621 / 31	6-836 2	246-350-3	/ 193-307-12	3226 / 2067	724-4847 / 623-2903	850 / 384	8 / 16
	3rd D	lown	4th Dow	/n	Time of	TOP	Avg		Avg	Avg	Punting	Penalties	
Opponent	Conver	rsions	Conversio	ons	Possession	n Margin	Yds/Ru	ish	Yds/Pass	Yds/Play	Number-Avg	Number-Yards	Sacks
Miami	10-16 /	6-14	0-1 / 1	-2	37:02 / 22:	58 14:04	3.9 /	2.8	9.1 / 5.8	6.5 / 4.3	2-31.0 / 5-47.2	8-81 / 7-75	4 / 1
MERCER	4-12 /	3-12	2-2 / 1	-1	29:51 / 30:	09 -0:18	4.6 /	1.9	8.6 / 9.3	6.5 / 4.4	3-43.3 / 8-36.1	9-98 / 7-54	3/2
Florida	7-13 /	3-12	1-1 / 3	-4	28:05 / 31:	55 -3:50	3.2 /	5.7	6.9 / 7.2	5.3 / 6.3	4-42.5 / 2-47.0	11-75 / 7-67	1 / 2
SOUTHERN MISS	6-10 /	5-15	1-1 / 0	-1	31:06 / 28:	54 2:12	6.4 /	2.5	15.2 / 5.5	10.3 / 3.7	2-39.0 / 9-44.6	7-62 / 5-36	2/2
OLE MISS	6-13 /	5-14	3-4 / 2	-5	37:59 / 22:	01 15:58	4.2 /	2.3	9.3 / 7.3	5.9 / 4.6	1-37.0 / 2-51.5	5-52 / 7-55	2/3
Texas A&M	9-18 /	4-10	0-0 / 0	-0	33:39 / 26:	21 7:18	4.5 /	3.5	7.7 / 9.2	6.4 / 6.5	4-35.0 / 5-35.4	8-82 / 6-50	0/4
Mississippi State	12-16 /	7-16	0-0 / 0	-0	29:53 / 30:	07 -0:14	4.8 /	-0.1	12.4 / 5.5	7.9 / 4.0	3-37.3 / 5-40.6	6-60 / 6-25	7 / 2
TENNESSEE	15-20 /	2-12	0-0 / 0	-1	40:26 / 19:	34 20:52	4.1 /	2.5	8.6 / 10.1	6.2 / 6.4	3-28.3 / 7-44.3	4-30 / 12-97	3 / 2
LSU	4-13 /	5-18	0-1 / 5	-7	28:44 / 31:	16 -2:32	0.2 /	2.7	8.2 / 5.6	4.9 / 4.0	6-39.7 / 5-40.2	9-64 / 6-30	5/4
NEW MEXICO ST.	8-12 /	3-15	0-0 / 1	-1	30:33 / 29:	27 1:06	6.0 /	0.3	9.2 / 4.2	7.5 / 2.4	2-38.0 / 10-38.5	4-49 / 3-15	7 / 2
Totals	81-143 /	43-138	7-10 / 1	3-22	327:18 / 272	2:42 54:36	4.3 /	2.6	9.2 / 6.7	6.7 / 4.7	30-37.6 / 58-41.4	71-653 / 66-504	34 / 24

Note: Game totals are displayed in the format TEAM/OPPONENT for each category

ALABAMA INDIVIDUAL STATISTICS

Rushing	gp	att	gain	loss	net	avg	td	lg	avç	a/a
B. Robinson Jr.	<u> </u>	164	847	24	823	5.0	14	63	91	
R. Williams	10	48	285	1	284	5.9	1	55	28	8.4
Trey Sanders	8	39	222	27	195	5.0	2	20	24	.4
Jase McClellan	5	40	199	8	191	4.8	1	27	38	3.2
Jalen Milroe	4	15	75	18	57	3.8	0	15	14	.2
Bryce Young	10	51	192	167	25	0.5	2	16	2	2.5
Christian Leary	3	3	22	0	22	7.3	0	12	7	' .3
Demouy Kennedy	10	7	17	1	16	2.3	0	7	1	.6
John Metchie	10	1	8	0	8	8.0	0	8	C).8
J. Williams	10	2	5	0	5	2.5	0	4	C).5
Slade Bolden	10	1	0	0	0	0.0	0	0	C	0.0
TEAM	10	3	0	5	-5	-1.7	0	0	-0).5
Total	10	374	1872	251	1621	4.3	20	63	162	2.1
Opponents	10	316	1132	296	836	2.6	7	37	83	8.6
Passing	gp	ef	fic com	np-att-in	t p	oct	yds	td	lg	avç
Bryce Young	10	180.1	12 232	2-327-3	70	.9 3	025	33	94	302
Paul Tyson	10	150.6	67 10)-15-0	66	.7	150	0	39	15
Jalen Milroe	4	139.2	20 3	3-7-0	42	.9	41	1	24	10
Braxton Barker	1	184.0)0 ´	1-1-0	100	.0	10	0	10	10
Total	10	178.0)5 246	6-350-3	70	.3 3	226	34	94	322
Total	10	126.6	~ 400	-307-12	2 62	0 0	067	14	70	206

Receiving	gp	no.		/ds	avg	td	lg	avg/g
John Metchie	10	67	-	22	10.8	6	46	72.2
J. Williams	10	51		28	20.2	10	94	102.8
Slade Bolden	10	23		24	9.7	1	29	22.4
B. Robinson Jr.	9	23		05	8.9	2	51	22.8
Cameron Latu	10	15	_	14	14.3	6	27	21.4
Traeshon Holden	10	13		90	14.6	1	29	19.0
J. Billingsley	10	12		91	15.9	3	33	19.1
JoJo Earle	10	12		48	12.3	0	39	14.8
Jase McClellan	5	10		97	9.7	3	21	19.4
Javon Baker	7	7	1	01	14.4	1	35	14.4
R. Williams	10	5		57	11.4	1	24	5.7
Agiye Hall	5	2		20	10.0	0	10	4.0
T. Jones-Bell	4	2		16	8.0	0	8	4.0
Ja'Corey Brooks	10	1		9	9.0	0	9	0.9
Robbie Ouzts	10	1		8	8.0	0	8	0.8
Trey Sanders	8	1		3	3.0	0	3	0.4
Christian Leary	3	1		-7	-7.0	0	0	-2.3
Total	10	246	32	26	13.1	34	94	322.6
Opponents	10	193	20	67	10.7	14	70	206.7
Punt Returns		0.	yds	av		lg		
JoJo Earle	1	4	95	6.8		29		
Slade Bolden		9	98	10.9		25		
Christian Leary		1	2	2.0		0		
Ja'Corey Brooks		1	19	19.0		0		
Chris Braswell		1	11	11.(0		
Jase McClellan		0	33	0.0) 1	33		
King Mwikuta		0	0	0.0		0		
Jaylen Moody		0	20	0.0		20		
Total	2	26	278	10.7		33		
Opponents		8	47	5.9	9 0	18		

ALABAMA INDIVIDUAL STATISTICS

Interceptions	no.	yds	avg	td	lg	
J. Armour-Davis	3	51	17.0	0	47	
Jordan Battle	2	69	34.5	1	40	
D. Hellams	2	6	3.0	0	6	
Marcus Banks	1	0	0.0	0	0	
Jaylen Moody	1	13	13.0	0	13	
Malachi Moore	1	-1	-1.0	0	0	
Josh Jobe	1	6	6.0	0	6	
K. McKinstry	1	0	0.0	0	0	
Total	12	144	12.0	1	47	
Opponents	3	17	5.7	0	13	
Kick Returns	no.	yds	avg	td	lg	
J. Williams	9	337	37.4	2	100	
Slade Bolden	5	67	13.4	0	24	
Cameron Latu	2	7	3.5	0	7	
J. Billingsley	1	17	17.0	0	17	
Total	17	428	25.2	2	100	
Opponents	19	316	16.6	1	96	
Fumble Returns	no.	yds	avg	td	lg	
Total	0	0	0.0	0	0	
Opponents	1	4	4.0	0	4	
					PAT	
Scoring	td	fg	kick		ush	rcv
B. Robinson Jr.	16	-	-		-	-

Scoring	td	fg	kick	rush	rcv	pass	dxp	saf	pts
B. Robinson Jr.	16	-	-	-	-	-	-	-	96
Will Reichard	-	10-13	57-58	-	-	-	-	-	87
J. Williams	12	-	-	-	1	-	-	-	74
John Metchie	6	-	-	-	-	-	-	-	36
Cameron Latu	6	-	-	-	-	-	-	-	36
Jase McClellan	5	-	-	-	-	-	-	-	30
J. Billingsley	3	-	-	-	-	-	-	-	18
Bryce Young	2	-	-	-	-	1-1	-	-	12
Trey Sanders	2	-	-	-	-	-	-	-	12
R. Williams	2	-	-	-	-	-	-	-	12
Traeshon Holden	1	-	-	-	-	-	-	-	6
King Mwikuta	1	-	-	-	-	-	-	-	6
Jordan Battle	1	-	-	-	-	-	-	-	6
Javon Baker	1	-	-	-	-	-	-	-	6
Slade Bolden	1	-	-	-	-	-	-	-	6
Jack Martin	-	1-1	-	-	-	-	-	-	3
Total	59	11-14	57-58	-	1	1-1	-	-	446
Opponents	22	10-10	20-21	0-1	-	-	-	-	182

Total Offense	g	plays	rush	pass	total	avg/g
Bryce Young	10	378	25	3025	3050	305.0
B. Robinson Jr.	9	164	823	0	823	91.4
R. Williams	10	48	284	0	284	28.4
Trey Sanders	8	39	195	0	195	24.4
Jase McClellan	5	40	191	0	191	38.2
Paul Tyson	10	15	0	150	150	15.0
Jalen Milroe	4	22	57	41	98	24.5
Christian Leary	3	3	22	0	22	7.3
Demouy Kennedy	10	7	16	0	16	1.6
Braxton Barker	1	1	0	10	10	10.0
John Metchie	10	1	8	0	8	0.8
J. Williams	10	2	5	0	5	0.5
TEAM	10	3	-5	0	-5	-0.5
Total	10	724	1621	3226	4847	484.7
Opponents	10	623	836	2067	2903	290.3

Field Goals		fg	pct. 01-1					lg blk
Will Reichard			76.9 0-0		3-4	3-4	1-2	51 0
Jack Martin		1-1 1(0.0 0-0) 1-1	0-0	0-0	0-0	29 0
FG Sequence		labama				onents		
Miami		38),(51)			(37),	(28)		
Mercer		30),34,(4	40)		-			
Florida	()	24)			(25)			
Southern Miss	-				-			
Ole Miss	-				-			
Texas A&M	(,	38),(26)	,(22)		(38),			
Mississippi State	-					(37),(3	7)	
Tennessee		4,(45)			(25)			
LSU		.9			-			
New Mexico St.	(2	29)			(50)			
Punting			ds avg	lg tb			blk	
James Burnip			28 38.9	48 0		90	0	
TEAM		20 110	0 0.0 28 37.6	0 0 48 0		00 90	1	
Total Opponents			20 37.0 99 41.4	48 0 60 2	15 1		3	
opponents		50 253	5 41.4	00 2	15 1	5 12	5	
Kickoffs			ds avg	tb ob	retn	net y	dln	
Will Reichard			35 57.8	37 3				
Jack Martin Total			07 59.4 32 57.9	<u>3 1</u> 40 4	16.6	11 5	23	
Opponents			25 58.1		25.2		23 28	
opponenta		70 202	.0 00.1	10 2	20.2	00.2	20	
All Purpose	g	rush	rcv	pr	kr	ir	total	avg/g
J. Williams	10	5	1028	0	337	0	1370	137.0
B. Robinson Jr.	9	823	205	0	0	0	1028	114.2
John Metchie	10	8	722	0	0	0	730	73.0
Slade Bolden	10	0	224	98	67	0	389	38.9
R. Williams	10	284	57	0	0	0	341	34.1
Jase McClellan	5	191	97	33	0	0	321	64.2
JoJo Earle	10	0	148	95	0	0	243	24.3
Cameron Latu	10	0	214	0	7	0	221	22.1
J. Billingsley	10	0	191	0	17	0	208	20.8
Trey Sanders	8	195	3	0	0	0	198	24.8
Traeshon Holde	10	0	190	0	0	0	190	19.0
Javon Baker	7	0	101	0	0	0	101	14.4
Jordan Battle	10	0	0	0	0	69	69	6.9
Jalen Milroe	4	57	0	0	0	0	57	14.2
J. Armour-Davis	9	0	0	0	0	51	51	5.7
Jaylen Moody	10	0	0	20	0	13	33	3.3
Ja'Corey Brooks	10	0	9	19	0	0	28	2.8
Bryce Young	10	25	0	0	0	0	25	2.5
Agiye Hall	5	0	20	0	0	0	20	4.0
Christian Leary	3	22	-7	2	0	0	17	5.7
T. Jones-Bell	4	0	16	0	0	0	16	4.0
Demouy Kenned	10	16	0	0	0	0	16	1.6
Chris Braswell	10	0	0	11	0	0	11	1.1
Robbie Ouzts	10	0	8	0	0	0	8	0.8
Josh Jobe	9	0	0	0	0	6	6	0.7
D. Hellams	10	0	0	0	0	6	6	0.6
Malachi Moore	10	0	0	0	0	-1	-1	-0.1
TEAM	10	-5	0	0	0	0	-5	-0.5
Total	10	1621	3226	278	428	144	5697	569.7
Opponents	10	836	2067	47	316	17	3283	328.3

ALABAMA DEFENSIVE STATISTICS

			Та	ckles		Sacks	Pass o	lefens	e	Fumbles	5	blkd	
# Defensive Leaders	gp	ua	a	tot	tfl/yds	no-yds	int-yds		1	rcv-yds	ff	kick	saf
10 Henry To'oTo'o	10	27	45	72	4.5-21	2.0-13		1	2		1		
31 W. Anderson Jr.	10	37	31	68	24.0-96	12.5-72		2	6				
9A Jordan Battle	10	29	26	55			2-69	2					
8A C. Harris	10	29	24	53	6.0-18	2.0-10		3	2		1		
2 D. Hellams	10	32	16	48			2-6		1				
48 P. Mathis	10	11	25	36	6.5-36	5.5-34			5	2-0	1		
14 Brian Branch	10	21	13	34	3.5-14	0.5-3		5	1				
5 J. Armour-Davis	9	19	7	26	1.0-1		3-51	4	1				
47 Byron Young	10	12	14	26	7.0-21	2.0-11			1				
28 Josh Jobe	9	18	7	25	1.0-7		1-6	4					
20 Drew Sanders	7	11	11	22	2.0-11	1.0-7		2	4				
3 Daniel Wright	10	12	9	21				3	1				
15 Dallas Turner	10	8	10	18	4.0-24	3.0-19			2				
50 Tim Smith	10	6	10	16	3.5-7	0.5-1		1					
13 Malachi Moore	10	10	6	16	2.0-3		11		1				
92 Justin Eboigbe	10	7	8	15	0.5-1	0.5-1		1	1	2-0			
41 Chris Braswell	10	7	6	13	1.0-1				1			1	
42 Jaylen Moody	10	3	8	11			1-13						
94 DJ Dale	10	9	2	11	2.5-9	1.0-4			1				
1A K. McKinstry	10	1	8	9			1-0	1					
1F LaBryan Ray	8	3	4	7	2.0-8	1.0-7			3				
26 Marcus Banks	8	4	2	6	0.5-0		1-0						
35 Shane Lee	6	1	5	6	0.5-0	0.5-0			1				
90 S. Wynn Jr.	6	1	4	5					1				
37 Demouy Kennedy	10	1	4	5									
21 Jase McClellan	5	1	3	4									
40 K. Blackshire	7	2	1	3									
4A C. Allen	1	2	1	3	1.0-7	1.0-7					1		
1C Kristian Story	8	1	1	2									
1 J. Williams	10	1	1	2									
6A Khyree Jackson	7	2		2									
98 Jamil Burroughs	3	2		2	1.0-9	1.0-9							
30 King Mwikuta	9	1		1	1.0-20								
23 R. Williams	10	1		1									
11 Traeshon Holden	10		1	1									
1B JoJo Earle	10		1	1									
18 Slade Bolden	10	1		1									
27 DeVonta Smith	4	1		1									
93 J. Latham	2	1		1									
71 D. Dalcourt	9	1		1									
12 Christian Leary	3											1	
7 Ja'Corey Brooks	10											1	
Total	10	336	314	650	75-314	34-198		29	35	4-0	4	3	
Opponents	10	377	426	803	66-278	24-166		16	29		9	1	
opponento	10	577		000	00 2,0	2.100	51/	10		5 .	2	-	•

PARTICIPATION CHART

##	PLAYER	GP-GS	UM	MER	UF	USM	ОМ	TAMU	MS	UT	LSU	NMSU
4	B. Robinson Jr.	9/9	START	START	START		START	START	START	START	START	START
74	D. George Jr.	7/1		XXX		XXX	XXX		XXX	XXX	XXX	START
55	Emil Ekiyor Jr.	10/10	START	START	START	START	START	START	START	START	START	START
90	S. Wynn Jr.	6/-	XXX	XXX		XXX	XXX		XXX			XXX
31	W. Anderson Jr.	10/10	START	START	START	START	START	START	START	START	START	START
4A	C. Allen	1/1	START						 OTADT		 OTADT	
5 5A	J. Armour-Davis Javon Baker	9/9 7/-	START XXX	 XXX	START XXX	START XXX	START	START	START	START XXX	START XXX	START XXX
26	Marcus Banks	8/1	XXX	START		XXX	XXX	XXX	XXX	XXX	XXX	
7A	Braxton Barker	1/-										XXX
9A	Jordan Battle	10/10	START	START	START	START	START	START	START	START	START	START
19	J. Billingsley	10/1	XXX	XXX	XXX	XXX	XXX	START	XXX	XXX	XXX	XXX
40	K. Blackshire	7/-	XXX	XXX	XXX	XXX	XXX		XXX	XXX		
18	Slade Bolden	10/5	START	XXX	START	XXX	XXX	XXX	START	START	XXX	START
51	Tanner Bowles	1/-										XXX
14	Brian Branch	10/3	START	XXX	START	XXX	XXX	XXX	START	XXX	XXX	XXX
41	Chris Braswell	10/-	XXX	XXX	XXX	XXX	XXX	XXX	XXX	XXX	XXX	XXX
7	Ja'Corey Brooks	10/-	XXX	XXX XXX	XXX	XXX XXX	XXX	XXX	XXX	XXX	XXX	XXX
75 86	Tommy Brown James Burnip	8/1 10/-	XXX XXX	XXX	 XXX	XXX	XXX XXX	XXX	XXX XXX	XXX XXX	XXX XXX	START XXX
98	Jamil Burroughs	3/-	XXX	XXX		XXX						
70	Javion Cohen	9/9	START	START	START	START	START	 START	START	START	START	
71	D. Dalcourt	9/9	START	START	START	START	START	START	START	START	START	
94	DJ Dale	10/9	START	START	START	START	START	START	XXX	START	START	START
1B	JoJo Earle	10/1	XXX	XXX	XXX	START	XXX	XXX	XXX	XXX	XXX	XXX
92	Justin Eboigbe	10/3	START	START	START	XXX	XXX	XXX	XXX	XXX	XXX	XXX
95	M. Goodwine	2/-				XXX						XXX
84	Agiye Hall	5/-	XXX	XXX			XXX		XXX			XXX
8A	C. Harris	10/10	START	START	START	START	START	START	START	START	START	START
2	D. Hellams	10/7	XXX	START	START	START	START	START	XXX	XXX	START	START
5C	K. Hibbett	10/-	XXX	XXX	XXX	XXX	XXX	XXX	XXX	XXX	XXX	XXX
11	Traeshon Holden	10/-	XXX	XXX	XXX	XXX	XXX	XXX	XXX	XXX	XXX	XXX
69 6A	T. Ferguson II Khyree Jackson	1/- 7/-	XXX	XXX		XXX			XXX	XXX	XXX	XXX XXX
28	Josh Jobe	9/8	START		 START	START	 START	 START	START	START	XXX	START
1E	T. Jones-Bell	4/-	XXX	XXX		XXX						XXX
37	Demouy Kennedy	10/-	XXX	XXX	XXX	XXX	 XXX	XXX	XXX	XXX	XXX	XXX
78	Amari Kight	6/-	XXX	XXX		XXX			XXX	XXX		XXX
93	J. Latham	2/-	XXX									XXX
65	JC Latham	10/-	XXX	XXX	XXX	XXX	XXX	XXX	XXX	XXX	XXX	XXX
81	Cameron Latu	10/9	XXX	START	START	START	START	START	START	START	START	START
32	Deontae Lawson	4/-	XXX	XXX		XXX						XXX
12	Christian Leary	3/-							XXX	XXX		XXX
35	Shane Lee	6/-				XXX		XXX	XXX	XXX	XXX	XXX
9B	Jack Martin	4/-	XXX	XXX		XXX						XXX
48	P. Mathis	10/7	XXX	XXX	XXX	START	START	START	START	START	START	START
21 1A	Jase McClellan	5/1 10/2	XXX XXX	XXX START	XXX XXX	START XXX	XXX XXX	XXX	XXX	XXX	START	XXX
56	K. McKinstry Seth McLaughlin	6/-	XXX	XXX	~~~	XXX	~~~		XXX	XXX		XXX
8	John Metchie	10/10	START	START	START	START	START	 START	START	START	 START	START
2A	Jalen Milroe	4/-	XXX	XXX	Onvirt	XXX	OTAC		UTAR	OTAR		XXX
42	Jaylen Moody	10/-	XXX	XXX	XXX	XXX	XXX	XXX	XXX	XXX	XXX	XXX
13	Malachi Moore	10/8	START	XXX	XXX	START	START	START	START	START	START	START
30	King Mwikuta	9/-	XXX	XXX	XXX	XXX		XXX	XXX	XXX	XXX	XXX
73	Evan Neal	10/10	START	START	START	START	START	START	START	START	START	START
45	Robbie Ouzts	10/-	XXX	XXX	XXX	XXX	XXX	XXX	XXX	XXX	XXX	XXX
79	Chris Owens	10/10	START	START	START	START	START	START	START	START	START	START
72	Pierce Quick	1/-	XXX									
60	K. Randolph	10/4	START	START	XXX	XXX	START	XXX	XXX	XXX	START	XXX
1F 16	LaBryan Ray Will Reichard	8/2 10/-	XXX	XXX	XXX	XXX XXX	XXX	XXX XXX	START	START	XXX	XXX
2B	J. Robinson	1/-		XXX	XXX	~~~	XXX	~~~	XXX	XXX	XXX	XXX
34	Q. Robinson	6/-				XXX	XXX	XXX	XXX	XXX		XXX
20	Drew Sanders	7/3	XXX	START	XXX	START	START				XXX	XXX
6	Trey Sanders	8/-	XXX	XXX		XXX	XXX	XXX	XXX	XXX		XXX
27	DeVonta Smith	4/-	XXX						XXX		XXX	XXX
50	Tim Smith	10/-	XXX	XXX	XXX	XXX	XXX	XXX	XXX	XXX	XXX	XXX
1C	Kristian Story	8/-	XXX	XXX		XXX	XXX	XXX	XXX		XXX	XXX
88	Major Tennison	1/-	XXX									
10	Henry To'oTo'o	10/10	START	START	START	START	START	START	START	START	START	START
15	Dallas Turner	10/3	XXX	XXX	XXX	XXX	XXX	START	XXX	XXX	START	START
17	Paul Tyson	10/-	XXX	XXX	XXX	XXX	XXX	XXX	XXX	XXX	XXX	XXX
1	J. Williams	10/10	START	START	START	START	START	START	START	START	START	START
23 3	R. Williams	10/- 10/2	XXX XXX	XXX XXX	XXX XXX	XXX XXX	XXX XXX	XXX XXX	XXX START	XXX START	XXX XXX	XXX XXX
3 9	Daniel Wright Bryce Young	10/2	START	START	START	START	START	START	START	START	START	START
9 47	Byron Young	10/10	XXX	START	START	XXX	XXX	XXX	XXX	XXX	XXX	XXX
	_ ,	1012	7001	U 170(1	U 11111	/////	/////	7000		7000	7000	, , , , , ,

ALABAMA RUSHING/RECEIVING/PASSING GAME-BY-GAME

RUSHING	No-Yds/TD	UM	MER	UF	USM	OM	TAMU	MS	UT	LSU	NMSU
B. Robinson Jr.	164-823/14	12-60/0	10-70/1	15-78/1	DNP	36-171/4	24-147/0		26-107/3	13-18/1	9-99/2
R. Williams	48-284/1	6-18/0	4-11/0	-	11-110/1	3-15/0	2-3/0	11-78/0		2-9/0	1-11/0
Trey Sanders	39-195/2	8-41/1	7-30/0	DNP	5-12/0	-	-	4-27/0	3-19/0	DNP	12-66/1
Jase McClellan	40-191/1	9-36/0	4-13/1	9-17/0	12-97/0	6-28/0	DNP	DNP	DNP	DNP	DNP
Jalen Milroe Bryce Young	15-57/0 51-25/2	17/0 21/0	7-33/0 2-1/0	DNP 44/0	2-5/0 211/0	DNP 54/0	DNP 71/0	DNP 6-18/0	DNP 10-42/2	DNP 922/0	5-26/0 4-7/0
Christian Leary	3-22/0	DNP	DNP	44/0 DNP	DNP	DNP	DNP	- 10/0	10-42/2	DNP	3-22/0
Demouy Kennedy	7-16/0	-	-	-	-	-	-	-	-	-	7-16/0
John Metchie	1-8/0	-	-	-	-	-	-	-	1-8/0	-	-
J. Williams	2-5/0	-	-	-	-	-	1-4/0	-	-	1-1/0	-
Slade Bolden	1-0/0	-	-	-	-	-	-	-	-	1-0/0	-
TEAM	35/0	-	-	-	12/0	-	-	11/0	12/0	-	-
	No Vdc/TD					OM	TANALI	MC	UT		NIMELL
RECEIVING	No-Yds/TD	UM	MER	UF		OM	TAMU	MS		LSU	NMSU
J. Williams John Metchie	51-1028/10 67-722/6	4-126/1 6-76/1	3-31/1 5-70/0	4-61/0 6-49/0	1-81/1 7-45/0	5-65/0 3-35/1	10-146/2 7-88/0	2-77/1 7-117/1	6-123/0 11-121/2	10-160/1 9-73/1	6-158/3 6-48/0
Slade Bolden	23-224/1	3-26/0	1-18/1	3-19/0	2-27/0	4-58/0	2-16/0	2-9/0	3-16/0	2-22/0	1-13/0
Cameron Latu	15-214/6	3-43/2	-	2-19/0	3-57/2	1-3/1	1-10/0	2-5/0	3-55/0	1-15/0	1-12/1
B. Robinson Jr.	23-205/2	2-0/0	1-10/0	1-7/1	DNP	-	4-60/0	5-68/1	4-16/0	1-8/0	5-36/0
J. Billingsley	12-191/3	-	-	1-26/1	5-105/1	4-47/0	-	-	1-8/0	-	1-5/1
Traeshon Holden	13-190/1	1-12/0	2-31/0	-	1-9/0	1-21/0	1-2/0	3-70/1	2-34/0	-	2-11/0
JoJo Earle	12-148/0	2-25/0	7-85/0	1-18/0	-	1-1/0	1-19/0	-	-	-	-
Javon Baker	7-101/1	3-21/0	-	-	2-59/1	DNP	DNP	DNP	-	-	2-21/0
Jase McClellan	10-97/3	3-15/0	1-21/1	4-41/1	1-9/1	1-11/0	DNP	DNP	DNP	DNP	DNP
R. Williams	5-57/1	-	-	-	-	-	2-28/1	1-7/0	12/0	1-24/0	-
Agiye Hall	2-20/0	1-10/0	-	DNP	DNP	-	DNP	-	DNP	DNP	1-10/0
T. Jones-Bell	2-16/0 1-9/0	-	-	DNP	-	DNP	DNP	DNP	DNP	DNP	2-16/0 1-9/0
Ja'Corey Brooks Robbie Ouzts	1-9/0	-	-	-	-	-	-	-	-	-	1-9/0
Trey Sanders	1-3/0	-	-	DNP	1-3/0	-	-	-	_	DNP	-
Christian Leary	17/0	DNP	DNP	DNP	DNP	DNP	DNP	-	-	DNP	17/0
					DIN	DIN				DIN	11/0
·		2	Bru	DIN	DIN	DIN	Brit			DIN	1770
#0 Pm/co Voung									acked		1770
#9 Bryce Young	Co	mp	Att	Int	Pct	Yards	TD Lo		acked	Effic	1770
Miami		mp 27	Att 38	Int 0	Pct 71.1	Yards 344	TD Lo 4	94	1-7	Effic 181.83	1-170
Miami Mercer		mp 27 19	Att 38 27	<mark>Int</mark> 0 0	Pct 71.1 70.4	Yards 344 227	TD Lo 4 3	94 41	1-7 1-7	Effic 181.83 177.66	1-170
Miami Mercer Florida		mp 27 19 22	Att : 38 27 35	<mark>Int</mark> 0 0 0	Pct 71.1 70.4 62.9	Yards 344 227 240	TD Lo 4 3 3	94 41 29	1-7 1-7 2-9	Effic 181.83 177.66 148.74	1-170
Miami Mercer Florida Southern Miss		mp 27 19 22 20	Att : 38 27 35 22	<mark>Int</mark> 0 0 0 1	Pct 71.1 70.4 62.9 90.9	Yards 344 227 240 313	TD Lo 4 3 3 5	94 41 29 81	1-7 1-7 2-9 2-11	Effic 181.83 177.66 148.74 276.33	1-770
Miami Mercer Florida		mp 27 19 22	Att : 38 27 35	<mark>Int</mark> 0 0 0	Pct 71.1 70.4 62.9	Yards 344 227 240	TD Lo 4 3 3	94 41 29	1-7 1-7 2-9	Effic 181.83 177.66 148.74 276.33 172.48	1-770
Miami Mercer Florida Southern Miss Ole Miss Texas A&M		mp 27 19 22 20 20 28	Att : 38 27 35 22 26	Int 0 0 0 1 1	Pct 71.1 70.4 62.9 90.9 76.9 58.3	Yards 344 227 240 313 241 369	TD Lo 4 3 5 2	94 41 29 81 29	1-7 1-7 2-9 2-11 3-11	Effic 181.83 177.66 148.74 276.33	1-770
Miami Mercer Florida Southern Miss Ole Miss		mp 27 19 22 20 20	Att : 38 27 35 22 26 48	Int 0 0 1 1 1 1	Pct 71.1 70.4 62.9 90.9 76.9	Yards 344 227 240 313 241	TD Lo 4 3 5 2 3 3	94 41 29 81 29 40	1-7 1-7 2-9 2-11 3-11 4-26	Effic 181.83 177.66 148.74 276.33 172.48 139.37	1-770
Miami Mercer Florida Southern Miss Ole Miss Texas A&M Mississippi State		27 19 22 20 20 28 20	Att 38 27 35 22 26 48 28	Int 0 0 1 1 1 0	Pct 71.1 70.4 62.9 90.9 76.9 58.3 71.4	Yards 344 227 240 313 241 369 348	TD Lo 4 3 5 2 3 4	94 41 29 81 29 40 75	1-7 1-7 2-9 2-11 3-11 4-26 2-16	Effic 181.83 177.66 148.74 276.33 172.48 139.37 222.97	1-770
Miami Mercer Florida Southern Miss Ole Miss Texas A&M Mississippi State Tennessee		27 19 22 20 20 28 20 31	Att 38 27 35 22 26 48 28 43	Int 0 0 1 1 1 0 0	Pct 71.1 70.4 62.9 90.9 76.9 58.3 71.4 72.1	Yards 344 227 240 313 241 369 348 371	TD Lo 4 3 5 2 3 4 2	94 41 29 81 29 40 75 65	1-7 1-7 2-9 2-11 3-11 4-26 2-16 2-14	Effic 181.83 177.66 148.74 276.33 172.48 139.37 222.97 159.92	1-770
Miami Mercer Florida Southern Miss Ole Miss Texas A&M Mississippi State Tennessee LSU	Co	27 19 22 20 20 20 28 20 31 24 21	Att 38 27 35 22 26 48 28 43 37	Ent 0 0 1 1 1 1 0 0 0 0	Pct 71.1 70.4 62.9 90.9 76.9 58.3 71.4 72.1 64.9	Yards 344 227 240 313 241 369 348 371 302	TD Lo 4 3 5 2 3 4 2 2 2	94 41 29 81 29 40 75 65 58 58 50	1-7 1-7 2-9 2-11 3-11 4-26 2-16 2-16 2-14 4-43	Effic 181.83 177.66 148.74 276.33 172.48 139.37 222.97 159.92 151.26	1-770
Miami Mercer Florida Southern Miss Ole Miss Texas A&M Mississippi State Tennessee LSU New Mexico St. TOTALS		mp 27 19 22 20 20 20 28 20 31 24 21 232	Att 38 38 27 35 22 26 48 28 43 37 23 327	Int 0 0 1 1 0 0 0 0 0 0 0 0 0 0 0 0 0 0 0 0 0 0 0 0 3	Pct 71.1 70.4 62.9 90.9 76.9 58.3 71.4 72.1 64.9 91.3 70.9	Yards 344 227 240 313 241 369 348 371 302 270 3025	TD Lo 4 3 5 2 3 4 2 3 4 3 3 3 3 3	94 41 29 81 29 40 75 65 58 50 94 2	1-7 1-7 2-9 2-11 3-11 4-26 2-16 2-14 4-43 1-13 22-157	Effic 181.83 177.66 148.74 276.33 172.48 139.37 222.97 159.92 151.26 261.65 180.12	1-770
Miami Mercer Florida Southern Miss Ole Miss Texas A&M Mississippi State Tennessee LSU New Mexico St. TOTALS #17 Paul Tyson		mp 27 19 22 20 20 21 232 mp	Att 38 38 27 35 22 26 48 28 43 37 23 327 327	Int 0 0 1 1 1 0 0 0 0 3 Int	Pct 71.1 70.4 62.9 90.9 76.9 58.3 71.4 72.1 64.9 91.3 70.9 Pct	Yards 344 227 240 313 241 369 348 371 302 270 3025 Yards	TD Lo 4 3 5 2 3 4 2 3 5 3 33 5 TD Lo	94 41 29 81 29 40 75 65 58 50 94 2 ng S	1-7 1-7 2-9 2-11 3-11 4-26 2-16 2-14 4-43 1-13 22-157 acked	Effic 181.83 177.66 148.74 276.33 172.48 139.37 222.97 159.92 151.26 261.65 180.12 Effic	1-770
Miami Mercer Florida Southern Miss Ole Miss Texas A&M Mississippi State Tennessee LSU New Mexico St. TOTALS #17 Paul Tyson Miami		mp 27 19 22 20 20 21 232 mp 1	Att : 38 : 27 : 35 : 22 : 26 : 48 : 28 : 43 : 37 : 23 : 327 : Att :	Int 0 0 1 1 0 0 0 0 0 0 0 0 0 0 0 0 0 0 3 Int 0 1	Pct 71.1 70.4 62.9 90.9 76.9 58.3 71.4 72.1 64.9 91.3 70.9 Pct 100.0	Yards 344 227 240 313 241 369 348 371 302 270 3025 Yards 10	TD Lo 4 3 3 - 5 - 3 - 4 - 2 - 5 - 33 - 5 - 33 - 5 - 33 - TD Lo 0 -	94 41 29 81 29 40 75 65 58 50 94 2 mg S 10	1-7 1-7 2-9 2-11 3-11 4-26 2-16 2-16 2-14 4-43 1-13 22-157 acked 0-0	Effic 181.83 177.66 148.74 276.33 172.48 139.37 222.97 159.92 151.26 261.65 180.12 Effic 184.00	1-770
Miami Mercer Florida Southern Miss Ole Miss Texas A&M Mississippi State Tennessee LSU New Mexico St. TOTALS #17 Paul Tyson Miami Mercer		mp 27 19 22 20 20 21 232 1 1	Att : 38 : 27 : 35 : 22 : 26 : 48 : 28 : 43 : 37 : 23 : 327 : Att : 1 :	Ent 0 0 1 1 1 0 0 0 3 Ent 0 1 0 1 0 1 0 1 0 0 0 0 0 0 0 0 0 0 0 0 0	Pct 71.1 70.4 62.9 90.9 76.9 58.3 71.4 72.1 64.9 91.3 70.9 Pct 100.0 33.3	Yards 344 227 240 313 241 369 348 371 302 270 3025 Yards 10 39	TD Lo 4 3 3 4 2 4 3 4 2 3 33 5 33 6 TD Lo 0 0	94 41 29 81 29 40 75 65 58 50 94 2 mg S 10 39	1-7 1-7 2-9 2-11 3-11 4-26 2-16 2-14 4-43 1-13 22-157 acked 0-0 0-0 0-0	Effic 181.83 177.66 148.74 276.33 172.48 139.37 222.97 159.92 151.26 261.65 180.12 Effic 184.00 142.53	1-770
Miami Mercer Florida Southern Miss Ole Miss Texas A&M Mississippi State Tennessee LSU New Mexico St. TOTALS #17 Paul Tyson Miami Mercer Southern Miss		mp 27 19 22 20 20 21 232 1 1 2	Att 38 38 27 35 22 26 48 28 43 37 23 327 327 Att 3 1 3 3 3	Int 0 0 1 1 0 0 0 0 0 0 0 0 0 0 0 0 0 0 0 0 0 0 0 0 0	Pct 71.1 70.4 62.9 90.9 76.9 58.3 71.4 72.1 64.9 91.3 70.9 Pct 100.0 33.3 66.7	Yards 344 227 240 313 241 369 348 371 302 270 3025 Yards 10 39 58	TD Lo 4 3 3 4 2 3 4 2 3 4 2 3 33 4 0 6 0 0 0 0	94 41 29 81 29 40 75 65 58 50 94 2 mg S 10 39 35	1-7 1-7 2-9 2-11 3-11 4-26 2-16 2-14 4-43 1-13 22-157 acked 0-0 0-0 0-0 0-0	Effic 181.83 177.66 148.74 276.33 172.48 139.37 222.97 159.92 151.26 261.65 180.12 Effic 184.00 142.53 229.07	1-770
Miami Mercer Florida Southern Miss Ole Miss Texas A&M Mississippi State Tennessee LSU New Mexico St. TOTALS #17 Paul Tyson Miami Mercer Southern Miss New Mexico St.		mp 27 19 22 20 20 28 20 31 24 21 232 1 1 2 6	Att 38 38 27 35 22 26 48 48 28 43 37 23 327 Att 3 1 3 3 3 8 8	Int 0 0 1 1 0 0 0 0 0 0 0 0 0 0 0 0 0 0 0 0 0 0 0 0 0 0 0 0 0	Pct 71.1 70.4 62.9 90.9 76.9 58.3 71.4 72.1 64.9 91.3 70.9 Pct 100.0 33.3 66.7 75.0	Yards 344 227 240 313 241 369 348 371 302 270 3025 Yards 10 39 58 43	TD Lo 4 - 3 - 5 - 2 - 3 - 4 - 2 - 33 - 5 - 33 - 0 - 0 - 0 - 0 - 0 - 0 - 0 - 0 - 0 - 0 - 0 - 0 - 0 - 0 - 0 - 0 - 0 - 0 - 0 -	94 41 29 81 29 40 75 65 58 50 94 2 mg S 10 39 35 16	1-7 1-7 2-9 2-11 3-11 4-26 2-16 2-14 4-43 1-13 22-157 acked 0-0 0-0 0-0 0-0 0-0	Effic 181.83 177.66 148.74 276.33 172.48 139.37 222.97 159.92 151.26 261.65 180.12 Effic 184.00 142.53 229.07 120.15	1-770
Miami Mercer Florida Southern Miss Ole Miss Texas A&M Mississippi State Tennessee LSU New Mexico St. TOTALS #17 Paul Tyson Miami Mercer Southern Miss		mp 27 19 22 20 20 21 232 1 1 2	Att 38 38 27 35 22 26 48 28 43 37 23 327 327 Att 3 1 3 3 3	Int 0 0 1 1 0 0 0 0 0 0 0 0 0 0 0 0 0 0 0 0 0 0 0 0 0	Pct 71.1 70.4 62.9 90.9 76.9 58.3 71.4 72.1 64.9 91.3 70.9 Pct 100.0 33.3 66.7	Yards 344 227 240 313 241 369 348 371 302 270 3025 Yards 10 39 58	TD Lo 4 3 3 4 2 3 4 2 3 4 2 3 33 4 0 6 0 0 0 0	94 41 29 81 29 40 75 65 58 50 94 2 mg S 10 39 35	1-7 1-7 2-9 2-11 3-11 4-26 2-16 2-14 4-43 1-13 22-157 acked 0-0 0-0 0-0 0-0	Effic 181.83 177.66 148.74 276.33 172.48 139.37 222.97 159.92 151.26 261.65 180.12 Effic 184.00 142.53 229.07	1-770
Miami Mercer Florida Southern Miss Ole Miss Texas A&M Mississippi State Tennessee LSU New Mexico St. TOTALS #17 Paul Tyson Miami Mercer Southern Miss New Mexico St. TOTALS	<u>Co</u>	mp 27 19 22 20 28 20 31 24 21 232 1 1 2 6 10	Att : 38 : 27 : 35 : 22 : 26 : 48 : 28 : 43 : 37 : 23 : 327 : Att : 1 : 3 : 1 : 3 : 15 :	Int 0 0 1 1 1 0 0 0 0 0 0 0 0 0 0 0 0 0 0 0 0 0 0 0 0 0 0 0 0 0 0 0 0 0 0 0 0 0 0 0 0 0 0 0 0 0 0 0 0 0 0 0 0	Pct 71.1 70.4 62.9 90.9 76.9 58.3 71.4 72.1 64.9 91.3 70.9 Pct 100.0 33.3 66.7 75.0 66.7	Yards 344 227 240 313 241 369 348 371 302 270 3025 Yards 10 39 58 43 150	TD Lo 4 - 3 - 5 - 2 - 3 - 4 - 2 - 33 - 5 - 33 - 0 - 0 - 0 - 0 - 0 - 0 - 0 - 0 - 0 - 0 - 0 - 0 - 0 - 0 - 0 - 0 - 0 - 0 - 0 - 0 -	94 41 29 81 29 40 75 65 58 50 94 2 ng S 10 39 35 16 39	1-7 1-7 2-9 2-11 3-11 4-26 2-16 2-14 4-43 1-13 22-157 acked 0-0 0-0 0-0 0-0 0-0 0-0 0-0	Effic 181.83 177.66 148.74 276.33 172.48 139.37 222.97 159.92 151.26 261.65 180.12 Effic 184.00 142.53 229.07 120.15 150.67	1-770
Miami Mercer Florida Southern Miss Ole Miss Texas A&M Mississippi State Tennessee LSU New Mexico St. TOTALS #17 Paul Tyson Miami Mercer Southern Miss New Mexico St. TOTALS #2A Jalen Milroe	<u>Co</u>	mp 27 19 22 20 28 20 31 24 21 232 1 1 2 6 10 mp	Att : 38 : 37 : 26 : 48 : 28 : 43 : 37 : 23 : 327 : Att : 1 : 3 : 15 :	Int 0 0 1 1 1 0 0 0 0 0 0 0 0 0 0 0 0 0 0 0 0 0 0 0 0 0 0 0 0 0 0 0 0 0 0 0 0 0 0 0 0 0 0 0 0 0 0 0 0 0 0 0 0	Pct 71.1 70.4 62.9 90.9 76.9 58.3 71.4 72.1 64.9 91.3 70.9 Pct 100.0 33.3 66.7 75.0 66.7 Pct	Yards 344 227 240 313 241 369 348 371 302 270 3025 Yards 10 39 58 43 150 Yards	TD Lo 4 3 3 5 2 3 4 2 3 4 2 3 33 - 5 - 33 - 0 - 0 - 0 - 0 - 0 - 0 - 0 - 0 - 0 - 0 - 0 - 0 - 0 - 0 - 0 - 0 - 0 - 0 - 0 - 0 - 0 - 0 - 0 - 0 - 0 - 0 - 0 - 0 - <td>94 41 29 81 29 40 75 65 58 50 94 2 mg S 10 39 35 16 39 35 16 39</td> <td>1-7 1-7 2-9 2-11 3-11 4-26 2-16 2-14 4-43 1-13 22-157 acked 0-0 0-0 0-0 0-0 0-0 0-0 0-0 0-</td> <td>Effic 181.83 177.66 148.74 276.33 172.48 139.37 222.97 159.92 151.26 261.65 180.12 Effic 184.00 142.53 229.07 120.15 150.67 Effic</td> <td>1-770</td>	94 41 29 81 29 40 75 65 58 50 94 2 mg S 10 39 35 16 39 35 16 39	1-7 1-7 2-9 2-11 3-11 4-26 2-16 2-14 4-43 1-13 22-157 acked 0-0 0-0 0-0 0-0 0-0 0-0 0-0 0-	Effic 181.83 177.66 148.74 276.33 172.48 139.37 222.97 159.92 151.26 261.65 180.12 Effic 184.00 142.53 229.07 120.15 150.67 Effic	1-770
Miami Mercer Florida Southern Miss Ole Miss Texas A&M Mississippi State Tennessee LSU New Mexico St. TOTALS #17 Paul Tyson Miami Mercer Southern Miss New Mexico St. TOTALS #2A Jalen Milroe Mercer	<u>Co</u>	mp 27 19 22 20 28 20 31 24 21 232 1 1 2 6 10 mp 0	Att :: 38 : 37 : 26 : 48 : 28 : 43 : 37 : 23 : 327 : Att : 1 : 3 : 15 : Att : 1 :	Int 0 0 1 1 1 0 0 0 0 0 0 0 0 0 0 0 0 0 0 0 0 0 0 0 0 0 0 0	Pct 71.1 70.4 62.9 90.9 76.9 58.3 71.4 72.1 64.9 91.3 70.9 Pct 100.0 33.3 66.7 75.0 66.7 75.0 66.7 0.0	Yards 344 227 240 313 241 369 348 371 302 270 3025 Yards 10 39 58 43 150 Yards 0	TD Lo 4 3 3 5 2 3 4 2 3 4 2 3 33 - 5 - 33 - 0 - 0 - 0 - 0 - 0 - 0 - 0 - 0 - 0 - 0 - 0 - 0 - 0 - 0 - 0 - 0 - 0 - 0 - 0 - 0 -	94 41 29 81 29 40 75 65 58 50 94 2 50 94 2 50 94 2 50 94 2 50 94 2 50 94 2 50 94 2 50 94 2 50 94 2 50 94 50 94 94 50 94 94 9 9 9 9 9 9 9 9 9 9 9 9 9 9 9 9	1-7 1-7 2-9 2-11 3-11 4-26 2-16 2-14 4-43 1-13 22-157 acked 0-0 0-0 0-0 0-0 0-0 0-0 0-0 0-	Effic 181.83 177.66 148.74 276.33 172.48 139.37 222.97 159.92 151.26 261.65 180.12 Effic 184.00 142.53 229.07 120.15 150.67 Effic 0.00	1-770
Miami Mercer Florida Southern Miss Ole Miss Texas A&M Mississippi State Tennessee LSU New Mexico St. TOTALS #17 Paul Tyson Miami Mercer Southern Miss New Mexico St. TOTALS #2A Jalen Milroe Mercer Southern Miss	<u>Co</u>	mp 27 19 22 20 28 20 31 24 21 232 1 1 2 6 10 0 1	Att : 38 : 37 : 26 : 48 : 28 : 43 : 37 : 23 : 327 : Att : 1 : 3 : 15 : 1 : 1 : 1 : 1 : 1 : 1 : 1 :	Int 0 0 1 1 1 0 0 0 0 0 0 0 0 0 0 0 0 0 0 0 0 0 0 0 0 0 0 0 0 0 0 0 0 0 0 0 0 0 0 0 0 0 1	Pct 71.1 70.4 62.9 90.9 76.9 58.3 71.4 72.1 64.9 91.3 70.9 Pct 100.0 33.3 66.7 75.0 66.7 Pct 0.0 100.0	Yards 344 227 240 313 241 369 348 371 302 270 3025 Yards 10 39 58 43 150 Yards 0 24	TD Lo 4 3 3 5 2 3 4 2 3 4 2 5 33 - 0 - 0 - 0 - 0 - 0 - 0 - 0 - 0 - 0 - 0 - 0 - 0 - 0 - 0 - 0 - 0 - 0 - 0 - 0 - 0 - 1 -	94 41 29 81 29 40 75 65 58 50 94 2 mg S 10 39 35 16 39 35 16 39 0 24	1-7 1-7 2-9 2-11 3-11 4-26 2-16 2-14 4-43 1-13 22-157 acked 0-0 0-0 0-0 0-0 0-0 0-0 0-0 0-	Effic 181.83 177.66 148.74 276.33 172.48 139.37 222.97 159.92 151.26 261.65 180.12 Effic 184.00 142.53 229.07 120.15 150.67 Effic 0.00 631.60	1-770
Miami Mercer Florida Southern Miss Ole Miss Texas A&M Mississippi State Tennessee LSU New Mexico St. TOTALS #17 Paul Tyson Miami Mercer Southern Miss New Mexico St. TOTALS #2A Jalen Milroe Mercer Southern Miss New Mexico St.	<u>Co</u>	mp 27 19 22 20 28 20 31 24 21 232 1 1 2 6 10 0 1 2	Att : 38 : 37 : 26 : 48 : 28 : 43 : 37 : 23 : 327 : Att : 1 : 3 : 1 : 1 : 1 : 1 : 1 : 1 : 1 : 5	Int 0 0 1 1 1 0 0 0 0 0 0 0 0 0 0 0 0 0 0 0 0 0 0 0 0 0 0 0 0 0 0 0 0 0 0 0 0 0 0 0 0 0 0 0 0 0 0 0 0 0 0	Pct 71.1 70.4 62.9 90.9 76.9 58.3 71.4 72.1 64.9 91.3 70.9 Pct 100.0 33.3 66.7 75.0 66.7 Pct 0.0 100.0 40.0	Yards 344 227 240 313 241 369 348 371 302 270 3025 Yards 10 39 58 43 150 Yards 0 24 17	TD Lo 4 3 3 5 2 3 4 2 3 4 2 3 33 - 5 33 7D Lo 0 - 0 - 0 - 0 - 0 - 0 - 0 - 0 - 0 - 0 - 0 - 1 - 0 -	94 41 29 81 29 40 75 65 58 50 94 2 94 2 94 2 9 10 35 16 39 35 16 39 35 16 39 0 24 9	1-7 1-7 2-9 2-11 3-11 4-26 2-16 2-14 4-43 1-13 22-157 acked 0-0 0-0 0-0 0-0 0-0 0-0 0-0 0-	Effic 181.83 177.66 148.74 276.33 172.48 139.37 222.97 159.92 151.26 261.65 180.12 Effic 184.00 142.53 229.07 120.15 150.67 Effic 0.00 631.60 68.56	1-770
Miami Mercer Florida Southern Miss Ole Miss Texas A&M Mississippi State Tennessee LSU New Mexico St. TOTALS #17 Paul Tyson Miami Mercer Southern Miss New Mexico St. TOTALS #2A Jalen Milroe Mercer Southern Miss	<u>Co</u>	mp 27 19 22 20 28 20 31 24 21 232 1 1 2 6 10 0 1	Att : 38 : 37 : 26 : 48 : 28 : 43 : 37 : 23 : 327 : Att : 1 : 3 : 15 : 1 : 1 : 1 : 1 : 1 : 1 : 1 :	Int 0 0 1 1 1 0 0 0 0 0 0 0 0 0 0 0 0 0 0 0 0 0 0 0 0 0 0 0 0 0 0 0 0 0 0 0 0 0 0 0 0 0 1	Pct 71.1 70.4 62.9 90.9 76.9 58.3 71.4 72.1 64.9 91.3 70.9 Pct 100.0 33.3 66.7 75.0 66.7 Pct 0.0 100.0	Yards 344 227 240 313 241 369 348 371 302 270 3025 Yards 10 39 58 43 150 Yards 0 24	TD Lo 4 3 3 5 2 3 4 2 3 4 2 5 33 - 0 - 0 - 0 - 0 - 0 - 0 - 0 - 0 - 0 - 0 - 0 - 0 - 0 - 0 - 0 - 0 - 0 - 0 - 0 - 0 - 1 -	94 41 29 81 29 40 75 65 58 50 94 2 mg S 10 39 35 16 39 35 16 39 0 24	1-7 1-7 2-9 2-11 3-11 4-26 2-16 2-14 4-43 1-13 22-157 acked 0-0 0-0 0-0 0-0 0-0 0-0 0-0 0-	Effic 181.83 177.66 148.74 276.33 172.48 139.37 222.97 159.92 151.26 261.65 180.12 Effic 184.00 142.53 229.07 120.15 150.67 Effic 0.00 631.60	1-770
Miami Mercer Florida Southern Miss Ole Miss Texas A&M Mississippi State Tennessee LSU New Mexico St. TOTALS #17 Paul Tyson Miami Mercer Southern Miss New Mexico St. TOTALS #2A Jalen Milroe Mercer Southern Miss New Mexico St. TOTALS		mp 27 19 22 20 28 20 31 24 21 232 1 2 6 10 mp 0 1 2 3	Att : 38 27 35 22 26 48 28 43 43 37 23 327 Att : 1 3 35 1 1 1 1 5 7 7	Int 0 0 1 1 1 0 0 0 0 0 0 0 0 0 0 0 0 0 0 0 0 0 0 0 0 0 0 0 0 0 0 0 0 0 0 0 0 0 0 0 0 0 0 0 0 0 0 0 0 0 0 0 0 0	Pct 71.1 70.4 62.9 90.9 76.9 58.3 71.4 72.1 64.9 91.3 70.9 Pct 100.0 33.3 66.7 75.0 66.7 0.0 100.0 40.0 42.9	Yards 344 227 240 313 241 369 348 371 302 270 3025 Yards 10 39 58 43 150 Yards 0 24 17 41	TD Lo 4 - 3 - 2 - 3 - 4 - 2 - 3 - 4 - 2 - 5 - 33 - 5 - 33 - 0 - 0 - 0 - 0 - 1 - 0 - 1 - 1 -	94 41 29 81 29 40 75 65 58 50 94 2 ng S 10 39 35 16 39 35 16 39 35 16 39 S 0 24 9 24	1-7 1-7 2-9 2-11 3-11 4-26 2-16 2-14 4-43 1-13 22-157 acked 0-0 0-0 0-0 0-0 0-0 0-0 0-0 0-	Effic 181.83 177.66 148.74 276.33 172.48 139.37 222.97 159.92 151.26 261.65 180.12 Effic 184.00 142.53 229.07 120.15 150.67 Effic 0.00 631.60 68.56 139.20	1-770
Miami Mercer Florida Southern Miss Ole Miss Texas A&M Mississippi State Tennessee LSU New Mexico St. TOTALS #17 Paul Tyson Miami Mercer Southern Miss New Mexico St. TOTALS #2A Jalen Milroe Mercer Southern Miss New Mexico St. TOTALS #2A Jalen Milroe Mercer Southern Miss New Mexico St. TOTALS		mp 27 19 22 20 28 20 31 24 21 232 1 2 6 10 mp 0 1 2 3	Att 38 38 27 35 22 26 48 28 43 37 23 327 327 Att 3 3 8 15 1 1 5 7 7	Int 0 0 1 1 1 0 0 0 0 0 0 0 0 0 0 0 0 0 0 0 0 0 0 0 0 0 0 0 0 0 0 0 0 0 0 0 0 0 0 0 0 0 0 0 0 0 0 0 0 0 0 0 0 0 0 <	Pct 71.1 70.4 62.9 90.9 76.9 58.3 71.4 72.1 64.9 91.3 70.9 Pct 100.0 33.3 66.7 75.0 66.7 75.0 66.7 0.0 100.0 40.0 42.9	Yards 344 227 240 313 241 369 348 371 302 270 3025 Yards 10 39 58 43 150 Yards 0 24 17 41 Yards	TD Lo 4 3 5 2 3 4 2 3 4 2 5 3 7 Lo 0 0 0 0 0 0 0 1 0 1 0 1 1 0 1 Lo	94 41 29 81 29 40 75 65 58 50 94 2 ng S 0 35 16 39 35 16 39 35 16 39 35 24 9 24 9 24 9 24	1-7 1-7 2-9 2-11 3-11 4-26 2-16 2-14 4-43 1-13 22-157 acked 0-0 0-0 0-0 0-0 0-0 0-0 0-0 0-	Effic 181.83 177.66 148.74 276.33 172.48 139.37 222.97 151.26 261.65 180.12 Effic 184.00 142.53 229.07 120.15 150.67 Effic 0.00 631.60 68.56 139.20 Effic	1-770
Miami Mercer Florida Southern Miss Ole Miss Texas A&M Mississippi State Tennessee LSU New Mexico St. TOTALS #17 Paul Tyson Miami Mercer Southern Miss New Mexico St. TOTALS #2A Jalen Milroe Mercer Southern Miss New Mexico St. TOTALS		mp 27 19 22 20 28 20 31 24 21 232 1 2 6 10 mp 0 1 2 3	Att : 38 27 35 22 26 48 28 43 43 37 23 327 Att : 1 3 35 1 1 1 1 5 7 7	Int 0 0 1 1 1 0 0 0 0 0 0 0 0 0 0 0 0 0 0 0 0 0 0 0 0 0 0 0 0 0 1 0 0 0 0 0 0 0 0 0 1 0 1 0 1 0 1 0 1 0 1 0 1 1 1 <	Pct 71.1 70.4 62.9 90.9 76.9 58.3 71.4 72.1 64.9 91.3 70.9 Pct 100.0 33.3 66.7 75.0 66.7 0.0 100.0 40.0 42.9	Yards 344 227 240 313 241 369 348 371 302 270 3025 Yards 10 39 58 43 150 Yards 0 24 17 41	TD Lo 4 - 3 - 2 - 3 - 4 - 2 - 3 - 4 - 2 - 5 - 33 - 5 - 33 - 0 - 0 - 0 - 0 - 1 - 0 - 1 - 1 -	94 41 29 81 29 40 75 65 58 50 94 2 ng S 10 39 35 16 39 35 16 39 35 16 39 S 0 24 9 24	1-7 1-7 2-9 2-11 3-11 4-26 2-16 2-14 4-43 1-13 22-157 acked 0-0 0-0 0-0 0-0 0-0 0-0 0-0 0-	Effic 181.83 177.66 148.74 276.33 172.48 139.37 222.97 159.92 151.26 261.65 180.12 Effic 184.00 142.53 229.07 120.15 150.67 Effic 0.00 631.60 68.56 139.20	

ALABAMA TACKLES GAME-BY-GAME

Total Tackles	UA-A	Total	UM	MER	UF	USM	OM	TAMU	MS	UT	LSU	NMSU
Henry To'oTo'o	27-45	72	1-6	2-4	3-6	2-1	3-8	2-4	7-6	2-3	4-5	1-2
W. Anderson Jr.	37-31	68	2-7	1-2	4-3	3-2	4-5	1-5	5-1	6-2	8-4	3-0
Jordan Battle	29-26	55	0-5	1-2	3-0	2-5	7-2	3-2	5-2	1-1	4-5	3-2
C. Harris	29-24	53	2-3	4-4	3-3	4-1	1-2	3-1	2-3	4-1	1-5	5-1
D. Hellams	32-16	48	-	3-0	7-4	4-1	6-5	4-3	1-0	4-2	2-1	1-0
P. Mathis	11-25	36	1-4	2-1	1-6	0-1	2-1	0-3	1-0	2-2	2-7	-
Brian Branch	21-13	34	3-2	1-0	1-1	3-0	-	8-3	1-4	-	0-1	4-2
J. Armour-Davis	19-7	26	2-0	DNP	1-0	2-1	1-2	2-0	2-3	1-1	2-0	6-0
Byron Young	12-14	26	0-3	2-2	1-3	1-0	2-1	1-0	2-1	0-1	2-3	1-0
Josh Jobe	18-7	25	3-2	DNP	3-1	1-0	0-1	0-1	6-0	1-2	2-0	2-0
Drew Sanders	11-11	22	2-4	1-1	4-2	0-1	3-2	DNP	DNP	DNP	-	1-1
Daniel Wright	12-9	21	1-3	1-2	-	2-1	-	-	4-1	2-1	1-0	1-1
Dallas Turner	8-10	18	-	1-2	-	0-1	-	2-3	-	1-1	2-3	2-0
Malachi Moore	10-6	16	1-1	-	2-1	1-0	0-1	-	1-0	2-0	0-2	3-1
Tim Smith	6-10	16	1-1	0-2	0-3	-	2-2	1-1	-	0-1	1-0	1-0
Justin Eboigbe	7-8	15	2-1	-	0-1	0-1	1-1	-	1-0	1-2	2-1	0-1
Chris Braswell	7-6	13	0-2	1-2	1-1	2-1	-	-	-	-	1-0	2-0
DJ Dale	9-2	11	-	1-0	3-0	1-0	1-0	1-0	-	0-1	1-1	1-0
Jaylen Moody	3-8	11	0-1	1-4	1-0	1-2	0-1	-	-	-	-	-
K. McKinstry	1-8	9	-	1-5	0-1	0-1	-	-	-	-	0-1	-
LaBryan Ray	3-4	7	DNP	DNP	0-1	-	0-1	-	0-1	2-0	0-1	1-0
Shane Lee	1-5	6	DNP	DNP	DNP	0-2	DNP	-	1-2	-	-	0-1
Marcus Banks	4-2	6	-	2-2	DNP	-	-	-	1-0	-	1-0	DNP
Demouy Kennedy	1-4	5	-	-	-	0-2	0-1	-	-	0-1	-	1-0
S. Wynn Jr.	1-4	5	0-2	0-2	DNP	-	-	DNP	1-0	DNP	DNP	-
Jase McClellan	1-3	4	-	1-1	0-1	0-1	-	DNP	DNP	DNP	DNP	DNP
K. Blackshire	2-1	3	1-0	-	-	1-0	0-1	DNP	-	-	DNP	DNP
C. Allen	2-1	3	2-1	DNP	DNP	DNP	DNP	DNP	DNP	DNP	DNP	DNP
Khyree Jackson	2-0	2	-	1-0	DNP	-	DNP	DNP	-	-	-	1-0
Jamil Burroughs	2-0	2	-	-	DNP	2-0	DNP	DNP	DNP	DNP	DNP	DNP
Kristian Story	1-1	2	-	-	DNP	0-1	-	-	-	DNP	-	1-0
J. Williams	1-1	2	-	1-0	-	-	0-1	-	-	-	-	-
Slade Bolden	1-0	1	-	-	-	-	-	-	-	-	1-0	-
R. Williams	1-0	1	-	-	-	-	1-0	-	-	-	-	-
DeVonta Smith	1-0	1	-	DNP	DNP	DNP	DNP	DNP	-	DNP	-	1-0
Traeshon Holden	0-1	1	-	-	-	0-1	-	-	-	-	-	-
D. Dalcourt	1-0	1	1-0	-	-	-	-	-	-	-	-	DNP
J. Latham	1-0	1	-	DNP	DNP	DNP	DNP	DNP	DNP	DNP	DNP	1-0
King Mwikuta	1-0	1	-	1-0	-	-	DNP	-	-	-	-	-
JoJo Earle	0-1	1	-	-	-	0-1	-	-	-	-	-	-

Rushes

Yards Rushing

Pass attempts

Yards Passing

Yards Receiving

TD Receptions Long Reception Field Goals

Long Field Goal

Punts inside 20 Long Punt Return

Long Kickoff Return

Punting Avg

Long Punt

Tackles

Interceptions

Sacks Tackles For Loss

Punts

Pass completions

TD Rushes

Long Rush

TD Passes

Long Pass Receptions

SUPERLATIVES

INDIVIDUAL GAME HIGHS

Rushes	36	B. Robinson Jr. vs Ole Miss (Oct 2, 2021)
Yards Rushing	171	B. Robinson Jr. vs Ole Miss (Oct 2, 2021)
TD Rushes	4	B. Robinson Jr. vs Ole Miss (Oct 2, 2021)
Long Rush	63	B. Robinson Jr. vs New Mexico St. (Nov 13, 2021)
Pass attempts	48	Bryce Young at Texas A&M (Oct 9, 2021)
Pass completions	31	Bryce Young vs Tennessee (Oct 23, 2021)
Yards Passing	371	Bryce Young vs Tennessee (Oct 23, 2021)
TD Passes	5	Bryce Young vs Southern Miss (Sep 25, 2021)
	5	Bryce Young vs New Mexico St. (Nov 13, 2021)
Long Pass	94	Bryce Young vs Miami (Sep 4, 2021)
Receptions	11	John Metchie vs Tennessee (Oct 23, 2021)
Yards Receiving	160	J. Williams vs LSU (Nov 6, 2021)
TD Receptions	3	J. Williams vs New Mexico St. (Nov 13, 2021)
Long Reception	94	J. Williams vs Miami (Sep 4, 2021)
Field Goals	3	Will Reichard vs Miami (Sep 4, 2021)
	3	Will Reichard at Texas A&M (Oct 9, 2021)
Long Field Goal	51	Will Reichard vs Miami (Sep 4, 2021)
Punts	6	James Burnip vs LSU (Nov 6, 2021)
Punting Avg	43.3	James Burnip vs Mercer (Sep 11, 2021)
Long Punt	48	James Burnip at Florida (Sep 18, 2021)
Punts inside 20	3	James Burnip vs LSU (Nov 6, 2021)
Long Punt Return	33	Jase McClellan vs Mercer (Sep 11, 2021)
Long Kickoff Return	100	J. Williams vs Southern Miss (Sep 25, 2021)
Tackles	13	Henry To'oTo'o at Mississippi State (Oct 16, 2021)
Sacks	4.0	W. Anderson Jr. at Mississippi State (Oct 16, 2021)
Tackles For Loss	4.0	W. Anderson Jr. at Mississippi State (Oct 16, 2021)
	4.0	W. Anderson Jr. vs LSU (Nov 6, 2021)
Interceptions	2	Jordan Battle at Mississippi State (Oct 16, 2021)

OPPONENT INDIVIDUAL GAME HIGHS

23	Davis-Price, Tyr, vs LSU (Nov 6, 2021)
104	Davis-Price, Tyr, vs LSU (Nov 6, 2021)
2	Pierce,Dameon, at Florida (Sep 18, 2021)
37	Davis-Price, Tyr, vs LSU (Nov 6, 2021)
55	Will Rogers, at Mississippi State (Oct 16, 2021)
35	Will Rogers, at Mississippi State (Oct 16, 2021)
300	Will Rogers, at Mississippi State (Oct 16, 2021)
3	Calzada, Zach, at Texas A&M (Oct 9, 2021)
3	Hooker, Hendon, vs Tennessee (Oct 23, 2021)
70	Hooker, Hendon, vs Tennessee (Oct 23, 2021)
7	Rambo, C, vs Miami (Sep 4, 2021)
7	Makai Polk, at Mississippi State (Oct 16, 2021)
7	J. Marks, at Mississippi State (Oct 16, 2021)
7	Tillman,Cedric, vs Tennessee (Oct 23, 2021)
152	Tillman,Cedric, vs Tennessee (Oct 23, 2021)
2	Smith, Ainias, at Texas A&M (Oct 9, 2021)
70	Tillman,Cedric, vs Tennessee (Oct 23, 2021)
3	Brandon Ruiz, at Mississippi State (Oct 16, 2021)
50	Albertson, Ethan, vs New Mexico St. (Nov 13, 2021)
9	Hunt, Mason, vs Southern Miss (Sep 25, 2021)
9	Carlson, Josh, vs New Mexico St. (Nov 13, 2021)
51.5	Brown, Mac, vs Ole Miss (Oct 2, 2021)
60	Hunt, Mason, vs Southern Miss (Sep 25, 2021)
3	Hunt, Mason, vs Southern Miss (Sep 25, 2021)
18	Bailey-Brown,Da, vs Southern Miss (Sep 25, 2021)
96	Achane, Devon, at Texas A&M (Oct 9, 2021)
16	N. Watson, at Mississippi State (Oct 16, 2021)
2.0	Johnson, Tyree, at Texas A&M (Oct 9, 2021)
3.0	Ojoh, Chris, vs New Mexico St. (Nov 13, 2021)
3.0	King,Donavan, vs New Mexico St. (Nov 13, 2021)
1	Shorts, Malik, vs Southern Miss (Sep 25, 2021)
1	Smith,Keidron, vs Ole Miss (Oct 2, 2021)
1	Richardson, Dema, at Texas A&M (Oct 9, 2021)

TEAM GAME HIGHS

Rushes	50	vs Ole Miss (Oct 2, 2021)
Yards Rushing	247	vs New Mexico St. (Nov 13, 2021)
Yards Per Rush	6.4	vs Southern Miss (Sep 25, 2021)
TD Rushes	5	vs Tennessee (Oct 23, 2021)
Pass attempts	48	at Texas A&M (Oct 9, 2021)
Pass completions	31	vs Tennessee (Oct 23, 2021)
Yards Passing	395	vs Southern Miss (Sep 25, 2021)
Yards Per Pass	15.2	vs Southern Miss (Sep 25, 2021)
TD Passes	6	vs Southern Miss (Sep 25, 2021)
Total Plays	92	vs Tennessee (Oct 23, 2021)
Total Offense	606	vs Southern Miss (Sep 25, 2021)
Yards Per Play	10.3	vs Southern Miss (Sep 25, 2021)
Points	63	vs Southern Miss (Sep 25, 2021)
Sacks By	7	at Mississippi State (Oct 16, 2021)
	7	vs New Mexico St. (Nov 13, 2021)
First Downs	32	vs Tennessee (Oct 23, 2021)
Penalties	11	at Florida (Sep 18, 2021)
Penalty Yards	98	vs Mercer (Sep 11, 2021)
Turnovers	2	at Texas A&M (Oct 9, 2021)
Interceptions By	3	at Mississippi State (Oct 16, 2021)
Punts	6	vs LSU (Nov 6, 2021)
Punting Avg	43.3	vs Mercer (Sep 11, 2021)
Long Punt	48	at Florida (Sep 18, 2021)
Punts inside 20	3	vs LSU (Nov 6, 2021)
Long Punt Return	33	vs Mercer (Sep 11, 2021)

Rushes	43	at Florida (Sep 18, 2021)
Yards Rushing	246	at Florida (Sep 18, 2021)
Yards Per Rush	5.7	at Florida (Sep 18, 2021)
TD Rushes	4	at Florida (Sep 18, 2021)
Pass attempts	55	at Mississippi State (Oct 16, 2021)
Pass completions	35	at Mississippi State (Oct 16, 2021)
Yards Passing	300	at Mississippi State (Oct 16, 2021)
Yards Per Pass	10.1	vs Tennessee (Oct 23, 2021)
TD Passes	3	at Texas A&M (Oct 9, 2021)
	3	vs Tennessee (Oct 23, 2021)
Total Plays	74	at Mississippi State (Oct 16, 2021)
Total Offense	440	at Florida (Sep 18, 2021)
Yards Per Play	6.5	at Texas A&M (Oct 9, 2021)
Points	41	at Texas A&M (Oct 9, 2021)
Sacks By	4	at Texas A&M (Oct 9, 2021)
	4	vs LSU (Nov 6, 2021)
First Downs	25	at Florida (Sep 18, 2021)
Penalties	12	vs Tennessee (Oct 23, 2021)
Penalty Yards	97	vs Tennessee (Oct 23, 2021)
Turnovers	3	vs Miami (Sep 4, 2021)
	3	at Mississippi State (Oct 16, 2021)
Interceptions By	1	vs Southern Miss (Sep 25, 2021)
	1	vs Ole Miss (Oct 2, 2021)
	1	at Texas A&M (Oct 9, 2021)
Punts	10	vs New Mexico St. (Nov 13, 2021)
Punting Avg	51.5	vs Ole Miss (Oct 2, 2021)
Long Punt	60	vs Southern Miss (Sep 25, 2021)
Punts inside 20	3	vs Southern Miss (Sep 25, 2021)
Long Punt Return	18	vs Southern Miss (Sep 25, 2021)

OPPONENT TEAM GAME HIGHS

ALABAMA DRIVE CHARTS

	MIAMI											
	Drive Started Drive Ended Consume											
Team	Qtr	Spot	Time	Obtained	Spot	Time	How lost	PI - Yds	TOP			
UA	1st	A25	15:00	Kickoff	M00	12:07	*TOUCHDOWN	7 - 75	2:53			
UA		A25	09:44	Punt	M20	04:39	*FIELD GOAL	11 - 55	5:05.			
UA		A20	02:44	Punt	M00	14:12	*TOUCHDOWN	10 - 80	3:32.			
UA	2nd	M33	13:49	Fumble	M33	11:33	*FIELD GOAL	4 - 0	2:16			
UA		A26	09:25	Punt	M00	06:55	*TOUCHDOWN	7 - 74	2:30			
UA		A27	04:02	Punt	A44	01:57	Punt	5 - 17	2:05			
UA	3rd	A01	10:19	Downs	M00	09:29	*TOUCHDOWN	3 - 99	0:50			
UA		M45	09:16	Interception	n M00	07:01	*TOUCHDOWN	5 - 45	2:15.			
UA		A21	05:12	Kickoff	A25	03:19	Fumble	5 - 4	1:53			
UA		A25	00:30	Kickoff	M22	07:52	*FIELD GOAL	13 - 53	7:38.			
UA	4th	M48	07:37	Interception	n M47	05:21	Punt	3 - 1	2:16			
UA		A22	03:58	Punt	A50	00:15	Downs	7 - 28	3:43			
				1st 2nd	3rd	i 4th	1st 2r	nd				

	ISt	2na	3ra	4tn	150	2na	
Alabama	Qtr	Qtr	Qtr	Qtr	Half	Half	Total
Time of possession	10:42	07:39	05:34	13:07	18:21	18:41	37:02
3rd down conversions	3-4	1-3	3-3	3-6	4-7	6-9	10-16
Average field position	A23	A40	A25	A37	A31	A29	A30
4th down conversions	0-0	0-0	0-0	0-1	0-0	0-1	0-1

MERCER

			Drive	Starte	d		Driv	e Ended		Consumed		
Tea	am Qtr	Spot	Time	Obta	ained	Spot	Time	How los	st	Pl - Yds	TOP	
UA	1st	C27	14:49	Kick	off	C28	13:00	Punt		3 - 1	1:49	
UA		C10	10:57	Pun	Punt		08:05	Punt		8 - 6	2:52	
UA		B33	06:39	Pun	t	B33	06:39	*TOUCH	DOWN	0 - 0	0:00	
UA		C46	04:48	Inte	rception	B00	03:22	*TOUCH	DOWN	5 - 54	1:26.	
UA		C35	02:06	Pun	t	B00	14:51	*TOUCH	DOWN	7 - 65	2:15.	
UA	2nd	C37	12:53	Pun	t	C46	10:38	Punt		3 - 9	2:15	
UA		B29	08:11	Pun	t	B00	06:30	*TOUCH	DOWN	4 - 29	1:41.	
UA		B46	04:12	Pun	t	B13	00:33	*FIELD	GOAL	9 - 33	3:39.	
UA	3rd	C19	12:59	Pun	t	B00	10:52	*TOUCH	DOWN	5 - 81	2:07.	
UA		C36	08:16	Kick	off	B00	05:50	*TOUCH	DOWN	5 - 64	2:26.	
UA		B47	03:51	Inte	rception	B16	02:23	Missed	FG	5 - 31	1:28.	
UA	4th	C40	12:18	Kick	off	B22	06:41	*FIELD	GOAL	11 - 38	5:37.	
UA		C25	01:54	Pun	t	C38	00:00	End of I	nalf	3 - 13	1:54	
				1st	2nd	3rd	4t	h 1st	: 2n	d		
	Alabama			Qtr	Qtr	Qtr	· Qt	r Hal	f Hal	lf Total	_	
	Time of po	ssessio	n	08:24	07:44	06:0	6 07:	37 16:0	8 13:4	43 29:51		
	3rd down d	onvers	ions	1-3	1-4	0-1	2-4	4 2-7	2-5	5 4-12		
	Average fie	eld posi	tion	C29	B46	C36	5 C3	2 C40) C34	4 C37		
	4th down o	onvers	ions	0-0	1-1	0-0	1-	1 1-1	. 1-1	1 2-2		

FLORIDA

			Drive S	Started		Driv	e Ended	Consumed		
Team	Qtr	Spot	Time	Obtained	Spot	Time	How lost	PI - Yds	TOP	
UA	1st	C25	15:00	Kickoff	G00	11:21	*TOUCHDOWN	8 - 75	3:39.	
UA		C25	07:08	Kickoff	G00	04:14	*TOUCHDOWN	7 - 75	2:54	
UA		G38	03:12	Interception	G00	00:48	*TOUCHDOWN	6 - 38	2:24.	
UA	2nd	C37	12:07	Downs	C31	11:35	Punt	3 - (6)	0:32	
UA		C30	09:41	Punt	C35	08:45	Punt	3 - 5	0:56	
UA		C26	06:29	Kickoff	C31	04:21	Punt	3 - 5	2:08	
UA		C10	00:35	Punt	C09	00:00	End of half	1 - (1)	0:35	
UA	3rd	C25	10:20	Kickoff	G00	04:33	*TOUCHDOWN	13 - 75	5:47.	
UA		C30	00:23	Kickoff	G06	09:30	*FIELD GOAL	14 - 64	5:53.	
UA	4th	C25	03:10	Kickoff	C43	00:04	Punt	6 - 18	3:06	

	1st	2nd	3rd	4th	1st	2nd	
Alabama	Qtr	Qtr	Qtr	Qtr	Half	Half	Total
Time of possession	08:57	04:16	06:16	08:36	13:13	14:52	28:05
3rd down conversions	3-3	0-3	2-3	2-4	3-6	4-7	7-13
Average field position	C37	C25	C27	C25	C30	C26	C29
4th down conversions	0-0	0-0	1-1	0-0	0-0	1-1	1-1

SOUTHERN MISS

			Drive	Starte	d		Driv	e Ended		Consumed		
Теа	am Qtr	Spot	Time		ained	Spot	Time	How lost		PI - Yds	TOP	
UA	1st	G00	15:00	Kick	off	G00	14:46	*TOUCHD	OWN	0 - 0	0:14	
UA		C40	13:19	Pun	t	G00	09:41	*TOUCHD	OWN	8 - 60	3:38.	
UA		C24	05:25	Inte	rception	G00	03:00	*TOUCHD	OWN	6 - 76	2:25	
UA		C40	00:31	Pun	t	G00	14:26	*TOUCHD	OWN	4 - 60	1:05.	
UA	2nd	C19	12:50	Pun	t	G00	12:36	*TOUCHD	OWN	1 - 81	0:14	
UA		C28	10:33	Pun	t	C26	08:55	Punt		3 - (2)	1:38	
UA		C03	05:19	Kick	off	G00	00:15	*TOUCHD	OWN	10 - 97	5:04 .	
UA	3rd	C32	13:52	Pun	t	G00	12:22	*TOUCHD	OWN	4 - 68	1:30.	
UA		C06	10:32	Pun	t	G29	04:00	Intercept	ion	11 - 65	6:32	
UA	4th	G00	13:16	Kick	off	G00	13:16	*TOUCHD	OWN	0 - 0	0:00	
UA		C20	09:32	Pun	t	C24	08:04	Punt		3 - 4	1:28	
UA		C15	06:58	Pun	t	G00	02:49	*TOUCHD	OWN	8 - 85	4:09	
UA		C40	00:25	Pun	t	C38	00:00	End of ha	lf	1 - (2)	0:25	
				1st	2nd	3rd	1 4t	h 1st	2n	d		
	Alabama			Qtr	Qtr	Qtr			На			
	Time of p	ossessio	n (06:48	07:37	08:0	2 08:	39 14:25	16:4	41 31:06	_	
	3rd down	convers	ions	3-3	1-2	0-2	2-	3 4-5	2-!	5 6-10		
	Average f	ield posi	ition	G49	C16	C19	9 C4	3 C36	C3	5 C35		
	4th down	convers	ions	0-0	0-0	1-1	. 0-	0 0-0	1-3	1 1-1		

	OLE MISS											
			Drive	Started		Driv	ve Ended	Consun	Consumed			
Team	Qtr	Spot	Time	Obtained	Spot	Time	How lost	PI - Yds	TOP			
UA	1st	C06	08:51	Downs	R00	02:20	*TOUCHDOWN	13 - 94	6:31.			
UA		R47	00:42	Downs	R00	12:14	*TOUCHDOWN	10 - 47	3:28.			
UA	2nd	C17	09:27	Punt	C41	06:56	Punt	6 - 24	2:31			
UA		R27	05:59	Downs	R00	02:55	*TOUCHDOWN	6 - 27	3:04.			
UA		R14	02:39	Fumble	R00	00:57	*TOUCHDOWN	4 - 14	1:42.			
UA	3rd	C23	14:54	Kickoff	R00	12:32	*TOUCHDOWN	6 - 77	2:22			
UA		C21	08:17	Kickoff	R20	01:48	Interception	11 - 59	6:29.			
UA		C34	00:36	Punt	R00	10:47	*TOUCHDOWN	9 - 66	4:49.			
UA	4th	C05	08:32	Kickoff	C50	04:17	Downs	8 - 45	4:15			
UA		C40	02:23	Kickoff	C48	00:00	End of half	3 - 8	2:23			

	1st	2nd	3rd	4th	1st	2nd	
Alabama	Qtr	Qtr	Qtr	Qtr	Half	Half	Total
Time of possession	07:13	10:03	09:41	11:02	17:16	20:43	37:59
3rd down conversions	2-2	2-5	0-2	2-4	4-7	2-6	6-13
Average field position	C29	R42	C26	C22	C47	C24	C35
4th down conversions	0-0	2-2	1-1	0-1	2-2	1-2	3-4

TEXAS A&M

			Drive	Starte	d		Driv	e Ende	d		Co	nsum	ed
Теа	am Qtr	Spot	Time	Obta	nined	Spot	Time	How	ost			Yds	TOP
UA	1st	B35	11:35	Kick	off	T00	06:42	*TOU(CHDOW	/N	10 -	65	4:53.
UA		B25	05:26	Kick	off	B45	04:17	Fumb	le		4 -	20	1:09
UA		B25	00:33	Kick	off	T01	13:36	Intere	ception		6 -	74	1:57.
UA	2nd	B27	10:08	Punt	t	B42	07:15	Punt			6 -	15	2:53
UA		T40	07:09	Inte	rception	T20	05:44	*FIELI	O GOAL		5 -	20	1:25.
UA		B25	02:09	Kick	off	T45	01:13	Punt			4 -	30	0:56
UA	3rd	B25	15:00	Kick	off	T42	10:05	Punt			10 -	33	4:55
UA		T00	08:18	Punt	t	T00	08:18	*TOU	CHDOW	/N	0 -	0	0:00
UA		B25	08:04	Kick	off	T00	05:30	*TOU	CHDOW	/N	6 -	75	2:34
UA		B43	03:59	Puni	t	T09	14:04	*FIEL	O GOAL	-	9 -	48	4:55.
UA	4th	B32	13:06	Punt	t	T04	08:44	*FIELI	O GOAL		13 -	64	4:22.
UA		B18	07:52	Punt	t	T00	05:00	*TOU	CHDOW	/N	9 -	82	2:52.
UA		B25	03:00	Kick	off	B26	02:08	Punt			3 -	1	0:52
				1st	2nd	3rd	4t	h 1	st	2n	d		
	Alabama			Qtr	Qtr	Qtr	Qt	r H	alf	Ha	lf	Total	
	Time of po	ssessio	n i	06:35	06:38	11:2	4 09:	02 13	:13	20:2	26	33:39	_
	3rd down d	convers	ions	3-4	0-4	3-4	3-	6 3	-8	6-1	0	9-18	
	Average fie	eld posi	tion	B28	B37	B31	B2	5 B	32	B2	8	B30	
	4th down o	onversi	ions	0-0	0-0	0-0	0-	0 0	-0	0-0)	0-0	

MISSISSIPPI STATE

			Drive	Started		Driv	ve Ended	Consum	ned
Team	Qtr	Spot	Time	Obtained	Spot	Time	How lost	PI - Yds	TOP
UA	1st	U35	12:56	Interception	M00	10:34	*TOUCHDOWN	6 - 65	2:22
UA		U45	06:44	Kickoff	U40	05:04	Punt	3 - (5)	1:40
UA		M00	03:54	Interception	M00	03:54	*TOUCHDOWN	0 - 0	0:00
UA		U40	02:06	Punt	M45	00:15	Punt	5 - 15	1:51
UA	2nd	U07	10:32	Punt	M00	03:15	*TOUCHDOWN	16 - 93	7:17.
UA		U25	00:59	Kickoff	U47	00:00	End of half	6 - 22	0:59
UA	3rd	U25	15:00	Kickoff	M00	14:46	*TOUCHDOWN	1 - 75	0:14
UA		U14	10:32	Kickoff	U30	07:51	Punt	5 - 16	2:41
UA		U14	05:50	Punt	M00	03:24	*TOUCHDOWN	7 - 86	2:26
UA		M44	01:37	Punt	M00	12:37	*TOUCHDOWN	10 - 44	4:00.
UA	4th	U25	09:58	Punt	M00	06:20	*TOUCHDOWN	6 - 75	3:38
UA		U29	02:29	Interception	M43	00:00	End of half	4 - 28	2:29

	1st	2nd	3rd	4th	1st	2nd	
Alabama	Qtr	Qtr	Qtr	Qtr	Half	Half	Total
Time of possession	06:01	08:16	07:06	08:30	14:17	15:36	29:53
3rd down conversions	2-4	4-5	2-3	4-4	6-9	6-7	12-16
Average field position	U40	U16	U27	U27	U30	U27	U28
4th down conversions	0-0	0-0	0-0	0-0	0-0	0-0	0-0

TENINICOOLE

	IENNESSEE												
			Drive	Starte	d		Driv	/e En	ded		Co	onsum	ed
Tea	am Qtr	Spot	Time	Obta	ained	Spot	Time	Ho	w lost		PI -	Yds	TOP
UA	1st	C15	13:29	Pun	t	V00	08:05	*T0	DUCHDO	WN	12 -	85	5:24.
UA		C25	06:15	Kick	off	V36	02:44	Mi	ssed FG		8 -	39	3:31
UA		C29	00:26	Kick	off	V09	14:13	Fu	mble		5 -	62	1:13
UA	2nd	V44	13:00	Pun	t	V00	09:27	*T0	DUCHDO	WN	7 -	44	3:33.
UA		C21	07:52	Pun	t	V00	02:34	*T0	DUCHDO	WN	12 -	79	5:18.
UA		C16	01:40	Pun	t	C39	00:06	Pu	nt		6 -	23	1:34
UA	3rd	C26	15:00	Kick	off	C30	13:29	Pu	nt		3 -	4	1:31
UA		C28	11:54	Pun	t	C28	10:27	Pu	nt		3 -	0	1:27
UA		C25	09:44	Kick	off	V28	06:22		ELD GO		10 -	47	3:22
UA		C20	03:58	Pun	t	V00	14:51	*T0	DUCHDO	WN	11 -	80	4:07.
UA	4th	C25	14:23	Kick	off	V00	12:42	*T0	DUCHDO	WN	4 -	75	1:41.
UA		V18	11:02	Inte	rception	V00	08:51	*T0	DUCHDO	WN	4 -	18	2:11.
UA		V30	07:53	Dov	vns	V00	05:01	*T0	DUCHDO	WN	5 -	30	2:52.
UA		C20	02:35	Pun	t	C37	00:00	En	d of half		4 -	17	2:35
				1st	2nd	3rd	4t	:h	1st	2n	d		
	Alabama			Qtr	Qtr	Qtr	· Q	tr	Half	Ha	f	Total	_
	Time of pos	ssessio	n (09:21	11:12	10:1	8 09:	35	20:33	19:5	53	40:26	
	3rd down c	onvers	ions	3-4	4-5	3-6	5-	5	7-9	8-1	1	15-20	
	Average fie	eld posi	tion	C23	C31	C24	+ C4	19	C27	C3	7	C32	
	4th down c	onvers	ions	0-0	0-0	0-0	0-	0	0-0	0-0)	0-0	

ALABAMA DRIVE CHARTS

						LSI	J				
				Starte			Driv		Consum		
Теа		Spot	Time		ained	Spot	Time	How lost		Pi - Yds	TOP
UA	1st	C25	15:00	Kick		F32	12:31			8 - 43	2:29
UA		C28	08:27	Kick	off	C37	06:58	Punt		3 - 9	1:29
UA		F48	05:22	Pun	t	C45	01:54	Punt		5 - (7)	3:28
UA		C31	00:25	5 Punt		F39	11:55	Downs		9 - 30	3:30
UA	2nd	C23	08:58	Pun	t	F00	02:52	*TOUCHD	OWN	12 - 77	6:06
UA		F39	01:21	Inte	rception	F00	00:48	*TOUCHD	OWN	5 - 39	0:33
UA	3rd	C42	13:04	Fum	nble	F00	12:51	12:51 *TOUCHDOWN		2 - 58	0:13
UA		C46	10:37	Pun	t	C47	08:22	Punt		3 - 1	2:15
UA		C25	02:27	Kick	off	C20	00:22	Punt		3 - (5)	2:05
UA	4th	C30	13:59	Pun	t	C38	12:36	Punt		3 - 8	1:23
UA		C07	06:46	Dov	ns	C42	03:25	Fumble		8 - 35	3:21
UA		C41	02:36	Dov	vns	C36	00:50	Punt		3 - (5)	1:46
						_			_		
				1st	2nd	3rd			2n		
	Alabama			Qtr	Qtr	Qtr			Ha		
	Time of po	ssessio	n	07:57	09:44	04:3			11:0		
	3rd down o	onvers	ions	2-5	2-3	0-2	0-	3 4-8	0-5	5 4-13	
	Average field position			C34	C42	C37	7 C2	6 C36	C3	1 C34	
	4th down o	0-0	0-1	0-0	0-0	0-1	0-0	0-1			

NEW MEXICO STATE

			Drive	Starte	d		Driv	e Ended		Consumed		
Те	am Qtr	Spot	Time	Obta	ined	Spot	Time	How lost		PI - Yds	TOP	
UA	1st	C24	12:21	Punt		C44	10:10	Punt		4 - 20	2:11	
UA		C29	05:35	Kick	off	A00	04:51	*TOUCHD	OWN	2 - 71	0:44	
UA		C14	02:32	Punt		A00	00:14	*TOUCHD	OWN	7 - 86	2:18.	
UA	2nd	A24	13:56	Punt		A00	13:15	*TOUCHD	OWN	3 - 24	0:41.	
UA		A34	11:55	Punt	:	A00	11:25	*TOUCHD	OWN	2 - 34	0:30	
UA		C24	09:09	Punt	:	A00	07:54	*TOUCHD	OWN	4 - 76	1:15	
UA		A22	07:39	Fum	ble	A00	05:28	*TOUCHD	OWN	6 - 22	2:11.	
UA		C08	01:42	Punt	:	A00	00:15	*TOUCHD	OWN	8 - 92	1:27.	
UA	3rd	C22	14:55	Kick	off	A42	12:06	Fumble		6 - 36	2:49	
UA		C09	08:03	Punt	:	C12	04:44	Punt		6 - 3	3:19	
UA		C20	03:17	Punt		A00	14:12	*TOUCHD	OWN	11 - 80	4:05.	
UA	4th	C34	10:17	Punt		A11	05:24	*FIELD G	DAL	14 - 55	4:53.	
UA		C29	04:05	Punt	:	C42	00:00	End of ha	lf	6 - 13	4:05	
				1st	2nd	3rd	4t	h 1st	2n	d		
	Alabama			Qtr	Qtr	Qtr	· Qt	r Half	Ha	lf Tota		
	Time of po	ssessio	n	05:13	06:04	09:3	0 09:	46 11:17	19:	16 30:33	1	
	3rd down o	convers	ions	0-1	4-4	1-2	3-	5 4-5	4-	7 8-12		
	Average fie	eld posi	tion	C22	C50	C17	′ C3	1 C39	C2	2 C33		
	4th down o	onvers	ions	0-0	0-0	0-0	0-	0-0	0-0	0-0		

OPPONENT DRIVE CHARTS

						MIA	MI					
			Drive	Starte	d		Driv	e Ended		Co	nsum	ed
Team	ı Qtr	Spot	Time	Obta	ained	Spot	Time	How lost		PI-	Yds	TOP
UM	1st	M25	12:07	Kick	off	M42	09:44	Punt		5 -	17	2:23
UM		M25	04:39	Kick	off	M33	02:44	Punt		3 -	8	1:55
UM	2nd	M25	14:12	Kick	off	M33	13:49	Fumble		2 -	8	0:23
UM		M25	11:33	Kick	off	M30	09:25	Punt		3 -	5	2:08
UM		M30	06:55	Kick	off	M44	04:02	Punt		5 -	14	2:53
UM		M20	01:57	Pun	t	A20	15:00	*FIELD GO	AL	10 -	60	1:57
UM	3rd	M25	15:00	Kick	off	A01	10:19	Downs		14 -	74	4:41
UM		M25	09:29	Kick	off	M25	09:16	Intercepti	on	2 -	0	0:13
UM		M25	07:01	Kick	off	A00	05:18	*TOUCHDO	OWN	7 -	75	1:43
UM		A25	03:19	Fun	nble	A11	00:30	*FIELD GO	AL	8 -	14	2:49
UM	4th	M35	07:52	Kick	off	M35	07:37	Intercepti	on	1 -	0	0:15
UM		M21	05:21	Pun	t	M20	03:58	Punt		3 -	(1)	1:23
UM		M50	00:15	Dov	vns	A32	00:00	End of hal	f	1 -	18	0:15
				1st	2nd	3rd	4t	h 1st	2n	d		
Mi	iami			Qtr	Qtr	Qtı	· Qt	r Half	На	lf 1	Total	_
Tir	me of pos	ssessio	n	04:18	07:21	09:2	6 01:	53 11:39	11::	19 2	22:58	
3r	d down c	onvers	ions	0-2	1-4	5-7	0-	1 1-6	5-8	3	6-14	
Av	Average field position				M25 M25		7 M3	5 M25	M3	6	M31	
4t	h down c	onvers	ions	0-0	1-1	0-1	0-	0 1-1	0-3	1	1-2	

MERCER

			Drive S	Started		Driv	e Ended	Consum	ned
Team	Qtr	Spot	Time	Obtained	Spot	Time	How lost	PI - Yds	TOP
MER	1st	B30	13:00	Punt	B36	10:57	Punt	3 - 6	2:03
MER		B40	08:05	Punt	B44	06:39	Punt	3 - 4	1:26
MER		B35	06:39	Kickoff	C46	04:48	Interception	4 - 19	1:51
MER		B25	03:22	Kickoff	B28	02:06	Punt	3 - 3	1:16
MER	2nd	B20	14:41	Kickoff	B34	12:53	Punt	4 - 14	1:48
MER		B06	10:38	Punt	B01	08:11	Punt	3 - (5)	2:27
MER		B24	06:24	Kickoff	B29	04:12	Punt	3 - 5	2:12
MER		B25	00:33	Kickoff	B31	00:00	End of half	1 - 6	0:33
MER	3rd	B23	14:55	Kickoff	B31	12:59	Punt	3 - 8	1:56
MER		B15	10:45	Kickoff	C00	08:21	*TOUCHDOWN	5 - 85	2:24
MER		B15	05:44	Kickoff	B26	03:51	Interception	4 - 11	1:53
MER		B20	02:23	Missed FG	C00	12:24	*TOUCHDOWN	10 - 80	4:59
MER	4th	B25	06:41	Kickoff	C48	01:54	Punt	8 - 27	4:47

	1st	2nd	3rd	4th	1st	2nd	
Mercer	Qtr	Qtr	Qtr	Qtr	Half	Half	Total
Time of possession	06:36	07:16	08:54	07:23	13:52	16:17	30:09
3rd down conversions	0-3	0-3	2-3	1-3	0-6	3-6	3-12
Average field position	B32	B18	B18	B25	B25	B19	B23
4th down conversions	0-0	0-0	0-0	1-1	0-0	1-1	1-1

FLORIDA

			Drive S	Started		Driv	e Ended	Consum	ned
Team	Qtr	Spot	Time	Obtained	Spot	Time	How lost	PI - Yds	TOP
UF	1st	G17	11:16	Kickoff	C08	07:08	*FIELD GOAL	11 - 75	4:08.
UF		G25	04:14	Kickoff	G25	03:12	Interception	3 - 0	1:02
UF		G25	00:48	Kickoff	C37	12:07	Downs	9 - 38	3:41
UF	2nd	G21	11:35	Punt	G29	09:41	Punt	3 - 8	1:54
UF		G21	08:45	Punt	C00	06:34	*TOUCHDOWN	6 - 79	2:11
UF		G22	04:21	Punt	G37	00:35	Punt	6 - 15	3:46
UF	3rd	G25	15:00	Kickoff	C00	10:20	*TOUCHDOWN	10 - 75	4:40.
UF		G00	04:33	Kickoff	C00	00:29	*TOUCHDOWN	11 - 100	4:04.
UF	4th	G25	09:30	Kickoff	C00	03:10	*TOUCHDOWN	11 - 75	6:20.
UF		G24	00:04	Punt	G24	00:00	End of half	1 - 0	0:04

	1st	2nd	3rd	4th	1st	2nd	
Florida	Qtr	Qtr	Qtr	Qtr	Half	Half	Total
Time of possession	06:03	10:44	08:44	06:24	16:47	15:08	31:55
3rd down conversions	0-2	1-5	2-3	0-2	1-7	2-5	3-12
Average field position	G22	G21	G12	G24	G21	G18	G20
4th down conversions	0-0	0-1	1-1	2-2	0-1	3-3	3-4

SOUTHERN MISS

Drive Started							Drive Ended				Consumed		
Tea	ım	Qtr	Spot	Time	Obta	ained	Spot	Time	How lost		PI - Yds	TOP	
USN	1	1st	G21	14:41	Kick	off	G20	13:19	Punt		3 - (1)	1:22	
USN	1		G25	09:41	Kick	off	C30	05:25	Intercept	tion	9 - 45	4:16	
USN			G18	02:08	Kick	off	G14	00:31	Punt		3 - (4)	1:37	
USN		2nd	G25	14:26	Kick	off	G32	12:50	Punt		3 - 7	1:36	
USN			G25	12:36	Kick	off	G28	10:33	Punt		3 - 3	2:03	
USN	1		C46	08:55	Pun	t	C00	05:26	*TOUCHE	OWN	5 - 46	3:29.	
USN			G29	00:08	Kick	off	G27	00:00	End of ha	alf	1 - (2)	0:08	
USN	1	3rd	G25	15:00	Kick	off	G18	13:52	Punt		3 - (7)	1:08	
USN	1		G25	12:22	Kick	off	G34	10:32	Punt		3 - 9	1:50	
USN	1		G16	04:00	Inte	rception	C00	13:29	*TOUCHE	OWN	12 - 84	5:31.	
USN	1	4th	G25	13:16	Kick	off	C49	09:32	Punt		6 - 26	3:44	
USN	1		G36	08:04	Pun	t	G27	06:58	Punt		3 - (9)	1:06	
USN	1		G25	02:49	Kick	off	G31	02:49	Punt		3 - 6	0:00	
					1st	2nd	3rd	4t	h 1st	2n	d		
	Sout	hern	Miss		Qtr	Qtr	Qtr			Ha			
	Time of possession		n	08:12	07:23	06:5					_		
	3rd down conversions			1-4	1-3	2-4			3-8				
	Average field position			G21 G33		G22			G2				
4th down conversions			0-1 0-0		0-0			0-0					

OLE MISS											
	Consum	ned									
Team	Qtr	Spot	Time	Obtained	Spot	Time	How lost	PI - Yds	TOP		
OM	1st	R35	15:00	Kickoff	C06	08:51	Downs	16 - 59	6:09.		
OM		R25	02:20	Kickoff	R47	00:42	Downs	5 - 22	1:38		
OM	2nd	R25	12:14	Kickoff	R38	09:27	Punt	5 - 13	2:47		
OM		R22	06:56	Punt	R27	05:59	Downs	4 - 5	0:57		
OM		R23	02:47	Kickoff	R14	02:39	Fumble	1 - (9)	0:08		
OM		R25	00:57	Kickoff	R14	00:00	End of half	3 - (11)	0:57		
OM	3rd	R25	12:32	Kickoff	C00	08:25	*TOUCHDOWN	10 - 75	4:07.		
OM		R01	01:48	Interception	R10	00:36	Punt	3 - 9	1:12		
OM	4th	R30	10:43	Kickoff	C00	08:43	*TOUCHDOWN	7 - 70	2:00.		
OM		R50	04:17	Downs	C00	02:23	*TOUCHDOWN	9 - 50	1:54.		

	1st	2nd	3rd	4th	1st	2nd	
Ole Miss	Qtr	Qtr	Qtr	Qtr	Half	Half	Total
Time of possession	07:47	04:57	05:19	03:58	12:44	09:17	22:01
3rd down conversions	1-5	0-3	2-3	2-3	1-8	4-6	5-14
Average field position	R30	R23	R13	R40	R25	R26	R26
4th down conversions	2-4	0-1	0-0	0-0	2-5	0-0	2-5

TEXAS A&M

Team	Qtr	Spot	Drive S Time		Spot	Driv Time	e Ended How lost	Consum Pl - Yds	ied TOP
TAMU	1st	T25	15:00	Kickoff	B21	11:35	*FIELD GOAL	7 - 54	3:25
TAMU		T25	06:42	Kickoff	B00	05:26	*TOUCHDOWN	3 - 75	1:16
TAMU		B41	04:17	Fumble	B00	00:33	*TOUCHDOWN	7 - 41	3:44 .
TAMU	2nd	T03	13:36	Interception	T27	10:08	Punt	6 - 24	3:28
TAMU		T26	07:15	Punt	T26	07:09	Interception	1 - 0	0:06
TAMU		T25	05:44	Kickoff	B00	02:09	*TOUCHDOWN	7 - 75	3:35.
TAMU		T09	01:13	Punt	T13	00:00	End of half	2 - 4	1:13
TAMU	3rd	T13	10:05	Punt	T19	08:18	Punt	3 - 6	1:47
TAMU		B00	08:00	Kickoff	B00	08:00	*TOUCHDOWN	0 - 0	0:00
TAMU		T25	05:30	Kickoff	T24	03:59	Punt	3 - (1)	1:31
TAMU	4th	T25	14:09	Kickoff	T40	13:06	Punt	4 - 15	1:03
TAMU		T25	08:48	Kickoff	T29	07:52	Punt	3 - 4	0:56
TAMU		T35	05:00	Kickoff	B00	03:00	*TOUCHDOWN	6 - 65	2:00
TAMU		T35	02:08	Punt	B11	00:00	*FIELD GOAL	8 - 54	2:08.

	1st	2nd	3rd	4th	1st	2nd	
Texas A&M	Qtr	Qtr	Qtr	Qtr	Half	Half	Total
Time of possession	08:25	08:22	03:36	05:58	16:47	09:34	26:21
3rd down conversions	1-2	2-3	0-2	1-3	3-5	1-5	4-10
Average field position	T36	T15	T46	T30	T24	T36	T30
4th down conversions	0-0	0-0	0-0	0-0	0-0	0-0	0-0

MISSISSIPPI STATE

			Drive	Started		Driv	e Ended	Consum	ned
Team	Qtr	Spot	Time	Obtained	Spot	Time	How lost	PI - Yds	TOP
MS	1st	M25	15:00	Kickoff	U35	12:56	Interception	7 - 40	2:04
MS		M25	10:34	Kickoff	U26	06:52	*FIELD GOAL	12 - 49	3:42
MS		M15	05:04	Punt	M25	03:54	Interception	4 - 10	1:10
MS		M25	03:54	Kickoff	M22	02:06	Punt	3 - (3)	1:48
MS		M07	00:15	Punt	M45	10:32	Punt	9 - 38	4:43
MS	2nd	M25	03:15	Kickoff	U19	00:59	*FIELD GOAL	9 - 56	2:16
MS	3rd	M25	14:46	Kickoff	U19	10:40	*FIELD GOAL	12 - 56	4:06
MS		M41	07:51	Punt	M40	05:50	Punt	3 - (1)	2:01
MS		M25	03:24	Kickoff	M26	01:37	Punt	3 - 1	1:47
MS	4th	M25	12:37	Kickoff	M38	09:58	Punt	7 - 13	2:39
MS		M25	06:20	Kickoff	U25	02:29	Interception	8 - 50	3:51

	1st	2nd	3rd	4th	1st	2nd	
Mississippi State	Qtr	Qtr	Qtr	Qtr	Half	Half	Total
Time of possession	08:59	06:44	07:54	06:30	15:43	14:24	30:07
3rd down conversions	2-5	1-3	1-4	3-4	3-8	4-8	7-16
Average field position	M19	M25	M30	M25	M20	M28	M23
4th down conversions	0-0	0-0	0-0	0-0	0-0	0-0	0-0

TENNESSEE

			Drive	Started		Driv	e Ended	Consumed		
Team	Qtr	Spot	Time	Obtained	Spot	Time	How lost	PI - Yds	TOP	
UT	1st	V25	15:00	Kickoff	V31	13:29	Punt	3 - 6	1:31	
UT		V25	08:05	Kickoff	C00	06:15	*TOUCHDOWN	8 - 75	1:50	
UT		V36	02:44	Missed FG	C00	00:26	*TOUCHDOWN	5 - 64	2:18	
UT	2nd	V09	14:13	Fumble	V09	13:00	Punt	3 - 0	1:13	
UT		V25	09:27	Kickoff	V34	07:52	Punt	3 - 9	1:35	
UT		V25	02:34	Kickoff	V33	01:40	Punt	3 - 8	0:54	
UT		V22	00:06	Punt	V28	00:00	End of half	1 - 6	0:06	
UT	3rd	V30	13:29	Punt	V29	11:54	Punt	3 - (1)	1:35	
UT		C16	10:27	Punt	C15	09:44	*FIELD GOAL	4 - 1	0:43	
UT		V25	06:22	Kickoff	V42	03:58	Punt	5 - 17	2:24	
UT	4th	V25	14:51	Kickoff	C00	14:30	*TOUCHDOWN	2 - 75	0:21	
UT		V25	12:42	Kickoff	C43	11:02	Interception	7 - 32	1:40	
UT		V25	08:51	Kickoff	V30	07:53	Downs	4 - 5	0:58	
UT		V25	05:01	Kickoff	V41	02:35	Punt	5 - 16	2:26	

	1st	2nd	3rd	4th	1st	2nd	
Tennessee	Qtr	Qtr	Qtr	Qtr	Half	Half	Total
Time of possession	05:39	03:48	04:42	05:25	09:27	10:07	19:34
3rd down conversions	2-4	0-3	0-3	0-3	2-7	0-6	2-13
Average field position	V28	V20	V46	V25	V23	V34	V29
4th down conversions	0-0	0-0	0-0	0-1	0-0	0-1	0-1

OPPONENT DRIVE CHARTS

		Consum	ed								
Team	Qtr	Spot	Time	Obta	ained	Spot	Time	How lo	st	PI-Yds	TOP
LSU	1st	F32	12:31	Miss	sed FG	C00	08:33	*TOUCH	IDOWN	8 - 68	3:58.
LSU		F16	06:58	Pun	t	F11	05:22	Punt		3 - (5)	1:36
LSU		F20	01:54	Pun	t	F23	00:25	Punt		3 - 3	1:29
LSU	2nd	F39	11:55	Dov	vns	C48	08:58	Punt		6 - 13	2:57
LSU		F25	02:52	Kick	off	F31	01:21	Interce	ption	3 - 6	1:31
LSU		F25	00:48	Kick	off	F22	00:00	End of	half	2 - (3)	0:48
LSU	3rd	F28	14:56	Kick	off	C42	13:04	Fumble		4 - 30	1:52
LSU		F26	12:46	Kick	off	F30	10:37	Punt		3 - 4	2:09
LSU		F11	08:22	Pun	t	C00	02:27	*TOUCH	IDOWN	14 - 89	5:55.
LSU		F40	00:22	Pun	t	F32	13:59	Punt		3 - (8)	1:23
LSU	4th	F19	12:36	Pun	t	C07	06:46	Downs		14 - 74	5:50.
LSU		C42	03:25	Furr	nble	C41	02:36	Downs		4 - 1	0:49
LSU		F38	00:50	Pun	t	C30	00:00	End of	half	6 - 32	0:50
				1st	2nd	3rd	1 4t	h 1s	t 2n	н	
LSU	J			Qtr	Qtr	Qtr					
Time of possession		n i	07:03	05:16	10:2		30 12:1	9 18:5	57 31:16	_	
3rd	3rd down conversions		ions	1-4	1-3	1-4	2-	7 2-7	7 3-1	1 5-18	
Ave	Average field position		tion	F22	F29	F26	5 F3	8 F26	5 F3	1 F29	
4th down conversions		ions	1-1 0-0		2-2	2-	2-4 1-1 4-		5 5-7		

NEW MEXICO STATE

			Drive	Starte	d		Driv	ve Ende	ed		Co	onsum	ed
Team	Qtr	Spot	Time	Obt	ained	Spot	Time	How	lost		PI-	Yds	TOP
NMSU	1st	A15	14:59	Kick	coff	A33	12:21	Punt			5 -	18	2:38
NMSU		A19	10:10	Pun	t	C32	05:35	*FIE	D GOA	AL.	10 -	49	4:35
NMSU		A25	04:51	Kick	coff	A36	02:32	Punt			4 -	11	2:19
NMSU		A25	00:14	Kick	coff	A26	13:56	Punt			3 -	1	1:18
NMSU	2nd	A25	13:15	Kick	coff	A19	11:55	Punt			3 -	(6)	1:20
NMSU		A25	11:25	Kick	coff	A41	09:09	Punt			5 -	16	2:16
NMSU		A19	07:49	Kick	coff	A22	07:39	Fum	ble		1 -	3	0:10
NMSU		A12	05:28	Kick	coff	A36	01:42	Punt			8 -	24	3:46
NMSU		A25	00:15	Kick	coff	A23	00:00	End	of half		1 -	(2)	0:15
NMSU	3rd	A42	12:06	Fun	nble	C44	08:03	Punt			7 -	14	4:03
NMSU		C49	04:44	Pun	t	C43	03:17	Punt			3 -	6	1:27
NMSU	4th	A04	14:06	Kick	off	A30	10:17	Punt			6 -	26	3:49
NMSU		A25	05:24	Kick	off	A29	04:05	Punt			3 -	4	1:19
				1st	2nd	3rc	41	:h	1st	2n	d		
Ne	New Mexico St.			Qtr	Qtr	Qtı	· Q	tr	Half	Ha	f	Total	
Tir	Time of possession		n	09:47	08:56	05:3	0 05:	14 1	8:43	10:4	14	29:27	_
3r	3rd down conversions		ions	1-4	1-5	0-3	1-	-3	2-9	1-6	5	3-15	
Δ.	Average field position		tion	A 2 1	A 2 1	A 4 6	1	1	A 2 1	A 21	<u>۱</u>	A24	

Time of possession	09:47	08:56	05:30	05:14	18:43	10:44	29:2
3rd down conversions	1-4	1-5	0-3	1-3	2-9	1-6	3-15
Average field position	A21	A21	A46	A14	A21	A30	A24
4th down conversions	0-0	0-0	1-1	0-0	0-0	1-1	1-1



ALABAMA BY QUARTER STATS

3rd-Down Conversions Score Overall 1st Qtr 2nd Qtr 4th Qtr Date 3rd Qtr Overtime Opponent 44-13 Sep 4, 2021 10-16 62.5 75.0 100.0 vs Miami W 3-4 1-3 33.3 3-3 3-6 50.0 Sep 11, 2021 MERCER 48-14 4-12 33.3 1-3 33.3 1-4 25.0 0.0 2-4 50.0 W 0-1 Sep 18, 2021 at Florida W 31-29 7-13 53.8 3-3 100.0 0-3 0.0 2-3 66.7 2-4 50.0 Sep 25, 2021 Oct 2, 2021 SOUTHERN MISS W 63-14 6-10 60.0 3-3 100.0 1-2 50.0 0-2 0.0 2-3 66.7 OLE MISS W 42-21 6-13 46.2 2-2 100.0 2-5 40.0 0-2 0.0 2-4 50.0 Oct 9, 2021 0-4 3-6 at Texas A&M 38-41 9-18 50.0 3-4 75.0 0.0 3-4 75.0 50.0 L Oct 16, 2021 at Mississippi State 49-9 12-16 75.0 50.0 4-5 80.0 2-3 100.0 W 2-4 66.7 4-4 Oct 23, 2021 TENNESSEE 52-24 15-20 75.0 4-5 80.0 3-6 50.0 5-5 W 75.0 3-4 100.0 Nov 6, 2021 LSU 20-14 4-13 30.8 2-5 40.0 2-3 66.7 0-2 0.0 0-3 W 0.0 Nov 13, 2021 NEW MEXICO ST. W 59-3 8-12 66.7 0-1 0.0 4-4 100.0 1-2 50.0 3-5 60.0 0.0 81-143 22-33 19-38 14-28 50.0 26-44 0-0 Alabama 56.6 66.7 50.0 59.1 22.9 15-35 Opponents 43-138 31.2 9-35 25.7 8-35 42.9 11-33 33.3 0-0 0.0

4th-Down Conversions

Date	Opponent		Score	Over	all	1st Q	tr	2nd (2nd Qtr		2tr	4th ()tr	Overtim	1e
Sep 4, 2021	vs Miami	W	44-13	0-1	0.0	0-0	0.0	0-0	0.0	0-0	0.0	0-1	0.0		
Sep 11, 2021	MERCER	W	48-14	2-2	100.0	0-0	0.0	1-1	100.0	0-0	0.0	1-1	100.0		
Sep 18, 2021	at Florida	W	31-29	1-1	100.0	0-0	0.0	0-0	0.0	1-1	100.0	0-0	0.0		
Sep 25, 2021	SOUTHERN MISS	W	63-14	1-1	100.0	0-0	0.0	0-0	0.0	1-1	100.0	0-0	0.0		
Oct 2, 2021	OLE MISS	W	42-21	3-4	75.0	0-0	0.0	2-2	100.0	1-1	100.0	0-1	0.0		
Oct 9, 2021	at Texas A&M	L	38-41	0-0	0.0	0-0	0.0	0-0	0.0	0-0	0.0	0-0	0.0		
Oct 16, 2021	at Mississippi State	W	49-9	0-0	0.0	0-0	0.0	0-0	0.0	0-0	0.0	0-0	0.0		
Oct 23, 2021	TENNESSEE	W	52-24	0-0	0.0	0-0	0.0	0-0	0.0	0-0	0.0	0-0	0.0		
Nov 6, 2021	LSU	W	20-14	0-1	0.0	0-0	0.0	0-1	0.0	0-0	0.0	0-0	0.0		
Nov 13, 2021	NEW MEXICO ST.	W	59-3	0-0	0.0	0-0	0.0	0-0	0.0	0-0	0.0	0-0	0.0		
	Alabama			7-10	70.0	0-0	0.0	3-4 75.0		3-3	100.0	1-3	33.3	0-0	0.0
	Opponents			13-22	59.1	3-6	50.0	1-3	33.3	4-5	80.0	5-8	62.5	0-0	0.0

Time of Possession

Date	Opponent		Score	Overall	1st Qtr	2nd Qtr	3rd Qtr	4th Qtr	Overtime
Sep 4, 2021	vs Miami	W	44-13	37:02	10:42	7:39	5:34	13:07	
Sep 11, 2021	MERCER	W	48-14	29:51	8:24	7:44	6:06	7:37	
Sep 18, 2021	at Florida	W	31-29	28:05	8:57	4:16	6:16	8:36	
Sep 25, 2021	SOUTHERN MISS	W	63-14	31:06	6:48	7:37	8:02	8:39	
Oct 2, 2021	OLE MISS	W	42-21	37:59	7:13	10:03	9:41	11:02	
Oct 9, 2021	at Texas A&M	L	38-41	33:39	6:35	6:38	11:24	9:02	
Oct 16, 2021	at Mississippi State	W	49-9	29:53	6:01	8:16	7:06	8:30	
Oct 23, 2021	TENNESSEE	W	52-24	40:26	9:21	11:12	10:18	9:35	
Nov 6, 2021	LSU	W	20-14	28:44	7:57	9:44	4:33	6:30	
Nov 13, 2021	NEW MEXICO ST.	W	59-3	30:33	5:13	6:04	9:30	9:46	
	Alabama		Total	327:18	77:11	79:13	78:30	92:24	0:00
			Avg.	32:43	7:43	7:55	7:51	9:14	0:00
	Opponents		Total	272:42	72:49	70:47	71:30	57:36	0:00
			Avg.	27:16	7:16	7:04	7:09	5:45	0:00

ALABAMA'S 20-PLUS YARD PLAYS

20-74	RD PH	IS PLAYS	-	- LONG PLAYS BY THE NUMBERS
Yds		Player(s)	Opponent	Long Plays By Yards No. TD
100*	KR	J. Williams	Southern Miss	100+ 1 1
94* 83*	Pass KR	J. Williams from Bryce Young J. Williams	Miami Southern Miss	90-99 1 1 80-89 2 2
81*	Pass	J. Williams from Bryce Young	Southern Miss	70-79 1 1
75*	Pass	J. Williams from Bryce Young	Mississippi State	60-69 2 1
65 63*	Pass Rush	J. Williams from Bryce Young B. Robinson Jr.	Tennessee New Mexico St.	50-59 4 3 40-49 7 2
58*	Pass	J. Williams from Bryce Young	LSU	30-39 9 2
55	Rush	R. Williams	Southern Miss	20-29 52 10
51* 50*	Pass Pass	B. Robinson Jr. from Bryce Young J. Williams from Bryce Young	Mississippi State New Mexico St.	Long Plays By Type No. TD
47	INT	J. Armour-Davis	Tennessee	Long Plays By Type No. TD Rushing 11 2
46*	Pass	John Metchie from Bryce Young	Mississippi State	Passing 49 18
45	KR	J. Williams	Mississippi State	Punt returns 6 0
41 41	Pass Pass	John Metchie from Bryce Young John Metchie from Bryce Young	Mercer Mercer	Kick returns 10 2
40*	INT	Jordan Battle	Mississippi State	Interceptions 3 1 Fumble returns 0 0
40	Pass	John Metchie from Bryce Young	Texas A&M	Other 0 0
39 39	Pass Pass	JoJo Earle from Paul Tyson JoJo Earle from Paul Tyson	Mercer Mercer	TOTAL 79 23
38		J. Williams from Bryce Young	New Mexico St.	20-YARD PLUS BY PLAYER
37*	Pass	John Metchie from Bryce Young	Miami	Player No. TD R P KR PR IR
35	Pass	Javon Baker from Paul Tyson	Southern Miss	
33 32*	Pass Pass	J. Billingsley from Bryce Young J. Williams from Bryce Young	Southern Miss New Mexico St.	B. Robinson Jr. 8 2 5 3 0 0 0
32	Pass	J. Williams from Bryce Young	Texas A&M	John Metchie 8 2 0 8 0 0 0
30	KR	J. Williams	Florida	Slade Bolden 7 0 0 2 2 3 0 Cameron Latu 5 1 0 5 0 0 0
29* 29	Pass PR	Traeshon Holden from Bryce Young JoJo Earle	Mississippi State Mercer	JoJo Earle 5 0 0 2 0 3 0
29	Pass	Slade Bolden from Bryce Young	Ole Miss	Jase McClellan 4 2 2 0 0
29	INT	Jordan Battle	Mississippi State	Traeshon Holden 4 1 0 4 0 0 0 J. Billingsley 4 1 0 4 0 0 0
29	PR	JoJo Earle	Mercer	J. Billingsley 4 1 0 4 0 0 0 R. Williams 4 1 2 2 0 0
29 29	Pass Pass	B. Robinson Jr. from Bryce Young J. Williams from Bryce Young	Texas A&M Florida	Jordan Battle 2 1 0 0 0 2
29		R. Williams	Mississippi State	Trey Sanders 2 1 2 0 0 0
29*	Pass	J. Williams from Bryce Young	Texas A&M	Javon Baker 2 1 0 2 0 0 0 John Metchie+Cameron L 1 1 0 1 0 0 0
28 27	Pass Rush	John Metchie from Bryce Young Jase McClellan	Tennessee Southern Miss	J. Armour-Davis 1 0 0 0 0 1
27	Pass	Cameron Latu from Bryce Young	Tennessee	TOTAL 79 23 11 49 10 6 3
26*	Pass	J. Billingsley from Bryce Young	Florida	
26	Pass	J. Williams from Bryce Young	Ole Miss	LONGEST PLAYS OF THE YEAR
26 26	Pass Pass	John Metchie from Bryce Young Traeshon Holden from Bryce Young	New Mexico St. Tennessee	Rushing 63 B. Robinson Jr. vs New Mexico St. (11/13/2021)
25	PR	Slade Bolden	Mercer	Rushing Touchdown
25*	Pass	Cameron Latu from Bryce Young	Miami	63 B. Robinson Jr. vs New Mexico St. (11/13/2021)
25 25	Rush Pass	Jase McClellan J. Billingsley from Bryce Young	Southern Miss Southern Miss	Passing
25	PR	Slade Bolden	Mercer	94 J. Williams from Bryce Young
24		B. Robinson Jr.	Texas A&M	vs Miami (9/4/2021)
24* 24	Pass	Javon Baker from Jalen Milroe B. Robinson Jr.	Southern Miss	Passing Touchdown
24 24	Pass	R. Williams from Bryce Young	Texas A&M LSU	94 J. Williams from Bryce Young vs Miami (9/4/2021)
24	PR	Slade Bolden	New Mexico St.	
24	KR	Slade Bolden	Mercer	Punt Return 29 JoJo Earle vs Mercer (9/11/2021)
24 23	KR Rush	Slade Bolden B. Robinson Jr.	Mercer Florida	29 JoJo Earle vs Mercer (9/11/2021)
23	Pass	J. Billingsley from Bryce Young	Southern Miss	Kick Return
23	Pass	Cameron Latu from Paul Tyson	Southern Miss	100 J. Williams vs Southern Miss (9/25/2021)
22 22	Pass Pass	Traeshon Holden from Bryce Young John Metchie from Bryce Young	Mississippi State LSU	Interception Return
22	KR	J. Williams	Ole Miss	47 J. Armour-Davis vs Tennessee (10/23/2021)
22	KR	J. Williams	LSU	Fumble Return
22 22*	Pass	Cameron Latu from Bryce Young	Southern Miss	None
22	Pass KR	John Metchie+Cameron Latu from Bryce Young J. Williams	Southern Miss Florida	Punt 19. James Durnin ve Fleride (0/18/2021)
21	Pass	Traeshon Holden from Bryce Young	Ole Miss	48 James Burnip vs Florida (9/18/2021)
21	Pass	J. Williams from Bryce Young	LSU Ola Mian	Field Goal 51 Will Reichard vs Miami (9/4/2021)
21 21*	Rush Pass	B. Robinson Jr. Jase McClellan from Bryce Young	Ole Miss Mercer	
21	Pass	B. Robinson Jr. from Bryce Young	New Mexico St.	
21*	Pass	Jase McClellan from Bryce Young	Mercer	
20	PR	JoJo Earle	Texas A&M Mississippi State	
20 20	Rush Pass	Trey Sanders Cameron Latu from Bryce Young	Mississippi State Tennessee	
20	Pass	J. Williams from Bryce Young	Ole Miss	
20*	Pass	R. Williams from Bryce Young	Texas A&M	

* touchdown scored on play

FOOTBALL

SEASON/CAREER STATISTICS (OFFENSE)

		SEA	SON										CA	REE	ર					
Rushing	gp	att	gain	loss	net	avg	td	lg	avg	la		gp	att	gair	loss	net	avg	td	lg	avg/g
B. Robinson Jr.	<u> </u>	164	847	24	823	5.0	14	63				61	438	2252		2184	5.0	29	63	35.8
R. Williams	10	48	285	1	284	5.9	1	55	28			18	67	360		355	5.3	2	55	19.7
Trey Sanders	8	39	222	27	195	5.0	2	20	24			12	69	362		329	4.8	2	25	27.4
Jase McClellan	5	40	199	8	191	4.8	1	27	38.			18	63	444		436	6.9	3	80	24.2
Jalen Milroe	4	15	75	18	57	3.8	0	15	14			4	15	75		57	3.8	0	15	14.2
Bryce Young	10	51	192	167	25	0.5	2	16	2			19	60	211		2	0.0	2	16	0.1
	3	3	22	0	23	7.3	2	12				3	3	21		22	7.3	2	12	7.3
Christian Leary		7	17	1	16	2.3		7	1.			14	7	17		16	2.3	0		1.1
Demouy Kennedy	10	-					0												7	
John Metchie	10	1	8	0	8	8.0	0	8	0			36	1	8		8	8.0	0	8	0.2
J. Williams	10	2	5	0	5	2.5	0	4	0.			10	2	5		5	2.5	0	4	0.5
Slade Bolden	10	1	0	0	0	0.0	0	0	0.			37	6	11	0	11	1.8	0	5	0.3
TEAM	10	3	0	5		-1.7	0	0	-0.											
Total	10	374	1872	251	1621	4.3	20	63	162											
Opponents	10	316	1132	296	836	2.6	7	37	83.	.6										
Passing	gp	eff		np-att-in		ct	yds	td	lg	avg/g		gp	effi		np-att-int	pct	yds		lg	avg/g
Bryce Young	10	180.1		2-327-3			025	33	94	302.5		19	177.1		5-349-3	70.2	3181		94	
Paul Tyson	10	150.6		0-15-0	66.		150	0	39	15.0		11	150.6		0-15-0	66.7	150		39	
Jalen Milroe	4	139.2		3-7-0	42		41	1	24	10.2		4	139.2		3-7-0	42.9	41		24	
Braxton Barker	1	184.0		1-1-0	100		10	0	10	10.0		1	184.0	0	1-1-0	100.0	10) ()	10	10.0
Total	10	178.0		6-350-3			226	34	94	322.6										
Opponents	10	126.6	5 193	3-307-12	2 62	.9 2	067	14	70	206.7										
Receiving	gp	no.	yds	avg	td	lg	avg	/g				gp	no.	yds		td	lg	avg/g		
John Metchie	10	67	722	10.8	6	46	72					36	126	1661		12	78	46.1		
J. Williams	10	51	1028	20.2	10	94	102					10	51	1028		10	94	102.8		
Slade Bolden	10	23	224	9.7	1	29	22	.4				37	49	528	10.8	2	30	14.3		
B. Robinson Jr.	9	23	205	8.9	2	51	22					61	40	355	8.9	2	51	5.8		
Cameron Latu	10	15	214	14.3	6	27	21	.4				35	15	214	14.3	6	27	6.1		
Traeshon Holden	10	13	190	14.6	1	29	19	.0				15	13	190	14.6	1	29	12.7		
J. Billingsley	10	12	191	15.9	3	33	19	.1				31	32	494	15.4	6	34	15.9		
JoJo Earle	10	12	148	12.3	0	39	14	.8				10	12	148	12.3	0	39	14.8		
Jase McClellan	5	10	97	9.7	3	21	19	.4				18	11	98	8.9	3	21	5.4		
Javon Baker	7	7	101	14.4	1	35	14	.4				16	9	116	12.9	1	35	7.2		
R. Williams	10	5	57	11.4	1	24	5	.7				18	5	57	11.4	1	24	3.2		
Agiye Hall	5	2	20	10.0	0	10	4	.0				5	2	20	10.0	0	10	4.0		
T. Jones-Bell	4	2	16	8.0	0	8		.0				7	3	14		0	8	2.0		
Ja'Corey Brooks	10	1	9	9.0	0	9		.9				10	1	ç		0	9	0.9		
Robbie Ouzts	10	1	8	8.0	0	8		.8				10	1	Ę		0	8	0.8		
Trey Sanders	8	1	3	3.0	Ũ	3		.4				12	2	1		0	3	0.1		
Christian Leary	3	1	-7	-7.0	0	0	-2					3	1	-7		0	0	-2.3		
Total	10	246	3226	13.1	34		322	6				Ũ	•	'	7.0	Ŭ	Ŭ	2.0		
Opponents	10	193	2067	10.7	14		206													
Total Offense	~	plays	rush	pass	total	avç	n/a				~	nl	ays i	rush	pass	total	avg/g	,		
Bryce Young	<u>g</u> 10	378	25	3025	3050						<u>g</u> 19		ays 109	2	3181	3183	167.5			
B. Robinson Jr.	9	164	823	3025 0	823						61			184	0	2184	35.8			
		48	284	0	284						18						35.c 19.7			
R. Williams	10			-							12			355	0	355				
Trey Sanders	8	39	195	0	195									329	0	329	27.4			
Jase McClellan	5	40	191	0	191		3.2				18			436	0	436	24.2			
Paul Tyson	10	15	0	150	150		5.0				11		15	0	150	150	13.6			
Jalen Milroe	4	22	57	41	98		1.5				4		22	57	41	98	24.5			
Christian Leary	3	3	22	0	22		7.3				3		3	22	0	22	7.3			
Demouy Kennedy	10	7	16	0	16		1.6				14		7	16	0	16	1.1			
Braxton Barker	1	1	0	10	10		0.0				1		1	0	10	10	10.0			
John Metchie	10	1	8	0	8).8				36		1	8	0	8	0.2			
J. Williams	10	2	5	0	5).5				10		2	5	0	5	0.5	5		
TEAM	10	3	-5	0	-5).5													
Total	10	724	1621	3226	4847															
Opponents	10	623	836	2067	2903	290).3													

FOOTBALL

CAREER

SEASON/CAREER STATISTICS (SCORING/RETURNS/TURNOVERS)

SEASON

		0																	
				PAT										PA	٨T				
Scoring	td	fg	kick	rush	rcv	pass	dxp	saf	pts		td	fg	kick	rus	h rcv	pass	dxp	saf	pts
B. Robinson Jr.	16	-	-	-	-	-	-	-	96	3	31	-	-	-	-	-	-	-	186
Will Reichard	-	10-13	57-58	-	-	-	-	-	87		-	28-34	162-164	-	-	-	-	-	246
J. Williams	12	-	-	-	1	-	-	-	74	1	2	-	-	-	1	-	-	-	74
Cameron Latu	6	-	-	-	-	-	-	-	36		6	-	-	-	-	-	-	-	36
John Metchie	6	-	-	-	-	-	-	-	36	1	2	-	-	-	-	-		-	72
Jase McClellan	5	-	-	-	-	-	-	-	30		7	-	-	-	-	-	-	-	42
J. Billingsley	3	-	-	-	-	-	-	-	18		6	-	-	-	-	-			36
Trey Sanders	2	-	-	-	-	-	-	-	12		2	-	-	-	-	-	-	-	12
R. Williams	2	-	-	-	-	-	-	-	12		3	-	-	-	-	-	-	-	18
Bryce Young	2	-	-	-	-	1-1	-	-	12		2	-	-	-	-	1-1	-	-	12
King Mwikuta	1	-	-	-	-			-	6		1	-	-	-	-	-	-	-	6
Jordan Battle	1	-	_	_	-	-	-	-	6		2	_	_	-	_	_	-	-	12
Slade Bolden	1	-	-	-	_	-	_	-	6		2	-	-	-	_	-		-	12
Javon Baker	1	-		-	-	-	-	-	6		1	-	-		-	-	-	-	6
Traeshon Holden	1	-	-	-	-	-	-	-	6		1	-	-	-	-	-	-	-	6
	-	- 1-1	-		-	-	-	-	3		-	- 1-1	-	-	-	-	-	-	3
Jack Martin Total		11-14	57-58	-	- 1		-	-	446		-	1-1	-	-	-	-	-	-	5
		10-10	20-21	- 0-1			-		182										
Opponents	22	10-10	20-21	0-1	-	-	-	-	102										
Dunt Dotumo		مامد		ما امة						_		vale	-	4 al	le.				
Punt Returns JoJo Earle	<u>no</u> 14			td lg 0 29						<u>n</u>	0. 4	yds 95	avg	td 0	lg 29				
											6		6.8 9.2						
Slade Bolden	9											147		0	25				
Christian Leary	1			0 0							1	2	2.0	0	0				
Ja'Corey Brooks	1			0 0							1	19	19.0	0	0				
Chris Braswell	1			0 0							1	11	11.0	0	0				
Jase McClellan	(1 33							0	33	0.0	1	33				
King Mwikuta	(1 0							0	0	0.0	1	0				
Jaylen Moody	(0 20							0	20	0.0	0	20				
Total	26			2 33															
Opponents	8	3 47	7 5.9	0 18															
Kiek Deturne		vele		tel la						_	~	ude	01/2	1 4	la				
Kick Returns J. Williams	no ç			td lg 2 100						n	<u>0.</u> 9	yds 337	avg 37.4	<u>td</u> 2	<u>lg</u> 100				
Slade Bolden	5		7 13.4	0 24							5	67	13.4	0	24				
Cameron Latu	2			0 7							3 6	106	2.3	0	7				
J. Billingsley	17			0 17 2 100							0	106	17.7	0	27				
Total																			
Opponents	19	3 3 10	6 16.6	1 96															
Interceptions	no	. yds	e ava	td Ig	1					n	^	yds	91/0	td	la				
J. Armour-Davis	3		s avg I 17.0	td lg 0 47							3	<u>yus</u> 51	avg 17.0	0	lg 47				
D. Hellams	2			•							2	6	3.0	•					
												114	3.0 28.5	0	6 45				
Jordan Battle K. McKinstry	4										4 1		28.5	2					
				0 0								0		0	0				
Malachi Moore	1			0 0							4	41	10.2	0	42				
Marcus Banks				0 0							1	0	0.0	0	0				
Jaylen Moody	1			0 13							1	13	13.0	0	13				
Josh Jobe	1			0 6							2	6	3.0	0	6				
Total	12		12.0	1 47															
Opponents	3	3 17	7 5.7	0 13															
Fumble Returns	no	. yds	s avg	td Ig	I					n	0.	yds	avg	td	lg				
Total	(0 0							<u>.</u>	,40	~'9		<u>.</u>				
Opponents	1		4.0	0 4															
oppononto				с т															

SEASON/CAREER STATISTICS (ALL-PURPOSE/KICKING)

All Purpose a neb rov pr fr total arring J. Williams 10 5 1028 0 337 0 107 1370 107 5 1028 0 337 0 1370 1370 10 5 1028 0 0 1370 1370 10 5 1028 0 0 1370 1370 10 5 1028 0 0 1370 1370 36 18 166 0 107 1373 204 Side Bolden 10 0 244 98 57 0 0 0 442 243 10 0 148 95 0 0 243 243 10 17 0 221 13 0 17 233 244 0 106 0 0 243 243 243 10 17 2347 243 243 10 17 2347 2				SEA	SON							CAREE	ર				
J. Willams 10 5 1028 0 337 0 1370 1370 1370 10 5 1028 0 337 0 1370 1370 B Robinson, 10 0 224 98 67 338 39 31 1528 147 66 0 2705 44.3 Jake McCellan 10 0 224 98 67 0 0 341 34.1 18 355 57 0 0 0 423 24.3 Jake McCellan 5 191 97 33 0 0 212 22.1 35 0 214 0 0 0 443 98 3 0 0 243 24.3 17 3 444 0 10 0 0 221 63 17 3 444 0 10 0 0 127 13.3 16 114 14 32 36 0	All Purpose	q	rush	rcv	pr	kr	ir	total	avq/q	a	rush	rcv	pr	kr	ir	total	ava/a
John Metchie 10 8 722 9 0 730 730 736 88 8 166 0 0 166 46.4 R.Williams 10 0 224 98 67 0 331 33 1 523 147 67 0 753 224 Jase McClellan 5 191 97 33 0 0 321 64.2 18 436 98 30 0 0 443 233 Cameron Latu 10 0 214 0 7 0 221 22.1 35 0 106 0 597 13.3 Tresshon Holden 10 19 0 10 17 0 242 24.8 12 32.9 1 0 106 0 106 0 106 0 106 0 106 0 106 107 12.83 106 0 0 106																	137.0
Slade Bolden 10 0 224 98 67 0 389 88.9 37 11 528 147 67 0 753 20.4 R. William 10 244 57 0 0 341 34.1 18 355 57 0 0 442 24.3 Jack Grafen 10 0 148 95 0 0 243 24.3 10 0 144 97 0 221 6.3 1 -3 494 0 106 0 971 347 28.9 J. Bilingsley 10 0 191 0 7 0 22 1.0 17 0 24.3 24.3 10 0 10 147 147 24.9 10 17 0 24.16 3.3 3.1 -3 494 10 0 10 18.9 10 17 147 24.7 10 16 0 116 12.2 14.7 14.7 14.7 16 17 14.1 12.2 10		9	823	205	0	0	0	1028	114.2	61	2184	355	0	166	0	2705	44.3
P. Williams 10 284 57 0 0 0 341 341 18 355 57 0 0 0 412 22.9 Jake McClaims 191 0 148 95 0 0 243 24.3 10 0 148 95 0 0 243 24.3 10 0 148 95 0 0 243 24.3 10 0 148 95 0 0 22.1 35 0 148 95 0 0 22.1 6.3 3 0 10 17 0 22.6 13 .3 344 0 10 6.7 13.3 Tresshon Hold 10 0 0 190 0 0 101 14.4 16 0 10 11.4 14.2 4.6 57 0 0 0 11.4 14.3 14.3 14.6 0 0 0 0 11.4 14.3 14.3 16.0 0 0 0 11.4 14.3 16.0	John Metchie	10	8	722	0	0	0	730	73.0	36	8	1661	0	0	0	1669	46.4
Jase McClellan 5 191 97 33 0 0 321 642 18 436 436 95 0 0 243 243 Joho Earle 10 0 148 95 0 0 243 243 J. Billingsley 10 0 17 0 221 22.1 35 0 214 0 7 0 221 23.1 35 0 148 95 0 0 23.2 43.3 1.0 117 0 217 22.0 8 10.0 10 0 10.0 10.0 116 0 0 0 0 114 116 0 0 0 114 114 32 114 33 33 33 0 0 0 114 114 33 33 33 35 10 0 114 114 33 33 33 10 0 114 114	Slade Bolden	10	0	224	98	67	0	389	38.9	37	11	528	147	67	0	753	20.4
Job Garle 10 0 148 95 0 0 243 243 10 0 214 95 0 0 224 243 Cameron Latu 10 0 214 0 7 0 221 221 35 0 214 0 7 0 221 63 Jallingsley 10 0 214 0 17 0 208 208 31 -3 494 0 106 69 99 Treysbandloke 10 0 0 0 109 0 0 109 0 0 116 0 0 116 7 0 116 7 0 117 0 127 142 4 57 0 0 0 116 7 12 4 57 0 0 0 116 7 12 4 57 0 0 0 114 13 33 33 30 0 0 0 14 14 14 14 14 <th< td=""><td>R. Williams</td><td>10</td><td>284</td><td>57</td><td>0</td><td>0</td><td>0</td><td>341</td><td>34.1</td><td>18</td><td>355</td><td>57</td><td>0</td><td>0</td><td>0</td><td>412</td><td>22.9</td></th<>	R. Williams	10	284	57	0	0	0	341	34.1	18	355	57	0	0	0	412	22.9
Cameron Latu 10 0 214 0 7 0 221 221 25 0 214 0 7 0 221 63 J. Billingsley 10 0 191 0 17 0 208 20.8 31 -3 494 0 176 0 221 63 Trey Sanders 8 195 3 0 0 190 10 0 0 101 0 0 101 17 0 242 16 0 0 0 116 0 0 0 116 0 0 0 116 0 0 0 116 17 0 0 0 114 114 12 24 57 0 0 0 114 114 12 24 57 0 0 0 15 15 17 12 4 57 0 0 0 15 15 17 13 33 33 33 35 0 0 0 0 15	Jase McClellan	5	191	97	33	0	0	321	64.2	18	436	98	33	0	0	567	31.5
J. Billingsley 10 0 11 0 17 0 208 31 -3 494 0 106 0 57 193 Trey Sandors 8 195 3 0 0 198 248 12 329 1 0 17 0 347 289 Treshon Holden 10 0 101 0 0 101 144 16 0 116 0 0 116 72 20 0 0 116 72 20 0 0 116 72 20 0 0 116 17 0 116 17 0 0 0 117 140 17 0 0 0 117 140 141 112 144 16 0 0 0 114 114 32 33 33 33 33 33 33 33 33 33 33 33 33 33 33 33 33 33 33 33 33 10 0 0 <td>JoJo Earle</td> <td>10</td> <td>0</td> <td>148</td> <td>95</td> <td>-</td> <td>0</td> <td>243</td> <td></td> <td></td> <td>0</td> <td></td> <td>95</td> <td>-</td> <td>0</td> <td></td> <td></td>	JoJo Earle	10	0	148	95	-	0	243			0		95	-	0		
Trey Sanders 8 195 3 0 0 198 24.8 12 329 1 0 17 0 347 28.9 Traeshon Holden 10 0 190 0 0 190 190 15 0 190 0 0 190 12.7 Javon Bakte 10 0 0 0 57 14.2 4 57 0 0 0 114 114 13 32 33 33 50 0 0 0 57 14.2 4 57 0 0 0 57 14.2 4 57 0 0 0 57 14.2 3 50 0 0 0 57 14.2 3 33 37 50 0 0 0 13 33 37 32 20 0 0 22.8 28 10 0 9 19 0 22.8 10 <td></td> <td>10</td> <td>0</td> <td>214</td> <td>0</td> <td></td> <td>0</td> <td></td> <td></td> <td></td> <td></td> <td></td> <td>0</td> <td>7</td> <td>0</td> <td>221</td> <td></td>		10	0	214	0		0						0	7	0	221	
Treshon Holden 10 0 101 0 0 101 0 0 190 0 0 190 12.7 Javon Baker 7 0 101 0 0 0 101 14.4 16 0 116 0 0 0 17.2 Jaten Miroe 4 57 0 0 0 51 5.7 27 0 0 0 114 32.3 JAmon-Davis 9 0 0 0 13 33 3.3 50 0 0 0 15 15.7 27 0 0 0 22.1 13 33 3.3 3.5 50 0 0 0 22.8 2.8 10 9 9 0 22.8 2.8 10 9 9 0 22.8 2.8 10 9 9 0 22.8 2.8 10 9 9 0 22.4 2.8 12.8 12.8 12.8 12.8 12.8 12.8 12.8 12.8 12.8 12		10	0	191	0	17	0	208		31	-3	494	0	106	0	597	
Javon Baker 7 0 101 0 0 101 14.4 16 0 116 0 0 0 116 7.2 Jordan Battle 10 0 0 0 69 6.9 36 0 0 0 114 114 13.2 Jahen Miroe 4 57 0 0 0 57 14.2 4 57 0 0 0 57 14.2 JAmour-Davis 9 0 0 0 51 51 1.5 27 0 0 0 51 51 1.9 Jayren Moody 10 0 20 0 1 33 33 50 0 0 28 2.8 Bryce Young 10 25 0 0 0 20 0 0 20 0 0 20 10 0 20 0 0 20 20 0 0 20 20 0 0 20 20 0 0 20 20 20<		-	195		0	0	0				329	-	0	17	0		
Jordan Battle 10 0 0 0 69 69 69 69 69 69 69 69 69 0 0 0 114 114 32 Jalen Miroe 4 57 0 0 0 151 157 27 0 0 0 51 151 157 27 0 0 0 51 151 157 27 0 0 0 51 151 157 27 0 0 0 51 151 157 27 0 0 0 28 28 10 0 9 9 0 0 28 28 10 0 9 9 0 0 28 28 10 0 9 9 0 0 28 28 10 0 117 17 33 33 0 0 0 10 10 11 11 10 0 0 10 11 11 10 10 11 11 10 0 11		10			0	0		190					0	0	0		
Jalen Mirce 4 57 0 0 0 57 14.2 4 57 0 0 0 57 14.2 J. Armour-Davis 9 0 0 0 51 51 57 27 0 0 0 51 51 15 Jaylen Mody 10 0 0 0 0 13 33 3.3 50 0 0 0 51 51 15 Jaylen Mody 10 0 20 0 0 22 0 0 22 2.5 19 2 0 0 0 2 0 17 57 3 322 -7 2 0 0 16 16 14 16 0 0 0 14 2.0 0 17 57 3 22 -7 2 0 17 57 3 22 -7 2 0 0 16 14 16 0 0 16 13 10 14 2.0 17 17 <	Javon Baker	7	0	101	0	0	0	101			0	116	0	0			
J. Armour-Davis 9 0 0 0 51 51 57 27 0 0 0 51 51 19 Jaylen Moody 10 0 0 20 0 13 33 33 350 0 0 0 0 18 33 33 350 0 0 0 13 33 33 350 0 0 0 22 0 10 0 22 0 0 0 22 23 19 0 0 22 24 10 0 9 19 0 0 22 24 10 10 0 10 22 10 10 22 10 10 22 10 10 10 11 10 10 10 11 11 11 10 0 0 11 11 11 11 10 10 11 11 11 11 11 11 11 11 11 11 11 11 11 11 11 11 <td>Jordan Battle</td> <td>10</td> <td></td> <td>0</td> <td>0</td> <td>0</td> <td>69</td> <td></td> <td></td> <td></td> <td></td> <td>0</td> <td>0</td> <td>0</td> <td>114</td> <td></td> <td></td>	Jordan Battle	10		0	0	0	69					0	0	0	114		
Jaylen Moody1000200133333335000200133307Ja Corey Brooks10091900282.810091900282.8Ja Corey Brooks100919000282.810091900282.8Agree Young10250000204.0502000220.1Agree Young10250000224.1502000224.1Colspan="6">Colspan="6">Colspan="6">Colspan="6">Colspan="6">Colspan="6">Colspan="6">Colspan="6">Colspan="6">Colspan="6">Colspan="6">Colspan="6">Colspan="6">Colspan="6">Colspan="6">Colspan="6">Colspan="6">Colspan="6">Colspan="6">Colspan="6">Colspan="6">Colspan="6">Colspan="6">Colspan="6">Colspan="6">Colspan="6">Colspan="6">Colspan="6">Colspan="6">Colspan="6">Colspan="6">Colspan="6">Colspan="6">Colspan="6">Colspan="6">Colspan="6">Colspan="6">Colspan="6">Colspan="6">Colspan="6">Colspan="6">Colspan="6">Colspan="6">Colspan="6">Colspan="6">Colspan="6">Colspan="6">Colspan="6">Colspan="6">Colspan="6">Colspan="6">Colspan="6">Colspan="6">Colspan="6">Colspan="6">Colspan="6">Colspan="6">Colspan="6">Colspan="6">Colspan="6">Colspan="6">Colspan="6">Colspan="6">Colspan="6">Colspan="6">Colspan="6">Colspan="6">Colspan="6">Colspan="6">Colspan="6">Colspan="6">Colspan="6">Colspan="6">Colspan="6">Colspan="6">Colspan="6">Colspan="6">Colspan="6"Colspan="6"Colspan=		4	57	0	0	0	0	57			57	0	0	0	0	57	
JaiCorey Brooks 10 0 9 19 0 0 28 2.8 10 0 9 19 0 0 28 2.8 Bryce Young 10 25 0 0 0 25 2.5 19 2 0 0 0 28 2.8 Bryce Young 10 25 0 0 0 25 2.5 19 2 0 0 0 2 0.1 Adjve Hall 5 0 20 0 0 0 20 0 0 0 20 0 0 20 0 0 20 0 0 20 0 0 20 0 0 0 0 10 11 11 10 0 0 11 11 11 10 0 11 11 11 11 10 0 11 11 11 11 10 0 11 11 11 11 10 11 11 11 11 11 10 <th< td=""><td></td><td></td><td></td><td></td><td>-</td><td>0</td><td></td><td></td><td></td><td></td><td>0</td><td>0</td><td>-</td><td>0</td><td></td><td></td><td></td></th<>					-	0					0	0	-	0			
Bryce Young 10 25 0 0 0 25 2.5 19 2 0 0 0 2 0.1 Agiye Hall 5 0 20 0 0 22 4.0 5 0 20 0 0 2 0.1 Christian Leary 3 22 -7 2 0 0 16 16 14 16 0 0 17 5.7 Demouy Kenned 10 16 0 0 16 1.6 14 16 0 0 16 1.1 1.1 10 0 0 11 1.1 10 0 0 11 1.1 1 0 0 11 1.1 1 10 0 0 11 1.1 1 10 0 11 11 11 10 0 11 11 11 10 0 0 8 0 0 0 8 0 0 0 11 11 11 10 11 11 11											-			-			
Agive Hall 5 0 20 0 0 20 4.0 5 0 20 0 0 20 4.0 Christian Leary 3 22 -7 2 0 0 17 5.7 3 22 -7 2 0 0 17 5.7 Demouy Kened 10 16 0 0 0 16 14 16 0 0 16 1.1 T. Jones-Bell 4 0 16 0 0 11 1.1 10 0 11 0 0 11 1.1 10 0 11 0 0 11 1.1 Robbie Ouzts 10 0 0 0 8 0.8 10 0 8 0.8 0 0 0 8 0.8 D. Helams 10 0 0 0 0 0 0 0 0 0 0 0 0 0 0 0 0 0 0 0 1 1 1 <td></td> <td></td> <td></td> <td></td> <td>19</td> <td></td> <td>0</td> <td></td>					19		0										
Christian Leary 3 22 -7 2 0 0 17 5.7 3 22 -7 2 0 0 17 5.7 Demouy Kenned 10 16 0 0 0 16 1.6 14 16 0 0 0 16 1.1 T. Jones-Bell 4 0 16 0 0 16 4.0 7 0 14 0 0 0 16 1.1 T. Jones-Bell 4 0 0 0 11 0 0 11 0 0 11 0 0 11 0 0 11 1.1 Robie Ouzts 10 0 0 0 0 8 0.8 0 0 11 1.1 1.1 Robie Ouzts 10 0 0 0 0 -7 -7 48 0 0 0 6 0.2 Josh Jobe 9 0 0 0 -7 -7 28 0 0 14<		10			0	0							-				
Demouy Kenned 10 16 0 0 0 16 1.6 14 16 0 0 0 16 1.1 T. Jones-Bell 4 0 16 0 0 16 4.0 7 0 14 0 0 0 14 2.0 Chris Braswell 10 0 0 11 0 0 11 0 0 11 1.1 Robbie Ouzts 10 0 8 0 0 8 0.8 10 0 8 0 0 11 1.1 Robbie Ouzts 10 0 0 0 6 6 0.7 48 0 0 0 6 6 0.2 Josh Jobe 9 0 0 0 -1 -1 -0.1 21 0 0 0 4 4 1 1 1 1 1 1 1 1 1		-															
T. Jones-Bell 4 0 16 0 0 16 4.0 7 0 14 0 0 0 14 2.0 Chris Braswell 10 0 0 11 0 0 11 1.1 10 0 0 11 0.1 10 0 11 0.0 11 1.1 Robbie Ouzts 10 0 8 0.8 10 0 8 0.0 0 8 0.8 10 0 8 0.0 0 8 0.8 10 0 8 0 0 0 0 0 0 0 0 0 0 0 0 0 0 0 0 0 0 0 0 0 0 0 0 0 0 0 0 0 0 0 0 0 0 0 0 0 0 0 0 0 0 0 0 0 0 0 0 0 0 0 0 0 0 <th< td=""><td></td><td></td><td></td><td></td><td></td><td></td><td></td><td></td><td></td><td></td><td></td><td>-7</td><td>_</td><td>-</td><td>-</td><td></td><td></td></th<>												-7	_	-	-		
Chris Braswell 10 0 11 0 0 11 1.1 10 0 0 11 0 0 11 1.1 Robbie Ouzts 10 0 8 0 0 8 0.8 10 0 8 0 0 8 0.8 D. Hellams 10 0 0 0 6 6 0.6 36 0 0 0 6 6 0.2 Josh Jobe 9 0 0 0 0 -1 -1 -0.1 21 0 0 0 41 41 2.0 TEAM 10 1621 3226 278 428 144 5697 569.7 Opponents 10 836 2067 47 316 17 3283 328.3 328.3 Field Goals att good long blkd att good long blkd Will Reichard 13 10 51 0 29 1128 38.9 48 0 29					-								-	-			
Robbie Ouzits 10 0 8 0 0 8 0.8 10 0 8 0 0 0 8 0.8 D. Hellams 10 0 0 0 0 6 6 0.6 36 0 0 0 6 6 0.7 48 0 0 0 6 6 0.1 Malachi Moore 10 0 0 0 0 -1 -1 -0.1 21 0 0 0 6 6 0.1 Malachi Moore 10 10 10 22 27.8 42.8 144 569.7 569.7 Opponents 10 86 20.67 47 316 17 3283 328.3 Field Goals att good long blkd att good long blkd Jack Martin 1 1 29 0 1 1 29 0 Jack Martin 1 0 0.0 0 1 1 29 1128					-	-					-		-	-	-		
D. Hellams 10 0 0 0 6 6 0.6 36 0 0 0 6 6 0.2 Josh Jobe 9 0 0 0 0 6 6 0.7 48 0 0 0 6 6 0.1 Malachi Moore 10 0 0 0 -1 -1 -0.1 21 0 0 0 6 6 0.1 TEAM 10 -5 0 0 0 -5 -0.5 0 0 0 -5 -0.5 Total 10 1621 322.6 27.8 42.8 144 5697 569.7 0.0 0 0 41 41 2.0 TeAM 1 10 51 0 34 28 52 0 0 34 28 52 0 34 36 20 36 0 36 36 0 36 36 0 36 36 0 37 33 38 38 <t< td=""><td></td><td></td><td></td><td></td><td></td><td></td><td></td><td></td><td></td><td></td><td></td><td></td><td></td><td></td><td></td><td></td><td></td></t<>																	
Josh Jobe 9 0 0 0 6 6 0.7 48 0 0 0 6 6 0.1 Malachi Moore 10 0 0 0 -1 -1 -0.1 21 0 0 0 41 41 2.0 TEAM 10 -5 0 0 0 -5 -0.5 -7 -7 10 0 0 41 41 2.0 TeAM 10 1621 3226 278 428 144 5697 569.7 Opponents 10 836 2067 47 316 17 3283 328.3 Field Goals att good long blkd Mill Reichard 13 10 51 0 34 28 52 0 Jack Martin 1 29 0 1 1 29 0 1 1 29 0 Punting no. yds avg lg blk 0 29 1128 38.9					-								-	-			
Malachi Moore 10 0 0 0 -1 -1 -0.1 21 0 0 0 41 41 2.0 TEAM 10 -5 0 0 0 -5 -0.5 7 7 7 7 7 7 7 7 7 7 7 7 7 7 7 7 7 7 7 7 7 7 7 7 7 7 7 7 7 7 7 7 7 7 7 7 7 7 7 7 7 7 7 7 7 7 7 7 7 7 7 7 7 7 7 7 7 7 7 7 7 7 7 7 7 7 7 7 7 7 7 7 7 7 7 7 7 7 7 7 7 7 7 7 7 7 7 7 7 7 7 7 7				-	-	-					-	-	-	-		-	
TEAM 10 -5 0 0 0 -5 -0.5 Total 10 1621 3226 278 428 144 5697 569.7 Opponents 10 836 2067 47 316 17 3283 328.3 Field Goals att good long blkd att good long blkd Will Reichard 13 10 51 0 34 28 52 0 Jack Martin 1 1.29 0 1 1.29 0 Total 14 11 51 0 0.0 1 1.29 0 Punting no. yds avg lg blk no. yds avg lg blk James Burnip 29 1128 38.9 48 0 29 1128 38.9 48 0 TeAM 1 0 0.0 0 1 1 0 0 3 Kickoffs no. yds avg <td></td> <td>-</td> <td>-</td> <td></td> <td>-</td> <td>-</td> <td>-</td> <td>-</td> <td></td> <td></td> <td>-</td> <td>-</td> <td>-</td> <td>-</td> <td></td> <td></td> <td></td>		-	-		-	-	-	-			-	-	-	-			
Total 10 1621 3226 278 428 144 5697 569.7 Opponents 10 836 2067 47 316 17 3283 328.3 Field Goals att good long blkd att good long blkd Will Reichard 13 10 51 0 34 28 52 0 Jack Martin 1 1 29 0 1 1 29 0 Total 14 11 51 0 34 28 52 0 Jack Martin 1 1.99 0 1 1.29 0 Punting no. yds avg lg blk 0 James Burnip 29 1128 38.9 48 0 29 1128 38.9 48 0 TeAM 1 0 0.0 1 1 29 11.8 29			-	•	-	-				21	0	0	0	0	41	41	2.0
Opponents 10 836 2067 47 316 17 3283 328.3 Field Goals att good long blkd att good long blkd Will Reichard 13 10 51 0 34 28 52 0 Jack Martin 1 1 29 0 1 1 29 0 Total 14 11 51 0 34 28 szg< 0 Opponents 10 10 50 0 0 7 7 88.9 88.0 29 1128 38.9 48 0 James Burnip 29 1128 38.9 48 0 29 1128 38.9 48 0 TEAM 1 0 0.0 0 1 7 38 9 48 0 Opponents 58 2399 41.4 60 3 173 9780				-		-											
Field Goals att good long blkd Will Reichard 13 10 51 0 34 28 52 0 Jack Martin 1 1 29 0 1 1 29 0 Total 14 11 51 0 0 1 1 29 0 Punting no. yds avg lg blk 0 0 0 James Burnip 29 1128 38.9 48 0 29 1128 38.9 48 0 TEAM 1 0 0.0 0 1 1 0 1 0 1 1 29 1128 38.9 48 0 TEAM 1 0 0.0 0 1 1 0 0 1 1 1 1 1 1 1 1 1 1 1 1 1 1 1 1 1 1 1 1 1 1 <th1< th=""> 1 1</th1<>																	
Will Reichard 13 10 51 0 34 28 52 0 Jack Martin 1 1 29 0 1 1 29 0 Total 14 11 51 0 0 1 1 29 0 Punting 10 10 50 0 0 vds avg lg blk James Burnip 29 1128 38.9 48 0 29 1128 38.9 48 0 TEAM 1 0 0.0 0 1 1 0 0 1 1 10 0 10 10 10 10 10 10 10 10 10 10 10 10 10 10 11 128 38.9 48 0 TEAM 1 0 0.0 0 1 128 37.6 48 1 0 10 34 128 37.6 3 173 9780 56.5 73 6 34 34	Opponents	10	836	2067	47	316	17	3283	328.3								
Jack Martin 1 1 29 0 Total 14 11 51 0 Opponents 10 10 50 0 Punting no. yds avg lg blk James Burnip 29 1128 38.9 48 0 TEAM 1 0 0.0 0 1 Total 30 1128 37.6 48 1 Opponents 58 2399 41.4 60 3 Kickoffs no. yds avg tb ob Will Reichard 75 4335 57.8 37 3 173 9780 56.5 73 6 Jack Martin 5 297 59.4 3 1 5 297 59.4 3 1 Total 80 4632 57.9 40 4 5 297 59.4 3 1																	
Total 14 11 51 0 Opponents 10 10 50 0 Punting no. yds avg lg blk James Burnip 29 1128 38.9 48 0 29 1128 38.9 48 0 TEAM 1 0 0.0 0 1 0 0.0 1 Total 30 1128 37.6 48 1 0 0.0 1 Opponents 58 2399 41.4 60 3 173 9780 56.5 73 6 Kickoffs no. yds avg tb ob no. yds avg tb ob Will Reichard 75 4335 57.8 37 3 173 9780 56.5 73 6 Jack Martin 5 297 59.4 3 1 5 297 59.4 3 1 Total 80 4632 57.9 40 4 4 4 </td <td></td> <td></td> <td>1</td> <td></td>			1														
Opponents 10 10 50 0 Punting no. yds avg lg blk James Burnip 29 1128 38.9 48 0 29 1128 38.9 48 0 TEAM 1 0 0.0 0 1 0 0.0 48 1 Total 30 1128 37.6 48 1 0 9 46 0 3 Kickoffs no. yds avg tb ob No. yds avg tb ob Will Reichard 75 4335 57.8 37 3 173 9780 56.5 73 6 Jack Martin 5 297 59.4 3 1 5 297 59.4 3 1 Total 80 4632 57.9 40 4 4 4 4 4 4 4 4 4 4 </td <td></td> <td></td> <td></td> <td></td> <td></td> <td></td> <td></td> <td></td> <td></td> <td>1</td> <td>1</td> <td>29</td> <td>0</td> <td></td> <td></td> <td></td> <td></td>										1	1	29	0				
Punting no. yds avg lg blk James Burnip 29 1128 38.9 48 0 TEAM 1 0 0.0 0 1 Total 30 1128 37.6 48 1 Opponents 58 2399 41.4 60 3 Kickoffs no. yds avg tb ob Will Reichard 75 4335 57.8 37 3 173 9780 56.5 73 6 Jack Martin 5 297 59.4 3 1 5 297 59.4 3 1																	
James Burnip 29 1128 38.9 48 0 TEAM 1 0 0.0 0 1 Total 30 1128 37.6 48 1 Opponents 58 2399 41.4 60 3 Kickoffs no. yds avg tb ob Will Reichard 75 4335 57.8 37 3 173 9780 56.5 73 6 Jack Martin 5 297 59.4 3 1 5 297 59.4 3 1 Total 80 4632 57.9 40 4 5 297 59.4 3 1	Opponents		1	0 10	05	0 ()										
James Burnip 29 1128 38.9 48 0 TEAM 1 0 0.0 0 1 Total 30 1128 37.6 48 1 Opponents 58 2399 41.4 60 3 Kickoffs no. yds avg tb ob Will Reichard 75 4335 57.8 37 3 173 9780 56.5 73 6 Jack Martin 5 297 59.4 3 1 5 297 59.4 3 1 Total 80 4632 57.9 40 4 5 297 59.4 3 1	Punting				no.	yds a	vg lg	blk		no.	yds	avg lg	blk				
TEAM 1 0 0.0 0 1 Total 30 1128 37.6 48 1 Opponents 58 2399 41.4 60 3 Kickoffs no. yds avg tb ob Will Reichard 75 4335 57.8 37 3 173 9780 56.5 73 6 Jack Martin 5 297 59.4 3 1 5 297 59.4 3 1 Total 80 4632 57.9 40 4 4 4 4					29 1	128 38	.9 48			29		38.9 48	0				
Opponents 58 2399 41.4 60 3 Kickoffs no. yds avg tb ob Will Reichard 75 4335 57.8 37 3 173 9780 56.5 73 6 56.5 73 6 Jack Martin 5 297 59.4 3 1 5 297 59.4 3 1 5 297 59.4 3 1 Total 80 4632 57.9 40 4 4					1	0 0	.0 0) 1									
Kickoffs no. yds avg tb ob Will Reichard 75 4335 57.8 37 3 173 9780 56.5 73 6 Jack Martin 5 297 59.4 3 1 5 297 59.4 3 1 Total 80 4632 57.9 40 4 4 4	Total				30 1	128 37	.6 48	1									
Will Reichard 75 4335 57.8 37 3 173 9780 56.5 73 6 Jack Martin 5 297 59.4 3 1 5 297 59.4 3 1 Total 80 4632 57.9 40 4 4	Opponents				58 2	399 41	.4 60	3									
Will Reichard 75 4335 57.8 37 3 173 9780 56.5 73 6 Jack Martin 5 297 59.4 3 1 5 297 59.4 3 1 Total 80 4632 57.9 40 4 4	Kickoffs		no.	yds a	vg tb	ob				no.	yds	avg tb	ob				
Jack Martin 5 297 59.4 3 1 Total 80 4632 57.9 40 4	Will Reichard		75 4	4335 57	7.8 37	3				173							
Total 80 4632 57.9 40 4						1											
	Opponents					2											

SEASON/CAREER STATISTICS (DEFENSIVE)

		SEASON						CAREER																
##	Defensive Leaders	gp	ua	а	total	tfl	sack	int p	obu	fr	ff	blk		gp	ua	а	total	tfl	sack	int p	obu	fr	ff	blk
10	Henry To'oTo'o	10	27	45	72	4.5	2.0		1		1			10	27	45	72	4.5	2.0		1		1	
31	W. Anderson Jr.	10	37	31		24.0	12.5		2					23	70	50	120	34.5	19.5		2		1	
9A	Jordan Battle	10	29	26	55	0.0		2	2					36	86	65	151	5.0	1.0	4	7	1		
8A	C. Harris	10	29	24	53	6.0	2.0		3		1			36	110	85	195	20.5	6.5	1	6	2	2	
2	D. Hellams	10	32	16	48	0.0		2	•		÷			36	70	44	114	2.0	1.5	2	3			
48	P. Mathis	10	11	25	36	6.5	5.5		÷	2	1	•		50	44	68	112	12.0	7.0		3	3	3	•
14	Brian Branch	10	21	13	34	3.5	0.5	•	5	•	•	•		22	40	21	61	4.0	0.5	2	12	;	•	
47	Byron Young	10	12	14	26	7.0	2.0		÷	•	•	•		36	29	49	78	15.0	4.0		1	1	•	•
5	J. Armour-Davis	9	19	7	26	1.0		3	4		•	•		27	19	11	30	1.0		3	6			
28	Josh Jobe	9	18 11	7 11	25 22	1.0		1	4	•	•	•		48	85	31	116	3.5	2.0	2	19	1	2	•
20	Drew Sanders	7	12		22	2.0 0.0	1.0	•	2 3	•	•	•		20 54	15 67	16 40	31 107	2.0 1.0	1.0	2	2 8	•	•	
3	Daniel Wright	10 10	8	9 10	18	4.0	3.0	•	3	•	•	•		54 10	67 8	40	107	4.0	3.0	Z	0	•	•	
15 50	Dallas Turner Tim Smith	10	6	10	16	3.5	0.5	•	1	•	•	•		20	0 14	16	30	4.0	3.0 1.5	•	1	2		
13	Malachi Moore	10	10	6	16	2.0	0.5	1		•	•	•		20	37	23	60	6.0	1.0	4	6	2	1	•
92	Justin Eboigbe	10	7	8	15	0.5	0.5		1	2	•	•		33	23	23	44	4.0	2.0	4	1	2		
41	Chris Braswell	10	7	6	13	1.0	0.0	•	1	2	•			10	7	6	13	1.0	2.0			2	•	1
42	Jaylen Moody	10	3	8	11	0.0	•	1	•	•	•			50	20	24	44	0.5	•	1	•	1	1	
94	DJ Dale	10	9	2	11	2.5	1.0		•	•	•	•		33	23	27	50	6.5	2.0		2	2		•
1A	K. McKinstry	10	1	8	9	0.0	1.0	1	1		•	•		10	1	8	9	0.0	2.0	1	1	-		
1F	LaBryan Ray	8	3	4	7	2.0	1.0	•	•	•	•	•		39	35	37	72	12.5	6.0	•	2	•	1	•
26	Marcus Banks	8	4	2	6	0.5	1.0	1			•			24	5	3	8	0.5	0.0	1	_			
35	Shane Lee	6	1	5	6	0.5	0.5							24	50	45	95	8.0	6.0	1		1	3	
90	S. Wynn Jr.	6	1	4	5	0.0								20	3	13	16	0.0						
37	Demouy Kennedy	10	1	4	5	0.0								14	1	4	5	0.0						
21	Jase McClellan	5	1	3	4	0.0								18	1	3	4	0.0						
4A	C. Allen	1	2	1	3	1.0	1.0				1			34	37	24	61	19.5	7.5			1	4	
40	K. Blackshire	7	2	1	3	0.0								7	2	1	3	0.0						
6A	Khyree Jackson	7	2		2	0.0								7	2		2	0.0						
1	J. Williams	10	1	1	2	0.0								10	1	1	2	0.0						
98	Jamil Burroughs	3	2		2	1.0	1.0							9	3	4	7	1.0	1.0					
1C	Kristian Story	8	1	1	2	0.0								8	1	1	2	0.0						
1B	JoJo Earle	10		1	1	0.0								10		1	1	0.0						
18	Slade Bolden	10	1		1	0.0			•					37	5	2	7	0.0					1	
93	J. Latham	2	1		1	0.0			•					3	1		1	0.0		•		•	•	•
27	DeVonta Smith	4	1	•	1	0.0					•	•		4	1	÷	1	0.0		•			•	
30	King Mwikuta	9	1		1	1.0			•			•		30	2	4	6	1.0				•	•	•
71	D. Dalcourt	9	1	•	1	0.0	•	•	•	•	•	•		24	1	•	1	0.0	•	•	•	•	•	•
23	R. Williams	10	1		1	0.0			•	•	•	•		18	1		1	0.0		•	•	•	•	•
11	Traeshon Holden	10	•	1	1	0.0	•	•	•	•	•			15	•	1	1	0.0	•	•	•	•	•	
12	Christian Leary	3	•			0.0	•	•	•	•	•	1		3 10	•	•		0.0	•	•	•		•	1
7	Ja'Corey Brooks Total	10 10	336	314	. 650	0.0 75	. 34	. 12	29	4	4	3		10		•		0.0		•	•		•	
	Opponents	10	377	426	803	66	24	3	29 16	4 5	4 9	1												
	Opponents	10	311	420	003	00	24	J	10	5	J													



SATURDAY, SEPTEMBER 4 • MERCEDES-BENZ STADIUM • ATLANTA, GA. ATTENDANCE: 71,829 • TV: ABC

ATLANTA – The top-ranked Alabama football team scored on its first five possessions en route to a 44-13 decision over No. 14/16 Miami in the 2021 Chick-fil-A Kickoff Game on Saturday afternoon in Mercedes-Benz Stadium. With the win, the Crimson Tide claimed victory in its 15th straight season opener under head coach Nick Saban.

On offense, quarterback Bryce Young went 27-of-38 for 344 yards and four touchdowns in his first start for Alabama. The four touchdown passes set a new Alabama record for passing scores by a Tide quarterback in his starting debut, passing the previous record of three set by Joe Namath and Mac Jones. Two of his touchdowns went to Cameron Latu, while John Metchie III and Jameson Williams accounted for one each. Williams finished the game with four catches for a team-high 126 yards. On the ground, Brian Robinson Jr. carried 12 times for 60 yards, while Trey Sanders added another 41 yards on eight carries, one of which went for a touchdown.

Defensively, Will Anderson Jr. led the way with nine tackles, including one sack. Christopher Allen forced a firsthalf fumble, which was recovered by Phidarian Mathis, while Malachi Moore and Jaylen Moody each grabbed interceptions in the contest as the Tide forced three turnovers on the day.

Placekicker Will Reichard extended his streak of made field goals to 18 with successful attempts from 38, 51 and 40 yards out. He also tacked on five made extra points in as many chances.

	1	2	3	4	Score	
Alabama	10	17	14	3	44	
Miami	0	3	10	0	13	

SCORING SUMMARY

1st	12:07	UA	John Metchie III 37 yard pass from Bryce Young (Will Reichard kick), 7-75 2:53	UA 7 - UM 0
	04:39	UA	Will Reichard 38 yard field goal, 11-55 5:05	UA 10 - UM 0
2nd	14:12	UA	Cameron Latu 9 yard pass from Bryce Young (Will Reichard kick), 10-80 3:32	UA 17 - UM 0
	11:33	UA	Will Reichard 51 yard field goal, 4-0 2:16	UA 20 - UM 0
	06:55	UA	Cameron Latu 25 yard pass from Bryce Young (Will Reichard kick), 7-74 2:30	UA 27 - UM 0
	00:00	UM	Andres Borregales 37 yard field goal, 10-60 1:57	UA 27 - UM 3
3rd	09:29	UA	Jameson Williams 94 yard pass from Bryce Young (Will Reichard kick), 3-99 0:50	UA 34 - UM 3
	07:01	UA	Trey Sanders 20 yard run (Will Reichard kick), 5-45 2:15	UA 41 - UM 3
	05:18	UM	Xavier Restrepo 29 yard pass from D'Eriq King (Andres Borregales kick), 7-75 1:43	UA 41 - UM 10
	00:30	UM	Andres Borregales 28 yard field goal, 8-14 2:49	UA 41 - UM 13
4th	07:52	UA	Will Reichard 40 yard field goal, 13-53 7:38	UA 44 - UM 13

	UA	UM
FIRST DOWNS	28	18
RUSHES-YARDS (NET)	38-147	31-87
PASSING YDS (NET)	354	179
Passes Comp-Att-Int	28-39-0	23-31-2
TOTAL OFFENSE PLAYS-YARDS	77-501	62-266
Fumble Returns-Yards	0-0-0	0-0-0
Punt Returns-Yards	3-20-0	0-0-0
Kickoff Returns-Yards	1-17-0	0-0-0
Interception Returns-Yards	2-12-0	2-0-0
Punts (Number-Avg)	2-31.0	5-47.2
Fumbles-Lost	2-1	1-1
Penalties-Yards	8-81	7-75
Possession Time	37:02	22:58
Third-Down Conversions	10 of 16	6 of 14
Fourth-Down Conversions	0 of 1	1 of 2
Red-Zone Scores-Chances	4-4	2-3
Sacks By: Number-Yards	4-21	1-7

RUSHING: UA - Brian Robinson Jr. 12-60; Trey Sanders 8-41; Jase McClellan 9-36; Roydell Williams 6-18; Bryce Young 2-minus 1; Jalen Milroe 1-minus 7. UM - Cam'Ron Harris 12-37; Donald Chaney Jr. 7-23; Tyler Van Dyke 3-17; D'Eriq King 9-10.

PASSING: UA - Bryce Young 27-38-0-344; Paul Tyson 1-1-0-10. UM - D'Eriq King 22-30-2-179; Tyler Van Dyke 0-1-0-0.

RECEIVING: UA - John Metchie III 6-76; Jameson Williams 4-126; Cameron Latu 3-43; Slade Bolden 3-26; Javon Baker 3-21; Jase McClellan 3-15; JoJo Earle 2-25; Brian Robinson Jr. 2-0; Traeshon Holden 1-12; Agiye Hall 1-10. UM - Charleston Rambo 7-34; Key'Shawn Smith 4-40; Xavier Restrepo 3-55; Mike Harley 3-23; Will Mallory 2-12; Cam'Ron Harris 2-8; Donald Chaney Jr. 1-4; Michael Redding III 1-3.

INTERCEPTIONS: UA - Malachi Moore 1-minus 1; Jaylen Moody 1-13.

FUMBLES: UA - Roydell Williams 1-0; Bryce Young 1-1. UM - D'Eriq King 1-1.



SATURDAY, SEPTEMBER 11 • BRYANT-DENNY STADIUM • TUSCALOOSA, ALA. ATTENDANCE: 95,396 • TV: SEC NETWORK

TUSCALOOSA, Ala. – The No. 1/1 University of Alabama football team won its 20th straight home opener, and its 15th consecutive under head coach Nick Saban, when it defeated Mercer, 48-14, Saturday afternoon at Bryant-Denny Stadium.

Quarterback Bryce Young threw for 227 yards and three touchdowns after going 19-for-27 in his second start for the Tide. Young became the first player in Alabama history with seven touchdown passes in his first two starts.

JoJo Earle led all receivers with 85 yards on seven catches, while John Metchie III added 70 yards on five catches. Running back Brian Robinson Jr. paced all rushers with 70 yards on 10 carries, including a four-yard rushing score.

Linebacker Christian Harris led the Tide with eight tackles including four solo stops and a tackle for loss. Corners Kool-Aid McKinstry and Marcus Banks both snagged interceptions, while defensive ends Byron Young and Phidarian Mathis along with defensive tackle DJ Dale all recorded sacks.

	1	2	3	4	Score	
Mercer	0	0	7	7	14	_
Alabama	14	17	14	3	48	_

SCORING SUMMARY

1st	06:39	UA	Jase McClellan 33 yard punt block return (Will Reichard kick), 3-4 1:26	MU 0 - UA 7
	03:22	UA	Brian Robinson Jr. 4 yard run (Will Reichard kick), 5-54 1:26	MU 0 - UA 14
2nd	14:51	UA	Slade Bolden 18 yard pass from Bryce Young (Will Reichard kick), 7-65 2:15	MU 0 - UA 21
	06:30	UA	Jase McClellan 5 yard run (Will Reichard kick), 4-29 1:41	MU 0 - UA 28
	00:33	UA	Will Reichard 30 yard field goal, 9-33 3:39	MU 0 - UA 31
3rd	10:52	UA	Jameson Williams 8 yard pass from Bryce Young (Will Reichard kick), 5-81 2:07	MU 0 - UA 38
	08:21	MU	Devron Harper 60 yard pass from Anthony Squitieri (Devin Folser kick), 5-85 2:24	MU 7 - UA 38
	05:50	UA	Jase McClellan 21 yard pass from Bryce Young (Will Reichard kick), 5-64 2:26	MU 7 - UA 45
4th	12:24	MU	Ty James 22 yard pass from Anthony Squitieri (Devin Folser kick), 10-80 4:59	MU 14 - UA 45
	06:41	UA	Will Reichard 40 yard field goal, 11-38 5:37	MU 14 - UA 52

	MU	UA
FIRST DOWNS	13	24
RUSHES-YARDS (NET)	36-48	34-158
PASSING YDS (NET)	168	266
Passes Comp-Att-Int	10-18-2	20-31-0
TOTAL OFFENSE PLAYS-YARDS	54-216	65-424
Fumble Returns-Yards	0-0-0	0-0-0
Punt Returns-Yards	0-2-0	0-118-1
Kickoff Returns-Yards	5-65-0	3-31-0
Interception Returns-Yards	0-0-0	2-0-0
Punts (Number-Avg)	8-31.5	3-43.3
Fumbles-Lost	2-0	1-0
Penalties-Yards	7-54	9-95
Possession Time	30:09	29:51
Third-Down Conversions	3 of 12	5 of 13
Fourth-Down Conversions	1 of 1	2 of 2
Red-Zone Scores-Chances	0-0	7-8
Sacks By: Number-Yards	2-8	3-16

RUSHING: MU - Fred Davis 12-47; Ethan Dirrim 7-24; Fred Payton 5-10; Parker Wroble 1-3; Carter Peevy 4-minus 7; Brandon Marshall 6-minus 9; TEAM 1-minus 20. UA - Brian Robinson Jr. 10-70; Jalen Milroe 7-33; Trey Sanders 7-30; Jase McClellan 4-13; Roydell Williams 4-11; Bryce Young 2-1.

PASSING: MU - Fred Payton 9-15-1-159; Carter Peevy 1-3-1-9. UA - Bryce Young 19-27-0-227; Paul Tyson 1-3-0-39; Jalen Milroe 0-1-0-0.

RECEIVING: MU - Devron Harper 2-69; Ethan Dirrim 2-45; Ty James 2-33; Parker Wroble 2-11; Andrew May 1-7; Fred Davis 1-3. UA - JoJo Earle 7-85; John Metchie III 5-70; Jameson Williams 3-31; Traeshon Holden 2-31; Jase McClellan 1-21; Slade Bolden 1-18; Brian Robinson Jr. 1-10.

INTERCEPTIONS: UA - Kool-Aid McKinstry 1-0; Marcus Banks 1-0.

FUMBLES: MU - Fred Payton 1-0; TEAM 1-0. UA - Trey Sanders 1-0.



SATURDAY, SEPTEMBER 18 • BEN HILL GRIFFIN STADIUM • GAINESVILLE, FLA. ATTENDANCE: 90,887 • TV: CBS

GAINESVILLE, Fla. – The No. 1/1 University of Alabama football team beat No. 11/9 Florida, 31-29, to win its Southeastern Conference opener Saturday afternoon at Ben Hill Griffin Stadium. The victory marked head coach Nick Saban's 50th SEC road win at Alabama.

Quarterback Bryce Young threw for 233 yards and three touchdowns on 22-for-35 passing in The Swamp. Jameson Williams was the Crimson Tide's yardage leader with 61 yards on four catches, while Jase McClellan added 41 yards and four receptions to go with a touchdown. John Metchie III led all receivers in catches with six for 42 yards. Running back Brian Robinson Jr. was the Tide's top rusher with 75 yards on 14 carries, including a three-yard rushing score, while also catching a seven-yard touchdown pass.

Defensive back DeMarcco Hellams recorded a team-high 11 tackles and a game-best six solo stops. Defensive back Jalyn Armour-Davis had a first-quarter interception that set Alabama up with a short field, leading to the Tide's third touchdown of the first period

Placekicker Will Reichard added a 24-yard field goal and four extra points during the afternoon matchup.

	1	2	3	4	Score
Alabama	21	0	7	3	31
Florida	3	6	14	6	29

SCORING SUMMARY

1st	11:21	UA	Jase McClellan 7 yard pass from Bryce Young (Will Reichard kick), 8-75 3:39	UA 7 - UF 0
	07:08	UF	Chris Howard 25 yard field goal, 11-75 4:08	UA 7 - UF 3
	04:14	UA	Jahleel Billingsley 26 yard pass from Bryce Young (Will Reichard kick), 7-75 2:54	UA 14 - UF 3
	00:48	UA	Brian Robinson Jr. 7 yard pass from Bryce Young (Will Reichard kick), 6-38 2:24	UA 21 - UF 3
2nd	06:34	UF	Malik Davis 26 yard rush (Chris Howard kick missed), 6-79 2:11	UA 21 - UF 9
3rd	10:20	UF	Dameon Pierce 3 yard rush (Chris Howard kick), 10-75 4:40	UA 21 - UF 16
	04:33	UA	Brian Robinson Jr. 3 yard rush (Will Reichard kick), 13-75 5:47	UA 28 - UF 16
	00:29	UF	Emory Jones 5 yard rush (Chris Howard kick), 11-99 4:04	UA 28 - UF 23
4th	09:30	UA	Will Reichard 24 yard field goal, 14-64 05:53	UA 31 - UF 23
	03:10	UF	Dameon Pierce 17 yard rush (Malik Davis rush failed), 11-75 6:20	UA 31 - UF 29

	UA	UF
FIRST DOWNS	19	25
RUSHES-YARDS (NET)	28-91	43-246
PASSING YDS (NET)	240	193
Passes Comp-Att-Int	22-35-0	17-27-1
TOTAL OFFENSE PLAYS-YARDS	63-331	70-440
Fumble Returns-Yards	0-0-0	0-0-0
Punt Returns-Yards	0-0-0	12-0
Kickoff Returns-Yards	2-51-0	2-14-0
Interception Returns-Yards	1-4-0	0-0-0
Punts (Number-Avg)	4-42.5	2-47.0
Fumbles-Lost	0-0	1-0
Penalties-Yards	11-75	7-67
Possession Time	28:05	31:55
Third-Down Conversions	7 of 13	3 of 12
Fourth-Down Conversions	1 of 1	3 of 4
Red-Zone Scores-Chances	4-4	4-4
Sacks By: Number-Yards	1-2	2-9

RUSHING: UA - Brian Robinson Jr. 15-78; Jase McClellan 9-17; Bryce Young 4-minus 4. UF - Malik Davis 10-88; Emory Jones 19-76; Nay'Quan Wright 7-58; Dameon Pierce 7-24.

PASSING: UA - Bryce Young 22-35-0-240. UF - Emory Jones 17-27-1-194.

RECEIVING: UA - John Metchie III 6-49; Jameson Williams 4-61; Jase McClellan 4-41; Slade Bolden 3-19; Cameron Latu 2-19; Jahleel Billingsley 1-26; JoJo Earle 1-18; Brian Robinson Jr. 1-7. UF - Kemore Gamble 5-32; Keon Zipperer 4-51; Trent Whittemore 3-33; Rick Wells 1-26; Nay'Quan Wright 1-19; Xzavier Henderson 1-18; Jacob Copeland 1-10; Malik Davis 1-5.

INTERCEPTIONS: UA - Jalyn Armour-Davis 1-4.

FUMBLES: UF - Ja'Markis Weston 1-0.



SATURDAY, SEPTEMBER 25 • BRYANT-DENNY STADIUM • TUSCALOOSA, ALA. ATTENDANCE: 100,077 • TV: SEC NETWORK

TUSCALOOSA, AIa. – The No. 1/1 University of Alabama football team recorded its 100th consecutive win over an unranked opponent under head coach Nick Saban, defeating Southern Miss, 63-14, at Bryant-Denny Stadium.

Quarterback Bryce Young set a school record for the best completion percentage in a single game (with a minimum of 20 completions), completing 20-of-22 passes (.909) against the Golden Eagles. Young threw for a career-high five touchdowns while adding 313 yards against the Golden Eagles.

Highlighting the Crimson Tide's nine touchdowns on the night were two kickoff returns by Jameson Williams who became the first Alabama player in school history to achieve that feat in a single game.

Running back Roydell Williams led all rushers with 110 yards and a touchdown on 11 attempts, followed by running back Jase McClellan, who totaled 97 yards on 12 rushes. McClellan also had one catch for nine yards and a touchdown in his first career start. Tight end Jahleel Billingsley tallied 105 receiving yards on five catches, including one touchdown, to pace the wideouts.

Defensive back Jordan Battle tallied seven total tackles to lead the UA defense, while defensive back DeMarcco Hellams and linebackers Christian Harris and Will Anderson Jr. secured five solo stops each. Hellams also snagged his first interception of the season during the first quarter to cut short a USM drive.

	1	2	3	4	Score	
Southern Miss	0	7	0	7	14	
Alabama	21	21	7	14	63	

SCORING SUMMARY

1st	14:46	UA	Jameson Williams 100 yard kickoff return (Will Reichard kick), 0:00	USM 0 - UA 7
	09:41	UA	Jahleel Billingsley 16 yard pass from Bryce Young (Will Reichard kick), 8-60 3:38	USM 0 - UA 14
	03:00	UA	Cameron Latu 1 yard fumble recovery (Will Reichard kick), 6-76 2:25	USM 0 - UA 21
2nd	14:26	UA	Roydell Williams 1 yard rush (Will Reichard kick), 4-60 1:05	USM 0 - UA 28
	12:36	UA	Jameson Williams 81 yard pass from Bryce Young (Will Reichard kick), 1-81 0:14	USM 0 - UA 35
	05:26	USM	Chandler Pittman 14 yard pass from Ty Keyes (Briggs Bourgeois kick), 5-46 3:29	USM 7 - UA 35
	00:15	UA	Jase McClellan 9 yard pass from Bryce Young (Will Reichard kick), 10-97 5:04	USM 7 - UA 42
3rd	12:22	UA	Cameron Latu 11 yard pass from Bryce Young (Will Reichard kick), 4-68 1:30	USM 7 - UA 49
4th	13:29	USM	Demarcus Jones 11 yard pass from Ty Keyes (Briggs Bourgeois kick), 12-84 5:31	USM 14 - UA 49
	13:16	UA	Jameson Williams 83 yard kickoff return (Will Reichard kick), 0:00	USM 14 - UA 56
	02:49	UA	Javon Baker 24 yard pass from Jalen Milroe (Will Reichard kick), 8-85 4:09	USM 14 - UA 63

	USM	UA
FIRST DOWNS	11	22
RUSHES-YARDS (NET)	33-82	33-211
PASSING YDS (NET)	131	395
Passes Comp-Att-Int	11-24-1	23-26-1
TOTAL OFFENSE PLAYS-YARDS	57-213	59-606
Fumble Returns-Yards	0-0-0	0-0-0
Punt Returns-Yards	1-18-0	12-0
Kickoff Returns-Yards	3-59-0	3-177-2
Interception Returns-Yards	1-13-0	1-6-0
Punts (Number-Avg)	9-36.3	2-39.0
Fumbles-Lost	0-0	1-0
Penalties-Yards	5-36	7-60
Possession Time	31:18	28:42
Third-Down Conversions	5 of 15	6 of 10
Fourth-Down Conversions	0 of 1	1 of 1
Red-Zone Scores-Chances	2-2	4-4
Sacks By: Number-Yards	2-11	2-19

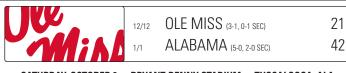
RUSHING: USM - Ty Keyes 12-41; Chandler Pittman 6-28; Frank Gore Jr. 9-7; Dajon Richard 4-7; Tee Webb 1-1; TEAM 1-minus 2. UA - Roydell Williams 11-110; Jase McClellan 12-97; Trey Sanders 5-12; Jalen Milroe 2-5; TEAM 1-minus 2; Bryce Young 2-minus 11.

PASSING: USM - Ty Keyes 11-24-1-131. UA - Bryce Young 20-22-1-313; Paul Tyson 2-3-0-58; Jalen Milroe 1-1-0-24.

RECEIVING: USM - Grayson Gunter 3-61; Da'Quan Bailey-Brown 2-3; Jason Brownlee 1-19; Dajon Richard 1-19; Chandler Pittman 1-14; Demarcus Jones 1-11; Frank Gore Jr. 1-4; Brad Dennis 1-0; Antoine Robinson 1-0. UA - John Metchie III 7-45; Jahleel Billingsley 5-105; Cameron Latu 3-57; Javon Baker 2-59; Slade Bolden 2-27; Jameson Williams 1-81; Jase McClellan 1-9; Traeshon Holden 1-9; Trey Sanders 1-3.

INTERCEPTIONS: USM - Malik Shorts 1-13. UA - DeMarcco Hellams 1-6.

FUMBLES: UA - John Metchie III 1-0.



SATURDAY, OCTOBER 2 • BRYANT-DENNY STADIUM • TUSCALOOSA, ALA. ATTENDANCE: 100,077 • TV: CBS

TUSCALOOSA, Ala. – The No. 1/1 University of Alabama football team recorded its 69th win against an Associated Press Top-25 team since 2008, and its third this season, defeating No. 12/12 Ole Miss, 42-21, at Bryant-Denny Stadium Saturday in the Crimson Tide's Southeastern Conference home opener.

Brian Robinson Jr. recorded career-high totals in both rushing yards (171) and rushing touchdowns (4) on the afternoon. He became the first Alabama running back to record four rushing scores in a game since Trent Richardson did so against the Rebels in Oxford on Oct. 15, 2011. Quarterback Bryce Young finished 21-of-27 for 241 yards with two passing touchdowns.

Wide receiver John Metchie III and tight end Cameron Latu both hauled in touchdown catches. Metchie's opened the game's scoring from 16 yards out, part of the junior's three receptions on the day, while Latu's was for three yards. Jameson Williams led all receivers with 65 yards on his five receptions, while Slade Bolden was second in yards with 58 on four catches.

Defensive back DeMarcco Hellams (11) and linebacker Henry To'oTo'o (10) both tallied double-digit tackles to lead the Tide, while defensive back Jordan Battle paced Alabama with seven solo stops. Linebacker Will Anderson Jr. and defensive linemen Phidarian Mathis each tallied a sack against the Rebels while Mathis also added a forced fumble.

	1	2	3	4	Score	
Ole Miss	0	0	7	14	21	
Alabama	7	21	7	7	42	

SCORING SUMMARY

1st	02:20	UA	John Metchie III 16 yard pass from Bryce Young (Will Reichard kick), 13-94 6:31	OM 0 - UA 7
2nd	12:14	UA	Brian Robinson Jr. 1 yard run (Will Reichard kick), 10-47 3:28	OM 0 - UA 14
	02:55	UA	Cameron Latu 3 yard pass from Bryce Young (Will Reichard kick), 6-27 3:04	OM 0 - UA 21
	00:57	UA	Brian Robinson Jr. 1 yard run (Will Reichard kick), 4-14 1:42	OM 0 - UA 28
3rd	12:32	UA	Brian Robinson Jr. 1 yard run (Will Reichard kick), 6-77 2:22	OM 0 - UA 35
	08:25	OM	Matt Corral 10 yard run (Caden Costa kick), 10-75 4:07	OM 7 - UA 35
4th	10:47	UA	Brian Robinson Jr. 2 yard run (Will Reichard kick), 9-66 4:49	OM 7 - UA 42
	08:43	OM	Snoop Conner 1 yard run (Caden Costa kick), 7-70 2:00	OM 14 - UA 42
	02:23	OM	Chase Rogers 2 vard pass from Matt Corral (Caden Costa kick), 9-50 1:54	OM 21 - UA 42

	OM	UA
FIRST DOWNS	18	27
RUSHES-YARDS (NET)	34-78	50-210
PASSING YDS (NET)	213	241
Passes Comp-Att-Int	21-29-0	20-26-1
TOTAL OFFENSE PLAYS-YARDS	63-291	76-451
Fumble Returns-Yards	0-0-0	0-0-0
Punt Returns-Yards	0-0-0	1-2-0
Kickoff Returns-Yards	2-37-0	3-40-0
Interception Returns-Yards	1-1-0	0-0-0
Punts (Number-Avg)	2-51.5	1-37.0
Fumbles-Lost	0-0	1-0
Penalties-Yards	7-55	5-52
Possession Time	22:01	37:59
Third-Down Conversions	5 of 14	6 of 13
Fourth-Down Conversions	2 of 5	3 of 4
Red-Zone Scores-Chances	3-4	6-7
Sacks By: Number-Yards	3-11	2-13

RUSHING: OM - Henry Parrish Jr. 11-47; Jerrion Ealy 9-16; Snoop Conner 4-12; Matt Corral 10-3. UA - Brian Robinson Jr. 37-171; Jase McClellan 6-28; Roydell Williams 3-15; Bryce Young 5-minus 4.

PASSING: OM - Matt Corral 21-29-0-213. UA - Bryce Young 20-26-1-241.

RECEIVING: OM - Dontario Drummond 4-43; Jadon Jackson 4-30; Chase Rogers 3-53; Henry Parrish Jr. 3-23; Braylon Sanders 2-32; Snoop Conner 2-17; Jerrion Ealy 2-1; Dannis Jackson 1-14. UA - Jameson Williams 5-65; Slade Bolden 4-58; Jahleel Billingsley 4-47; John Metchie III 3-35; Traeshon Holden 1-21; Jase McClellan 1-11; Cameron Latu 1-3; JoJo Earle 1-1.

INTERCEPTIONS: OM - Keidron Smith 1-1.

FUMBLES: OM - Matt Corral 1-1.



SATURDAY, OCTOBER 9 • KYLE FIELD • BRYAN-COLLEGE STATION, TEXAS ATTENDANCE: 106,815 • TV: CBS

BRYAN-COLLEGE STATION, Texas – After falling behind early, the No. 1/1 Alabama football team lost at Texas A&M Saturday night on a last-second field goal, 41-38, inside Kyle Field. The loss snapped the Crimson Tide's 19-game winning streak overall and 100-game winning streak against unranked opponents.

Quarterback Bryce Young completed 28-of-48 passes for 369 yards and three touchdowns against the Aggies' stout defense. Running back Brian Robinson Jr. eclipsed the 100-yard mark for the second straight game, tallying 147 rushing yards on 24 carries while adding four receptions for 60 yards by night's end.

Wide receiver Jameson Williams and tailback Roydell Williams each hauled in touchdown catches. Jameson Williams led all receivers with 146 yards on 10 receptions and two scores, while John Metchie III followed with 88 yards on seven catches.

Defensive back Brian Branch led the Tide defense with a career-high 11 total tackles, including career-best and team-high two tackles for loss (-9 yards). Defensive back DeMarcco Hellams tallied seven tackles and added an interception to his totals.

Ja'Corey Brooks blocked a punt in the third quarter that was recovered by King Mwikuta for a touchdown to highlight the special teams efforts. Additionally, placekicker Will Reichard added three field goals from 38, 26 and 22 yards out, respectively. He also tacked on three extra points during the matchup.

	1	2	3	4	Score	
Alabama	7	3	14	14	38	
Texas A&M	17	7	7	10	41	

SCORING SUMMARY

1st	11:35	A&M	Seth Small 38 yard field goal, 7-54 3:25	UA 0 - A&M 3
	06:42	UA	Roydell Williams 20 yard pass from Bryce Young (Will Reichard kick), 10-65 4:53	UA 7 - A&M 3
	05:26	A&M	Jalen Wydermyer 27 yard pass from Zach Calzada (Seth Small kick), 3-75 1:16	UA 7 - A&M 10
	00:33	A&M	Ainias Smith 6 yard pass from Zach Calzada (Seth Small kick), 7-41 3:44	UA 7 - A&M 17
2nd	05:44	UA	Will Reichard 38 yard field goal, 5-20 1:25	UA 10 - A&M 17
	02:09	A&M	Isaiah Spiller 15 yard rush (Seth Small kick), 7-75 3:35	UA 10 - A&M 24
3rd	08:18	UA	King Mwikuta 0 yard blocked punt return (Will Reichard kick), 1:47	UA 17 - A&M 24
	08:00	A&M	Devon Achane 96 yard kickoff return (Seth Small kick), 0:00	UA 17 - A&M 31
	05:30	UA	Jameson Williams 29 yard pass from Bryce Young (Will Reichard kick), 6-75 2:34	UA 24 - A&M 31
4th	14:04	UA	Will Reichard 26 yard field goal, 9-48 4:55	UA 27 - A&M 31
	08:44	UA	Will Reichard 22 yard field goal, 13-64 4:22	UA 30 - A&M 31
	05:00	UA	Jameson Williams 7 yard pass from Bryce Young (Jameson Williams pass from Bryce Young), 9-82 2:52	UA 38 - A&M 31
	03:00	A&M	Ainias Smith 25 yard pass from Zach Calzada (Seth Small kick), 6-65 2:00	UA 38 - A&M 38
	00:00	A&M	Seth Small 28 yard field goal, 8-54 2:08	UA 38 - A&M 41

	UA	A&M
FIRST DOWNS	25	24
RUSHES-YARDS (NET)	34-153	27-94
PASSING YDS (NET)	369	285
Passes Comp-Att-Int	28-48-1	21-31-1
TOTAL OFFENSE PLAYS-YARDS	82-522	58-379
Fumble Returns-Yards	0-0-0	1-4-0
Punt Returns-Yards	3-36-1	1-4-0
Kickoff Returns-Yards	0-0-0	1-96-1
Interception Returns-Yards	1-0-0	1-3-0
Punts (Number-Avg)	4-35.0	5-35.4
Fumbles-Lost	1-1	0-0
Penalties-Yards	8-82	6-50
Possession Time	33:38	26:13
Third-Down Conversions	9 of 18	4 of 10
Fourth-Down Conversions	0 of 0	0 of 0
Red-Zone Scores-Chances	5-6	3-3
Sacks By: Number-Yards	0-0	4-26

RUSHING: UA - Brian Robinson Jr. 24-147; Jameson Williams 1-4; Roydell Williams 2-3; Bryce Young 7-minus 1. A&M - Isaiah Spiller 17-46; Devon Achane 7-34; Zach Calzada 2-12; Ainias Smith 1-2.

PASSING: UA - Bryce Young 28-48-1-369. A&M - Zach Calzada 21-31-1-285.

RECEIVING: UA - Jameson Williams 10-146; John Metchie III 7-88; Brian Robinson Jr. 4-60; Roydell Williams 2-28; Slade Bolden 2-16; JoJo Earle 1-19; Cameron Latu 1-10; Traeshon Holden 1-2. A&M Ainias Smith 6-85; Isaiah Spiller 4-43; Jalen Wydermyer 3-73; Devon Achane 3-45; Demond Demas 2-20; Jalen Preston 2-12; Chase Lane 1-7.

INTERCEPTIONS: UA - DeMarcco Hellams 1-0. A&M - Demani Richardson 1-3.

FUMBLES: UA - Brian Robinson Jr. 1-1.



SATURDAY, OCTOBER 16 • DAVIS WADE STADIUM • STARKVILLE, MISS. ATTENDANCE: 53,796 • TV: ESPN

STARKVILLE, Miss. – The No. 5/5 University of Alabama football team held Mississippi State to less than 10 points Saturday night, defeating the Bulldogs 49-9 at Davis Wade Stadium in Starkville, Miss. It marked the 95th time the Crimson Tide has held an opponent under 10 points during Nick Saban's tenure as head coach.

Quarterback Bryce Young completed 20-of-28 passes for 348 yards and four touchdowns to four different targets against the Bulldogs. The sophomore was also 6-of-6 for 159 yards on third down, with three of those plays resulting in a touchdown.

Running back Brian Robinson Jr. rushed 19 times for 73 yards and two touchdowns to go with five catches for 68 yards and one score through the air. Wide receiver John Metchie III reeled in 117 yards and a touchdown off seven catches, eclipsing the 100-yard barrier for the first time this season. Jameson Williams had two catches for 77 yards, including a 75-yard catch and run for a touchdown, while Traeshon Holden added three catches for 70 yards and a score of his own.

Linebacker Will Anderson Jr., had a career night in Starkville, recording four sacks and four tackles for loss as part of his six total stops. Henry To'oTo'o led the Tide with a season-high 13 total tackles, including a game-high seven solo stops, while adding 1.5 tackles for loss. Jordan Battle had a career-high and team best two interceptions on the night, including a 40-yard pick-six in the first quarter, to go with his seven tackles. Battle's picks paired with Josh Jobe's first quarter interception to give the Tide defense a season-high three interceptions on the night.

	1	2	3	4	Score	
Alabama	14	7	14	14	49	
Mississippi State	3	3	3	0	9	

SCORING SUMMARY

1st	10:34	UA	John Metchie III 46 yard pass from Bryce Young (Will Reichard kick), 6-65 2:22	UA 7 - MSU 0
	06:52	MSU	Brandon Ruiz 44 yard field goal, 12-49 3:42	UA 7 - MSU 3
	03:54	UA	Jordan Battle 40 yard interception return (Will Reichard kick)	UA 14 - MSU 3
2nd	03:15	UA	Brian Robinson Jr. 1 yard run (Will Reichard kick), 16-93 7:17	UA 21 - MSU 3
	00:59	MSU	Brandon Ruiz 37 yard field goal, 9-56 2:16	UA 21 - MSU 6
3rd	14:46	UA	Jameson Williams 75 yard pass from Bryce Young (Will Reichard kick), 1-75 0:14	UA 28 - MSU 6
	10:40	MSU	Brandon Ruiz 37 yard field goal, 12-56 4:06	UA 28 - MSU 9
	03:24	UA	Brian Robinson Jr. 51 yard pass from Bryce Young (Will Reichard kick), 7-86 2:26	UA 35 - MSU 9
4th	12:37	UA	Brian Robinson Jr. 3 yard run (Will Reichard kick), 10-44 4:00	UA 42 - MSU 9
	06:20	UA	Traeshon Holden 29 yard pass from Bryce Young (Will Reichard kick), 6-75 3:38	UA 49 - MSU 9

	UA	MSU
FIRST DOWNS	22	24
RUSHES-YARDS (NET)	41-195	191
PASSING YDS (NET)	348	300
Passes Comp-Att-Int	22-28-0	35-55-3
TOTAL OFFENSE PLAYS-YARDS	69-543	74-299
Fumble Returns-Yards	0-0-0	0-0-0
Punt Returns-Yards	1-2-0	0-0-0
Kickoff Returns-Yards	2-65-0	0-0-0
Interception Returns-Yards	3-75-1	0-0-0
Punts (Number-Avg)	3-37.3	5-40.6
Fumbles-Lost	1-0	0-0
Penalties-Yards	6-60	6-25
Possession Time	29:53	30:07
Third-Down Conversions	12 of 16	7 of 16
Fourth-Down Conversions	0 of 0	0 of 0
Red-Zone Scores-Chances	2-2	2-2
Sacks By: Number-Yards	7-53	2-16

RUSHING: UA - Roydell Williams 11-78; Brian Robinson Jr. 19-73; Trey Sanders 4-27; Bryce Young 6-18; TEAM 1-minus 1. MSU - Dillon Johnson 7-24; Jo'quavious Marks 3-16; Will Rogers III 9-minus 41.

PASSING: UA - Bryce Young 20-28-0-348. MSU - Will Rogers III 35-55-3-300.

RECEIVING: UA - John Metchie III 7-117; Brian Robinson Jr. 5-68; Traeshon Holden 3-70; Jameson Williams 2-77; Slade Bolden 2-9; Roydell Williams 1-7. MSU - Makai Polk 7-59; Jo'quavious Marks 7-38; Jaden Walley 6-64; Malik Heath 3-56; Jamire Calvin 3-9; Christian Ford 2-26; Austin Williams 2-17; Lideatrick Griffin 2-15; Dillon Johnson 2-9; Rufus Harvey 1-7.

INTERCEPTIONS: UA - Josh Jobe 1-6; Jordan Battle 2-69

FUMBLES: UA - JoJo Earle 1-0.





SATURDAY, OCTOBER 23 • BRYANT-DENNY STADIUM • TUSCALOOSA, ALA. ATTENDANCE: 100,077 • TV: ESPN

TUSCALOOSA, Ala. – The No. 4/4 University of Alabama football team won its 18th straight Homecoming game and its 15th consecutive matchup with Tennessee by a score of 52-24 on Saturday evening at Bryant-Denny Stadium. The game remained tight through three quarters before the Crimson Tide outscored the Volunteers, 28-7, in the final stanza.

Quarterback Bryce Young completed 31-of-44 passes for a career-high 371 yards to go with two touchdowns through the air. The sophomore added 42 yards and two scores across his 10 rushes on the night.

Wide receivers John Metchie III and Jameson Williams both tallied 100-plus receiving yards, with Metchie III totaling 121 yards and two touchdowns off 11 catches, while Williams had six catches for 123 yards. Running back Brian Robinson Jr. rushed 26 times for 107 yards and three touchdowns on the night. The 100-plus yard performance was Robinson Jr.'s third this season.

Linebacker Will Anderson Jr. led the Tide defense with eight tackles, including five solo stops, and two sacks (-3 yards). Defensive back Jalyn Armour-Davis came away with a fourth-quarter interception, returning the pick 47 yards to the Tennessee 18 to set up an eventual Tide touchdown and seal the game in favor of UA for good.

	1	2	3	4	Score	
Tennessee	14	0	3	7	24	
Alabama	7	14	3	28	52	

SCORING SUMMARY

1st	08:05	UA	Brian Robinson Jr. 8 yard run (Will Reichard kick), 12-85 5:24	UT 0 - UA 7
	06:15	UT	Velus Jones Jr. 8 yard pass from Hendon Hooker (Chase McGrath kick), 8-75 1:50	UT 7 - UA 7
	00:26	UT	JaVonta Payton 57 yard pass from Hendon Hooker (Chase McGrath kick), 5-64 2:18	UT 14 - UA 7
2nd	09:27	UA	Bryce Young 5 yard run (Will Reichard kick), 7-44 3:33	UT 14 - UA 14
	02:34	UA	John Metchie III 6 yard pass from Bryce Young (Will Reichard kick), 12-79 5:18	UT 14 - UA 21
3rd	09:44	UT	Chase McGrath 32 yard field goal, 3-0 0:43	UT 17 - UA 21
	06:22	UA	Will Reichard 45 yard field goal, 10-47 3:22	UT 17 - UA 24
4th	14:51	UA	Bryce Young O yard fumble recovery (Will Reichard kick), 11-80 4:07	UT 17 - UA 31
	14:30	UT	Cedric Tillman 70 yard pass from Hendon Hooker (Chase McGrath kick), 2-75 0:21	UT 24 - UA 31
	12:42	UA	Brian Robinson Jr. 15 yard run (Will Reichard kick), 4-75 1:41	UT 24 - UA 38
	08:51	UA	Brian Robinson Jr. 1 yard run (Will Reichard kick), 4-18 2:11	UT 24 - UA 45
	05:01	UA	John Metchie III 19 yard pass from Bryce Young (Will Reichard kick), 5-30 2:52	UT 24 - UA 52

	UT	UA
FIRST DOWNS	10	32
RUSHES-YARDS (NET)	27-65	49-203
PASSING YDS (NET)	282	371
Passes Comp-Att-Int	19-28-1	31-43-0
TOTAL OFFENSE PLAYS-YARDS	55-347	92-574
Fumble Returns-Yards	0-0-0	0-0-0
Punt Returns-Yards	2-18-0	0-0-0
Kickoff Returns-Yards	0-0-0	1-10-0
Interception Returns-Yards	0-0-0	1-47-0
Punts (Number-Avg)	7-44.3	3-28.3
Fumbles-Lost	0-0	2-1
Penalties-Yards	12-98	4-30
Possession Time	19:34	40:26
Third-Down Conversions	2 of 13	15 of 20
Fourth-Down Conversions	0 of 1	0 of 0
Red-Zone Scores-Chances	2-2	7-7
Sacks By: Number-Yards	2-14	3-10

RUSHING: UT - Tiyon Evans 7-30; Hendon Hooker 13-27; Jabari Small 7-8. UA - Brian Robinson Jr. 26-107; Bryce Young 10-42; Roydell Williams 8-29; Trey Sanders 3-19; John Metchie III 1-8; TEAM 1-minus 2.

PASSING: UT - Hendon Hooker 19-28-1-282. UA - Bryce Young 31-43-0-371.

RECEIVING: UT - Cedric Tillman 7-152; Jabari Small 4-39; Velus Jones Jr. 3-18; Jalin Hyatt 3-14; JaVonta Payton 2-59. UA - John Metchie III 11-121; Jameson Williams 6-123; Brian Robinson Jr. 4-16; Cameron Latu 3-55; Slade Bolden 3-16; Traeshon Holden 2-34; Jahleel Billingsley 1-8; Roydell Williams 1-minus 2.

INTERCEPTIONS: UA - Jalyn Armour-Davis 1-47.

FUMBLES: UA - Jameson Williams 1-1; Bryce Young 1-0.



SATURDAY, NOVEMBER 6 • BRYANT-DENNY STADIUM • TUSCALOOSA, ALA. ATTENDANCE: 100,077 • TV: ESPN

TUSCALOOSA, Ala. – The No. 2/3/3 University of Alabama football team outlasted the LSU Tigers, 20-14, at Bryant-Denny Stadium on Saturday night.

Quarterback Bryce Young completed 24-of-37 passes for 302 yards and two touchdowns. Wide receiver Jameson Williams totaled 160 yards off 10 receptions, including a 58-yard touchdown catch for what would be the gameclinching score. John Metchie III came away with 73 receiving yards and a touchdown on nine catches to finish right behind Williams. Running back Brian Robinson Jr. rushed 13 times for 18 yards and a touchdown on the night.

Linebacker Will Anderson Jr. led the Tide defense with a career-high 12 tackles on the night, including four tackles for loss (-13 yards) and 1.5 sacks (-8 yards), to go with two quarterback hurries and a pass breakup. Henry To'oTo'o tallied nine stops and forced a fumble, matching Jordan Battle and Phidarian Mathis for second on the team in tackles. Overall, Anderson Jr. (1.5), Christian Harris (.5) and Dallas Tuner (2), along with Mathis (1), combined for five sacks (-29 yards) on the night to help the Tide come away with the win.

	1	2	3	4	Score	
LSU	7	0	7	0	14	
Alabama	0	14	6	0	20	

SCORING SUMMARY

1st	08:33	LSU	Brian Thomas Jr. 8 yard pass from Max Johnson (Cade York kick), 8-68 3:58	LSU 7 - UA 0
2nd	02:52	UA	Brian Robinson Jr. 2 yard run (Will Reichard kick), 12-77 6:06	LSU 7 - UA 7
	00:48	UA	John Metchie III 8 yard pass from Bryce Young (Will Reichard kick), 5-39 0:33	LSU 7 - UA 14
3rd	12:51	UA	Jameson Williams 58 yard pass from Bryce Young (Will Reichard kick no good), 2-58 0:13	LSU 7 - UA 20
	02:27	LSU	Jack Bech 8 yard pass from Max Johnson (Cade York kick), 14-89 5:55	LSU 14 - UA 20

	LSU	UA
FIRST DOWNS	16	16
RUSHES-YARDS (NET)	40-109	26-6
PASSING YDS (NET)	186	302
Passes Comp-Att-Int	17-33-1	24-37-0
TOTAL OFFENSE PLAYS-YARDS	73-295	63-308
Fumble Returns-Yards	0-0-0	0-0-0
Punt Returns-Yards	1-5-0	3-31-0
Kickoff Returns-Yards	2-18-0	1-22-0
Interception Returns-Yards	0-0-0	1-0-0
Punts (Number-Avg)	5-40.2	6-39.7
Fumbles-Lost	1-1	3-1
Penalties-Yards	6-30	9-64
Possession Time	31:16	28:44
Third-Down Conversions	5 of 18	4 of 13
Fourth-Down Conversions	5 of 7	0 of 1
Red-Zone Scores-Chances	2-3	2-2
Sacks By: Number-Yards	4-45	5-29

RUSHING: LSU - Tyrion Davis-Price 23-104; Armoni Goodwin 3-8; Corey Kiner 5-7; Brian Thomas Jr. 1-5; Max Johnson 8-minus 15. UA - Brian Robinson Jr. 13-18; Roydell Williams 2-9; Jameson Williams 1-1; Slade Bolden 1-0; Bryce Young 9-minus 22.

PASSING: LSU - Max Johnson 16-32-1-160; Avery Atkins 1-1-0-26. UA - Bryce Young 24-37-0-302.

RECEIVING: LSU - Jack Bech 5-33; Jaray Jenkins 4-54; Brian Thomas Jr. 3-28; Trey Palmer 2-36; Jack Mashburn 1-26; Jontre Kirklin 1-6; Armoni Goodwin 1-3. UA - Jameson Williams 10-160; John Metchie III 9-73; Slade Bolden 2-22; Roydell Williams 1-24; Cameron Latu 1-15; Brian Robinson Jr. 1-8.

INTERCEPTIONS: LSU - Jalyn Armour-Davis 1-0.

FUMBLES: LSU Tyrion Davis-Price 1-1. UA - Jameson Williams 1-0; Bryce Young 2-1.



SATURDAY, NOVEMBER 13 • BRYANT-DENNY STADIUM • TUSCALOOSA, ALA. ATTENDANCE: 97,011 • TV: SEC NETWORK

3 59

TUSCALOOSA, Ala. – The No. 2/3/2 University of Alabama football team defeated New Mexico State Saturday, 59-3, holding an opponent to 10-points-or-less for the second time this season and the 40th time since 2015.

Quarterback Bryce Young completed 21-of-23 passes for 270 yards and five touchdowns in just over two quarters of work. He tied his own record from earlier this season for the second-most touchdown passes in a game with five against the Aggies, recording all five of those scores in the first half.

Wide receiver Jameson Williams hauled in three touchdowns and racked up 158 yards on a team-high tying six catches. Brian Robinson Jr. moved up the all-time career rushing yards list to No. 17 thanks to his 99 yards on nine carries, including two that went for scores. Robinson Jr. also added five catches for 36 yards in the receiving game. Trey Sanders followed Robinson Jr., tallying 66 yards and a touchdown on 12 rushes.

Will Anderson Jr. added two sacks on the day to push his total to 14.5 this season, part of Alabama's seven sacks on the day. Defensive back Jalyn Armour-Davis led the Tide defense with six solo stops and added a pass breakup.

	1	2	3	4	Score	
New Mexico State	3	0	0	0	3	
Alahama	14	35	0	10	59	

SCORING SUMMARY

1st	05:35	NMSU	Ethan Albertson 50 yard field goal, 10-49 4:35	NMSU 3 - UA 0
	04:51	UA	Jameson Williams 50 yard pass from Bryce Young (Will Reichard kick), 2-71 0:44	NMSU 3 - UA 7
	00:14	UA	Cameron Latu 12 yard pass from Bryce Young (Will Reichard kick), 7-86 2:18	NSMU 3 - UA 14
2nd	13:15	UA	Brian Robinson Jr. 1 yard run (Will Reichard kick), 3-24 0:41	NMSU 3 - UA 21
	11:25	UA	Jameson Williams 32 yard pass from Bryce Young (Will Reichard kick), 2-34 0:30	NMSU 3 - UA 28
	07:54	UA	Brian Robinson Jr. 63 yard run (Will Reichard kick), 4-76 1:15	NMSU 3 - UA 35
	05:28	UA	Jameson Williams 7 yard pass from Bryce Young (Will Reichard kick), 6-22 2:11	NMSU 3 - UA 42
	00:15	UA	Jahleel Billingsley 5 yard pass from Bryce Young (Will Reichard kick), 8-92 1:27	NMSU 3 - UA 49
4th	14:12	UA	Trey Sanders 5 yard run (Will Reichard kick), 11-80 4:05	NMSU 3 - UA 56
	05:24	UA	Jack Martin 29 yard field goal, 14-55 4:53	NMSU 3 - UA 59

	NMSU	UA
FIRST DOWNS	10	30
RUSHES-YARDS (NET)	27-9	41-247
PASSING YDS (NET)	129	340
Passes Comp-Att-Int	19-31-0	30-37-0
TOTAL OFFENSE PLAYS-YARDS	58-138	78-587
Fumble Returns-Yards	0-0-0	0-0-0
Punt Returns-Yards	1-2-0	4-59-0
Kickoff Returns-Yards	4-27-0	1-15-0
Interception Returns-Yards	0-0-0	1-0-0
Punts (Number-Avg)	10-38.5	2-38.0
Fumbles-Lost	2-1	1-1
Penalties-Yards	3-15	4-37
Possession Time	29:27	30:33
Third-Down Conversions	3 of 15	8 of 12
Fourth-Down Conversions	1 of 1	0 of 0
Red-Zone Scores-Chances	0-0	6-6
Sacks By: Number-Yards	2-16	7-35

RUSHING: NMSU - Jonah Johnson 14-5; Weston Eget 1-4; Justice Powers 2-2; O'Maury Samuel 1-0; Alex Escobar 1-0; Juwaun Price 8-minus 2. UA - Brian Robinson Jr. 9-99; Trey Sanders 12-66; Jalen Milroe 5-26; Christian Leary 3-22; Demouy Kennedy 7-16; Roydell Williams 1-11; Bryce Young 4-7.

PASSING: NMSU - Jonah Johnson 19-30-0-129; Weston Eget 0-1-0-0. UA - Bryce Young 21-23-0-270; Paul Tyson 6-8-0-43; Jalen Milroe 2-5-0-17. Braxton Barker 1-1-0-10.

RECEIVING: NMSU - Terrell Warner 4-29; Cole Harrity 3-30; Thomaz Whitford 3-19; PJ Johnson III 3-11; Alex Escobar 2-12; Juwaun Price 2-3; Andre Bodison 1-19; Jared Wyatt 1-6. UA - Jameson Williams 6-158; John Metchie III 6-48; Brian Robinson Jr. 5-36; Javon Baker 2-21; Thaiu Jones-Bell 2-16; Traeshon Holden 2-11; Slade Bolden 1-13; Cameron Latu 1-12; Agiye Hall 1-10; Ja'Corey Brooks 1-9; Robbie Ouzts 1-8; Jahleel Billingsley 1-5; Christian Leary 1-minus 7.

INTERCEPTIONS: None.

FUMBLES: NMSU Terrell Warner 1-1; Juwaun Price 1-0. UA - Bryce Young 1-1.



WILL ANDERSON JR.

|||31

Dutchtown

Hampton, Ga.

LB / So. / 6-4 / 235 / 1L

- Defensive Player of the Week UA Coaching Staff Miami, Florida, Southern Miss, Ole Miss, Mississippi State, Tennessee, LSU, New Mexico State
- SEC Defensive Player of the Week (Florida)
- · Bednarik Award Player of the Week (Ole Miss)
- SEC Defensive Player of the Week (Ole Miss)
- · Bednarik Award Player of the Week (Mississippi State)
- Bronko Nagurski Player of the Week (Mississippi State)
- SEC Defensive Player of the Week (Mississippi State)
- Bednarik Award Player of the Week (LSU)
- SEC Defensive Player of the Week (LSU)
- Nagurski Trophy (Finalist)
- Bednarik Award (Semifinalist)
- Lombardi Award (Semifinalist)
- Walter Camp Player of the Year (Semifinalist)

SOPHOMORE (2021): Dominant edge defender who was named the FWAA-Shaun Alexander Freshman of the Year in 2020 ... the national leader in tackles for loss with 24 (-96 yards), a total that is good for third in the Alabama single-season ranks ... also contributed 12.5 sacks (-72 yards) to pace all Division I defenders and rank third in UA singleseason history ... accumulated 68 total tackles, good for second on UA, while adding a team-high six quarterback hurries and two pass breakups ... one of three finalists for the Nagurski Trophy, presented annually to the nation's top defensive player ... semifinalist for the Bednarik, Lombardi and Walter Camp Player of the Year awards ... selected as a midseason All-American by the Associated Press, The Sporting News and CBS Sports ... tabbed to the Bednarik, Butkus, Lombardi, Nagurski and Walter Camp Player of the Year watch lists entering 2021 ... selected as a preseason All-American by multiple outlets, earning first-team honors from the AP, TSN and Walter Camp ... also named a third-teamer by Pro Football Focus ... earned SEC Defensive Player of the Week honors for his efforts against Florida, Ole Miss, Mississippi State and LSU ... selected as the Bednarik Award Player of the Week for his play against the Rebels, Bulldogs and Tigers ... named the Bronko Nagurski Player of the Week for his efforts in Starkville ... earned defensive player of the week recognition from the UA coaching staff for his play against Miami, Florida, Southern Miss, Ole Miss, Mississippi State, Tennessee, LSU and New Mexico State. Miami: Led the Tide defense with nine stops, including one sack (-4 yards). Mercer: Exited the game early with a lower leg injury ... recorded three tackles with one for loss (-1 yard) in his limited minutes. Florida: Finished with seven total tackles while also adding a quarterback hurry ... his tackles total included a team-high and career-best 3.5 for loss (-8 yards). Southern Miss: Posted a team-high three tackles for loss (-15 yards) as part of his five stops ... added one sack (-10 yards) while also recording a quarterback hurry. Ole Miss: Picked up multiple weekly honors thanks to his standout performance against the Rebels ... totaled a teamhigh 2.5 tackles for loss (-9 yards) to go with one sack (-6 yards) as part of his nine total stops ... also added a pair of quarterback hurries. Texas A&M: Recorded six tackles against the Aggies. Mississippi State: Earned multiple national weekly honors for his dominant play in Starkville ... finished with four sacks (-35 yards) as part of his six total tackles ... became just the third player in Alabama history to record four-plus sacks in a game, joining Derrick Thomas and Lerov Cook ... also broke up one pass while being credited with six quarterback hurries by the Crimson Tide coaching staff. Tennessee: Led the Alabama defense in tackles with eight, including two more sacks (-3 yards). LSU: Finished with a game-high and career-best 12 tackles, including eight solo stops ... posted four tackles for loss (-13 yards) and 1.5 sacks (-8 yards) as part of his 12 stops ... also contributed two quarterback hurries and a pass breakup. New Mexico State: Made three tackles - all of which went for a loss (-8 yards) ... also contributed two sacks (-6 yards) to help the Tide defense accumulate a season-high tying seven (-35 yards) by day's end.

ANDERSON JR.'S CAREER STATISTICS

	s										
Year	G-S	TT	UT	AT	TFL	QBH	Sacks	FF	FR	PBU	INT
2020	13-13	52	33	19	10.5-52	8	7-39	1	0-0	0	0-0
2021	10-10	68	37	31	24-96	6	12.5-72	0	0-0	2	0-0
TOTAL	23-23	120	70	50	34.5-148	8 14	19.5-111	1	0-0	2	0-0

ANDERSON JR.'S CAREER BESTS							
Tackles	12 vs. LSU, 2021						
Tackles for Loss	4 (twice); last vs. LSU, 2021						
Yards Lost	35 at Mississippi State, 2021						
Sacks	4 at Mississippi State, 2021						
Yards Lost	35 at Mississippi State, 2021						
Quarterback Hurries	2 (five times); last vs. LSU, 2021						
Pass Breakups	1 (twice); last vs. LSU, 2021						
Forced Fumbles	1 vs. Florida, 2020						
Blocked Field Goal	1 vs. Notre Dame, 2020						



Defensive Player of the Week - UA Coaching Staff Miami, Mississippi State, Tennessee, New Mexico State

JUNIOR (2021): Versatile defensive back who earned the starting job at corner during the fall .. leads the UA defense with three interceptions, a total that is tied for fourth in the SEC and 20th nationally ... combined for 51 return yards on his three picks ... recorded 26 tackles, including one for loss (-1 yard), to go with four pass breakups and a quarterback hurry across nine starts ... selected as a defensive player of the week by the UA coaches for his play against Miami, Mississippi State, Tennessee and New Mexico State. Miami: Excelled in his first career start ... broke up a pass and notched two tackles from his corner spot. Florida: Returned to the field after missing the Mercer contest ... recorded his first career interception with a return of four yards ... added one tackle and pass breakup. Southern Miss: Totaled three tackles against the Golden Eagles. **Ole Miss:** Registered three tackles while also breaking up one pass in the Tide's SEC home opener. **Texas A&M:** Made two stops in College Station. **Mississippi State:** Recorded five tackles against the Bulldogs ... also tallied one quarterback pressure on the night. **Tennessee:** Picked off his second pass of the season, returning the interception 47 yards

... also contributed two tackles in the Homecoming matchup. **LSU:** Recorded his third interception of the season and second in as many games ... added two tackles to his stat line by night's end. **New Mexico State:** Led the Tide defense in tackles with six stops while adding one pass breakup.

ARN	ARMOUR-DAVIS' CAREER STATISTICS											
		T	ackle	Fumbles								
Year	G-S	TT	UT	AT	TFL	QBH	Sacks	FF	FR	PBU	INT	
2019	8-0	2	0	2	0-0	0	0-0	0	0-0	2	0-0	
2020	10-0	2	0	2	0-0	0	0-0	0	0-0	0	0-0	
2021	9-9	26	19	7	1-1	1	0-0	0	0-0	4	3-51	
TOTAL	27-9	30	19	11	1-1	1	0-0	0	0-0	6	3-51	

ARMOUR-DAVIS' CAREER BESTS								
Tackles	6 vs. New Mexico State, 2021							
Tackles for Loss	1 vs. Southern Miss, 2021							
Yards Lost	1 vs. Southern Miss, 2021							
Quarterback Hurr	ies 1 at Mississippi State, 2021							
Interceptions	1 (three times); last vs. LSU, 2021							
Return Yards	47 vs. Tennessee, 2021							
Pass Breakups	1 (six times); last vs. New Mexico State, 2021							



WR / So. / 6-2 / 195 / 1L

SOPHOMORE (2021): Talented wideout who built up a role in the absence of Jaylen Waddle a season ago ... earned a spot in the Tide's young receiver group this fall ... recorded seven catches for 101 yards and a touchdown in seven games of action. **Miami:** Totaled 21 yards on three catches against the Hurricanes. **Mercer:** Saw time against the Bears. **Florida:** Worked on special teams in Gainesville. **Southern Miss:** Finished with two catches for 59 yards ... caught his first career touchdown from 24 yards out for the Tide's final score of the night. **Tennessee:** Saw time on Homecoming but did not record any stats. **LSU:** Worked on special teams against the Bayou Bengals. **New Mexico State:** Caught two passes for 21 yards on the day.

BAK	BAKER'S CAREER STATISTICS											
		Receiving										
Year	G-S	Att.	Yds.	Avg.	TD	LP	Rec.	Yds.	Avg.	TD	LP	
2020	9-0	0	0	0.0	0		2	15	7.5	0	15	
2021	7-0	0	0	0.0	0		7	101	14.4	1	35	
TOTAL	16-0	0	0	0.0	0		9	116	12.9	1	35	

BAKER'S CAREER BE	STS
Receptions	3 vs. Miami, 2021
Receiving Yards	59 vs. Southern Miss, 2021
Long Reception	35 vs. Southern Miss, 2021
Touchdowns	1 vs. Southern Miss, 2021



Birmingham, Ala. Spain Park

OB / R-Jr. / 6-1 / 202 / SO

JUNIOR (2021): Local product who serves as one of the Tide's backup guarterbacks ... son of former Alabama quarterback Jay Barker. New Mexico State: Earned his first career playing time, finishing 1-for-1 for a 10-yard gain.

		Passing		Rushing							
Year	G-S	Com-Att-Int	Pct.	Yds	TD	LP	No.	Yds	Avg.	TD	LF
2021	1-0	1-1-0	100.0	10	0	10	0	0	0.0	0	

BARKER'S CAREER BESTS

Completions	1 vs. New Mexico State, 2021
Attempts	1 vs. New Mexico State, 2021
Passing Yards	10 vs. New Mexico State, 2021
Long Pass	10 vs. New Mexico State, 2021



JORDAN BATTLE

|||9

Fort Lauderdale, Fla. St. Thomas Aquinas

DB / Jr. / 6-1 / 210 / 2L

- **Defensive Player of the Week UA Coaching Staff** Ole Miss. Mississippi State, LSU, New Mexico State
- Special Teams Player of the Week UA Coaching Staff Mercer, LSU

JUNIOR (2021): The Tide's starting strong safety who returns a wealth of knowledge ... totaled 55 tackles to rank third on the UA defense ... added two pass breakups and a pair of interceptions totaling 69 yards, one of which he returned for a 40-yard touchdown ... tabbed to the Thorpe Award Watch List in 2021 ... also selected as a preseason third team All-American by Pro Football Focus ... named one of the special teams players of the week by the UA coaches for his efforts at Florida and against LSU ... picked up defensive player of the week accolades from the coaches for his play against Ole Miss, Mississippi State, LSU and New Mexico State. Miami: Recorded five tackles in Atlanta. Mercer: Totaled three tackles in the Tide's home opener. Florida: Finished with four tackles in The Swamp ... made a key stop on the opening kickoff to down the returner at the Gators' 17. Southern Miss: Led the Tide defense with seven tackles on the night. Ole Miss: Posted nine total tackles and came up big on multiple occasions throughout the night ... set the tone early, stopping the Rebels on fourth down of their opening drive. Texas A&M: Recorded five tackles to go with a pass breakup in College Station. Mississippi State: Picked off two passes

in the game, including one that he returned 40 yards for a pick-six ... the interception for a score was the second of his career and the Tide's first this season ... finished with seven total tackles and added one pass breakup to go with the picks. Tennessee: Contributed two tackles against the Volunteers. LSU: Selected as both a defensive and special teams player of the week by the Alabama coaches for his standout play against the Tigers ... tied for second on the UA defense with nine total tackles ... one of his stops came on a fake punt to keep LSU from scoring on the trick play. New Mexico State: Totaled five tackles to rank second on the defense ... directed a Tide secondary that limited the Aggies to only 129 yards passing on the day.

BATTLE'S CAREER STATISTICS

Tackles							Fumbles					
Year	G-S	TT	UT	AT	TFL	QBH	Sacks	FF	FR	PBU	INT	
2019	13-4	30	18	12	2-6	0	1-4	0	1-4	2	1-0	
2020	13-12	66	39	27	3-7	0	0-0	0	0-0	4	1-45	
2021	10-10	55	29	26	0-0	0	0-0	0	0-0	2	2-69	
TOTAL	36-26	151	86	65	5-13	0	1-4	0	1-4	8	4-114	

BATTLE'S CAREER BESTS

Tackles	11 at Ole Miss, 2020					
Tackles for Loss	1 (three times); last vs. Florida, 2020					
Yards Lost	4 at South Carolina, 2019					
Sacks	1 at South Carolina, 2019					
Yards Lost	4 at South Carolina, 2019					
Interceptions	2 at Mississippi State, 2021					
Return Yards	69 at Mississippi State, 2021					
Touchdowns (INT return)	1 (twice); last at Miss. State, 2021					
Pass Breakups 1 (eight	times); last at Mississippi State, 2021					
Fumble Recoveries	1 vs. Southern Miss, 2019					
Fumble Return Yards	4 vs. Southern Miss, 2019					



TE / Jr. / 6-4 / 230 / 2L

JUNIOR (2021): Athletic tight end who is dynamic with the ball in his hands ... came on late in his sophomore campaign and has built on that experience this season ... totaled 12 catches for 191 yards and three scores in his 10 games of action ... also added one kickoff return for 17 yards ... selected to the Mackey Award Watch List, presented annually to the nation's top tight end. Miami: Entered off the bench against the Hurricanes, seeing time on offense and special teams ... returned one kickoff for a 17-yard gain. Mercer: Saw time against the Bears. Florida: Recorded his first catch and touchdown of the season, finding the end zone from 26 yards out. Southern Miss: Eclipsed the 100-yard mark for the first time in his career with a team-high 105 receiving yards on five catches ... added his second touchdown in as many games, this one from 16 yards out. Ole Miss: Caught four passes on the night, three of which went for a first down ... totaled 47 vards with a long reception of 19. Texas A&M: Was targeted but did not have a catch in College Station. Mississippi State: Saw time against the Bulldogs but did not record any stats. Tennessee: Recorded one catch for eight vards on Homecoming. LSU: Worked on offense for the night.

New Mexico State: Recorded his third touchdown of the season, finding the end zone from five yards out against the Aggies.

BILLINGSLEY'S CAREER STATISTICS

Rushing						Receiving					
Year	G-S	Att.	Yds.	Avg.	TD	LP	Rec.	Yds.	Avg.	TD	LP
2019	9-0	0	0	0.0	0		2	16	8.0	0	19
2020	12-4	1	-3	-3.0	0		18	287	15.9	3	34
2021	10-1	0	0	0.0	0		12	191	15.9	3	33
TOTAL	31-5	1	-3	-3.0	0		32	494	15.4	6	34

KICKOFF RETURNS

Year	G	No.	Yards	Avg.	TD	LP
2020	3	5	89	17.8	0	27
2021	1	1	17	17.0	0	17
TOTAL	4	6	106	17.7	0	27

BILLINGSLEY'S CAREER BESTS

Receptions	5 vs. Southern Miss, 2021
Receiving Yards	105 vs. Southern Miss, 2021
Long Reception	34 vs. Kentucky, 2020
Touchdowns	1 (six times); last vs. New Mexico State, 2021
Rushes	1 vs. Florida, 2020
Kickoff Returns	3 vs. Florida, 2020
Kickoff Return Ya	rds 66 vs. Florida, 2020
Long Kickoff Retu	rn 27 vs. Florida, 2020



LB / Fr. / 6-2 / 232 / HS

FRESHMAN (2021): Talented linebacker prospect from Texas ... carved out a role on special teams while working towards a spot in the Tide's deep linebacker group ... totaled three tackles on kickoff coverage. **Miami:** Saw his first collegiate action against the Hurricanes, working on special teams ... recorded one tackle on kickoff coverage. Mercer: Worked on special teams against the Bears. Florida: Saw time in Gainesville. Southern Miss: Made a big stop on the Tide's first kickoff of the game to set the tone early. Ole Miss: Recorded one tackle on kickoff coverage in the Tide's SEC home opener. Mississippi State: Saw time on special teams against the Bulldogs. Tennessee: Contributed on special teams in the Homecoming matchup.

BLA	CKS	HIRI	E'S I	CAR	EER	STAT	ISTIC	S			
		Т	ackle	es				Fum	nbles		
Year	G-S	TT	UT	AT	TFL	QBH	Sacks	FF	FR	PBU	INT
2021	7-0	3	2	1	0-0	0	0-0	0	0-0	0	0-0
BLA	CKS	HIRI	E'S I	CAR	EER	BEST	S				
Tackle	es				1 (th	ree tim	nes); las	t vs.	Ole	Miss,	2021



WR / R-Jr. / 5-11 / 191 / 2L

Special Teams Player of the Week - UA Coaching Staff Southern Miss, Mississippi State, LSU, New Mexico State

||| 18

BOLDEN

West Monroe, La.

West Monroe

SLADE

JUNIOR (2021): One of the Tide's most reliable wideouts ... can contribute at wideout, on special teams and at guarterback in the Wildcat formation ... recorded 23 receptions for 224 yards and a touchdown ... also rushed once from the guarterback spot ... added nine punt returns for 98 yards to go with five kickoff returns for a total of 67 yards ... selected as one of the Alabama coaching staff's special teams players of the week for his efforts against Southern Miss, Mississippi State, LSU and New Mexico State. Miami: Totaled three receptions for 25 yards in his start at wideout ... added three punt returns for a combined 20 yards. Mercer: Contributed on special teams and at wideout ... returned one kickoff for 24 yards and added three punt returns for 29 combined yards ... also caught one pass for an 18-yard gain and a Tide first down. Florida: Caught three passes for 19 yards against the Gators. Southern Miss: Recorded two catches for 27 yards on the night ... also provided key blocks on special teams to help the Tide roll up 177 yards on kickoff returns. Ole Miss: Converted three first downs on his four receptions for a combined 58 yards. Texas A&M: Caught two passes for 16 yards against the Aggies. Mississippi State: Played through injury to help contribute on both special teams and offense ... caught two passes for nine yards. Tennessee: Finished with 16 yards on three receptions against the Volunteers ... also returned one kickoff for a 10-yard gain. LSU: Contributed on punt coverage and punt returns ... added two receptions for 22 yards in the passing game ... also rushed one time out of the Wildcat and recorded one tackle. New Mexico State: Made an impact in the return game, returning a pair of punts and one kickoff ... combined for 37 yards on his two punts with a long of 24 while adding 15 yards on his kick return ... added one catch for 13 yards as a wideout.

BOL	DEN'S	S CA	REE	R ST	ATIS	TIC	S				
		Rus	hing					Reco	eiving		
Year	G-S	Att.	Yds.	Avg.	TD	LP	Rec.	Yds.	Avg.	TD	LP
2018	1-0	0	0	0.0	0		0	0	0.0	0	
2019	13-0	4	10	2.5	0	5	2	34	17.0	0	20
2020	13-3	1	1	1.0	0	1	24	270	11.2	1	30
2021	10-5	1	0	0.0	0	0	23	224	9.7	1	29
TOTAL	37-8	6	11	1.8	0	5	49	528	10.8	2	30
	Pa	assin	g					Ru	shing		
Year			-	t Pct.	Yds	. TD	LP		shing 'ds. Av	/g. T	'D LP
Year 2019		Com-	-	t Pct. 100.		. TD 1	6 LP		'ds. Av	-	D LP 0 5
	G-S (1-0	Com- 1-1	Att-In					No. Y	'ds. Av	-	
2019	G-S (1-0	Com- 1-1	Att-In 1-0			1	6	No. Y	'ds. Av	-	
2019 PUNT	G-S (1-0	<u>Com-/</u> 1-1 RNS	Att-In 1-0	100.	06	1 rds	6 A	No. Y 2	<u>′ds. Av</u> 7 3.	-	05
2019 PUNT Year	G-S (1-0	Com-/ 1- RNS G	Att-In 1-0	100.1	0 6 Yai	1 r ds	6 A	<u>No. Y</u> 2 vg.	<u>'ds. Av</u> 7 3. <u>TD</u>	-	05

TOTAL	15	16	147	9.2	0	25
KICKOFF	RETURN	S				
Year	G	No.	Yards	Avg.	TD	LP
2020	3	0	0	0.0	0	
2021	10	5	67	13.4	0	24
TOTAL	13	5	67	13.4	0	24

Tackles Fumbles Year G-S TT UT AT TFL QBH Sacks FF FR PBU INT 2019 13-0 6 4 2 0-0 0 0-0 1 0-0 0 0-0

BOLDEN'S CAREER BESTS Receptions 6 at Tennessee, 2020 **Receiving Yards** 94 at Tennessee, 2020 Long Reception 30 at Tennessee, 2020 Touchdowns (Receiving) 1 (twice); last vs. Mercer, 2021 Rushes 1 (six times); last vs. LSU, 2021 **Rushing Yards** 5 vs. Ole Miss, 2019 5 vs. Ole Miss, 2019 Long Rush Completions 1 vs. Tennessee, 2019 Attempts 1 vs. Tennessee. 2019 Passing Yards 6 vs. Tennessee, 2019 6 vs. Tennessee, 2019 Long Pass Touchdowns (Passing) 1 vs. Tennessee, 2019 **Kickoff Returns** 2 vs. Ole Miss, 2021 24 vs. Mercer, 2021 **Kickoff Return Yards** 24 vs. Mercer, 2021 Long Kickoff Return Punt Returns 4 vs. Mississippi State, 2020 **Punt Return Yards** 49 vs. New Mexico State, 2021 Long Punt Return 25 vs. Mercer, 2021 2 at Auburn, 2019 Tackles Forced Fumbles 1 at Auburn, 2019



Glasgow, Ky. Glasgow

OL / R-So. / 6-5 / 293 / 1L

SOPHOMORE (2021): Talented young offensive lineman for the Crimson Tide who can play a variety of positions ... earned playing time in one game this season, playing 19 snaps in a win over New Mexico State



DB / So. / 6-0 / 190 / 1L

SOPHOMORE (2021): Versatile defensive back who can play multiple positions in the Tide secondary . totaled 34 tackles, including 3.5 for loss (-14 yards) and half a sack (-3 yards) ... added a team-high five pass breakups and a quarterback hurry to his totals. Miami: Made the start at safety in the opener ... broke up one pass and added five tackles, including one for loss (-2 yards). Mercer: Recorded one tackle against the Bears. Florida: Finished with two tackles, a quarterback hurry and one pass breakup in his start at The Swamp. Southern Miss: Totaled three tackles on the night. Ole Miss: Saw time against the Rebels but did not record any stats. Texas A&M: Led the Alabama defense with 11 tackles, including a team-high two for loss (-9 yards). **Mississippi State:** Recorded half a sack (-3 yards) as part of his five total tackles on the night. Tennessee: Rotated in the Tide secondary but did not record any stats. LSU: Broke up a pair of passes while adding one tackle against the Tigers. New Mexico State: Tied for the team lead in tackles with six stops while also breaking up one pass on the day.

BRANCH'S CAREER STATISTICS

		Т	ackle	es				Fum	nbles		
Year	G-S	TT	UT	AT	TFL	QBH	Sacks	FF	FR	PBU	INT
2020	12-3	27	19	8	0.5-0	1	0-0	0	0-0	7	2-30
2021	10-3	34	21	13	3.5-14	1	0.5-3	0	0-0	5	0-0
TOTAL	22-6	61	40	21	4-14	2	0.5-3	0	0-0	12	2-30

BRANCH'S CAREER	BESTS
Tackles	11 at Texas A&M, 2021
Tackles for Loss	2 at Texas A&M, 2021
Yards Lost	9 at Texas A&M, 2021
Sacks	0.5 at Mississippi State, 2021
Yards Lost	3 at Mississippi State, 2021
Quarterback Hurries	1 (twice); last at Florida, 2021
Interceptions	1 (twice); last at Arkansas, 2020
Return Yards	30 vs. Auburn, 2020
Pass Breakups	3 vs. Ohio State, 2020





Baltimore, Md. St. Frances Academy

LB / So. / 6-3 / 220 / SQ

SOPHOMORE (2021): Redshirted in his first season ... plays a role on special teams and in UA's passrush game in year two ... accumulated 13 total tackles, including one for loss (-1 yard), to go with a quarterback hurry ... also blocked a punt that was returned for a touchdown against Mercer. Miami:

1 vs. New Mexico State. 2021

9 vs. New Mexico State, 2021

9 vs. New Mexico State, 2021

1 at Texas A&M 2021

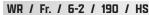
Earned his first career playing time, recording two tackles. Mercer: Came up big on special teams, blocking a punt that was returned 33 yards for a Tide touchdown ... also contributed three tackles and a quarterback hurry against the Bears. Florida: Recorded a pair of tackles in Gainesville. Southern Miss: Finished with three tackles on the night. Ole Miss: Saw time on defense and special teams against the Rebels. Texas A&M: Earned minutes in College Station. Mississippi State: Worked on defense and special teams on the night. Tennessee: Saw time against the Volunteers. LSU: Helped to provide pressure off the edge for the Tide ... posted one tackle by night's end. New Mexico State: Recorded a tackle for loss (-1 yard) as part of his two stops against the Aggies.

BRA	BRASWELL'S CAREER STATISTICS											
Tackles							Fumbles					
Year	G-S	TT	UT	AT	TFL	QBH	Sacks	FF	FR	PBU	INT	
2021	10-0	13	7	6	1-1	1	0-0	0	0-0	0	0-0	

BRASWELL'S CAREER BESTS

Tackles	3 (twice); last vs. Southern Miss, 2021
Tackles for Loss	1 vs. New Mexico State, 2021
Yards Lost	1 vs. New Mexico State, 2021
Quarterback Hurries	1 vs. Mercer, 2021
Blocked Punt	1 vs. Mercer, 2021





Special Teams Player of the Week - UA Coaching Staff Texas A&M, Mississippi State


FRESHMAN (2021): One of the top wideouts in the most recent recruiting cycle ... working to carve out a role in the Tide's young wide receiver rotation while seeing time on special teams ... named one of the special teams players of the week by the UA coaches for his play at Texas A&M and Mississippi State. Miami: Saw his first career playing time. Mercer: Worked on special teams and at wideout. Florida: Earned minutes against the Gators. Southern Miss: Saw time on offense and special teams. Ole Miss: Worked in the Tide's SEC home opener. Texas A&M: Blocked an Aggie punt early in the third guarter that was returned for an Alabama touchdown ... the score pulled the Tide to within seven coming out of the halftime break. Mississippi State: Continued to make an impact on special teams, nearly blocking a punt ... also filled in as a return man on kickoff next to Jameson Williams while seeing time at wideout late in the game. Tennessee: Saw time against the Vols but did not record any stats. LSU: Earned minutes on special teams and offense. New Mexico State: Recorded his first career catch for a gain of nine yards.

BROOKS' CAREER STATISTICS

		Rus	shing		Receiving						
Year	G-S	Att.	Yds.	Avg.	TD	LP	Rec.	Yds.	Avg.	TD	LP
2021	10-0	0	0	0.0	0		1	9	9.0	0	9

BROOKS' CAREER BESTS

Recentions **Receiving Yards** Long Reception **Blocked Punt**



JUNIOR (2021): Played in eight games for the Crimson Tide with one start at right guard ... has played 75 snaps this season. Miami: Played five snaps in Atlanta against the Hurricanes. Mercer: Earned three snaps in the home opener. Southern Miss: Totaled 12 snaps against the Golden Eagles. Ole Miss: Earned two snaps at guard. Mississippi State: Played the final series of the 49-9 win in Starkville, earning four snaps. Tennessee: Saw action on four snaps against the Volunteers off the bench. LSU: Played one snap at right guard against the Tigers for Emil Ekiyor Jr. New Mexico State: Made his first career start, getting the nod at left guard ... played 44 snaps with one knockdown block ... allowed one sack ... opened holes for 247 rushing yards ... did not allow a sack, hurry or quarterback hit as the Tide racked up 340 passing yards



P / R-Fr. / 6-6 / 216 / TR

REDSHIRT FRESHMAN (2021): Australian punter who joined the Crimson Tide this summer ... won the starting spot during fall camp ... punted 29 times for 1,128 yards with a long of 48 ... forced 11 fair catches while dropping nine punts inside the 20. Miami: Got the start at punter in the season opener

.. totaled two punts for 62 yards with a long of 36. Mercer: Punted three times for 130 combined yards to average 43.3 yards per boot. Florida: Saw his most extensive work to date ... totaled 170 yards on four boots with a long of 48 ... averaged 42.5 yards per punt and forced two fair catches. Southern Miss: Forced one fair catch on his two punts totaling 78 yards. Ole Miss: Called on to punt once, totaling 37 yards on the kick. Texas A&M: Punted four times for 140 yards with a long of 43 ... dropped two of his boots inside the 20 while forcing one fair catch. Mississippi State: Dropped two punts inside the 20 and forced one fair catch across his three boots in Starkville ... totaled 112 yards on the three punts with a long kick of 45 yards. Tennessee: Punted twice for a combined 85 yards while forcing one fair

catch. LSU: Called on for his most extensive work to-date ... punted six times for 238 yards to average of 39.7 yards per boot with a long of 47 ... forced three fair catches while dropping three punts inside the 20. New Mexico State: Punted twice for 76 total yards ... dropped one boot inside the Aggies' 20.

BUR	BURNIP'S CAREER STATISTICS (AT ALABAMA)										
PUNTS	S					In			Ret.	Net	Net
Year	G-S	No.	Yds	Avg.	Lng	20	50+	Blk	Yds	Yds	Avg.
2021	10-10	29	1,128	38.9	48	9	0	0	47	1,081	37.3

BURNIP'S CAREER BESTS (AT ALABAMA)

Punts	6 vs. LSU, 2021
Punt Yards	238 vs. LSU, 2021
Long Punt	48 at Florida, 2021
Average	43.3 (three punts) vs. Mercer, 2021





Powder Springs, Ga. McEachern

DL / So. / 6-3 / 326 / 1L

SOPHOMORE (2021): Adds depth to the Tide's deep defensive line rotation ... totaled two tackles, including a sack (-9 yards) in three games of action. Miami: Earned minutes off the bench in Atlanta. Mercer: Saw time against the Bears. Southern Miss: Finished with two tackles on the night, including his first career sack (-9 yards).

BUR	BURROUGHS' CAREER STATISTICS												
		Т	ackle	Fumbles									
Year	G-S	TT	UT	AT	TFL	QBH	Sacks	FF	FR	PBU	INT		
2020	6-0	5	4	1	0-0	0	0-0	0	0-0	0	0-0		
2021	3-0	2	2	0	1-9	0	1-9	0	0-0	0	0-0		
TOTAL	9-0	7	6	1	1-9	0	1-9	0	0-0	0	0-0		

BURROUGHS'	CAREER BESTS
Tackles	2 (three times); last vs. Southern Miss, 2021
Tackles for Loss	1 vs. Southern Miss, 2021
Yards Lost	9 vs. Southern Miss, 2021
Sacks	1 vs. Southern Miss, 2021
Yards Lost	9 vs. Southern Miss, 2021



OL / So. / 6-4 / 325 / 1L

Offensive Player of the Week - UA Coaching Staff Ole Miss

SOPHOMORE (2021): An athletic and physical lineman who has found his role at left guard for the Crimson Tide ... earned starts in nine games this year ... helps an Alabama offensive front that

is opening holes and providing time for the nation's No. 3 scoring offense (44.6 ppg) and pass efficiency offense (178.05), the No. 1 third-down conversion percentage (56.6), the No. 6 red zone offense (.940) and the No. 11 passing offense (322.6 ypg) ... has allowed just one sack while surrendering 4.5 quarterback hits and six pressures ... accounted for 10 knockdown blocks ... played 656 snaps over nine games. Miami: Made his first career start at Alabama, opening the game at left guard ... helped the Tide account for 501 yards of total offense, including 354 yards through the air ... did not allow a sack or a pressure and added one knockdown block. Mercer: Opened holes for the Tide to rush for 158 yards and pass for 266 ... did not allow a sack and recorded two knockdown blocks ... surrendered one pressure ... provided time for guarterback Bryce Young to complete 19-of-27 passes with three going for touchdowns. Florida: Played all 72 snaps at left guard ... did not allow a sack and provided time for Young to throw for 240 yards and three touchdowns. Southern Miss: Blocked for a season-high to date 606 yards of total offense ... opened holes for 211 rushing yards and 395 passing yards ... provided time for the Tide to complete 23-of-26 passes and record six touchdowns ... did not allow a sack or a pressure and had one knockdown block. Ole Miss: Part of an offensive line that was awarded offensive player of the week accolades as a group against the Rebels ... started and played 79 snaps at left guard ... did not allow a sack, pressure or quarterback hit ... helped the Tide roll up 210 rushing yards as Brian Robinson Jr. accumulated 171 yards and four touchdowns on 36 carries ... blocked for 451 yards of total offense as the Tide possessed the ball for 38 minutes in the game. Texas A&M: Helped the Crimson Tide churn out 522 yards of total offense and score 38 points in defeat ... had a knockdown block and helped Robinson Jr. record his second straight 100-yard rushing game with 147 yards on 6.1 yards per carry ... did not allow a sack. Mississippi State: Helped clear a path for 195 rushing yards as the Tide accounted for 544 yards of total offense ... provided time for Young to complete 20-of 28 passes for 349 yards and four touchdowns surrendered half of a sack on 28 drop backs. Tennessee: Played a career-high 92 snaps as the Crimson Tide rolled up 574 yards of total offense with 203 yards rushing and 371 yards through the

air ... had two knockdown blocks ... did not allow a sack ... opened holes for Robinson Jr. to rush for 107 yards and three touchdowns ... the Tide finished with five rushing touchdowns while averaging 6.2 yards per play. **LSU:** Started at left guard and played 66 snaps against the Tigers. **New Mexico State:** Did not play due to a wrist injury.



Offensive Player of the Week - UA Coaching Staff Miami, Ole Miss

JUNIOR (2021): Earned the starting job a center in preseason camp ... an athletic and cerebral lineman who is in his third year with the program ... made nine starts this year ... helps an Alabama offensive front that is opening holes and providing time for the nation's No. 3 scoring offense (44.6 ppg) and pass efficiency offense (178.05), the No. 1 thirddown conversion percentage (56.6), the No. 6 red zone offense (.940) and the No. 11 passing offense (322.6 ypg) ... allowed 4.5 sacks while surrendering just 2.5 quarterback hits and one pressure ... accounted for 12 knockdown blocks ... recorded 597 snaps over nine games ... earned offensive player of the week honors from the Alabama coaching staff following his play against Miami in week one and again for his efforts following the win over Ole Miss. Miami: Made his first career start at center for the Crimson Tide ... recorded the highest grade among the starters ... helped the Tide account for 501 yards of total offense, including 354 yards through the air ... did not allow a sack or a pressure and added three knockdown blocks. Mercer: Opened holes for the Tide to rush for 158 yards and pass for 266 ... did not allow a sack and recorded one knockdown block ... provided time for quarterback Bryce Young to complete 19-of-27 passes with three going for touchdowns. Florida: Played all 72 snaps at center ... did not allow a sack and provided time for Young to throw for 240 yards and three touchdowns. Southern Miss: Blocked for a seasonhigh to date 606 yards of total offense ... opened holes for 211 rushing yards and 395 passing vards ... provided time for the Tide to complete 23-of-26 passes and record six touchdowns ... did not allow a pressure but did surrender one sack ... did not commit a penalty. Ole Miss: Part of a line that was awarded offensive player of the week accolades as a group against the Rebels ... started and played 79 snaps at center ... allowed 1.5 sacks but added two knockdown blocks and did not give up any other pressures or quarterback hits ... helped the Tide roll up 210 rushing yards as Brian Robinson Jr. accumulated 171 yards and four touchdowns on 36 carries ... blocked for 451 yards of total offense as the Tide possessed the ball for 38 minutes in the game. Texas A&M: Helped the Crimson Tide churn out 522 yards of total offense and score 38 points in defeat ... did not allow a sack, pressure or guarterback hit while helping Robinson Jr. record his second straight 100-yard rushing game with 147 yards on 6.1 yards per carry. Mississippi State: Started his seventh straight game at center ... helped the Crimson Tide roll up 544 yards of total offense, including 195 yards on the ground ... protected for 349 passing vards and four touchdowns as the Tide scored 49 points in Starkville ... accounted for one knockdown block. Tennessee: Played a career-high 92 snaps as the Crimson Tide rolled up 574 yards of total offense with 203 yards rushing and 371 yards through the air ... had a team-high four knockdown blocks ... opened holes for Robinson Jr. to rush for 107 yards and three touchdowns ... the Tide finished with five rushing touchdowns while averaging 6.2 yards per play. **LSU:** Started at center but left the game after seven plays with a sprained ankle. **New Mexico State:** Did not play due to an ankle injury.



DL / Jr. / 6-3 / 307 / 2L

Defensive Player of the Week - UA Coaching Staff Texas A&M

JUNIOR (2021): A consistent presence in the middle of the Alabama defensive front ... recorded 11 tackles, including 2.5 for loss (-9 yards) ... added one sack (-4 yards) and a quarterback pressure ... selected to the Nagurski Trophy Watch List to start his junior campaign ... named one of the defensive players of the week by the Alabama coaching staff for his play at Texas A&M. Miami: Helped the Tide defense limit UM to only 87 yards rushing on the day. Mercer: Recorded a sack (-4 yards), one of UA's three against the Bears. Florida: Finished with three tackles, including one for loss (-3 yards) in Gainesville. Southern Miss: Pressured the USM quarterback while adding one tackle on the night. Ole Miss: Registered one tackle against the Rebels. Texas A&M: Played a key role in helping the Tide defensive front limit the Aggies to only 94 yards rushing ... totaled one tackle while sticking to his assignments along the line all evening. Mississippi State: Rotated in along the defensive front in Starkville. Tennessee: Finished with one tackle on the night, including half a stop for a loss (-2 yards). LSU: Helped provide a push up the middle as the Tide defensive front applied constant pressure all night ... finished with two tackles to his stat line. New Mexico State: Recorded one tackle on the day.

DAL	DALE'S CAREER STATISTICS											
		Т	ackle	Fumbles								
Year	G-S	TT	UT	AT	TFL	QBH	Sacks	FF	FR	PBU	INT	
2019	10-10	17	б	11	3-8	1	1-6	0	1-0	0	0-0	
2020	13-12	22	8	14	1-2	0	0-0	0	1-0	2	0-0	
2021	10-9	11	9	2	2.5-9	1	1-4	0	0-0	0	0-0	
TOTAL	33-31	50	23	27	6.5-19	2	2-10	0	2-0	2	0-0	

DALE'S CAREER B	IESTS
Tackles	6 vs. Georgia, 2020
Tackles for Loss	1 (five times); last at Florida, 2021
Yards Lost	6 at South Carolina, 2019
Sacks	1 (twice); last vs. Mercer, 2021
Yards Lost	6 at South Carolina, 2019
Quarterback Hurries	1 (twice); last vs. Southern Miss, 2021
Pass Breakups	2 vs. Georgia, 2020
Fumble Recoveries	1 (twice); last at Arkansas, 2020



|||92 JUSTIN EBOIGBE

Forest Park. Ga. Forest Park

DL / Jr. / 6-5 / 285 / 2L

JUNIOR (2021): Returns a wealth of experience along the defensive front ... totaled 15 tackles, including half a sack (-1 yard) to go with a quarterback hurry and one pass breakup ... also added two fumble recoveries as a junior. Miami: Recorded three tackles in the season opener. Mercer: Broke up a pass at the line while helping to limit the Bears to only 168 yards passing on the day. Florida: Totaled one stop in Gainesville. Southern Miss: Applied one pressure while adding a tackle on the night. Ole Miss: Recovered a Matt Corral fumble that the UA offense turned into points also contributed two tackles against the Rebels. Texas A&M: Rotated in along the defensive front in College Station. Mississippi State: Recorded one tackle against the Bulldogs. Tennessee: Posted three tackles in the Homecoming matchup. LSU: Notched three tackles on the night. New Mexico State: Recovered his second fumble of the season ... also contributed one tackle, including half a sack (-1 yard).

EBO	EBOIGBE'S CAREER STATISTICS											
		T	ackle	Fumbles								
Year	G-S	TT	UT	AT	TFL	QBH	Sacks	FF	FR	PBU	Int	
2019	10-2	10	6	4	3-4	1	1.5-2	0	0-0	0	0-0	
2020	13-9	19	10	9	0.5-1	3	0-0	0	0-0	0	1-4	
2021	10-3	15	7	8	0.5-1	1	0.5-1	0	2-0	1	0-0	
TOTAL	33-14	44	23	21	4-6	5	2-3	0	2-0	1	1-4	

Tackles	4 vs. Western Carolina, 2019
Tackles for Loss	2 vs. Western Carolina, 2019
Yards Lost	3 vs. Western Carolina, 2019
Sacks	1 vs. Western Carolina, 2019
Yards Lost 1 (th	nree times); last vs. New Mexico State, 2021
Quarterback Hurries	1 (five times); last vs. Southern Miss, 2021
Interceptions	1 vs. Georgia, 2020
Return Yards	4 vs. Georgia, 2020
Pass Breakups	1 vs. Mercer, 2021
Fumble Recoveries	1 (twice); last vs. New Mexico State, 2021



OL / R-Jr. / 6-3 / 324 / 2L

Offensive Player of the Week - UA Coaching Staff Ole Miss

JUNIOR (2021): Athletic offensive lineman who can play multiple positions up front ... earned the starting job at right guard a season ago and

returned there for his junior campaign ... a veteran of 23 career starts at guard ... helps an Alabama offensive front that is opening holes and providing time for the No. 3 scoring offense (44.6 ppg) and pass efficiency offense (178.05), the No. 1 thirddown conversion percentage (56.6), the No. 6 red zone offense (.940) and the No. 11 passing offense (322.6 ypg) ... allowed just half of a sack in 10 starts while surrendering seven guarterback pressures and four quarterback hits ... accounted for eight knockdown blocks ... earned 676 snaps over 10 games ... selected as a preseason second team All-American by the Associated Press while picking up third-team accolades from Pro Football Focus

... also named to the Lombardi Award Watch List ... part of an Alabama front that earned player of the week honors from the UA coaching staff following the win over Ole Miss. Miami: A veteran presence in the middle of the Crimson Tide offensive front ... helped the Tide account for 501 yards of total offense, including 354 yards through the air ... did not allow a sack and had one knockdown block. Mercer: Opened holes for the Tide to rush for 158 yards and pass for 266 ... did not allow a sack and recorded one knockdown block while allowing one quarterback hit ... provided time for quarterback Bryce Young to complete 19-of-27 passes with three going for touchdowns. Florida: Played all 72 snaps at right guard ... did not allow a sack and provided time for Young to throw for 240 yards and three touchdowns. Southern Miss: Blocked for a seasonhigh to date 606 yards of total offense ... opened holes for 211 rushing yards and 395 passing yards ... provided time for the Tide to complete 23-of-26 passes and record six touchdowns ... did not allow a sack or a pressure and had one knockdown block. Ole Miss: Part of a line that was awarded offensive player of the week accolades as a group against the Rebels ... started and played 77 snaps at guard ... allowed half of a sack but added a knockdown block ... helped the Tide roll up 210 rushing yards as Brian Robinson Jr. accumulated 171 vards and four touchdowns on 36 carries ... blocked for 451 yards of total offense as the Tide possessed the ball for 38 minutes in the game. Texas A&M: Helped the Crimson Tide churn out 522 yards of total offense and score 38 points in defeat ... had a knockdown block and helped Robinson Jr. record his second straight 100-yard rushing game with 147 yards on 6.1 yards per carry ... did not allow a sack as the Crimson Tide threw for 369 yards and three touchdowns. Mississippi State: Did not allow a sack and only one pressure as the Crimson Tide threw for 349 yards and four touchdowns in a 49-9 win in Starkville ... cleared a path for 195 rushing yards as the Tide accounted for 544 yards of total offense. Tennessee: Played a career-high 92 snaps as the Crimson Tide rolled up 574 yards of total offense with 203 yards rushing and 371 yards through the air ... had two knockdown blocks ... did not allow a sack ... opened holes for Robinson Jr. to rush for 107 yards and three touchdowns ... the Tide finished with five rushing touchdowns while averaging 6.2 yards per play. LSU: Started at right guard and played 66 snaps against the Tigers. New Mexico State: Opened holes for 247 rushing yards ... did not allow a sack, hurry or guarterback hit as the Tide racked up 340 passing yards ... earned a 100 percent grade on all assignments.



|||69 TERRENCE FERGUSON II

Fort Valley, Ga. Peach

OL / Fr. / 6-4 / 290 / HS

FRESHMAN (2021): Earned his first snaps in a Crimson Tide uniform against New Mexico State ... played the final six snaps.



North Shore

OL / So. / 6-6 / 345 / SQ

SOPHOMORE (2021): An athletic big man on the Alabama offensive front ... has played in seven games during his second season at the Capstone with one start at right tackle. Mercer: Earned 18 snaps at tackle against the Bears. Southern Miss: Played 12 snaps on the night. Ole Miss: Played three snaps as a reserve in the win over the Rebels. Mississippi State: Played the final series of the 49-9 win in Starkville, earning four snaps. Tennessee: Saw action on four snaps against the Volunteers off the bench. LSU: Came in on the eighth play of the game at right tackle when Chris Owens moved to center to replace Darrian Dalcourt ... played 59 snaps, allowing just one pressure and one sack with two knockdown blocks. New Mexico State: Made his first career start, getting the nod at right tackle against the Aggies ... helped the Tide amass 247 rushing yards while providing time to pass for 340 more yards for 587 yards of total offense ... graded out at 97 percent on assignments with one knockdown block.



|||95 MONKELL GOODWINE

Upper Marlboro, Md. Rock Creek Christian Aca.

DL / Fr. / 6-4 / 291 / HS

FRESHMAN (2021): One of the top defensive lineman recruits in the latest cycle ... working to develop a rotational role along the Tide front. Southern Miss: Saw his first career minutes. New Mexico State: Entered in a rotational role along the defensive front against the Aggies.

GOODWINE'S CAREER STATISTICS

Tackles Fumbles Year G-S TT UT AT TFL QBH Sacks FF FR PBU INT 2021 2-0 0 0 0 0-0 0 0-0 0 0-0 0



||| 84 AGIYE HALL Valrico, Fla. Bloomingdale

WR / Fr. / 6-3 / 195 / HS

FRESHMAN (2021): Lengthy wideout who adds another weapon to the Tide's young receiver group ... seen time in five games during his rookie campaign. Miami: Caught one pass for 10 yards and a first down in the season opener. Mercer: Saw time on offense against the Bears. Ole Miss: Entered late at wideout but did not record any stats. Mississippi State: Saw time at wide receiver in Starkville. New Mexico State: Recorded one reception against the Aggies for a gain of 10 yards.

HAL	L'S C	ARE	ER S	TATI	STI	CS					
		Rus	shing				Rece	eiving			
Year	G-S	Att.	Yds.	Avg.	TD	LP	Rec.	Yds.	Avg.	TD	LP
2021	5-0	0	0	0.0	0		2	20	10.0	0	10

HALL'S CAREER BESTS

Receptions 1 (twice); last vs. New Mexico State, 2021 **Receiving Yards** 10 (twice); last vs. New Mexico State, 2021 10 (twice); last vs. New Mexico State, 2021 Long Reception



CHRISTIAN HARRIS

Baton Rouge, La. University Lab

LB / Jr. / 6-2 / 232 / 2L

- **Defensive Player of the Week UA Coaching Staff** Mercer. Southern Miss
- **Butkus Award (Semifinalist)**
- Lombardi Award (Semifinalist)

JUNIOR (2021): An intimidating presence in the middle of the Crimson Tide defense ... totaled 53 stops, including six for loss (-18 yards) and two sacks (-10 yards) ... added three pass breakups, two quarterback hurries and a forced fumble

semifinalist for the Butkus and Lombardi awards ... named to the preseason watch lists for the Butkus, Lombardi and Nagurski ... also tabbed as a preseason second team All-American by the Associated Press ... selected as one of the defensive players of the week by the Alabama coaching staff for his play against Mercer and Southern Miss. Miami: Recorded five tackles, including a team-high two for loss (-5 yards) ... also added one sack (-4 yards) to his stat line. Mercer: Notched a teamhigh eight tackles against the Bears, including one

for a loss (-1 yard). Florida: Totaled six tackles in Gainesville, including one for loss (-4 yards). Southern Miss: Tied for second on the team in tackles with five stops ... also broke up one pass while adding a guarterback hurry. Ole Miss: Posted three tackles against the Rebels, including one for loss (-2 yards). Texas A&M: Recorded four tackles on the night. Mississippi State: Finished with five tackles against the Bulldogs, including half a sack (-4 yards). Tennessee: Contributed five tackles in the Homecoming matchup. LSU: Spotted the stat sheet against the Tigers ... finished with six tackles, including half a sack (-2 yards) ... also contributed two pass breakups and a quarterback hurry. New Mexico State: Forced a fumble midway through the third guarter that led to an eventual touchdown for UA ... also registered team-high tying six stops against the Aggies.

HARRIS' CAREER STATISTICS

		T	ackle	S				Fun	nbles		
Year	G-S	TT	UT	AT	TFL	QBH	Sacks	FF	FR	PBU	INT
2019	13-12	63	29	34	7.5-14	5	0-0	1	2-37	1	0-0
2020	13-13	79	52	27	7-31	6	4.5-28	0	0-0	2	1-0
2021	10-10	53	29	24	6-18	2	2-10	1	0-0	3	0-0
TOTAL	. 36-35	195	110	85	20.5-63	3 13	6.5-38	2	2-37	6	1-0

HARRIS' CAREER	BESTS
Tackles	11 vs. Kentucky, 2020
Tackles for Loss	2 (four times); last vs. Miami, 2021
Yards Lost	11 at Missouri, 2020
Sacks	2 vs. Florida, 2020
Yards Lost	10 at Missouri, 2020
Quarterback Hurries	2 (twice); last vs. Auburn, 2020
Interceptions	1 vs. Notre Dame, 2020
Pass Breakups	2 vs. LSU, 2021
Forced Fumbles	1 (twice); last vs. New Mexico State, 2021
Fumble Recoveries	1 (twice); last at Auburn, 2019
Fumble Return Yards	37 vs. Arkansas, 2019



DB / Jr. / 6-1 / 208 / 2L

Defensive Player of the Week - UA Coaching Staff Ole Miss, Tennessee

JUNIOR (2021): Saw significant playing time as a sophomore and has taken on the starting safety role now in his junior campaign ... suffered a lower leg injury midway through fall camp that limited his playing time early ... accumulated 48 tackles on the season ... added one guarterback hurry to go with two interceptions for a combined six return vards ... selected as one of the defensive players of the week by the Alabama coaching staff for his play against Ole Miss and Tennessee. Miami: Came off the bench in the opener but did not record any stats. Mercer: Started the game at safety and finished with three total tackles. Florida: Recorded a teamhigh 11 tackles in his start at safety against the Gators. Southern Miss: Picked off his first career pass with a return of six yards ... also notched five tackles to tie for second on the defense. Ole Miss: Led the Tide defense in tackles with 11 ... totaled four key third-down stops to help force two

punts and a pair of eventual turnovers on downs. Texas A&M: Notched his second interception of the season ... added seven tackles by night's end. Mississippi State: Rotated in at safety to record one tackle in Starkville. Tennessee: Tied for second on the Alabama defense with six tackles, including four solo stops. LSU: Pressured the Tiger guarterback once while adding three tackles on the night. New Mexico State: Recorded one stop in his start against the Aggies.

HEL	LAM	S' C	ARE	ER	STAT	ISTI	CS				
		Fum	nbles								
Year	G-S	TT	UT	AT	TFL	QBH	Sacks	FF	FR	PBU	INT
2019	13-0	4	2	2	0.5-2	0	0.5-2	0	0-0	0	0-0
2020	13-3	62	36	26	1.5-3	0	1-1	0	0-0	3	0-0
2021	10-7	48	32	16	0-0	1	0-0	0	0-0	0	2-6
TOTAL	. 36-10	114	70	44	2-5	1	1.5-3	0	0-0	3	2-6

HELLAMS' CAREER BESTS Tackles 12 vs. Notre Dame, 2020 1 vs. Notre Dame, 2020 **Tackles for Loss** Yar

Yards Lost	2 (twice); last at LSU, 2020
Sacks	1 vs. Notre Dame, 2020
Yards Lost	2 vs. New Mexico State, 2019
Quarterback Hurries	1 vs. LSU, 2021
Interceptions	1 (twice); last at Texas A&M, 2021
Return Yards	6 vs. Southern Miss, 2021
Pass Breakups	1 (three); last at LSU, 2020



HIBBET Florence, Ala.

|||51

SN / Fr. / 6-2 / 235 / HS

FRESHMAN (2021): Walk-on long snapper who won the starting job late in fall camp ... came out as the Tide's starter at long snapper in the opener with Miami ... perfect on all chances to date.



WR / So. / 6-3 / 208 / 1L

SOPHOMORE (2021): Second-year wideout who has inserted himself into the wide receiver rotation

... totaled 13 receptions for 190 yards and a touchdown with a long of 29 through 10 games of action. Miami: Recorded his first career catch for a gain of 12 yards and a first down. Mercer: Hauled in two catches for 31 yards with a long reception of 17 yards. Florida: Earned minutes on offense against the Gators. Southern Miss: Caught one pass for a gain of nine yards ... also added a tackle to his stat line. Ole Miss: Recorded one reception for 21 yards and a Tide first down. Texas A&M: Finished

with one catch for a gain of two yards. **Mississippi State:** Totaled three catches for 70 yards and a touchdown, the first score of his Crimson Tide career. **Tennessee:** Hauled in two passes for 34 yards against the Vols. **LSU:** Rotated in at wideout but did not post any stats. **New Mexico State:** Caught a pair of passes for 11 total yards.

HOL	DEN'	S CA	REE	R ST	ATIS	STIC	S				
		Rus	hing					Rece	eiving		
Year	G-S	Att.	Yds.	Avg.	TD	LP	Rec.	Yds.	Avg.	TD	LP
2020	5-0	0	0	0.0	0		0	0	0.0	0	
2021	10-0	0	0	0.0	0		13	190	14.6	1	29
TOTAL	15-0	0	0	0.0	0		13	190	14.6	1	29

HOLDEN'S CAREER BESTS

Receptions	3 at Mississippi State, 2021
Receiving Yards	70 at Mississippi State, 2021
Long Reception	29 at Mississippi State, 2021
Touchdowns (Receiving)	1 at Mississippi State, 2021
Tackles	1 vs. Southern Miss, 2021



III **5** KHYREE JACKSON

Upper Marlboro, Md. Wise/East Mississippi C.C.

DB / Jr. / 6-3 / 197 / TR

JUNIOR (2021): Skilled junior college prospect who joined the Tide in the latest recruiting cycle ... provides depth at corner for UA. Miami: Rotated in at defensive back while also working on special teams in the opener. Mercer: Recorded one tackle against the Bears. Southern Miss: Saw time in the matchup with USM. Mississippi State: Worked on special teams in Starkville. Tennessee: Earned playing time in the Homecoming contest. LSU: Saw time on special teams against the Bayou Bengals. New Mexico State: Contributed one tackle in the Tide's final non-conference matchup of the regular season.

JACKSON'S CAREER STATISTICS (AT ALABAMA) Tackles Fumbles											
Year	G-S	TT	UT	AT	TFL	QBH	Sacks	FF	FR	PBU	INT
2021	7-0	2	2	0	0-0	0	0-0	0	0-0	0	0-0

JACKSON 2	GAREER DESTS (AT ALADAMA)
Tackles	1 (twice); last vs. New Mexico State, 2021



Defensive Player of the Week - UA Coaching Staff Mississippi State

SENIOR (2021): Passed up on entering the NFL Draft to return for his senior season ... a physical corner who is the veteran of the Tide's defensive backfield ... recorded 25 total tackles, including one for loss (-7 yards) ... added four pass breakups to go with one interception ... earned a spot on the Bednarik, Nagurski and Thorpe watch lists ... selected as a preseason second team All-American by The Sporting News, Walter Camp and Pro Football Focus ... named one of the defensive players of the week by the Alabama coaching staff for his play at Mississippi State. Miami: Totaled five tackles while breaking up one pass against the Hurricanes. Florida: Returned to the field after sitting out the Mercer contest ... finished with four tackles and a pass breakup. Southern Miss: Recorded one tackle against the Golden Eagles. Ole Miss: Notched one tackle in the Tide's SEC home opener. Texas A&M: Finished with one tackle on the night. Mississippi State: Set the tone early, picking off a pass on the Bulldogs' first offensive drive of the night ... added six total tackles, including one for loss (-7 yards) to go with his interception. Tennessee: Recorded three tackles on Homecoming night. LSU: Entered off the bench to contribute one pass breakup and two tackles. New Mexico State: Broke up one pass to go with a pair of tackles against the Aggies.

JOE	BE'S C	CAR	EER	ST	ATIS1	FICS					
		Т	ackle	es				Fum	nbles		
Year	G-S	TΤ	UT	AT	TFL	QBH	Sacks	FF	FR	PBU	INT
2018	14-0	8	7	1	0-0	0	0-0	0	0-0	1	0-0
2019	12-2	28	21	7	0-0	0	0-0	0	1-7	3	1-0
2020	13-13	55	39	16	2.5-9	1	2-9	2	0-0	11	0-0
2021	9-8	25	18	7	1-7	0	0-0	0	0-0	4	1-6
TOTAL	48-24	116	85	31	3.5-16	1	2-9	2	1-7	19	2-6

Tackles	10 vs. Auburn, 2020
Tackles for Loss 1	(three times); last at Mississippi State, 2021
Yards Lost	7 at Mississippi State, 2021
Sacks	1 (twice); last LSU, 2020
Yards Lost	5 at LSU, 2020
Quarterback Hurries	1 vs. Texas A&M, 2020
Interceptions	1 (twice); last at Mississippi State, 2021
Return Yards	6 at Mississippi State, 2021
Pass Breakups	3 vs. Florida, 2020
Forced Fumbles	1 (twice); last vs. Notre Dame, 2020
Fumble Recoveries	1 vs. New Mexico State, 2019
Fumble Return Yards	7 vs. New Mexico State, 2019





Hallandale, Fla. Miami Carol City


WR / So. / 6-0 / 190 / SQ

SOPHOMORE (2021): Played in three games during his freshman campaign ... working to build on that experience in his second season. **Miami:** Saw time in the season opener. **Mercer:** Worked at wideout against the Bears. **Southern Miss:** Entered at receiver late in the matchup with USM. **New Mexico State:** Recorded two catches for 16 total yards.

JON	ES-B	ELL'	S C/	REE	R S1	FATI	STIC	S			
		Rus	hing		Receiving						
Year	G-S	Att.	Yds.	Avg.	TD	LP	Rec.	Yds.	Avg.	TD	LP
2020	3-0	0	0	0.0	0		1	-2	-2.0	0	
2021	4-0	0	0	0.0	0		2	16	8.0	0	8
TOTAL	7-0	0	0	0.0	0		3	14	4.7	0	8

JONES-BELL'S CAREER BESTS

Receptions	2 vs. New Mexico State, 2021
Receiving Yards	16 vs. New Mexico State, 2021
Long Reception	8 (twice); last vs. New Mexico State, 2021



RB / So. / 6-3 / 215 / 1L

Special Teams Player of the Week - UA Coaching Staff Tennessee, New Mexico State

SOPHOMORE (2021): Gained valuable experience on special teams in his freshman season ... continues his role on special teams as one of the Tide's top contributors ... adding reps at running back to his resume ... recorded five tackles in his 10 games of action on coverage units ... also contributed 16 yards on seven rushes as tailback ... selected as one of the special teams players of the week by the Alabama coaches for his efforts against Tennessee and New Mexico State. Miami: Saw time against the Hurricanes. Mercer: Worked on special teams in the home opener. Florida: Earned special teams minutes against the Gators. Southern Miss: Finished with two special teams tackles for the night. Ole Miss: Recorded one tackle on kickoff coverage. Texas A&M: Continued his work on special teams. Mississippi State: Saw time on special teams against the Bulldogs. Tennessee: Made one tackle on punt coverage to limit the UT returner to a six-yard gain ... helped the Tide coverage units keep the Vols to only 18 yards in punt returns and zero yards on kick returns. LSU: Continued his role on special teams. New Mexico State: Saw his first career minutes at running back.

carrying seven times for 16 yards ... added one stop on kickoff coverage to pin the Aggies back at their own six-yard line.

KEN	KENNEDY'S CAREER STATISTICS													
Tackles Fumbles														
Year	G-S	TT	UT	AT	TFL	QBH	Sacks	FF	FR	PBU	INT			
2020	4-0	0	0	0	0-0	0	0-0	0	0-0	0	0-0			
2021	10-0	5	1	4	0-0	0	0-0	0	0-0	0	0-0			
TOTAL	14-0	5	1	4	0-0	0	0-0	0	0-0	0	0-0			

		Rus	hing					Rece	iving		
Year	G-S	Att	Yds	Avg	TD	LP	Rec	Yds	Avg	TD	LP
2021	1-0	7	16	2.1	0	7	0	0	0.0	0	

KENNEDY'S CAREER BESTS

Tackles	2 vs. Southern Miss, 2021
Rushes	7 vs. New Mexico State, 2021
Rushing Yards	16 vs. New Mexico State, 2021
Long Rush	7 vs. New Mexico State, 2021



/// 78 Amari **Kight**

Alabaster, Ala. Thompson

OL / R-So. / 6-7 / 318 / SQ

SOPHOMORE (2021): Earned time on the Crimson Tide offensive line in six games this season. **Miami:** Played three snaps as a reserve in Atlanta. **Mercer:** Earned three snaps as a reserve in the home opener. **Southern Miss:** Saw his most extensive playing time with 12 snaps. **Mississippi State:** Played the final series of the 49-9 win in Starkville, earning four snaps. **Tennessee:** Saw action on four snaps against the Volunteers off the bench. **New Mexico State:** Saw his most extensive action of the second half, earning 36 snaps at tackle ... did not miss an assignment as the Crimson Tide scored 10 secondhalf points.



III 93 Jah-Marien Latham

Reform, Ala. Pickens County

DL / So. / 6-3 / 285 / SQ

SOPHOMORE (2021): Put together a strong spring and fall in year two after seeing time in one game as a freshman. **Miami:** Earned playing time in the season opener. **New Mexico State:** Rotated in along the defensive front to post one tackle.

LAT	нам	'S (AR	EER	STAT	risti	CS				
Tackles Fumbles											
Year	G-S	G-S TT UT AT TFL QBH Sacks FF FR PBU									INT
2020	1-0	0	0	0	0-0	0	0-0	0	0-0	0	0-0
2021	2-0	1	1	0	0-0	0	0-0	0	0-0	0	0-0
TOTAL	3-0	1	1	0	0-0	0	0-0	0	0-0	0	0-0

LATHAM'S CAREER BESTS



OL / Fr. / 6-6 / 325 / HS

FRESHMAN (2021): A high-profile recruit who has quickly adapted to college football and is a key reserve for the Alabama offensive front ... has seen action in all 10 games of the 2021 season ... starts on the Crimson Tide's PAT and field goal units on special teams ... has earned 47 snaps on the offensive line this season. Miami: Garnered five snaps in the season opener in Atlanta. Mercer: Entered for 17 plays of offense in the home opener. Florida: Blocked on special teams in Gainesville. Southern Miss: Got in for 12 plays at guard against the Golden Eagles. Ole Miss: Continued his role on special teams. Texas A&M: Blocked for Will Reichard's six combined kicks on the night. Mississippi State: Played on special teams while also contributing on the final series of the 49-9 win in Starkville, earning four snaps. Tennessee: His nine snaps off the bench against Tennessee was the most among the reserves. LSU: Continued his role blocking on special teams. New Mexico State: Saw his most extensive action of the season against the Aggies ... play most of the second half, earning 36 snaps at quard ... had 1.5 knockdown blocks as the Crimson Tide scored 10 second-half points.



Offensive Player of the Week - UA Coaching Staff Miami

JUNIOR (2021): Converted from defensive end after his redshirt season ... has grown into one of the Tide's top red zone options at tight end ... tied for seventh in the SEC for touchdown receptions with six ... registered 15 total catches for 214 yards on the season ... also returned two kickoffs for seven combined yards ... named one of the offensive players of the week by the Alabama coaching staff for his play against Miami in the season opener. Miami: Caught his first three career passes. totaling 43 yards and two touchdowns against the Hurricanes. Mercer: Made his first career start in the Tide's home opener. Florida: Finished with two catches for 19 yards in Gainesville. Southern Miss: Recorded three total catches for 57 yards with a long of 23 ... found the end zone twice with one receiving score from 11 yards out and a fumble recovery for the other. Ole Miss: Made his lone catch count, hauling in a three-yard pass for a score. Texas A&M: Caught one pass for 10 yards. Mississippi State: Targeted three times on the night but did not record a catch. Tennessee: Converted a Tide first down on each of his three receptions totaling 55 combined yards. LSU: Targeted three times on the night, finishing with one reception for a 15-yard gain. New Mexico State: Found the end zone once again, connecting with Bryce Young for a 12-yard touchdown catch.

LATI	LATU'S CAREER STATISTICS												
		Rus	hing	Receiving									
Year	G-S	Att.	Yds.	Avg.	LP	Rec.	Yds.	Avg.	TD	LP			
2019	11-0	0	0	0.0	0		0	0	0.0	0			
2020	12-0	0	0	0.0	0		0	0	0.0	0			
2021	10-9	0	0	0.0	0		15	214	14.3	6	27		
TOTAL	32-9	0	0	0.0	0		15	214	14.3	6	27		

		T	ackle	es							
Year	G-S	TT	UT	AT	TFL	QBH	Sacks	FF	FR	PBU	INT
2018	3-0	1	0	1	0-0	1	0-0	0	0-0	0	0-0

LATU'S CAREER B	ESTS
Receptions	3 (three times); last vs. Tennessee, 2021
Receiving Yards	57 vs. Southern Miss, 2021
Long Reception	27 vs. Tennessee, 2021
Touchdowns (Receiving)	2 (twice); last vs. Southern Miss, 2021
Kickoff Returns	2 vs. Mercer, 2021
Kickoff Return Yards	7 vs. Mercer, 2021
Long Kickoff Return	7 vs. Mercer, 2021
Tackles	1 (twice); last vs. LSU, 2019
Quarterback Hurries	1 vs. Arkansas State 2018



LB / Fr. / 6-2 / 226 / HS

FRESHMAN (2021): One of the state's top prospects in the latest recruiting cycle ... provides depth in the Tide's linebacking corps. **Miami:** Saw his first collegiate action in the season opener. **Mercer:** Worked on defense against the Bears. **Southern Miss:** Earned minutes against USM. **New Mexico State:** Saw time in the non-conference matchup.

LAWSON'S CAREER STATISTICS												
		Т	ackle			Fum	bles					
Year	G-S	TT	UT	AT	TFL	QBH	Sacks	FF	FR	PBU	INT	
2021	4-0	0	0	0	0-0	0	0-0	0	0-0	0	0-0	



RB / Fr. / 5-10 / 175 / HS

Special Teams Player of the Week - UA Coaching Staff New Mexico State

FRESHMAN (2021): One of the top athletes in the latest recruiting cycle who can create in space ... saw his first career minutes on special teams while also working into a role at tailback as of late ... named one of the special teams players of the week by the Alabama coaching staff for his play against New Mexico State. Mississippi State: Worked on special teams against the Bulldogs for his first collegiate playing time. Tennessee: Saw time on special teams. New Mexico State: Blocked a punt by the Aggies that was recovered by UA and returned 20 yards ... also earned his first career minutes as a running back, rushing three times for 22 yards and catching one pass for no gain.

LEARY'S CAREER STATISTICS													
		Rus	shing				Rece	eiving					
Year	G-S	Att.	Yds.	Avg.	TD	LP	Rec.	Yds.	Avg.	TD	LP		
2021	3-0	3	22	7.3	0	12	1	-7	-7.0	0			

LEARY'S CAREER BESTS

Rushes	3 vs. New Mexico State, 2021
Rushing Yards	22 vs. New Mexico State, 2021
Long Rush	12 vs. New Mexico State, 2021
Receptions	1 vs. New Mexico State, 2021
Blocked Punt	1 vs. New Mexico State, 2021

|||35

Burtonsville, Md.

SHANE

LEE




St. Frances Academy

LB / Jr. / 6-0 / 240 / 2L

JUNIOR (2021): Veteran middle linebacker now in his third season in Tuscaloosa ... limited during fall camp as he worked back from injury ... totaled six tackles, including half a sack, to go with a quarterback hurry across his six games of action. Southern Miss: Saw his first action of the season as he returned from injury ... recorded two tackles to go with a quarterback pressure on the night. Texas A&M: Worked on special teams against the Aggies. Mississippi State: Entered at linebacker in the second half to post three tackles for the night. Tennessee: Saw time on special teams in the Homecoming matchup. LSU: Worked on special teams against the Tigers. New Mexico State: Recorded one tackle, including half a sack.

LEE'S CAREER STATISTICS Tackles Fumbles Year G-S TT UT AT TFL QBH Sacks FF FR PBU INT 2019 13-13 86 47 39 6.5-33 3 4.5-29 2 1-0 0 1-10 2020 5-0 3 2 1 1-7 0 1-7 1 0-0 0 0-0 2021 6-0 6 1 5 0.5-0 1 0.5-0 0 0-0 0 0-0 TOTAL 24-13 95 50 45 8-40 4 6-36 3 1-0 0 1-10 LEE'S CAREER BESTS Tackles 10 at Mississippi State, 2019 **Tackles for Loss** 2 vs. Arkansas, 2019 10 vs. Michigan, 2019 Yards Lost Sacks 1 (four times); last at Arkansas, 2020 Yards Lost 10 vs. Michigan, 2019 Quarterback Hurries 1 (four times); last vs. Southern Miss, 2021 Interceptions 1 at Mississippi State, 2019 10 at Mississippi State, 2019 **Return Yards** 1 (three times); last at Arkansas, 2020 Forced Fumbles Fumble Recoveries 1 vs. New Mexico State. 2019



JUNIOR (2021): Transfer from Troy ... can contribute to the Tide special teams units in all three facets ... recorded five kickoffs for 297 yards with three touchbacks ... also notched one made field goal in as many attempts. **Miami**: Recorded two kickoffs for a combined 127 yards with one touchback. **Mercer:** Posted a 65-yard kickoff and touchback in his lone boot of the day. **Southern Miss:** Kicked off one time for 40 yards. **New Mexico State:** Tallied his first points of the season with a made field goal from 29 yards away ... added one kickoff for 65 yards and a touchback.

MARTIN'S CAREER STATISTICS (AT ALABAMA) KICKOFFS												
Year	No.	Y	ards	Avg.	TB		OB					
2021	5		297	59.4	3		1					
	Extra	Points	F	Field Goals								
Year	G-S	XP-A	Pct.	FG-A	Pct.	Long	Pts.					
2021	1-0	0-0		1-1	100.0	29	3					
FIELD G	GOAL BRE	AKDOW	N									
Year	1-19) 2	0-29	30-39	40-4	9	50+					
2019	0.0	0-0		0-0	0-0	0-0						

Kickoffs	2 vs. Miami, 2021
Kickoff Yards	127 vs. Miami, 2021
Kickoff Average	63.5 (two kicks) vs. Miami, 2021
Field Goals Made	1 vs. New Mexico State, 2021
Field Goal Attempts	1 vs. New Mexico State, 2021
Long Field Goal	29 vs. New Mexico State, 2021



Defensive Player of the Week - UA Coaching Staff Florida, Ole Miss, LSU

Reese's Senior Bowl Defensive Player of the Week (LSU)

SENIOR (2021): Alabama's veteran leader on the defensive side of the ball ... contributes in a big way to the Tide's deep rotation along the defensive front ... recorded 36 tackles, including 6.5 for loss (-36 yards) and 5.5 sacks (-34 yards) to rank second on the Tide defense in that category ... added five quarterback pressures, two forced fumbles and a fumble recovery to his senior totals ... selected to the watch lists for the Lombardi, Nagurski and Outland ... earned Reese's Senior Bowl Defensive Player of the Week honors for his play against LSU ... named one of the defensive players of the week by the UA coaches for his efforts against Florida, Ole Miss and LSU. Miami: Spotted the stat sheet against the Hurricanes, recording five tackles, including one sack (-6 yards) ... also recovered a fumble as part of the Tide's three forced turnovers on the afternoon. Mercer: Recorded a sack (-6 yards) for a second straight week, part of his three tackles against the Bears. Florida: Posted a career-high seven tackles to tie for third on the Tide defense

... added one tackle for loss (-2 yards), half a sack (-1 yard) and one quarterback hurry by day's end. Southern Miss: Pressured the USM guarterback while also recording a tackle on the night. Ole Miss: Accounted for three total tackles, including a sack (-7 yards) ... also pressured the quarterback once while forcing a fumble that led to Crimson Tide points. Texas A&M: Recorded three tackles against the Aggies. Mississippi State: Finished with one tackle in Starkville ... helped the Tide defensive front limit State to -1 yards rushing. Tennessee: Posted four tackles against the Vols, including one sack (-7 yards). LSU: Contributed in a big way along the defensive front ... finished with a career-high nine total tackles, including 1.5 for loss (-8 yards) and one sack (-7 yards) ... pressured the Tigers' quarterback a team-high three times while also recovering a fumble ... his recovery led to what would be Alabama's game-clinching touchdown two plays later. New Mexico State: Helped the Tide defensive front limit the Aggies to only nine yards on the ground and 138 yards of total offense.

MATHIS' CAREER STATISTICS Tackles Fumbles Year G-S TI UT AT FL QBH Sacks FF F PBU INT 2018 150 18 4 14 0-0 0 0-0 0 1-0 0 0-0

rear	6-2		UI	AI	IFL	ŲВН	Sacks	FF	FK	PBU	INI
2018	15-0	18	4	14	0-0	0	0-0	0	1-0	0	0-0
2019	12-2	27	13	14	0.5-0	2	0-0	1	0-0	0	0-0
2020	13-6	31	16	15	5-10	3	1.5-6	1	0-0	3	0-0
2021	10-7	36	11	25	6.5-36	5	5.5-34	1	2-0	0	0-0
TOTAL	50-15	112	44	68	12-46	10	7-40	3	3-0	3	0-0

MATHIS' CAREER BESTS

Tackles	9 vs. LSU, 2021
Tackles for Loss	1.5 (twice); last vs. LSU, 2021
Yards Lost	8 vs. LSU, 2021
Sacks	1 (six times); last vs. LSU, 2021
Yards Lost	7 (three times); last vs. LSU, 2021
Quarterback Hurries	3 vs. LSU, 2021
Pass Breakups	2 vs. Mississippi State, 2020
Forced Fumbles	1 (three times); last vs. Ole Miss, 2021
Fumble Recoveries	1 (three times); last vs. LSU, 2021



KOOL-AID MCKINSTRY

Birmingham, Ala. Pinson Valley

DB / Fr. / 6-1 / 190 / HS

Defensive Player of the Week - UA Coaching Staff
Mercer

FRESHMAN (2021): The state's top recruit and one of the top cornerback prospects in the nation coming out of high school ... earned a role in the Tide's deep secondary unit during fall camp ... recorded nine tackles with one interception and a pass breakup across his 10 games of action ... selected as one of the defensive players of the week by the UA coaching staff for his efforts against Mercer. Miami: Saw his first collegiate playing time. Mercer: Made his first start of the season ... totaled six tackles to tie for second on the UA defense ... also picked off his first career pass and added one pass breakup. Florida: Recorded one tackle on special teams against the Gators. Southern Miss: Finished with one tackle on the night. Ole Miss: Saw time on special teams against the Rebels. Texas A&M: Earned minutes in College Station. Mississippi State: Worked on defense and special teams against the Bulldogs. Tennessee: Saw time in the Homecoming matchup. LSU: Got the starting nod against the Tigers ... finished with one tackle on the night. New Mexico State: Earned minutes on defense and special teams.

MCKINSTRY'S CAREER STATISTICS												
		T	ackle	Fumbles								
Year	G-S	TT	UT	AT	TFL	QBH	Sacks	FF	FR	PBU	INT	
2021	10-2	9	1	8	0-0	0	0-0	0	0-0	1	1-0	

515
6 vs. Mercer, 2021
1 vs. Mercer, 2021
1 vs. Mercer, 2021



SOPHOMORE (2021): In his second year in the program has worked his way into a reserve role on the Crimson Tide's offensive front ... has played in six games this year earned 59 snaps this season along the line ... garnered three snaps in each of the first two games of the 2021 season against Miami and Mercer ... got in for nine plays versus Southern Miss ... played the final series of the 49-9 win at Mississippi State, earning four snaps, while playing four more snaps on Homecoming against Tennessee ... saw his most extensive playing time to date with 36 snaps against New Mexico State at center.



Offensive Player of the Week - UA Coaching Staff Miami, Mississippi State, Tennessee

JUNIOR (2021): Stepped into the No. 1 receiver role as a junior ... leads UA and ranks fourth in the SEC for receptions with 67 ... sixth in the league in receiving yards at 722 ... tied for seventh in the conference for receiving touchdowns with six ... named to the watch list for the Biletnkioff, which is presented annually to the nation's top pass-catcher ... also tabbed to the Maxwell and Walter Camp watch lists ... earned second team All-America recognition in the preseason from the Associated Press ... selected as one of the offensive players of the week by the UA coaches for his play against Miami, Mississippi State and Tennessee. Miami: Led all Tide wideouts with six receptions totaling 76 yards ... also found the end zone from 37 yards out for Alabama's first touchdown and score of the season. Mercer: Recorded five receptions for 70 yards with a team-long 41-yard gain. Florida: Led all wideouts in receptions with six on his nine targets ... accumulated 49 total yards with a long of 12. Southern Miss: Posted a team-high seven receptions for 45 yards against the Golden Eagles. Ole Miss: Caught three passes for 35 yards and a touchdown ... found the end zone from 16 yards out for the Tide's first score of the day. Texas A&M: Finished with seven receptions for 88 yards against the Aggies. Mississippi State: Led all Crimson Tide wideouts with seven catches for 117 yards and a score ... found the end zone from 46 yards out for

Alabama's first score of the night ... converted a first down on four of his receptions to go with the touchdown. **Tennessee:** Recorded a team-high 11 receptions for 121 yards and two touchdowns ... racked up 81 yards after the catch and converted six first downs to go with his two scores against the Vols. **LSU:** Added another touchdown for his third straight game ... totaled nine receptions for 73 yards and the score. **New Mexico State:** Caught six passes for 48 yards against the Aggies.

MET	METCHIE III'S CAREER STATISTICS											
		iving										
Year	G-S	Att	Yds	Avg	TD	LP	Rec	Yds	Avg	TD	LP	
2019	13-0	0	0	0.0	0		4	23	5.8	0	17	
2020	13-11	0	0	0.0	0		55	916	16.7	6	78	
2021	10-10	1	8	8.0	0	8	67	722	10.8	6	46	
TOTAL	36-21	1	8	8.0	0	8	126	1.661	13.2	12	78	

METCHIE III'S	CAREER BESTS
Receptions	11 vs. Tennessee, 2021
Receiving Yards	181 vs. Texas A&M, 2020
Long Reception	78 vs. Texas A&M, 2020
Touchdowns	2 (three times); last vs. Tennessee, 2021
Rushes	1 vs. Tennessee, 2021
Rushing Yards	8 vs. Tennessee, 2021
Long Rush	8 vs. Tennessee, 2021
Tackles	1 (twice); last vs. Florida, 2020
Forced Fumbles	1 vs. Florida, 2020



JALEN **Milroe**

|||2

Katy, Texas Tompkins

QB / Fr. / 6-2 / 212 / HS

FRESHMAN (2021): Mobile quarterback that can win with his arm and his feet ... gaining valuable reps under center during his freshman season ... seen time in four games. Miami: Saw his first collegiate action against the Hurricanes ... rushed one time for no gain. Mercer: Racked up 33 yards on seven rushes while attempting one pass against the Bears. Southern Miss: Completed his first career pass for a 24-yard touchdown ... added two rushes for five yards to his stat line. New Mexico State: Earned his most extensive work to-date ... finished 2-of-5 passing for 17 yards ... also rushed five times for 26 yards with a long rush of 15.

MILROE'S CAREER STATISTICS

Passing							R	ushir	ng		
Year	G-S	Com-Att-Int	Pct.	Yds	TD	LP	No.	Yds	Avg.	TD	LP
2021	4-0	3-7-0	42.8	41	1	24	15	57	3.8	0	15

MILROE'S CAREER	BESTS
Completions	2 vs. New Mexico State, 2021
Attempts	5 vs. New Mexico State, 2021
Passing Yards	24 vs. Southern Miss, 2021
Long Pass	24 vs. Southern Miss, 2021
Touchdowns	1 vs. Southern Miss, 2021
Rushes	7 vs. Mercer, 2021
Rushing Yards	33 vs. Mercer, 2021
Long Rush	15 vs. New Mexico State, 2021



JAYLEN MOODY

Conway, S.C. Conway

LB / Sr. / 6-2 / 225 / 3L

Special Teams Player of the Week - UA Coaching Staff Southern Miss, Ole Miss

SENIOR (2021): Physical linebacker in the middle of the defense ... returns a wealth of experience to the Tide's linebacker group ... totaled 11 tackles to go with an interception ... earned special teams player of the week recognition from the UA coaching staff for his play against Southern Miss and Ole Miss. Miami: Picked off his first career pass, returning the interception 13 yards ... added one tackle by day's end. Mercer: Finished with five tackles in the home opener. Florida: Recorded one tackle as time expired to secure the win for UA. Southern Miss: Made one stop on kickoff coverage to limit the USM returner to a 17-yard gain ... finished with three total tackles by game's end. Ole Miss: Contributed a big stop on kickoff coverage to limit the Rebel returner to a 22-yard gain. Texas A&M: Saw time on special teams in College Station. Mississippi State: Worked on defense and special teams against the Bulldogs. Tennessee: Saw time in the Homecoming matchup. **LSU:** Earned minutes on defense and special teams against the Tigers. New Mexico State: Played on defense and special teams in the Tide's final nonconference matchup of the regular season.

MOODY'S CAREER STATISTICS

		Т	ackle	Fumbles							
Year	G-S	TT	UT	AT	TFL	QBH	Sacks	FF	FR	PBU	INT
2018	14-0	5	2	3	0-0	0	0-0	0	0-0	0	0-0
2019	13-0	10	4	6	0-0	0	0-0	0	0-0	0	0-0
2020	13-0	18	11	7	0.5-2	0	0-0	1	1-0	0	0-0
2021	10-0	11	3	8	0-0	0	0-0	0	0-0	0	1-13
TOTAL	50-0	44	20	24	0.5-2	0	0-0	1	1-0	0	1-13

MOODY'S CAREER BESTS						
Tackles	7 at Arkansas, 2020					
Tackles for Loss	0.5 at Arkansas, 2020					
Yards Lost	2 at Arkansas, 2020					
Forced Fumbles	1 at Arkansas, 2020					
Fumble Recoveries	1 at Arkansas, 2020					
Interceptions	1 vs. Miami, 2021					
Return Yards	13 vs. Miami, 2021					



SOPHOMORE (2021): Made an immediate impact in the Tide secondary as a freshman ... missed the College Football Playoff due to injuries but is back to full health in his second season ... seen time in all 10 games, totaling 16 stops, including two for loss (-3 yards) ... also recorded one interception and a quarterback hurry ... named to the Nagurski Trophy Watch List ... selected as a third team All-American in the preseason by Pro Football Focus. Miami: Made the start at star for the Tide ... picked off a pass, one of the Tide two interceptions on the day ... added two tackles to his stat line. Mercer: Worked in the secondary against the Bears. Florida: Recorded a pair of tackles in The Swamp. Southern Miss: Got the start at star, finishing with one tackle. Ole Miss: Posted one stop against the Rebels. Texas A&M: Exited the game early after being flagged for targeting. Mississippi State: Pressured the quarterback once while adding a tackle against the Bulldogs. Tennessee: Finished with two tackles on the night. LSU: Recorded two tackles in his start against the Tigers. New Mexico State: Registered four tackles, including two for loss (-3 yards).

MOORE'S CAREER STATISTICS

		es			Fun	nbles					
Year	G-S	TT	UT	AT	TFL	QBH	Sacks	FF	FR	PBU	INT
2020	11-11	44	27	17	4-8	2	0-0	1	1-28	б	3-42
2021	10-8	16	10	6	2-3	1	0-0	0	0-0	0	11
TOTAL	21-19	60	37	23	6-11	3	0-0	1	1-28	6	4-41

MOORE'S CAREE	R BESTS	
Tackles	8 vs. Mississippi State, 202	20
Tackles for Loss	2 vs. New Mexico State, 20	21
Yards Lost	3 (twice); last vs. New Mexico State, 202	21
Quarterback Hurries	1 (three times); last at Miss. State, 202	21
Interceptions	1 (four times); last vs. Miami, 20	21
Return Yards	42 vs. Georgia, 20	20
Pass Breakups	2 (twice); last vs. Mississippi State, 202	20
Forced Fumbles	1 at Tennessee, 20	20
Fumble Recoveries	1 at Tennessee, 20	20
Fumble Return Yards	28 at Tennessee, 202	20
Touchdowns (Fumble	Recovery) 1 at Tennessee, 202	20



JUNIOR (2021): Edge rusher who provides a veteran presence in the young group ... continues to make an impact on special teams as well. Miami: Saw

time in the season opener. **Mercer:** Recorded a huge tackle for loss (-20 yards) against the Bears. **Florida:** Worked on special teams in Gainesville. **Southern Miss:** Earned minutes against the Golden Eagles. **Texas A&M:** Returned after missing the Ole Miss contest ... made an impact on special teams, falling on a blocked punt in the end zone to net six points. **Mississispi State:** Saw time on defense and special teams against the Bulldogs. **Tennessee:** Worked on special teams in the Homecoming matchup. **LSU:** Earned minutes on special teams. **New Mexico State:** Played on defense and special teams against the Aggies.

MWIKUTA'S CAREER STATISTICS

Tackles							Fumbles				
Year	G-S	TT	UT	AT	TFL	QBH	Sacks	FF	FR	PBU	INT
2019	10-0	4	1	3	0-0	0	0-0	0	0-0	0	0-0
2020	11-0	1	0	1	0-0	0	0-0	0	0-0	0	0-0
2021	9-0	1	1	0	1-20	0	0-0	0	0-0	0	0-0
TOTAL	30-0	6	2	4	1-20	0	0-0	0	0-0	0	0-0

MWIKUTA'S CAREER BESTS							
Tackles	3 vs. New Mexico State, 2019						
Tackles for Loss	1 vs. Mercer, 2021						
Yards Lost	20 vs. Mercer, 2021						
Touchdowns (Blocked Punt)	1 at Texas A&M, 2021						




OL / Jr. / 6-7 / 360 / 2L

- Offensive Player of the Week UA Coaching Staff Mercer, Ole Miss, Tennessee, New Mexico State Lombardi Award (Semifinalist)
- Outland Trophy (Semifinalist)

JUNIOR (2021): One of the nation's top offensive line prospects who has lived up to the expectations from day one ... a dominant presence at left tackle for the Crimson Tide ... veteran of 36 starts over three years and three positions along the Alabama offensive line, starting 13 games at left guard in 2019, 13 games at right tackle in 2020 and 10 games at left tackle in 2021 ... anchors an Alabama offensive front that is opening holes and providing time for the nation's No. 3 scoring offense (44.6 ppg) and pass efficiency offense (178.05), the No. 1 third-down conversion percentage (56.6), the No. 6 red zone offense (.940) and the No. 11 passing offense (322.6 ypg) ... has allowed just 1.5 sacks and 5.5 pressures in 350 Alabama pass attempts ... accounted for a team-high 20 knockdown blocks ... played 683 snaps over 10 games ... named a semifinalist for the Outland Trophy and the Lombardi Award ... earned midseason All-America honors from the Associated Press, The Sporting News and CBS Sports ... picked up preseason first team All-America honors from the AP, TSN and Walter Camp ... also tabbed as a second team selection by Pro Football Focus ... earned offensive player of the week honors from the Alabama coaching staff after the Tide's win over Mercer, Ole Miss, Tennessee and New Mexico State. Miami: Anchored the left side of the Crimson Tide offensive front, making his first start

at left tackle at Alabama ... helped the Tide account for 501 yards of total offense, including 354 yards through the air ... did not allow a sack and had a team-high four knockdown blocks ... provided time for quarterback Bryce Young to throw for 344 yards and four touchdowns in his Alabama debut. Mercer: Opened holes for the Tide to rush for 158 vards and pass for 266 ... did not allow a sack and recorded a team-best four knockdown blocks ... allowed Young time to complete 19-of-27 passes with three going for touchdowns. Florida: Played all 72 snaps at left tackle ... did not allow a sack and provided time for Young to throw for 240 yards and three touchdowns. Southern Miss: Blocked for a season-high to date 606 yards of total offense ... opened holes for 211 rushing yards and 395 passing yards ... provided time for the Tide to complete 23-of-26 passes and record six touchdowns ... did not allow a sack or a pressure and had one knockdown block. Ole Miss: Part of a line that was awarded offensive player of the week accolades as a group against the Rebels ... started and played 76 snaps at left tackle ... did not allow a sack and registered a team-high four knockdown blocks ... did not allow a hit on the guarterback but was credited with a pressure ... helped the Tide roll up 210 rushing yards as Brian Robinson Jr. accumulated 171 yards and four touchdowns on 36 carries ... blocked for 451 yards of total offense as the Tide possessed the ball for 38 minutes in the game. Texas A&M: Helped the Crimson Tide churn out 522 yards of total offense and score 38 points in defeat ... had two knockdown blocks and helped Robinson Jr. record his second straight 100-yard rushing game with 147 yards on 6.1 yards per carry ... allowed one sack as the Crimson Tide threw for 369 yards and three touchdowns. Mississippi State: Provided time for Young to throw for 349 yards and four touchdowns in a 49-9 win in Starkville ... cleared a path for 195 rushing yards as the Tide accounted for 544 yards of total offense. Tennessee: Played 92 snaps as the Crimson Tide rolled up 574 yards of total offense with 203 yards rushing and 371 yards through the air against the Vols ... had one knockdown block ... did not allow a sack on 43 dropback passes ... opened holes for Robinson Jr. to rush for 107 yards and three touchdowns ... the Tide finished with five rushing touchdowns while averaging 6.2 yards per play. LSU: Started at left tackle and played 66 snaps against the Tigers ... did not allow a sack and had one knockdown block. New Mexico State: Played the first half and one drive of the second in a 59-3 win over the Aggies ... had a team-high three knockdown blocks off the Tide's 15 rush attempts while he was in the game ... opened holes for 247 rushing yards ... did not allow a sack, hurry or quarterback hit as the Tide racked up 340 passing yards.



FRESHMAN (2021): Highly recruited prospect who adds depth to UA's tight ends group ... seen time in all 10 games. Miami: Saw time on special teams. Mercer: Worked as a goal line fullback in the Tide's jumbo package. Florida: Helped block for the UA backs in the red zone. Southern Miss: Provided blocks in the Tide's short-vardage situations ... also worked on special teams. Ole Miss: Continued his role as a blocking back on short-yardage situations. Texas A&M: Saw time against the Aggies. Mississippi State: Worked on offense and special teams in Starkville. Tennessee: Earned minutes against the Vols. LSU: Continued his role as a blocking back in short-yardage situations while also seeing time on special teams. New Mexico State: Targeted twice in the passing game, recording one catch for eight yards.

DUZTS' CAREER STATISTICS

002	10 0	ARL	LRG	JIAI	011	00						
		Rus	hing		Receiving							
Year	G-S	Att.	Yds.	Avg.	TD	LP	Rec.	Yds.	Avg.	TD	LP	
2021	10-0	0	0	0.0	0		1	8	8.0	0	8	
OUZ	TS' C	ARE	ER E	BEST	S							
Recep									xico S			
	ing Ya								xico S			
Long I	Recepti	ion				8 v	s. Ne	w Me	xico S	tate,	2021	
									_			
	11	and a start	Sile.						7			
1				2					9			
1				1	11			-				
1				1	l c	HR	פוו					
2		2	~									
14	a line of	and the second	-		ΙL	JV	IE	N٤	5			
			1									
		No.										
L								_				
5		14			A	rling	gton	, Tex	kas			
					L	ama	ar					
п	/ Gr.	1	6-3	13	15	1 1						
UL	, 01.	. /	0.0	/ 4	U	/ 4						
		_						_				
	ffensi		laye	r of tl	ne W	eek	- UA	Coa	ching	Stat	It	
0	le Mis	SS										

GRADUATE (2021): Veteran lineman who has played multiple positions across the Alabama offensive line ... boasts an abundance of experience in his sixth year in the program ... has started 17 career games, including nine games at right tackle and one at center in 2021 ... started the 2020 CFP Playoffs against Notre Dame and Ohio State at center ... helps an Alabama offensive front that is opening holes and providing time for the No. 3 scoring offense (44.6 ppg) and pass efficiency offense (178.05), the No. 1 third-down conversion percentage (56.6), the No. 6 red zone offense (.940) and the No. 11 passing offense (322.6 ypg) ... accounted for 11 knockdown blocks ... earned 700 snaps over 10 games ... part of an Alabama front that earned player of the week honors from the UA coaching staff

following the win over Ole Miss. **Miami:** Started at right tackle and helped the Tide account for 501 yards of total offense, including 354 yards through the air ... allowed one sack and one pressure while adding three knockdown blocks. **Mercer:** Opened holes for the Tide to rush for 158 yards and pass for 266 ... surrendered one sack and recorded two knockdown blocks ... provided time for quarterback Bryce Young to complete 19-of-27 passes with three going for touchdowns. **Florida:** Played all 72 snaps at right tackle ... did not allow a sack and provided time for Young to throw for 240 yards and three touchdowns. **Southern Miss:** Blocked for a season-high to date 606 yards of total offense ... opened holes for 211 rushing yards and 395 passing yards

... provided time for the Tide to complete 23-of-26 passes and record six touchdowns ... did not allow a sack or a pressure. **Ole Miss:** Part of a line that was awarded offensive player of the week accolades as a group against the Rebels ... started and played 79 snaps at right tackle ... allowed one sack but added a knockdown block ... did not give up a guarterback hit ... helped the Tide roll up 210 rushing yards as Brian Robinson Jr. accumulated 171 yards and four touchdowns on 36 carries ... blocked for 451 yards of total offense as the Tide possessed the ball for 38 minutes in the game. Texas A&M: Helped the Crimson Tide churn out 522 yards of total offense and score 38 points in defeat ... had a knockdown block and helped Robinson Jr. record his second straight 100-yard rushing game with 147 yards on 6.1 yards per carry. Mississippi State: Provided time for Young to throw for 349 yards and four touchdowns in a 49-9 win in Starkville ... cleared a path for 195 rushing yards as the Tide accounted for 544 yards of total offense. Tennessee: Played 92 snaps as the Crimson Tide rolled up 574 yards of total offense with 203 yards rushing and 371 yards through the air against the Vols ... opened holes for Robinson Jr. to rush for 107 yards and three touchdowns ... the Tide finished with five rushing touchdowns while averaging 6.2 yards per play. LSU: Started at right tackle but moved inside to center after seven snaps to replace an injured Darrian Dalcourt. New Mexico State: Made his first start of the season at center in a 59-3 win over the Aggies ... had one knockdown block while helping open holes for 247 rushing yards ... did not allow a sack, hurry or guarterback hit as the Tide racked up 340 passing yards.



OL / R-So. / 6-5 / 280 / SQ

SOPHOMORE (2021): Talented and athletic young offensive lineman for the Crimson Tide who can play a variety of positions ... earned playing time in one game this season, playing three snaps in the season opener against Miami at Mercedes-Benz Stadium in Atlanta.



III 60 Kendall **Randolph**

Madison, Ala. Bob Jones

OL / R-Sr. / 6-4 / 298 / 2L

Offensive Player of the Week - UA Coaching Staff Ole Miss

SENIOR (2021): A versatile offensive lineman who also plays a prominent role as a blocking tight end ... wears No. 60 as an offensive linemen and No. 85 as a tight end ... has nine career starts at tight end, including four this season (Miami, Mercer, Ole Miss and LSU) ... vital to the success of the Alabama run game ... earned offensive player of the week honors from the UA coaching staff for his play against Ole Miss. Miami: Played 21 snaps at tight end against the Hurricanes as Alabama rolled up 501 yards of total offense. Mercer: Earned seven snaps at tight end in the home opener. Florida: Totaled eight snaps against the Gators. Southern Miss: Saw his most extensive playing time of the year with 22 snaps on the night. Ole Miss: Started at tight end and played 31 snaps in a game that saw the Tide churn out 210 rushing yards, including a career-best 171 and four scores by Brian Robinson Jr. Texas A&M: Played eight snaps at tight end against the Aggies. Mississippi State: Saw action on 23 plays in Starkville as the Crimson Tide rolled up 195 rushing yards. Tennessee: Played 21 snaps at tight end against the Vols as Alabama rolled up 203 rushing vards. LSU: Started as an extra tight end and continued in that role all night. New Mexico State: Played both tight end and tackle against the Aggies, getting eight snaps at tight end before playing most of the second half on the offensive line ... garnered 30 snaps at right tackle as the Tide rolled up 587 vards of total offense.



LABRYAN RAY

||| 18

Madison, Ala. James Clemens

DL / R-Sr. / 6-5 / 295 / 3L

SENIOR (2021): Returns for his final season with the Tide ... hampered by injuries throughout his career ... missed the Miami and Mercer contests to start the new campaign. Florida: Made his first appearance of the season ... finished with one tackle in Gainesville. Southern Miss: Entered on third-down situations to record one quarterback hurry. Ole Miss: Recorded one stop against the Rebels. Texas A&M: Saw time in College Station. Mississippi State: Made the start against the Bulldogs, finishing with one tackle by night's end. Tennessee: Started the Homecoming matchup ... recorded two tackles, including one for loss (-1 yard). **LSU:** Helped provide pressure off the edge for the Tide defense ... finished with one tackle on the night. **New Mexico State:** Pressured the Aggie quarterback twice on the day ... also contributed one sack (-7 yards), part of the Tide's season-high tying seven in the game.

RAY'S CAREER STATISTICS

		Т	ackle	es			Fumbles				
Year	G-S	TT	UT	AT	TFL	QBH	Sacks	FF	FR	PBU	Int
2017	6-0	5	2	3	2.5-16	0	1-14	0	0-0	0	0-0
2018	15-1	39	19	20	5.5-13	2	2.5-9	0	0-0	2	0-0
2019	3-3	9	4	5	1.5-12	0	1-11	1	0-0	0	0-0
2020	7-3	12	7	5	0.5-8	2	0.5-8	0	0-0	0	0-0
2021	8-2	7	3	4	2-8	3	1-7	0	0-0	0	0-0
TOTAL	39-9	72	35	37	12.5-59	7	6-49	1	0-0	2	0-0

RAY'S CAREER BESTS Tackles 9 vs. Auburn, 2018 Tackles for Loss 1 (nine times); last vs. New Mexico State, 2021 Yards Lost 14 at Texas A&M, 2017 Sacks 1 (five times); last vs. New Mexico State, 2021 Yards Lost 14 at Texas A&M, 2017 Quarterback Hurries 2 vs. New Mexico State. 2021 Pass Breakuns 2 vs. Arkansas State. 2018 Forced Fumbles 1 vs. New Mexico State, 2019



 Special Teams Player of the Week - UA Coaching Staff Miami, Texas A&M, Mississippi State
 SEC Special Teams Player of the Week (Miami)

JUNIOR (2021): Returns for his junior season after finishing a perfect 98-of-98 on all kicks in 2020 ... ranks fifth in the SEC and 28th nationally for total points scored with 87 ... accumulated his points on 10 made field goals across 13 tries while adding 57 PATs in 58 chances ... racked up 4,335 yards on 75 kickoffs to average 57.8 yards per boot with 37 touchbacks ... named to the Lou Groza Award Watch List, presented annually to the nation's top placekicker ... selected as a preseason second team All-American by The Sporting News ... also earned third-team preseason honors from Pro Football Focus ... selected as the SEC Special Teams Player of the Week for his play against Miami ... named one of the special teams players of the week by the UA coaching staff for his efforts against the Hurricanes, Texas A&M and Mississippi State. Miami: Contributed 14 points thanks to two made field goals and five PATs ... hit from 38. 51 and 40 yards out on his three field goals ... added seven kickoffs for 440 vards with seven touchbacks. Mercer: Made two of his three field goals while adding six made PATs for 12 total points ... also kicked off eight times with one touchback. Florida: Called on for one field goal from 24 vards to go with four PATs ... averaged 56.2 yards with two touchbacks across his six kickoffs. Southern Miss: Connected on nine PAT attempts against the Golden Eagles ... recorded five touchbacks on nine kickoffs totaling 551 yards. Ole Miss: Contributed six points with six made PATs ... also kicked off seven times for 453 yards to average a season-high 64.7 yards per kick with four touchbacks. **Texas A&M:** Finished with 12 points in the game thanks to three made field goals and a trio of extra points ... hit from 38, 26 and 22 yards on his three-point tries to keep the Tide within striking distance ... also kicked off eight times for a combined 484 yards and five touchbacks. **Mississippi State:** Forced five touchbacks across his eight kickoffs for 445 yards ... added seven points to the Tide's total thanks to his made PATs. **Tennessee:** Kicked off a season-high tying nine times for 510 yards to average 56.7 yards per kick

... forced six fair catches on his kickoffs ... also went 7-of-7 on PATs and 1-of-2 on field goal tries, hitting from 45 yards. **LSU:** Totaled 174 yards on his four kickoffs ... added two points on PATs. **New Mexico State:** Made all eight of his PAT tries ... also registered nine kickoffs for 481 yards and two touchbacks.

REICHARD'S CAREER STATISTICS											
KICKOFFS	6										
Year	No.	Yards	Avg.	TB	OB						
2019	29	1,831	63.1	22	1						
2020	69	3,614	52.4	14	2						
2021	75	4,335	57.8	37	3						
TOTAL	173	9,780	56.5	73	6						

	Extra	Points		F			
Year	G-S	XP-A	Pct.	FG-A	Pct.	Long	Pts.
2019	5-5	21-22	95.5	4-7	57.1	49	33
2020	13-13	84-84	100.0	14-14	100.0	52	126
2021	10-10	57-58	98.3	10-13	76.9	51	87
TOTAL	28-28	162-164	98.7	28-34	82.4	52	246

FIELD GOAL BREAKDOWN

Year		1-1	9	20-2	29	30	-39		40-49		50+
2019		0-0)	2-2		C)-1		2-4		0-0
2020		0-0)	5-5	j	5	i-5		3-3		1-1
2021		0-0)	3-3		З	-4		3-4		1-2
TOTAL		0-0)	10-1	0	8	-10		8-11		2-3
PUNTS	6					In			Ret.	Net	Net
Year	G-S	No.	Yds.	Avg.	Lng.	20	50+	Blk.	Yds.	Yds.	Avg.
2019	3-2	4	152	38.0	41	1	0	0	3	149	37.3

REICHARD'S CA	AREER BESTS
Kickoffs	10 vs. New Mexico State, 2019
Kickoff Yards	647 vs. New Mexico State, 2019
Kickoff Average	65.0 vs. Duke, 2019
Field Goals Made	3 (twice); last at Texas A&M, 2021
Field Goal Attempts	3 (four times); last at Texas A&M, 2021
Long Field Goal	52 vs. Georgia, 2020
PAT Made	9 (three times); last vs. Southern Miss, 2021
PAT Attempts	9 (three times); last vs. Southern Miss, 2021
Points	14 (twice); last vs. Miami, 2021
Punts	2 vs. Duke, 2019
Punt Yards	80 vs. Duke, 2019
Long Punt	41 vs. Duke, 2019
Average	40.0 (two punts) vs. Duke, 2019



BRIAN ROBINSON JR.

Tuscaloosa, Ala. Hillcrest

|||4

RB / R-Sr. / 6-1 / 228 / 4L

- Offensive Player of the Week UA Coaching Staff Florida, Ole Miss, Texas A&M, Mississippi State, Tennessee, New Mexico State
- Reese's Senior Bowl Offensive Player of the Week (Ole Miss)
- Maxwell Award Player of the Week (Ole Miss)
- SEC Offensive Player of the Week (Ole Miss)
- Walter Camp Offensive Player of the Week (Ole Miss)

SENIOR (2021): The Crimson Tide's starting running back ... a powerful runner who waited his turn before earning the starting job ... tied for 10th in program history for career rushing touchdowns with 29 ... totaled 2,184 rushing yards for his career, a total that currently ranks 18th all-time by an Alabama rusher ... leads the SEC and ranks sixth nationally in total touchdowns with 16 ... his 96 points are also tops in the conference and are good for 11th in Division I ... registered 14 rushing touchdowns to pace all SEC backs and rank eighth in the country ... fifth in the conference with 823 rushing yards ... leads UA in attempts (164), yards and rushing touchdowns despite missing the Southern Miss contest ... added 23 catches for 205 yards with another two scores ... named to the watch lists for the Doak Walker and Maxwell ... selected as a preseason second team All-American by Pro Football Focus ... named the Walter Camp Offensive Player of the Week and Maxwell Award Player of the Week following his performance against Ole Miss ... earned Reese's Senior Bowl Offensive Player of the Week honors for his play in the Tide's SEC home opener with the Rebels also selected as the SEC Offensive Player of the Week for his play against Ole Miss ... named one of the offensive players of the week by the Alabama coaches for his play against Florida, Ole Miss, Texas A&M, Mississippi State, Tennessee and New Mexico State. Miami: Got the starting nod against the Hurricanes, leading all UA rushers in yards (60) and carries (12) ... added two receptions for no gain. Mercer: Totaled 70 yards and a touchdown on 10 carries ... also hauled in one pass for 10 yards. Florida: Led the Tide running backs with 15 rushes and 78 yards ... rushed for one score while adding a seven-yard receiving touchdown on his lone reception of the afternoon. Ole Miss: Rushed for a career-high 171 yards and four touchdowns on 36 carries, also a career-best total ... became one of just nine players in Alabama history to rush for four-plus touchdowns and the first since Trent Richardson in 2011 ... converted eight first downs on top of his four scores while averaging 4.8 yards per carry on the night. Texas A&M: Went over the 100-yard marker for a second straight week with 147 rushing yards on 24 carries ... averaged 6.1 yards per tote with a long of 24 ... added four receptions for 60 yards, converting a Tide first down on three of his catches. Mississippi State: Averaged 7.1 yards per carry against the Bulldogs, rushing 11 times for 78 yards and two touchdowns ... added a careerhigh five receptions for 68 yards and one score through the air ... turned his career-long 51-yard reception into six points. **Tennessee:** Went over 100 yards for the third time this season with 107 rushing yards on 26 carries ... found the end zone three times on the ground ... added four receptions for 16 yards. **LSU:** Rushed 13 times for 18 yards and a touchdown ... also notched one reception for eight yards. **New Mexico State:** Carried nine times for 99 yards and two touchdowns, including a career-long 63 yard score ... added five receptions for 36 yards.

ROB	INSO	N JI	R.'S (CARE	ER	STA	TIST	ICS			
		Rus	hing		Receiving						
Year	G-S	Att	Yds	Avg	TD	LP	Rec	Yds	Avg	TD	LP
2017	11-0	24	165	6.9	2	17	0	0	0.0	0	
2018	15-0	63	272	4.3	2	20	0	0	0.0	0	
2019	13-0	96	441	4.6	5	37	11	124	11.3	0	34
2020	13-0	91	483	5.3	6	21	6	26	4.3	0	7
2021	9-9	164	823	5.0	14	63	23	205	8.9	2	51
TOTAL	61-9	438	2,184	5.0	29	63	40	355	8.9	2	51

KICKOFF RETURNS

Year	G	No.	Yards	Avg.	TD	LP
2018	14	5	84	16.8	0	30
2019	7	3	26	8.7	0	13
2020	10	3	56	18.7	0	25
TOTAL	31	11	166	15.1	0	30

ROBINSON JR.'S CAREER BESTS

Rushes	36 vs. Ole Miss, 2021
Rushing Yards	171 vs. Ole Miss, 2021
Long Rush	63 vs. New Mexico State, 2021
Touchdowns	4 vs. Ole Miss, 2021
Receptions	5 (twice); last vs. New Mexico State, 2021
Receiving Yards	68 at Mississippi State, 2021
Long Reception	51 at Mississippi State, 2021
Touchdowns (Receiving)	1 (twice); last at Miss. State, 2021
Kickoff Returns	2 at Arkansas, 2018
Kickoff Return Yards	30 vs. Louisiana, 2018
Long Kickoff Return	30 vs. Louisiana, 2018
Tackles	2 at Mississippi State, 2017



DB / So. / 6-2 / 190 / SQ

SOPHOMORE (2021): Second-year defensive back who gained valuable experience on the practice fields as a freshman. **Mercer:** Worked on special teams against the Bears for his first career action.

ROB	INSC	JN'S	S CA	REE	R S1	ATIS	TICS				
		Т	ackle	es				Fum	nbles		
Year	G-S	TT	UT	AT	TFL	QBH	Sacks	FF	FR	PBU	INT
2021	1-0	0	0	0	0-0	0	0-0	0	0-0	0	0-0



UII 34 Quandarrius Robinson

Birmingham, Ala. Jackson-Olin


LB / So. / 6-5 / 220 / SQ

SOPHOMORE (2021): Redshirted in his first season at the Capstone ... returned for year two and has made an impact on special teams. **Southern Miss:** Saw his first career minutes. **Ole Miss:** Worked on special teams against the Rebels. **Texas A&M:** Earned playing time in College Station. **Mississippi State:** Saw time on special teams for the night. **Tennessee:** Earned snaps on the Tide's special teams units. **New Mexico State:** Worked on special teams against the Aggies.

ROBINSON'S CAREER STATISTICS	3

 Year
 G-S
 T
 U
 AT
 TFL
 QBH
 Sacks
 FF
 PA
 PAU
 INT

 2021
 6-0
 0
 0
 0
 0
 0
 0
 0
 0
 0
 0
 0
 0
 0
 0
 0
 0
 0
 0
 0
 0
 0
 0
 0
 0
 0
 0
 0
 0
 0
 0
 0
 0
 0
 0
 0
 0
 0
 0
 0
 0
 0
 0
 0
 0
 0
 0
 0
 0
 0
 0
 0
 0
 0
 0
 0
 0
 0
 0
 0
 0
 0
 0
 0
 0
 0
 0
 0
 0
 0
 0
 0
 0
 0
 0
 0
 0
 0
 0
 0
 0
 0
 0
 0
 0
 0
 0
 0
 0
 0
 0
 0</



LB / So. / 6-5 / 230 / 1L

Defensive Player of the Week - UA Coaching Staff Mercer

SOPHOMORE (2021): Edge defender who spent his first season primarily on special teams ... stepped into the starting role as a sophomore following the injury to Christopher Allen ... worked in seven games with three starts to his name ... suffered an injury in the Ole Miss game that has limited his playing time since ... totaled 22 tackles, including two for loss (-11 yards), to go with four guarterback hurries and a pair of pass breakups ... selected as one of the defensive players of the week by the Alabama coaches for his play against Mercer. Miami: Totaled a career-high six tackles in his extended playing time against the Hurricanes. Mercer: Made his first career start in the crimson and white ... broke up a pair of passes off the edge while adding two tackles. Florida: Recorded seven tackles, including one for loss (-4 yards) while adding a quarterback hurry ... made a key stop on the Gators' failed two-point conversion to keep UA in front for the eventual win. Southern Miss: Pressured the USM quarterback once to go with his one tackle on the night. Ole Miss: Made his presence known off the edge, finishing with five tackles and two quarterback hurries. LSU: Returned to the field for his first minutes since the Ole Miss matchup ... saw time on special teams but did not collect any stats. New Mexico State: Rotated in on defense while

also working on special teams ... finished with two tackles, including a sack (-7 yards).

SANDERS' CAREER STATISTICS

		Т	ackle	es		Fumbles						
Year	G-S	TT	UT	AT	TFL	QBH	Sacks	FF	FR	PBU	INT	
2020	13-0	9	4	5	0-0	1	0-0	0	0-0	0	0-0	
2021	7-3	22	11	11	2-11	4	1-7	0	0-0	2	0-0	
TOTAL	20-3	31	15	16	2-11	5	1-7	0	0-0	2	0-0	

SANDERS' CAREER BESTS

Tackles	7 at Florida, 2021
Tackles for Loss	1 (twice); last vs. New Mexico State, 2021
Yards Lost	7 vs. New Mexico State, 2021
Sacks	1 vs. New Mexico State, 2021
Yards Lost	7 vs. New Mexico State, 2021
Quarterback Hurries	2 vs. Ole Miss, 2021
Pass Breakups	2 vs. Mercer, 2021



|||6 TREY SANDERS

Port Saint Joe, Fla. IMG Academy

RB / R-So. / 6-0 / 214 / 1L

SOPHOMORE (2021): Battled back from multiple injuries across his first two seasons to have himself ready for the 2021 campaign ... provides the Tide with a 1-2 punch to pair with Brian Robinson Jr. ... seen time in eight games, rushing 39 times for 195 yards and two scores ... also caught one pass for a gain of three yards. Miami: Rushed eight times for 41 yards and a touchdown ... found the end zone from 20 yards out for his first career score. Mercer: Totaled 30 yards on seven carries with a long gain of 16. Southern Miss: Totaled 12 yards on five carries while adding one reception for a three-yard gain. Ole Miss: Saw time against the Rebels but did not record any stats. Texas A&M: Worked on special teams in College Station. Mississippi State: Rushed four times for 27 yards on the night. Tennessee: Combined for 19 yards on the ground across his three carries. New Mexico State: Carried a seasonhigh 12 times for 66 yards and a score.

SANDEDS' CADEED STATISTICS

SANDERS GAREER STATISTIGS														
		Rus	hing					Rece	eiving					
Year	G-S	Att.	Yds.	Avg.	TD	LP	Rec.	Yds.	Avg.	TD	LP			
2020	4-0	30	134	4.5	0	25	1	-2	-2.0	0	0			
2021	8-0	39	195	5.0	2	20	1	3	3.0	0	3			
TOTAL	12-0	69	329	4.8	2	25	2	1	0.5	0	3			
KICKOFF RETURNS														
KICKOFF RETURNS Year G No. Yards Avg. TD LP														
2020		2		1	1	7	1	7.0	0		17			
SANDERS' CAREER BESTS														
SAN	DERS	5' C <i>i</i>	REE	R BE	STS	1								
SAN Rushes		5' C <i>l</i>					s. Ne	w Me	xico S	tate,	2021			
	s					ast v			xico S ippi S	5				
Rushes Rushin Long R	s Ig Yarc Lush	ls		2 (twi	ce); l	ast v 80 25	vs. M vs. M	ississ ississ	ippi S ippi S	tate, tate,	2020 2020			
Rushes Rushin	s Ig Yarc Lush	ls		2 (twi	ce); l	ast v 80 25	vs. M vs. M	ississ ississ	ippi S	tate, tate,	2020 2020			
Rushes Rushin Long R	s Ig Yard Lush Jowns	ls		2 (twi 1 (twi	ce); ce);	ast v 80 25 ast v	vs. M vs. M s. Ne st vs.	ississ ississ w Me Sout	ippi S ippi S xico S hern M	tate, tate, tate, fiss,	2020 2020 2021 2021			
Rushes Rushin Long R Touchd	s Ig Yard Lush Iowns tions	ls		2 (twi 1 (twi	ce); ce);	ast v 80 25 ast v	vs. M vs. M s. Ne st vs.	ississ ississ w Me Sout	ippi S ippi S xico S	tate, tate, tate, fiss,	2020 2020 2021 2021			
Rushes Rushin Long R Touchd Recept	s lg Yard lush lowns tions ing Ya	ls ırds		2 (twi 1 (twi	ce); ce);	ast v 80 25 ast v	vs. M vs. M vs. Ne st vs. 3 vs.	ississ ississ w Mex Sout Sout	ippi S ippi S xico S hern M	tate, tate, tate, liss, liss,	2020 2020 2021 2021 2021			
Rushes Rushin Long R Touchd Recept Receiv	s Ig Yard Lush Jowns Lions Ing Ya Lecepti	ls Irds ion		2 (twi 1 (twi	ce); ce);	ast v 80 25 ast v	vs. M vs. M vs. Ne st vs. 3 vs.	ississ ississ w Me Sout Sout Sout	ippi S ippi S xico S hern M hern M	tate, tate, tate, liss, liss, liss,	2020 2020 2021 2021 2021 2021 2021			
Rushes Rushin Long R Touchd Recept Receiv Long R	s lg Yard lowns tions ing Ya lecepti f Retu	ls Irds ion rns		2 (twi 1 (twi	ce); ce);	ast v 80 25 ast v e); la	vs. M vs. M vs. Ne st vs. 3 vs. 3 vs.	ississ ississ w Mer Sout Sout Sout 3	ippi S ippi S xico S hern M hern M hern M	tate, tate, tate, liss, liss, liss, ourn,	2020 2021 2021 2021 2021 2021 2021 2021			
Rushes Rushin Long R Touchd Recept Receiv Long R Kickoff	s Ig Yard Lush Jowns Lions Ling Ya Lecepti f Retur f Retur	ls Irds ion rns rn Ya	1 rds	2 (twi 1 (twi	ce); ce);	ast v 80 25 ast v e); la	vs. M vs. M vs. Ne st vs. 3 vs. 3 vs. vs. M	ississ ississ w Mex Souti Souti Souti 3 ississ	ippi S ippi S xico S hern M hern M hern M at Aub	tate, tate, tate, liss, liss, liss, ourn, tate,	2020 2021 2021 2021 2021 2021 2021 2019 2020			



Cincinnati, Ohio La Salle

DB / Fr. / 6-0 / 185 / HS

Special Teams Player of the Week - UA Coaching Staff New Mexico State

FRESHMAN (2021): Skilled defensive back that was originally committed to Ohio State ... seen time on special teams late in the season ... selected as one of the special teams players of the week by the UA coaching staff for his efforts against New Mexico State. Miami: Saw his first career minutes on special teams. Mississippi State: Entered late in the game on special teams. LSU: Worked on special teams against the Tigers. New Mexico State: Raced down the sideline to make a stop on kickoff coverage for his first career tackle.



DL / So. / 6-4 / 320 / 1L

SOPHOMORE (2021): Carved out a role along the line as a freshman ... using that experience to expand his minutes this season ... recorded 16 tackles, including 3.5 for loss (-7 yards) and half a sack (-1 yard) to go with a pass breakup. Miami: Made an impact in the middle, recording two tackles, including one for a loss (-1 yard). Mercer: Recorded a pair of tackles along the defensive front. Florida: Finished with three tackles against the Gators, including half a sack (-1 yard). Southern Miss: Exited the game early due to injury. Ole Miss: Registered four tackles in the Tide's SEC home opener. Texas A&M: Made an impact in the middle, totaling two tackles, including one for loss (-2 yards). Mississippi State: Saw time along the defensive front. Tennessee: Recorded one tackle against the Volunteers. LSU: Notched one tackle on the night. New Mexico State: Contributed one sack (-3 yards) and a pass breakup against the Aggies.

SMI	SMITH'S CAREER STATISTICS														
		Т	ackle	Fumbles											
Year	G-S	TT	UT	AT	TFL	QBH	Sacks	FF	FR	PBU	INT				
2020	10-0	14	8	6	2.5-10	1	1-8	1	2-0	0	0-0				
2021	10-0	16	б	10	3.5-7	0	0.5-1	0	0-0	1	0-0				
TOTAL	20-0	30	14	16	6-17	1	1.5-9	1	2-0	1	0-0				

SMITH'S CAREER BE	515
Tackles	4 vs. Ole Miss, 2021
Tackles for Loss	1.5 at Arkansas, 2020
Yards Lost	8 at Arkansas, 2020
Sacks	1 at Arkansas, 2020
Yards Lost	8 at Arkansas, 2020
Quarterback Hurries	1 vs. Auburn, 2020
Pass Breakups	1 vs. New Mexico State, 2021
Forced Fumbles	1 vs. Mississippi State, 2020
Fumble Recoveries	1 (twice); last vs. Florida, 2020



DB / So. / 6-1 / 215 / SQ

SOPHOMORE (2021): Joined the Tide as an athlete out of high school before converting to defensive back last season ... worked in eight games this season. Miami: Saw his first career playing time in the season opener. Mercer: Worked on special teams against the Bears. Southern Miss: Recorded his first career tackle as part of the Tide's defensive unit. Ole Miss: Saw time against the Rebels. Texas A&M: Entered on special teams in College Station. Mississippi State: Worked on special teams against the Bulldogs. LSU: Contributed to the Tide's special teams units. New Mexico State: Earned minutes on defense and special teams against the Aggies ... finished with one tackle by day's end.

STO	RY'S	CA	REE	RS	TATI	STIC	S				
		Т	ackle		Fumbles						
Year	G-S	TT	UT	AT	TFL	QBH	Sacks	FF	FR	PBU	INT
2021	8-0	2	1	1	0-0	0	0-0	0	0-0	0	0-0
STO	RY'S	CA	REE	RB	ESTS	3					
Tackle	es			1 (twice); last	vs. New	Me	xico	State,	2021
	P							3		,	
(2					JOR NN	15	50	Ν	

Flint. Texas Bullard

TE / R-Sr. / 6-5 / 252 / 3L

SENIOR (2021): Veteran presence in the tight end room ... provides the Alabama offense with a blocking and pass-catching option. Miami: Saw time against the Hurricanes.

TENNISON'S CAREER STATISTICS

		Rus	hing			Receiving					
Year	G-S	Att	Yds	Avg.	TD	LP	Rec	Yds	Avg.	TD	LP
2017	5-0	0	0	0.0	0		2	30	15.0	0	21
2018	4-0	0	0	0.0	0		0	0	0.0	0	
2019	13-1	0	0	0.0	0		3	21	7.0	1	12
2020	12-0	0	0	0.0	0		1	4	4.0	0	4
2021	1-0	0	0	0.0	0		0	0	0.0	0	
TOTAL	35-1	0	0	0.0	0		6	55	9.2	1	21

TENNISON'S CAREER BESTS ontiona

Receptions	2 vs. Duke, 2019					
Receiving Yards	21 vs. Mercer, 2017					
Long Reception	21 vs. Mercer, 2017					
Touchdowns	1 vs. Duke, 2019					





Sacramento, Calif. De La Salle/Tennessee

LB / Jr. / 6-2 / 228 / TR

Defensive Player of the Week - UA Coaching Staff Mississippi State, Tennessee

JUNIOR (2021): One of the nation's top middle linebackers who spent his first two seasons at Tennessee ... came to the Capstone and immediately stepped in to start in the middle of the Tide defense leads UA in tackles with 72, including 4.5 for loss (-21 yards) and two sacks (-13 yards) ... also added a pair of guarterback hurries, a forced fumble and one pass breakup ... named to the preseason watch lists for the Lombardi and Polynesian awards ... selected as one of the defensive players of the week by the Alabama coaching staff for his play at Mississippi State and against Tennessee. Miami: Made the start at mike linebacker in his first game with UA ... finished second on the defense with seven stops. Mercer: Tied for second on the defense with six tackles, including half a tackle for loss (-1 yard). Florida: Recorded nine stops against the Gators. Southern Miss: Finished with three tackles on the night. Ole Miss: Contributed 11 tackles against the Rebels ... also notched 1.5 tackles for loss (-6 yards) to go with a quarterback hurry. Texas A&M: Broke up one pass and recorded six tackles on the night. Mississippi State: Led the Alabama defense with a team-high 13 tackles ... posted 1.5 tackles for loss (-7 yards) to go with a sack (-6 yards) as part of his double-digit stops. Tennessee: Finished with five tackles against his former team ... also fell on a blocked punt to keep the Vols from recovering the loose ball for a touchdown. LSU: Forced a fumble that resulted in a turnover and an eventual touchdown for the offense ... also contributed nine tackles and a guarterback hurry. New Mexico State: Recorded one sack (-7 yards) as part of his three total tackles on the day.

TO'	0T0'C	ľS	CAF	EE	R STA	TIST	ICS (A	T A	LAE	BAM/	A]
Tackles					Fumbles						
Year	G-S	TT	UT	AT	TFL	QBH	Sacks	FF	FR	PBU	INT
2021	10-10	72	27	45	4.5-21	2	2-13	1	0-0	1	0-0

TO'OTO'O'S CAREER BESTS (AT ALABAMA)

Tackles	13 at Mississippi State, 2021
Tackles for Loss	1.5 (twice); last at Mississippi State, 2021
Yards Lost	7 (twice); last vs. New Mexico State, 2021
Sacks	1 (twice); last vs. New Mexico State, 2021
Yards Lost	7 vs. New Mexico State, 2021
Quarterback Hurries	1 (twice); last vs. LSU, 2021
Pass Breakups	1 at Texas A&M, 2021
Forced Fumbles	1 vs. LSU, 2021



LB / Fr. / 6-4 / 245 / HS

Defensive Player of the Week - UA Coaching Staff I SU

FRESHMAN (2021): One of the top-rated passrushers in the latest recruiting cycle ... has expanded his role in the absence of Christopher Allen, seeing time in 10 total games with three starts ... recorded 18 tackles, including four for loss (-24 yards) and three sacks (-19 yards), to go with two guarterback hurries in his rookie campaign ... selected as a defensive player of the week by the Alabama coaching staff for his play against LSU. Miami: Worked on special teams and defense in the season opener. Mercer: Earned extended minutes against the Bears ... finished with three tackles on the day. Florida: Saw time on special teams in Gainesville. Southern Miss: Recorded one quarterback hurry and a tackle against the Golden Eagles. Ole Miss: Worked on special teams in the Tide's SEC home opener. Texas A&M: Made his first career start ... recorded five tackles, including one for loss (-5 yards) in College Station. Mississippi State: Provided pressure off the edge against the Bulldogs. Tennessee: Finished with two tackles on Homecoming night. LSU: Contributed in a big way in his second career start ... provided pressure off the edge with two sacks (-12 yards) as part of his five total tackles in the game. New Mexico State: Recorded a sack (-7 yards) as part of his two tackles on the day ... also contributed one guarterback hurry.

TURNER'S CAREER STATISTICS

Tackles							Fumbles					
Year	G-S	TT	UT	AT	TFL	QBH	Sacks	FF	FR	PBU	INT	
2021	10-3	18	8	10	4-24	2	3-19	0	0-0	0	0-0	

TURNER'S CARE	ER BESTS
Tackles	5 (twice); last vs. LSU, 2021
Tackles for Loss	2 vs. LSU, 2021
Yards Lost	12 vs. LSU, 2021
Sacks	2 vs. LSU, 2021
Yards Lost	12 vs. LSU, 2021
Quarterback Hurries	1 (twice); last vs. New Mexico State, 2021





Trussville, Ala. Hewitt-Trussville

OB / R-So. / 6-5 / 228 / SO

SOPHOMORE (2021): Big-bodied guarterback from the state ... provides UA with a reliable passer ... also serves as the primary holder on all field goal and PAT attempts. Miami: Completed his first career pass for a 10-yard gain in the season opener. Mercer: Finished 1-for-3 for 39 yards against the Bears. Florida: Continued his holding duties on special teams. Southern Miss: Entered late to complete 2-of-3 passes for 58 total yards. Ole Miss: Continued his holding duties on special teams. Texas A&M: Held for three PAT and three field goal makes. Mississippi State: Entered at guarterback late in the game but did not attempt a pass. Tennessee: Recorded snaps late at quarterback while continuing his duties as holder. LSU: Served as the holder against the Tigers. New Mexico State: Entered early in the second half to complete 6-of-8 passes for 43 yards.

TYS	TYSON'S CAREER STATISTICS										
	Р	assing		Rushing							
Year	G-S	Com-Att-Int	Pct.	Yds	TD	LP	No.	Yds	Avg.	TD	LP
2019	1-0	0-0-0	0.0	0	0		0	0	0.0	0	
2020	0-0	0-0-0	0.0	0	0		0	0	0.0	0	
2021	10-0	10-15-0	66.7	150	0	39	0	0	0.0	0	
TOTAL	. 11-0	10-15-0	66.7	150	0	39	0	0	0.0	0	

TYSON'S CAREER BESTS						
Completions	6 vs. New Mexico State, 2021					
Attempts	8 vs. New Mexico State, 2021					
Passing Yards	58 vs. Southern Miss, 2021					
Long Pass	39 vs. Mercer, 2021					



WR / Jr. / 6-2 / 189 / TR

- Offensive Player of the Week UA Coaching Staff Texas A&M, LSU
- **Special Teams Player of the Week UA Coaching Staff** Southern Miss, Mississippi State
- SEC Special Teams Player of the Week (So. Miss)
- **Biletnikoff Award (Semifinalist)**

JUNIOR (2021): Wide receiver transfer from Ohio State ... inserted himself into the starting lineup immediately thanks to a standout fall camp ... one of 12 receivers in program history to eclipse the 1,000-yard receiving marker for a single season ... ranks ninth on Alabama's single-season receiving yards list ... accumulated 1,028 receiving yards

to rank 10th in Division I and pace all conference wideouts ... his 102.8 receiving yards per game are also tops in the SEC and 10th in the country ... totaled 10 receiving touchdowns to lead the conference and rank sixth nationally ... second in the SEC and is 12th in Division I with a 20.2 yards per catch average ... ranks second in the league and 14th in the country in all-purpose yards with 1,370 ... paces the UA receivers in yards and touchdowns across his 51 catches, good for second on the team ... rushed twice for five yards ... tied for second nationally with two kickoff returns for touchdowns ... contributed nine total kickoff returns for a combined 337 yards and the two scores ... a semifinalist for the Biletnikoff Award after being added to the Midseason Watch List following Texas A&M week

selected as the SEC Special Teams Player of the Week for his output against Southern Miss ... also earned special teams player of the week recognition from the UA coaching staff for his play against the Golden Eagles and at Mississippi State ... named one of the offensive players of the week by the Tide coaches for his efforts at Texas A&M and against LSU. Miami: Led all Tide wideouts in yards with 126 on just four catches ... added one touchdown reception from 94 yards out to tie for the secondlongest receiving touchdown in program history. Mercer: Caught three passes for 31 yards and a touchdown. Florida: Totaled a team-high 61 yards on his four catches ... also returned his first pair of kickoffs on the season for a combined 51 yards. Southern Miss: Contributed three touchdowns on the night ... returned three kickoffs for 177 combined yards and two touchdowns ... became the first player in Alabama history to return two kickoffs for a score in the same game, one from 100 yards and one from 83 yards away ... his pair of kickoff returns were the 27th and 28th for touchdowns in school history with his 100-yarder being just the eighth occurrence in program annals ... added one reception for an 81-yard touchdown. Ole Miss: Led the UA pass-catchers with five receptions for 65 yards. Texas A&M: Finished with 10 receptions for 146 yards and two touchdowns - all team-high totals ... made an impact on nearly every catch, converting seven first downs and adding a two-point conversion to go with his pair of scores ... added one rush for a gain of four. Mississippi State: Returned two kickoffs for a combined 65 yards with a long of 45 that he nearly broke for a score ... also contributed on the Tide's coverage units ... finished with two receptions for 77 yards and a touchdown at wideout, as well. Tennessee: Posted his third 100-plus yard receiving performance of the season ... led the Tide pass-catchers in receiving yards with 123 on his six catches. LSU: Led all wideouts with 10 catches for 160 yards and one touchdown ... found the end zone from 58 yards out for his fifth 50-plus yard reception for a score on the season ... added 22 yards on his lone kick return and finished with 183 all-purpose yards by night's end. New Mexico State: Set a new season-high mark with three receiving touchdowns against the Aggies ... the three scores were part of his team-best 158 yards on six receptions.

WIL	LIAM	S' C	ARE	ER ST	TATI	STI	cs (at a	LAB/	۱M <i>I</i>	A)	
		Rus	shing		Receiving						
Year	G-S	Att.	Yds.	Avg.	TD	LP	Rec. Yds.	Avg.	TD	LP	
2021	10-10	2	5	2.5	0	4	51 1,028	20.2	10	94	
кіско	OFF RE	TURI	NS								
Year		G	N	lo.	Ya	rds	Avg.	TD		LP	
2021		10		9	3	37	37.4	2		100	

WILLIAMS' CAREER BESTS (AT ALABAMA)

Receptions	10 (twice); last vs. LSU, 2021
Receiving Yards	160 vs. LSU, 2021
Long Reception	94 vs. Miami, 2021
Touchdowns	3 vs. New Mexico State, 2021
Two-Point Conversion	1 at Texas A&M, 2021
Rushes	1 (twice); last vs. LSU, 2021
Rushing Yards	4 at Texas A&M, 2021
Long Rush	4 at Texas A&M, 2021
Kickoff Returns	3 vs. Southern Miss, 2021
Kickoff Return Yards	177 vs. Southern Miss, 2021
Long Kickoff Return	100 vs. Southern Miss, 2021
Touchdowns (Kickoff Return)	2 vs. Southern Miss, 2021
Tackles	1 (twice); last vs. Ole Miss, 2021



DB / R-Sr. / 6-1 / 195 / 3L

SENIOR (2021): Experienced defensive back who can play multiple positions ... also serves as a special teams stalwart ... recorded 21 total tackles to go with three pass breakups and one guarterback pressure. Miami: Finished with four tackles and a pass breakup in Atlanta. Mercer: Recorded three stops to go with a pass breakup against the Bears. Florida: Worked on defense and special teams in Gainesville. Southern Miss: Notched three tackles against the Golden Eagles. Ole Miss: Pressured the quarterback once on the night. Texas A&M: Saw time against the Aggies. Mississippi State: Made the start in Starkville, finishing with five tackles on the night. Tennessee: Recorded three tackles in his start against the Vols. LSU: Posted one tackle on the night. New Mexico State: Broke up one pass while adding two tackles by day's end.

WRIGHT'S CAREER STATISTICS											
Tackles Fumbles											
Year	G-S	TT	UT	AT	TFL	QBH	Sacks	FF	FR	PBU	INT
2017	14-0	10	4	6	0-0	0	0-0	0	0-0	0	0-0
2018	4-0	8	5	3	0-0	0	0-0	0	0-0	2	0-0
2019	13-0	8	3	5	0-0	0	0-0	0	0-0	0	0-0
2020	13-10	60	43	17	1-1	1	0-0	0	0-0	3	2-65
2021	10-2	21	12	9	0-0	1	0-0	0	0-0	3	0-0
TOTAL	. 54-12	107	67	40	1-1	2	0-0	0	0-0	8	2-65

WRIGHT'S CAREER BE	STS
Tackles	11 at Missouri, 2020
Tackles for Loss	1 at Missouri, 2020
Yards Lost	1 at Missouri, 2020
Quarterback Hurries	1 (twice); last vs. Ole Miss, 2021
Interceptions	1 (twice); last vs. Georgia, 2020
Return Yards	47 vs. Texas A&M, 2020
Touchdowns (INT return)	1 vs. Texas A&M, 2020
Pass Breakups	2 vs. Arkansas State, 2018





Anderson, S.C. IMG Academy

DL / R-Jr. / 6-4 / 310 / 1L

JUNIOR (2021): Contributes in a rotational role along the defensive front ... seen time in six games. Miami: Recorded two tackles against the Hurricanes. Mercer: Finished with two stops up front in the Tide's home opener. Southern Miss: Saw time against the Golden Eagles. Ole Miss: Entered off the bench for extended minutes against the Rebels. Mississippi State: Recorded one tackle along the defensive front. New Mexico State: Entered as a blocker on PAT tries for the first time in his career ... also added one quarterback hurry along the defensive front.

WYNN JR.'S CAREER STATISTICS											
		T	ackle	Fumbles							
Year	G-S	TT	UT	AT	TFL	QBH	Sacks	FF	FR	PBU	INT
2018	3-0	3	1	2	0-0	0	0-0	0	0-0	0	0-0
2019	9-0	7	1	6	0-0	0	0-0	0	0-0	0	0-0
2020	2-0	1	0	1	0-0	0	0-0	0	0-0	0	0-0
2021	6-0	5	1	4	0-0	1	0-0	0	0-0	0	0-0
TOTAL	20-0	16	3	13	0-0	1	0-0	0	0-0	0	0-0

WYNN JR.'S CAREER BESTS

 Tackles
 2 (five times); last vs. Mercer, 2021

 Quarterback Hurries
 1 vs. New Mexico State, 2021



QB / So. / 6-0 / 194 / 1L

- Offensive Player of the Week UA Coaching Staff Miami, Southern Miss, Mississippi State, Tennessee, New Mexico State
- SEC Offensive Player of the Week (Miami)
- Davey O'Brien Great 8 of the Week (Miami)
- Manning Stars of the Week List (Miami)
- Davey O'Brien National QB of the Week (Miami)
- Davey O'Brien Great 8 of the Week (So. Miss)
 Davey O'Brien Great 8 of the Week (Mississippi State)
- Manning Stars of the Week List (Mississippi State)
- SEC Offensive Player of the Week (Tennessee)
- Davey O'Brien Great 8 of the Week (Tennessee)
- Manning Stars of the Week List (Tennessee)
- Davey O'Brien Award (Semifinalist)
- Maxwell Award (Semifinalist)
- Walter Camp Player of the Year (Semifinalist)

SOPHOMORE (2021): Earned the starting job at quarterback after spending his freshman season backing up Mac Jones ... an accurate passer with the ability to run ... leads the SEC and ranks third nationally with 33 passing touchdowns ... second

in the conference and fourth in Division I in pass efficiency rating at 180.1 ... also ranks second in the SEC and seventh nationally in completion percentage at 70.9 ... totaled 3,025 passing yards, a total that is second in the conference and 12th in the country ... is 232-of-327 with 33 scores compared to three interceptions through 10 starts ... also rushed 51 times for 25 yards and two touchdowns ... semifinalist for the Maxwell and Walter Camp Player of the Year awards, both of which are presented annually to college football's top player ... also a semifinalist for the Davey O'Brien Award that goes to the nation's top quarterback ... selected as a midseason All-American by the Associated Press ... added to the watch lists for the Davey O'Brien,

Maxwell and Manning awards at midseason ... earned Davey O'Brien 'Great 8' recognition for his efforts against Miami, Southern Miss, Mississippi State and Tennessee ... was also named one of the Manning Stars of the Week for his play in the season opener against the Hurricanes, at State and against the Volunteers ... tabbed the Davey O'Brien National Quarterback of the Week after his first start in Atlanta ... selected as the SEC Offensive Player of the Week for his performances against Miami and Tennessee ... also named one of the offensive players of the week by the Alabama coaches for his play against the Hurricanes, Southern Miss, Mississippi State, Tennessee and New Mexico State. Miami: Impressed in his first career start, finishing 27-of-38 for 344 yards and four touchdowns ... connected from 37, 9, 25 and 94 yards out for his scores ... his 344 yards and four touchdowns were the most by a Crimson Tide guarterback in his starting debut ... added two rushes for no gain. Mercer: Totaled three touchdowns and 227 yards on 19-of-27 passing ... added two rushes for one yard. Florida: Helped the Tide jump out to an early lead with three first-guarter touchdown passes ... finished 22-of-35 for 240 yards to go with four rushes for no gain. Southern Miss: Finished 20-of-22 for 313 yards and five touchdowns ... his 90.9 completion percentage set a then-school single-game record (minimum 20 completions) ... the five scores tied for the second-most touchdowns in a single game in UA history. Ole Miss: Kept the offense rolling with a 20-of-26 performance that included 241 yards and two touchdowns. Texas A&M: Threw for 369 yards and three touchdowns with an interception on 28-of-48 passing ... added seven rushes for no gain. Mississippi State: Earned multiple national honors for his efficient night in Starkville ... finished 20-of-28 for 348 yards and four touchdowns ... contributed with his legs as well, rushing for 34 combined yards while converting two first downs. Tennessee: Threw for a career-high 371 yards with two touchdowns on 31-of-43 passing ...

gained another 56 yards and scored twice across his eight rushing attempts ... converted 12 first downs in the game with eight through the air and four on the ground. **LSU:** Finished his night 24-of-37 for 302 yards and two touchdowns ... added nine rushes for no gain. **New Mexico State:** Put together an efficient effort, finishing 21-of-23 for 270 yards and a career-high tying five touchdowns ... completed his first 13 throws on the way to posting an Alabama single-game completion percentage record at 91.3 (minimum 20 completions) ... the 91.3 topped his previous program-best mark that he set earlier this year against Southern Miss ... also rushed four times for seven yards on the day.

YOUNG'S CAREER STATISTICS

	Р	Rushing									
Year	G-S	Com-Att-Int	Pct.	Yds.	TD	LP	No.	Yds.	Avg.	TD	LP
2020	9-0	13-22-0	59.1	156	1	35	9	-23	-2.6	0	12
2021	10-10	232-327-3	70.9	3,025	33	94	51	25	0.5	2	16
TOTAL	. 19-10	245-349-3	70.2	3,181	34	94	60	2	0.0	2	16
			_								

YOUNG'S CAR	EER BESTS
Completions	31 vs. Tennessee, 2021
Attempts	48 at Texas A&M, 2021
Passing Yards	371 vs. Tennessee, 2021
Long Pass	94 vs. Miami, 2021
Touchdowns	5 (twice); last vs. New Mexico State, 2021
Rushes	10 vs. Tennessee, 2021
Rushing Yards	42 vs. Tennessee, 2021
Long Rush	16 vs. Tennessee, 2021
Touchdowns	2 vs. Tennessee, 2021
	······



JUNIOR (2021): Experienced defensive end who has seen time as both a starter and in a rotational role ... totaled 26 tackles, including seven for loss (-21 yards) to rank second on the team in that category ... also posted two sacks (-11 yards) and a guarterback hurry. Miami: Totaled three tackles in the season opener. Mercer: Had a big afternoon against the Bears ... recorded four tackles, including two for loss (-7 yards) ... also posted his first sack of the season (-6 yards). Florida: Recorded four tackles in The Swamp, including one for loss (-4 vards). Southern Miss: Finished with one tackle for loss (-2 yards) against the Golden Eagles. Ole Miss: Spent the night in the Rebel backfield, recording 1.5 tackles for loss (-4 yards) as part of his four total stops ... also added one guarterback pressure. Texas A&M: Totaled one stop against the Aggies. Mississippi State: Made an impact up front in Starkville ... finished with 1.5 tackles for loss (-5 yards) and one sack (-5 yards) as part of his three total tackles on the night. Tennessee: Recorded one tackle against the Vols, combining for half a tackle for loss (-1 yard). LSU: Finished with five tackles on the night. New Mexico State: Registered one stop against the Aggies.

YOUNG'S CAREER STATISTICS

Tackles							Fumbles					
Year	G-S	TT	UT	AT	TFL	QBH	Sacks	FF	FR	PBU	INT	
2019	13-5	23	б	17	1.5-7	1	1-7	0	0-0	1	0-0	
2020	13-1	29	11	18	6.5-18	0	1-7	0	1-0	0	0-0	
2021	10-2	26	12	14	7.5-23	1	2-11	0	0-0	0	0-0	
TOTAL	36-9	78	29	49	15.5-48	32	4-25	0	1-0	1	0-0	
YOUNG'S CAREER BESTS												
Tackles 7 at Arkansas 20									2020			

lackles	/ at Arkansas, 2020
Tackles for Loss	2 vs. Mercer, 2021
Yards Lost	7 (three times); last vs. Mercer, 2021
Sacks	1 (three times); last at Mississippi State, 2021
Yards Lost	7 vs. Western Carolina, 2019
Quarterback Hurri	es 1 (twice); last vs. Ole Miss, 2021
Pass Breakups	1 vs. Michigan, 2019
Fumble Recoveries	s 1 at Arkansas, 2020