2022 Game Notes

MSSULI STATE BEARS



Rick Kindhart

Director of Athletics Communications
Office: (417) 836-4585

Office: (417) 836-4585 Cell: (417) 849-5865

Email: RKindhart@MissouriState.edu

2022 BEARS SCHEDULE SEPTEMBER

| Thu. | 1 | at (RV) Central Arkansas ESPN+ | W 27-14 |
|------|----|--------------------------------|-----------|
| Thu. | 8 | (14) UT Martin ESPN+ | W 35-30 |
| Sat. | 17 | at (10) Arkansas sec+ | 6:00 p.m. |
| Sat. | 24 | South Dakota State* ESPN3 | 2:00 p.m. |
| | | | |

OCTOBER

| Sat. | 1 | at North Dakota* ESPN+ | 12:00 p.m. |
|------|----|------------------------------|------------|
| Sat. | 8 | Southern Illinois* ESPN+ | 2:00 p.m. |
| Sat. | 22 | at Northern Iowa* ESPN+ | 4:00 p.m. |
| Sat. | 29 | Western Illinois* ESPN+ (HC) | 2:00 p.m. |

NOVEMBER

| Sat. | 5 | at South Dakota* ESPN3 | 1:00 p.m. |
|------|----|-------------------------|------------|
| Sat. | 12 | Youngstown State* ESPN3 | 2:00 p.m. |
| Sat. | 19 | at Indiana State ESPN+ | 12:00 p.m. |

^{*}Missouri Valley Football Conference games (0-0); Television designations in bold. Times listed are Central time. Home games (bold) at Robert W. Plaster Stadium, Springfield.

SERIES HISTORY

| at Home at Fayette | te Record vs. | | | 0-0 0-5 |
|-------------------------------------------------|------------------------------------------------------------------------------------------------------------|------------------------------------------------|---|----------------------------------------|
| | 1 | | | |
| | , | | | |
| 11/22/1918 10/4/1924 9/2/2000 9/3/2005 | Site at Fayettev at Fayettev at Fayettev at Little Roo at Fayettev at Little Roo at Fayettev at Little Roo | ille, Ark ille, Ark ck, Ark ille, Ark | L | 0-100 6-12 0-47 0-38 17-49 |
| | at Fayettev (5.7); PA - 34 | | L | 7-51 |

BEARS IN THE FCS POLLS

| Poll DateSTATS | AFCA |
|----------------|-------------|
| Preseason*5 | 8 |
| 9/5/225 | 7 |
| 9/12/225 | 6 |

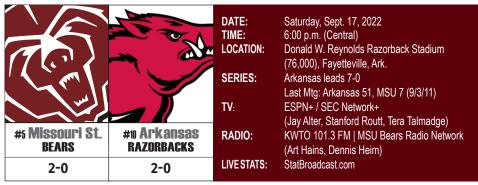
^{*}Team's highest preseason Top 25 ranking: Consecutive weeks in Top 25: 21

MISSOURI STATE PRESEASON ALL-AMERICANS

| | Hero Sports (1st)Phil Steele (1st) |
|-------------------|------------------------------------|
| | College Football America (1st) |
| | Stats Perform (2nd) |
| | .Buck Buchanan Award Watch List |
| Grant Burkett (P) | Stats Perform (1st) |
| | Hero Sports (1st) |
| | Phil Steele (1st) |
| | Athlon Sports (1st) |
| | College Football America (1st) |
| | Bluebloods (1st) |
| | National Punter of Year Watch List |
| | Hero Sports (3rd) |
| | Phil Steele (3rd) |
| | Bluebloods (2nd) |
| | |
| | Phil Steele (3rd) |
| | Bluebloods (1st) |
| | Hero Sports (2nd) |
| | Phil Steele (2nd) |
| | Hero Sports (1st) |
| | Phil Steele (1st) |
| | Bluebloods (1st), |
| | Stats Perform (2nd) |
| | Walter Payton Award Watch List |
| | • |

MISSOURI STATE AT ARKANSAS

GAME 3





FOLLOW THE BEARS





MissouriStBears
MoStateFootball



#MSUBears | #BearsUnite

FIRST AND TEN

- ♦ Missouri State returns to the road this week when the No. 5-ranked team in FCS travels to Fayetteville, Ark., to take on the No. 10 (FBS) Arkansas Razorbacks at 6 p.m. (ESPN+/SEC Network+). It will mark the first meeting between the clubs since 2011, while Arkansas represents the second-highest ranked FBS team the Bears have ever played (No. 6 Oklahoma in 2020).
- ◆ The Bears are off to a **2-0** start for the first time since **2016** and for just the ninth time in the program's Division I era (since 1982) -- 1983, 1985, 1987, 1989, 2002, 2004, 2007 and 2016. Only the 1983, 1989 and 2004 Bears were able to start the season 3-0.
- ♦ QB Jason Shelley (Sr., Frisco, Texas) is the *Missouri Valley Football Conference Offensive Player of the Week* after he completed **19-of-24** passes for **297** yards and a career-high **5** touchdowns in last week's home win over No. 14 UT Martin. The 2021 *MVFC Offensive Player of the Year* is one of 35 players on the 2022 *Walter Payton Award Preseason Watch List*, which recognizes the top offensive player in the FCS ranks.
- ◆ This week's game marks the **200th** career game as a head coach for MSU's **Bobby Petrino** who brings a **134-65** (.673) ledger in his **17th** season as a head coach. Petrino was **34-17** in four seasons as head coach at Arkansas (2008-11), including wins over Missouri State in 2009 and 2011.
- ◆ RB Jacardia Wright (So., Decatur, III.), a transfer from Kansas State, was named MVFC Newcomer of the Week for his efforts in Week Two. Wright logged his first career 100-yard rushing game in MSU's win, carrying 23 times for 120 yards (5.2 yards per carry) in a breakout effort. He also scored on a 19-yard pass from Shelley with 35 seconds left in the first half, helping him rack up 162 all-purpose yards for the game. He ranks 35th nationally in rushing yards per game (79.0).
- ♦ This week's game at Arkansas is Missouri State's only game on grass this season and its first contest on a natural surface since the 2020 season opener at Oklahoma (9/12/20).
- ◆ Jason Shelley's 5-touchdown passing effort last week vs. UT Martin was Missouri State's first since 10/15/16 (Brodie Lambert vs. Western Illinois). Three of the other four players ever to throw 5 TD passes at Plaster Stadium ultimately became NFL quarterbacks -- Sean Payton (1986), Carson Wentz (2014) and Easton Stick (2018).
- ♦ Milestone Updates: Montrae Braswell (CB, Avon Park, Fla.) is 3 tackles away from 100 (21g) at MSU ... Jason Shelley is 90 passing yards away from 4,000 (14g) for his MSU career and would be the 7th Bears QB to do so.
- ◆ MSU's defense is among the FCS national leaders in 3rd-Down Efficiency (3rd); team sacks (12th); tackles for loss (20th). The Bears .182 third-down efficiency also leads the MVFC.
- ◆ Braswell leads the nation (FCS) in kickoff return average (55.0). His career average (31 attempts) is up to 31.8.
- ◆ Led by **Shelley**'s exemplary start to the 2022 campaign, the Bears rank **4th** nationally in passing efficiency (192.8), **13th** in completion percentage (.685) and **17th** in passing offense. Individually, **Shelley** ranks **3rd** in passing efficiency, **6th** in passing TDs (6) and **8th** in points responsible for (42), all of which lead the MVFC. His 281.5 passing yards per game ranks **12th** among all FCS players.
- ◆ Ty Scott (WR, Estill, S.C.) continues to set the standard for MSU receivers, ranking 3rd nationally in receiving TDs (3), 6th in receiving pare (8.0), 6th in receiving yards per game (128.0), 8th in receiving yards (256), and 31st in all-purpose yardage (129.0). He leads the Missouri Valley in receptions and receiving yards per game.
- ◆ Grant Burkett (P, Joplin, Mo.) boasts a 40.3 punting average so far this season, but is just shy of the minimum number of attempts (has 3.5 attempts per game minimum is 3.6). He would rank 31st nationally with that average. Last season, Burkett ranked second in the nation with a school-record punting average of 46.2 per attempt, while helping the Bears rank second nationally in team net punting (42.81). He had 16 punts of 50 yards or better with 15 attempts downed inside the opponents' 20-yard line.

MISSOURI STATE QUICK FACTS

MISSOURI STATE UNIVERSITY

| Founded | 1905 |
|------------------------|-----------------------|
| Location | Springfield, Mo. |
| Address | 901 S. National Ave. |
| | Springfield, MO 65897 |
| Enrollment (Fall 2020) | 23,618 (fall 2021) |
| University Website | MissouriState.edu |
| Switchboard | (417) 836-5000 |
| President | Clif Smart |

MISSOURI STATE ATHLETICS

| Nickname | Bears |
|----------------------------------|---------------------------------------|
| School Colors | Maroon and White |
| National Affiliation | NCAA Division I (FCS) |
| Football Conference | . Missouri Valley Football Conference |
| Other Sports | Missouri Valley Conference |
| Director of Athletics | Kyle Moats |
| Faculty Athletics Representative | ve James Hutter |
| Athletics Website | MissouriStateBears.com |
| Tickets | (417) 836-7678, (888) 476-7849 |
| | MissouriStateBears.com/Tickets |

ROBERT W. PLASTER STADIUM

| Home Facility | Robert W. Plaster Stadium |
|----------------------|-----------------------------|
| Opened | 1941 (renovated 1991, 2014) |
| Capacity | 17,500 |
| Surface | Sporturf Powerhouse 3C 52H |
| All-Time Home Record | 223-179-12 (80 seasons) |
| Press Box Phone | (417) 836-5976 |

TEAM INFORMATION

| 2021 Overall Record | 8-4 |
|---------------------------------------------------|-------------|
| Home Away | 5-1 3-3 |
| MVFC Record | 6-2 (2nd) |
| Lettermen Returning/Lost | 40/26 |
| Returning (Offense Defense Special Teams) | 15 22 3 |
| Not Returning (Offense Defense Special Teams) | 14 12 0 |
| Additional Squad Members Returning | 14 |
| Starters Returning/Lost | 14/8 |
| Offense | 7/4 |
| Defense | 7/4 |
| | |

BEARS FOOTBALL HISTORY

ATHLETICS COMMUNICATIONS

| Location Hammons Student Center, Ste. 300 Shipping Address 901 S. National Ave., Springfield, MO 65897 |
|--------------------------------------------------------------------------------------------------------|
| Assistant AD, Communications (Football contact) Rick Kindhart |
| Office Phone(417) 836-4585 |
| Cell Phone(417) 849-5865 |
| EmailRKindhart@MissouriState.edu |
| Assistant Director (Football secondary)Megan Fisher |
| Office Phone(417) 836-4867 |
| Cell Phone(731) 676-3016 |
| EmailMeganFisher@MissouriState.edu |
| Associate Director Ben Adamson |
| Video Coordinator |
| Graduate AssistantsGrace Harmon, Brandon Bonaparte |
| Radio Flagship Station KWTO (101.3 FM) |
| AnnouncersArt Hains (pbp), Dennis Heim (color) |
| |

MISSOURI VALLEY FOOTBALL CONFERENCE

..Patty Viverito

... MissouriStBears | MoStateFootball

...#MSUBears | #BearsUnite | #WakeTheBears

Commissioner...

Facebook

Hashtags

| (314) 444-4360 | | | | | | | |
|-----------------------|--|--|--|--|--|--|--|
| Mike Kern | | | | | | | |
| kern@mvc.org | | | | | | | |
| Valley-Football.org | | | | | | | |
| FOLLOW | | | | | | | |
| issouriStateBears.com | | | | | | | |
| @MissouriStBears | | | | | | | |
| @MoStateFootball | | | | | | | |
| | | | | | | | |

| OFF | FFENSE TWO DEEP | | | | | | | | | | | |
|------|-----------------|-----------------------------------|-------------|------------|------------|----------|---------------------------------------|-----------------------------------------------------------------------------------------------------|--|--|--|--|
| Pos. | No. | Name | Ht. | Wt. | Yr. | Exp. | Hometown | Notes | | | | |
| LT | 73 | Landon Bebee | 6-3 | 298 | Jr. | 3L/4SQ | Webb City, Mo. | Preseason All-MVFC 22 straight starts Co-capt. | | | | |
| | 66 | Grant Goodson | 6-6 | 296 | RFr. | 2SQ | Norman, Okla. | Has played in first 2 games 2x MVC Honor Roll | | | | |
| LG | 72 | Mark Hutchinson | 6-2 | 290 | RFr. | 2SQ | Hayward, Calif. | Played in 3 games in 2021 | | | | |
| | 54 | Tevita Fuimaono | 6-2 | 300 | Jr. | TR | Pomona, Calif. | Started vs UT Martin Transfer from Riverside Coll. | | | | |
| OC | 56 | Ryan Suliafu | 6-2 | 330 | Jr. | 2L | Ontario, Calif | Started all 12g at center in 2021 21 straight starts | | | | |
| | 77 | Andrew Wiens | 6-3 | 289 | Jr. | TR | Fresno, Calif. | Started at OC vs. UCA (9/1/22) No. 9 juco center | | | | |
| RG | 60 | Sean Fitzgerald | 6-2 | 307 | RSr. | 1L/2SQ | Mt. Pleasant, Mich. | Started all 12g at RG in 2021 24g at Coastal Caro. | | | | |
| | 75 | Ben Martinez | 6-4 | 303 | Jr. | TR | So. Pasadena, Calif. | Transfer from Mt. San Antonio College | | | | |
| RT | 65 | lan Fitzgerald | 6-5 | 299 | Jr. | 2L/4SQ | Hawthorn Woods, III. | 21 consecutive starts 95% assign. grade in 2021 | | | | |
| | 79 | Brett Harris | 6-6 | 293 | RFr. | 1SQ | Kansas City, Mo. | Played 4g in 2021, redshirted MVC Honor Roll | | | | |
| TE | 85 | Lance Mason | 6-3 | 240 | Fr. | HS | Rockwall, Texas | Started at UCA 1 rec., 3 yds. 1 target vs. UTM | | | | |
| | 49 | Carson Buddemeyer | r 6-2 | 241 | So. | 2L/3SQ | St. Louis, Mo. | TD at UNI (3/20/21) MVFC Honor Roll | | | | |
| QB | 3 12 | Jason Shelley Jacob Clark | 5-11 6-5 | 200 217 | Sr. So. | 1L TR | Frisco, Texas Rockwall, Texas | MVFC Player of Week 5 TD's last week vs. UTM Transfer from Minnesota Academic All-Big-10 | | | | |
| ТВ | 9 31 | Jacardia Wright Celdon Manning | 6-0 5-10 | 220 187 | So. So. | TR 2L | Decatur, III. Allen, Texas | MVFC Newcomer of Week 23 att, 120 yds. last wk 2nd on the team in rushing in 2020-21 1g in 2021 | | | | |
| XWR | 1 18 | Jordan Jones Terique Owens | 6-2 6-3 | 196 193 | Sr. Jr. | TR 1L | Smackover, Ark. Pleasanton, Calif. | Transfer from Cincinnati 2 rec., 12 yds. at UCA 6g, 5 rec., 66 yds., in 2021 Son of NFL HofF WR | | | | |
| WWR | 5 | Kevon Latulas | 6-0 | 200 | Sr. | 1L/2SQ | Port Arthur, Texas | 2 rec., 28 yds. at UCA 56.8 ypg in 2021 | | | | |
| | 6 | Raylen Sharpe | 5-9 | 172 | So. | TR | Allen, Texas | Started at UCA Transfer from Houston | | | | |
| ZWR | 19 | Ty Scott | 6-3 | 202 | Jr. | 1L | Estill, S.C. | 6th nationally in rec & yds. 8 rec., 96 yds. vs. UTM | | | | |
| | 84 | D'Vontae Key | 5-10 | 187 | So. | 2L | Raytown, Mo. | Start vs. UTM 9g in 2021 4 rec., 48 yds. in 2021 | | | | |

DEFENSE TWO DEEP Pos. No. Name Wt. Yr. Ехр. Ht. Hometown Notes 7 tackles vs. UTM | 6 tackles, 0.5 sacks at UCA DE Sr. Fort Worth, Texas 15 Kevin Ellis 6-4 241 4L/5SQ 95 Jalen Williams 6-4 250 Šo. 2L/3SQ Overland Park, Kan. 5 tackles, 2 TFL at UCA | 10th on team in TT (24) 33 2 18th nationally in sacks/g (1.0) | 2.0 sacks at UCA 3 asst. tackles at UCA | Transfer from Central Mich. 3L TR DT 296 Kansas City, Mo. Anthony Payne 6-2 Sr. 6-2 Tico Brown 295 Kokomo, Ind. Jr. 94 292 Sr. 2L Cerritos, Calif. 3 asst. tackles at UCA | 2 tackles vs. UT Martin DT Ikenna Ahumibe 6-0 Started vs. UTM | '21 MVFC All-Newcomer Team 99 Allen Love 6-2 296 Jr. 1L Birmingham, Ala. 14 6-3 250 So. 2L Denton, Texas 6 solos, 2 TFL at UCA | 2 tackles vs. UT Martin DE Devin Goree 91 Ja'Veo Toliver 6-5 284 1L/2SQ Springfield, Mo. 12g, 8 total tackles in 2021 So. 5 tackles, PBU at UCA | 4th yr. Bear, 28g career Solo tackle vs. UT Martin | MVC Honor Roll LB 30 6-0 219 So. 2L/3SQ Buckner, Mo. Von Young 21 Steven Ward 6-0 Nixa, Mo. 217 So. 1L Manteca, Calif. LB Ferrin Manuleleua 6-1 219 Sr. 2L 4 stops vs. UTM, TFL | Team-high 8 tkls at UCA Played 11g in 2021 in his first MSU season 24 Trae Thompson 6-1 245 Jr. 1L Tulsa, Okla. LB 26 6-2 218 RSo. 1L/2SQ 6 tackles, sack, INT at UCA | Redshirted in 2021 Tahj Chambers Arlington, Texas 23 Lucas Eatman 6-3 2L/3SQ San Antonio, Texas 4th yr. Bear, 19g career | 4 starts in 2020-21 230 So. 2L TR CB 4 Montrae Braswell 6-0 190 Avon Park, Fla. 6 tackles vs. UTM | 6 solos, PBU at UCA Jr. 6-0 184 RSo. Greensboro, N.C. 1 solo stop at UCA | Transfer from ECU 16 C.J. Crump S Kyriq McDonald 214 Sr. 2L 4 solos, TFL, FF vs. UTM | Preseason All-America 6 6-0 Madison, Ala. 12 P.J. Hall, Jr. 6-3 200 So. 1L/2SQ Little Rock, Ark. Solo tackle vs. UCA (9/11/21) | 10g in 2021 Dillon Thomas S 9 6-2 189 Sr. TR Kansas City, Mo. 6 tackles vs. UTM | INT, Sack at UCA | N III. transfr 13 Todric McGree 203 RFr. 1SQ Redshirt freshman | 1 game last season - Dixie St. 6-1 Wichita, Kan. CB 25 6-0 187 RSo. TR Winter Haven, Fla. 5 solos vs. UTM | 5 tackles, PBU at UCA | Fla. St. Caleb Blake 3 total tackles at UCA | Started 9g in 2021 Deltona, Fla. Lemondre Joe 6-0 174 So. 1L

SPECIALIST TWO DEEP

DeAndre Washington6-2

188 Jr. TR

3

| Pos. | No. | Name | Ht. | Wt. | Yr. | Ехр. | Hometown | Notes |
|------|---------|----------------------------------|-------------|------------|------------|----------|---------------------------------|-----------------------------------------------------------------------------------------------------|
| K | 38 | Jose Pizano | 5-7 | 215 | Jr. | 2L | Lehi, Utah | Made 16 of last 17 FG Preseason All-American |
| | 37 | Khaled Alasad | 5-8 | 170 | RSo. | TR | LaGrange, Ky. | Transfer from Louisville |
| Р | 31 | Grant Burkett | 6-1 | 184 | So. | 2L/3SQ | Joplin, Mo. | Preseason All-American; Record 46.2 avg. in '21 |
| | 37 | Khaled Alasad | 5-8 | 170 | RSo. | TR | LaGrange, Ky. | Transfer from Louisville |
| Н | 31 | Grant Burkett | 6-1 | 184 | So. | 2L/3SQ | Joplin, Mo. | All-American punter 3rd season as Bears holder |
| LS | 45 | Caden Bolz | 6-0 | 219 | So. | 2L/3SQ | Overland Park, Kan. | Third season as MSU starting long snapper |
| | 49 | Carson Buddemeyer | 6-2 | 241 | So. | 2L/3SQ | St. Louis, Mo. | Also 2nd string tight end |
| KR | 4 84 | Montrae Braswell D'Vontae Key | 6-0 5-10 | 190 187 | Jr. So. | 2L 2L | Avon Park, Fla. Raytown, Mo. | Leads nation 55.0 avg. 98 yd. KO Ret. TD at UCA 5 yd. KOR vs. UT Martin 1 KOR in 2021 (15 yds.) |
| PR | 19 | Ty Scott | 6-3 | 202 | Jr. | 1L | Estill, S.C. | 2.0 punt return average All-American WR |
| | 6 | Kyriq McDonald | 6-0 | 214 | Sr. | 2L | Madison, Ala. | All-American Safety 2 PR in 2021 (0.0 avg.) |

Wellington, Kan

Transfer from Hutchinson (Kan.) CC

MISSOURI VALLEY FOOTBALL

| 2022 Standings | MVFC | All |
|--------------------|------|-----|
| North Dakota | 1-0 | 1-1 |
| Missouri State | 0-0 | 2-0 |
| North Dakota State | 0-0 | 2-0 |
| Youngstown State | 0-0 | 1-0 |
| Illinois State | | |
| Indiana State | 0-0 | 1-1 |
| South Dakota State | 0-0 | 1-1 |
| South Dakota | 0-0 | 0-2 |
| Southern Illinois | 0-0 | 0-2 |
| Western Illinois | 0-0 | 0-2 |
| Northern Iowa | 0-1 | 0-2 |

Saturday, Sept. 17

| outurus, oopt. 17 | |
|------------------------------------|------------|
| Youngstown State at Kentucky | 11:00 a.m. |
| Southern Illinois at Northwestern | 11:00 a.m. |
| Montanta at Indiana State | 12:00 p.m. |
| Cal Poly at South Dakota | 1:00 p.m. |
| North Dakota at Northern Arizona | 3:00 p.m. |
| Southern Utah at Western Illinois | 3:00 p.m. |
| Sacramento State at Northern Iowa | 4:00 p.m. |
| Missouri State at Arkansas | 6:00 p.m. |
| Butler at South Dakota State | 6:00 p.m. |
| Eastern Illinois at Illinois State | 6:30 p.m. |
| North Dakota State at Arizona | 10:00 p.m. |
| | |

BEARS RADIO NETWORK

| Ava | KKOZ (1430 AM) |
|------------------------|------------------------------------------|
| | KKOZ (92.1 FM) |
| | y KRLL (1420 AM) |
| Kansas City | KWOD (1660 AM) |
| Poplar Bluff | KLID (1340 AM) |
| Springfield (Flagship) | KWTO (101.3 FM) |
| Online | . Varsity App www.RadioSpringfield.com |

BEARS ACTIVE STREAKS

Consecutive Games Played

- 24, Devin Goree (DL) (started 9/12/20)
- 24, Jose Pizano (K) (started 9/12/20)
- 24, Caden Bolz (LS) (started 9/12/20)
- 24. Grant Burkett (P) (started 9/12/20)
- 24, Von Young (LB) (started 9/12/20)
- Consecutive Games Started

- 22, Landon Bebee (OL) (started 10/17/20)
- 21, Montrae Braswell (CB) (started 2/27/21)
- 21, Ian Fitzgerald (OL) (started 2/27/21)
- 21, Ryan Suliafu (OL) (started 2/27/21)

Consecutive Games With a Pass Reception

14. Ty Scott (started 9/4/21)

Consecutive PAT's Converted

42, Jose Pizano (started 10/2/21)

Consecutive Field Goals Made

0, Jose Pizano (started TBD)

2022 SEASON AWARDS

Presesson All-MVFC

| i icacaaon An-iiivi o | |
|-----------------------|-----------------------|
| First Team | Jason Shelley (QB) |
| First Team | Ty Scott (WR) |
| | Landon Bebee (OL) |
| | Montrae Braswell (DB) |
| | Kevin Ellis (DL) |
| | Kyriq McDonald (DB) |
| | Grant Burkett (P) |
| | Jose Pizano (K) |
| | |

CFPA National FCS Performer of the Week

Performer of the WeekQB Jason Shelley (9/11/22)

FedEx Ground FCS National Player of the Week

Special Teams POWKR Montrae Braswell (9/5/22)

MVFC Players of the Week

Co-Special Teams POW.....KR Montrae Braswell (9/4/22) Offensive Player of the Week......QB Jason Shelley (9/11/22) Newcomer of the Week ... RB Jacardia Wright (9/11/22)



HEAD COACH BOBBY PETRINO

Bobby Petrino is in his third season as Missouri State's head football coach after joining the Bears program on January 16, 2020. He is currently 134-65 (.673) in his 17th season as a head coach and is 15-9 (.625) at Missouri State, including an 8-3 ledger at Plaster Stadium and 7-6 road record. As Bears head coach, Petrino is 12-3 in MVFC games (6-1 at home). Petrino has never coached against Arkansas.

He picked up his 75th career conference victory on Oct. 2, 2021 at Illinois State and his 130th all-time win on Nov. 6, 2021 at Southern Illinois.

Petrino's second season in Springfield in the fall of 2021 was even more impressive than his debut campaign. The Bears finished 14th in both the AFCA and Stats Perform final polls, while rolling to a 6-2 league record and runner-up finish in the MVFC. In addition, the Bears made a second straight appearance in the NCAA FCS Playoffs, while

Petrino tied for 11th in the final voting for the Eddie Robinson Award for FCS National Coach of the Year.

The Bears boasted a dozen all-conference players in 2021 with QB Jason Shelley earning MVFC Offensive Player of the Year and MVFC Newcomer of the Year laurels. Five other MoState players earned All-America distinction in 2021.

During his debut in 2020-21, Petrino helped lead the Bears to a 5-1 mark in Valley play to earn a share of the MVFC regular-season title. His efforts not only landed him the prestigious Bruce Craddock MVFC Coach of the Year Award, but also led the Bears to their first NCAA FCS playoff appearance in 30 years.

In August 2021, ESPN ranked Petrino No. 77 on its Top 100 college football coaches of the last 50 years.

Petrino previously served as head coach in two stints at Louisville as well as Arkansas and Western Kentucky. He spent 14 seasons at the FBS level and led his programs to 11 bowl appearances with seven teams ranked in the top 25 at season's end.

The Helena, Mont., native is in his 34th year of collegiate coaching overall, having guided his programs to AP top-six final rankings three times (2004, 2006, 2011) and directing some of the nation's top offensive programs along the way. His clubs have finished in the top five nationally in scoring offense three times, while his 2004 club at Louisville led the country in scoring (49.8 ppg). He has developed 34 NFL Draft selections during his illustrious career, including four in the first round, and Heisman Trophy winner Lamar Jackson.

Petrino and his wife Becky have four children: Kelsey, Nick, Bobby and Katie — and eight grandchildren. Nick Petrino is Missouri State's offensive coordinator, while sons-in-law Ryan Beard (defensive coordinator) and L.D. Scott (defensive line) are also on the MSU coaching staff this season.

THE SERIES

In a series that dates back to 1911, Arkansas leads the regional rivalry, 7-0, with the teams playing three times from 1911 to 1924 and four times since 2000.

Missouri State is 0-5 all-time in Fayetteville and 0-2 in Little Rock against the Razorbacks.

In the most-recent matchup between the squads (9/3/11 in Fayetteville), Missouri State was out-gained 466-163 in a 51-7 season-opening loss. The Bears collected 145 of their yards in the second half and produced their only points on a 33-yard touchdown pass from true freshman starter Kierra Harris to All-America wide receiver Jermaine Saffold in the third quarter. The one-play drive started at the Arkansas 33 after a forced fumble was recovered by Nick Canavan there to set up the Bears' only points. Chris Douglas led MSU with 18 carries for 72 yards, while Harris finished 8-for-14 with an interception and 70 yards. Mike Crutcher led the MSU defense with 10 total tackles, while Ryan Callender added 8.

Arkansas was led by Tyler Wilson's 260 passing yards (18-for-24) with a pair of touchdowns -- both to Jarius Wright -- who led all receivers with 6 catches for 108 yards.

BEARS ON THE AIR

All Missouri State games will air live on the Missouri State Radio Network with Springfield flagship station KWTO (101.3 FM) providing the feed to the five-station network and at RadioSpringfield.com.

The voice of the Bears, Art Hains, first began calling MSU's action in 1977 and is in his second stint and 43rd season overall. He called MSU games from 1977-81 and returned to the mic in 1985. Hains celebrated his 2,500th MSU sports event on Nov. 9, 2019. Former MSU great Dennis Heim (1974-77), who was a two-time All-MIAA defensive tackle and later played in the NFL (Giants and Bucs) and CFL (Argonauts), provides color commentary.

ARKANSAS CONNECTIONS

Bears head coach Bobby Petrino was 34-17 in four seasons as sideline boss at Arkansas (2008-11), including two wins over Missouri State (2009 and 2011). He guided the Razorbacks to appearances in the Liberty Bowl (2009), Sugar Bowl (2010) and Cotton Bowl (2011) during his tenure.

MSU cornerbacks coach Tramain Thomas (Arkansas, 2013) was a four-year letter winner at Arkansas and was an All-American in 2011 after finishing second on the team with 91 tackles and a team-best five interceptions. He was a second-team All-SEC selection in 2010, an honorable mention All-SEC pick in 2011, the Most Outstanding Player in the Liberty Bowl and a three-time SEC Defensive Player of the Week honoree.

Bears' offensive coordinator Nick Petrino began his collegiate coaching career as a student coach at Arkansas (2010-11), assisting with the development of the team's guarterbacks.

Missouri State inside linebackers coach Reggie Johnson spent four seasons as linebackers coach at Arkansas (2008-11), while Bears defensive line coach L.D. Scott spent 2011 as an intern with Arkansas working with the defensive tackles, before moving up to a grad assistant role in 2012.

The Bears have three players on their roster from The Natural State: P.J. Hall (S, Little Rock), Jordan Jones (WR, Smackover) and Hunter Wood (WR, Springdale). Jones played in 22 games with the Razorbacks from 2017-18, collecting 38 receptions for 592 yards and 4 TDs with 6 starts.

BEARS SUPERLATIVES VS. FBS

RUSHING YARDS

- 162. Maurice Daniels at Arkansas State. 9/19/98
- 139, Anthony Pegues at Tulsa, 10/10/92
- 137, Eric Jenkins at UNLV, 9/1/90
- 130. Michael Cosev at Oklahoma State. 8/31/96
- 124, Calan Crowder at Missouri, 9/2/17

PASSING YARDS

- 405, DeAndre Smith at Tulsa, 9/8/90
- 353, Peyton Huslig, at Missouri, 9/2/17
- 336, Jeremy Hoog at Arkansas State, 9/8/97
- 281, Cody Kirby at Kansas State, 9/11/10
- 257, Ashton Glaser at Kansas State, 9/1/12

RECEIVING YARDS

- 163, Malik Earl at Missouri, 9/2/17
- 149. Chance Thurman at Arkansas State. 9/8/97
- 147, Randy Rapert at Tulsa, 9/8/90
- 114, Dorian Buford at Kansas State, 9/1/12
- 113, Jermaine Saffold at Kansas State, 9/11/10

TOTAL OFFENSE YARDS

469, DeAndre Smith at Tulsa, 9/8/90*

LONGEST RUSHING PLAY

86, P.J. Ikner, at Arkansas, 9/3/05

LONGEST PASS PLAY

89, Peyton Huslig to Malik Earl at Missouri, 9/2/17 LONGEST FIELD GOALS

- 53, Matt Hottelman at Arkansas, 9/5/09
- 52. Wayne Boyer at Oklahoma State. 8/31/96

LONGEST PUNTS

- 73, Eddie Pena at Arkansas, 9/2/00
- 72, Jordan Chiles at Arkansas, 9/3/11

TEAM TOTAL OFFENSE

552. at Tulsa. 9/8/90

492, at Missouri, 9/2/17 **TEAM POINTS SCORED**

43. at Missouri. 9/2/17

31, at UNLV, 9/1/90

* MSU overall record

BEARS WITH FBS EXPERIENCE

| Caleb Blake | Colorado State (2019-20)Florida State (2021) |
|-------------------|----------------------------------------------|
| Jahod Booker | |
| Montrae Braswell | |
| Tico Brown | |
| Donovan Clark | |
| Jacob Clark | |
| C.J. Crump | |
| Andrew Cunningham | |
| Sean Fitzgerald | Michigan (2017) |
| | Coastal Carolina (2018-20) |
| Isaiah Isaac | |
| Jordan Jones | Arkansas (2016-19) |
| | |
| Kilifi Leaaetoa | Fresno State (2018) |
| Allen Love | Louisville (2018) |
| | |
| Ben Martinez | |
| Kyriq McDonald | |
| | |
| Jamal McMurrin | |
| Naveon Mitchell | ' |
| Stetson Moore | |
| Terique Owens | Florida Atlantic (2019-20) |
| Anthony Payne | Kansas State (2017-18) |
| Ty Scott | |
| Raylen Sharpe | |
| Jason Shelley | |
| D | , , |
| Dillon Thomas | \ / |
| Jacardia Wright | |
| Larry Wright III | Minnesota (2019-21) |



CREW CAPTAINS

Bobby Petrino's captains for the 2022 season are Kevin Ellis (DE, Fort Worth, Texas). Landon Bebee (OL, Webb City, Mo), Jason Shelley (QB, Frisco, Texas) and Kyriq McDonald (S, Madison, Ala.). It marks Ellis' third season and Bebee's second season as team co-captains.

PLAYING WITH THE BIG BOYS

This is the 33rd straight year Missouri State (NCAA Division I FCS) will play at least one NCAA Division I FBS program in football. The Bears have played multiple FBS foes six times (1990, 1992, 1998, 2011, 2012 and 2015). The Bears, who will receive a \$450,000 guarantee from Saturday's game, are 1-38 all-time vs. FBS foes with their lone win coming Sept. 1, 1990 at UNLV.

TRANSFERS FILL THE GAP

Coming off their second straight NCAA FCS Playoff appearance, the Bears return 14 starters (7 offense, 7 defense) for coach Bobby Petrino's third season at the helm.

Helping fill in the gap are a crop of 43 newcomers to the program, which includes 10 transfers from FBS programs, 5 transfers from FCS schools, 11 junior college transfers and 17 true freshmen.

All told, 26 Missouri State players have experience at FBS programs (see sidebar), which includes returning players, two-year transfers and four-year transfers.

Petrino returns 41 lettermen and 53 total players from last season, including all 8 All-MVFC selections.

SHELLEY LANDS VALLEY, NATIONAL AWARDS AFTER UTM VICTORY

QB Jason Shelley (Sr., Frisco, Texas) threw for 297 yards and 5 touchdowns in Missouri State's week two win over UT Martin on Sept. 8 to earn MVFC Offensive Player of the Week and CFPA National FCS Performer of the Week honors. He was 19-for-24 overall, while his 5 TD passes tied a Bears single-game record. Shelley's 14th straight 200-yard passing game included two clutch fourth-quarter TD passes to Ty Scott, the first of which put the Bears up for good and capped a 63-yard scoring drive.

JACARDIA SHOWS THE WRIGHT STUFF IN HOME DEBUT

Running back Jacardia Wright (So., Decatur, Ill.), a transfer from Kansas State, logged his first career 100-yard rushing game in MSU's win over UT Martin on Sept. 8, carrying 23 times for 120 yards (5.2 yards per carry) in a breakout effort that earned him MVFC Newcomer of the Week honors. He also scored on a 19-yard pass from Shelley with 35 seconds left in the first half to contribute to his 162 all-purpose yards for the game.

During his tenure at Kansas State, Wright logged 51 carries for 195 yards (3.8 ypc) with 1 touchdown.

BRASWELL EARNS SPECIAL TEAMS AWARDS AFTER OPENER

Bears cornerback and return specialist Montrae Braswell (Avon Park, Fla.) was named Missouri Valley Football Conference Co-Special Teams Player of the Week (announced Sept. 4), as well as FedEx Ground FCS National Special Teams Player of the Week. Braswell broke loose for a 98-yard kickoff return for a touchdown in the fourth quarter of MSU's road win at UCA on Sept. 1. The return came on the heels of a UCA's first scoring drive of the game, and Braswell's big play made it 27-7 at the time and put the game out of reach. It was his third career kick return touchdown and the seventh-longest kickoff return in Missouri State history. The honor was Braswell's second career MVFC Special Teams Player of the Week (Sept. 11, 2021).

SHELLEY NAMED TO WALTER PAYTON AWARD WATCH LIST

Quarterback Jason Shelley (Sr., Frisco, Texas) is one of a handful of elite FCS football players announced August 3 to the Walter Payton Award Preseason Watch List. The Walter Payton Award is presented in January to the national offensive player of the year in college football's NCAA Division I subdivision. Shelley is one of 35 players on this year's preseason watch list that includes ten other quarterbacks and eight total players from the MVFC.

A Preseason All-America and Preseason All-MVFC first-team pick, **Shelley** was named as the 2021 MVFC Offensive Player of the Year and MVFC Newcomer of the Year. He is coming off a 2021 campaign in which he threw for a school-record 3,347 yards and racked up another program record 3,789 yards of total offense, both of which led the conference. He was also a finalist for the 2021 Walter Payton Award

(finishing 10th) and the CFPA Player of the Year in addition to earning All-MVFC first-team selection at QB. Shelley completed his first season at MSU ranked 11th nationally in points responsible for (194), seventh in yards per completion (14.24), ninth in passing yards (3,347), 14th in passing yards per game (278.9), 18th in passing touchdowns (22), and 22nd in passing efficiency (142.69). The two-time MVFC Offensive Player of the Week became the first MSU quarterback to throw for 200 yards or more in every game (12) for the season, while snapping additional Bears records for plays (555), passing attempts (400) and completions (235). Shelley engineered four game-winning drives in the fourth quarter last season and was a three-time MVFC Newcomer of the Week.

BURKETT ON FCS PUNTER OF YEAR WATCH LIST


Bears punter Grant Burkett (So., Joplin, Mo.) has been named to the 2022 FCS Punter of the Year Award Preseason Watch List, as announced Aug. 1 by the Augusta Sports Council and Ray Guy Award Committee. The

list of 22 candidates was compiled based on last season's watch list, all-conference squads and All-America teams, as well as the 2022 preseason all-conference teams.

WALTER PAYTON

AWARD

Burkett ranked second in the nation with a school-record punting average of 46.2 per attempt last season, while helping the Bears rank second nationally in team net punting (42.81). He had 16 punts of 50 yards or better with 15 attempts downed inside the opponents' 20-yard line. In addition to being an All-MVFC first-team selection, Burkett made four FCS All-America teams in 2021, including second-team selections by the AFCA, Stats Perform and Hero Sports, and a third-team selection by the Associated Press.



BUCK

AWARD

BUCHANAN

MSU CAREER RECEIVING YDS.

2,221, Jermaine Saffold, 2009-11

1,990, Steve Newbold, 1977-80

1.971. Chance Thurman. 1996-99

1,962, Malik Earl, 2014-17

1,942, Julian Burton, 2010-14

1,913, Jason Cannon, 1995-97

1,906, Clay Harbor, 2006-09

1,803, Tom Hamilton, 1974-77

1,730, Jeff Hewitt, 1998-00

1.505. Damoriea Vick. 2018-21

1,486, Mark Marcos, 2001-02

1,461, Steven Rush, 2003-04

1,445, Anthony Pegues, 1990-93

1,404, Sean Adams, 1998-01

1,366 Ty Scott, 2021-present

1,327, Cadarrius Dotson, 2009-12

1,284, Lorenzo Thomas, 2017-21

1,255, Kaya Farris, 2002-05

1,244, Dorian Buford, 2011-13

1,187, Jordan Murray 2018-21

MSU PLAYERS WHO HAVE COMPLETED DEGREES

Ikenna Ahumibe

Jahod Booker

Kevin Ellis

Sean Fitzgerald

Aaron Harris

Isaiah Isaac Jordan Jones

Kyriq McDonald

Stetson Moore

Anthony Payne

Jason Shelley Dillon Thomas

BEARS MILESTONE GAMES

100-Yard Rushing Games

162, Kevon Latulas at Dixie State, 11/20/21

120, Jacardia Wright vs. UT Martin, 9/8/22

104, Kevon Latulas at Southern Illinois, 11/6/21

200-Yard Passing Games

372, Jason Shelley, at Youngstown State, 10/9/21

349, Jason Shelley, vs. North Dakota, 10/30/21

320, Jason Shelley vs. Northern Iowa, 11/13/21

319, Jason Shelley, at Illinois State, 10/2/21

297, Jason Shelley, vs. UT Martin, 9/8/22

281, Jason Shelley, vs. South Dakota, 9/25/21

279, Jason Shelley, vs. UT Martin, 11/27/21

266, Jason Shelley, at Central Ark., 9/1/22

251, Jason Shlley at Dixie State, 11/20/21

243, Jason Shelley at Southern Illinois, 11/6/21

242, Jason Shelley at North Dakota State, 10/23/21

235, Jason Shelley at Oklahoma State, 9/4/21

231, Jason Shelley vs. UCA, 9/11/21

225, Jason Shelley vs. Indiana State, 10/16/21

100-Yard Receiving Games

174, Ty Scott at Dixie State, 11/20/21

160, Ty Scott at Central Ark., 9/1/21

147, Ty Scott, vs. North Dakota, 10/30/21

121, Ty Scott at Youngstown State, 10/9/21

117, Celdon Manning vs. Southern Illinois, 3/27/21

111, Ty Scott vs. South Dakota, 9/25/21

106, Ty Scott vs. Indiana State, 10/16/21

104, Ty Scott at North Dakota State, 10/23/21

10-Tackle Games

12. Ferrin Manuleleua vs. UCA. 10/17/20

11, Kyriq McDonald at South Dakota, 3/13/21

11, Ferrin Manuleleua at Illinois State, 10/2/21

10, Kyrig McDonald, vs. Southern Illinois, 3/27/21

10, Kyriq McDonald at Oklahoma State, 9/4/21

10, Kevin Ellis vs. South Dakota, 9/25/21

10, Ferrin Manuleleua vs. North Dakota, 10/30/21



BRASWELL AMONG ELITE DEFENSIVE PLAYERS ON BUCHANAN LIST

MSU cornerback **Montrae Braswell** (Jr., Avon Park, Fla.) is on the exclusive list of FCS football players announced August 4 to the Buck Buchanan Award Preseason Watch List. The Buck Buchanan Award is presented

annually by Stats Perform to the national defensive player of the year in college football's NCAA Division I subdivision. Braswell is one of 35 players on this year's preseason watch list that includes six other defensive backs and six total players from the Missouri Valley Football Conference.

After earning All-MVFC first-team honors at two positions in 2021, Braswell was named as an All-America second-team selection by the AP and Stats. Hero Sports also named him to its Sophomore All-America Team at both DB and return specialist.

Defensively, Braswell finished third in the Missouri Valley Defensive Player of the Year voting and ranked seventh nationally -- and tops in the MVFC -- in passes defended per game (1.4). He also snagged four interceptions and brought down 44 ball carriers with 33 solo stops. On special teams, his 29.4 kickoff return average ranked fifth nationally and tops in the MVFC. He was also a two-time MVFC Special Teams Player of the Week.

GREAT SCOTT

One of the most dynamic wide receivers in program history, **Ty Scott** (Jr., Estill, S.C.) is coming off a remarkable debut season in which he earned All-Missouri Valley Football Conference first-team honors and MVFC All-Newcomer Team distinction. He posted school-record totals for receptions (66), receiving yards (1,110) and receiving touchdowns (8) in 2021 and earned a spot on the Hero Sports Sophomore All-America Team. Scott led all Valley players in receiving yards per game (92.5) and finished third in the league in receptions per game (5.5). He also ranked eighth in the MVFC in all-purpose yards (92.9). Nationally, Scott ranked 11th in receiving yards, 12th in receiving yards per game, 34th in receptions per game, 41st in receiving touchdowns, 45th in yards per reception (16.8) and 77th in all-purpose yards (92.25). He notched six games in 2021 with 100 or more receiving yards, including four straight from 10/9/21 to 10/30/21, another club record.

This season, Scott has earned Preseason All-America honors from Bluebloods (1st Team), Hero Sports (2nd) and Phil Steele (2nd), while notching Preseason All-MVFC first-team laurels.

THREE MO STATE STANDOUTS MAKE SHRINE LIST

Three Missouri State football standouts were announced on July 12 to the list of "Shrine Bowl 1000" prospects. The list was compiled by Optimum Scouting and includes all-star game-eligible players at all levels of college football (FBS, FCS, Division II, Division III and NAIA) under consideration for the East-West Shrine Game.

Bears on that list include **Ty Scott** (WR, Estill, S.C.), **Kyriq McDonald** (S, Madison, Ala.) and **Montrae Braswell** (CB, Avon Park, Fla.).

DEFENSIVE ATTACK BRINGS THE SACK

Missouri State's 2021 season total of **30** sacks (for 166 yards) was a new program record, surpassing the team's total of 27 sacks in Coach Petrino's first season in Springfield (2020-21). A total of 15 Bears contributed to the record-breaking sack total last season, including a team-high 8.0 sacks from **Kevin Ellis** (DE, Forth Worth, Texas), which placed him **3rd** in the MVFC and **41st** nationally in sacks per game (0.67).

The Bears racked up 7 sacks in their season opener at Central Arkansas with **Anthony Payne** (DL, Kansas City, Mo.) accounting for 2.0 sacks to lead the way.

CARDIAC BEARS CREATE FOURTH-QUARTER DRAMA

Jason Shelley's two fourth-quarter touchdown passes to fellow All-American Ty Scott lifted the Bears to a 35-30 come-from-behind win over UT Martin on Sept. 8. The late-game heroics swung MSU from a 24-21 deficit to a 35-24 lead in the span of just over 11 minutes. It marked the **eighth** fourth-quarter comeback by the Bears in just three seasons under coach **Bobby Petrino**. Missouri State's fourth-quarter victories under Petrino are as follows:

| Date | Opponent | Trailed/Time | GW Play (4th Qtr. Time) | Final |
|----------|---------------------|-----------------------|-----------------------------------------------------|---------|
| 2/27/21 | at Western Illinois | 17-24 / 7:56 4th | Jaden Johnson 22 yd. pass to Isaac Smith (6:39) | W 30-24 |
| 3/13/21 | at South Dakota | 17-24 / 7:48 3rd | Jose Pizano 28 yd. FG (7:51) | W 27-24 |
| 3/27/21 | Southern Illinois | 20-27 / 5:34 4th | Jose Pizano 33 yd. FG (0:00) | W 30-27 |
| 9/11/21 | Central Arkansas | 30-34 / 2:14 4th | Jason Shelley 26 yd. pass to Xavier Lane (0:29) | W 43-34 |
| 9/25/21 | South Dakota | 14-23 / 15:00 3rd | Jason Shelley 3 yd. pass to Kevon Latulas (13:02) | W 31-23 |
| 10/30/21 | North Dakota | 17-28 / 13:16 4th | Jason Shelley 2 yd. pass to Isaac Smith (0:15) | W 32-28 |
| 11/13/21 | Northern Iowa | Tied 27-27 / 2:14 4th | Jason Shelley 55 yd. pass to Naveon Mitchell (0:58) | W 34-27 |
| 9/8/22 | UT Martin | 21-24 / 1·16 3rd | Jason Shelley 7 vd. pass to Tv Scott (10:09) | W 35-30 |

BEARS HONORED FOR ACADEMICS

Current Bears **Grant Goodson** and **Jose Pizano** were among a group of five MSU gridders presented with the *MVFC* Commissioner's Academic Excellence Award in April. The award requires a minimum 3.2 GPA for the past two terms.

Meanwhile, a total of **18** Bears were named to the 2021 *MVFC Honor Roll* (also announced in April), which recognizes student-athletes who recorded a minimum 3.0 grade point average for the fall semester. The nine current players on that list include: Caden Bolz, Jahod Booker, Carson Buddemeyer, Grant Burkett, Gary Clinton, Grant Goodson, Brett Harris, Jose Pizano, and Steven Ward.

A total of 31 Bears were named to the MSU Athletic Director's Honor Roll for posting a 3.0 GPA during the spring 2022 semester. The 23 active Bears on the Spring AD Honor Roll list are: Wesley Bazzle, Caden Bolz, Jahod Booker, Carson Buddemeyer, Jacob Clark, Gary Clinton, Caleb Dietlin, Ian Fitzgerald, Sean Fitzgerald, Grant Goodson, Brett Harris, Hess Horne, Jordan Jones, Celdon Manning, Ferrin Manuleleua, Ben Martinez, Terique Owens, Jose Pizano, Raylen Sharpe, Dillon Thomas, Trae Thompson, Steven Ward, Hunter Wood. A total of 12 active Missouri State players have completed their undergraduate degrees and are currently pursuing post-graduate studies, including captains Kevin Ellis (DL, Fort Worth, Texas), Jason Shelley (QB, Frisco, Texas)

and Kyrig McDonald (S, Madison, Ala.).

MVFC PRESEASON POLL

| 1. North Dakota State (39) | 446 |
|---------------------------------------------------------------------|-----------------|
| 2. South Dakota State (2) | 407 |
| 3. Missouri State | 355 |
| 4. Southern Illinois | 306 |
| 5. UNI | 304 |
| 6. South Dakota | 235 |
| 7. North Dakota | 190 |
| 8. Illinois State | 178 |
| 9. Youngstown State | 132 |
| 10. Indiana State | 109 |
| 11. Western Illinois | 44 |
| As voted on by MVFC head coaches, media and SIDs. First-place votes | in parentheses. |
| | |

MSU CAREER PASS RECEPTIONS

150. Clav Harbor, 2006-09

147. Malik Earl. 2014-17

146. Julian Burton. 2010-14

139, Jermaine Saffold, 2009-11

137. Chance Thurman. 1996-99

136, Jason Cannon, 1995-97

119, Damoriea Vick, 2018-21

117. Cadarrius Dotson, 2009-12

116, Jeff Hewitt, 1998-00

113, Anthony Pegues, 1990-93

82, Ty Scott, 2021-present

MSU CAREER RECEIVING TD'S

18. Steve Newbold, 1977-80

18. Jeff Hewitt. 1998-00

17, Jason Cannon, 1995-97

17. Jermaine Saffold, 2009-11

15, Steven Rush, 2003-04

12, Keith Williams, 1982-85

11. Bill Douglas. 1963-66

11, Julian Burton, 2010-14

11. Jordan Murray. 2018-21

11, Ty Scott, 2021-present

MSU CAREER PASSING YARDS

8,183, Cody Kirby, 2007-10

6,959, Jeremy Hoog, 1994-97

6,405, Peyton Huslig, 2017-19

4,882, Mitch Ware, 1976-79

4.284. Kierra Harris. 2011-14

4,080, DeAndre Smith, 1987-90

3.964. Austin Moherman. 2000-01

3,927, A.J. Porter, 2002-05

3,910, Jason Shelley, 2021-present

3.891. Derek Jensen, 1995-98

MSU CAREER TOTAL OFF. YARDS

9,019, Cody Kirby, 2007-10

7,465, Peyton Huslig, 2017-19

7,326, Jeremy Hoog, 1994-97

6,356, DeAndre Smith, 1987-90

5,602, Mitch Ware, 1976-79

5,245, Kierra Harris, 2011-14

4,388, Jason Shelley, 2021-present.

4,058, A.J. Porter, 2002-05

4,010, Greg Arterburn, 1982-85

3,987, Derek Jensen, 1995-98

WEEKLY MEDIA AVAILABILITY

Missouri State head coach Bobby Petrino and select players will take questions from media representatives every Monday at 1:30 p.m. in the Plaster Stadium west lobby.

A replay of each week's media presser will be posted to the MSUBears YouTube page.

INSIDE THE DEN RADIO SHOW

The "Inside the Den" Radio show with coach Bobby Petrino and host Art Hains airs every Wednesday throughout the season on KWTO (93.3 FM and 560 AM), starting at 7 p.m. The show originates from Big Shots Golf (1930 E. Kearney) in Springfield with door prizes, food and drink specials on site every week.

CFPA ANNOUNCES NATIONAL PERFORMER OF THE YEAR LIST

MSU's Jason Shelley (QB, Frisco, Texas) is among 38 FCS players announced on Sept. 8 to the College Football Performance Awards (CFPA) FCS National Performer of the Year Watch List. The list includes 25 other quarterbacks and three other MVFC standouts.

The CFPA National Performer of the Year will be announced on Jan. 13.

BEARS PICKED THIRD IN VALLEY PRESEASON POLL

Missouri State is picked third in the Missouri Valley Football Conference preseason poll with eight Bears landing on the Preseason All-MVFC Team. It marks the highest the Bears have been ranked in the preseason MVFC poll

Defending national champion North Dakota State captured 39 of 41 possible first-place votes and 446 total points to land as league preseason favorites, ahead of South Dakota State (407), Missouri State (355), Southern Illinois (306) and Northern Iowa (304) to round out the top five in the 11-team league.

Bears earning Preseason All-MVFC honors were: Jason Shelley (QB), Ty Scott (WR), Landon Bebee (OL), Kevin Ellis (DL), Kyrig McDonald (DB), Montrae Braswell (DB and RS), Grant Purkett (P) and Jose Pizano (PK). All are first-team selections, except Pizano who earned second-team honors.

BEARS IN THE NFL

Former Bears linebacker Dylan Cole (Rogersville, Mo.) originally signed with the Houston Texans as a free agent in September of 2017 and is now in his second season with the Tennessee Titans. Cole has appeared in 46 career NFL games with 83 career tackles.

A consensus first-team FCS All-America selection for the Bears. Cole averaged 12.9 tackles per game in 2016 to lead all NCAA Division I FCS players. He recorded at least 13 tackles in nine different games as a senior, including a season-high 19 vs. SIU. The All-MVFC first-team selection finished third in the 2016 Buck Buchanan Award voting as the top defensive player in the FCS ranks. Cole also played in the NFLPA Collegiate Bowl and earned CoSIDA Academic All-District honors as well as MVFC Scholar-Athlete Team

| DYLAN | DYLAN COLE CAREER NFL STATS | | | | | | | | | | |
|--------|-----------------------------|------|----------|----|------|--|--|--|--|--|--|
| Year | Team | G-GS | Tot-S-A | PD | Int. | | | | | | |
| 2017 | Houston | 12-1 | 32-16-16 | 3 | 2 | | | | | | |
| 2018 | Houston | 8-0 | 13-13-0 | 3 | 0 | | | | | | |
| 2019 | Houston | 11-0 | 16-13-3 | 1 | 0 | | | | | | |
| 2020 | Houston | 6-0 | 6-3-3 | 0 | 0 | | | | | | |
| 2021 | Tennessee | 9-0 | 16-10-6 | 1 | 0 | | | | | | |
| 2022 | Tennessee | 1-0 | 1-1-0 | | | | | | | | |
| Totals | 6 years | 47-1 | 84-56-28 | 8 | 2 | | | | | | |

Likewise, defensive lineman Eric Johnson (Plainfield, III.) was selected by the Indianapolis Colts as the 159th overall pick of the National Football League Draft in 2022 as the sixth selection of the fifth round.

Johnson played in a school-record 55 consecutive games as a five-year starter for Missouri State. His draft stock skyrocketed in the offseason with his standout efforts in the NFLPA Bowl and Senior Bowl games after he earned All-Missouri Valley Football Conference second-team honors in his final season in Springfield. During the 2021 campaign, Johnson racked up 43 total stops with 6.5 tackles for loss and 3 blocked kicks. He seemed to save the best for last with a career-high 11 tackles against UT Martin (11/27/21) in the NCAA FCS Playoff game at Plaster Stadium in his final college game with a forced fumble and a blocked kick. Johnson finished his collegiate career with 131 total stops, including 19.5 tackles for loss and 6.5 sacks.

In Week One vs. Houston (9/11/22), Johnson played but did not record any tackles.

MISSOURI STATE UNIVERSITY

Missouri State University is a public, comprehensive university system with a mission in public affairs, whose purpose is to develop educated persons while achieving five goals: democratizing society, incubating new ideas, imagining Missouri's future, making Missouri's future, and modeling ethical and effective behavior.

With an enrollment of 23,618 (fall 2021), MSU is the second-largest institution for higher learning in Missouri, and its identity is distinguished by its statewide mission in public affairs. This mission requires a campus-wide commitment to foster competence and responsibility in the common vocation of citizenship. MSU is a selective admissions, graduate-level, teaching and research institution.

Notable Missouri State alums include: John Goodman (actor), Kathleen Turner (actress), Luke Voit (Washington Nationals), Ryan Howard (2009 NLCS MVP, Philadelphia Phillies), Deidre Goodwin (actress), David Glass (late owner, Kansas City Royals), John Q. Hammons (businessman, hotel developer), Bob Holden (43rd governor of Missouri), Bill Mueller (2003 American League batting champ), and Jackie Stiles (WBB Hall of Fame).

MSU is a member of the Missouri Vallev in 14 sports with affiliate membership in the Missouri Vallev Football Conference (MVFC) (football), Mid-American Conference (men's swimming) and Coastal Collegiate Sports Association (beach volleyball).

MISSOURI VALLEY FOOTBALL CONFERENCE


Founded in 1985, the Missouri Valley Football Conference (formerly the Gateway Conference) has shaped itself into the nation's premier NCAA FCS conference. Missouri State is a charter member of the MVFC, along with current members Northern Iowa, Illinois State, Southern Illinois and Western Illinois.

The 11-team league now includes expansion members: Indiana State (1986), Youngstown State (1997), North Dakota State (2008), South Dakota State (2008), South Dakota (2013) and North Dakota (2020). Murray State will join the league

The Valley has produced nine of the last 11 national champions at the NCAA Division I FCS level with three national runners-up in that same span.

The Bears have earned MVFC conference titles in 1989, 1990 and 2020-21 with NCAA FCS playoff berths in all three of those championship seasons in addition to a 2021 playoff berth.





| JASON SHELLEY CAREER GAME-BY-GAME STATS | | | | | | | | | | | | | | |
|-----------------------------------------|-------------------------------------|-------------------------------|-------|-------------|--------------|-----------------|-------------|-------------|---------------|-------------|-------------|----------------|-------------|-------------|
| 2018 - UTA | H | | | | | PASSIN | G | | | | | RU | SHING | i |
| Date 8/30/2018 | Opponent Weber St. | Result W 41-10 | Start | Comp 2 | Att 2 | Yds . 40 | 0 | Int 0 | Lng 40 | Sack 0 | Att 2 | Yds. 40 | TD | Lng 40 |
| 10/12/2018 10/26/2018 11/3/2018 | Arizona at UCLA at Ariz. St. | W 42-10 W 41-10 L 20-38 | | 0 0 4 | 1 0 11 | 0 0 59 | 0 0 0 | 0 0 1 | 0 0 20 | 1 0 1 | 3 2 2 | -4 11 -9 | 0 0 0 | 1 8 0 |
| 11/10/2018 | Oregon | W 32-25 | * | 18 | 31 | 262 | 0 | 0 | 40 | 1 | 13 | 22 | 2 | 9 |
| 11/17/2018 | at Colorado | W 30-7 | * | 11 | 23 | 221 | 2 | 0 | 61 | 1 | 9 | 29 | 0 | 23 |
| 11/24/2018 11/30/2018 | BYU Washington | W 35-27 L 3-10 | * | 19 17 | 28 27 | 141 137 | 1 | 0 | 37 25 | 1 2 | 11 9 | 61 -6 | 1 | 23 5 |
| 12/31/2018 | Northwestern | L 20-31 | * | 27 | 45 | 302 | 2 | 2 | 31 | 3 | 12 | 39 | 0 | 17 |
| 2019 - UTA | H | | | | | PASSIN | G | | | | | RU | SHING | i |
| Date | Opponent | Result | Start | Comp | Att | Yds. | TD | Int | Lng | Sack | Att | Yds. | TD | Lng |
| 9/14/2019 | Idaho St. | W 31-0 | | 0 | 1 | 0 | 0 | 0 | 0 | 0 | 0 | 0 | 0 | 0 |
| 9/28/2019 10/12/2019 | Washington St. | W 38-13 W 52-7 | | 0 | 0 1 | 0 | 0 | 0 | 0 | 0 | 3 1 | 21 -5 | 0 | 17 0 |
| 10/12/2019 | at Oregon St. Arizona St. | W 21-3 | | 1 | 2 | 6 | 0 | 0 | 6 | 1 | 4 | -5 -4 | 0 | 8 |
| 10/26/2019 | California | W 35-0 | | 4 | 5 | 28 | 1 | 0 | 10 | i | 8 | 24 | 1 | 11 |
| 11/2/2019 | at Washington | W 33-28 | | 0 | 0 | 0 | 0 | 0 | 0 | 0 | 2 | -1 | 0 | 5 |
| 11/16/2019 | UCLA | W 49-3 | | 0 | 1 | 0 | 0 | 0 | 0 | 0 | 1 | -4 | 0 | 0 |
| 11/23/2019 | at Arizona | W 35-7 | | 1 | 1 | 9 | 0 | 0 | 9 | 0 | 0 | 0 | 0 | 0 |
| 2020 - UTA | | | | | | PASSIN | | | | | | | SHING | |
| Date | Opponent | Result | | Comp | Att | | TD | Int | Lng | Sack | Att | Yds. | TD | Lng |
| 10/24/2020 | at Boise St. | L 13-42 | * | 14 13 | 27 | 92 | 0 | 1 | 13 | 3 | 9 | 4 | 0 | 13 |
| 10/31/2020 11/5/2020 | San Diego St. at Nevada | L 7-38 L 9-34 | * | 15 | 21 27 | 88 96 | 1 | 1 | 37 20 | 1 | 5 7 | 22 34 | 0 | 14 20 |
| 11/14/2020 | Fresno St. | L 16-35 | * | 9 | 24 | 144 | 0 | 0 | 44 | 6 | 12 | 8 | 0 | 18 |
| 2021 - MIS | SOURI STATE | | | | | PASSIN | G | | | | | RU | SHING | |
| Date | Opponent | Result | Start | Comp | Att | Yds. | | Int | Lng | Sack | Att | Yds. | TD | Lng |
| 9/4/2021 | at Oklahoma St. | L 16-23 | * | 23 | 44 | 235 | 1 | 0 | 25 | 5 | 17 | 31 | 0 | 22 |
| 9/11/2021 | Central Ark. | W 43-34 | * | 18 | 36 | 231 | 1 | 0 | 38 | 4 | 15 | 26 | 1 | 16 |
| 9/25/2021 10/2/2021 | South Dakota | W 31-23 | * | 19 | 29 27 | 281 319 | 2 | 0 | 46 69 | 6 | 17 | 62 | 2 | 26 21 |
| 10/2/2021 | at Illinois St. at Youngstown St | W 41-20 | * | 19 27 | 27 48 | 372 | 4 | 1 | 69 27 | 0 4 | 6 11 | 41 71 | 0 | 30 |
| 10/3/2021 | Indiana St. | W 37-7 | * | 11 | 21 | 225 | 3 | 0 | 59 | 4 | 11 | 15 | 1 | 14 |
| 10/23/2021 | at N. Dakota St. | L 20-27 | * | 16 | 25 | 242 | 0 | 1 | 40 | 5 | 15 | 5 | Ö | 14 |
| 10/30/2021 | North Dakota | W 32-28 | * | 29 | 42 | 349 | 3 | 1 | 39 | 2 | 9 | 10 | 1 | 12 |
| 11/6/2021 | at Southern III. | W 38-28 | * | 16 | 29 | 243 | 1 | 1 | 39 | 8 | 22 | 48 | 2 | 20 |
| 11/13/2021 | Northern Iowa | W 34-27 | * | 22 | 33 | 320 | 1 | 0 | 55 | 3 | 13 | 12 | 2 | 11 |
| 11/20/2021 | at Dixie State | W 55-24 | * | 13 | 24 | 251 | 1 | 0 | 60 | 1 | 6 | 28 | 1 | 12 |
| 11/27/2021 | UT Martin | L 31-32 | | 22 | 42 | 279 | 3 | 3 | 56 | 3 | 13 | 93 | 0 | 54 |

PASSING

266

297

5535 36 17

Yds. TD

Int Lng

0 41

0 64

Start Comp Att

18 30

19 24

427 732

STATS FCS TOP 25 POLL

| J 1 | A131C31O1 231C | <i>-</i> LL | |
|-----|-------------------------------|-------------|-------|
| No. | School (W-L) | Pts. | Prev. |
| 1. | North Dakota State (52) (2-0) | 1,348 | 1 |
| 2. | South Dakota State (2) (1-1) | 1,263 | 2 |
| 3. | Montana (2-0) | 1,242 | 3 |
| 4. | Montana State (2-0) | 1,199 | 4 |
| 5. | Missouri State (2-0) | 1,097 | 5 |
| 6. | UIW (2-0) | | 8 |
| 7. | Villanova (2-0) | | 6 |
| 8. | Sacramento State (1-0) | 967 | 7 |
| 9. | Delaware (2-0) | | 10 |
| 10. | Chattanooga (2-0) | | 11 |
| 11. | Jackson State (2-0) | | 13 |
| 12. | Weber State (2-0) | | 16 |
| 13. | Holy Cross (2-0) | 713 | 15 |
| 14. | Eastern Washington (1-1) | 562 | 12 |
| 15. | William & Mary (2-0) | 542 | 20 |
| 16. | UT Martin (1-1) | | 14 |
| 17. | Rhode Island (2-0) | | 22 |
| 18. | ETSU (1-1) | 388 | 9 |
| 19. | Eastern Kentucky (1-1) | 285 | NR |
| 20. | Mercer (1-1) | | 23 |
| 21. | Stephen F. Austin (1-2) | | 18 |
| 22. | North Dakota (1-1) | | NR |
| 23. | Kennesaw State (0-2) | | 19 |
| 24. | Samford (1-1) | | 25 |
| 25. | New Hampshire (2-0) | 138 | NR |

Others Receiving Votes: Richmond 137, Southeastern Louisiana 120, UC Davis 97, Austin Peay 53, Southern Illinois 47, Southeast Missouri 40, The Citadel 33, Northern Arizona 29, Elon 28, Dartmouth 27, North Carolina Central 20, Furman 19, Northern Iowa 17, South Dakota 15, Fordham 13, Youngstown State 10, Abilene Christian 7, Idaho 6, South Carolina State 4.

AFCA FCS TOP 25 POLL

Opponent

UT Martin

at Central Ark.

CAREER (35 games)

Result

W 27-14

W 35-30

2022 - MISSOURI STATE

Date

9/1/2022

9/8/2022

| No. | School (W-L) | Pts. | Prev. |
|-----|-----------------------------|------|-------|
| 1. | North Dakota St. (26) (2-0) | 674 | 1 |
| 2. | Montana (1) (2-0) | 642 | 2 |
| 3. | South Dakota St. (1-1) | 617 | 3 |
| 4. | Montana St. (2-0) | 599 | 4 |
| 5. | Villanova (2-0) | | 5 |
| 6. | Missouri State (2-0) | 528 | 7 |
| 7. | Sacramento St. (1-0) | | 6 |
| 8. | UIW (2-0) | 487 | 9 |
| 9. | Chattanooga (2-0) | 456 | 10 |
| 10. | Delaware (2-0) | 415 | 13 |
| 11. | Jackson St. (2-0) | 367 | 15 |
| 12. | Holy Cross (2-0) | 363 | 16 |
| 13. | Weber St. (2-0) | 355 | 17 |
| 14. | Rhode Island (2-0) | 272 | t20 |
| 15. | Eastern Washington (1-1) | 262 | 11 |
| 16. | Stephen F. Austin (1-2) | | 12 |
| 17. | William & Mary (2-0) | 227 | 22 |
| 18. | UT Martin (1-1) | 218 | 14 |
| 19. | East Tennessee St. (1-1) | 210 | 8 |
| 20. | Mercer (1-1) | 129 | 23 |
| 21. | Fordham (2-0) | | NR |
| 22. | Kennesaw St. (0-2) | 57 | 18 |
| 23. | Youngstown St. (2-0) | | NR |
| 24. | Eastern Kentucky (1-1) | 55 | NR |
| 25. | Samford (1-1) | | NR |

Others Receiving Votes: UC Davis 44, SE Louisiana 43, Austin Peay 39, Harvard 34, Southern III. 33, Richmond 33, Furman 29, N.C. Central 24, North Dakota 23, Abilene Christian 15, New Hampshire 13, Dartmouth 12, Arkansas-Pine Bluff 10, Princeton 10, Gardner-Webb 8, Butler 7, Towson 6, Elon 5, Stetson 4, Florida A&M 3, Idaho 2, S.C. State 2, Illinois St. 1, Nicholls 1.

BEARS VS. FBS FOES

69

Sack

77

Att

13

290

| 10/17/87 at Northern III L 21-27 | 9/2/06 at Oklahoma St L 10-52 |
|----------------------------------|--------------------------------|
| 9/1/90 at UNLV W 31-24 | 9/25/07 at Kansas St L 10-61 |
| 9/8/90 at TulsaL 28-42 | 9/13/08 at Oklahoma St L 13-57 |
| 8/31/91 at TulsaL 13-34 | 9/5/09 at ArkansasL 10-48 |
| 9/26/92 at PacificL 14-48 | 9/11/10 at Kansas St L 24-48 |
| 10/10/92 at TulsaL 14-17 | 9/3/11 at ArkansasL 7-51 |
| 9/11/93 at Oklahoma St L 7-45 | 9/17/11 at OregonL 7-56 |
| 11/12/94 at TulsaL 28-38 | 9/1/12 at Kansas StL 9-51 |
| 9/16/95 at Oklahoma St L 7-35 | 9/8/12 at LouisvilleL 7-35 |
| 8/31/96 at Okla. St L 20-23 ot | 9/7/13 at IowaL 14-28 |
| 9/8/97 at Arkansas St L 27-35 | 9/6/14 at Oklahoma St L 23-40 |
| 9/5/98 at TulsaL 14-49 | 9/4/15 at MemphisL 7-63 |
| 9/19/98 at Arkansas St L 24-28 | 9/19/15 at Arkansas St L 7-70 |
| 9/4/99 at TulsaL 21-45 | 9/23/16 at Kansas St L 0-35 |
| 9/2/00 at ArkansasL 0-38 | 9/2/17 at Missouri L 43-72 |
| 9/1/01 at KansasL 10-24 | 8/30/18 at Oklahoma St L 17-58 |
| 9/14/02 at KansasL 24-44 | 9/14/19 at TulaneL 6-58 |
| 9/13/03 at Oklahoma St L 3-42 | 9/12/20 at Oklahoma L 0-48 |
| 9/25/04 at TulsaL 7-49 | 9/4/21 at Oklahoma StL 16-23 |
| 9/3/05 at ArkansasL 17-49 | MSU is 1-38 against FBS foes. |
| | - |

RUSHING

33

14

54

Yds. TD Lng

51

-15 0

760 15

FUTURE FBS GAMES

| 9/2/23 | at Kansas |
|--------|-----------------|
| 9/7/24 | at Ball State |
| | at Arkansas |
| | at Kansas State |
| | at Kansas |
| 9/2/28 | at Texas Tech |
| 9/1/29 | at Missouri |
| | |

START CHART

| (CURRENT PLAYER | S ON | ILY) | | | | |
|---------------------------|--------|-------|------|------|-------------|--------|
| Position | | 2019 | 2020 | 2021 | 2022 | Total |
| Offensive Linemen | | | | | | |
| Landon Bebee (22) | | 4 | 8 | 12 | 2 | 26 |
| lan Fitzgerald (21) | | 4 | 7 | 12 | 2 2 2 | 25 |
| Sean Fitzgerald (14) | | | | 12 | 2 | 14 |
| Tevita Fuimaono (1) | | | - | | 1 | 1 |
| Grant Goodson | | | 2 | - | - | 2 |
| Ryan Suliafu (21) | | | 7 | 12 | 2 | 21 |
| Andrew Wiens (1) | | | | | 1 | 1 |
| Tight Ends | | | | | | |
| Carson Buddemeyer | | | 2 | - | - | 2 |
| Lance Mason | | | | | 1 | 1 |
| Wide Receivers | | | | | | |
| Jahod Booker (1) | | | | | 1 | 1 |
| D'Vontae Key (1) | | | | | 1 | 1 |
| Kevon Latulas | | | 1 | 7 | 1 | 9 |
| Naveon Mitchell | | | | 3 | | 3 |
| Terique Owens | | | | 1 | | 1 |
| Raylen Sharpe | | | | | 1 | 1 |
| Ty Scott (13) | | | | 11 | 2 | 13 |
| Hunter Wood (1) | | | | | 1 | 1 |
| Running Backs | | | • | | | • |
| Celdon Manning | | | 3 | | | 3 2 |
| Jacardia Wright (2) | | | | | 2 | 2 |
| Quarterbacks | | | | 40 | ^ | 44 |
| Jason Shelley (14) | | | | 12 | 2 | 14 |
| Defensive Linemen | | | | | | |
| Ikenna Ahumibe (2) | | | 10 | 7 | 2 | 19 |
| Kevin Ellis (15) | | 7 | 9 | 12 | 2 2 | 30 |
| Devin Goree (| | | | | 1 | 1 |
| Allen Love (1) | | | | 5 | 1 | 6 |
| Anthony Payne (3) | | 3 | 2 | 8 | 2 | 15 |
| Jalen Williams | | | | 4 | - | 4 |
| Linebackers | | | | | | |
| Tahj Chambers (2) | | | 1 | - | 2 | 3 |
| Lucas Eatman | | | 3 | - | 2 | 3 |
| Ferrin Manuleleua (11) | | | 6 | 11 | 2 | 19 |
| Von Young (2) | | | | | 2 | 2 |
| Defensive Backs | | | | | | |
| Kaunor Ashley | | | 2 | - | - | 2 |
| Caleb Blake (2) | | | | | 2 | |
| Montrae Braswell (21) | | | 7 | 12 | | 21 |
| Lemondre Joe | | | - | 9 | - | 9 |
| Kyriq McDonald (14) | | | 6 | 12 | 2 | 20 |
| Jaylen Stewart | | | | 2 | - | 2 |
| Dillon Thomas (2) | | , | | | 2 | 2 |
| (Consecutive starts in pa | renthe | eses) | | | | |

MSU SEASON SCORING

114. Gerald Davis. 2007 110, Mark Daniels, 1979 109, Jose Pizano, 2021

108 DeAndre Smith 1990

MSU SEASON SCORING, KICKER

109. Jose Pizano. 2021 103, Wayne Boyer, 1996 86, Travis Brawner, 1997 83. Richard Grote. 1990

CONSECUTIVE FG MADE

18. Jon Scifres, 2004-05

16, Jose Pizano, 10/9/21 to 9/1/22

9, Chris Potthast, 1986

9, Wayne Boyer, 1996

CONSECUTIVE PAT KICKS MADE

51. Travis Brawner, 1997-99

47, Brian Long, 2000-02

45, Danny Gasser, 1984-85

44, Jose Pizano, 10/2/21 to present

SEASON PUNTING AVERAGE

46.2, Grant Burkett, 2021

45.7, Pat Hogan, 1965

43.0, Grant Burkett, 2020-21

2022 STARTERS BY GAME

| OFFENSE | LT | LG | OC | RG | RT | TE/WR | QB | XWR | ZWR | YWR/TB | TB |
|-----------------------------------------------------|--------------------|----------------------|----------------------|--------------------|--------------|-------------------------|-----------------------|--------------------|----------------------|-------------|--------------------|
| at UCA | Bebee | R.Suliafu | Wiens | S.Fitzgerald | I.Fitzgerald | Mason | Shelley | Sharpe | Scott | Latulas | J.Wright |
| UTM | Bebee | Fuimaono | R.Suliafu | S.Fitzgerald | I.Fitzgerald | Wood | Shelley | Key | Scott | Booker | J.Wright |
| at ARK | | | | | | | | | | | |
| SDSU | | | | | | | | | | | |
| at UND | | | | | | | | | | | |
| SIU | | | | | | | | | | | |
| at UNI | | | | | | | | | | | |
| WIU | | | | | | | | | | | |
| at USD | | | | | | | | | | | |
| YSU | | | | | | | | | | | |
| at INST | | | | | | | | | | | |
| | | | | | | | | | | | |
| DEFENSE | DE | DT | DT | DE | LB | LB | LB | CB | S | S | CB |
| DEFENSE at UCA | DE Ellis | DT A.Payne | DT Ahumibe | DE Goree | LB Young | LB Manuleleua | LB Chambers | CB Blake | S McDonald | S Thomas | CB Braswell |
| | | | | | | | | | | | |
| at UCA UTM at ARK | Ellis | A.Payne | Ahumibe | Goree | Young | Manuleleua | Chambers | Blake | McDonald | Thomas | Braswell |
| at UCA UTM | Ellis | A.Payne | Ahumibe | Goree | Young | Manuleleua | Chambers | Blake | McDonald | Thomas | Braswell |
| at UCA UTM at ARK SDSU at UND | Ellis | A.Payne | Ahumibe | Goree | Young | Manuleleua | Chambers | Blake | McDonald | Thomas | Braswell |
| at UCA UTM at ARK SDSU at UND SIU | Ellis | A.Payne | Ahumibe | Goree | Young | Manuleleua | Chambers | Blake | McDonald | Thomas | Braswell |
| at UCA UTM at ARK SDSU at UND SIU at UNI | Ellis | A.Payne | Ahumibe | Goree | Young | Manuleleua | Chambers | Blake | McDonald | Thomas | Braswell |
| at UCA UTM at ARK SDSU at UND SIU at UNI WIU | Ellis | A.Payne | Ahumibe | Goree | Young | Manuleleua | Chambers | Blake | McDonald | Thomas | Braswell |
| at UCA UTM at ARK SDSU at UND SIU at UNI WIU at USD | Ellis | A.Payne | Ahumibe | Goree | Young | Manuleleua | Chambers | Blake | McDonald | Thomas | Braswell |
| at UCA UTM at ARK SDSU at UND SIU at UNI WIU | Ellis | A.Payne | Ahumibe | Goree | Young | Manuleleua | Chambers | Blake | McDonald | Thomas | Braswell |

MSU & OPPONENT OPENING DRIVES

| Opponent | MSU First Half | MSU Second Half | Opp. First Half | Opp. Second Half |
|----------|---------------------|-----------------|-----------------------|-----------------------|
| at UCA | 3-(-12)-1:57 Punt | 3-3-2:07 Punt | 3-3-1:14 Punt | 3-5-2:41 Punt |
| UTM | 3-3-1:27 Punt | 3-1-2:05 Punt | 8-73-2:53 Touchdown | 9-79-5:05 Touchdown |
| at ARK | | | | |
| SDSU | | | | |
| at UND | | | | |
| SIU | | | | |
| at UNI | | | | |
| WIU | | | | |
| at USD | | | | |
| YSU | | | | |
| at INST | | | | |

LAST TIME IT HAPPENED

Category Last Time By Missouri State Last Time Against Missouri State

Shutout victory Overtime win 50-point scoring game Victory, 30 pts. or more 500 yards, total offense 25 or more first downs 3 TD's, player 4 or more TD's, player 3 TD passes, player 4 TD passes, player 5 or more TD passes, player 200 yds. rushing, player 150-199 yds. rushing, player 300 yds. passing, player 200 yds. rec., player 60+ yard punt Conversion kick missed Two-pt, conversion attempt 3 or more field goals, player 50+ yard field goal Kickoff returned for TD Punt returned for TD Interception returned for TD Fumble returned for TD Blocked punt returned for TD 20 or more tackles 2 or more Interceptions, player Safety

vs. Southwestern (57-0), 9/1/16 at Western Illinois (37-21, 3 OT), 10/5/19 at Dixie State (55), 11/20/21 at Dixie State (31), 11/20/21 at Dixie State (574), 11/20/21 at Dixie State (26), 11/20/21 Ty Scott (3) vs. UT Martin, 9/8/22 Celdon Manning (4) vs. Southern Illinois, 3/27/21 Jason Shelley (3) vs. UT Martin, 11/27/21 Jason Shelley (4), at Youngstown State, 11/9/21 Jason Shelley (5) vs. UT Martin (9/8/22) Vernon Scott (201) at Murray State, 9/14/13 Kevon Latulas (162) at Dixie State, 11/20/21 Jason Shelley (320), vs. UNI, 11/13/21 Jermaine Saffold (207) vs. Illinois State, 10/8/11 Grant Burkett (62), vs. Central Ark., 9/11/21 Jose Pizano, at Illinois State, 10/2/21 Lane pass from Shelley (good), vs. UND, 10/30/21 D. Winn pass (NG) vs. UT Martin, 9/8/22 Jose Pizano (3), vs. Indiana State, 10/16/21 Jose Pizano (51) at Southern Illinois, 11/6/21 Montrae Braswell (98), at Central Ark., 9/1/22 Deion Holliman (63) vs. South Dak. St., 10/21/17 Lemondre Joe (38), at Dixie State, 11/20/21 Darius Joseph (27) vs. Lincoln, 9/6/18 Kevon Latulas (16) at Central Arkansas, 9/26/20 Dylan Cole (23) vs. Northern Iowa, 11/14/15 Jared Beshore (2) at South Dakota State, 11/3/18 Team, vs. Southwestern State, 9/1/16

vs. North Dakota State (25-0), 3/6/21 vs. South Dakota State (43-36, OT), 10/29/11 vs. Indiana State (51), 11/23/19 at North Dakota (44), 4/24/21 at Oklahoma (608), 9/12/20 at South Dakota (26), 3/13/21 Otis Weah, vs. North Dakota (3), 10/30/21 Dominique Dafney (5) vs. Indiana St., 11/23/19 Winn Dresser (3) vs. UT Martin, 9/8/22 Spencer Rattler (4) vs. Oklahoma, 9/12/20 Easton Stick (5) vs. North Dakota St, 11/10/18 Dominique Dafney vs. Ind. St. (244), 11/23/19 Otis Weah, vs. North Dakota (156), 10/30/21 Kobe Tracy (307), at Dixie State, 11/20/21 Marcus Harris (213) vs. Murray State, 10/9/10 Jack Colguhoun (66) at Southern III., 11/6/21 Tyler Larco (blk), vs. UT Martin, 11/27/21 Hayden Ray (3) vs. Central Ark., 10/17/20 Nico Gualdoni (55) at Southern Illinois, 11/6/21 Wesley Elador (99), vs. South Dakota, 9/25/21 Dante Hendrix (70) vs. Indiana St., 11/23/19 Devyn Perkins (95), at Dixie State, 11/20/21 Greg Benton, Jr., (74) at Western III., 2/27/21 Hayden Reynolds (15), at UND, 4/24/21 Kyle Glazier (25) vs. Western Illinois, 10/23/10 Cameron Godfrey (2) vs. Cent. Ark., 10/17/20 Team, vs. Southern Illinois, 3/27/21

2022 Scoring Plays / Chunk Plays

BIGGEST PLAYS

25-Yard Plays Rushing (2) Result of Play 47, Jacardia Wright vs. UT Martin 1st Down 64, Jason Shelley to Celdon Manning vs. UT Martin.... Touchdown 41, Jason Shelley to Ty Scott at Central Arkansas...... Fumble 35, Jason Shelley to Ty Scott at Central Arkansas.......... 1st Down 27, Jason SHelley to Kevon Latulas at Central Ark....... 1st Down 27. Jason Shelley to Ty Scott at Central Arkansas.......... 1st Down 27, Jason Shelley to Jahod Booker vs. UT Martin.......... 1st Down Kickoff Returns (4) Result of Play 98. Montrae Braswell at Central ArkansasTD 35. Montrae Braswell vs. UT Martin 1st Down 34. Siale Suliafu vs. UT Martin 1st Down 32, Montrae Braswell at Central Arkansas 1st Down Punt Returns (0) Result of Play Interception Returns (0) Result of Play none

SCORING PLAYS

| ne |
|-----------------------|
| 28 |
| 05 |
| 35 |
| 59 |
| |
| |
| ne |
| |
| ne |
| ne 32 |
| ne 32 52 |
| |

SCORING DRIVES

Longest Scoring Drives (Plays)

13, Jose Plzano 36 yd FG at UCA (9/1/22)

12, Ty Scott 10 yd. pass from Jason Shelley vs. UTM (9/8/22)

12, Ty Scott 7 yd. pass from Jason Shelley vs. UTM (9/8/22)

8, Jason Shelley 5 yd. rush at UCA (9/1/22)

8, Jose Pizano 37 yd FG at UCA (9/1/22)

Longest Scoring Drives (Yards)

94, Ty Scott 10 yd. pass from Jason Shelley vs. UTM (9/8/22)

72, Celdon Manning 64 yd pass from J. Shelley vs. UTM (9/8/22)

63, Ty Scott 7 yd. pass from Jason Shelley vs. UTM (9/8/22) 63, Ty Scott 22 yd. pass from Jason Shelley vs. UTM (9/8/22)

61, Jose Plzano 36 vd FG at UCA (9/1/22

62, Jason Shelley 5 yd. rush at UCA (9/1/22)

60, Jose Pizano 37 yd FG at UCA (9/1/22)

Longest Scoring Drives (Time)

6:52, Ty Scott 10 yd. pass from Jason Shelley vs. UTM (9/8/22)

6:28, Jose Plzano 36 yd FG at UCA (9/1/22

6:01, Ty Scott 7 yd. pass from Jason Shelley vs. UTM (9/8/22)

3:59, Jose Pizano 37 yd FG at UCA (9/1/22)

3:05, Jason Shelley 5 yd. rush at UCA (9/1/22)

Shortest Scoring Drives (Plays)

4, Celdon Manning 64 yd pass from J. Shelley vs. UTM (9/8/22)

5, Hunter Wood 10 yd. pass from Jason Shelley at UCA (9/1/22)

5, Jacardia Wright 19 pass from Jason Shelley vs. UTM (9/8/22)

6, Ty Scott 22 yd. pass from Jason Shelley vs. UTM (9/8/22)

8, Jason Shelley 5 yd. rush at UCA (9/1/22)

8, Jose Pizano 37 yd FG at UCA (9/1/22)

Shortest Scoring Drives (Yards)

41, Jacardia Wright 19 pass from Jason Shelley vs. UTM (9/8/22) 57, Hunter Wood 10 yd. pass from Jason Shelley at UCA (9/1/22) 60, Jose Pizano 37 yd FG at UCA (9/1/22)

Shortest Scoring Drives (Time)

0:35, Hunter Wood 10 yd. pass from Jason Shelley at UCA (9/1/22)

1:32, Celdon Manning 64 yd pass from J. Shelley vs. UTM (9/8/22)

1:59, Jacardia Wright 19 pass from Jason Shelley vs. UTM (9/8/22)

2:49, Ty Scott 22 yd. pass from Jason Shelley vs. UTM (9/8/22)

3:05, Jason Shelley 5 yd. rush at UCA (9/1/22)

2022 Team Overall Statistics (2-0)

| Date | Opponent | Attendance | Result |
|----------|------------------------------------|------------|------------|
| Sept. 1 | at (RV) Central Arkansas N (ESPN+) | 10,277 | W 27-14 |
| Sept. 8 | (14) UT Martin N (ESPN+) | 9,872 | W 35-30 |
| Sept. 17 | at (10) Arkansas N (SEC Network+) | | 6:00 p.m. |
| Sept. 24 | South Dakota State* (ESPN3) | | 2:00 p.m. |
| Oct. 1 | at North Dakota* (ESPN+) | | 12:00 p.m. |
| Oct. 8 | Southern Illinois* (ESPN+) | | 2:00 p.m. |
| Oct. 22 | at Northern Iowa* (ESPN+) | | 4:00 p.m. |
| Oct. 29 | Western Illinois* (ESPN+) HC | | 2:00 p.m. |
| Nov. 5 | at South Dakota* (ESPN3) | | 1:00 p.m. |
| Nov. 12 | Youngstown State* (ESPN3) | | 2:00 p.m. |
| Nov. 19 | at Indiana State (ESPN+) | | 12:00 p.m |

^{*}Missouri Valley Football Conference game; (N) night games; National rankings and TV info. in parentheses

| DEFENSE | G | UT | ΑT | TT | TFL-Yd | Sks-Yd | PBU | QBH | FR-Y | ΙFF |
|--------------------------------|---|-----|----|-----|---------|--------|-----|-----|------|-----|
| Kevin Ellis | 2 | 4 | 9 | 13 | 2.5-5 | 0.5-1 | 1 | | | |
| Montrae Braswell | 2 | 11 | 1 | 12 | | | 1 | | | |
| Ferrin Manuleleua | 2 | 7 | 5 | 12 | 1.0-1 | | | | | |
| Caleb Blake | 2 | 8 | 2 | 10 | | | 1 | | | |
| Dillon Thomas | 2 | 6 | 3 | 9 | 2.0-7 | 1.0-6 | 1 | | | |
| Von Young | 2 | 4 | 4 | 8 | | | 1 | | | |
| Devin Goree | 2 | 8 | | 8 | 2.0-9 | 1.0-8 | | 2 | | |
| Kyriq McDonald | 2 | 4 | 4 | 8 | 1.0-2 | | | | | 1 |
| Aaron Harris | 2 | 4 | 3 | 7 | | . : _ | | | | |
| Tahj Chambers | 2 | 2 | 5 | 7 | 1.0-5 | 1.0-5 | | | | |
| Ikenna Ahumibe | 2 | 1 | 5 | 6 | | | | | | |
| Anthony Payne | 2 | 2 | 4 | 6 | 2.5-19 | 2.0-18 | | 1 | | |
| Jalen Williams | 2 | 2 | 3 | 5 | 2.0-3 | 1.0-2 | | • | | • |
| Tico Brown | 2 | 1 | 4 | 5 | 0.5-0 | 0.5-0 | | • | | • |
| Lemondre Joe | 1 | 1 | 2 | 3 | • | • | | • | | • |
| Allen Love | 2 | 1 | 2 | 3 | • | | | | | ٠ |
| Tyrin Brooks | 2 | 1 | 1 | 3 | • | • | • | • | | • |
| Jeremiah Johnsn Steven Ward | 2 | 1 | 1 | 2 | • | • | • | • | | • |
| J.J. O'Neal | 2 | 1 | 1 | 2 | • | • | | | | • |
| Jordan Hoskins | 2 | - 1 | 1 | 1 | • | • | | | | • |
| C.J. Crump | 3 | 1 | 1 | 1 | • | • | • | | | • |
| Caden Bolz | 2 | ' | 1 | 1 | • | • | | | • | • |
| Armon Wallace | 2 | • | 1 | 1 | 0.5-1 | • | | | • | • |
| Raylen Sharpe | 2 | • | 1 | 1 | 0.5-1 | • | | • | | • |
| Connor Lair | 2 | | 1 | 1 | • | • | • | • | | • |
| Siale Suliafu | 2 | 1 | ' | 1 | • | • | • | 1 | | • |
| Total | 2 | 72 | 66 | 138 | 15-52 | 7-40 | 5 | 4 | | 1 |
| Opponents | 2 | 63 | 64 | 127 | 16.0-65 | 9-54 | 8 | 3 | 2-0 | 2 |

Blocked Kicks -- MSU (0); Opponents 0. Safeties -- MSU (0); Opponents 0.

| TEAM STATISTICS | | | | MSU | J | Орр. |
|---------------------------------------------------------|----------|---------|---------|------------------|--------|--------------------|
| SCORING | | | | 6: | | 44 |
| Points Per Game Points Off Turnovers | | | | 31. |) 7 | 22.0 7 |
| TOUCHDOWNS SCORED | | | | | 3 | 6 |
| FIELD GOALS-ATTEMPTS | | | | 2- | | 1-3 |
| PAT-ATTEMPTS PAT Percentage | | | | 8-8 100% | | 5-5 100% |
| Two-Point Conversions | | | | 0-0 | | 0-1 |
| Safeties Scored | | | | |) | 0 |
| Defensive PATs | | | | |) | 0 |
| FIRST DOWNS | | | | 31 | | 46 15 |
| Rushing Passing | | | | 24 | | 24 |
| Penalty | | | | | 4 | 7 |
| RUSHING YARDAGE | | | | 22 | 9 | 253 |
| Yards gained rushing | | | | 309 | | 308 |
| Yards lost rushing | | | | 8i 6: | | 55 64 |
| Rushing Attempts Average Per Rush | | | | 3. | | 4.0 |
| Average Per Game | | | | 114. | | 126.5 |
| TDs Rushing | | | | | 1 | 2 |
| PASSING YARDAGE | | | | 56 | - | 517 |
| Comp-Att-Int Average Per Pass | | | | 37-54-0 10.4 | | 47-72-2 7.2 |
| Average Per Catch | | | | 15.3 | | 11.0 |
| Average Per Game | | | | 281. | | 258.5 |
| TDs Passing | | | | | 3 | 4 |
| TOTAL OFFENSE Total Plays | | | | 79: 12: | | 770 136 |
| Average Per Play | | | | 6.4 | | 5.7 |
| Average Per Game | | | | 396. | | 385.0 |
| KICK RETURNS: #-Yards KICK RETURN AVERAGE | | | | 6-20 33. | | 8-158 19.8 |
| PUNT RETURNS: #-Yards PUNT RETURN AVERAGE | | | | 2- 0. | - | 2-9 4.5 |
| INT RETURNS: #-Yards | | | | 2-2 | 2 | 0-0 |
| INT RETURN AVERAGE | | | | 1.0 |) | 0.0 |
| FUMBLES-LOST | | | | 3-2 | | 2-0 |
| PENALTIES-Yards Average Per Game | | | | 16-179 89. | | 16-124 62.0 |
| PUNTS-Yards | | | | 7-28 | 2 | 8-353 |
| Average Per Punt | | | | 40. | | 44.1 |
| Net punt average | | | | 39.0 | | 41.5 |
| KICKOFFS-Yards Average Per Kick | | | | 12-67: 56. | - | 8-396 49.5 |
| Net kick average | | | | 40.8 | | 24.5 |
| TIME OF POSSESSION/Game | е | | | 30:3 | 3 | 29:27 |
| 3RD-DOWN Conversions 3rd-Down Pct | | | | 10/24 42% | | 4/22 18% |
| 4TH-DOWN Conversions | | | | 2/: | | 4/6 |
| 4th-Down Pct | | | | 67% | | 67% |
| SACKS BY-Yards | | | | 7-4 |) | 9-54 |
| MISC YARDS | | | | |) | 0 |
| ON-SIDE KICKS | | | | 0-0 | | 0-1 |
| RED-ZONE SUMMARY | _ | | | 7-8 87.5% | | 6-8 75.0% |
| Red-Zone Scoring Percentag Red-Zone Touchdowns | е | | | 67.57 5-8 | | 75.0% 5-8 |
| Red-Zone Touchdown Percer | ntage | | | 62.5% | | 62.5% |
| Red-Zone Field Goals-Attemp | | | | 2-2 | | 1-3 |
| Red-Zone Turnovers-Downs- | ∟nd Half | | | 0-1-0 |) | 0-0-0 |
| ATTENDANCE (total 158,061) Games Avg. Attendance Per | | | | 9,872 1/9,872 | | 10,277 1/10,277 |
| SCORE BY QUARTERS | 1st | 2nd | 3rd | 4th | ОТ | Total |
| Missouri State Opponents | 7 7 | 31 7 | 3 10 | 21 20 | | 62 44 |
| Opponionio | , | ' | 10 | 20 | | -1-7 |

2022 Individual Statistics

| RUSHING | G | TC (| Gain | Loot | Net | Δνα | TD | ۱a | YPG |
|-------------------|---|--------|-------|-----------|------|--------------|----|-----|-------|
| KUSHING | G | 10 | Jaili | Lost | Net | Avg. | TD | Lg. | 170 |
| Jacardia Wright | 2 | 36 | 168 | 10 | 158 | 4.4 | 0 | 47 | 79.0 |
| Celdon Manning | 2 | 7 | 44 | 0 | 44 | 6.3 | 0 | 15 | 22.0 |
| Jason Shelley | 2 | 20 | 91 | 55 | 36 | 1.8 | 1 | 33 | 18.0 |
| Kevon Latulas | 2 | 1 | 4 | 0 | 4 | 4.0 | 0 | 4 | 2.0 |
| Andrew Cunningham | 2 | 1 | 2 | 0 | 2 | 2.0 | 0 | 2 | 1.0 |
| Jahod Booker | 2 | 1 | 0 | 9 | -9 | - 9.0 | 0 | 0 | -4.5 |
| TEAM | | 3 | 0 | 6 | -6 | -2.0 | 0 | 0 | -3.0 |
| Total | 2 | 69 | 309 | 80 | 229 | 3.3 | 1 | 47 | 114.5 |
| Opponents | 2 | 64 | 308 | 55 | 253 | 4.0 | 2 | 36 | 126.5 |
| | | | | | | | | | |
| PASSING | G | Effic. | Cmp | -Att-Int. | Pct. | Yds. | TD | Lg. | YPG |
| Jason Shelley | 2 | 192.76 | 3 | 7-54-0 | 68.5 | 563 | 6 | 64 | 281.5 |
| Total | 2 | 192.76 | 3 | 7-54-0 | 68.5 | 563 | 6 | 64 | 281.5 |
| Opponents | 2 | 138.37 | 4 | 7-72-2 | 65.3 | 517 | 4 | 42 | 258.5 |
| | | | | | | | | | |
| RECEIVING | | G | No. | Yds. | Av | g. T | D | Lg. | YPG |
| Ty Scott | | 2 | 16 | 256 | 16.0 |) 3 | 3 | 36 | 128.0 |
| Jahod Booker | | 2 | 8 | 128 | 16.0 | 0 0 |) | 27 | 64.0 |
| Jacardia Wright | | 2 | 3 | 42 | 14.0 |) 1 | | 19 | 21.0 |
| Celdon Manning | | 2 | 2 | 71 | 35.5 | 5 1 | | 64 | 35.5 |
| Kevon Latulas | | 2 | 2 | 28 | 14.0 | 0 (|) | 27 | 14.0 |
| Hunter Wood | | 2 | 2 | 16 | 8.0 |) 1 | | 10 | 8.0 |
| Jordan Jones | | 1 | 2 | 12 | 6.0 | 0 0 |) | 9 | 12.0 |
| Jmariyae Robinson | | 2 | 1 | 7 | 7.0 | 0 0 |) | 7 | 3.5 |
| Lance Mason | | 2 | 1 | 3 | 3.0 | 0 |) | 3 | 1.5 |

| | [] | | | | | | | | | | | | | |
|------------------|----|-----|------|------|-----|------|-----|------|-----|--|--|--|--|--|
| SCORING | TD | FG | Kick | Rush | Rec | Pass | DXP | Sfty | Pts | | | | | |
| Ty Scott | 3 | 0-0 | 0-0 | 0-0 | 0 | 0-0 | 0 | 0 | 18 | | | | | |
| Jose Pizano | 0 | 2-3 | 8-8 | 0-0 | 0 | 0-0 | 0 | 0 | 14 | | | | | |
| Jacardia Wright | 1 | 0-0 | 0-0 | 0-0 | 0 | 0-0 | 0 | 0 | 6 | | | | | |
| Hunter Wood | 1 | 0-0 | 0-0 | 0-0 | 0 | 0-0 | 0 | 0 | 6 | | | | | |
| Celdon Manning | 1 | 0-0 | 0-0 | 0-0 | 0 | 0-0 | 0 | 0 | 6 | | | | | |
| Montrae Braswell | 1 | 0-0 | 0-0 | 0-0 | 0 | 0-0 | 0 | 0 | 6 | | | | | |
| Jason Shelley | 1 | 0-0 | 0-0 | 0-0 | 0 | 0-0 | 0 | 0 | 6 | | | | | |
| Total | 8 | 2-3 | 8-8 | 0-0 | 0 | 0-0 | 0 | 0 | 62 | | | | | |
| Opponents | 6 | 1-3 | 5-5 | 0-0 | 0 | 0-1 | 0 | 0 | 44 | | | | | |

Field Goal sequence (made field goals are underlined): Pizano ($\underline{36-37-43}$) 2/3 (.667) Opp.: ($35-22-\underline{23}$) 1/3 (.333)

| KICKOFFS | No. | Yds | Avg | TB | OB | <u> </u> | Ret. | Net | YLn |
|-------------------|-----|------|------|------|-----|----------|------|------|-------|
| Jose Pizano | 12 | 673 | 56.1 | 1 | 0 | | 158 | 40.8 | 24 |
| Total | 12 | 673 | 56.1 | 1 | 0 | • | 158 | 40.8 | 24 |
| Opponents | 8 | 396 | 49.5 | 0 | 0 | 2 | 200 | 24.5 | 40 |
| PUNTING | No. | Yds | Avg | Long | ТВ | FC | 120 | 50+ | Blk |
| Grant Burkett | 7 | 282 | 40.3 | 50 | 0 | 2 | 2 | 1 | 0 |
| Total | 7 | 282 | 40.3 | 50 | 0 | 2 | 2 | 1 | 0 |
| Opponents | 8 | 353 | 44.1 | 55 | 1 | 0 | 2 | 2 | 0 |
| ALL-PURPOSE | G | Rush | Rec | PR | KOF | 2 | IR | Tot | YPG |
| Ty Scott | 2 | 0 | 2 | 256 | 2 | 0 | 0 | 258 | 129.0 |
| Jacardia Wright | 2 | 158 | | 42 | 0 | 0 | 0 | 200 | 100.0 |
| Montrae Braswell | 2 | 0 | | 0 | -1 | 165 | 0 | 164 | 82.0 |
| Jahod Booker | 2 | -9 | | 128 | 0 | 0 | 0 | 119 | 59.5 |
| Celdon Manning | 2 | 44 | | 71 | 0 | 0 | 0 | 115 | 57.5 |
| Jason Shelley | 2 | 36 | | 0 | 0 | 0 | 0 | 36 | 18.0 |
| Siale Suliafu | 2 | 0 | | 0 | 0 | 34 | 0 | 34 | 17.0 |
| Kevon Latulas | 2 | 4 | | 28 | 0 | 0 | 0 | 32 | 16.0 |
| Hunter Wood | 2 | 0 | | 16 | 0 | 0 | 0 | 16 | 8.0 |
| Jordan Jones | 1 | 0 | | 12 | 0 | 0 | 0 | 12 | 12.0 |
| Jmariyae Robinson | 2 | 0 | | 7 | 0 | 0 | 0 | 7 | 3.5 |
| D'Vontae Key | 2 | 0 | | 0 | 0 | 5 | 0 | 5 | 2.5 |
| Lance Mason | 2 | 0 | | 3 | 0 | 0 | 0 | 3 | 1.5 |
| Andrew Cunningham | 2 | 2 | | 0 | 0 | 0 | 0 | 2 | 1.0 |
| Tahj Chambers | 2 | 0 | | 0 | 0 | 0 | 2 | 2 | 1.0 |
| Trae Thompson | 2 | 0 | | 0 | 0 | -4 | 0 | -4 | -2.0 |
| Total | 2 | 229 | Ę | 563 | 1 | 200 | 2 | 995 | 497.5 |
| Opponents | 2 | 253 | | 517 | 9 | 158 | 0 | 937 | 468.5 |

| | | | -1111-00 | | | التحالات |
|-------------------|---|-------|----------|------|-------|----------|
| KICKOFF RETURNS | | No. | Yds. | Avg. | TD | Lg. |
| Montrae Braswell | | 3 | 165 | 55.0 | 1 | 98 |
| Trae Thompson | | 1 | -4 | -4.0 | 0 | 0 |
| Siale Suliaḟu | | 1 | 34 | 34.0 | 0 | 34 |
| D'Vontae Key | | 1 | 5 | 5.0 | 0 | 5 |
| Total | | 6 | 200 | 33.3 | 1 | 98 |
| Opponents | | 8 | 158 | 19.8 | 0 | 47 |
| PUNT RETURNS | | No. | Yds. | Avg. | TD | Lg. |
| Ty Scott | | 1 | 2 | 2.0 | 0 | 2 |
| Montrae Braswell | | 1 | -1 | -1.0 | 0 | 0 |
| Total | | 2 | 1 | 0.5 | 0 | 2 |
| Opponents | | 2 | 9 | 4.5 | 0 | 5 |
| TOTAL OFFENSE | G | Plays | Rush | Pass | Total | YPG |
| Jason Shelley | 2 | 74 | 36 | 563 | 599 | 299.5 |
| Jacardia Wright | 2 | 36 | 158 | 0 | 158 | 79.0 |
| Celdon Manning | 2 | 7 | 44 | 0 | 44 | 22.0 |
| Kevon Latulas | 2 | 1 | 4 | 0 | 4 | 2.0 |
| Andrew Cunningham | 2 | 1 | 2 | 0 | 2 | 1.0 |
| Jahod Booker | 2 | 1 | -9 | 0 | -9 | -4.5 |
| TEAM | | 3 | -6 | 0 | -6 | -3.0 |
| Total | 2 | 123 | 229 | 563 | 792 | 396.0 |
| Opponents | 2 | 136 | 253 | 517 | 770 | 385.0 |
| INTERCEPTIONS | | No. | Yds. | Avg. | TD | Lg. |
| Tahj Chambers | | 1 | 2 | 2.0 | 0 | 2 |
| Dillon Thomas | | 1 | 0 | 0.0 | 0 | 0 |
| Total | | 2 | 2 | 1.0 | 0 | 2 |
| Opponents | | 0 | 0 | 0.0 | 0 | 0 |
| | | | | | | |

2022 Team & Individual Superlatives

| MSU | Individual | Game | Highs |
|-----|------------|------|-------|
|-----|------------|------|-------|

| MSO individual | Game | Highs |
|---------------------|------|--------------------------------------------------|
| Rushes | 23 | Jacardia Wright vs UT Martin (Sep 08 2022) |
| Yards Rushing | 120 | Jacardia Wright vs UT Martin (Sep 08 2022) |
| TD Rushes | 1 | Jason Shelley at Central Ark. (Sep 01, 2022) |
| Long Rush | 47 | Jacardia Wright vs UT Martin (Sep 08 2022) |
| Pass attempts | 30 | Jason Shelley at Central Ark. (Sep 01, 2022) |
| Pass completions | 19 | Jason Shelley vs UT Martin (Sep 08 2022) |
| Yards Passing | 297 | Jason Shelley vs UT Martin (Sep 08 2022) |
| TD Passes | 5 | Jason Shelley vs UT Martin (Sep 08 2022) |
| Long Pass | 64 | Jason Shelley vs UT Martin (Sep 08 2022) |
| Receptions | 8 | Ty Scott at Central Ark. (Sep 01, 2022) |
| | | Ty Scott vs UT Martin (Sep 08 2022) |
| Yards Receiving | 160 | Ty Scott at Central Ark. (Sep 01, 2022) |
| TD Receptions | 3 | Ty Scott vs UT Martin (Sep 08 2022) |
| Long Reception | 64 | Celdon Manning vs UT Martin (Sep 08 2022) |
| Field Goals | 2 | Jose Pizano at Central Ark. (Sep 01, 2022) |
| Long Field Goal | 37 | Jose Pizano at Central Ark. (Sep 01, 2022) |
| Punts | 5 | Grant Burkett at Central Ark. (Sep 01, 2022) |
| Punting Avg | 47.0 | Grant Burkett vs UT Martin (Sep 08 2022) |
| Long Punt | 50 | Grant Burkett vs UT Martin (Sep 08 2022) |
| Punts inside 20 | 2 | Grant Burkett at Central Ark. (Sep 01, 2022) |
| Long Punt Return | 2 | Ty Scott at Central Ark. (Sep 01, 2022) |
| Long Kickoff Return | 98 | Montrae Braswell at Central Ark. (Sep 01, 2022) |
| Tackles | 8 | Ferrin Manuleleua at Central Ark. (Sep 01, 2022) |
| Sacks | 2.0 | Anthony Payne at Central Ark. (Sep 01, 2022) |
| Tackles For Loss | 2.0 | Devin Goree at Central Ark. (Sep 01, 2022) |
| | | Anthony Payne at Central Ark. (Sep 01, 2022) |
| | | Jalen Williams at Central Ark. (Sep 01, 2022) |
| | | Kevin Ellis vs UT Martin (Sep 08 2022) |
| Interceptions | 1 | Dillon Thomas at Central Ark. (Sep 01, 2022) |
| | | Tahj Chambers at Central Ark. (Sep 01, 2022) |
| | | |

MSU Team Game Highs

| WISO Teath Ga | me mgm | • |
|------------------|--------|--------------------------------|
| Rushes | 37 | vs UT Martin (Sep 08 2022) |
| Yards Rushing | 139 | vs UT Martin (Sep 08 2022) |
| Yards Per Rush | 3.8 | vs UT Martin (Sep 08 2022) |
| TD Rushes | 1 | at Central Ark. (Sep 01, 2022) |
| Pass attempts | 30 | at Central Ark. (Sep 01, 2022) |
| Pass completions | 19 | vs UT Martin (Sep 08 2022) |
| Yards Passing | 297 | vs UT Martin (Sep 08 2022) |
| Yards Per Pass | 12.4 | vs UT Martin (Sep 08 2022) |
| TD Passes | 5 | vs UT Martin (Sep 08 2022) |
| Total Plays | 62 | at Central Ark. (Sep 01, 2022) |
| Total Offense | 436 | vs UT Martin (Sep 08 2022) |
| Yards Per Play | 7.1 | vs UT Martin (Sep 08 2022) |
| Points | 35 | vs UT Martin (Sep 08 2022) |
| Sacks By | 7 | at Central Ark. (Sep 01, 2022) |
| First Downs | 22 | vs UT Martin (Sep 08 2022) |
| Penalties | 8 | at Central Ark. (Sep 01, 2022) |
| | | vs UT Martin (Sep 08 2022) |
| Penalty Yards | 100 | vs UT Martin (Sep 08 2022) |
| Turnovers | 2 | at Central Ark. (Sep 01, 2022) |
| Interceptions By | 2 | at Central Ark. (Sep 01, 2022) |
| Punts | 5 | at Central Ark. (Sep 01, 2022) |
| Punting Avg | 47.0 | vs UT Martin (Sep 08 2022) |
| Long Punt | 50 | vs UT Martin (Sep 08 2022) |
| Punts inside 20 | 2 | at Central Ark. (Sep 01, 2022) |
| Long Punt Return | 2 | at Central Ark. (Sep 01, 2022) |
| | | |

Opponent Individual Game Highs

| Rushes | 18 | Hale, Darius, at Central Ark. (Sep 01, 2022) |
|---------------------|------|--------------------------------------------------|
| Yards Rushing | 99 | Hale, Darius, at Central Ark. (Sep 01, 2022) |
| TD Rushes | 1 | McElvain, Will, at Central Ark. (Sep 01, 2022) |
| | | Wallace, Zak, vs UT Martin (Sep 08 2022) |
| Long Rush | 36 | Wallace, Zak, vs UT Martin (Sep 08 2022) |
| Pass attempts | 41 | Winn, Dresser, vs UT Martin (Sep 08 2022) |
| Pass completions | 29 | Winn, Dresser, vs UT Martin (Sep 08 2022) |
| Yards Passing | 344 | Winn, Dresser, vs UT Martin (Sep 08 2022) |
| TD Passes | 3 | Winn, Dresser, vs UT Martin (Sep 08 2022) |
| Long Pass | 42 | Winn, Dresser, vs UT Martin (Sep 08 2022) |
| Receptions | 10 | Dowell, Colton, vs UT Martin (Sep 08 2022) |
| Yards Receiving | 159 | Dowell, Colton, vs UT Martin (Sep 08 2022) |
| TD Receptions | 1 | Butler, Myles, at Central Ark. (Sep 01, 2022) |
| | | Smoot, Elijah, vs UT Martin (Sep 08 2022) |
| | | Nelson, DJ, vs UT Martin (Sep 08 2022) |
| | | Dowell, Colton, vs UT Martin (Sep 08 2022) |
| Long Reception | 42 | Dowell, Colton, vs UT Martin (Sep 08 2022) |
| Field Goals | 1 | Larco, Tyler, vs UT Martin (Sep 08 2022) |
| Long Field Goal | 23 | Larco, Tyler, vs UT Martin (Sep 08 2022) |
| Punts | 6 | Caughron, Chandl, at Central Ark. (Sep 01, 2022) |
| Punting Avg | 55.0 | Larco, Tyler, vs UT Martin (Sep 08 2022) |
| Long Punt | 55 | Larco, Tyler, vs UT Martin (Sep 08 2022) |
| Punts inside 20 | 1 | Larco, Tyler, vs UT Martin (Sep 08 2022) |
| | | Winn, Dresser, vs UT Martin (Sep 08 2022) |
| Long Punt Return | 5 | Baker, Oshae, vs UT Martin (Sep 08 2022) |
| Long Kickoff Return | 47 | Franklin, Sam, vs UT Martin (Sep 08 2022) |
| Tackles | 13 | Hicks, Robert, vs UT Martin (Sep 08 2022) |
| Sacks | 2.0 | Walker, David, at Central Ark. (Sep 01, 2022) |
| Tackles For Loss | 4.0 | Walker, David, at Central Ark. (Sep 01, 2022) |
| Interceptions | 0 | |

Opponent Team Game Highs

| Rushes | 41 | at Central Ark. (Sep 01, 2022) |
|------------------|------|--------------------------------|
| Yards Rushing | 168 | at Central Ark. (Sep 01, 2022) |
| Yards Per Rush | 4.1 | at Central Ark. (Sep 01, 2022) |
| TD Rushes | 1 | at Central Ark. (Sep 01, 2022) |
| | | vs UT Martin (Sep 08 2022) |
| Pass attempts | 41 | vs UT Martin (Sep 08 2022) |
| Pass completions | 29 | vs UT Martin (Sep 08 2022) |
| Yards Passing | 344 | vs UT Martin (Sep 08 2022) |
| Yards Per Pass | 8.4 | vs UT Martin (Sep 08 2022) |
| TD Passes | 3 | vs UT Martin (Sep 08 2022) |
| Total Plays | 72 | at Central Ark. (Sep 01, 2022) |
| Total Offense | 429 | vs UT Martin (Sep 08 2022) |
| Yards Per Play | 6.7 | vs UT Martin (Sep 08 2022) |
| Points | 30 | vs UT Martin (Sep 08 2022) |
| Sacks By | 5 | vs UT Martin (Sep 08 2022) |
| First Downs | 23 | at Central Ark. (Sep 01, 2022) |
| | | vs UT Martin (Sep 08 2022) |
| Penalties | 9 | vs UT Martin (Sep 08 2022) |
| Penalty Yards | 75 | vs UT Martin (Sep 08 2022) |
| Turnovers | 2 | at Central Ark. (Sep 01, 2022) |
| Interceptions By | 0 | |
| Punts | 6 | at Central Ark. (Sep 01, 2022) |
| Punting Avg | 46.0 | vs UT Martin (Sep 08 2022) |
| Long Punt | 55 | vs UT Martin (Sep 08 2022) |
| Punts inside 20 | 2 | vs UT Martin (Sep 08 2022) |
| Long Punt Return | 5 | vs UT Martin (Sep 08 2022) |
| | | |

2022 Individual Game-by-Game

| RUSHING Jacardia Wright Celdon Manning Jason Shelley Kevon Latulas Andrew Cunningham Jahod Booker | No-Yds/TD 36-158/0 7-44/0 20-36/1 1-4/0 1-2/0 19/0 | @UCA 13-38/0 1-8/0 13-51/1 1-4/0 1-2/0 19/0 | UTM 23-120/0 6-36/0 715/0 - - | @ARK | SDSU | @UND | SIU | @UNI | WIU | @USD | YSU | @INST |
|-------------------------------------------------------------------------------------------------------------------------------------------------------------------------------------------------------------------------------------------------------------------------------------------------------------------------------------------------------------------------------------|------------------------------------------------------------------------------------------------------------------------------|------------------------------------------------------------------------------------|---------------------------------------------------------------------------------------------------|------|------|------|-----|------|-----|------|-----|-------|
| PASSING Jason Shelley yds-TD | Att-Cmp-Int 30-18-0 266-1 | @UCA 30-18-0 266-1 | UTM 24-19-0 297-5 | @ARK | SDSU | @UND | SIU | @UNI | WIU | @USD | YSU | @INST |
| RECEIVING Ty Scott Jahod Booker Celdon Manning Jacardia Wright Kevon Latulas Hunter Wood Jordan Jones Jmariyae Robinson Lance Mason | No-Yds/TD 16-256/3 8-128/0 2-71/1 3-42/1 2-28/0 2-16/1 2-12/0 1-7/0 1-3/0 | @UCA 8-160/0 4-53/0 - 2-28/0 1-10/1 2-12/0 - 1-3/0 | 8-96/3 4-75/0 2-71/1 3-42/1 - 1-6/0 DNP 1-7/0 | @ARK | SDSU | @UND | SIU | @UNI | WIU | @USD | YSU | @INST |
| Kevin Ellis Kevin Ellis Montrae Braswell Ferrin Manuleleua Caleb Blake Dillon Thomas Devin Goree Kyriq McDonald Von Young Aaron Harris Tahj Chambers Anthony Payne Ikenna Ahumibe Jalen Williams Tico Brown Allen Love Tyrin Brooks Lemondre Joe J.J. O'Neal Steven Ward Jeremiah Johnsn Caden Bolz Siale Suliafu Connor Lair Raylen Sharpe Jordan Hoskins Armon Wallace C.J. Crump | UA-ATotal 4-913 11-112 7-512 8-210 6-39 8-08 4-48 4-48 4-37 2-57 2-46 1-56 2-35 1-23 1-23 1-12 1-12 1-11 0-11 0-11 0-11 1-01 | @UCA 2-4 6-0 4-4 3-2 2-1 6-0 0-4 2-3 1-2 2-5 2-1 0-3 2-3 0-3 1-1 0-2 1-2 - 0-1 0-1 | UTM 2-5 5-1 3-1 5-0 4-2 2-0 4-0 2-1 3-1 - 0-3 1-2 - 1-1 0-1 1-0 DNP 1-1 1-0 0-1 - 0-1 0-1 0-1 0-1 | @ARK | SDSU | @UND | SIU | @UNI | WIU | @USD | YSU | @INST |

2022 Bears Team Game-by-Game

TEAM STATISTICS

| | | | Rushin | g | - | Receiving | | | Passing | | | | Kid | ck Reti | urns | | Pur | | tot | | | |
|------------|-----------------|-----|--------|----|----|-----------|-----|----|---------|-------------|-----|----|-----|---------|------|----|-----|-----|-----|----|----|-----|
| Date | Opponent | no. | yds | td | lg | no. | yds | td | lg | cmp-att-int | yds | td | lg | no. | yds | td | lg | no. | yds | td | lg | off |
| Sep 01 | at Central Ark. | 32 | 90 | 1 | 33 | 18 | 266 | 1 | 36 | 18-30-0 | 266 | 1 | 36 | 3 | 126 | 1 | 98 | 2 | 1 | 0 | 2 | 356 |
| Sep 08 20 | UT MARTIN | 37 | 139 | 0 | 47 | 19 | 297 | 5 | 64 | 19-24-0 | 297 | 5 | 64 | 3 | 74 | 0 | 35 | 0 | 0 | 0 | 0 | 436 |
| Missouri S | tate | 69 | 229 | 1 | 47 | 37 | 563 | 6 | 64 | 37-54-0 | 563 | 6 | 64 | 6 | 200 | 1 | 98 | 2 | 1 | 0 | 2 | 792 |
| | | 64 | 253 | 2 | 36 | 47 | 517 | 4 | 42 | 47-72-2 | 517 | 4 | 42 | 8 | 158 | 0 | 47 | 2 | 9 | 0 | 5 | 770 |

Games: 2 • Avg/rush: 3.3 • Avg/catch: 15.2 • Pass effic: 192.76 • KR avg: 33.3 • PR avg: 0.5 • All purpose avg/game: 497.5 • Total offense avg/gm: 396.0

| | Tackles | | | | Sacks | Fur | nble | Pass I | blkd | PAT A | Attempt | S | | | | | |
|------------------------|---------|----|-------|---------|--------|-----|--------|---------|------|-------|---------|------|------|-----|-----|-----|-----|
| Date Opponent | ua | а | total | tfl-yds | no-yds | ff | fr-yds | int-yds | qbh | brup | kick | kick | rush | rcv | saf | t/o | pts |
| Sep 01 at Central Ark. | 36 | 42 | 78 | 9.0-42 | 7.0-40 | 0 | 0-0 | 2-2 | 0 | 3 | 0 | 3-3 | 0 | 0 | 0 | 7 | 27 |
| Sep 08 UT MARTIN | 36 | 24 | 60 | 6.0-10 | 0.0-0 | 1 | 0-0 | 0-0 | 4 | 2 | 0 | 5-5 | 0 | 0 | 0 | 0 | 35 |
| Missouri State | 72 | 66 | 138 | 15.0-52 | 7.0-40 | 1 | 0-0 | 2-2 | 4 | 5 | 0 | 8-8 | 0 | 0 | 0 | 7 | 62 |
| | 63 | 64 | 127 | 16.0-65 | 9.0-54 | 2 | 2-0 | 0-0 | 3 | 8 | 0 | 5-5 | 0 | 0 | 0 | 7 | 44 |

| | | Punting | | | | | | | | | | | Kickoffs | | | | | |
|------------------------|-----|---------|------|------|------|----|----|-----|-----|--------|------|------|----------|-----|------|----|----|--|
| Date Opponent | no. | yds | avg | long | blkd | tb | fc | 50+ | i20 | md-att | long | blkd | no. | yds | avg | tb | ob | |
| Sep 01 at Central Ark. | 5 | 188 | 37.6 | 49 | 0 | 0 | 1 | 0 | 2 | 2-3 | 37 | 0 | 6 | 336 | 56.0 | 1 | 0 | |
| Sep 08 UT MARTIN | 2 | 94 | 47.0 | 50 | 0 | 0 | 1 | 1 | 0 | 0-0 | 0 | 0 | 6 | 337 | 56.2 | 0 | 0 | |
| Missouri State | 7 | 282 | 40.3 | 50 | 0 | 0 | 2 | 1 | 2 | 2-3 | 37 | 0 | 12 | 673 | 56.1 | 1 | 0 | |
| | 8 | 353 | 44.1 | 55 | 0 | 1 | 0 | 2 | 2 | 1-3 | 23 | 0 | 8 | 396 | 49.5 | 0 | 0 | |

2022 Opponents Team Game-by-Game

OPPONENT STATISTICS

| | | | Rushin | g | | F | Receivir | ng | | Pass | sing | | | Kid | k Ret | urns | | Pu | nt Ret | urns | - | tot |
|-----------|-----------------|-----|--------|----|----|-----|----------|------|----|-------------|------|----|----|-----|-------|------|----|-----|--------|------|----|-----|
| Date | Opponent | no. | yds | td | lg | no. | yds | td I | lg | cmp-att-int | yds | td | lg | no. | yds | td | lg | no. | yds | td | lg | off |
| Sep 01 | at Central Ark. | 41 | 168 | 1 | 31 | 18 | 173 | 1 2 | 23 | 18-31-2 | 173 | 1 | 23 | 3 | 53 | 0 | 22 | 1 | 4 | 0 | 4 | 341 |
| Sep 08 20 | UT MARTIN | 23 | 85 | 1 | 36 | 29 | 344 | 3 4 | 2 | 29-41-0 | 344 | 3 | 42 | 5 | 105 | 0 | 47 | 1 | 5 | 0 | 5 | 429 |
| Opponents | 3 | 64 | 253 | 2 | 36 | 47 | 517 | 4 4 | 2 | 47-72-2 | 517 | 4 | 42 | 8 | 158 | 0 | 47 | 2 | 9 | 0 | 5 | 770 |
| | | 69 | 229 | 1 | 47 | 37 | 563 | 6 6 | 4 | 37-54-0 | 563 | 6 | 64 | 6 | 200 | 1 | 98 | 2 | 1 | 0 | 2 | 792 |

Games: 2 • Avg/rush: 4.0 • Avg/catch: 11.0 • Pass effic: 138.37 • KR avg: 19.8 • PR avg: 4.5 • All purpose avg/game: 468.5 • Total offense avg/gm: 385.0

| | | Ta | ckles | | Sacks | Fun | nble | Pass | Defens | ie . | blkd | PAT A | Attempt | ts | | off | |
|------------------------|----|----|-------|---------|--------|-----|--------|---------|--------|------|------|-------|---------|-----|-----|-----|-----|
| Date Opponent | ua | а | total | tfl-yds | no-yds | ff | fr-yds | int-yds | qbh | brup | kick | kick | rush | rcv | saf | t/o | pts |
| Sep 01 at Central Ark. | 32 | 22 | 54 | 9.0-31 | 4.0-24 | 1 | 2-0 | 0-0 | 1 | 6 | 0 | 2-2 | 0 | 0 | 0 | 7 | 14 |
| Sep 08 UT MARTIN | 31 | 42 | 73 | 7.0-34 | 5.0-30 | 1 | 0-0 | 0-0 | 2 | 2 | 0 | 3-3 | 0 | 0 | 0 | 0 | 30 |
| Opponents | 63 | 64 | 127 | 16.0-65 | 9.0-54 | 2 | 2-0 | 0-0 | 3 | 8 | 0 | 5-5 | 0 | 0 | 0 | 7 | 44 |
| | 72 | 66 | 138 | 15.0-52 | 7.0-40 | 1 | 0-0 | 2-2 | 4 | 5 | 0 | 8-8 | 0 | 0 | 0 | 7 | 62 |

| | | | | Pun | iting | | | | | Field | Goals | | | Ki | ckoffs | | |
|------------------------|-----|-----|------|------|-------|----|----|-----|-----|--------|--------|------|-----|-----|--------|----|----|
| Date Opponent | no. | yds | avg | long | blkd | tb | fc | 50+ | i20 | md-att | long b | blkd | no. | yds | avg | tb | ob |
| Sep 01 at Central Ark. | 6 | 261 | 43.5 | 51 | 0 | 1 | 0 | 1 | 0 | 0-2 | 0 | 0 | 3 | 170 | 56.7 | 0 | 0 |
| Sep 08 UT MARTIN | 2 | 92 | 46.0 | 55 | 0 | 0 | 0 | 1 | 2 | 1-1 | 23 | 0 | 5 | 226 | 45.2 | 0 | 0 |
| Opponents | 8 | 353 | 44.1 | 55 | 0 | 1 | 0 | 2 | 2 | 1-3 | 23 | 0 | 8 | 396 | 49.5 | 0 | 0 |
| | 7 | 282 | 40.3 | 50 | 0 | 0 | 2 | 1 | 2 | 2-3 | 37 | 0 | 12 | 673 | 56.1 | 1 | 0 |

2022 Team by Quarter Stats

3rd-Down Conversions

| Date | Opponent | | Score | Overa | all | 1st Q | tr | 2nd C |)tr | 3rd Q | tr | 4th C | tr | Overtir | ne |
|--------------|-----------------|---|-------|-------|------|-------|------|-------|------|-------|------|-------|------|---------|-----|
| Sep 01, 2022 | at Central Ark. | W | 27-14 | 4-13 | 30.8 | 1-5 | 20.0 | 3-4 | 75.0 | 0-2 | 0.0 | 0-2 | 0.0 | | |
| Sep 08 2022 | UT MARTIN | W | 35-30 | 6-11 | 54.5 | 2-4 | 50.0 | 1-2 | 50.0 | 0-1 | 0.0 | 3-4 | 75.0 | | |
| | Missouri State | | | 10-24 | 41.7 | 3-9 | 33.3 | 4-6 | 66.7 | 0-3 | 0.0 | 3-6 | 50.0 | 0-0 | 0.0 |
| | Opponents | | | 4-22 | 18.2 | 2-6 | 33.3 | 0-3 | 0.0 | 1-7 | 14.3 | 1-6 | 16.7 | 0-0 | 0.0 |

4th-Down Conversions

| Date | Opponent | | Score | Overa | all | 1st Q | itr | 2nd (| Qtr | 3rd | Qtr | 4th (| 2tr | Overtii | me |
|--------------|-----------------|---|-------|-------|------|-------|-----|-------|-------|-----|-------|-------|-------|---------|-----|
| Sep 01, 2022 | at Central Ark. | W | 27-14 | 0-0 | 0.0 | 0-0 | 0.0 | 0-0 | 0.0 | 0-0 | 0.0 | 0-0 | 0.0 | | |
| Sep 08 2022 | UT MARTIN | W | 35-30 | 2-3 | 66.7 | 0-1 | 0.0 | 1-1 | 100.0 | 0-0 | 0.0 | 1-1 | 100.0 | | |
| • | Missouri State | | | 2-3 | 66.7 | 0-1 | 0.0 | 1-1 | 100.0 | 0-0 | 0.0 | 1-1 | 100.0 | 0-0 | 0.0 |
| | Opponents | | | 4-6 | 66.7 | 0-0 | 0.0 | 0-0 | 0.0 | 2-2 | 100.0 | 2-4 | 50.0 | 0-0 | 0.0 |

Time of Possession

| Date | Opponent | | Score | Overall | 1st Qtr | 2nd Qtr | 3rd Qtr | 4th Qtr | Overtime |
|--------------|-----------------|---|-------|---------|---------|---------|---------|---------|----------|
| Sep 01, 2022 | at Central Ark. | W | 27-14 | 29:44 | 7:08 | 10:08 | 6:06 | 6:22 | |
| Sep 08 2022 | UT MARTIN | W | 35-30 | 31:23 | 8:37 | 9:02 | 3:21 | 10:23 | |
| | Missouri State | | Total | 61:07 | 15:45 | 19:10 | 9:27 | 16:45 | 0:00 |
| | | | Avg. | 30:33 | 7:52 | 9:35 | 4:43 | 8:22 | 0:00 |

2022 Team Red Zone Statistics

Missouri State Inside Opponent Red-Zone

| | | | | Times | Times | Total | | Rush | Pass | FGs | | Failed | to scor | e inside | e RZ | |
|--------------|-----------------|---|-------|-------|--------|-------|-----|------|------|------|-----|--------|---------|----------|------|------|
| Date | Opponent | | Score | In RZ | Scored | Pts | TDs | TDs | TDs | Made | FGA | Down | Int | Fumb | Half | Game |
| Sep 01, 2022 | at Central Ark. | W | 27-14 | 4 | 4 | 20 | 2 | 1 | 1 | 2 | 0 | 0 | 0 | 0 | 0 | 0 |
| Sep 08 2022 | UT MARTIN | W | 35-30 | 4 | 3 | 21 | 3 | 0 | 3 | 0 | 0 | 1 | 0 | 0 | 0 | 0 |
| | Totals | | | 8 | 7 | 41 | 5 | 1 | 4 | 2 | 0 | 1 | 0 | 0 | 0 | 0 |
| | 7 of 8 (87.5%) | | · | | | | | | | | | | | | | |

Opponents Inside Missouri State Red-Zone

| | | | | Times | Times | Total | | Rush | Pass | FGs | | Failed | to scor | e inside | e RZ | |
|--------------|-----------------|---|-------|-------|--------|-------|-----|------|------|------|-----|--------|---------|----------|------|------|
| Date | Opponent | | Score | In RZ | Scored | Pts | TDs | TDs | TDs | Made | FGA | Down | Int | Fumb | Half | Game |
| Sep 01, 2022 | at Central Ark. | W | 27-14 | 4 | 2 | 14 | 2 | 1 | 1 | 0 | 2 | 0 | 0 | 0 | 0 | 0 |
| Sep 08 2022 | UT MARTIN | W | 35-30 | 4 | 4 | 23 | 3 | 1 | 2 | 1 | 0 | 0 | 0 | 0 | 0 | 0 |
| | Totals | | | 8 | 6 | 37 | 5 | 2 | 3 | 1 | 2 | 0 | 0 | 0 | 0 | 0 |
| | 6 of 8 (75.0%) | | | | | | | | | | | | | | | |

Player Season-Career Stats

| | | SEA | SON | | | | | | | | | | CA | REER | | | | | | | |
|------------------------|-----|-------|------|-----------|---------------|--------------|------|------|--------------|----|-----|-----------|-------|------|----------|--------|-----|--------|-------|------------|-------|
| Rushing | gp | att | gain | loss | net | avg | td | lg | avg/g | | gr |) ; | att | gain | loss | n | et | avg | td | lg | avg/g |
| Jacardia Wright | 2 | 36 | 168 | 10 | 158 | 4.4 | 0 | 47 | 79.0 | | | 2 ; | 36 | 168 | 10 | 15 | | 4.4 | 0 | 47 | 79.0 |
| Celdon Manning | 2 | 7 | 44 | 0 | 44 | 6.3 | 0 | 15 | 22.0 | | | | 41 | 141 | 14 | 12 | | 3.1 | 1 | 20 | 18.1 |
| Jason Shelley | 2 | 20 | 91 | 55 | 36 | 1.8 | 1 | 33 | 18.0 | | 14 | | 75 | 846 | 368 | 47 | | 2.7 | 11 | 54 | 34.1 |
| Kevon Latulas | 2 | 1 | 4 | 0 | 4 | 4.0 | 0 | 4 | 2.0 | | 16 | |)9 | 800 | 29 | 77 | | 7.1 | 4 | 87 | 48.2 |
| | | 1 | 2 | 0 | 2 | 2.0 | 0 | 2 | 1.0 | | 2 | | 1 | 2 | 0 | | 2 | 2.0 | 0 | 2 | 1.0 |
| Andrew Cunningham TEAM | 2 | 3 | 0 | 6 | | -2.0 | 0 | 0 | -3.0 | | 4 | _ | ı | 2 | U | | 2 | 2.0 | U | 2 | 1.0 |
| Jahod Booker | 2 | 1 | 0 | 9 | | -2.0 -9.0 | 0 | 0 | -3.0 -4.5 | | , | 2 | 1 | 0 | 9 | | -9 | -9.0 | 0 | 0 | -4.5 |
| Total | 2 | 69 | 309 | 80 | 229 | 3.3 | 1 | 47 | 114.5 | | 4 | <u> </u> | 1 | U | 9 | • | -9 | -9.0 | U | U | -4.5 |
| | 2 | 64 | 308 | 55 | 253 | 4.0 | 2 | 36 | 126.5 | | | | | | | | | | | | |
| Opponents | 2 | 04 | 300 | 55 | 200 | 4.0 | 2 | 30 | 120.5 | | | | | | | | | | | | |
| Passing | gp | effi | | p-att-int | pc | | /ds | td | lg avg/g | | g | | effic | | -att-int | | pct | yds | td | Ιç | |
| Jason Shelley | 2 | 192.7 | | -54-0 | 68. | | 63 | 6 | 64 281.5 | | 14 | 4 14 | 18.64 | 272- | 454-9 | 5 | 9.9 | 3910 | 28 | 69 | 279.3 |
| Total | 2 | 192.7 | | -54-0 | 68. | | 63 | 6 | 64 281.5 | | | | | | | | | | | | |
| Opponents | 2 | 138.3 | 7 47 | -72-2 | 65. | 3 5 | 517 | 4 | 42 258.5 | | | | | | | | | | | | |
| Receiving | gp | no. | yds | avg | td | lg | avg/ | q | | | g | o n | 10. | yds | avo | g 1 | td | lg | avg/g | | |
| Ty Scott | 2 | 16 | 256 | 16.0 | 3 | | 128. | | | | 14 | | 32 | 1366 | 16. | | 1 | 60 | 97.6 | | |
| Jahod Booker | 2 | 8 | 128 | 16.0 | 0 | 27 | 64. | | | | | 2 | 8 | 128 | 16.0 | | 0 | 27 | 64.0 | | |
| Jacardia Wright | 2 | 3 | 42 | 14.0 | 1 | 19 | 21. | | | | | 2 | 3 | 42 | 14.0 | | 1 | 19 | 21.0 | | |
| Celdon Manning | 2 | 2 | 71 | 35.5 | 1 | 64 | 35. | | | | | 7 | 9 | 103 | 11.4 | | 1 | 64 | 14.7 | | |
| Kevon Latulas | 2 | 2 | 28 | 14.0 | 0 | 27 | 14. | | | | 16 | 3 2 | 24 | 294 | 12.2 | | 3 | 69 | 18.4 | | |
| Hunter Wood | 2 | 2 | 16 | 8.0 | 1 | 10 | 8. | | | | 2 | | 4 | 29 | 7.2 | | 1 | 10 | 1.4 | | |
| Jordan Jones | 1 | 2 | 12 | 6.0 | 0 | 9 | 12. | | | | | | 2 | 12 | 6.0 | | 0 | 9 | 12.0 | | |
| Jmariyae Robinson | 2 | 1 | 7 | 7.0 | 0 | 7 | 3. | | | | | 2 | 1 | 7 | 7.0 | | 0 | 7 | 3.5 | | |
| Lance Mason | 2 | 1 | 3 | 3.0 | 0 | 3 | 1. | | | | | 2 | 1 | 3 | 3.0 | | 0 | 3 | 1.5 | | |
| Total | 2 | 37 | 563 | 15.2 | 6 | 64 | 281. | | | | | | | | | | | | | | |
| Opponents | 2 | 47 | 517 | 11.0 | 4 | | 258. | | | | | | | | | | | | | | |
| | | | | | | | | | | | | | | | | | | | | | |
| Total Offense | | plays | rush | pass | total | avg/ | | | | | | plays | | | pass | tot | | avg/g | | | |
| Jason Shelley | 2 | 74 | 36 | 563 | 599 | 299. | | | | 1 | | 629 | | | 3910 | 438 | | 313.4 | | | |
| Jacardia Wright | 2 | 36 | 158 | 0 | 158 | 79. | | | | | 2 | 36 | | 58 | 0 | 15 | | 79.0 | | | |
| Celdon Manning | 2 | 7 | 44 | 0 | 44 | 22. | | | | | 7 | 41 | | 27 | 0 | 12 | 27 | 18.1 | | | |
| Kevon Latulas | 2 | 1 | 4 | 0 | 4 | 2. | | | | 1 | 6 | 109 | 7 | 71 | 0 | 77 | '1 | 48.2 | | | |
| Andrew Cunningham | 2 | 1 | 2 | 0 | 2 | 1. | .0 | | | | 2 | 1 | | 2 | 0 | | 2 | 1.0 | | | |
| TEAM | 2 | 3 | -6 | 0 | -6 | -3. | .0 | | | | | | | | | | | | | | |
| Jahod Booker | 2 | 1 | -9 | 0 | -9 | -4. | | | | | 2 | 1 | | -9 | 0 | - | -9 | -4.5 | | | |
| Total | 2 | 123 | 229 | 563 | 792 | | | | | | | | | | | | | | | | |
| Opponents | 2 | 136 | 253 | 517 | 770 | 385. | .0 | | | | | | | | | | | | | | |
| | | ı | | PA | Т | | ı | | | | | | | | PAT | | | | | | |
| Scoring | td | fg | kick | rush | | pass | dx | p sa | f pts | t | d | fg | ki | ick | rush | rcv pa | ass | dxp sa | af p | <u>its</u> | |
| Ty Scott | 3 | - | - | - | - | - | | - | - 18 | 1 | 1 | - | | - | - | - | - | - | - (| 66 | |
| Jose Pizano | - | 2-3 | 8-8 | - | - | - | İ | - | - 14 | | - 3 | 5-41 | 73 | -74 | - | - | - | - | - 1 | 78 | |
| Hunter Wood | 1 | - | - | - | - | - | | - | - 6 | | 1 | - | | - | - | - | - | - | - | 6 | |
| Celdon Manning | 1 | - | - | - | - | - | | _ | - 6 | | 2 | - | | - | - | - | - | - | - ' | 12 | |
| Jacardia Wright | 1 | - | - | - | - | - | | - | - 6 | | 1 | - | | - | - | - | - | - | - | 6 | |
| Jason Shelley | 1 | - | - | - | - | - | | - | - 6 | 1 | 1 | - | | - | - | - 1 | l-1 | - | - (| 66 | |
| Montrae Braswell | 1 | - | - | - | - | - | | - | - 6 | | 5 | - | | - | - | - | - | - | - ; | 30 | |
| Total | 8 | 2-3 | 8-8 | - | - | - | | - | - 62 | | | | | | | | | | | | |
| Opponents | 6 | 1-3 | 5-5 | - | - | 0-1 | | - | - 44 | | | | | | | | | | | | |
| Punt Returns | no. | yds | avg | td I | g | | | | | no |). | yds | av | g td | l | ו | | | | | |
| Montrae Braswell | 1 | -1 | -1.0 | | 0 | | | | | | 1 | <u>-1</u> | -1. | | |) | | | | | |
| Ty Scott | 1 | 2 | 2.0 | | | | | | | | 1 | 2 | 2. | | | 2 | | | | | |
| Total | 2 | 1 | 0.5 | 0 | <u>2</u> 2 | | | | | | | _ | | . • | - | | | | | | |
| Opponents | 2 | 9 | | | 5 | | | | | | | | | | | | | | | | |
| | | | | | | | | | | | | | | | | | | | | | |

Player Season-Career Stats

| | | | SEAS | SON | | | | | | | CARE | ĒR | | | | | |
|----------------------|---|------|------------|------|----------|----|-------|-------|------------------|-------------|-------------------|--------|-------------|-----|-----|-------|-------|
| Kick Returns | | no. | yds | avg | td lg | | | | no. | yds | avg | td | lg | | | | |
| Montrae Braswell | | 3 | | 55.0 | 1 98 | | | | 31 | 987 | 31.8 | | 100 | | | | |
| Siale Suliafu | | 1 | 34 | | 0 34 | | | | 4 | 53 | 13.2 | 0 | 34 | | | | |
| Trae Thompson | | 1 | | -4.0 | 0 0 | | | | 2 | 9 | 4.5 | 0 | 13 | | | | |
| D'Vontae Key | | 1 | | 5.0 | 0 5 | | | | 2 | 20 | 10.0 | 0 | 15 | | | | |
| Total | | 6 | | 33.3 | 1 98 | | | | | | | | | | | | |
| Opponents | | 8 | 158 | 19.8 | 0 47 | | | | | | | | | | | | |
| Interceptions | | no. | yds | avg | td lg | | | | no. | yds | avg | td | <u>Ig</u> | | | | |
| Dillon Thomas | | 1 | 0 | 0.0 | 0 0 | | | | 1 | 0 | 0.0 | 0 | 0 | | | | |
| Tahj Chambers | | 1 | 2 | 2.0 | 0 2 | | | | 1 | 2 | 2.0 | 0 | 2 | | | | |
| Total | | 2 | | 1.0 | 0 2 | | | | | | | | | | | | |
| Opponents | | 0 | 0 | 0.0 | 0 0 | | | | | | | | | | | | |
| Fumble Returns | | no. | yds | avg | td lg | | | | no. | yds | avg | td | <u>lg</u> | | | | |
| Total | | 0 | | 0.0 | 0 0 | | | | | | | | | | | | |
| Opponents | | 0 | 0 | 0.0 | 0 0 | | | | | | | | | | | | |
| All Purpose | g | rush | rcv | pr | kr | ir | total | avg/g | g | rush | rcv | р | | kr | ir | total | avg/g |
| Ty Scott | 2 | 0 | 256 | 2 | 0 | 0 | 258 | 129.0 | 14 | 5 | 1366 | | 2 | 0 | 0 | 1373 | 98.1 |
| Jacardia Wright | 2 | 158 | 42 | 0 | 0 | 0 | 200 | 100.0 | 2 | 158 | 42 | |) | 0 | 0 | 200 | 100.0 |
| Montrae Braswell | 2 | 0 | 0 | -1 | 165 | 0 | 164 | 82.0 | 21 | 0 | 0 | - | | 987 | 107 | 1093 | 52.0 |
| Jahod Booker | 2 | -9 | 128 | 0 | 0 | 0 | 119 | 59.5 | 2 | -9 | 128 | |) | 0 | 0 | 119 | 59.5 |
| Celdon Manning | 2 | 44 | 71 | 0 | 0 | 0 | 115 | 57.5 | 7 | 127 | 103 | (| | 0 | 0 | 230 | 32.9 |
| Jason Shelley | 2 | 36 | 0 | 0 | 0 | 0 | 36 | 18.0 | 14 | 478 | -7 | |) | 0 | 0 | 471 | 33.6 |
| Siale Suliafu | 2 | 0 | 0 | 0 | 34 | 0 | 34 | 17.0 | 13 | 0 | 0 | (| | 53 | 0 | 53 | 4.1 |
| Kevon Latulas | 2 | 4 | 28 | 0 | 0 | 0 | 32 | 16.0 | 16 | 771 | 294 | 4 | | 34 | 0 | 1140 | 71.2 |
| Hunter Wood | 2 | 0 | 16 | 0 | 0 | 0 | 16 | 8.0 | 21 | 0 | 29 | 29 | | 0 | 0 | 58 | 2.8 |
| Jordan Jones | 1 | 0 | 12 | 0 | 0 | 0 | 12 | 12.0 | 1 | 0 | 12 | (| | 0 | 0 | 12 | 12.0 |
| Jmariyae Robins | 2 | 0 | 7 | 0 | 0 | 0 | 7 | 3.5 | 2 | 0 | 7 | |) | 0 | 0 | 7 | 3.5 |
| D'Vontae Key | 2 | 0 | 0 | 0 | 5 | 0 | 5 | 2.5 | 17 | 33 | 51 | (| | 20 | 0 | 104 | 6.1 |
| Lance Mason | 2 | 0 | 3 | 0 | 0 | 0 | 3 | 1.5 | 2 | 0 | 3 | |) | 0 | 0 | 3 | 1.5 |
| Andrew Cunning | 2 | 2 | 0 | 0 | 0 | 0 | 2 | 1.0 | 2 | 2 | 0 | |) | 0 | 0 | 2 | 1.0 |
| Tahj Chambers | 2 | 0 | 0 | 0 | 0 | 2 | 2 | 1.0 | 12 | 0 | 0 | |) | 0 | 2 | 2 | 0.2 |
| Trae Thompson | 2 | 0 | 0 | 0 | -4 | 0 | -4 | -2.0 | 12 | 10 | 0 | (|) | 9 | 0 | 19 | 1.6 |
| TEAM | 2 | -6 | 0 | 0 | 0 | 0 | -6 | -3.0 | | | | | | | | | |
| Total | 2 | 229 | 563 | 1 | 200 | 2 | 995 | 497.5 | | | | | | | | | |
| Opponents | 2 | 253 | 517 | 9 | 158 | 0 | 937 | 468.5 | | | | | | | | | |
| Field Goals | | a | | | | | | | att 41 | good 35 | long 51 | blko | <u>d</u> | | | | |
| Jose Pizano Total | | | 3 2 3 2 | | | | | | 41 | 35 | 51 | 4 | <u> </u> | | | | |
| Opponents | | | o 2 3 1 | | | | | | | | | | | | | | |
| Opponents | | , | J | 2 | 3 0 | | | | | | | | | | | | |
| Punting | | | | | yds avo | | blk | | no. | yds 4500 | avg | lg bll | <u><</u> | | | | |
| Grant Burkett | | | | | 282 40.3 | | | | 104 | 4590 | 44.1 | o (| J | | | | |
| Total | | | | | 282 40.3 | | | | | | | | | | | | |
| Opponents | | | | 8 | 353 44.1 | 55 | 0 | | | | | | | | | | |
| Kickoffs | | no. | yds av | g tb | | | | | no. | yds | avg | tb ok | <u>)</u> | | | | |
| Jose Pizano | | | 673 56. | | 0 | | | | 126 | 7253 | 57.6 | 7 2 | <u>/</u> | | | | |
| Total | | | 673 56. | | 0 | | | | | | | | | | | | |
| Opponents | | 8 | 396 49. | 5 0 | 0 | | | | | | | | | | | | |

MISSOURI'STATE'GAME'NOTES

Player Season-Career Stats

Opponents

Total

SEASON

| ensive Leaders | gp | ua | | | | | int p | bu | fr | ff | blk | | gp | ua | а | total | tfl | sack | | bu | fr | | olk_ |
|----------------|-------------------------------------------------------------------------------------------------------------------------------------------------------------------------------------------------------------------------------------------------------------------------------------------------------------------------------------------------------------------------------------------------------------------------------------------------------------------------------------------------------------------------------------------------------------------------------------------------------------------------------------------------------------------------------------------------------------------------------------------------------------------------------------------------------------------------------------------------------------------------------------------------------------------------------------------------------------------------------------------------------------------------------------------------------------------------------------------------------------------------------------------------------------------------------------------------------------------------------------------------------------------------------------------------------------------------------------------------------------------------------------------------------------------------------------------------------------------------------------------------------------------------------------------------------------------------------------------------------------------------------------------------------------------------------------------------------------------------------------------------------------------------------------------------------------------------------------------------------------------------------------------------------------------------------------------------------------------------------------------------------------------------------------------------------------------------------------------------------------------------------|--------------------------------------------------------------------------------------------------------------------------------------------------------------------------------------------------------------------------------------------------------------------------------------------------------------------------------------------------------------------------------------------------------------------------------------------------------------------------------------------------------------------------------------------------------------------------------------------------------------------------------------------------------------------------------------------------------------------------------------------------------------------------------------------------------------------------------------------------------------------------------------------------------------------------------------------------------------------------------------------------------------------------------------------------------------------------------------------------------------------------------------------------------------------------------------------------------------------------------------------------------------------------------------------------------------------------------------------------------------------------------------------------------------------------------------------------------------------------------------------------------------------------------------------------------------------------------------------------------------------------------------------------------------------------------------------------------------------------------------------------------------------------------------------------------------------------------------------------------------------------------------------------------------------------------------------------------------------------------------------------------------------------------------------------------------------------------------------------------------------------------|--------------------------------------------------------------------------------------------------------------------------------------------------------------------------------------------------------------------------------------------------------------------------------------------------------------------------------------------------------------------------------------------------------------------------------------------------------------------------------------------------------------------------------------------------------------------------------------------------------------------------------------------------------------------------------------------------------------------------------------------------------------------------------------------------------------------------------------------------------------------------------------------------------------------------------------------------------------------------------------------------------------------------------------------------------------------------------------------------------------------------------------------------------------------------------------------------------------------------------------------------------------------------------------------------------------------------------------------------------------------------------------------------------------------------------------------------------------------------------------------------------------------------------------------------------------------------------------------------------------------------------------------------------------------------------------------------------------------------------------------------------------------------------------------------------------------------------------------------------------------------------------------------------------------------------------------------------------------------------------------------------------------------------------------------------------------------------------------------------------------------------|----------|----------|----------|----------|----------|----------|----------|----------|----------|----------|----------|----------|----------|----------|----------|----------|----------|----------|----------------------------------------------------------|-------------------------------------------------------------------------------------------------------------------------------------------------------------------------------------------------------------------------------------------------------------------------------------------------------------------------------------------------------------------------------------------------------------------------------------------------------------------------------------------------------------------------------------------------------------------------------|
| | | - | 9 | | | 0.5 | | 1 | | | | | | | | | | | 2 | 1 | | - | |
| | | 11 | 1 | | | | | 1 | | | | | | | | | | | 7 | | 1 | 2 | |
| | 2 | 7 | | | | | | | | | | | | | | | | 3.0 | 1 | 3 | 1 | 1 | |
| | 2 | | | | | | | 1 | | | | | | | | | | | | 1 | | | |
| | 2 | | - | - | | 1.0 | 1 | 1 | | | | | | | | - | | | 1 | 1 | | | |
| | 2 | | 4 | | | | | | | 1 | | | | | | | | | 2 | 10 | 1 | 2 | |
| | 2 | 8 | | - | | 1.0 | | | | | | | | | | | | 6.5 | | | | 1 | |
| | 2 | 4 | 4 | 8 | | | | 1 | | | | | | 21 | | | | | | 1 | | 1 | 1 |
| | 2 | 4 | | 7 | | | | | | | | | _ | 4 | - | - | | | | | | | |
| | 2 | | 5 | 7 | | | 1 | | | | | | | | | | | | 1 | | | | |
| | 2 | 2 | - | - | | 2.0 | | | | | | | | 19 | | | | | | | | | |
| | 2 | 1 | 5 | 6 | | | | | | | | | 10 | 7 | | | | | | | | | 1 |
| | 2 | 1 | 4 | 5 | | | | | | | | | 2 | 1 | | | | | | | | | |
| | 2 | 2 | 3 | | | 1.0 | | | | | | | | 15 | | | | 4.5 | | | 1 | | |
| | 2 | 1 | 2 | | | | | | | | | | | 5 | | | | | | 1 | | | |
| n Brooks | 2 | 1 | 2 | - | | | | | | | | | _ | 1 | | | | | | | | | |
| ondre Joe | 1 | 1 | 2 | 3 | | | | | | | | | 12 | 31 | 5 | | | | 3 | 5 | | | |
| emiah Johnsn | 2 | 1 | 1 | 2 | | | | | | | | | 4 | 1 | 1 | | | | | | | | |
| | 2 | 1 | 1 | 2 | | | | | | | | | 11 | 6 | 2 | | 0.0 | | | | | 2 | |
| O'Neal | 2 | 1 | 1 | 2 | 0.0 | | | | | | | | 2 | 1 | 1 | 2 | 0.0 | | | | | | |
| lan Hoskins | 2 | | 1 | 1 | 0.0 | | | | | | | | 3 | | 1 | 1 | | | | | | | |
| len Sharpe | 2 | | 1 | 1 | | | | | | | | | | | 1 | 1 | | | | | | | |
| en Bolz | 2 | | 1 | 1 | | | | | | | | | 23 | | 3 | 3 | | | | | | | |
| | 3 | 1 | | 1 | | | | | | | | | 3 | 1 | | 1 | | | | | | | |
| | 2 | 1 | | 1 | | | | | | | | | 13 | 6 | 3 | 9 | | 1.0 | | | | | |
| nor Lair | 2 | | 1 | 1 | | | | | | | | | | | 1 | 1 | 0.0 | | | | | | |
| on Wallace | 2 | | 1 | 1 | 0.5 | | | | | | | | 20 | 4 | 10 | 14 | 2.5 | 0.5 | | | | | |
| | in Ellis Intrae Braswell In Manuleleua In Harris In Love In Brown In Williams In Love In Brooks In Hoskins Item Hoskins Item Sharpe In Bolz In Hoskins In Hoskins In Hoskins Item Sharpe In Bolz In Hoskins In | in Ellis 2 Intrae Braswell 2 In Manuleleua 2 In Harris 2 In Goree 2 In Harris 2 In Hove 2 In Hoskins 2 In Harris 2 | in Ellis 2 4 Intrae Braswell 2 11 In Manuleleua 2 7 Ieb Blake 2 8 In Thomas 2 6 Iq McDonald 2 4 In Goree 2 8 In Harris 2 4 In Chambers 2 2 In Ahumibe 2 1 In Williams 2 2 In Alumibe 2 1 In Williams 2 2 In Brown 2 1 In Williams 2 2 In Love 2 1 In Brooks 2 1 In Harris 2 1 In Hoskins 2 1 In Hos | in Ellis 2 4 9 13 2.5 0.5 1 444 79 100 179 30.0 18.5 2 1 | in Ellis 2 4 9 13 2.5 0.5 1 44 79 100 179 30.0 18.5 2 1 5 trae Braswell 2 11 1 12 0.0 1 21 79 18 97 2.5 1.0 7 18 1 2 in Manuleleua 2 7 5 12 1.0 1 22 54 61 115 10.0 3.0 1 3 1 1 is Blake 2 8 2 10 0.0 1 22 8 2 10 0.0 1 1 2 8 2 10 0.0 1 1 2 in Thomas 2 6 3 9 2.0 1.0 1 1 2 6 3 9 2.0 1.0 1 1 2 in Goree 2 8 8 8 2.0 1.0 1 1 20 84 29 113 13.5 1.0 2 10 1 2 in Goree 2 8 8 8 2.0 1.0 1 24 21 13 34 10.0 6.5 1 1 20 in Harris 2 4 4 8 0.0 1 1 27 21 18 39 2.0 1 1 1 2 in Harris 2 4 3 7 0.0 1 2 1 1 2 in Harris 2 4 6 2.5 2.0 1 2 3 7 0.0 1 1 1 1 1 1 1 1 1 1 1 1 1 1 1 1 1 1 |

. 2

2

8

15

16

9

66 138

64 127

63

CAREER

Individual Career Highs

| #94 - IKENNA AHUMIBE - DL | #10 - TYRIN BROOKS - LB | #4 - ANDREW CUNNUNGHAM - RB |
|-----------------------------------------------|----------------------------------------------------------|-----------------------------------------------------------|
| Total Tackles5, vs. South Dakota, 9 | 25/21 Total Tackles | Total Carries1, at Central Arkansas, 9/1/22 |
| Solo Tackles | mes, Solo Tackles | Rushing Yards2, at Central Arkansas, 9/1/22 |
| last vs. Indiana State, 10 | 16/21 | |
| Tackles for Loss1.0, vs. Southern Illinois, 3 | | #43 - CALEB DIETLIN - DL |
| Sacks | 27/21 Total Tackles | Total Tackles |
| Interceptions | | Solo Tackles |
| interceptions | Tackles for Loss | Ollo Tadrico |
| #7 - CHUKWUMA "WES" ANUSIEM - DB | last vs. FIU, 9/25/21# | #23 - LUCAS EATMAN - LB |
| | | |
| Total Tackles | 7/20# Sacks 1.0, vs. New Mexico St., 10/12/19# | Total Tackles4, vs. North Dakota St., 3/6/21 |
| Solo Tackles4, at Abilene Christian, 10 | 2/21#1.0, vs. FIU, 9/25/21# | Solo Tackles3, vs. North Dakota St., 3/6/21 |
| Tackles for Loss | 0 Interceptions0 | Tackles for Loss0 |
| Sacks | | Sacks0 |
| Interceptions | 0 # at Central Michigan | Interceptions1, vs. Southern Illinois, 3/27/21 |
| Passes Defended3, vs. Sam Houston, 9/2 | 5/21# | Fumble Recoveries1, vs. Southern Illinois, 3/27/21 |
| # at Central Arkansas | #49 - CARSON BUDDEMEYER - TE | |
| | Receptions | #15 - KEVIN ELLIS - DE |
| #0 - KAUNOR ASHLEY - DB | | Total Tackles10, vs. South Dakota, 9/25/21 |
| Total Tackles | 12/20 Receiving Yards4, vs. South Dakota, 9/25/21 | Solo Tackles |
| | | |
| Solo Tackles | mes, Receiving Touchdowns | |
| last vs. Central Arkansas, 10 | 17/20 Long Reception4, vs. South Dakota, 9/25/21 | Tackles for Loss3.0, vs. South Dakota, 9/25/21 |
| Tackles for Loss1.0, at Central Arkansas, 9 | | 3.0, at Dixie State, 11/20/21 |
| Sacks | | Sacks |
| Interceptions | | Interceptions |
| Passes Defended1, vs. Central Arkansas, 10 | 17/20 #31 - GRANT BURKETT - P | last at Western III., 2/27/21 |
| | | Long Interception Return30, at Western Illinois, 2/27/21 |
| i, at Dixio otato, 11 | Punt Average53.5, vs. Central Arkansas, 9/11/21 (4 att.) | Passes Defended |
| #73 - LANDON BEBEE - OL | Long Punt | last vs. UT Martin, 9/8/22 |
| Total Tackles | Luig Fuit | 1ast vs. O1 Wartin, 3/0/22 |
| Total Tackles | | #44 DEVIN CODES DI |
| ### ### ### ### ### #### ############# | Total Tackles1, at Oklahoma, 9/12/20 | #14 - DEVIN GOREE - DL |
| #25 - CALEB BLAKE - DB | | Total Tackles6, at Central Arkansas, 9/1/22 |
| Total Tackles6, at Central Arkansas, | /1/22 #26 - TAHJ CHAMBERS - LB | Solo Tackles6, at Central Arkansas, 9/1/22 |
| Solo Tackles5, vs. UT Martin, | /8/22 Total Tackles | Tackles for Loss2.0, at Southern Illinois, 11/6/21 |
| Tackles for Loss1.0, at Central Arkansas, | /1/22 Solo Tackles | 2.0, at Central Arkansas, 9/1/22 |
| Sacks1.0, at Central Arkansas, | /1/22 | Sacks2.0, at Southern Illinois, 11/6/21 |
| Interceptions | 0 Tackles for Loss | Interceptions0 |
| Passes Defended | 3/21# Sacks | into rooptions |
| 1, at Central Arkansas, | | #12 - P.J. HALL - S |
| # at Florida State | /1/22 III.ei ceptions | Total Tackles |
| # at Florida State | #00 DONOVAN CLARK DD | Octo Tackles |
| ### AADTH DAIT 1.0 | #20 - DONOVAN CLARK- DB | Solo Tackles |
| #45 - CADEN BOLZ - LS | Total Tackles2, at Illinois State, 10/2/21 | last at Southern Illinois, 11/6/21 |
| Total Tackles2, at Central Arkansas, 9 | | Tackles for Loss0 |
| Solo Tackles | 0 Tackles for Loss0 | Sacks0 |
| | Sacks0 | Interceptions |
| #15 - JAHOD BOOKER - WR | Interceptions0 | Long Interception Return 25, vs. Indiana State, 10/16/21 |
| Receptions7, vs. Jackson State, 10/ | | Passes Defended |
| Receiving Yards106, vs. Jackson State, 10/ | | #1 - AARON HARRIS - S |
| Receiving Touchdowns | | |
| | imes #12 - JACOB CLARK - QB | Total Tackles |
| last vs. MVSU, 4/ | | Solo Tackles |
| Long Reception | 2/19# Attempts | Tackles for Loss1.5, at Northern Arizona, 10/5/19# |
| Long Punt Return2, vs. Jackson State, 10/ | 2/19# Passing Yards39, vs. Maryland, 10/26/19# | Sacks1.0, at Northern Arizona, 10/5/19# |
| # at Alabama State | Touchdown Passes0 | Interceptions |
| | Long Pass39, vs. Maryland, 10/26/19# | Long Interception Return 33, at Houston Baptist, 9/11/21# |
| #4 - MONTRAE BRASWELL - DB | Interceptions0 | Passes Defended3, at Houston Baptist, 9/11/21# |
| Total Tackles | | # at Northern Colorado |
| Solo Tackles | | " at Northorn Colorado |
| Tackles for Loss1.0, at Illinois State, 1 | 10/01 #87 GADY CLINITON TE | #36 TODDAN HOSKING TD |
| TAUNIES IUI LUSS | /2/21 #87 - GARY CLINTON - TE | #36 - JORDAN HOSKINS - LB |
| 1.0, vs. North Dakota, 10 | 80/21 Receptions | Total Tackles |
| Cooks 4.0 - (1011-1-1-01-1-4 | /2/211, vs. Indiana State, 10/16/21 | Solo Tackles0 |
| Sacks1.0, at Illinois State, 1 | | Tackles for Loss0 |
| Interceptions | mes, Receiving Yards21, vs. Indiana State, 10/16/21 | |
| Sacks | 13/21 Receiving Touchdowns0 | |
| Interceptions | 13/21 Receiving Touchdowns0 | |
| Interceptions | 3/21 Receiving Touchdowns | Sacks0 |

| #17 - ISAIAH ISAAC - WR | #5 - KEVON LATULAS - WR | #6 - KYRIQ McDONALD - DB |
|------------------------------------------------------|--------------------------------------------------------|-----------------------------------------------------|
| Receptions | Total Carries15, at Illinois State, 10/2/21 | Total Tackles |
| Receiving Yards | Rushing Yards162, at Dixie State, 11/20/21 | Solo Tackles |
| Receiving Touchdowns | Rushing Touchdowns | Tackles for Loss |
| Long Reception | Long Rush87, at Southern Illinois, 11/6/21 | Sacks |
| | | 3dCNS1.U, VS. 30UUIEITI IIIII10IS, 3/27/21 |
| # at Wake Forest | Receptions6, at Central Arkansas, 9/26/20 | Interceptions |
| | Receiving Yards83, at Central Arkansas, 9/26/20 | 1, vs. North Dakota, 10/30/21 |
| #22 - LEMONDRE JOE - DB | Receiving Touchdowns | Passes Defended |
| Total Tackles | last vs. UT Martin, 11/27/21 | last vs. North Dakota, 10/30/21 |
| last vs. UT Martin, 11/27/21 | Long Reception69, at Illinois State, 10/2/21 | Fumble Recoveries1, at Western Illinois, 2/27/21 |
| Solo Tackles | Long Punt Return16, at Central Arkansas, 9/26/20 | Long Fumble Return17, at Western Illinois, 2/27/21 |
| | Long Kickoff Return 19, vs. Central Arkansas, 10/17/20 | Punt Returns5, at Western Illinois, 2/27/21 |
| Tackles for Loss | All-Purpose Yards187, at Central Arkansas, 9/26/20 | Long Punt Return17, vs. Youngstown State, 4/10/21 |
| 1dCNIeS 101 L0551.0, VS. UT Wattill, 11/21/21 | All-Pulpose falus | Long Funt Return |
| Sacks0 | Total Tackles | Kickoff Returns |
| Interceptions | Solo Tackles1, at Dixie State, 11/20/21 | Long Kickoff Return19, vs. North Dakota St., 3/6/21 |
| last at Dixie State, 11/20/21 | Blocked Punts1, at Central Arkansas, 9/26/20 | |
| Long Interception Return38, at Dixie State, 11/20/21 | | #11 - JAMAL MCMURRIN - DB |
| Passes Defended | #23 - TYWUAN LEE - RB | Total Tackles 1, at USC, 10/6/20# |
| 2, vs. UT Martin, 11/27/21 | Total Carries | Solo Tackles |
| | Rushing Yards30, at Dixie State, 11/20/21 | Tackles for Loss |
| #00 IEDEMIAU IOUNOON DD | Lars Duck | Cooks |
| #22 - JEREMIAH JOHNSON - RB | Long Rush | Sacks0 |
| Total Carries2, at Illinois State, 10/2/21 | 12, at Dixie State, 11/20/21 | Interceptions0 |
| Rushing Yards0 | Receptions | Passes Defended0 |
| Rushing Touchdowns | Receiving Yards4, vs. North Dakota, 10/30/21 | # at Washington State |
| Long Rush2, at Illinois State, 10/2/21 | Long Reception4, vs. North Dakota, 10/30/21 | - J |
| Total Tackles | Long Roooption | #7 NAVEON MITCHELL – WR |
| Iodi Idunies | #00 ALLENI OVE DI | |
| last vs. UT Martin, 9/8/22 | #99 ALLEN LOVE – DL | Receptions |
| Solo Tackles | Total Tackles | Receiving Yards105, at New Mexico, 9/21/19# |
| 1, vs. UT Martin, 9/8/22 | Solo Tackles | Receiving Touchdowns |
| | Tackles for Loss0 | last at Dixie State, 11/20/21 |
| #1 - JORDAN JONES - WR | Sacks0 | Long Reception55, vs. Northern Iowa, 11/13/21 |
| Receptions | Interceptions0 | Total Carries6, at Washington State, 8/31/19# |
| Receiving Yards132, vs. Eastern Illinois, 9/1/18# | Passes Defended | Rushing Yards22, at Washington State, 8/31/19# |
| | | |
| Receiving Touchdowns | # at Louisville | Rushing Touchdowns0 |
| last vs. SMU, 11/20/21^ | | Long Rush21, vs. Indiana State, 10/16/21 |
| Long Reception | #31 - CELDON MANNING - RB | Punt Returns4, vs. UT Martin, 11/27/21 |
| Total Carries | Total Carries22, vs. Youngstown State, 4/10/21 | Long Punt Return15, vs. UT Martin, 11/27/21 |
| Rushing Yards 50, vs. Texas A&M, 9/23/17# | Rushing Yards99, vs. Youngstown State, 4/10/21 | Total Tackles |
| Total Tackles | Rushing Touchdowns3, vs. Southern Illinois, 3/27/21 | Solo Tackles 2, at New Mexico, 9/21/19# |
| Solo Tackles | Long Rush23, vs. Southern Illinois, 3/27/21 | # at New Mexico State |
| | December 2/07/04 | # at ivew inexico state |
| # at Arkansas, ^ at Cincinnati | Receptions | #44 CTETOON HOODE TE |
| | Receiving Yards117, vs. Southern Illinois, 3/27/21 | #14 - STETSON MOORE - TE |
| #84 - D'VONTAE KEY - WR | Receiving Touchdowns1, vs. Southern Illinois, 3/27/21 | Receptions |
| Receptions | 1, vs. UT Martin, 9/8/22 | Receiving Yards28, vs. Campbell, 9/4/21^ |
| | Long Reception75, vs. Southern Illinois, 3/27/21 | Receiving Touchdowns 1,vs. Alabama A&M, 11/17/18# |
| Receiving Yards17, at Youngstown State, 10/9/21 | All-Purpose Yards182, vs. Southern Illinois, 3/27/21 | 1, at Alabama State, 11/22/18# |
| Receiving Touchdowns | Total Tackles | Long Reception |
| Long Reception | TOTAL TAUNIES | Kickoff Returns |
| | #E FEDDIN MANUELEUA LD | I and Visitoff Deturn 40 or Alabama AGM, 1/1/1/18# |
| Total Carries | #5 - FERRIN MANULELEUA - LB | Long Kickoff Return |
| 1, at Dixie State, 11/20/21 | Total Tackles12, vs. Central Arkansas, 10/17/20 | # at MVSU, ^ at Liberty |
| Rushing Yards17, at Dixie State, 11/20/21 | Solo Tackles6, at Illinois State, 10/2/21 | |
| Kickoff Returns | Tackles for Loss2.0, vs. Central Arkansas, 10/17/20 | #29 - J.J. O'NEAL - S |
| | Sacks | Total Tackles |
| Long Kickoff Return | Interceptions | Solo Tackles |
| Long Monon Netum | | Tackles for Loss |
| #40 OONNOD LAID 15 | Long Interception Return12, vs. South Dakota, 9/25/21 | |
| #40 - CONNOR LAIR - LB | Passes Defended | Sacks0 |
| Total Tackles1, vs. UT Martin, 9/8/22 | last vs. South Dakota, 9/25/21 | 1 |
| Solo Tackles0 | Fumble Recoveries1, vs. South Dakota, 9/25/21 | #18 - TERIQUE OWENS - WR |
| Tackles for Loss0 | | Receptions3, vs. Northern Iowa, 11/13/21 |
| Sacks0 | #85 - LANCE MASON - TE | Receiving Yards39, vs. Northern Iowa, 11/13/21 |
| | Receptions1, at Central Arkansas, 9/1/22 | Receiving Touchdowns |
| | Popoliting Vordo 2 of Control Arkonoco 0/4/00 | Long Popontian 25 vs. Northern Javes 41/12/24 |
| | Receiving Yards3, at Central Arkansas, 9/1/22 | Long Reception25, vs. Northern Iowa, 11/13/21 |
| | Receiving Touchdowns0 | |
| | Long Reception3, at Central Arkansas, 9/1/22 | #33 - ANTHONY PAYNE - DL |
| | | Total Tackles 5, at Youngstown State, 10/9/21 |
| | | Solo Tackles3, at Dixie State, 11/20/21 |
| | | Tackles for Loss2.0, at Central Arkansas, 9/1/22 |
| | | Sacks |
| | | |
| | I | Interceptions0 |

| #38 - JOSE PIZANO - K Extra Points | 7/7, at Dixie State, 11/20/21 |
|------------------------------------------------------------------------------------|--------------------------------------------------------------------------------------------------------------------------------------------------------------------------------------------------------------------------------------------------------------------------------------------------------------------------------------------------------------------------------------------------------------------------------------------------------------------------------------------------------------------------------------------------------------------------------------------------------------------------------------------------------------------------------------------------------------------------------------------------------------------------------------------------------------------------------------------------------------------------------------------------------------------------------------------------------------------------------------------------------------------------------------------------------------------------------------------------------------------------------------------------------------------------------------------------------------------------------------------------------------------------------------------------------------------------------------------------------------------------------------------------------------------------------------------------------------------------------------------------------------------------------------------------------------------------------------------------------------------------------------------------------------------------------------------------------------|
| | |
| ı ıdıu Ouais | last vs. Indiana State, 10/16/21 |
| | 3/4, at Oklahoma State, 9/4/21 |
| i ieiu Guai Alleiiipis Long Eiold Cool | 5/4, at Oklahoma State, 9/4/2151, at Southern Illinois, 11/6/21 |
| Lully Field Godi | 8, vs. Central Arkansas, 9/11/21 |
| NICKUIIS | 6, vs. Central Arkansas, 9/11/21 8, vs. Indiana State, 10/16/21 |
| | |
| | |
| | |
| #0 - JMARIYAE ROBINSO | , |
| Receptions | 1, vs. UT Martin, 9/8/22 |
| Receiving Yards | 7, vs. UT Martin, 9/8/22 |
| Receiving Touchdowns | 0 |
| Long Reception | 7, vs. UT Martin, 9/8/22 |
| #19 TYRONE SCOTT – W | |
| Receptions | 10, vs. North Dakota, 10/30/21 |
| Receiving Yards | |
| Receiving Touchdowns | |
| Long Reception | 60, at Dixie State, 11/20/21 |
| Total Carries | 1, vs. Northern Illinois, 11/2/19# |
| | 1, vs. South Dakota, 9/25/21 |
| Rushing Yards | 15, vs. Northern Illinois, 11/2/19# |
| Long Rush | 15, vs. Northern Illinois, 11/2/19# |
| Total Tackles | |
| | 2, at Wisconsin, 9/7/19# |
| # at Central Michigan | |
| #6 - RAYLEN SHARPE - \ | |
| | |
| TOTAL TACKIES | 1, vs. UT Martin, 9/8/22 |
| | |
| #3 JASON SHELLEY – Q | В |
| #3 JASON SHELLEY – Q Completions | B 29, vs. North Dakota, 10/30/21 |
| #3 JASON SHELLEY – Q Completions Attempts | B 29, vs. North Dakota, 10/30/21 48, at Youngstown State, 10/9/21 |
| #3 JASON SHELLEY – Q Completions Attempts Passing Yards | B 29, vs. North Dakota, 10/30/21 48, at Youngstown State, 10/9/21 372, at Youngstown State, 10/9/21 |
| #3 JASON SHELLEY - Q Completions | B 29, vs. North Dakota, 10/30/21 48, at Youngstown State, 10/9/21 372, at Youngstown State, 10/9/215, vs. UT Martin, 9/8/22 |
| #3 JASON SHELLEY - Q Completions Attempts Passing Yards Touchdown Passes Long Pass | B 29, vs. North Dakota, 10/30/21 48, at Youngstown State, 10/9/21 372, at Youngstown State, 10/9/21 5, vs. UT Martin, 9/8/22 69, at Illinois State, 10/2/21 |
| #3 JASON SHELLEY - Q Completions | B 29, vs. North Dakota, 10/30/21 48, at Youngstown State, 10/9/21 372, at Youngstown State, 10/9/21 5, vs. UT Martin, 9/8/22 69, at Illinois State, 10/2/21 3, vs. Washington, 11/30/18# |
| #3 JASON SHELLEY - Q Completions | B 29, vs. North Dakota, 10/30/21 48, at Youngstown State, 10/9/21 372, at Youngstown State, 10/9/21 5, vs. UT Martin, 9/8/22 69, at Illinois State, 10/2/21 |
| #3 JASON SHELLEY - Q Completions | B 29, vs. North Dakota, 10/30/21 48, at Youngstown State, 10/9/21 372, at Youngstown State, 10/9/21 5, vs. UT Martin, 9/8/22 69, at Illinois State, 10/2/21 3, vs. Washington, 11/30/18# 3, vs. UT Martin, 11/27/21 22, at Southern Illinois, 11/6/21 |
| #3 JASON SHELLEY - Q Completions | B 29, vs. North Dakota, 10/30/21 48, at Youngstown State, 10/9/21 372, at Youngstown State, 10/9/21 5, vs. UT Martin, 9/8/22 69, at Illinois State, 10/2/21 3, vs. Washington, 11/30/18# 3, vs. UT Martin, 11/27/21 22, at Southern Illinois, 11/6/21 93, vs. UT Martin, 11/27/21 |
| #3 JASON SHELLEY - Q Completions | B 29, vs. North Dakota, 10/30/21 48, at Youngstown State, 10/9/21 372, at Youngstown State, 10/9/21 5, vs. UT Martin, 9/8/22 69, at Illinois State, 10/2/21 3, vs. UT Martin, 11/27/21 22, at Southern Illinois, 11/6/21 93, vs. UT Martin, 11/27/21 2. done 4 times. |
| #3 JASON SHELLEY - Q Completions | B 29, vs. North Dakota, 10/30/21 48, at Youngstown State, 10/9/21 372, at Youngstown State, 10/9/21 5, vs. UT Martin, 9/8/22 69, at Illinois State, 10/2/21 3, vs. Washington, 11/30/18# 3, vs. UT Martin, 11/27/21 22, at Southern Illinois, 11/6/21 93, vs. UT Martin, 11/27/21 2, done 4 times, last vs. Northern Iowa, 11/13/21 |
| #3 JASON SHELLEY - Q Completions | B 29, vs. North Dakota, 10/30/21 48, at Youngstown State, 10/9/21 372, at Youngstown State, 10/9/21 5, vs. UT Martin, 9/8/22 69, at Illinois State, 10/2/21 3, vs. Washington, 11/30/18# 3, vs. UT Martin, 11/27/21 22, at Southern Illinois, 11/6/21 93, vs. UT Martin, 11/27/21 2, done 4 times, last vs. Northern Iowa, 11/13/21 54, vs. UT Martin, 11/27/21 |
| #3 JASON SHELLEY - Q Completions | B 29, vs. North Dakota, 10/30/21 48, at Youngstown State, 10/9/21 372, at Youngstown State, 10/9/21 5, vs. UT Martin, 9/8/22 69, at Illinois State, 10/2/21 3, vs. Washington, 11/30/18# 3, vs. UT Martin, 11/27/21 22, at Southern Illinois, 11/6/21 93, vs. UT Martin, 11/27/21 2, done 4 times, last vs. Northern Iowa, 11/13/21 54, vs. UT Martin, 11/27/21 1, vs. Texas, 12/31/19# |
| #3 JASON SHELLEY - Q Completions | B 29, vs. North Dakota, 10/30/21 48, at Youngstown State, 10/9/21 372, at Youngstown State, 10/9/21 5, vs. UT Martin, 9/8/22 69, at Illinois State, 10/2/21 3, vs. Washington, 11/30/18# 3, vs. UT Martin, 11/27/21 22, at Southern Illinois, 11/6/21 93, vs. UT Martin, 11/27/21 2, done 4 times, last vs. Northern Iowa, 11/13/21 54, vs. UT Martin, 11/27/21 |
| #3 JASON SHELLEY - Q Completions | B 29, vs. North Dakota, 10/30/21 48, at Youngstown State, 10/9/21 372, at Youngstown State, 10/9/21 5, vs. UT Martin, 9/8/22 69, at Illinois State, 10/2/21 3, vs. Washington, 11/30/18# 3, vs. UT Martin, 11/27/21 22, at Southern Illinois, 11/6/21 93, vs. UT Martin, 11/27/21 2, done 4 times, last vs. Northern Iowa, 11/13/21 54, vs. UT Martin, 11/27/21 1, vs. Texas, 12/31/19# |
| #3 JASON SHELLEY - Q Completions | B 29, vs. North Dakota, 10/30/21 48, at Youngstown State, 10/9/21 372, at Youngstown State, 10/9/21 5, vs. UT Martin, 9/8/22 69, at Illinois State, 10/2/21 3, vs. Washington, 11/30/18# 3, vs. UT Martin, 11/27/21 22, at Southern Illinois, 11/6/21 93, vs. UT Martin, 11/27/21 2, done 4 times, last vs. Northern Iowa, 11/13/21 54, vs. UT Martin, 11/27/21 1, vs. Texas, 12/31/19# 1, at NDSU, 10/23/21 |
| #3 JASON SHELLEY - Q Completions | B 29, vs. North Dakota, 10/30/21 48, at Youngstown State, 10/9/21 372, at Youngstown State, 10/9/21 5, vs. UT Martin, 9/8/22 69, at Illinois State, 10/2/21 3, vs. Washington, 11/30/18# 3, vs. UT Martin, 11/27/21 22, at Southern Illinois, 11/6/21 93, vs. UT Martin, 11/27/21 2, done 4 times, last vs. Northern Iowa, 11/13/21 54, vs. UT Martin, 11/27/21 1, vs. Texas, 12/31/19# 1, at NDSU, 10/23/21 1, vs. North Dakota, 10/30/21 |
| #3 JASON SHELLEY - Q Completions | B 29, vs. North Dakota, 10/30/21 48, at Youngstown State, 10/9/21 372, at Youngstown State, 10/9/21 5, vs. UT Martin, 9/8/22 69, at Illinois State, 10/2/21 3, vs. Washington, 11/30/18# 3, vs. UT Martin, 11/27/21 22, at Southern Illinois, 11/6/21 93, vs. UT Martin, 11/27/21 2, done 4 times, last vs. Northern Iowa, 11/13/21 54, vs. UT Martin, 11/27/21 1, vs. Texas, 12/31/19# 1, at NDSU, 10/23/21 4, vs. North Dakota, 10/30/21 4, vs. North Dakota, 10/30/21 4, vs. North Dakota, 10/30/21 |
| #3 JASON SHELLEY - Q Completions | B 29, vs. North Dakota, 10/30/21 48, at Youngstown State, 10/9/21 372, at Youngstown State, 10/9/21 5, vs. UT Martin, 9/8/22 69, at Illinois State, 10/2/21 3, vs. Washington, 11/30/18# 3, vs. UT Martin, 11/27/21 22, at Southern Illinois, 11/6/21 93, vs. UT Martin, 11/27/21 2, done 4 times, last vs. Northern Iowa, 11/13/21 54, vs. UT Martin, 11/27/21 1, vs. Texas, 12/31/19# 1, at NDSU, 10/23/21 1, vs. North Dakota, 10/30/21 4, vs. North Dakota, 10/30/21 0 |
| #3 JASON SHELLEY - Q Completions | B 29, vs. North Dakota, 10/30/21 48, at Youngstown State, 10/9/21 5, vs. UT Martin, 9/8/22 69, at Illinois State, 10/2/21 3, vs. Washington, 11/30/18# 3, vs. UT Martin, 11/27/21 22, at Southern Illinois, 11/6/21 93, vs. UT Martin, 11/27/21 2, done 4 times, last vs. Northern Iowa, 11/13/21 54, vs. UT Martin, 11/27/21 1, vs. Texas, 12/31/19# 1, at NDSU, 10/23/21 4, vs. North Dakota, 10/30/21 4, vs. North Dakota, 10/30/21 0 0 |
| #3 JASON SHELLEY - Q Completions | B 29, vs. North Dakota, 10/30/21 48, at Youngstown State, 10/9/21 372, at Youngstown State, 10/9/21 5, vs. UT Martin, 9/8/22 69, at Illinois State, 10/2/21 3, vs. Washington, 11/30/18# 3, vs. UT Martin, 11/27/21 22, at Southern Illinois, 11/6/21 93, vs. UT Martin, 11/27/21 2, done 4 times, last vs. Northern Iowa, 11/13/21 54, vs. UT Martin, 11/27/21 1, vs. Texas, 12/31/19# 1, at NDSU, 10/23/21 1, vs. North Dakota, 10/30/21 4, vs. North Dakota, 10/30/21 0 0 |
| #3 JASON SHELLEY - Q Completions | B 29, vs. North Dakota, 10/30/21 48, at Youngstown State, 10/9/21 372, at Youngstown State, 10/9/21 5, vs. UT Martin, 9/8/22 69, at Illinois State, 10/2/21 3, vs. Washington, 11/30/18# 3, vs. UT Martin, 11/27/21 22, at Southern Illinois, 11/6/21 93, vs. UT Martin, 11/27/21 2, done 4 times, last vs. Northern Iowa, 11/13/21 54, vs. UT Martin, 11/27/21 1, vs. Texas, 12/31/19# 1, at NDSU, 10/23/21 4, vs. North Dakota, 10/30/21 0 0 |
| #3 JASON SHELLEY - Q Completions | B 29, vs. North Dakota, 10/30/21 48, at Youngstown State, 10/9/21 5, vs. UT Martin, 9/8/22 69, at Illinois State, 10/2/21 3, vs. Washington, 11/30/18# 3, vs. UT Martin, 11/27/21 22, at Southern Illinois, 11/6/21 93, vs. UT Martin, 11/27/21 2, done 4 times, last vs. Northern Iowa, 11/13/21 54, vs. UT Martin, 11/27/21 1, vs. Texas, 12/31/19# 1, at NDSU, 10/23/21 4, vs. North Dakota, 10/30/21 4, vs. North Dakota, 10/30/21 0 0 |
| #3 JASON SHELLEY - Q Completions | B 29, vs. North Dakota, 10/30/21 48, at Youngstown State, 10/9/21 5, vs. UT Martin, 9/8/22 69, at Illinois State, 10/2/21 3, vs. Washington, 11/30/18# 3, vs. UT Martin, 11/27/21 22, at Southern Illinois, 11/6/21 93, vs. UT Martin, 11/27/21 2, done 4 times, last vs. Northern Iowa, 11/13/21 54, vs. UT Martin, 11/27/21 1, vs. Texas, 12/31/19# 1, at NDSU, 10/23/21 4, vs. North Dakota, 10/30/21 0 0 0 0 0 0 0 0 0 0 0 0 0 0 0 0 0 0 0 0 0 0 0 0 0 0 0 0 0 0 0 0 0 0 |
| #3 JASON SHELLEY - Q Completions | B 29, vs. North Dakota, 10/30/21 48, at Youngstown State, 10/9/21 5, vs. UT Martin, 9/8/22 69, at Illinois State, 10/2/21 3, vs. Washington, 11/30/18# 3, vs. UT Martin, 11/27/21 22, at Southern Illinois, 11/6/21 93, vs. UT Martin, 11/27/21 2, done 4 times, last vs. Northern Iowa, 11/13/21 54, vs. UT Martin, 11/27/21 1, vs. Texas, 12/31/19# 1, at NDSU, 10/23/21 4, vs. North Dakota, 10/30/21 0 0 0 0 0 0 0 |
| #3 JASON SHELLEY - Q Completions | B 29, vs. North Dakota, 10/30/21 48, at Youngstown State, 10/9/21 5, vs. UT Martin, 9/8/22 69, at Illinois State, 10/2/21 3, vs. Washington, 11/30/18# 3, vs. UT Martin, 11/27/21 22, at Southern Illinois, 11/6/21 93, vs. UT Martin, 11/27/21 2, done 4 times, last vs. Northern Iowa, 11/13/21 54, vs. UT Martin, 11/27/21 1, vs. Texas, 12/31/19# 1, at NDSU, 10/23/21 4, vs. North Dakota, 10/30/21 0 0 0 0 0 0 0 0 0 1, at NDSU, 10/23/21 1, vs. UT Martin, 11/27/21 1, vs. UT Martin, 11/27/21 2, at Southern Illinois, 11/6/21 2, at Dixie State, 11/20/21 |
| #3 JASON SHELLEY - Q Completions | B 29, vs. North Dakota, 10/30/21 48, at Youngstown State, 10/9/21 5, vs. UT Martin, 9/8/22 69, at Illinois State, 10/2/21 3, vs. Washington, 11/30/18# 3, vs. UT Martin, 11/27/21 22, at Southern Illinois, 11/6/21 93, vs. UT Martin, 11/27/21 2, done 4 times, last vs. Northern Iowa, 11/13/21 54, vs. UT Martin, 11/27/21 1, vs. Texas, 12/31/19# 1, at NDSU, 10/23/21 4, vs. North Dakota, 10/30/21 0 0 0 0 0 0 0 0 0 1, at NDSU, 10/23/21 1, vs. UT Martin, 11/27/21 1, vs. UT Martin, 11/27/21 1, vs. UT Martin, 11/27/21 2, at Dixie State, 11/20/21 |
| #3 JASON SHELLEY - Q Completions | B 29, vs. North Dakota, 10/30/21 48, at Youngstown State, 10/9/21 5, vs. UT Martin, 9/8/22 69, at Illinois State, 10/2/21 3, vs. Washington, 11/30/18# 3, vs. UT Martin, 11/27/21 22, at Southern Illinois, 11/6/21 2, done 4 times, last vs. Northern Iowa, 11/13/21 54, vs. UT Martin, 11/27/21 1, vs. Texas, 12/31/19# 1, at NDSU, 10/23/21 4, vs. North Dakota, 10/30/21 0 0 0 0 0 0 0 0 0 0 0 0 1, at NDSU, 10/23/21 1, vs. UT Martin, 11/27/21 1, vs. UT Martin, 11/27/21 1, vs. UT Martin, 11/27/21 2, at Dixie State, 11/20/21 2, at Dixie State, 11/20/21 2, at Dixie State, 11/20/21 2.0, at Dixie State, 11/20/21 2.0, at Dixie State, 11/20/21 20, at Dixie State, 11/ |
| #3 JASON SHELLEY - Q Completions | B 29, vs. North Dakota, 10/30/21 48, at Youngstown State, 10/9/21 5, vs. UT Martin, 9/8/22 69, at Illinois State, 10/2/21 3, vs. Washington, 11/30/18# 3, vs. UT Martin, 11/27/21 22, at Southern Illinois, 11/6/21 2, done 4 times, last vs. Northern Iowa, 11/13/21 54, vs. UT Martin, 11/27/21 1, vs. Texas, 12/31/19# 1, at NDSU, 10/23/21 4, vs. North Dakota, 10/30/21 0 0 0 0 0 0 0 0 0 0 0 0 1, at NDSU, 10/23/21 1, vs. UT Martin, 11/27/21 1, vs. UT Martin, 11/27/21 1, at NDSU, 10/23/21 2, at Dixie State, 11/20/21 2, at Dixie State, 11 |
| #3 JASON SHELLEY - Q Completions | B 29, vs. North Dakota, 10/30/21 48, at Youngstown State, 10/9/21 5, vs. UT Martin, 9/8/22 69, at Illinois State, 10/2/21 3, vs. Washington, 11/30/18# 3, vs. UT Martin, 11/27/21 2, done 4 times, 45 ys. UT Martin, 11/27/21 2, done 4 times, 141 ys. UT Martin, 11/27/21 1, vs. Texas, 12/31/19# 1, at NDSU, 10/23/21 1, at NDSU, 10/23/21 4, vs. North Dakota, 10/30/21 1, at NDSU, 10/23/21 1, vs. UT Martin, 11/27/21 1, vs. UT Martin, 11/27/21 1, vs. North Dakota, 10/30/21 1, at NDSU, 10/23/21 1, vs. UT Martin, 11/27/21 1, vs. UT Martin, 11/27/21 1, vs. UT Martin, 11/27/21 2, at Southern Illinois, 11/6/21 2, at Dixie State, 11/20/21 1, o, at Dixie State, 11/20/21 1, o, at Dixie State, 11/20/21 0 |
| #3 JASON SHELLEY - Q Completions | B 29, vs. North Dakota, 10/30/21 48, at Youngstown State, 10/9/21 5, vs. UT Martin, 9/8/22 69, at Illinois State, 10/2/21 3, vs. Washington, 11/30/18# 3, vs. UT Martin, 11/27/21 22, at Southern Illinois, 11/6/21 2, done 4 times, last vs. Northern Iowa, 11/13/21 54, vs. UT Martin, 11/27/21 1, vs. Texas, 12/31/19# 1, at NDSU, 10/23/21 1, at NDSU, 10/23/21 4, vs. North Dakota, 10/30/21 4, vs. North Dakota, 10/30/21 1, at NDSU, 10/23/21 1, at NDSU, 10/23/21 1, vs. UT Martin, 11/27/21 2, at Dixie State, 11/20/21 2, at Dixie State, 11/20/21 2, at Dixie State, 11/20/21 1, vs. South Dakota, 9/25/21 1, vs. South Dakota, 9/25/21 |
| #3 JASON SHELLEY - Q Completions | B 29, vs. North Dakota, 10/30/21 48, at Youngstown State, 10/9/21 5, vs. UT Martin, 9/8/22 69, at Illinois State, 10/2/21 3, vs. Washington, 11/30/18# 3, vs. UT Martin, 11/27/21 2, done 4 times, 148 ys. UT Martin, 11/27/21 2, done 4 times, 148 ys. UT Martin, 11/27/21 1, vs. Texas, 12/31/19# 1, at NDSU, 10/23/21 1, at NDSU, 10/23/21 1, vs. North Dakota, 10/30/21 1, vs. North Dakota, 10/30/21 1, vs. UT Martin, 11/27/21 1, vs. North Dakota, 10/30/21 1, vs. North Dakota, 10/30/21 1, vs. UT Martin, 11/27/21 2, at Dixie State, 11/20/21 2, at Dixie State, 11/20/21 2, at Dixie State, 11/20/21 1, vs. South Dakota, 9/25/21 1, done 4 times, 1, done 4 times, |
| #3 JASON SHELLEY - Q Completions | B 29, vs. North Dakota, 10/30/21 48, at Youngstown State, 10/9/21 5, vs. UT Martin, 9/8/22 69, at Illinois State, 10/2/21 3, vs. Washington, 11/30/18# 3, vs. UT Martin, 11/27/21 22, at Southern Illinois, 11/6/21 2, done 4 times, last vs. Northern Iowa, 11/13/21 54, vs. UT Martin, 11/27/21 1, vs. Texas, 12/31/19# 1, at NDSU, 10/23/21 1, at NDSU, 10/23/21 4, vs. North Dakota, 10/30/21 4, vs. North Dakota, 10/30/21 1, at NDSU, 10/23/21 1, at NDSU, 10/23/21 1, vs. UT Martin, 11/27/21 2, at Dixie State, 11/20/21 2, at Dixie State, 11/20/21 2, at Dixie State, 11/20/21 1, vs. South Dakota, 9/25/21 1, vs. South Dakota, 9/25/21 |

| #9 - DILLON THOMAS - | ·S | |
|------------------------|--------------------------------------|--------|
| Total Tackles | 12, at Toledo, 11/13/19 |)± |
| Solo Tackles | 9, at Toledo, 11/13/19 | 1 |
| 0010 1ackies | 9, vs. Eastern Michigan, 11/19/19 | π H |
| Tooklog for Logg | 9, vs. Eastern Michigan, 10/2/21 | 111 |
| Casha | 2.0, vs. Eastern Michigan, 10/2/21 | Ħ |
| Sacks | .2.0, vs. Eastern Michigan, 10/2/21 | Ħ |
| interceptions | 1, done 3 times | S |
| | last at Central Arkansas, 9/1/2 | '2 |
| Passes Defended | |)‡ |
| | 2, at Toledo, 11/13/19 |)‡ |
| # at Northern Illinois | | |
| #24 - TRAE THOMPSOI | N ID | |
| | |) 1 |
| Total Tackles | | 1 |
| ^ . T | | |
| | 1, at Dixie State, 11/20/2 | |
| | | |
| | | |
| Interceptions | | (|
| | | |
| Fumble Recoveries | | 1 |
| Total Carries | | 1 |
| Rushing Yards | 10, vs. Indiana State, 10/16/2 | 1 |
| Long Rush | | 1 |
| Kirkoff Returns | 1, at North Dakota State, 10/23/2 |) 1 |
| Nickon Neturns | 1, at Central Arkansas, 9/1/2 |) (|
| | . 13, at North Dakota State, 10/23/2 | |
| Long Nickon Return | . 13, at North Dakota State, 10/23/2 | : 1 |
| #91 - JA'VEO TOLIVER | - DL | |
| Total Tackles | 3, at Dixie State, 11/20/2 | 1 |
| Solo Tackles | 3, at Dixie State, 11/20/2 | 11 |
| Tackles for Loss | 1.0, at Dixie State, 11/20/2 | 11 |
| | 1.0, at Dixie State, 11/20/2 | |
| | | |
| intorooptiono | | • |
| #96 - ARMON WALLAC | E - DL | |
| Total Tackles | 3, vs. Central Arkansas, 10/17/2 | (|
| | 1, done 4 times | |
| | last vs. UT Martin, 11/27/2 | 1 |
| Tackles for Loss | 1.0, vs. UT Martin, 11/27/2 | 1 |
| | 0.5, at Southern Illinois, 11/6/2 | |
| Interceptions | | (|
| | | |
| #21 - STEVEN WARD - | | |
| lotal lackles | | !1 |
| | 2, vs. Indiana State, 10/16/2 | |
| | | |
| Sacks | | (|
| Interceptions | | (|
| | | |
| | | |
| Kickoff Returns | 1, at Dixie State, 11/20/2 | 1 |
| Long Kickoff Return | 57, at Dixie State, 11/20/2 |) 1 |
| Long Motor Notari | | . ' |
| #95 - JALEN WILLIAMS | s - DL | |
| Total Tackles | 5, at Oklahoma State, 9/4/2 | 1 |
| | 5, at Central Arkansas, 9/1/2 | 2 |
| Solo Tackles | 3, vs. Youngstown State, 4/10/2 | 11 |
| Tackles for Loss | 2.0, at Central Arkansas, 9/1/2 | יי |
| Sacks | 1.0, done 4 times | 2. |
| | last at Central Arkansas, 9/1/2 | |
| | | |
| | 1 va Vaunastavia Ctata 1/10/0 | |
| i ullible recoveries | 1, vs. Youngstown State, 4/10/2 | . |
| | | |
| | | |

| MISSOURI'S | TATE'GAME'NOTES |
|----------------------------------------|---------------------------------------------------------|
| #88 - HUNTER WOOD - 1 | |
| Receptions | 1, done 4 times,last vs. UT Martin, 9/8/22 |
| Receiving Yards | 10, at Central Arkansas, 9/1/22 |
| Receiving Touchdowns | |
| Punt Returns | 3, at Youngstown State, 10/9/21 |
| | 3, vs. Indiana State, 10/16/21 |
| | 6, at Youngstown State, 10/9/21 |
| | |
| | 1, at Dixie State, 11/20/21 |
| #9 - JACARDIA WRIGHT | · DD |
| ## ################################### | - KB 23, vs. UT Martin, 9/8/22 |
| Rushing Yards | 120, vs. UT Martin, 9/8/22 |
| | |
| | |
| Receiving Yards | 42, vs. UT Martin, 9/8/22 |
| | 1, vs. UT Martin, 9/8/22 |
| | 19, vs. UT Martin, 9/8/22 162, vs. UT Martin, 9/8/22 |
| # at Kansas State | |
| ### WANT VALUE ## 7 | |
| #30 - VON YOUNG - ILB | |
| | 3, vs. North Dakota St., 3/6/21 |
| Tackles for Loss | 1.0, vs. North Dakota St., 3/6/21 |
| | 1.0, vs. North Dakota, 10/30/21 |
| | 0 |
| Blocked Kicks | 1, at Illinois State, 10/2/21 |
| Long Kickoff Return | 23, vs. Youngstown State, 4/10/21 |

Game 1

(5) MISSOURI STATE 27, CENTRAL ARK. 14 Sept. 1. 2022 at Conway. Ark.

| Score by Quarters | 1 | 2 | 3 | 4 | Score |
|-------------------|-----|----|---|----|-------|
| Missouri State | . 0 | 17 | 3 | 7 | 27 |
| Central Arkansas | . 0 | 0 | 0 | 14 | 14 |

SCORING SUMMARY

- 2nd 05:58 MSU Jose Pizano 36 yd field goal, 13-61 6:28 01:05 MSU Jason Shelley 5 yd run (Jose Pizano kick), 8-62 3:05 00:03 MSU Hunter Wood 10 pass f Shelley (Pizano kick), 5-57 0:35
- 3rd 01:10 MSU Jose Pizano 37 yd field goal, 8-60 3:59
 4th 12:21 UCA Will McElvain 12 yd run (Hayden Ray kick), 12-78 3:44
 12:07 MSU Montrae Braswell 98 yd kickoff rat (Inse Pizano kick)
- 12:21 UCA WIII MCEIVAIN 12 yd fun (Hayden Ray Rick), 12-78 3:44

 12:07 MSU Montrae Braswell 98 yd kickoff ret. (Jose Pizano kick)

 09:35 UCA M.Butler 7 pass from McElvain (Ray kick), 2-13 0:29

| TEAM STATS FIRST DOWNS | MSU 16 | UCA 23 |
|----------------------------|---------------|-----------|
| RUSHES-YARDS (NET) | 32-90 | 41-168 |
| PASSING YDS (NET) | 266 | 173 |
| Passes Att-Comp-Int | 30-18-0 | 31-18-2 |
| TOTAL OFFENSE PLAYS-YARDS | 62-356 | 72-341 |
| Fumble Returns-Yards | 0-0 | 0-0 |
| Punt Returns-Yards | 2-1 | 1-4 |
| Kickoff Returns-Yards | 3-126 | 3-53 |
| Interception Returns-Yards | 2-2 | 0-0 |
| Punts (Number-Avg) | 5-37.6 | 6-43.5 |
| Fumbles-Lost | 2-2 | 0-0 |
| Penalties-Yards | 8-79 | 7-49 |
| Possession Time | 29:44 | 30:16 |
| Third-Down Conversions | 4 of 13 | 1 of 12 |
| Fourth-Down Conversions | 0 of 0 | 2 of 3 |
| Red-Zone Scores-Chances | 4-4 | 2-4 |
| Sacks By: Number-Yards | 7-40 | 4-24 |

INDIVIDUAL STATS

RUSHING: (MSU) Jason Shelley 13-51; Jacardia Wright 13-38; Celdon Manning 1-8; Kevon Latulas 1-4; Andrew Cunningham 1-2; Jahod Booker 1-(-9); TEAM 2(-4). (UCA) Darius Hale 18-99; Kylin James 8-84; Clifton McDowell 1-2; Christian Richmond 1-2; Will McElvain 13-(-19).

PASSING: (MSU) Jason Shelley 18-30-0-266. (UCA) Will McElvain 18-31-2-173.

RECEIVING: (MSU) Ty Scott 8-160; Jahod Booker 4-53; Kevon Latulas 2-28; Jordan Jones 2-12; Hunter Wood 1-10; Lance Mason 1-3. (UCA) Myles Butler 6-72; Jarrod Barnes 4-48; Kylin James 3-23; Christian Richmond 2-12; Darius Hale 2-7; Jared Long 1-11.

TOTAL TACKLES: (MSU) Ferrin Manuleleua 8; Montrae Braswell 6; Devin Goree 6; Caleb Blake 6; Kevin Ellis 6; Tahj Chambers 6; Von Young 5; Jalen Williams 5. (UCA) Tamauria Wilson 8; David Walker 6; Corley Hooper 5.

GAME INFO

Stadium: Estes Stadium || Attendance: 10,277 Kickoff: 7:02 p.m. || Total Elapsed Time: 3:19

Referee: Brad Carroll; Umpire: T.J. Cunningham; Linesman: Jeff Leyhue; Line judge: Shane Dewitt; Back judge: Keith Cooley; Field judge: Pat Pownall: Side judge: MarQuez Thomas.

Temperature: 88 || Wind: S5 || Weather: Sunny

BEAR NOTES

- Jason Shelley 13th straight 200-yard passing game;
 18-for-30 for 266 yards, TD, and 51 rushing yards on 13 att., TD.
- Interceptions by Tahj Chambers and Dillon Thomas.
- Ty Scott 8 receptions for 160 (20.0 ypc).
- Braswell 98-yard kickoff return in 4th quarter is 7th longest in school history and third of his career.
- Jose Pizano 2/3 FG, streak ends at 16 consecutive FG made -- second-longest in school history.
- Bears first opening-night road victory since 2014 (Northwestern State)
- MSU defense racks up 7.0 sacks (2.0 by Anthony Payne)
- Ferrin Manuleleua 8 total tackles (4 solo); Devin Goree and Montrae Braswell 6 solos apiece

Game 2

(5) MISSOURI STATE 35, (14) UT MARTIN 30 SEPT. 8. 2022 AT SPRINGFIELD. MO.

| Score by Quarters | 1 | 2 | 3 | 4 | Score |
|-------------------|---|----|----|----|-------|
| UT Martin | 7 | 7 | 10 | 6 | 30 |
| Missouri State | 7 | 14 | 0 | 14 | 35 |

SCORING SUMMARY

- 1st 10:40 UTM C.Dowell 24 pass from D.Winn (Larco kick), 8-73 2:53 09:05 MSU C.Manning 64 pass from Shelley (Pizano kick), 8-72 1:43
- 2nd 06:00 MSU T.Scott 10 pass from Shelley (Pizano kick), 12-94 6:52 02:45 UTM Zak Wallace 15 yd run (Larco,Tyler kick), 7-61 3:08 00:35 MSU J.Wright 19 pass from Shelley (Pizano kick), 5-41 1:59
- 3rd 09:48 UTM DJ.Nelson 5 pass from D.Winn (Larco kick), 9-79 5:05 01:16 UTM Tyler Larco 23 yd field goal, 12-69 6:27
- 4th 10:09 MSU Scott 7 pass from Shelley (Pizano kick), 12-63 6:01
 04:37 MSU Scott 22 pass from Shelley (Pizano kick), 6-63 2:49
 02:43 UTM E.Smoot 14 pass from D.Winn (pass failed), 5-74 1:49

| · · | | * |
|----------------------------|---------|---------|
| TEAM STATS | UTM | MSU |
| FIRST DOWNS | 23 | 23 |
| RUSHES-YARDS (NET) | 23-85 | 37-139 |
| PASSING YDS (NET) | 344 | 297 |
| Passes Att-Comp-Int | 41-29-0 | 24-19-0 |
| TOTAL OFFENSE PLAYS-YARDS | 64-429 | 61-436 |
| Fumble Returns-Yards | 0-0 | 0-0 |
| Punt Returns-Yards | 1-5 | 0-0 |
| Kickoff Returns-Yards | 4-105 | 3-74 |
| Interception Returns-Yards | 0-0 | 0-0 |
| Punts (Number-Avg) | 2-46.0 | 2-47.0 |
| Fumbles-Lost | 2-0 | 1-0 |
| Penalties-Yards | 9-75 | 7-85 |
| Possession Time | 28:37 | 31:23 |
| Third-Down Conversions | 3 of 10 | 6 of 11 |
| Fourth-Down Conversions | 3 of 3 | 2 of 3 |
| Red-Zone Scores-Chances | 4-4 | 4-5 |
| Sacks By: Number-Yards | 5-30 | 0-0 |

INDIVIDUAL STATS

RUSHING: (UTM) Zak Wallace 17-76; Dresser Winn 2-16; Sam Franklin 2-(-3); TEAM 2-(-4). (MSU) Jacardia Wright 23-120; Celdon Manning 6-36; TEAM 1-(-2); Jason Shelley 7-(-15).

PASSING: (UTM) Dresser Winn 29-41-0-344. (MSU) Jason Shelley 19-24-0-297.

RECEIVING: (UTM) Colton Dowell 10-159; Devonte Tanksley 5-59; D.J. Nelson 4-45; Elijah Smoot 3-29; Zak Wallace 3-17; George Qualls, Jr. 2-5; Randy Fields Jr. 1-17; Zoe Roberts 1-13. (MSU) Ty Scott 8-96; Jahod Booker 4-75; Jacardia Wright 3-42; Celdon Manning 2-71; Jmariyae Robinson 1-7; Hunter Wood 1-6.

TOTAL TACKLES: (UTM) Robert Hicks 13; John Ford 12; Shaun Lewis 6; Carson Evans 6; Deen Sims 6; Tyler Gore 5. (MSU) Kevin Ellis 7; Montrae Braswell 6; Dillon Thomas 6; Caleb Blake 5; Kyriq McDonald 4; Aaron Harris 4; Ferrin Manuleleua 4.

GAME INFO

Stadium: Robert W. Plaster Stadium, Springfield || Attendance: 9,872 Kickoff: 7:02 p.m. || Total Elapsed Time: 3:20

Referee: Berg, Jason; Umpire: Montgomery, Dan; Linesman: Hanson, Gordon; Line judge: Cardona, Ivan; Back judge: Nadzadi, Luke; Field judge: Bender, Amanda; Side judge: Banks, Samuel.

Temperature: 79 || Wind: E6 || Weather: Sunny

BEAR NOTES

- Jason Shelley career-high 5 touchdown passes on 19-of-24 for 297 yards with no interceptions.
- Jacardia Wright 23 carries, 120 yards rushing, plus 4 receptions for 42 yards, TD receiving
- Ty Scott 8 receptions for 96 yards and 3 touchdowns.
- No turnovers for either team
- Bears trailed 24-21 with just over 10 minutes to play.
- MSU's 8th fourth-quarter comeback under Petrino (fifth with Shelley at QB).
- Kevin Ellis 7 total tackles, 2 TFL's, 1 pass break-up
- Siale Suliafu 34-yard kickoff return



Missouri State University officially introduced Bobby Petrino as its new head football coach in a news conference at JQH Arena on January 16, 2020.

During his first season as head coach of Missouri State in 2020-21, coach Petrino guided the Bears to a 5-1 ledger in the Missouri Valley Football Conference and a share of the MVFC title. It marked the program's first conference championship since 1990 and ultimately earned MSU an at-large bid into the NCAA FCS playoffs, also the team's first in 30 years. The Bears finished with a final national ranking of 13 in both the STATS and AFCA national polls and earned 10 All-MVFC selections, including first-teamer and FCS Sophomore All-American DB Montrae Braswell.

For transforming the MoState program overnight into league contenders, Petrino was named MVFC Coach of the Year and finished ninth in the FCS National Coach of the Year voting, garnering two first-place votes in a stacked field of national coaching leaders.

Petrino's second season in Springfield was even more impressive than his debut. The Bears finished 14th in both the AFCA and Stats Perform final polls, while rolling to a 6-2 league record and runner-up finish in the MVFC. In addition, the Bears made a second straight appearance in the NCAA FCS Playoffs, while Petrino tied for 11th in the final voting for the Eddie Robinson Award for FCS National Coach of the Year.

The Bears boasted a dozen all-conference players in 2021 with QB Jason Shelley earning MVFC Offensive Player of the Year and MVFC Newcomer of the Year

laurels. Five other MoState players earned All-America distinction in 2021.

In August of 2021, ESPN named Petrino as one of the top 100 college football coaches of the last 50 years (#77).

Prior to coming to Springfield, Petrino previously served as head coach in two stints at Louisville as well as Arkansas and Western Kentucky. He compiled a 119-56 record in 14 seasons at the NCAA Division I FBS level and led those programs to 11 bowl appearances with seven teams ranked in the top 25 at season's end.

The Helena, Mont., native will begin his 34th year of collegiate coaching in the fall of 2022. He has guided his programs to top-six final rankings in the Associated Press poll three times (2004, 2006, 2011), directing some of the nation's top offensive programs along the way.

His clubs have finished in the top five nationally in scoring offense three times, while his 2004 club at Louisville led the country in scoring at 49.8 points per game. He has developed 35 NFL Draft selections during his illustrious career, including four in the first round, and Heisman Trophy winner Lamar Jackson.

His first stint at Louisville (2003-06) boasted 41 wins over a four-year span in the first head coaching assignment of his career with four bowl appearances in four seasons. Petrino directed the Cardinals to their first BIG EAST title in 2006, Louisville's second year in the league.

Petrino's 2004 campaign was one of the best in

school history, leading the Cardinals to an 11-1 record that culminated in a Conference USA title and a 44-40 Liberty Bowl win over 10th-ranked Boise State. The Cardinals led the nation in total offense (539.0) and scoring offense (49.8), scored 50 or more points seven times and set an NCAA record by scoring 55 or more points in five straight games.

He stepped away from college football in 2007 to coach the NFL's Atlanta Falcons for a season, then returned to guide the Arkansas Razorbacks for four years, from 2008-11. In Fayetteville, Petrino's squads were 34-17 in his time there -- including a 29-10 ledger over his last three campaigns -- with three bowl appearances and an impressive 11-2 record and No. 5 final ranking in 2011.

Petrino spent the 2013 season as head coach at Western Kentucky, where he helped WKU finish 8-4 while closing the season with a fourgame winning streak. The Hilltoppers also set a new school record for total offense (5,502 yards) and passing first downs (141) in a season.

His return to Louisville in 2014 was immediately successful, quiding the Cardinals to a 9-4 year out of the gates before reeling off four consecutive bowl appearances and another 9-4 campaign in 2016. In his nine total seasons in Louisville, Petrino's Cardinals were 77-35 overall and 45-24 in conference games (CUSA, Big East and ACC).

Petrino literally grew up in the

ACTIVE FCS COACHES BY WINS*

| ACTIVE I CO COACILES | DI VVII | 43 |
|------------------------------------|-------------|------|
| Name, School | Record | Pct. |
| Al Bagnoli, Columbia | | .682 |
| K.C. Keeler, Sam Houston | . 254-96-1 | .725 |
| Tim Murphy, Harvard | . 218-128-1 | .630 |
| Bob Nielson, South Dakota | . 215-114-1 | .653 |
| John Stiegelmeier, South Dakota St | | .625 |
| Kevin Callahan, Monmouth | . 173-129 | .573 |
| Mark Farley, UNI | | .644 |
| Chris Hatcher, Samford | . 161-93 | .634 |
| Buddy Teevens, Dartmouth | . 148-171-2 | .464 |
| Jim Parady, Marist | . 147-157-1 | .484 |
| Buddy Pough, South Carolina St | . 143-79 | .644 |
| Dan Hawkins, UC Davis | . 142-84-1 | .628 |
| Glenn Caruso, St. Thomas (Minn.) | . 139-36 | .794 |
| Jerry Schmitt, Duquesne | . 137-92 | .598 |
| Chuck Priore, Stony Brook | . 134-91 | .596 |
| Greg Gattuso, Albany | . 133-81 | .621 |
| Bobby Petrino, Missouri State | . 132-65 | .663 |
| Bobby Hauck, Montana | . 123-78 | .612 |
| Danny Rocco, Delaware | . 121-65 | .651 |
| Todd Whitten, Tarleton State | . 115-73 | .612 |
| Jason Simpson, UT Martin | . 100-80 | .556 |
| *Prior to 2022 season | | |

coaching profession. His father, Bob Petrino, Sr., coached at Carroll College in Helena, Mont., for 26 seasons, earning 163 victories and 15 conference titles. Petrino officially started his coaching career as a graduate assistant for his father at Carroll College in 1983.

After a graduate assistant stint as quarterbacks coach at Weber State in 1984. Petrino returned to be the offensive coordinator for his father in 1985-86 at Carroll. They had the top-ranked offense in the NAIA ranks in both of his seasons, thanks in large part to the play of Bobby Petrino's younger brother, Paul, who was a four-year starter at quarterback.

He returned to Weber State as the wide receivers and tight ends coach (1987-88), then served three seasons at Idaho (1989-91), including two years at offensive coordinator. The 1990 Idaho squad defeated MSU. 41-35. in the first round of the NCAA FCS playoffs in Springfield.

From there, he took assignments at Arizona State (1992-93), Nevada (1994) and Utah State (1995-97), before drawing the offensive coordinator position at Louisville in 1998. He guided future NFL star Jake Plummer at Arizona State and engineered the nation's No. 2 passing offense (330) and total offense (500.1) at Nevada for a 9-2 squad that won a share of the Big West title. Petrino also helped Utah State set school records in total offense (468.5) and passing yards (317.5) during the 1996 season. Likewise, the 1998 Louisville team was the top-ranked NCAA FBS squad in scoring and total offense.

Petrino stepped away from the college game from 1999-2001 for three seasons with the Jacksonville Jaguars, including the offensive coordinator role in 2001.

He played college football for his father at Carroll College, twice earning NAIA All-America honors and leading the Fighting Saints to three straight Frontier Conference championships. He was named the league MVP in 1981 and 1982. He also played four years of basketball at Carroll while earning a bachelor's degree in physical education with a minor in mathematics in 1983.

Petrino and his wife Becky have four children: Kelsey, Nick, Bobby and Katie — and eight grandchil-

PETRINO COACHING RESUME

2020-present - Missouri State

Head Coach

2014-18 - Louisville

Head Coach

2013 - Western Kentucky

Head Coach

2008-11 - Arkansas

Head Coach

2007 - Atlanta (NFL)

Head Coach

2003-06 - Louisville

Head Coach

2002 - Auburn

Offensive Coordinator

2001-02 - Jacksonville (NFL)

Offensive Coordinator

1999-2000 - Jacksonville (NFL)

Quarterbacks Coach

1998 - Louisville

Offensive Coordinator

1995-97 - Utah State

Offensive Coordinator

1994 - Nevada

Offensive Coordinator / Quarterbacks Coach

1992-93 - Arizona State

Quarterbacks Coach

1990-91 - Idaho

Offensive Coordinator

1989 - Idaho

Quarterbacks Coach

1987-88 - Weber State

Wide Receivers / Tight Ends Coach

1985-86 - Carroll College

Offensive Coordinator

1984 - Weber State

Graduate Assistant

1983- Carroll College

Graduate Assistant

POSTSEASON APPEARANCES

As Head Coach

2021 - NCAA DI FCS Playoffs (MSU) L

2020-21 - NCAA DI FCS Playoffs (MSU) L

2016 - Citrus Bowl (Louisville) L

2015 - Music City Bowl (Louisville) W

2014 - Belk Bowl (Louisville) L

2011 - Cotton Bowl (Arkansas) W

2010 - Sugar Bowl (Arkansas) L

2009 - Liberty Bowl (Arkansas) W

2006 - Orange Bowl (Louisville) W

2005 - Gator Bowl (Louisville) L

2004 - Liberty Bowl (Louisville) W

2003 - GMAC Bowl (Louisville) L

As Assistant Coach

2002 - Capital One Bowl (Auburn) L

1998 - Motor City Bowl (Louisville) L

1997 - Humanitarian Bowl (Utah State)L

1990 - NCAA DI FCS Playoffs (Idaho) W, L

1989 - NCAA DI FCS Playoffs (Idaho) L

HING LEDGER

| PETE | RINO HEAD | COACH |
|-----------------------------------------------------------------------------------------------------------------------------------------|------------------------------------------------------------------------------------------------------------------------------------------------------------|------------------------------------------------------------------------------------------------------------|
| 2003 I Aug. 31 Sept. 13 Sept. 20 Sept. 27 Oct. 4 Oct. 17 Oct. 25 Nov. 5 Nov. 15 Nov. 22 | OUISVILLE (9-4 5- at Kentucky | 3 CUSA) W 40-24 W 30-20 W 42-14 W 21-12 L 28-31 W 47-28 W 36-20 L 28-31 L 28-31 |
| Nov. 28 Dec. 18 | at Cincinnati*vs. Miami (Ohio) | W 43-40 L 28-49 |
| 2004 Sept. 4 Sept. 10 Sept. 24 Oct. 2 Oct. 14 Oct. 22 Nov. 4 Nov. 10 Nov. 20 Nov. 27 Dec. 4 Dec. 31 | COUISVILLE (11-1 8 Kentucky at Army* at North Carolina East Carolina* at Miami USF* at Memphis* TCU* at Houston* Cincinnati* at Tulane* vs. Boise State | W 28-0 W 52-21 W 34-0 W 59-7 L 38-41 W 41-9 W 56-49 W 55-7 W 70-7 W 55-7 |
| 2005 I Sept. 4 Sept. 17 Sept. 24 Oct. 1 Oct. 8 Oct. 15 Oct. 22 Nov. 3 Nov. 11 Nov. 26 Dec. 3 Jan. 2 | at Kentucky | W 31-24 W 63-27 L 14-45 W 61-10 W 69-14 L 44-46 W 46-22 W 41-22 W 56-5 W 41-17 |

| Jan. 2 | vs. virginia | recn | L 24-35 |
|--------------------|--------------|----------------------------------------|-----------|
| 2006 L | .OUISVIL | LE (12-1 6-1 | Big East) |
| Sept. 3 Sept. 9 | Kentucky | | W 59-28 |
| Sept. 16 | Miami | | W 31-7 |
| Sept. 23 Oct. 6 | | State 1 | |
| Oct. 14 Oct. 21 | | ······································ | |
| Nov. 2 | West Virgin | ia* | W 44-34 |
| Nov. 9 Nov. 18 | | | |
| Nov. 25 Dec. 2 | at Pittsburg | h* t* | W 48-24 |
| Jan. 2 | | orest | |

| 2008 | ARKANSAS (5-7) | 2-6 SEC West) |
|----------|-----------------------|---------------|
| Aug. 30 | Western Illinois | W 28-24 |
| Sept. 6 | LaMonroe | W 28-27 |
| Sept. 20 | Alabama* | L 14-49 |
| Sept. 27 | at Texas | L 10-52 |
| Oct. 4 | Florida* | |
| Oct. 11 | at Auburn* | W 25-22 |
| Oct. 18 | at Kentucky* | L 20-21 |
| Oct. 25 | Ole Miss* | |
| Nov. 1 | Tulsa | W 30-23 |
| | | |

| Nov. 22 Nov. 28 | at Mississippi State* LSU* | |
|--------------------|------------------------------------|--------------------|
| | ARKANSAS (8-5 3-4 Missouri State | W 48-10 L 41-52 |
| | Texas A&M | |

Nov 8 at South Carolina* 1 21-34

| | C-0) CHCHMAIIM | 3-3 SEC West) |
|----------|------------------------|---------------|
| Sept. 5 | Missouri State | W 48-10 |
| Sept. 19 | Georgia* | L 41-52 |
| Sept. 26 | at Alabama* | L 7-35 |
| Oct. 3 | Texas A&M | W 47-19 |
| Oct. 10 | Auburn* | W 44-23 |
| Oct. 17 | at Florida* | L 20-23 |
| Oct. 24 | at Ole Miss* | L 17-30 |
| Oct. 31 | Eastern Michigan | W 63-27 |
| Nov. 7 | South Carolina* | W 33-16 |
| Nov. 14 | Troy | |
| Nov. 21 | Mississippi State* | |
| Nov. 28 | at LSU* (ot) | |
| Jan. 2 | vs. East Carolina (ot) | |
| | , | |
| | | |

| 2010 A | RKANSAS (10-3 | 6-2 SEC West |
|----------|-------------------------|--------------|
| Sept. 4 | Tennessee Tech | W 44-3 |
| Sept. 11 | LaMonroe | W 31-7 |
| Sept. 18 | at Georgia* | W 31-24 |
| Sept. 25 | Alabama* | L 20-24 |
| Oct. 9 | Texas A&M | W 24-17 |
| Oct. 16 | at Auburn* | L 43-65 |
| Oct. 23 | Ole Miss* | W 38-24 |
| Oct. 30 | Vanderbilt* | W 49-14 |
| Nov. 6 | at South Carolina* | W 41-20 |
| Nov. 13 | UTEP | W 58-21 |
| Nov. 20 | at Miss. State* (2ot) . | W 38-31 |
| Nov. 27 | LSU* | W 31-23 |
| Jan. 4 | vs. Ohio State | |
| | | |

| 2011 A | RKANSAS (11-2 6-2 | SEC West) |
|---------------|----------------------------|-----------|
| Sept. 3 | Missouri State | |
| Sept. 10 | New Mexico | W 52-3 |
| Sept. 17 | Troy | W 38-28 |
| Sept. 24 | at Alabama* | L 14-38 |
| Oct. 1 | Texas A&M | W 42-38 |
| Oct. 8 | Auburn* | |
| Oct. 22 | at Ole Miss* | W 29-24 |
| Oct. 29 | at Vanderbilt* | W 31-28 |
| Nov. 5 | South Carolina* | W 44-28 |
| Nov. 12 | Tennessee* | W 49-7 |
| Nov. 19 | Mississippi State* | W 44-17 |
| Nov. 25 | at LSU* | L 17-41 |
| Jan. 7 | vs. Kansas State | W 29-16 |

| 2013 V | VESTERN KY. (8-4 | 4-3 CUSA) |
|---------------|-----------------------|-----------|
| Aug. 31 | Kentucky | W 35-26 |
| Sept. 7 | at Tennéssee | |
| Sept. 14 | at South Alabama* | L 24-31 |
| Sept. 21 | Morgan State | W 58-17 |
| Sept. 28 | Navy | |
| Oct. 3 | at LaMonroe* | W 31-10 |
| Oct. 15 | Louisiana-Lafayette*. | L 20-37 |
| Oct. 26 | Troy* | |
| Nov. 2 | at Georgia State* | W 44-28 |
| Nov. 9 | at Army | W 21-17 |
| Nov. 23 | at Texas State* | |
| Nov. 30 | Arkansas State* | W 34-31 |

| 2014 L (| DUISVILLE (9-4 | 5-3 ACC) |
|---------------------|----------------|----------|
| Sept. 1 | Miami* | W 31-13 |
| Sept. 6 Sept. 13 | Murray State | W 66-21 |
| Sept. 13 | at Virginia* | |
| Sept. 20 | at FIU | W 34-3 |

| YEAR BY YEAR HEAD COACHING SUMMARY | | | | | |
|------------------------------------|------------------|-------|-------|--------|------------------------|
| Year | School | W-L | Conf. | Finish | Postseason |
| 2003 | Louisville | 9-4 | 5-3 | t3rd | GMAC Bowl |
| 2004 | Louisville | 11-1 | 8-0 | 1st | Liberty Bowl |
| 2005 | Louisville | 9-3 | 5-2 | 2nd | Gator Bowl |
| 2006 | Louisville | 12-1 | 8-1 | 1st | Orange Bowl (BCS Bowl) |
| 2008 | Arkansas | 5-7 | 2-6 | t4th | ' |
| 2009 | Arkansas | 8-5 | 3-5 | t4th | Liberty Bowl |
| 2010 | Arkansas | 10-3 | 6-2 | t2nd | Sugar Bowl (BCS Bowl) |
| 2011 | Arkansas | | 6-2 | 3rd | Cotton Bowl |
| 2013 | Western Kentucky | 8-4 | 4-3 | t3rd | |
| 2014 | Louisville | 9-4 | 5-3 | 3rd | Belk Bowl |
| | Louisville | 8-5 | 5-3 | 3rd | Music City Bowl |
| 2016 | Louisville | | 7-1 | t1st | Citrus Bowl |
| 2017 | Louisville | | 4-4 | t3rd | TaxSlayer Bowl |
| 2018 | Louisville | | 0-7 | 7th | |
| | Missouri State | | 5-1 | t1st | NCAA FCS Playoffs |
| 2021 | Missouri State | | 6-2 | 2nd | NCAA FCS Playoffs |
| 2022 | Missouri State | 2-0 | 0-0 | | <u></u> |
| TOTALS (17 yrs.) 134-65 | | 79-45 | | | |

| Sept. 27 Oct. 3 Oct. 11 Oct. 18 Oct. 30 Nov. 8 Nov. 22 Nov. 29 Dec. 30 | Wake Forest* at Syracuse* at Clemson* NC State* Florida State* at Boston College* at Notre Dame Kentucky vs. Georgia | W 28-6 L 17-23 W 30-18 L 31-42 W 38-19 W 31-28 W 44-40 | | | |
|------------------------------------------------------------------------------------------------|----------------------------------------------------------------------------------------------------------------------|--------------------------------------------------------------------------|--|--|--|
| 2015 LOUISVILLE (8-5 5-3 ACC) | | | | | |
| | vs. Auburn Houston | L 24-31 | | | |

| ZUIJ LUUIJVILLE (8-5 5-3 ACC) | | | | | | |
|-------------------------------|-------------------|---------|--|--|--|--|
| Sept. 5 | vs. Auburn | L 24-31 | | | | |
| Sept. 12 | Houston | L 31-34 | | | | |
| Sept. 17 | Clemson* | L 17-20 | | | | |
| Sept. 26 | Samford | W 45-3 | | | | |
| Oct. 3 | at NC State* | W 20-13 | | | | |
| Oct. 17 | at Florida State* | L 21-41 | | | | |
| Oct. 24 | Boston College* | W 17-14 | | | | |
| Oct. 30 | at Wake Forest* | W 20-19 | | | | |
| Nov. 7 | Syracuse* | W 41-17 | | | | |
| Nov. 14 | Virginia* | W 38-31 | | | | |
| Nov. 21 | at Pittsburgh* | L 34-45 | | | | |
| Nov. 28 | | W 38-24 | | | | |
| Dec. 30 | vs. Texas Á&M | | | | | |
| | | | | | | |

2016 LOUISVILLE (9-4 | 7-1 ACC) Sept. 1 Charlotte W 70-14 Sept. 9 at Syracuse* W 62-28 Sept. 17 Florida State* W 63-20 Sept. 24 Oct. 17 at Clemson* Duke* NC State* at Virginia* at Boston College* Oct. 14 Oct. 22 Oct. 29 .W 32-25 Nov. 5 Nov. 12 Wake Forest* W 44-12 at Houston...... L 10-36 W 44-12 Nov. 17 KentuckyL 38-41 vs. LSU

2017 LOUISVILLE (8-5 | 4-4 ACC)

| | 001011111 | |
|----------|-----------------------------|----|
| Sept. 2 | PurdueW 35- | |
| Sept. 9 | at North Carolina* W 47- | |
| Sept. 16 | Clemson* L 21-4 | 7 |
| Sept. 23 | Kent State W 42- | |
| Sept. 30 | Murray State W 55- | 10 |
| Oct. 5 | at NC State*L 25-3 | 9 |
| Oct. 14 | Boston College* L 42-4 | 5 |
| Oct. 21 | at Florida State* W 31- | 28 |
| Oct. 28 | at Wake Forest* L 32-4 | 2 |
| Nov. 11 | Virginia*W 38- | 21 |
| Nov. 18 | Syracuse*W 56- | 10 |
| Nov. 25 | at Kentucky W 44- | 17 |
| Dec. 30 | vs. Mississippi StateL 27-3 | |
| | | |

2018 LOUISVILLE (2-8 | 0-7 ACC)

2020-21 MO. STATE (5-5 | 5-1 MVFC)

| Sept. 12 | at OklahomaL 0-48 | |
|----------|--------------------------------|---|
| Sept. 26 | at Central ArkansasL 20-27 | |
| Oct. 17 | Central ArkansasL 24-33 | |
| Feb. 27 | at Western Illinois* W 30-24 | 4 |
| March 6 | North Dakota State*L 0-25 | |
| March 13 | at South Dakota*W 27-24 | 4 |
| March 20 | at Northern Iowa*W 13-6 | |
| March 27 | Southern Illinois*W 30-27 | 7 |
| April 10 | Youngstown State*W 21-10 | 0 |
| April 24 | at North Dakota (NCAA) L 10-44 | |
| | | |

2021 MO. STATE (8-4 | 6-2 MVFC)

| Sept. 4 | at Oklahoma State | L 16-23 |
|----------|------------------------|---------|
| Sept. 11 | Central Arkansas | W 43-34 |
| Sept. 25 | South Dakota* | W 31-23 |
| Oct. 2 | at Illinois State* | W 41-20 |
| Oct. 9 | at Youngstown State* | L 33-41 |
| Oct. 16 | Indiana State* | W 37-7 |
| Oct. 23 | at North Dakota State* | L 20-27 |
| Oct. 30 | North Dakota* | W 32-28 |
| Nov. 6 | at Southern Illinois* | W 38-28 |
| Nov. 13 | Northern Iowa* | W 34-27 |
| Nov. 20 | at Dixie State | W 55-24 |
| Nov. 27 | UT Martin (NCAA) | L 31-32 |
| | , , | |

2022 MO. STATE (2-0 | 0-0 MVFC)

| Sept. 1 | at Central Arkansa | as W 27-1 |
|---------|--------------------|-----------|
| Sept. 8 | UT Martin | W 35-3 |
| | | |

PETRINO VS. ALL FOES Arkansas0-0 Arkansas State1-0 Army Boise State Boston College Central Arkansas Charlotte Cincinnati..... Clemson Connecticut..... Dixie State 1-0 Duke 1-0 East Carolina 3-0 Eastern Michigan 1-0 FIU 1-0 Florida 0-2 Florida Atlantic 1-0 Florida State 2-3 Georgia 1-2 Georgia State 1-0 Georgia Tech 0-1 Houston 2-2 Illinois State 1-0 Indiana State 2-0 Kansas State 2-0 Kent State 1-0 Dixie State Kent State 1-0 Kentucky 8-2 LSU 2-3 Navy New Mexico North Carolina North Dakota North Dakota State Northern Iowa.....2-0 Notre Dame Oklahoma0-1 Pittsburgh2-1 Purdue1-0 Rutgers1-1 Samford 1-0 South Alabama 0-1 South Carolina 3-1 South Dakota..... Syracuse......7-1 Tennessee 1-0 Tennessee Martin 1-1 Tennessee Tech..... Texas A&M..... <u>T</u>CU Temple Texas-El Paso.... <u>T</u>roy Tulane..... Tulsa 1-0 Vanderbilt 2-0 Virginia 3-2 Virginia....Virginia Tech..... Wake Forest 4-2 West Virginia 1-1 West Virginia Western Illinois 2-0 Western Kentucky 1-0 Youngstown State 1-1 Overall 134-65

PRONUNCIATION GUIDE

| PRUNUNCIA | ATTON GOIDE |
|-----------------------|--------------------------|
| Ikenna Ahumibe | EE-ken-uh |
| | ah-WHO-me-bay |
| Khaled Alasad | CAL-id ala-SOD |
| | uh-NEW-see-um |
| | CONNER |
| Jahiel Blue-Smith | juh-HEEL |
| Caleb Bouldin | bolden |
| Montrae Braswell | MON-tray BRAZZ-well |
| Tico Brown | TEE-koe |
| Carson Buddemeyer | BUD-uh-meyer |
| Grant Burkett | bur-KÉTT |
| Tahj Chambers | rhymes with Dodge |
| Caleb Dietlin | DEET-linn |
| Udoka Ezeaniyo | u-DOKE-uh easy-ON-ee |
| Tevita Fuimaono | fooey-MAH-ono |
| Devin Goree | GORE-ee |
| Raveion Harrell | RAVE-ee-on |
| Ahmias Hart | uh-MY-is |
| Lemondre Joe | luh-MON-dray |
| D'Vontae Key | duh-VON-tay |
| Cristian Loaiza | low-EYE-zuh |
| Kevon Latulas | key-VON luh-TOO-liss |
| Kilifi Leaaetoa key-L | EAFY LEE-ah-ah-toe-uh |
| Celdon Manning | SELL-din |
| Ferrin Manuleleua | FAIR-in |
| | MAN-uh-lay-lay-ooh-ah |
| Kyriq McDonald | kie-REEK |
| | TODD-rick |
| Jordan Pachot | puh-SHOW |
| Kaleb Peleki | puh-LECK-ee |
| Jose Pizano | puh-ZONN-oh |
| Jmariyae Robinson | juh-MARR-ee-ayy |
| Thomas Schulte | SHUL-tee |
| Ryan Suliafu | sue-lee-OFF-oo |
| | e-OLLIE sue-lee-OFF-oo |
| | jill CHEE-oh |
| | juh-VEE-oh |
| Andrew Wiens | weens |

FOOTBALL STAFF

Head Coach

Bobby Petrino (Carroll College, 1983) Record at MSU......14-9, 3rd season Career Record......133-65, 17th season

Defensive Coordinator (Safeties)

Ryan Beard (Western Kentucky, 2012)
Offensive Coordinator (Quarterbacks)
Nick Petrino (Western Kentucky, 2014)

Assistant Coach (Wide Receivers) Austin Appleby (Purdue, 2015)

Assistant Coach (Outside Linebackers)
Kevin Elliott (Concord, 2013)

Assistant Coach (TE, Co-Special Teams Coord.)
Nelson Fishback (Western Ky., 2015)

Assistant Coach (Running Backs, Co-Special Teams)
Ronnie Fouch (Indiana State, 2012)

Assistant Coach (Offensive Line)
Max Halpin (Western Ky., 2016)

Assistant Coach (Inside Linebackers) Reggie Johnson (Louisville, 1996)

Assistant Coach (Defensive Line)

L.D. Scott (Louisville, 2009)
Assistant Coach (Cornerbacks)

Tramain Thomas (Arkansas, 2013)

Football Operations

Lynn Mentzer (Coastal Carolina, 2005)

Quality Control - Offense

Ryan Bennett (Morehead State, 2018)

Quality Control - Defense

Alex Murphy (Concord, 2020)

Quality Control - Offense/Video

Ross Williams Monmouth, 2016
Strength & Conditioning

David Consiglio (Wis.-Oshkosh, 2009) Equipment Manager Josiah Lilly

Team Physicians....... Dr. Landon Hough
........... Dr. Royce Moore
FB Athletic Trainer Andrew Cheney
FB Athletic Trainer Steve Sawchak

2022 Missouri State Football Numerical Roster

| 2022 | Missou | ri Sta | at <u>e</u> Fo | otball Num | erical Roster |
|-----------------------------------------------------------------------------------------------------------------------------------------------------------------------------------------------------------------------------------------------------------------------------------------------------------------------------------------------------------------------------------------------------------------------------------------------------------------------------------------------------------------------------------------------------------------------------------------------------------------------------------------------------------------------------------------------------------------------------------------------------------------------------------------------------------------------------|----------------------------------------------------------------------|-----------------------------------------------------------------------------------------------|-------------------------------------------------------------------------------------------------------------------------|---------------------------------------------------------------------------------------------------------------------------------------------------------------------------------------------------------------------------------------------------------------------------------------------|--------------------------------------------------------------------------------------------------------------------------------------------------------------------------------------------------------------------------------------------------------------------------------------------------------------------------------------------------------------------------------------------------------------------------------------------------------------------------------------------------------------------------------------------------------------------------------------------------------------------------------------------------------------------------------------------------------------------------------------------------------------------------------------------------------------------------------------------------------------------------------------------------------------------------------------------------------------------------------------------------------------------------------------------------------------------------------------------------------------------------------------------------------------------------------------------------------------------------------------------------------------------------------------------------------------------------------------------------------------------------------------------------------------------------------------------------------------------------------------------------------------------------------------------------------------------------------------------------------------------------------------------------------------------------------------------------------------------------------------------------------------------------------------------------------------------------------------------------------------------------------------------------------------------------------------------------------------------------------------------------------------------------------------------------------------------------------------------------------------------------------|
| No. Name Q Kaunor Ashley** | Pos. Ht. | Wt. Yr. | Exp. | Hometown Muskogee, Okla. | High School / Previous College Muskogee High / Cocoa High Grandview High / Northern Colorado Smackover High / Cincinnati Homestead High / Central Michigan San Gorgonio High / Ventura (Calif.) Coll. Lone Star High / Utah State Wellington High / Hutchinson (Kan.) CC Avon Park High / Central Michigan Cambridge Christian High / Iowa Central Nederland High / Kilgore (Texas) College Manteca High / Modesto (Calif.) JC James Clemens High / Cincinnati Allen High / Houston Royal High / Central Arkansas Travis High / New Mexico St. Texas High / Pic Camino College Eastview High / Minnesota Park Hill South High / Northern Illinois St. Teresa High / Kansas State Wise High / Minnesota Park Hill South High / Northern Illinois St. Teresa High / Butte (Calif.) College Living Word Christian High / Alabama A&M Eufaula High West Salem High / Butte (Calif.) College Rockwall High / Minnesota Robinson High Wichita Northwest High Springfield Catholic High Guyer High Philadelphia High / Liberty Park Crossing High / Pla. Atlantic Jenkins High / Boise State Nixa High Mainland High Pleasent Crove High / American River College Nather College Park College Number College Park College Number College N |
| 0 Jmariyae Robinson 1 Aaron Harris | CB 5-10 WR 6-1 S 6-0 WR 6-2 | 170 Fr. | HS HS | Cocoa, Fla. Aurora, Colo. | Cocondition High / Northorn Colorado |
| | WR 6-2 | 196 Sr. | ĪŘ | Smackover, Ark. | Smackover High / Control Michigan |
| 2 Tico Brown 2 Jordan Pachot 3 Jason Shelley * | DL 6-2 QB 6-2 | 195 RS | o. TR | Kokomo, Ind. Highlan <u>d,</u> Calif. | San Gorgonio High / Ventura (Calif.) Coll. |
| 1 Jordan Jones 2 Tico Brown 2 Jordan Pachot 3 Jason Shelley * 3 DeAndre Washington 4 Montrae Braswell** | QB 5-11 CB 6-2 | 200 Sr. 188 Jr. | 1L TR | Frisco, Texas Wellington, Kan. | Lone Star High / Utah State Wellington High / Hutchinson (Kan.) CC |
| 4 Montrae Braswell** 4 Andrew Cunningham ^a | QB 6-2 QB 5-11 CB 6-2 CB 6-0 RB 6-1 WR 6-0 | 190 Jr. 225 So | 1L TR 2L . SQ . 1L/2SQ | Wellington, Kan. Avon Park, Fla. Tampa, Fla. | Avon Park High / Central Michigan ′ Cambridge Christian High / Iowa Central |
| 5 Kevon Latulas* 5 Ferrin Manuleleua** | 5-1-0-2-2-2-11-2-0-1-0-2-2-2-11-2-0-1-0-2-2-2-11-2-0-1-0-1 | 200 Sr. 219 Sr | 1L72SQ | Port Arthur, Texas Manteca, Calif | Nederland High / Kilgore (Texas) College |
| 6 Kyriq McDonald** | S 6-0 | 214 Sr. | <u> 2</u> L | Madison, Ala. | James Clemens High / Cincinnati |
| 3 Jason Snelley 3 DeAndre Washington 4 Montrae Braswell** 4 Andrew Cunningham 5 Kevon Latulas* 5 Ferrin Manuleleua** 6 Kyriq McDonald** 6 Raylen Sharpe 7 Chukwuma Anusiem 7 Naveon Mitchell* 8 Jaylen Stewart* 8 Larry Wright III 9 Dillon Thomas 9 Jacardia Wright 10 Tyrin Brooks | WR 5-9 CB 6-0 WR 5-10 CB 6-3 WR 6-4 | 185 Jr. | 2LSRRRRRLLR 2SQ 2SQ 0 | Avoli Fair, Fia. Tampa, Fia. Tampa, Fia. Port Arthur, Texas Manteca, Calif. Madison, Ala. Allen, Texas Simi Valley, Calif. Richmond, Texas Teyarkana, Teyas | Royal High / Now Movice St |
| 7 Naveon Mitchell* 8 Jaylen Stewart* 8 Larry Wright III 9 Dillon Thomas | CB 6-3 | 197 Sr. | 1. 1. | Texarkana, Texas | Texas High / El Camino College |
| 8 Larry vyright III 9 Dillon Thomas | VVR 6-4 S_ 6-2 | 189 Sr. | 0. IR <u>TR</u> | Texarkana, Texas Apple Valley, Minn. Kansas City, Mo. Decatur, III. Suitland, Md. | Park Hill South High / Northern Illinois |
| 9 Jacardia Wright 10 Tyrin Brooks | RB 6-0 LB 6-1 | 220 So 220 RJ | . IR r. TR | Decatur, III. Suitland, Md. | St. Ieresa High / Kansas State Wise High / Mt. San Antonio College |
| 9 Jacardia Wright 10 Tyrin Brooks 10 Kaden McMullen 11 Hess Horne^ 11 Jamal McMurrin | QB 6-4 QB 6-2 | 210 RF 185 RF | r. TR r. 1SQ | O'Fallon, Mo. Clayton, Ala. | Living Word Christian High / Alabama A&M Eufaula High |
| 11 Jamal McMurrin 12 Jacob Clark | 6-6-6-6-6-6-6-6-6-6-6-6-6-6-6-6-6-6-6- | 185 RJ | r. TR TR | Clayton, Ala. West Salem, Ore. Rockwall Texas | West Salem High / Butte (Calif.) College Rockwall High / Minnesota |
| 11 Jamai McMurrin 12 Jacob Clark 12 P.J. Hall, Jr.* 13 Todric McGee ^ 13 Liam O'Reilly 14 Devin Goree** 14 Stetson Moore 15 Jahod Booker ^ 15 Kevin Ellis**** 16 C.J. Crump 16 Reid Potts 17 Jared Lloyd | Š 6-3 | 200 So | r. IR r. 1L/2SQ r. 1SQ r. 1SQ r. TR r. 1SQ 4L/5SQ o. TR TR HS | Rockwall, Texas Little Rock, Ark. | Robinson High Wichita Northwest High |
| 13 Liam O'Reilly | WR 6-2 | 187 Fr. | HS | Wichita, Kan. Springfield, Mo. | Springfield Catholic High |
| 14 Stetson Moore | DL 6-3 TE 6-4 WR 5-11 | 250 RJ | r. TR | Denton, Texas Philadelphia, Miss. Montgomery, Ala. Fort Worth, Texas Greensboro, N.C. Nixa, Mo. | Philadelphia High / Liberty |
| 15 Janod Booker 1 15 Kevin Ellis**** | VVR 5-11 DL 6-4 | 190 RS 241 Sr. | r. 15Q 4 <u>L</u> /5SQ | Montgomery, Ala. Fort Worth, Texas | North Crowley High |
| 16 C.J. Crump 16 Reid Potts | CB 6-0 QB 6-3 | 184 RS 175 RF | o. TR r. TR | Greensboro, N.C. Nixa. Mo. | Page High / East Carolina Nixa High / SEMO |
| 17 Jared Lloyd | ŴR 5-10 LB 6-3 | 185 Jr. 225 Fr. | TR HS | Nida, Mio. Buford, Ga. Daytona Beach, Fla. Pleasanton, Calif. Estill, S.C. Sumner, Wash. Nixa, Mo. | Buford High / Ventura (Calif.) College Mainland High |
| 18 Terique Owens* 19 Ty Scott* 20 Donovan Clark* 21 Steven Ward* | WR 6-3 | 193 Jr. | 1L | Pleasanton, Calif. | Bishop O'Dowd High / Fla. Atlantic |
| 20 Donovan Clark* | CB 6-2 | 194 So. | . ‡ | Sumner, Wash. | Lincoln High / Boise State |
| 22 Lemondre Joe* | CB 6-0 | 174 So | : | Deltona, Fla. | Maintenant Cray Lligh / American Biver Coll |
| 22 Lemondre Joe* 22 Jeremiah Johnson* 23 <u>L</u> ucas Eatman** | LB 6-3 | 230 So | . 2 <u>L/3</u> SQ | San Antonio, Texas | Reagan High |
| 23 Tywuan Lee^ 24 Trae Thompson* | RB 6-2 LB 6-1 | 201 RF 245 Jr. | r. 15Q <u>1L</u> | Hilliard, Fla. Tulsa, Okla. | Hilliard High Tulsa Union High / Northeastern Okla. A&M |
| 25 Caleb Blake 26 Tahi Chambers* | CB 6-0 LB 6-2 | 187 RS 218 RS | o. TR o. 1L/2SQ | Winter Haven, Fla. Arlington, Texas | Bishop Moore Fligh / Florida State Grace Prep Academy |
| 18 Terique Owens* 19 Ty Scott* 20 Donovan Clark* 21 Steven Ward* 22 Lemondre Joe* 23 Lucas Eatman** 23 Tywuan Lee^ 24 Trae Thompson* 25 Caleb Blake 26 Tahj Chambers* 27 Udoka Ezeani^ 28 Jahiel Blue-Smith 29 J.J. O'Neal 30 Von Young** 31 Grant Burkett** 31 Celdon Manning** 32 Killif Leaaetoa 33 Anthony Payne*** 34 Kaleb Peleki 35 Caleb Bouldin 36 Jordan Hoskins^ 37 Khaled Alasad 38 Jose Pizano** 39 Sage White | ºººººººººººººººººººººººººººººººººººººº | 93 1793 1795 1785 1785 1785 1785 1785 1785 1785 178 | HS 1L | Richmond, Texas Oceanside, Calif. | Bishop O'Dowd High / Ha. Atlantic Jenkins High / Central Michigan Lincoln High / Boise State Nixa High Mainland High Pleasant Grove High / American River Coll. Reagan High Hilliard High Tulsa Union High / Northeastern Okla. A&M Bishop Moore High / Florida State Grace Prep Academy Foster High Chaparral High / Mt. San Jacinto College Logan-Rogersville High Fort Osage High Webb City High Allen High Menlo Atherton High / Foothill (Calif.) Coll. Raymore-Peculiar High / Kansas State Bethel High Oldham County High / Louisville Lehi High / Snow College (Utah) Calhoun/Brussels High West Plains High West Plains High Ventral High West Plains High Qentral High |
| 29 J.J. O'Neal 30 Von Young** 31 Grant Burkett** | Š 6-2 LB 6-0 | 189 Fr. 219 So | r. 15Q - TR - HS - 2L/3SQ - 2L/3SQ - 1R - 3L - HS - HS - 1SQ - TR - 2L - HS - HS | Rogersville, Mo. | Logan-Rogersville High |
| 31 Grant Burkett** 31 Celdon Manning** | P 6-1 | 184 So | 2 <u>L/3</u> SQ | Joplin, Mo. | Webb City High |
| 32 Kilifi Leaaetoa 33 Anthony Payne*** | P RB LBL LB K RB | 228 Jr. | TR | East Menlo Park, Calif. | Ment High / Foothill (Calif.) Coll. |
| 34 Kaleb Peleki | DL 6-3 | 269 Fr. | HS | Vallejo, Calif. | Bethel High |
| 34 Kaleb Peleki 35 Caleb Bouldin 36 Jordan Hoskins [^] | DL 6-3 LB 5-11 LB 6-0 K 5-8 K 5-7 | 212 RF | г. <u>1S</u> Q | Detroit, Mich. | West Bloomfield High |
| 37 Khaled Alasad 38 Jose Pizano** | K 5-8 K 5-7 | 170 RS 215 Jr. | 0. TR 2 <u>L</u> | LaGrange, Ky. Lehi, Utah | Lehi High / Snow College (Utah) |
| 39 Sage White 40 Connor Lair | RB 5-8 LB 6-1 | 174 Fr. 220 Fr. | HS HS | Hardin, III. West Plains, Mo. | Calhoun/Brussels High West Plains High |
| 40 Connor Lair 41 Ahmias Hart 43 Caleb Dietlin^ | LB 6-1 RB 6-2 DL 6-3 | 220 Fr. 207 Fr. 249 RF | HŠ HS r. 1SQ | West Plains, Mo. Springfield, Mo. Aurora, III. Ontario, Calif. Overland Park, Kan. | Central High West Aurora High |
| 44 Siale Suliafu* 45 Caden Bolz** | DĒ 6-0 IS 6-0 | 298 So | 1L 2L/3SQ | Ontario, Calif. Overland Park, Kan | St. Bernard High Blue Valley West High |
| 46 Cash Hudson | DL 6-0 LS 6-0 TE 6-3 * TE 6-2 QL 6-1 | 272 Fr. | HS 21/350 | Tulsa, Okla. St. Louis, Mo. Nixa, Mo. | Bishop Kelley High |
| 52 Thomas Schulte | OL 6-1 | 288 Fr. | HS 2L/3SQ HS 1SQ TR | Nixa, Mo. | Calhoun/Brussels High West Plains High Central High West Aurora High St. Bernard High Blue Valley West High Bishop Kelley High Christian Brothers High Nixa High Glasgow High / Lackawanna College Norco High / Riverside (Calif.) City College J'Serra Catholic High / Riverside City Coll. Milton High |
| 54 Tevita Fulmaono | OL 6-6 OL 6-2 OL 6-2 | 300 Jr. | ŢŔ | Penns Grove, N.J. Pomona, Calif. | Norco High / Riverside (Calif.) City College |
| 43 Caleb Dietlin^ 44 Siale Suliafu* 45 Caden Bolz** 46 Cash Hudson 49 Carson Buddemeyer* 52 Thomas Schulte 3 Jeremiah Carter ^ 54 Tevita Fuimaono 56 Ryan Suliafu** 57 Gilles Tchio 60 Sean Fitzgerald* 65 Ian Fitzgerald* 66 Grant Goodson^ 72 Mark Hutchinson^ 73 Landon Bebee 74 Raveion Harrell 75 Ben Martinez | OL 6-2 OL 6-3 | 300 Jr. 301 Fr. | HS HS | Penns Grove, N.J. Pomona, Calif. Ontario, Calif. Milton, Ga. Mt. Pleasant, Mich. Hawthorn Woods, Ill. Norman, Okla. Hayward, Calif. Webb City, Mo. Springfield, Mo. So. Pasadena, Calif. Wesley Chapel, Fla. Fresno, Calif. Kansas City, Mo. Springfield, Mo. Alton, Ill. Royse City, Texas | J'Serra Catholic High / Riversîde City Coîl. Milton High Mt. Pleasant High / Coastal Carolina Lake Zurich High Norman High Pittsburg High Webb City High Kickapoo High / Ft. Scott (Kan.) College South Pasadena High / Mt. San Antonio Wiregrass Ranch High Clovis North High / Fresno City College Rockhurst High Glendale High Marquette High Royse City High |
| 65 lan Fitzgerald* | OL 6-2 OL 6-5 | 307 RS 299 Jr. | r. 1L/2SQ 2L/4SQ | Mt. Pleasant, Mich. Hawthorn Woods, III. | Mt. Pleasant High / Coastal Carolina Lake Zurich High |
| 66 Grant Goodson [^] 72 Mark Hutchinson [^] | OL 6-6 OL 6-2 OL 6-3 | 296 RF 290 RF | r. 2SQ r. 2SQ | Norman, Okla. Hayward, Calif. | Norman High Pittsburg High |
| 73 Landon Bebee*** 74 Rayeion Harrell | OL 6-3 Ol 6-1 | 298 Jr. 300 Jr. | 3L/4SQ TR | Webb City, Mo. Springfield, Mo. | Webb City High Kickapoo High / Ft. Scott (Kan.) College |
| 75 Ben Martinez 76 Cristian Loaiza 77 Andrew Wiens | ÖL 6-1 OL 6-4 OL 6-5 | 303 Jr. | ŤŔ HS | So. Pasadena, Calif. Wesley Chanel Fla | South Pasadena High / Mt. San Antonio Wiregrass Ranch High |
| 77 Andrew Wiens | OL 6-3 OL 6-6 | 289 Jr. | TR r 180 | Fresno, Calif. | Pockburgt High / Fresno City College |
| 80 Carter Harrell | WR 6-4 | 217 Fr. | HS | Springfield, Mo. | Glendist High |
| 83 Michael Alphin | WR 6-4 TE 6-2 WR 5-10 WR 5-10 TE 6-3 TE 6-4 WR 6-1 | 165 RF | 21. r. 11/25Q r. 21/45Q r. 25Q r. 25Q TR TRS TRS TRS TRS TRS TRS TRS | Royse City, Texas | Royse City High |
| 85 Lance Mason | VVK 5-10 TE 6-3 | 240 Fr. | . ZL HS | Royse City, Texas Raytown, Mo. Rockwall, Texas Web Mo. | Raytown High Rockwall High |
| 8/ Gary Clinton* 88 Hunter Wood** | IE 6-4 <u>W</u> R 6-1 | 244 So 204 So | . 1L . 2 <u>L</u> | vvebb City, Mo. Springdale, Ark. | webb City High Har-Ber High |
| 89 Cameron Paul 90 Sterling Smithson^ | TE 6-5 DL 6-3 | 243 Fr. 315 RF | : ½L HS r. 1SQ : 1L/2SQ | Kirkwŏod, Mo. Overland Park, Kan. | Kirkwood High Blue Vallev High |
| 91 Ja'Veo Toliver* | DL 6-3 DL 6-5 DL 6-0 | 284 So | 1Ľ/ŽSQ TR | Springdale, Ark. Kirkwood, Mo. Overland Park, Kan. Springdield, Mo. Kansas City, Mo. Cerritos, Calif. Overland Park, Kan. St. Charles, Mo. | Parkview High Lee's Summit West High / Jowa Central |
| 94 Ikenna Ahumibe** | DL 6-0 DL 6-4 | 292 Sr. | 2L/350 | Cerritos, Calif. | Gahr High / Cerritos (Calif.) College |
| 40 Coğnor Lair 41 Ahmias Hart 43 Caleb Dietlin^ 44 Siale Suliafu* 45 Caden Bolz** 46 Cash Hudson 49 Carson Buddemeyer* 52 Thomas Schulte 53 Jeremiah Carter ^ 154 Tevita Fuimaono 56 Ryan Suliafu** 57 Gilles Tchio 60 Sean Fitzgerald* 65 Ian Fitzgerald* 66 Grant Goodson^ 72 Mark Hutchinson^ 73 Landon Bebee*** 74 Raveion Harrell 75 Ben Martinez 76 Cristian Loaiza 77 Andrew Wiens 79 Brett Harris* 80 Carter Harrell 81 Jake Hewitt 83 Michael Alphin^ 84 D'Vontae Key** 85 Lance Mason 87 Gary Clinton* 88 Hunter Wood** 89 Cameron Paul 90 Sterling Smithson^ 91 Ja Veo Toliver* 92 Wesley Bazzle 94 Ikenna Ahumilbe** 95 Jalen Williams** 96 Armon Wallace** 98 Jayson Caldwell 99 Allen Love* * indicates number of varsity letten* * indicates number of varsity letten* * indicates number of varsity letten* | DL 6-0 | 222298 Fr. F. F. Soft St. J. J. J. F. Soft Soft F. Soft Soft Soft Soft Soft Soft Soft Soft | TR 2L 2L/3SQ 12L 14S | St. Charles, Mo. | Marquette High Royse City High Raytown High Rockwall High Webb City High Har-Ber High Kirkwood High Blue Valley High Parkview High Lee's Summit West High / Iowa Central Gahr High / Cerritos (Calif.) College Bishop Miege High DeSmet High Dickinson High Huffman High / Mississippi State |
| 99 Allen Love* | | | | Dickinson, Texas Birmingham, Ala. | Huffman High / Mississippi State |
| * indicates number of varsity letters | s at MSU; ^ indicate | es returning so | quad member | | |