

Saturday, Sept. 2, 2023 • Noon • SEC Network+/ESPN+ • War Memorial Stadium (54,120) • Little Rock, Ark.

#### SEC NETWORK+/ESPN+

Eric Frede (play-by-play) Jordan Reid (analyst)

#### RAZORBACK/LEARFIELD RADIO NETWORK

Chuck Barrett (play-by-play) Quinn Grovey (analyst) Geno Bell (reporter)

#### **SIRIUS XM RADIO**

Channel 109 or 192 App 963

#### **COACHING STAFF**

#### **ON THE FIELD** (Year at Arkansas)

Sam Pittman - Head Coach (4th)

Jimmy Smith - Asscoiate HC/Running Backs (4th) Scott Fountain - Assistant. HC/Special Teams (4th)

Marcus Woodson - Co-Defensive Coordinator (1st)

Deke Adams - Defensive Line (2nd) Kenny Guiton - Wide Receivers (3rd)

Cody Kennedy - Offensive Line (3rd)

Deron Wilson - Secondary (1st)

#### IN THE BOOTH

Dan Enos - Offensive Coordinator/QBs (1st) Travis Williams - Defensive Coordinator (1st) Morgan Turner - Tight Ends (1st)

#### **FOUR DOWNS**

DL Zach Williams (4.5 sacks), LB Chris Paul Jr. (4.0 sacks) and DL Landon Jackson (3.0 sacks) helped the Hogs >>>>>> total 42 sacks in 2022, breaking the program's single-season sack record.

QB KJ Jefferson completed 204-of-304 (68.0%) pass attempts for 2,648 yards and 24 touchdowns in 2022, finishing the year with the program's second-best single-season completion percentage.

>>>>>

SEC-leading nine games last season. The Hogs averaged 236.7 rushing vards per game in 2022, which ranked second in the SEC and seventh nationally.

Arkansas rushed for 200 yards in an

RB Raheim Sanders finished second in the SEC in rushing yards (1,443) last season. He is the only returning player in the country to eclipse 1,400 rushing yards and 250 receiving yards in 2022.















## **WESTERN CAROLINA** VS. ARKANSAS



WESTERN CAROLINA CATAMOUNTS (0-0, 0-0 SoCon) STATS Perform FCS/FCS Coaches Poll: NR/NR

Head Coach: Kerwin Bell (Florida, '98) Career Record: 103-54 (15th season)

Record at Western Carolina: 10-12 (3rd season)

ARKANSAS RAZORBACKS (0-0, 0-0 SEC)

AP/Coaches: RV/RV

Head Coach: Sam Pittman (Pittsburg State, '86)

Career Record: 19-17 (4th season) Record at Arkansas: Same

#### THE RUNDOWN

- · Arkansas opens the 2023 campaign under fourth-year head coach Sam Pittman against Western Carolina on Saturday, Sept. 2, at War Memorial Stadium in Little Rock, Ark. Kickoff is scheduled for noon on SEC Network+/ESPN+.
- The Razorbacks are 152-62-4 all-time, including a 1-0 mark in the Pittman era, at War Memorial Stadium, the program's home venue in Central Arkansas since 1948.
- Entering 2023, Arkansas comes off its second consecutive bowl victory and its second consecutive winning season, a feat not accomplished by the program since 2015-16 when the Hogs won 15 games with victories in the Texas Bowl and Liberty Bowl. From 2021-22, Arkansas has won 16 games with victories in the Outback Bowl and Liberty Bowl.
- Under Pittman, the Hogs have been invited to a bowl game in three consecutive seasons. Pittman is one of only four Arkansas coaches in program history to begin their tenures with three consecutive bowl berths, joining Lou Holtz (1977-79), Ken Hatfield (1984-86) and Houston Nutt (1998-2000).
- QB KJ Jefferson, who passed for 2,648 yards and 24 touchdowns with 640 rushing yards and nine scores on the ground in 2022, is poised to rewrite a large portion of the Árkansas record book as he heads into his third season as the Razorbacks' full-time starter. Jefferson, the first Arkansas guarterback to earn preseason All-SEC accolades since 2012, sits inside the career top 10 in school history in completions (436 - No. 7), yards (5,816 - No. 7), touchdown passes (48 - No. 6), 300-yard passing games (5 - No. 3), total plays (1,028 - No. 6), total yards (7,245 - No. 5) and touchdown responsibility (67 - No. 4).
- RB Raheim 'Rocket' Sanders is coming off one of the greatest seasons by an Arkansas running back in recent memory after rushing for 10 touchdowns and 1,443 yards fourth-most in a single season in school history - in 2022. Sanders, the first Arkansas running back to earn preseason first-team All-SEC recognition since 2012, is just the second Razorback to ever run for 1,400+ yards and return to school the following year, joining the legendary Darren McFadden, who ran for a then school record 1,647 yards in 2006 before breaking his own record in 2007 with 1,830 yards.
- DB Hudson Clark and LB Chris 'Pooh' Paul Jr. are the Hogs' leading returning tacklers, combining for 129 total stops and 12.0 tackles for loss in 2022. Paul also racked up four sacks, helping the Arkansas defense total 42 sacks on the year and break the program's single-season sack record.



**PASSING** 

204/300 (68.0%)


2,648 YDS

24 TD/5 INT

RUSHING

**222 ATT** 

10 TD



# 1,443 YDS

## **TACKLES**

**67 TOTAL** 

4.0 TFL

1 INT



## **TACKLES**

**62 TOTAL** 

8.0 TFL

4.0 SACKS





















## THE GAME: ARKANSAS vs. WESTERN CAROLINA

#### **INSIDE THE SERIES**

All-Time Record: N/A In Fayetteville: N/A In Little Rock: N/A

Most points scored by Arkansas: N/A Most points scored by Western Carolina:  $\ensuremath{\mathsf{N}}/\ensuremath{\mathsf{A}}$ Largest margin of victory by Arkansas: N/A Largest margin of victory by Western Carolina: N/A Longest win streak by Arkansas: N/A Longest win streak by Western Carolina: N/A

#### **SERIES HISTORY**

UA/Opp Rank Site Sept. 2, 2023 RV/NR Little Rock, Ark. Result

## 2022 STATISTICAL BREAKDOWN: ARKANSAS vs. WCU

Arkansas	Rank: SEC (FB		WCU	Rank: SoCon (FCS)
32.5	6 (34)	Scoring Offense	31.9	4 (31)
30.6	13 (100)	Scoring Defense	31.9	8 (89)
471.4	5 (15)	Total Offense	485.4	1 (6)
465.2	14 (123)	Total Defense	390.5	5 (71)
236.7	2 (7)	Rushing Offense	184.3	4 (32)
170.5	9 (93)	Rushing Defense	182.7	7 (91)
234.7	8 (62)	Passing Offense	301.1	2 (7)
294.7	14 (130)	Passing Defense	207.7	2 (43)
17.9	10 (98)	Kickoff Return Avg.	19.3	6 (70)
9.5	7 (35)	Punt Return Avg.	5.8	7 (79)
29:21	8 (75)	Time of Possession	30:48	3 (41)
.459	4 (21)	3rd Down Conv. Pct.	.407	6 (54)
.450	13 (118)	3rd Down Conv. Pct. Defense	.455	9 (103)
36.4	14 (107)	Net Punting	38.1	2 (20)
0.00	6 (66)	Turnover Margin	-1.45	9 (118)
9	7 (38)	Fumbles Recovered	4	8 (104)
11	8 (96)	Fumbles Lost	6	4 (42)
9	7 (78)	Passes Intercepted	6	8 (105)
18	8 (66)	Turnovers Gained	10	9 (113)
18	6 (55)	Turnovers Lost	26	8 (112)
156.6	4 (17)	Passing Efficiency	149.8	3 (20)
146.6	13 (113)	Pass Efficiency Defense	144.9	7 (90)
6.38	7 (80)	Fewest Penalties Per Game	7.9	9 (108)
55.5	7 (75) <b>F</b>	ewest Yards Penalized Per Game	77.4	9 (115)
3.2	1(7)	Sacks	2.9	2 (11)
2.4	10 (80)	Sacks Allowed	1.9	5 (54)
6.1	6 (55)	Tackles for Loss	5.8	4 (60)
6.5	9 (93)	Tackles for Loss Allowed	5.3	4 (40)
311	5 (23)	First Downs	272	3 (20)
295	12 (114)	First Downs Allowed	245	5 (87)
.831	10 (69)	Red Zone Offense	.776	7 (76)
.870	11 (92)	Red Zone Defense	.864	8 (99)

## **2022 INDIVIDUAL STATS**

					WESTERN CAROLINA					
Att.	Yds.	Avg.		TD	Rushing	Att.	Yds.	Avg.		TD
222	1,443	6.5		10	Desmond Reid	119	826	6.9		4
158	640	4.1		9	TJ Jones	86	423	4.9		4
87	414	4.8		3	Carlos Davis	68	221	3.3		0
Comp.	Att.	Yds.	1	TD/INT	Passing	Comp.	Att.	Yds.	1	TD/INT
204	300	2,648		24/5	Carlos Davis	148	220	1,837		16/13
					Cole Gonzales	102	161	1,336		11/7
Rec.	Yds.	Avg.		TD						
59	702	11.9		3	Receiving	Rec.	Yds.	Avg.		TD
47	901	19.2		8	Raphael Williams	47	658	14.0		6
28	271	9.7		2	Censere Lee	36	634	17.6		6
					David White Jr.	20	384	19.2		5
No.	Yds.	Avg.		Long						
38	1,424	37.5		51	Punting	No.	Yds.	Avg.		Long
					Brandon Dickerson	31	1,355	43.7		61
No.	Yds.	Avg.	TD	Long						
15	149	9.9	1	82	Punt Returns	No.	Yds.	Avg.	TD	Long
					AJ Colombo	14	124	8.9	0	39
No.	Yds.	Avg.	TD	Long						
8	127	15.9	0	34	Kickoff Returns	No.	Yds.	Avg.	TD	Long
					Terrence Horne	18	380	21.1	0	39
TD	FG	PAT		Total						
-	13-16	50-50		89	Scoring	TD	FG	PAT		Points
12	-	1		74	Richard McCollum	-	17-19	40-41		91
UT-AT	TT	TFL		Other	Tackles	UT-AT	TT	TFL		Other
40-63	103	13.5-51	9.5	SK, 3 FF	Andreas Keaton	47-25	72	1.5-1	2 IN	T, 5 PBU
37-57	92	4.5-20	2.0 \$	SK, 3 PBU	Hayward McQueen Jr.	32-27	59	3.0-9		1.0 SK
42-31	73	2.0-8		5 PBU	Va Lealaimatafao	26-26	52	2.0-18	2.0	SK, 2 FF
33-34	67	4.0-9	1 IN	T, 11 PBU	Mateo Sudipo	26-20	46	3.0-11	2.0 S	SK, 6 PBU
38-24	62	8.0-38			KJ Milner	24-21	45	7.0-32	6.0 9	SK,1PBU
32-23	55	4.0-8			Fd Jones IV	20-18	38			
	222 158 87 Comp. 204 Rec. 59 47 28 No. 38 No. 15 No. 8 TD - 12 UT-AT 40-63 37-57 42-31 33-34 38-24	222 1,443 158 640 87 414  Comp. Att. 204 300  Rec. Yds. 59 702 47 901 28 271  No. Yds. 15 149  No. Yds. 8 127  TD FG 13-16 12  UT-AT TT 40-63 103 37-57 92 42-31 73 33-34 67 38-24 62	222 1,443 6.5 158 640 4.1 87 414 4.8  Comp. Att. Yds. 204 300 2,648  Rec. Yds. Avg. 59 702 11.9 47 901 19.2 28 271 9.7  No. Yds. Avg. 15 149 9.9  No. Yds. Avg. 15 149 9.9  TD FG PAT 13-16 50-50 12 1  UT-AT TT TFL 40-63 103 13.5-51 37-57 92 4.5-20 42-31 73 2.0-8 33-34 67 4.0-9 38-24 62 8.0-38	222 1,443 6.5 158 640 4.1 87 414 4.8  Comp. Att. Yds. 204 300 2,648  Rec. Yds. Avg. 59 702 11.9 47 901 19.2 28 271 9.7  No. Yds. Avg. 38 1,424 37.5  No. Yds. Avg. 15 149 9.9 1  No. Yds. Avg. TD 15 149 9.9 1  No. Yds. Avg. TD 21 15.9 0  TD FG PAT 21 13-16 50-50 21 1  UT-AT TT TFL 40-63 103 13.5-51 9.5 37-57 92 4.5-20 20.5 42-31 73 2.0-8 33-34 67 4.0-9 1IN 38-24 62 8.0-38 4.0	222         1,443         6.5         10           158         640         4.1         9           87         414         4.8         3           Comp.         Att.         Yds.         TD/INT           204         300         2,648         24/5           Rec.         Yds.         Avg.         TD           59         702         11.9         3           47         901         19.2         8           28         271         9.7         2           No.         Yds.         Avg.         Long           38         1,424         37.5         51           No.         Yds.         Avg.         TD         Long           15         149         9.9         1         82           No.         Yds.         Avg.         TD         Long           8         127         15.9         0         34           TD         FG         PAT         Total         74           UT-AT         TT         TFL         Other           40-63         103         13.5-51         9.5 SK, 3FF           37-57	Att.         Yds.         Avg.         TD         Rushing           222         1,443         6.5         10         Desmond Reid           158         640         4.1         9         TJ Jones           87         414         4.8         3         Carlos Davis           Comp.         Att.         Yds.         TD/INT         Passing           204         300         2,648         24/5         Carlos Davis           Cole Gonzales         Cole Gonzales         Cole Gonzales           Receiving         Raphael Williams         Censere Lee         David White Jr.           No.         Yds.         Avg.         Long         Brandon Dickerson           No.         Yds.         Avg.         TD Long         Punting         Brandon Dickerson           No.         Yds.         Avg.         TD Long         Kickoff Returns         AJ Colombo           No.         Yds.         Avg.         TD Long         Kickoff Returns         Terrence Horne           TD         FG         PAT         Total         Scoring         Richard McCollum           UT-AT         TT         TFL         Other         Andreas Keaton         Hayward McQueen Jr.         Va Le	Att.         Yds.         Avg.         TD         Rushing         Att.           222         1,443         6.5         10         Desmond Reid         119           158         640         4.1         9         TJ Jones         86           87         414         4.8         3         Carlos Davis         68           Comp.         Att.         Yds.         TD/INT         Passing         Comp.           204         300         2,648         24/5         Carlos Davis         148           Cole Gonzales         102         Cole Gonzales         102           Rec.         Yds.         Avg.         TD           47         901         19.2         8         Raphael Williams         47           28         271         9.7         2         Censere Lee         36         David White Jr.         20           No.         Yds.         Avg.         Long         Brandon Dickerson         31           15         149         9.9         1         82         Punting         No.           No.         Yds.         Avg.         TD Long         Kickoff Returns         No.           15         149	Att.         Yds.         Avg.         TD         Rushing         Att.         Yds.           222         1,443         6.5         10         Desmond Reid         119         826           158         640         4.1         9         TJ Jones         86         423           87         414         4.8         3         Carlos Davis         68         221           Comp.         Att.         Yds.         TD/INT         Passing         Comp.         Att.           Rec.         Yds.         Avg.         TD         Carlos Davis         148         220           Cole Gonzales         102         161           Rec.         Yds.         Avg.         TD         Receiving         Rec.         Yds.            47         901         19.2         8         Raphael Williams         47         658           28         271         9.7         2         Censere Lee         36         634           David White Jr.         20         384           No.         Yds.         Avg.         TD Long           8         127         15.9         0         34           Kickoff Returns	Att.         Yds.         Avg.         TD         Rushing         Att.         Yds.         Avg.         6.5         10         Desmond Reid         119         826         6.9         119         826         6.9         119         826         6.9         119         826         6.9         119         826         6.9         119         826         6.9         119         826         6.9         119         826         6.9         119         826         6.9         119         33         121         120	Att.         Yds.         Avg.         TD         Rushing         Att.         Yds.         Avg.           222         1,443         6.5         10         Desmond Reid         119         826         6.9           158         640         4.1         9         TJ Jones         86         423         4.9           87         414         4.8         3         Carlos Davis         68         221         3.3           Comp.         Att.         Yds.         TD/INT         Passing         Comp.         Att.         Yds.         Avg.           204         300         2,648         24/5         Carlos Davis         148         220         1,837           Cole Gonzales         102         161         1,336         1,336         142         161         1,336           Rec.         Yds.         Avg.         TD         Receiving         Rec.         Yds.         Avg.           28         271         9.7         2         Censere Lee         36         634         17.6           David White Jr.         20         384         19.2         38         1,424         37.5         51         Punting         N





# LAST MEETING: N/A

## **IN DEPTH CHART: OFFENSE**

	2 Androw Americana III 6-4-201 B-S-		DEC	VDC	
WD	<b>2 Andrew Amrstrong     6-4, 201, R-Sr.</b> Transfer from D2 Texas A&M Commerce, where he played two seasons appearing in 20 games with 13 starts Jumped	2022 TAMC 2021 TAMC	<b>REC</b> 62 15	YDS 1020 297	<b>TD</b> 13 3
	onto the scene with 62 catches for 1,020 yards and 13 scores in 2022.	Totals	77	1317	16
	17 Tyrone Broden     6-7, 195, R-Sr.	2022 BG 2021 BG 2020 BG	<b>REC</b> 32 36	YDS 506 596	<b>TD</b> 7 5
	Transfer from Bowling Green State, where he played in 32 games with 21 starts over four seasons Arrived in ARK in time to participate in spring drills Detroit native was a 3-star prospect from W. Bloomfield HS.	2020 BG 2019 BG Totals	6 0 74	97 0 1199	0 0 12
	16 Isaiah Sategna     5-11, 180, R-Fr.	Totals	REC	YDS	TD
	Consensus four-star prospect by 247Sports, Rivals and ESPN Member of Rivals250, coming in as the No. 159 overall	2022 Totals	2	12 12	0
1 1 1 1 1 1 1 1 1 1 1 1 1 1 1 1 1 1 1	prospect in the nation Named 2021-22 Gatorade Arkansas Boys Track & Field Athlete of the Year.  -OR- 13 Jaedon Wilson    6-3, 179, R-So.	Totalo	REC	YDS	TD
	Caught 3 passes for 49 yards last season playing in 8 games and logging time on offense and special teams Snagged	2022 2021	3	49 0	0
TM	a 2-point conversion pass in Liberty Bowl win Former 3-star recruit out of DeSoto HS (Texas).	Totals	3	49	0
	72 Andrew Chamblee     6-6, 304, R-Fr.	2022	<b>GP</b> 0		GS
\\\\\\\\\\\\\\\\\\\\\\\\\\\\\\\\\\\\\	Impressed coaches during preseason camp Former 4-star prospect Rated No. 2 player in Arkansas High school teammates with ARK DL Nico Davillier at Maumelle (Ark.) HS.	Totals	35		1
(7.5)	-OR- 51 Devon Manuel     6-9, 310, R-So.		GP		GS
TM	Played in 1 game last season, seeing action in win at Auburn Consensus 3-star recruit out of Sunset, La., where he	2022 Totals	1		0
	also played basketball. 62 Brady Latham     6-5, 312, R-Sr.		GP		GS
	Voted a team captain Team-best 36 straight starts having started every game the last 3 seasons Preseason 2nd	2022 2021 2020	13 13 10		3
	team All-SEC (Coaches, Media) Earned 3rd team All-SEC from PFF last season Pronounced lay-them.	2019 Totals	3 39		36
	67 Josh Street     6-6, 311, R-So.	2022	GP		GS
	Former walk-on from Bentonville, Ark. earned scholarship this preseason Played in all 13 games last season, primarily on special teams Can also play center.	2022 Totals	13 13		0
	55 Beaux Limmer     6-5, 307, R-Sr.	2022	<b>GP</b> 13	1	GS 3
	24 straight starts (23 at RG) Preseason 3rd Team All-American (Athlon, Phil Steele), Preseason 1st Team All-SEC	2021 2020 2019	13 6 4	1	i i
	(Athlon), 2nd Team (Coaches, Phil Steele) Earned 3rd Team All-America from PFF in 2022, 2nd team All-SEC (AP, PFF).	Totals	36	2	9
	<b>56 Amaury Wiggins     6-3, 310, R-So.</b> Transfer from Coffeyville CC, where he played in four games last year at center Earned first-team honors in the	2022 COF	<b>GP</b> 4		GS D
	Kansas Jayhawk Community College Conference Can also play guard.	Totals	4		0
	78 Joshua Braun     6-6, 348, R-Jr.	2022 FLA	<b>GP</b> 2		GS D
KG G	Transfer from Florida, where he played in 26 games Saw time at both guard spots for Gators Originally committed to play at Georgia when Coach Pittman was OL coach for UGA Married to Azucena.	2021 FLA 2020 FLA Totals	13 11 26		) )
	53 Ty'Kieast Crawford     6-5, 326, Sr.	2022	<b>GP</b>		GS
	Started his first game at ARK vs. LSU Played 2020 season at Charlotte, playing in 6 games and starting 3 Originally	2021 2020	13	i	3
	committed to Arkansas out of high school.  75 Patrick Kutas     6-5, 313, So.	Totals	31		
DT A	Played in all 13 games as a true freshman, primarily on special teams 4-star recruit out of Christian Brothers HS in	2022	<b>GP</b> 13	(	GS )
	Memphis, Tenn. playing both offensive line and defensive line.	Totals	13	(	1
	76 E'Marion Harris     6-7, 292, R-Fr.	2022	GP		GS
	Played in 2 games during his freshman season, including the majority of the Liberty Bowl win over Kansas Son of former Razorback Elliott Harris.	2022 Totals	2		)
	1 KJ Jefferson     6-3, 247, R-Sr.	2022	C-A-I 204-300-5	YDS 2648 2676	<b>TD</b> 24 21
	Preseason 1st team All-SEC (Athlon), 2nd team All-SEC (Coaches, Media, Phil Steele) Enters senior season in career Top	2021 2020 2019	198-294-4 20-41-0 14-31-1	2676 295 197	21 3 0
	10 at Arkansas in pass attempts, completions, passing yards, TD passes, total plays, total yards and TD responsibility.  6 Jacolby Criswell    6-1, 230, R-Jr.	Totals	436-666-10	5816	48
	Transfer from North Carolina, where he played three seasons as the Tar Heels' back-up QB Arkansas native is from	2022 UNC 2021 UNC 2020 UNC	C-A-I 2-6-0 13-21-1 3-4-1	YDS 9 179 16	<b>TD</b> 0 1 0
	Morrilton, Ark., where he was a 4-star prospect and No. 2 player in Arkansas Arkansas Gatorade POY in 2019.	Totals	18-31-2	204	1
DD M	<b>5 Raheim Sanders</b>     6-2, 242, Jr.  Voted a team captain Only returning player in the nation with 1400+ yards rushing and 250+ yards receiving First	2022	<b>ATT</b> 222	YDS 1443	<b>TD</b>
RD M	Razorback to rush for 1400+ yards and return to school since Darren McFadden Nickname is Rocket.	2021 Totals	114 336	578 2021	5 15
	0 AJ Green     5-11, 205, Jr.	2022	<b>ATT</b> 87	YDS 414	<b>TD</b>
	Ran for a career-best 414 yards as a sophomore Ran for a career-high 99 yards and a score in Liberty Bowl win over Kansas to cap 2022 season Former 4 star prospect and No. 2 player in Oklahoma.	2021 Totals	47 134	227 641	1
	9 Luke Hasz    6-3, 242, Fr.	ioidis			TD
	Highest rated recruit in ARK class according to ESPN 4-star TE and No. 3 TE in the nation according to ESPN Caught	2023 Totals	<b>REC</b> 0	<b>YDS</b> 0	<b>TD</b> 0
	35 passes for 597 yards and 9 TDs as a senior at Bixby HS Twin brother Dylan is a DB for the Hogs Pronounced HAZ.	Totals	0	0	0
	44 Francis Sherman     6-3, 247, Sr.  Transfer from Louisville where he played three seasons Played in all 13 games during 2022 season, making a pair of	2022 LOU 2021 LOU	<b>REC</b> 1 0	YDS 13 0	<b>TD</b> 0 0
	starts Played TE and DE at Bay HS in Bay Village, Ohio.	2020 LOU Totals	3 4	19 32	1
	4 Isaac TeSlaa     6-4, 216, Sr.	2022 HIL	<b>REC</b> 68 45	YDS 1325	<b>TD</b>
	Transfer from D2 Hillsdale College in Michigan Named the 2022 GMAC Offensive Player of the Year Named to Bruce Feldman's Freaks List during preseason (10-5 broad jump, 38" vertical) Pronounced teh-SLAW.	2021 HIL 2020 HIL Totals	45 5 118	698 93 2116	7 0 20
	88 Davion Dozier     6-4, 205, Fr.		REC	YDS	TD
	A 4-star prospect according to Rivals and On3 Rated the No. 22 player in Alabama and the No. 43 wide receiver in	2023 Totals	0 0	0 0	0
	the country by Rivals.	ividiS	U	U	U

#### IN DEPTH CHART: DEFENSE

2022 2021 LSU Totals	<b>U-A-T</b> 9-14-23 0-0-0 9-14-23	<b>TFL</b> 3.5 0.0 3.5	3.0 0.0 3.0
2022 PIT 2021 PIT 2020 PIT 2019 PIT	U-A-T 11-8-19 17-9-26 8-5-13 8-6-14	5.5 6.5 7.0 4.0	SACK 2.5 5.5 4.0 2.0
Totals 2022 2021 2020	45-28-73 <b>U-A-T</b> DNP - Injured 6-18-24 4-7-11 10-25-35	23.0 <b>TFL</b> 3.0 0.0	14.0 SACK 1.0 0.0
Totals 2022 LT 2021 LT 2020 LT 2019 LT	10-25-35 U-A-T 18-6-24 11-14-25 8-15-23 0-0-0	3.0 <b>TFL</b> 4.0 4.0 1.5	1.0 SACK 2.0 1.0 0.5
2019 El Totals 2022 2021 2020 2019	37-35-72 <b>U-A-T</b> 8-11-19 7-20-27 12-15-27 1-3-4	0.0 9.5 <b>TFL</b> 4.0 4.0 3.0 0.0	0.0 3.5 <b>SACK</b> 2.0 1.0 2.5 0.0
Totals 2022 2021 Totals	28-49-77 <b>U-A-T</b> 9-22-31 0-1-1 9-23-32	11.0 <b>TFL</b> 2.5 0.0 2.5	5.5 <b>SACK</b> 1.0 0.0 1.0
2022 MIZ 2021 MIZ 2020 MIZ 2020 MIZ 2019 MIZ	U-A-T 15-5-20 23-11-34 18-5-23 DNP - redshirt	TFL 3.0 2.0 10.0	1.0 SACK 1.0 3.5 6.0
Totals 2022 2021 2020 2019	62-22-84 <b>U-A-T</b> 11-23-34 7-16-23 9-13-22 6-6-12	19.0 <b>TFL</b> 6.5 5.5 1.5 0.0	11.5 SACK 4.5 2.5 1.0 0.0
Totals 2022 2021	33-58-91 <b>U-A-T</b> 38-24-62 0-1-1	13.5 <b>TFL</b> 8.0 0.0	8.0 <b>SACK</b> 4.0 0.0
Totals 2022 CIN 2021 CIN 2020 CIN	38-25-63 <b>U-A-T</b> 25-45-70 9-14-23 0-2-2	8.0 TFL 6.5 0.5 0.0	4.0 SACK 2.0 0.5 0.0
Totals 2022 Totals	34-61-95 <b>U-A-T</b> 8-4-12 8-4-12	7.0 <b>TFL</b> 0.5 0.5	2.5 <b>SACK</b> 0.0 0.0
2023 Totals	<b>U-A-T</b> 0-0-0 0-0-0	TFL 0.0 0.0	SACK 0.0 0.0
2022 2021 LSU 2020 LSU Totals	<b>U-A-T</b> 43-9-52 26-6-32 8-1-9 77-16-93	TFL 1.0 2.0 0.0	INT 4 1 0 5
<b>Bishop</b> 2022 2021 2020 2019	U-A-T 1-1-2 8-7-15 8-9-17 15-7-22	TFL 0.0 0.0 1.0 1.0	INT 0 0 0
Totals 2022 BAY 2021 BAY 2020 BAY 2019 BUT	32-24-56 U-A-T 41-39-80 29-4-33 2-1-3 52-18-70	2.0 TFL 10.0 2.0 0.0 3.0	0 INT 1 3 0 3
Totals 2022 2021 2020 2019	124-62-186 U-A-T 7-8-15 8-6-14 1-0-1 1-1-2	15.0 <b>TFL</b> 0.0 0.0 0.0 0.0	7 INT 0 1 0 0
Totals 2022 2021 2020 Totals	17-15-32 <b>U-A-T</b> 33-34-67 9-13-22 32-15-47 74-62-136	0.0 <b>TFL</b> 4.0 1.0 1.0 6.0	1 INT 1 0 3 4
2022 2021 Totals	<b>U-A-T</b> 18-17-35 9-15-24 27-32-59	TFL 2.5 2.0 4.5	INT 0 0
2022 Totals	<b>U-A-T</b> 0-0-0 0-0-0	<b>TFL</b> 0.0 0.0	INT 0 0
Stewart 2022 TCU 2021 TCU 2020 TCU 2019 TCU Totals	U-A-T 13-1-14 5-0-5 6-3-9 14-4-18 38-8-46	TFL 0.0 0.0 1.5 0.0 1.5	INT 0 1 0 0 0
2022 BAY 2021 BAY Totals	U-A-T 12-4-16 2-2-4 14-6-20	1.5 1.5 0.5 2.0	INT 0 0
2023 Totals	<b>U-A-T</b> 0-0-0 0-0-0	<b>TFL</b> 0.0 0.0	INT 0 0

#### 40 Landon Jackson | 6-7, 281, Jr.

Voted a team captain by his teammates ... Represented ARK at SEC Media Days ... Transfer from LSU, played in 5 games as a true freshman in 2021 ... 4-star prospect out of Texarkana, Texas where he was the No. 7 DE in the nation.

#### 6 John Morgan III ||| 6-2, 270, R-Sr.

Transfer from Pitt, where he played in 53 games (8 starts) over 5 seasons for the Panthers ... Practiced with the Hogs during spring drills after transferring ... His 14.0 career sacks are most on ARK roster.

#### 9 Taurean Carter ||| 6-3, 303, R-Sr.

Missed the 2022 season while recovering from knee surgery, injured knee during 2022 spring game ... Appeared in all 13 games in 2021 with 24 tackles ... Pronounced tour-ee-an.

#### 93 Keivie Rose | 6-3, 303, R-Sr.

Transfer from Louisiana Tech ... Played 4 seasons for the Bulldogs, appearing in 35 games ... Did not participate in spring practices at Arkansas, arriving in the summer ... Pronounced KEE-vee.

#### 50 Eric Gregory ||| 6-4, 318, R-Sr.

Played in all 13 games with a career-high 10 starts in 2022, making 19 tackles and matching his career-high with 4.0 TFLs ... Has played in every game each of last 2 years (26) ... Has played both DT and DE in his career.

#### 5 Cam Ball ||| 6-5, 319, R-So.

Saw action in all 13 games during his redshirt freshman season, making 31 stops with 2.5 TFLs ... Earned start in Liberty Bowl win over Kansas, recording his first career sack ... Played in 2 games a true freshman in 2021.

#### 7 Trajan Jeffcoat ||| 6-4, 281, \*R-Sr.

Voted a team captain ... Transfer from Missouri, played in 48 games (30 starts) ... Earned 1st Team All-SEC honors (AP, Coaches) in 2020 ... Preseason 4th team All-SEC (Phil Steele) ... His 11.5 career sacks are 2nd most on ARK team.

#### 56 Zach Williams | 6-4, 250, \*Sr.

Made a career-best 34 tackles last season to go with career-bests in TFLs (6.5) and sacks (4.5) ... Son of former Arkansas linebacker Rickey Williams (1984-87) ... 1 of 7 Hogs to broad jump 10+ feet this offseason.

#### 27 Chris Paul Jr. | 6-1, 233, R-So.

Made 62 tackles with 8.0 TFLs in 13 games as a redshirt freshman ... Earned 2nd team Freshman All-America status (The Athletic, PFN) and Freshman All-SEC ... Saw action in four games as a true freshman in 2021, making one tackle .

#### -OR- 28 Jaheim Thomas ||| 6-4, 240, R-Jr.

Transfer from Cincinnati played in 29 games with 1 start for the Bearcats before transferring to ARK ... Posted career year in 2022 with 70 tackles, 6.5 TFLs and 2 sacks ... Former 4-star recruit and No. 5 recruit out of Ohio in 2019.

#### 36 Jordan Crook | 6-0, 220, So.

Played in all 13 games as a true freshman, earning start in Liberty Bowl victory ... Made 12 stops in first campaign, including 7 in Liberty Bowl win over Kansas ... No. 9 player in Dallas Metro according to Dallas Morning News.

#### 22 Brad Spence | 6-2, 237, Fr.

Enrolled early and participated in spring drills ... 3-star recruit out of Klein Forest HS (Texas) where he was No. 26 ILB in the nation (ESPN) ... 1 of 3 true freshman to make initial 2-deep on defensive side (Jaylon Braxton, TJ Metcalf).

#### 2 Dwight McGlothern || 6-2, 188, Sr.

1st team preseason All-SEC (Coaches, Athlon) ... Forced 6 turnovers (4 INTs, 2 FFs) with a career-best 52 tackles in his first season at ARK ... Transfer from LSU, where he played in 17 games with 6 starts in 2 seasons.

11 LaDarrius Bishop ||| 6-0, 183, \*R-Sr. -OR- 25 Kee'yon Stewart ||| 6-, 185, R-Sr. Slowed by a knee injury in 2022 playing in just 2 games ... Nickname is DaeDae ... Cousin of former Hog and current Jacksonville Jag Montaric Brown ... Stewart started 8 games and played in 30 games over 4 seasons at TCU.

#### 13 Alfahiym Walcott ||| 6-2, 210, \*Sr.

Transfer from Baylor, where he was a 2nd team Big 12 performer for the Bears in 2022, making a career-best 80 tackles ... Began his career at Butler CC, spending 2 seasons there, playing in 1 (70 tackles and 3 INTs in 13 games).

#### 4 Malik Chavis ||| 6-2, 194, R-Sr.

Started 6 games and played in 12 as a junior in 2022, primarily at safety ... Made a career-high 15 tackles ... Intercepted his first career pass in his first career start vs. UAPB in 2021 ... Pronounced chav-is (rhymes with have).

#### 17 Hudson Clark | 6-2, 188, R-Sr.

Earned 1st team All-SEC honors from USA Today last season after recording career marks in games (13), starts (10) and tackles (67) ... Former walk-on burst onto scene in 2020 with 3 INTs vs. Ole Miss ... Both parents are U of A grads.

#### -OR- 8 Jayden Johnson | 6-2, 206, Jr.

Made 7 starts and played in 12 games as a sophomore in 2022, making a career-best 35 stops ... Split time at safety and nickel ... Three-star prospect out of Cedartown, Ga. ... Played QB, WR, RB, CB and safety in high school.

#### 15 Jaheim Singletary | 6-2, 187, R-Fr.

Former 5-star recruit transferred from Georgia following spring practice ... Played in 3 games at UGA during freshman season to preserve redshirt ... No. 3 CB and No. 5 prospect in Florida according to ESPN.

#### 16 Jaylon Braxton | 6-0, 185, Fr. -OR- 25 Kee'yon Stewart | 6-, 185, R-Sr.

Braxton is highest rated recruit in ARK class according to 247Sports ... Stewart started 8 games and played in 30 games over 4 seasons at TCU.

#### 1 Lorando Johnson | 6-0, 193, R-Jr.

Transfer from Baylor, where he played in 19 games with 13 starts in 2 seasons ... Participated in spring practice at Arkansas following transfer ... Former 4-star prospect out of Lancaster HS (Texas) ... Nickname is Snaxx.

#### 18 TJ Metcalf III 6-1, 206, Fr.

4-start recruit out of Pinson Valley HS (Alabama), where he was ranked the No. 33 safety in the nation and 23rd best prospect in Alabama ... 1 of 3 true freshman to make initial 2-deep on defense (Brad Spence, Jaylon Braxton).











































## RAZORBACK TRENDS

Neutral   7-6		2022	Characte	D!!!!
At Home	Overall	<b>2022</b>		
Neutral				
Neutral				
September   3-1				3-1
October         2-2         W2         5-7           November         1-3         L1         5-6           December/January         1-0         W2         2-2           vs. SEC         3-5         L1         10-16           vs. Non-Conference         4-1         W1         9-1           vs. Ranked Opponents         2-5         W1         5-13           Record in Games         Decided by 7 pts or less         2-4         W1         4-9           Decided by 3 pts or less         1-4         W1         3-8           During the day         5-5         W1         3-8           At night         2-1         W1         6-4           Record When Scoring         W2         2-1           Less than 21 points         7-3         W3         1.7-1           30+ points         7-0         W8         2-5           50+ points         5-0         W6         8-2           50+ points         5-0         W6         8-2           50+ points         5-0         W6         8-2           50+ points         0-1         L1         6-1           Less than 21 points         0-1         L1         6-1 </td <td></td> <td></td> <td></td> <td></td>				
November	September	3-1	L1	7-2
December/January				5-7
vs. SEC				
vs. Nanked Opponents         2-5         WI         9-13           Record in Games         Pecided by 7 pts or less         2-4         WI         4-9           Decided by 3 pts or less         1-4         WI         3-8           During the day         5-5         WI         3-13           At night         2-1         WI         6-4           Record When Scoring         Less than 21 points         0-3         L3         2-6           21+ points         7-3         WI         17-1         3-3         3-6           30+ points         7-0         WB         12-5         40+ points         5-0         W6         8-2         50+ points         7-0         WB         12-5         40+ points         5-0         W6         8-2         50+ points         7-0         WB         8-2         50+ points         9-0         W2         2-1         W2         2-1         W2         12-1         4-1         4-1         6-1         11         6-1         12         4-2         W2         2-1         12-1         4-2         W2         15-5         9-0         W8         8-2         2-1         4-2         W2         15-5         W1         4-1         4-1 <td>December/January</td> <td>1-0</td> <td>W2</td> <td>2-2</td>	December/January	1-0	W2	2-2
vs. Nanked Opponents         2-5         WI         9-13           Record in Games         Pecided by 7 pts or less         2-4         WI         4-9           Decided by 3 pts or less         1-4         WI         3-8           During the day         5-5         WI         3-13           At night         2-1         WI         6-4           Record When Scoring         Less than 21 points         0-3         L3         2-6           21+ points         7-3         WI         17-1         3-3         3-6           30+ points         7-0         WB         12-5         40+ points         5-0         W6         8-2         50+ points         7-0         WB         12-5         40+ points         5-0         W6         8-2         50+ points         7-0         WB         8-2         50+ points         9-0         W2         2-1         W2         2-1         W2         12-1         4-1         4-1         6-1         11         6-1         12         4-2         W2         2-1         12-1         4-2         W2         15-5         9-0         W8         8-2         2-1         4-2         W2         15-5         W1         4-1         4-1 <td>VC CEC</td> <td>2 E</td> <td>11</td> <td>10.16</td>	VC CEC	2 E	11	10.16
Record in Games    Decided by 7 pts or less   2-4   WI   3-8     Decided by 3 pts or less   1-4   WI   3-8     During the day   5-5   WI   3-13     At night   2-1   WI   6-4     Record When Scoring    Less than 21 points   7-3   WI   17-11     30+ points   7-0   W8   12-5     40+ points   5-0   W6   8-2     50+ points   7-0   W2   2-1     Record When Allowing    Less than 14 points   0-1   L1   6-1     Less than 12 points   0-1   L1   9-1     21+ points   7-5   WI   10-16     Record When Allowing    Less than 14 points   0-1   L1   9-1     21+ points   7-5   WI   10-16     Record When    Scoring first   4-2   W2   15-5     Opponents score first   3-4   L2   4-12     Leading after the 10   5-2   W2   4-15     Trailing after the 10   0-0   WI   2-1     Leading after the 10   0-0   WI   2-1     Leading after the 30   1-6   L6   1-14     Tied at halftime   1-4   L4   5-13     Tied after the 30   1-6   L6   1-14     Tied after the 30   1-6   L6   L6     Trailing after the 30   1-6   L6     Trailing after the 30   1-6   L6     Trailing after the 30   1-6   L6				
Record in Games    Decided by 7 pts or less   2-4   WI   4-9     Decided by 7 pts or less   1-4   WI   3-8     During the day   5-5   WI   13-13     At night   2-1   WI   6-4     Record When Scoring    Less than 21 points   7-3   WI   17-11     30+ points   7-3   WI   17-11     30+ points   7-0   W8   12-5     40+ points   5-0   W6   8-2     50+ points   5-0   W1   10-16     Record When Allowing    Less than 14 points   0-1   L1   9-1     Less than 14 points   0-1   L1   9-1     21+ points   7-5   WI   10-16     Record When    Scoring first   4-2   W2   15-5     Opponents score first   3-4   L2   4-12     Leading after the 10   5-2   W2   14-5     Trailing after the 10   2-4   L2   3-11     Tied after the 10   0-0   W1   2-1     Leading at halftime   1-4   L4   5-13     Tied after the 30   1-6   L6   1-14     Tied after				
Decided by 7 pts or less	vs. named opponents		•••	0 10
Decided by 3 pts or less	Record in Games			
During the day         5-5         WI         13-13           At night         2-1         WI         6-4           Record When Scoring         Less than 21 points         0-3         L3         2-6           21+ points         7-3         WI         17-11           30+ points         7-0         W8         12-5           50+ points         5-0         W6         8-2           50+ points         2-0         W2         2-1           Record When Allowing         Less than 14 points         0-1         L1         9-1           Less than 12 points         0-1         L1         9-1           21+ points         7-5         WI         10-16           Record When         Record When         Record Wing Test of Test         3-4         L2         4-12           Leading after the 10         5-2         W2         14-5         17-13         19-16           Record When         Record Miditime         1-4         L4         5-13         11         9-1           Leading after the 10         5-2         W2         14-5         13-1         14-1         14-1         14-1         14-1         14-1         14-1         14-1	Decided by 7 pts or less			
Record When Scoring				
Record When Scoring  Less than 21 points 7-3 W1 17-11 30-points 7-0 W8 12-5 40-points 5-0 W6 8-2 50+points 5-0 W6 8-2 50+points 5-0 W2 2-1  Record When Allowing  Less than 14 points 0-1 L1 9-1 21+points 7-5 W1 10-16 11 9-1 21+points 7-5 W1 10-16 12 1-points 7-5 W1				
Less than 21 points	At night	2-1	WI	6-4
Less than 21 points	Pacard When Scaring			
21+ points		0-3	13	2-6
30+ points				
## Record When Allowing Less than 14 points	30+ points			
Record When Allowing	40+ points			8-2
Less than 14 points		2-0	W2	2-1
Less than 14 points	•			
Record When   Scoring first				
Record When    Scoring first				
Record When  Scoring first  Opponents score first  13-4				
Scoring first   4-2   W2   15-5	21+ points	7-5	W1	10-16
Scoring first   4-2   W2   15-5	Pocard When			
Opponents score first         3-4         L2         4-12         Leading after the 10         5-2         W2         14-5           Trailing after the 10         2-4         L2         3-11           Trailing after the 10         0-0         WI         2-1           Leading at halftime         1-4         L4         5-13           Trailing at halftime         0-0         L2         0-0           Leading after the 30         6-0         WI4         17-2           Trailing after the 30         1-6         L6         1-14           Tied after the 30         1-6         L6         1-14           Tied after the 30         1-0         W2         2-0           Record With         Less than 400 yards total offense         0-3         L3         5-6           400+ yards total offense         7-3         W2         14-11           500+ yards total offense         7-3         W2         14-11           100+ yards total offense         2-0         W2         3-1           Less than 100 yards rushing         0-0         L2         1-3           100+ yards rushing         7-2         W4         13-7           200+ yards rushing         7-2         W4		1-2	W2	15-5
Leading after the 10				
Trailing after the IQ				
Tied after the 10				
Trailing at halftime         1-4         L4         5-13           Tied at halftime         0-0         L2         0-0           Leading after the 30         6-0         WII4         17-2           Trailing after the 30         1-6         L6         1-14           Tred after the 30         0-0         L1         1-1           In overtime games         1-0         W2         2-0           Record With           Less than 400 yards total offense         0-3         L3         5-6           400+ yards total offense         7-3         W2         14-11           500+ yards total offense         5-0         W6         7-2           600+ yards total offense         2-0         W2         3-1           Less than 100 yards rushing         0-0         L2         1-3           100+ yards rushing         7-6         W1         18-14           200+ yards rushing         7-6         W1         18-14           200+ yards passing         2-3         W1         7-5           200+ yards passing         5-3         W1         12-12           300+ yards passing         5-3         W1         12-12           300+ yards passing		0-0		2-1
Tied at halftime         0-0         L2         0-0           Leading after the 30         6-0         Wil4         17-2           Trailing after the 30         1-6         L6         1-14           Tied after the 30         0-0         L1         1-1           In overtime games         1-0         W2         2-0           Record With         Less than 400 yards total offense         0-3         L3         5-6           400+ yards total offense         7-3         W2         14-11           500+ yards total offense         5-0         W6         7-2           600+ yards total offense         2-0         W2         3-1           100+ yards rushing         0-0         L2         1-3           100+ yards rushing         7-6         W1         18-14           200+ yards rushing         7-2         W4         13-7           200+ yards rushing         2-0         W3         4-1           Less than 200 yards passing         2-3         W1         7-5           200+ yards passing         2-0         W3         3-1           200+ yards passing         2-0         W2         3-4           400+ yards passing         2-0         W2		6-2	W1	14-4
Leading after the 30	Trailing at halftime	1-4		5-13
Trailing after the 30         1-6         L6         1-14           Tied after the 30         0-0         L1         1-1           In overtime games         1-0         W2         2-0           Record With           Less than 400 yards total offense         7-3         W2         14-11           500+ yards total offense         7-3         W2         14-11           500+ yards total offense         2-0         W2         3-1           Less than 100 yards rushing         0-0         L2         1-3           100+ yards rushing         7-6         W1         18-14           200+ yards rushing         7-2         W4         13-7           300+ yards rushing         2-0         W3         4-1           Less than 200 yards passing         2-0         W3         4-1           Less than 200 yards passing         2-0         W2         3-4           400+ yards passing         2-0         W2         3-4           400+ yards passing         0-0         L2         0-0           A 300-yard passer         2-0         W2         3-4           400+ yards passing         0-0         W2         3-4           400+ yards passing				0-0
Tied after the 30				
Record With   Less than 400 yards total offense				
Record With         Respect With With Company of the Stan Adol Oyards total offense         0-3         L3         5-6           400+ yards total offense         7-3         W2         14-11           500+ yards total offense         2-0         W2         3-1           600+ yards total offense         2-0         W2         3-1           100+ yards total offense         2-0         W2         3-1           100+ yards rushing         7-6         WI         18-14           200+ yards rushing         7-2         W4         13-7           300+ yards rushing         2-0         W3         4-1           1ess than 200 yards passing         2-0         W3         4-1           200+ yards passing         2-0         W2         3-4           400+ yards passing         2-0         W2         3-4           400+ yards passing         0-0         L2         0-0           400+ yards passing         0-0         W6         0-0           200+ total yards         7-				
Less than 400 yards total offense         0-3         L3         5-6           400+ yards total offense         7-3         W2         14-11           500+ yards total offense         5-0         W6         7-2           600+ yards total offense         2-0         W2         3-1           Less than 100 yards rushing         0-0         L2         1-3           100+ yards rushing         7-6         W1         18-14           200+ yards rushing         7-2         W4         13-7           200+ yards passing         2-0         W3         4-1           Less than 200 yards passing         2-3         W1         7-5           200+ yards passing         2-3         W1         7-5           300+ yards passing         2-0         W2         3-4           400+ yards passing         0-0         L2         0-0           400+ yards passing         0-0         L2         0-0           A 100-yard passer         2-0         W2         3-4           A 100-yard passer         2-0         W2         3-4           A 100-yard passer         2-0         W2         3-4           A 100-yard yards         7-6         W1         19-17	iii over tiille galiles	1-0	WZ	2-0
Less than 400 yards total offense         0-3         L3         5-6           400+ yards total offense         7-3         W2         14-11           500+ yards total offense         5-0         W6         7-2           600+ yards total offense         2-0         W2         3-1           Less than 100 yards rushing         0-0         L2         1-3           100+ yards rushing         7-6         W1         18-14           200+ yards rushing         7-2         W4         13-7           200+ yards passing         2-0         W3         4-1           Less than 200 yards passing         2-3         W1         7-5           200+ yards passing         2-3         W1         7-5           300+ yards passing         2-0         W2         3-4           400+ yards passing         0-0         L2         0-0           400+ yards passing         0-0         L2         0-0           A 100-yard passer         2-0         W2         3-4           A 100-yard passer         2-0         W2         3-4           A 100-yard passer         2-0         W2         3-4           A 100-yard yards         7-6         W1         19-17	Record With			
400+ yards total offense         7-3         W2         14-11           500+ yards total offense         5-0         W6         7-2           600+ yards total offense         2-0         W2         3-1           Less than 100 yards rushing         0-0         L2         1-3           100+ yards rushing         7-6         W1         18-14           200+ yards rushing         2-0         W3         4-1           Less than 200 yards passing         2-3         W1         7-5           200+ yards passing         2-3         W1         7-5           200+ yards passing         2-0         W2         3-4           400+ yards passing         2-0         W2         3-4           400+ yards passing         0-0         W6         0-0		0-3	L3	5-6
500+ yards total offense         5-0         W6         7-2           600+ yards total offense         2-0         W2         3-1           Less than 100 yards rushing         0-0         L2         1-3           100+ yards rushing         7-6         WI         18-14           200+ yards rushing         2-0         W3         4-1           Less than 200 yards passing         2-0         W3         4-1           200+ yards passing         5-3         WI         12-12           300+ yards passing         2-0         W2         3-4           400+ yards passing         0-0         L2         0-0           400+ yards passing         0-0         W2         3-4           400+ yards passing         0-0         W6         0-0           200+ tall yards         7-5         WI         10-7           40				14-11
Less than 100 yards rushing         0-0         L2         1-3           100+ yards rushing         7-6         WI         18-14           200+ yards rushing         7-2         W4         13-7           300+ yards rushing         2-0         W3         4-1           Less than 200 yards passing         2-3         WI         7-5           200+ yards passing         2-0         W2         3-4           400+ yards passing         0-0         U2         0-0           400+ yards passing         0-0         U2         0-0           A 300-yard passer         2-0         W2         3-4           A 100-yard rusher         7-3         W4         10-7           Record When Allowing           Less than 200 total yards         0-0         W6         0-0           200+ total yards         7-6         WI         19-17           300+ total yards         7-6         WI         19-17           400+ total yards         7-5         WI         14-16           400+ total yards         7-5         WI         10-12           Less than 100 rush yards         3-1         WI         6-1           200+ rush yards         1-2		5-0	W6	7-2
100+ yards rushing				3-1
200+ yards rushing   7-2    W4    13-7    300+ yards rushing   2-0    W3    4-1    2-0    2-3    W1    7-5    2-0    W2    3-4    400+ yards passing   2-0    W2    3-4    400+ yards passing   0-0    L2    0-0    W2    3-4    4100-yard rusher   7-3    W4    10-7    3-4    4100-yard rusher   7-3    W4    10-7    3-4    4100-yard rusher   7-3    W4    10-7    3-4    4100-yard rusher   7-5    W1    19-17    300+ total yards   7-6    W1    19-17    300+ total yards   7-5    W1    14-16    400+ total yards   7-5    W1    14-16    400+ total yards   7-3    W1    10-12    400+ rush yards   3-1    W1    6-1    100+ rush yards   3-1    W1    6-1    100+ rush yards   3-1    W1    6-1    100+ rush yards   3-1    W1    3-8    1200+ pass yards   3-2    L1    3-8    1200+ pass yards   3-2    L1    3-8    1400-yard yards   3-1    W2    7-4    400+ pass yards   3-1    W2    7-4    400+ pass yards   3-1    W1    2-2    4    300-yard passer   3-1    W2    7-4    4    400-yard rusher   1-5    L1    4-9    4    400-yard rusher   1-5    L1    3-8    1-9    4    4    4    4    4    4    4				
300+ yards rushing   2-0   W3   4-1	100+ yards rushing			
Less than 200 yards passing 2-3 W1 7-5 200+ yards passing 5-3 W1 12-12 300+ yards passing 2-0 W2 3-4 400+ yards passing 0-0 L2 0-0 A 300-yard passer 2-0 W2 3-4 A 100-yard rusher 7-3 W4 10-7 Record When Allowing  Less than 200 total yards 0-0 W6 0-0 200+ total yards 7-6 W1 19-17 300+ total yards 7-5 W1 14-16 400+ total yards 7-5 W1 14-16 100+ rush yards 3-1 W1 6-1 100+ rush yards 1-2 L1 3-8 200+ rush yards 1-2 L1 3-8 200+ rush yards 1-2 L1 3-8 200+ pass yards 7-4 W1 12-13 300+ pass yards 7-4 W1 12-13 300+ pass yards 1-1 W1 2-2 400+ pass yards 1-1 W1 2-2 A 100-yard rusher 1-5 L1 4-9 Record When Having  Record When Having  No turnovers 2-0 W4 7-4 Less than 3 turnovers 1-0 W1 1-2 No takeaways 2-3 L1 3-8 Less than 3 takeaways 3-6 L3 11-17 No takeaways 3-6 L3				
200+ yards passing         5-3         W1         12-12           300+ yards passing         2-0         W2         3-4           400+ yards passing         0-0         L2         0-0           A 300-yard passer         2-0         W2         3-4           A 100-yard rusher         7-3         W4         10-7           Record When Allowing           Less than 200 total yards         0-0         W6         0-0           200+ total yards         7-5         W1         14-16           400+ total yards         7-5         W1         10-12           Less than 100 rush yards         3-1         W1         6-1           100+ rush yards         4-5         L1         3-16           200+ rush yards         1-2         L1         3-8           200+ pass yards         7-4         W1         12-13           300+ pass yards         5-1         W2         7-4           400+ pass yards         5-1         W2         7-4	Loce than 200 yards naccing			
300+ yards passing   2-0   W2   3-4	200+ vards passing			
A00+ yards passing	300+ vards passing			
A 300-yard passer 2-0 W2 3-4 A 100-yard rusher 7-3 W4 10-7  Record When Allowing Less than 200 total yards 7-6 W1 19-17 300+ total yards 7-5 W1 14-16 400+ total yards 7-5 W1 10-12 Less than 100 rush yards 3-1 W1 6-1 100+ rush yards 4-5 L1 13-16 200+ rush yards 1-2 L1 3-8 Less than 200 pass yards 0-2 L2 7-4 200+ pass yards 7-4 W1 12-13 30+ pass yards 5-1 W2 7-4 400+ pass yards 1-1 W1 2-2 A 300- yard passer 5-1 W2 7-4 A 100-yard rusher 1-5 L1 4-9  Record When Having No turnovers 2-0 W4 7-4 Less than 3 turnovers 6-6 W1 18-15 3 or more turnovers 1-0 W1 1-2 No takeaways 2-3 L1 3-8 Less than 3 takeaways 3-6 L3 11-17 3 or more takeaways 4-0 W10 8-0 Win turnover battle 5-0 W12 12-0 More than 30:00 TOP 2-2 W1 7-4 More than 30:00 TOP 2-2 W1 7-4	400+ vards passing			0-0
A 100-yard rusher         7-3         W4         10-7           Record When Allowing         Less than 200 total yards         0-0         W6         0-0           200+ total yards         7-6         W1         19-17           300+ total yards         7-5         W1         14-16           400+ total yards         7-3         W1         10-12           Less than 100 rush yards         3-1         W1         6-1           100+ rush yards         1-2         L1         3-8           200+ rush yards         1-2         L1         3-8           200+ pass yards         1-2         L1         3-8           300+ pass yards         7-4         W1         12-13           300+ pass yards         1-1         W1         2-2           4-00+ pass yards         1-1         W1         2-2           A 100-yard rusher         1-5         L1         4-9           Record When Having         No turnovers         2-0         W4         7-4           Less than 3 turnovers         2-0         W4         7-4           Less than 3 turnovers         6-6         W1         18-15           3 or more turnovers         1-0         W1	A 300-yard passer			3-4
Less than 200 total yards         0-0         W6         0-0           200+ total yards         7-6         WI         19-17           300+ total yards         7-5         WI         14-16           400+ total yards         7-3         WI         10-12           Less than 100 rush yards         3-1         WI         6-1           100+ rush yards         4-5         LI         3-8           Less than 200 pass yards         1-2         LI         3-8           Less than 200 pass yards         7-4         WI         12-13           300+ pass yards         5-1         W2         7-4           400+ pass yards         1-1         WI         2-2           4-00 pass yards         1-1         WI         2-2           A 100-yard passer         5-1         W2         7-4           A 100-yard rusher         1-5         LI         4-9           Record When Having         No turnovers         2-0         W4         7-4           Less than 3 turnovers         6-6         WI         18-15           3 or more turnovers         1-0         WI         1-2           No takeaways         2-3         LI         3-8		7-3	W4	10-7
Less than 200 total yards         0-0         W6         0-0           200+ total yards         7-6         WI         19-17           300+ total yards         7-5         WI         14-16           400+ total yards         7-3         WI         10-12           Less than 100 rush yards         3-1         WI         6-1           100+ rush yards         4-5         LI         3-8           Less than 200 pass yards         1-2         LI         3-8           Less than 200 pass yards         7-4         WI         12-13           300+ pass yards         5-1         W2         7-4           400+ pass yards         1-1         WI         2-2           4-00 pass yards         1-1         WI         2-2           A 100-yard passer         5-1         W2         7-4           A 100-yard rusher         1-5         LI         4-9           Record When Having         No turnovers         2-0         W4         7-4           Less than 3 turnovers         6-6         WI         18-15           3 or more turnovers         1-0         WI         1-2           No takeaways         2-3         LI         3-8				
200+ total yards				
300+ total yards         7-5         W1         14-16           400+ total yards         7-3         W1         10-12           Less than 100 rush yards         3-1         W1         6-1           100+ rush yards         4-5         L1         13-16           200+ rush yards         1-2         L1         3-8           Less than 200 pass yards         0-2         L2         7-4           200+ pass yards         7-4         W1         12-13           300+ pass yards         5-1         W2         7-4           400+ pass yards         1-1         W1         2-2           A 300-yard passer         5-1         W2         7-4           A 100-yard rusher         1-5         L1         4-9           Record When Having           No turnovers         2-0         W4         7-4           Less than 3 turnovers         6-6         W1         18-15           3 or more turnovers         1-0         W1         1-2           Less than 3 takeaways         2-3         L1         3-8           Less than 3 takeaways         3-6         L3         11-17           3 or more takeaways         4-0         W10				
400+ total yards         7-3         W1         10-12           Less than 100 rush yards         3-1         W1         6-1           100+ rush yards         4-5         L1         13-16           200+ rush yards         1-2         L1         3-8           Less than 200 pass yards         0-2         L2         7-4           200+ pass yards         5-1         W2         7-4           400+ pass yards         1-1         W1         2-2           A 300-yard passer         5-1         W2         7-4           A 100-yard rusher         1-5         L1         4-9           Record When Having         W         V         V           No turnovers         2-0         W4         7-4           Less than 3 turnovers         6-6         W1         18-15           3 or more turnovers         1-0         W1         1-2           No takeaways         2-3         L1         3-8           Less than 3 takeaways         3-6         L3         11-17           3 or more takeaways         4-0         W10         8-0           Win turnover battle         5-0         W12         2-0           Lost turnover battle				
Less than 100 rush yards         3-1         W1         6-1           100+ rush yards         4-5         L1         13-16           200+ rush yards         1-2         L1         3-8           Less than 200 pass yards         0-2         L2         7-4           200+ pass yards         7-4         W1         12-13           300+ pass yards         1-1         W1         2-2           400+ pass yards         1-1         W1         2-2           A 100-yard passer         5-1         W2         7-4           A 100-yard rusher         1-5         L1         4-9           Record When Having           No turnovers         2-0         W4         7-4           Less than 3 turnovers         6-6         W1         18-15           3 or more turnovers         1-0         W1         1-2           No takeaways         2-3         L1         3-8           Less than 3 takeaways         3-6         L3         11-17           3 or more takeaways         4-0         W10         8-0           Win turnover battle         5-0         W12         12-0           Lost turnover battle         2-4         L2 <td< td=""><td></td><td></td><td></td><td></td></td<>				
100+ rush yards         4-5         L1         13-16           200+ rush yards         1-2         L1         3-8           Less than 200 pass yards         0-2         L2         7-4           200+ pass yards         7-4         WI         12-13           300+ pass yards         1-1         WI         2-2           A 300-yard passer         5-1         W2         7-4           A 100-yard rusher         1-5         L1         4-9           Record When Having           No turnovers         2-0         W4         7-4           Less than 3 turnovers         6-6         WI         18-15           3 or more turnovers         1-0         WI         1-2           No takeaways         2-3         L1         3-8           Less than 3 takeaways         3-6         L3         11-17           3 or more takeaways         4-0         WIO         8-0           Win turnover battle         5-0         WI2         12-0           Lost turnover battle         2-4         L2         2-7           Turnovers even         0-2         L2         5-10           More than 30:00 TOP         2-2         WI         7-4<				
200+ rush yards         1-2         L1         3-8           Less than 200 pass yards         0-2         L2         7-4           200+ pass yards         7-4         W1         12-13           300+ pass yards         5-1         W2         7-4           400+ pass yards         1-1         W1         2-2           A 300-yard passer         5-1         W2         7-4           A 100-yard rusher         1-5         L1         4-9           Record When Having           No turnovers         2-0         W4         7-4           Less than 3 turnovers         6-6         W1         18-15           3 or more turnovers         1-0         W1         1-2           Less than 3 takeaways         2-3         L1         3-8           Less than 3 takeaways         3-6         L3         11-17           3 or more takeaways         4-0         W10         8-0           Win turnover battle         5-0         W12         12-0           Lost turnover battle         2-4         L2         2-7           More than 30:00 TOP         2-2         W1         7-4				
Less than 200 pass yards         0-2         L2         7-4           200+ pass yards         7-4         WI         12-13           300+ pass yards         5-1         W2         7-4           400+ pass yards         1-1         WI         2-2           A 300-yard passer         5-1         W2         7-4           A 100-yard rusher         1-5         L1         4-9           Record When Having           No turnovers         2-0         W4         7-4           Less than 3 turnovers         6-6         WI         18-15           3 or more turnovers         1-0         WI         1-2           Less than 3 takeaways         2-3         L1         3-8           Less than 3 takeaways         3-6         L3         11-17           3 or more takeaways         4-0         WIO         8-0           Win turnover battle         5-0         WI2         2-2           Lost turnover battle         2-4         L2         2-7           Turnovers even         0-2         L2         5-10           More than 30:00 TOP         2-2         WI         7-4				
200+ pass yards         7-4         W1         12-13           300+ pass yards         5-1         W2         7-4           400+ pass yards         1-1         W1         2-2           4 00- yard passer         5-1         W2         7-4           A 100-yard passer         5-1         W2         7-4           A 100-yard rusher         1-5         L1         4-9           Record When Having           No turnovers         2-0         W4         7-4           Less than 3 turnovers         6-6         W1         18-15           3 or more turnovers         1-0         W1         1-2           No takeaways         2-3         L1         3-8           Less than 3 takeaways         3-6         L3         11-17           3 or more takeaways         4-0         W10         8-0           Win turnover battle         5-0         W12         12-0           Lost turnover battle         2-4         L2         2-7           Turnovers even         0-2         L2         5-10           More than 30:00 TOP         2-2         W1         7-4				7-4
300+ pass yards         5-1         W2         7-4           400+ pass yards         1-1         W1         2-2           A 300-yard passer         5-1         W2         7-4           A 100-yard rusher         1-5         L1         4-9           Record When Having           No turnovers         2-0         W4         7-4           Less than 3 turnovers         6-6         W1         18-15           3 or more turnovers         1-0         W1         1-2           No takeaways         2-3         L1         3-8           Less than 3 takeaways         3-6         L3         11-17           3 or more takeaways         4-0         W10         8-0           Win turnover battle         5-0         W12         12-0           Lost turnover battle         2-4         L2         2-7           Turnovers even         0-2         L2         5-10           More than 30:00 TOP         2-2         W1         7-4				12-13
400+ pass yards         1-1         W1         2-2           A 300-yard passer         5-1         W2         7-4           A 100-yard rusher         1-5         L1         4-9           Record When Having           No turnovers         2-0         W4         7-4           Less than 3 turnovers         6-6         W1         18-15           3 or more turnovers         1-0         W1         1-2           No takeaways         2-3         L1         3-8           Less than 3 takeaways         3-6         L3         11-17           3 or more takeaways         4-0         W10         8-0           Win turnover battle         5-0         W12         12-0           Lost turnover battle         2-4         L2         2-7           Turnovers even         0-2         L2         5-10           More than 30:00 TOP         2-2         W1         7-4	300+ pass vards	5-1	W2	7-4
A 300-yard passer 5-1 W2 7-4 A 100-yard rusher 1-5 L1 4-9 Record When Having  No turnovers 2-0 W4 7-4 Less than 3 turnovers 1-0 W1 1-2 No takeaways 2-3 L1 3-8 Less than 3 takeaways 3-6 L3 11-17 3 or more takeaways 4-0 W10 8-0 W10 turnover battle 5-0 W12 12-0 Lost turnover battle 2-4 L2 2-7 Turnovers even 0-2 L2 5-10 More than 30:00 TOP 2-2 W1 7-4	400+ pass yards	1-1	W1	2-2
Record When Having           No turnovers         2-0         W4         7-4           Less than 3 turnovers         6-6         W1         18-15           3 or more turnovers         1-0         W1         1-2           No takeaways         2-3         L1         3-8           Less than 3 takeaways         3-6         L3         11-17           3 or more takeaways         4-0         W10         8-0           Win turnover battle         5-0         W12         12-0           Lost turnover battle         2-4         L2         2-7           Turnovers even         0-2         L2         5-10           More than 30:00 TOP         2-2         W1         7-4	A 300-yard passer	5-1	W2	7-4
No turnovers         2-0         W4         7-4           Less than 3 turnovers         6-6         WI         18-15           3 or more turnovers         1-0         WI         1-2           No takeaways         2-3         L1         3-8           Less than 3 takeaways         3-6         L3         11-17           3 or more takeaways         4-0         WIO         8-0           Win turnover battle         5-0         WI2         12-0           Lost turnover battle         2-4         L2         2-7           Turnovers even         0-2         L2         5-10           More than 30:00 TOP         2-2         WI         7-4	A 100-yard rusher	1-5	L1	4-9
No turnovers         2-0         W4         7-4           Less than 3 turnovers         6-6         WI         18-15           3 or more turnovers         1-0         WI         1-2           No takeaways         2-3         L1         3-8           Less than 3 takeaways         3-6         L3         11-17           3 or more takeaways         4-0         WIO         8-0           Win turnover battle         5-0         WI2         12-0           Lost turnover battle         2-4         L2         2-7           Turnovers even         0-2         L2         5-10           More than 30:00 TOP         2-2         WI         7-4	Decord When Header			
Less than 3 turnovers         6-6         WI         18-15           3 or more turnovers         1-0         WI         1-2           No takeaways         2-3         LI         3-8           Less than 3 takeaways         3-6         L3         11-17           3 or more takeaways         4-0         WIO         8-0           Win turnover battle         5-0         WI2         12-0           Lost turnover battle         2-4         L2         2-7           Turnovers even         0-2         L2         5-10           More than 30:00 TOP         2-2         WI         7-4		2.0	VAL A	7 /
3 or more turnovers         1-0         W1         1-2           No takeaways         2-3         L1         3-8           Less than 3 takeaways         3-6         L3         11-17           3 or more takeaways         4-0         W10         8-0           Win turnover battle         5-0         W12         12-0           Lost turnover battle         2-4         L2         2-7           Turnovers even         0-2         L2         5-10           More than 30:00 TOP         2-2         W1         7-4				
No takeaways         2-3         L1         3-8           Less than 3 takeaways         3-6         L3         11-17           3 or more takeaways         4-0         Wi0         8-0           Win turnover battle         5-0         Wi2         12-0           Lost turnover battle         2-4         L2         2-7           Turnovers even         0-2         L2         5-10           More than 30:00 TOP         2-2         WI         7-4				
Less than 3 takeaways         3-6         L3         11-17           3 or more takeaways         4-0         Wi0         8-0           Win turnover battle         5-0         Wi2         12-0           Lost turnover battle         2-4         L2         2-7           Turnovers even         0-2         L2         5-10           More than 30:00 TOP         2-2         WI         7-4				
3 or more takeaways         4-0         WI0         8-0           Win turnover battle         5-0         WI2         12-0           Lost turnover battle         2-4         L2         2-7           Turnovers even         0-2         L2         5-10           More than 30:00 TOP         2-2         WI         7-4				11-17
Win turnover battle         5-0         WI2         12-0           Lost turnover battle         2-4         L2         2-7           Turnovers even         0-2         L2         5-10           More than 30:00 TOP         2-2         WI         7-4				8-0
Lost turnover battle         2-4         L2         2-7           Turnovers even         0-2         L2         5-10           More than 30:00 TOP         2-2         W1         7-4				12-0
Turnovers even         0-2         L2         5-10           More than 30:00 TOP         2-2         W1         7-4				2-7
	Turnovers even			5-10
Less than 30:00 TOP 5-4 W1 12-13				7-4
	Less than 30:00 TOP	5-4	W1	12-13

## RAZORBACK NOTEBOOK

#### **HEAD HOG**

- Fourth-year head coach Sam Pittman leads Arkansas into 2023 on the heels of its second straight bowl appearance.
- Pittman has led the Razorbacks to seven or more wins in back-to-back consecutive seasons as well as bowl eligibility in each of the last three seasons
- Pittman is the fourth Arkansas head coach in history to lead the Razorbacks to bowl eligibility in each of their first three seasons on the job, joining Lou Holtz (1977-79), Ken Hatfield (1984-86) and Houston Nutt (1998-2000).
- The 2023 season opener against Western Carolina marks Pittman's 37th game as the head coach at Arkansas. Of those 37 games, 32 have been against an opponent from the SEC, a Power 5 foe and/or an opponent ranked in the AP Top 25 poll.
- Arkansas has beat five ranked FBS opponents in the Pittman era. Since his first season in 2020, 25 of Arkansas' 34 FBS foes have either been ranked or received votes in the national polls.



Sam Pittman is the fourth Arkansas head coach in history to lead the Razorbacks to bowl eligiblity in each of their first three seasons, joining Lou Holtz, Ken Hatfield and Houston Nutt.

#### QB<sub>1</sub>

- QB KJ Jefferson, the unquestioned leader of the Arkansas offense, is set to be the full-time starter for a third consecutive season this fall and make his 27th career start under center in the 2023 season opener against Western Carolina.
- Arkansas has a 16-8 record including two bowl victories in games that Jefferson has started over the past two seasons.
- Voted a captain by his teammates for the third consecutive season, Jefferson is just the second three-time team captain

in school history. He follows Herbert Fishback, a three-time team captain from 1895-97 - the second, third and fourth years of the program's existence.

- Jefferson has led the Hogs to a bowl game in back-to-back seasons, highlighted by a nine-win season in 2021 - their most wins in a year since 2011. He led the Razorbacks to their first bowl game win since the 2016 Liberty Bowl and their first New Year's Day bowl game win since the 2000 Cotton Bowl.
- In 2022, Jefferson passed for 2,648 yards and 24 scores with just five interceptions, completing 68% of his passes and surpassing his 2021 percentage (67.3%) for the secondbest all-time single-season mark at Arkansas.
- Jefferson also totaled 640 rushing yards and nine scores on the ground. He was one of only two FBS quarterbacks with such prolific passing and rushing numbers in 2022:

#### Dual-Threat Quarterback Comparison

#### Arkansas QB KJ Jefferson

- » 68% completion rate (2nd highest in school history)
- » 24 passing touchdowns (T-6th most in school history)
- » 9 rushing touchdowns
- » 2,648 passing yards (8th most in school history)
- » 640 rushing yards

UCLA QB Dorian Thompson-Robinson

- » 69.6% completion rate
- » 27 passing touchdowns
- » 12 rushing touchdowns
- » 3,154 passing yards
- » 646 rushing yards
- Jefferson enters the 2023 season with his name all over the program's all-time records, having already cracked the career top 10 lists for: pass attempts (666 - No. 8), pass completions (436 - No. 7), passing yards (5,816 - No. 7), touchdown passes (48 - No. 6), total plays (1,028 - No. 6), total yards (7,245 - No. 5) and touchdown responsibility (67 - No. 4).
- The closest school record in Jefferson's sights is touchdown responsibility. Jefferson has accounted for 67 touchdowns - 48 passing and 19 rushing - from 2019-22 and is 10 shy of matching QB Matt Jones' program record of 77 touchdowns combined - 53 passing and 24 rushing - from 2001-04. Jefferson's 48 career touchdown passes rank sixth behind QB Brandon Allen's record of 64 by 16, a his 5,816 passing yards are less than 2,000 yards shy of QB Tyler Wilson's career mark of 7,765.
- On the ground, Jefferson is the first Arkansas quarterback to rush for 500 or more yards in back-to-back seasons since QB Matt Jones, who rushed for 500 or more yards in four consecutive seasons from 2001-04.



2021, KJ Jefferson has been a catalyst for the

Arkansas offense and has proven to be one of the

most dynamic playmakers in the entire country.

## RAZORBACK NOTEBOOK

#### **RUNNIN' RAZORBACKS**

- Led by the four-headed monster of RB Raheim Sanders, QB KJ Jefferson, RB AJ Green and RB Rashod Dubinion, Arkansas rushing attack was one of the nation's most explosive last season.
- No rushing attack in the SEC brings back more production from last year than the Razorbacks.
- The quartet of Sanders (1,443 yards, 10 touchdowns), Jefferson (640 yards, nine touchdowns), Green (414 yards, three touchdowns) and Dubinion (293 yards, five touchdowns) accounted for 90.7% (2,788 yards) of the Razorbacks' 3,075 total rushing yards and 100% (27 touchdowns) of the Hogs' 27 total rushing touchdowns from a year ago.
- Arkansas finished the year ranked second in the SEC and seventh nationally in rushing, averaging 236.7 yards per game for a total of 3,075 rushing yards on the year.
- Arkansas totaled 200 or more rushing yards in nine of its 13 games games in 2022, led by a 100yard rusher in 10 of 13 games. Sanders recorded a team-leading seven 100-yard rushing games.
- The Hogs' nine 200-yard rushing games led the SEC and tied for third-most nationally.

#### **ROCKET MAN**

- RB Raheim 'Rocket' Sanders is one of the country's top running backs entering 2023.
- Sanders started all 13 games in 2022, emerging as one of the nation's premier running backs with 1,443 yards rushing and 10 touchdowns to go with 28 receptions for 271 yards and two scores.
- Sanders proved to be versatile out of the backfield, hauling in at least one pass in 11 of 13 games. Entering 2023, he is the team's leading returning receiver in receptions, yards and touchdowns.
- Sanders' 1,443 rushing yards are the fourth-most by a Razorback all-time and ranked second in the SEC and 13th nationally. Sanders finished the season as one of just 20 players at the FBS level to average of 100 yards rushing per game, averaging 111.0 yards per game.
- His 6.50 yards per carry last season were good for fifth-best in school history and represented the best yards per carry mark since RB Felix Jones set the school record (8.74 ypc) in 2007.
- Sanders has rushed for 100 yards eight times in his career, doing so seven times last season. He eclipsed the 100-yard mark in each of the first three games of the 2022 campaign, becoming the first Arkansas rusher to run for 100 yards in each of the first three games of a season since 2013.
- Sanders' seven 100-yard games in 2022 tied for the third-most in a season in school history. His eight career 100-yard games put him 11th all-time at Arkansas in just 26 career games.
- Last season, Sanders was one of only two SEC rushers to eclipse the 1,000-yard mark on the ground and total double-digit rushing touchdowns. Ole Miss RB Quinshon Judkins, who finished as the SEC's leading rusher, also accomplished the feat.
- Sanders led the SEC in both total yards from scrimmage (1,714) and total yards from scrimmage per game (131.8). Nationally, he ranked ninth and 12th, respectively, in total yards from scrimmage and total yards from scrimmage per game.
- Sanders was the only SEC player and one of just six FBS players with 1,400 or more rushing yards and 250 or more receiving yards last season:.

Player	School	Rushing Yards	Receiving Yards
RB Chase Brown	Illinois	1,643	240
RB Tyjae Spears	Tulane	1,581	256
RB Bijan Robinson	Texas	1,580	314
RB Deuce Vaughn	Kansas State	1,558	378
RB Keaton Mitchell	East Carolina	1,452	252
RB Raheim Sanders	Arkansas	1,443	271

- Sanders ran wild in the last year's win over Missouri State (Sept. 17), totaling 167 rushing yards and a score on 22 carries (7.6 avg.). He also hauled in two passes for 75 yards and a touchdown, becoming one of only two SEC players (Florida WR Percy Harvin) since 2000 to record 150+ rushing yards with a rushing score and 70+ receiving yards with a receiving score in a game.
- Sanders posted back-to-back games with 170+ yards rushing, going for 175 yards and two scores on 15 carries in win at BYU (Oct. 15) and followed up with 171 yards on 16 carries in win at Auburn (Oct. 29). His performance at Auburn garnered him his first SEC Offensive Player of the Week award.
- Sanders became the second Arkansas player in the past 25 seasons to have 200 rushing yards and three rushing touchdowns against a ranked opponent after exploding for 232 yards - fifthmost in Arkansas history – and three scores against No. 14 Ole Miss (Nov. 19) to earn his second SEC Offensive Player of the Week honor of the season. RB Darren McFadden also accomplished the feat in a 50-48 win over No. 1 LSU during the 2007 campaign.
- The Rockledge, Fla., native burst onto the scene in 2021, earning SEC All-Freshman honors from the league's coaches after rushing for 578 yards and five scores in 13 games. He was one of four Razorbacks rushers to run for 500 yards – a feat that had not happened at Arkansas since 1975.
- For his career, Sanders has totaled 2,021 rushing yards and 15 rushing touchdowns on 336 carries (6.0 ypc) over 26 games. He enters the 2023 season just 386 yards shy of matching RB Madre Hill's mark of 2,407 for 10th on Arkansas' career rushing yards list.





## **RAZORBACKS IN THE NFL**

# **#PR®HOGS**



Pos.

0L

#### As of Aug. 28, 2023 Name Hjalte Froholdt Feleipe Franks

ΤE LB **Drew Sanders** Jerry Jacobs DB Frank Ragnow 01 McTelvin Aaim DI Dan Skipper 0L Latavious Brini DB DB Montaric Brown Jeremiah Ledbetter DL Dalton Wagner 0L Trev Flowers DL **Hunter Henry** TE Deatrich Wise Jr. DL Jadon Haselwood WR Jonathan Marshall DL Armon Watts DL Brandon Allen QB Dre Greenlaw ΙB Matt Landers WR Treylon Burks WR Kamren Curl DB De'Jon Harris LB John Ridgeway DL

#### NFL Team

Arizona Cardinals Atlanta Falcons **Denver Broncos Detroit Lions** Detroit Lions Indianapolis Colts Indianapolis Colts Jacksonville Jaguars Jacksonville Jaguars Jacksonville Jaguars Las Vegas Raiders New England Patriots New England Patriots **New England Patriots** Philadelphia Eagles Pittsburgh Steelers Pittsburgh Steelers San Francisco 49ers San Francisco 49ers Seattle Seahawks Tennessee Titans

Washington Commanders Washington Commanders Washington Commanders Washington Commanders Washington Commanders

\* Reserve/Injured // ^ Practice Squad

Ricky Stromberg

Jonathan Williams



0L

#### THE HOG POD WITH BO MATTINGLY

Check out the Hog Pod with Bo Mattingly for great stories and insight about Razorback football, including episodes with AD Hunter Yurachek, head coach Sam Pittman, offensive coordinator Dan Enos, co-defensive coordinator Marcus Woodson, QB KJ Jefferson and RB Raheim Sanders and many others. Find The Hog Pod anywhere you get your podcasts, or visit ArkansasRazorbacks.com/TheHogPod.

## RAZORBACK NOTEBOOK

#### **DYNAMIC DUO**

- The best backfield in the SEC resides in Arkansas.
- **QB KJ Jefferson** and **RB Raheim Sanders** were among the league's best at their respective positions a year ago.
- As a tandem, Jefferson and Sanders combined for 5,001 all-purpose yards and 45 total touchdowns in 2022.
- The duo tallied 2,083 total rushing yards while also combining for 5.5 yards per carry and 19 rushing touchdowns to form one of the country's most elite 1-2 punches.
- Sanders narrowly missed on winning the SEC rushing title as a sophomore, finishing with 1,443 rushing yards – second to only Ole Miss RB Quinshon Judkins (1,567 rushing yards).
- Sanders' 6.5 yards per carry tied for the league's best.
- His 10 rushing touchdowns led the Razorbacks, one ahead of Jefferson's nine rushing touchdowns.
- Jefferson, meanwhile, has been responsible for 67 touchdowns 48 passing and 19 rushing and has passed for more than 2,600 yards and rushed for more than 600 yards each season since taking over as the full-time starter in 2021.



#### **WANTED: PASS CATCHERS**

- Arkansas is tasked with replacing five of the team's top six pass catchers from last season. WR Jadon Haselwood led the Razorbacks in receptions with 59, while WR Matt Landers led the squad in both receiving yards (901) and touchdowns (8).
- In total, the Hogs will need to replace 2,399 yards (78.6%), 167 receptions (72.3%) and 21 receiving touchdowns (80.8%).
- RB Raheim Sanders returns as the Razorbacks' leading receiver after posting 28 catches for 271 receiving yards with a pair of touchdowns in 2022. Sanders, who caught at least one pass in 11 of Arkansas' 13 games last season, has tallied 39 receptions for 380 yards and three touchdowns over 26 career games as a Hog.
- WR Bryce Stephens showed flashes last season with 9 catches for 109 yards and a touchdown, while WR Jaedon Wilson emerged late in the 2022 campaign, highlighted by a pair of catches for 47 yards against Kansas in the Liberty Bowl.
- Arkansas' top-five returning pass catchers, led by Sanders, are listed below in order of career receptions:

Rank	Player	Receptions	Receiving Yards	Receiving Touchdowns
1.	RB Raheim Sanders	39	380	3
2.	RB AJ Green	13	159	1
3.	<b>RB Rashod Dubinion</b>	12	108	1
	WR Bryce Stephens	12	114	1
5.	RB Dominique Johnson	7	71	1

- In addition to the returners, transfers **WR Andrew Armstrong** (Texas A&M-Commerce), **WR Tyrone Broden** (Bowling Green) and **WR Isaac TeSlaa** (Hillsdale College) will be counted on to provide veteran experience to the Hogs' wideout room.
- The Razorbacks' trio of wide receiver transfers, who have combined for 269 career receptions for 4,632 receiving yards and 47 receiving touchdowns, are listed below in order of career receptions:

Rank	Player	Receptions	Receiving Yards	Receiving Touchdowns
1.	WR Isaac TeSlaa (Hillsdale)	118	2,116	19
2.	WR Andrew Armstrong (TAMUC)	77	1,317	16
3.	WR Tyrone Broden (BGSU)	74	1,199	12

- TeSlaa was named the Great Midwest American Conference Offensive Player of the Year after hauling in 68 passes for 1,325 yards and 13 scores in 2022. He recorded seven 100-yard receiving games while averaging 120.5 receiving yards per game.
- Armstrong caught a team-leading 62 passes for a team-high 1,020 yards (16.5 ypc) and a team-best 13 touchdowns last season at Texas A&M-Commerce. The Dallas, Texas, native averaged 92.7 receiving yards per game and finished the season as Texas A&M-Commerce's first 1,000-yard receiver since 2014.
- Broden caught 32 passes for 506 yards and a team-high seven touchdowns at Bowling Green last year. Standing six-foot-seven, he was the tallest wide receiver in the nation in 2022, sharing that distinction with three other players.
- Arkansas also added a pass-catching transfer in TE Var'keyes Gumms (North Texas). Gumms caught 34 passes for 458 yards and five touchdowns to earn freshman All-America honors from The Athletic in 2022.
- The Houston, Texas, native set North Texas' single-season school record for receptions (34) and receiving yards (458) by a tight end. His five receiving touchdowns were good for second-most in a single season by a tight end in North Texas history.
- Gumms is one of four tight ends on the Razorback roster with at least one career reception:
  - » TE Francis Sherman four career receptions for 32 yards and one touchdown
  - » **TE Nathan Bax** three career receptions for 16 yards
  - » TE Ty Washington one career reception for 17 yards and one touchdown

## RAZORBACK NOTEBOOK

#### **VETERAN PRESENCE UP FRONT**

- Arkansas offensive line coach Cody Kennedy will look to replace multiple starters for the first time in his tenure at Arkansas following the departures of multiple-year starters OL Ricky Stromberg at center and OL Dalton Wagner at right tackle. Stromberg started 44 games in his career, including the final 25, and Wagner started 40 total games across five seasons as a Hog.
- In 2022, the Razorback offensive line helped pave the way for one of the most dynamic offenses in school history, gaining 6,128 total yards second-most in school history and rushing for 3,077 yards - 10th-most in school history. The offensive line allowed RB Raheim Sanders to rush for 1,443 yards - fourth-most in program history and the most since 2015.
- The Razorbacks return three players that all started games last season in **OL Brady Latham** (team-high 36 consecutive starts), **OL Beaux Limmer** (30 career starts) and **OL Ty'Kieast** Crawford (5 career starts). Limmer is expected to slide over to center from his right guard position, while Latham - one of six team captains - is entrenched at left guard.
- A list of Arkansas' returning offensive linemen is below in order by career games played:

Player	Career Games Played	Career Starts (Consecutive Starts)
OL Brady Latham	38	36 (36)
OL Beaux Limmer	37	30 (24)
OL Ty'Kieast Crawford	35	5 (1)
Total	110	71 (61)

- Last season, Limmer produced a stellar campaign as the team's starting right guard in the first 12 games before getting the nod at center in the AutoZone Liberty Bowl victory over Kansas (Dec. 28). The Tyler, Texas, native, who earned third-team All-America honors from Pro Football Focus, second-team All-SEC recognition from the Associated Press and PFF and fourth-team All-SEC praise from Phil Steele, has started 24 straight games - the second-longest streak on the team to Latham's 36 games - with 30 total starts in his career.
- During the summer, Limmer became a viral sensation after a video of him squatting 700 pounds made the rounds on Twitter. As of Aug. 27, 2023, the video has garnered more than 300,000 impressions and was shared by Bleacher Report and Barstool Sports.
- Latham started all 13 games for the second straight season to run his consecutive starts to a team-best 36 games, starting all 13 games at left guard. The Jenks, Okla., native earn thirdteam All-SEC honors from Pro Football Focus after committing only two penalties and allowing only two sacks all season long.
- Arkansas will also have plenty of options with the additions of transfer OL Joshua Braun (Florida) as well as the continued emergence of a talented trio of young studs in redshirt freshman OL Andrew Chamblee, redshirt freshman OL E'Marion Harris, sophomore OL Patrick Kutas and redshirt sophomore OL Devon Manuel.
- A transfer from Florida, Braun started in seven of the 13 games he appeared in at left and right guard during the 2021 season, helping the Gator offense stay in the top 16 in total offense all year. The Live Oak, Fla., native was a key piece of an offensive line that only allowed 14 sacks/1.08 per game, tied for the seventh lowest in FBS and second in the SEC.
- Braun blocked for Florida's 717 total yards of offense against Samford (Nov. 13), which ranked second all-time in program history and third-most by a team that season. He anchored a line that led Florida to rank No. 23 nationally in rushing yards per game (208.7) that season as the Gators averaged 5.5 yards per carry to rank first in the SEC and fourth in the country\

#### **NUDIE**


- DB Dwight 'Nudie' McGlothern made an immediate impact in his first season as a Hog.
- The LSU transfer earned second-team All-SEC honors from the league's coaches and third-team recognition from Pro Football Focus after leading the Razorbacks and ranking second in the league with four interceptions in 2022.
- The Houston, Texas, native turned in a career year, starting all 13 games in the Arkansas secondary at cornerback and racking up career highs in total tackles (52), interceptions (4), forced fumbles (2), fumbles recovered (1) and passes defended (10).

#### **HUD ISLAND**

- DB Hudson Clark, a former walk-on, has developed into one of the Razorbacks' most dependable defensive backs year in and year out.
- Last season, the Dallas, Texas, product earned first-team All-SEC honors from USA Today after posting career bests in games (13), starts (10) and tackles (67) while seeing playing time and starting in multiple positions in the Arkansas secondary.
- His 67 tackles ranked fourth on the Razorbacks, and his 11 pass breakups led the team.
- Clark's two forced fumbles and two fumble recoveries were also tied for the team lead.
- The former walk-on was nominated for Burlsworth Trophy in 2022.

#### **NO-FLY ZONE**

- Since the start of the 2020 season, the Razorbacks have totaled 35 interceptions in 36 games. Arkansas tallied 13 interceptions in 10 games in 2020, 13 interceptions in 13 games in 2021, and has nine picks in 13 games in 2022.
- DB Dwight McGlothern led the Razorbacks with four interceptions in 2022, followed by DB Quincey McAdoo (2), LB Drew Sanders (1), DB Latavious Brini (1) and DB Hudson Clark (1).
- Last season, the duo of McGlothern and Clark combined for 119 tackles, 26 passes defended, five interceptions and four forced fumbles.
- For his career, McGlothern has recorded five interceptions, picking off his first in 2021 while at LSU. Clark, meanwhile, boasts four career interceptions, with his first three all coming during his redshirt freshman campaign in 2021.
- Clark turned in a career performance against Ole Miss in 2021, registering three interceptions in the Hogs' win to tie the school record for second-most picks in a singlegame and tie for third in the SEC record book.
- He was the first Arkansas freshman in history to intercept three passes in a game.



ALL FLIGHTS HAVE BEEN CANCLED DUE TO HOSTILE FLYING CONDITIONS, ANY UNAUTHORIZED FLIGHTS WILL BE FORCIBLY AND IMMEDIATELY GROUNDED!

## **ACTIVE CAREER LEADERS**

#### **TACKLES**

IACIL	LJ	
Rank	Player, Position, Class	Tackles
1.	Antonio Grier, LB, *R-Sr.	238
2.	Hudson Clark, DB, R-Sr.	136
3.	Alfahiym Walcott, DB, *Sr.	115
4.	Jaheim Thomas, LB, R-Jr.	95
5.	Dwight McGlothern, DB, Sr.	93

#### **TACKLES FOR LOSS**

Rank	Player, Position, Class	TFL
1.	Antonio Grier, LB, *R-Sr.	23.5
2.	John Morgan III, DL, *R-Sr.	23.0
3.	Trajan Jeffcoat, DL, *R-Sr.	19.5
4.	Zach Williams, DL, *Sr.	13.5
5.	Eric Gregory, DL, R-Sr.	11.0
	Alfahiym Walcott, DB, *Sr.	11.0

#### **SACKS**

Rank	Player, Position, Class	Sacks
1.	John Morgan III, DL, *R-Sr.	14.0
2.	Trajan Jeffcoat, DL, *R-Sr.	11.5
3.	Antonio Grier, LB, *R-Sr.	10.0
4.	Zach Wlliams, DL, Sr.	8.0
5.	Eric Gregory, DL, R-Jr.	5.5

#### INTERCEPTIONS

Rank	Player, Position, Class	INT
1.	Dwight McGlothern, DB, Sr.	5
2.	Hudson Clark, DB, R-Jr.	4
	Alfahiym Walcott, DB, *Sr.	4
4.	Quincey McAdoo, DB, So.	2
	Antonio Grier, LB, *R-Sr.	2

#### RUSHING

Rank	Player, Position, Class	Yards
1.	Raheim Sanders, RB, Jr.	2,021
2.	KJ Jefferson, QB, R-Sr.	1,429
3.	AJ Green, RB, Jr.	639
4.	Dominique Johnson, RB, R-Jr.	618
5.	Rashod Dubinion, RB	293

#### RECEPTIONS

Rank	Player, Position, Class	Receptions/Yards
1.	Isaac TeSlaa, WR, Sr.	118/2,116
2.	Andrew Armstrong, WR, R-Sr.	77/1,317
3.	Tyrone Broden, WR, R-Sr.	74/1,199
4.	Raheim Sanders, RB, Jr.	39/380
5.	Var'keyes Gumms, TE	34/458



#### THE RAZORBACK DAILY

The Razorback Daily is the official daily podcast of the Arkansas Razorbacks. Hosted by Quinn Grovey and Matt Zimmerman, it's the one-stop shop for everything fans need to know about the Hogs: the biggest stories, exclusive interviews and opinions on the most important news of the day. Find The Razorback Daily anywhere you get your podcasts, or visit linktr.ee/razorbackdaily.

## **RAZORBACK NOTEBOOK**

#### **APPLYING PRESSURE**

- Arkansas set a single-season program record for sacks in 2022 with 42 the most since logging 40 sacks as a team in 1998.
- The Razorbacks ranked first in the SEC and tied for seventh nationally with their impressive sack numbers on the year.
- LB Chris 'Pooh' Paul Jr. was responsible for four of the Hogs' 42 sacks. The Cordele, Ga., native produced an outstanding season, earning Freshman All-America honors from College Football News and The Athletic as well as Freshman All-SEC honors from the league's coaches.
- Paul played in all 13 games, starting the final two games of the season, making 62 tackles along with eight tackles for loss, four sacks, one forced fumble and one fumble recovery. His eight tackles for loss ranked third on the team with his four sacks ranking fourth on the squad.
- DL Zach Williams tallied 4.5 sacks in 2022, doing his part to help Arkansas set a new single-season sack total. The Little Rock, Ark., native played in all 13 games for the second straight season, starting six games, and set career-bests in tackles (34), tackles for loss (6.5) and sacks (4.5) on the year.
- **DL Landon Jackson** carded three sacks on the year. The LSU transfer flashed his potential in his first season as a Razorback, playing in all 13 games, starting seven, while collecting 23 total tackles with three sacks, 3.5 tackles for loss and one forced fumble. Jackson's three sacks ranked fifth on the team and ranks third among returners.
- **DL Eric Gregory** had two of the Hogs' 42 sacks in 2022. Gregory started a career-best nine games last season, playing in all 13 and recording 19 tackles, including four tackles for loss and two sacks on the year.

#### **CAM KICKS FOR A CAUSE**

- For every field goal hit, **K Cam Little** has pledged to donate \$50 to Down Syndrome Connection of Northwest Arkansas.
- In 26 career games over two seasons as the Razorbacks' fulltime kicker, he has totaled \$460 – donating all the money for all of his made field goals to the organization.
- As a sophomore in 2022, Little was named to the SEC
   Community Service Team for his work with the organization. He was featured on Good Morning America for his work with the organization.
- In 2021, Little donated \$10 per made field goal to DSCNWA in the midst of turning in one of the best freshman campaigns in program history, earning Freshman All-America praise from the Football Writers Association of America.
- In his first year on campus, Little connected on 20-of-24 (83.3%) field goal attempts, was a perfect 46-for-46 on point after attempts and led the Razorbacks with 106 points just the sixth 100-point season by an Arkansas kicker in history.
- Little's stellar freshman campaign etched his name into the Arkansas record books as his 20 made field goals tied K Todd Wright (20 field goals in 1989) for third most in a single season.
- Nationally, Little's 20 made field goals were second most among all FBS freshman kickers last season, and his field goal percentage (83.3%) was the best among all FBS freshman kickers with a minimum of 20 field goal attempts.
- In 2022, Little increased his contribution by \$10 per made field goal, donating \$20 to DSCNWA with every made field goal try.
- Little drilled 13-of-16 field goal tries and was a perfect for 50for-50 on point after attempts in 2022 to lead the Razorbacks with 89 points on the year.
- For his career, Little is 33-of-40 (82.5%) on field goal attempts, including a 23-of-24 (95.8%) mark on field goals from inside 40 yards, with a pair of career-long makes from 51 yards.
- His career field goal percentage (82.5%) currently ranks first all-time in Arkansas history (minimum 20 made field goals).
- Below is a chart of Little's career numbers from inside 20 yards, inside 30 yards, inside 40 yards, inside 50 yards and over 50 yards:
  - » Inside 20: 1-for-1
  - » Inside 30: 12-for-12
  - » Inside 40: 23-for-24
  - » Inside 50: 31-for-37
  - » Over 50: 2-for-3

FIE	.D GOAL FU	<u>NDRAIS</u>	<u>ER</u>
Game	Opponent	Made-Att.	Money Raised
1	Rice	1-1	\$10
2	Texas	4-4	\$40
3	Georgia Southern	1-1	\$10
4	Texas A&M	2-2	\$20
5	Georgia	0-1	\$0
6	Ole Miss	1-2	\$10
7	Auburn	1-2	\$10
8	UAPB	1-1	\$10
9	Mississippi State	3-4	\$30
10	LSU	3-3	\$30
11	Alabama	0-0	\$0
12	Missouri	2-2	\$20
13	Penn State	1-1	\$10
14	Cincinnati	1-1	\$20
15	South Carolina	0-1	\$0
16	Missouri State	1-1	\$20
17	Texas A&M	0-1	\$0
18	Alabama	2-2	\$40
19	Mississippi State	1-1	\$20
20	BYU	1-1	\$20
21	Auburn	2-2	\$40
22	Liberty	1-1	\$20
23	LSU	1-1	\$20
24	Ole Miss	0-1	\$0
25	Missouri	2-2	\$40
26	Kansas	1-1	\$20
		33-40	\$460

FIELD GOAL FUNDRAISER

## RAZORBACK NOTEBOOK

#### **POWER TO THE PORTAL**

Arkansas added 39 scholarship newcomers during the offseason, including a handful of players from the transfer portal:

Player	Previous School	Player	Previous School
WR Andrew Armstrong	Texas A&M-Commerce	K/P Tyler Larco	UT Martin
P Devin Bale	Northern Colorado	DL John Morgan III	Pitt
DL Anthony Booker Jr.	Maryland	DL Keivie Rose	Louisiana Tech
OL Joshua Braun	Florida	TE Francis Sherman	Louisville
WR Tyrone Broden	Bowling Green	DB Jaheim Singletary	Georgia
QB Jacolby Criswell	North Carolina	DB Kee'yon Stewart	TCU
WR Marlon Crockett	Memphis	WR Isaac TeSlaa	Hillsdale College
LB Antonio Grier	South Florida	LB Jaheim Thomas	Cincinnati
TE Var'keyes Gumms	North Texas	OL Tommy Varhall	Maryland
DL Trajan Jeffcoat	Missouri	DB Alfahiym Walcott	Baylor
DB Lorando Johnson	Baylor		

#### THE NEW GUYS & THE OLD GUYS

- Two coaches from head coach Sam Pittman's original staff remain with assistant head coach/special teams coordinator Scott Fountain and associate head coach/running backs Jimmy Smith preparing for their fourth seasons at Arkansas.
- Smith was promoted to associate head xoach during the offseason, while Fountain remains the Razorbacks' assistant head coach. Wide receivers coach Kenny Guiton and offensive line coach Cody Kennedy will be in their third season under Pittman with defensive line coach Deke Adams entering his second season after a successful first campaign in 2022.
- Arkansas touts five new coaches entering the 2023 season:
  - » Offensive coordinator Dan Enos
  - » Defensive coordinator Travis Williams
  - » Co-defensive coordinator Marcus Woodson

State, where his secondary helped the Seminoles rank fourth nationally in pass defense in 2022.

- » Tight ends coach Morgan Turner
- » Defensive backs coach Deron Wilson.
- Williams was hired as the Razorbacks' new defensive coordinator after leading the UCF defense. Woodson came from Florida
- Wilson was added to coach the secondary after serving as an analyst last season at Florida. The New Orleans, La., native brings defensive coordinator experience from McNeese with him to Fayetteville.
- On the offensive side of the ball, Enos returns to call the plays. Enos and Pittman worked together at Arkansas in 2015 when Enos was the offensive coordinator and Pittman was the team's offensive line coach for then head coach Brett Bielema. That seaon, the Razorbacks' offense gained 6,051 yards -a figure that is good for third-most in school history.
- Turner was named the Hogs' tight ends coach after running a tight end factory at Stanford for a decade. He has produced numerous NFL tight ends including Dalton Schultz, Austin Hooper, Zach Ertz and, most recently, Colby Parkinson.
- For the first time in school history, Arkansas has an all African-American coaching staff on one side of the ball. All four coaches on the defensive side are African-American: Williams, Woodson, Adams and Wilson.
- Currently, Arkansas is one of just two SEC schools (along with South Carolina) to have one side of the ball coached by an all African-American staff.



#### **HOG TRACKER**

- Under head coach Sam Pittman, Arkansas has gained 400 or more total yards of offense in 25 of 36 games and rushed for 200 or more yards in 20 of 36 games. The Hogs are 14-11 when gaining 400 or more yards of total offense in a single game and are 13-7 when rushing for 200 or more yards in a single game.
- The Hogs recorded 400 or more total yards of offense in 11 of their 13 games last season, including two consecutive games with 500+ total yards of offense against BYU (Oct. 15) and Auburn (Oct. 29). Arkansas posted 681 total yards of offense against Kansas (Dec. 28) in the Liberty Bowl, fourth-most in program history.
- Of QB KJ Jefferson's 26 career starts under center, 11 have come against top-25 teams in the AP Poll: #1 LSU (2019), #2 Alabama (2021 & 2022), #2 Georgia (2021), #7 Texas A&M (2021), #15 Texas (2021), #17 Ole Miss (2021), #23 Cincinnati (2022), #23 Texas A&M (2022), #23 Liberty (2022), #14 Ole Miss (2022).
- Arkansas has scored 30+ points in 16 of QB KJ Jefferson's 26 career starts: 48 at Missouri (2020), 38 vs. Rice (2021), 40 vs. Texas (2021), 45 vs. Georgia Southern (2021), 51 at Ole Miss (2021), 45 vs. UAPB (2021), 31 vs. Mississippi State (2021), 35 at Alabama (2021), 34 vs. Missouri (2021), 31 vs. Cincinnati (2022), 44 vs. South Carolina (2022), 38 vs. Missouri State (2022), 52 at BYU (2022), 41 at Auburn (2022), 42 vs. Ole Miss (2022), 55 vs. Kansas (2022).
- QB KJ Jefferson has thrown and rushed for a touchdown in a game 10 times in his career. He did so once as a redshirt freshman in 2020, twice as a redshirt sophomore during the 2021 campaign and seven more times as a redshirt junior in 2022.
- RB Raheim Sanders is the first Arkansas running back to rush for 1,400+ yards and return to school since RB Darren McFadden in 2007. McFadden, the two-time Doak Walker Award winner produced the two greatest seasons by a running back in school history, doing it in back-to-back seasons in 2006-07. McFadden ran for a then-school record 1,647 yards in 2006 before breaking his own record with 1,830 yards in 2007 as an encore.
- **RB Raheim Sanders** is one of only two SEC players (Florida WR Percy Harvin) since 2000 to record 150+ rushing yards with a rushing score and 70+ receiving yards with a receiving score in the same game.
- K Cam Little has connected on 33-of-40 field goals and all 96 of his point-after attempts in his career. His career field goal percentage (82.5%) ranks first all-time in Arkansas history (min. 20 made field goals).

## **SEC STANDINGS**

#### **EASTERN DIVISION**

Team	OVR	SEC	Home	Road	Strk
Florida	0-0	0-0	0-0	0-0	-
Georgia	0-0	0-0	0-0	0-0	-
Kentucky	0-0	0-0	0-0	0-0	-
Missouri	0-0	0-0	0-0	0-0	-
South Carolina	0-0	0-0	0-0	0-0	-
Tennessee	0-0	0-0	0-0	0-0	-
Vanderbilt	1-0	0-0	1-0	0-0	W1

#### **WESTERN DIVISION**

Team	OVR	SEC	Home	Road	Strk
Alabama	0-0	0-0	0-0	0-0	-
Arkansas	0-0	0-0	0-0	0-0	-
Auburn	0-0	0-0	0-0	0-0	-
LSU	0-0	0-0	0-0	0-0	-
Mississippi St.	0-0	0-0	0-0	0-0	-
Ole Miss	0-0	0-0	0-0	0-0	-
Texas A&M	0-0	0-0	0-0	0-0	-

#### SEC WEEK 1 SCHEDULE

Thursday, Aug. 31

Florida at #14 Utah | 7 p.m. | ESPN South Dakota at Missouri | 7 p.m. | SEC Network

Saturday, Sept. 2

Virginia vs. #12 Tennessee | 11 a.m. | ABC Ball State at Kentucky | 11 a.m. | SEC Network Mercer at #22 Ole Miss | 1 p.m. | SECN+/ESPN+ UMass at Auburn | 2:30 p.m. | ESPN

Western Carolina at Arkansas | 3 p.m. | SECN+/ESPN+

SE Louisiana at Mississippi St. | 3 p.m. | SEC Network UT Martin at #1 Georgia | 5 p.m. | SECN+/ESPN+ New Mexico at #23 Texas A&M | 6 p.m. | ESPN Alabama A&M at Vanderbilt | 6 p.m. | SECN+/ESPN+ MTSU at #4 Alabama | 6:30 p.m. | SEC Network #21 UNC vs. South Carolina | 6:30 p.m. | ABC

Sunday, Sept. 3

#5 LSU at #8 Florida State | 6:30 p.m. | ABC

All times Central

#### **HOGS IN THE POLLS**

	AP	Coaches	CFP
Preseason	RV	RV	-
Sept. 5			
Sept. 12			
Sept. 19			
Sept. 26			
Oct. 3			
Oct. 10			
Oct. 17			
Oct. 24			
Oct. 31			
Nov. 7			
Nov. 14			
Nov. 21			
Nov. 28			
Dec. 3			
Final			

## ANDREW ARMSTRONG • R-SR. • WR

Reese's Senior Bowl Watch List

#### **HUDSON CLARK • R-SR. • DB**

Reese's Senior Bowl Watch List

#### TY'KIEAST CRAWFORD • SR. • OL

Reese's Senior Bowl Watch List

#### **ERIC GREGORY • R-SR. • DL**

Reese's Senior Bowl Watch List

#### TRAJAN JEFFCOAT • \*R-SR. • DL

Preseason Fourth-Team All-SEC

Phil Steele

Reese's Senior Bowl Watch List

#### KJ <u>JEFFERSON • R-SR. • QB</u>

Preseason First-Team All-SEC

Athlon

Preseason Second-Team All-SEC

- Coaches
- Media
- Phil Steele

Davey O'Brien National Quarterback Award Watch List Johnny Unitas Golden Arm Award Preseason Watch List

Manning Award Watch List

Maxwell Award Watch List

Reese's Senior Bowl Watch List

#### **LORANDO JOHNSON • R-JR. • DB**

Reese's Senior Bowl Watch List

#### **BRADY LATHAM • R-SR. • OL**

Preseason Second-Team All-SEC

- Coaches
- Media

Reese's Senior Bowl Watch List

#### BEAUX LIMMER • R-SR. • OL

Preseason Third-Team All-American

- Athlon
- Phil Steele

Preseason First-Team All-SEC

• Athlon

Preseason Second-Team All-SEC

- Coaches
- Phil Steele

Outland Trophy Watch List Reese's Senior Bowl Watch List

Rimington Trophy Watch List

#### CAM LITTLE • JR. • K

Preseason Third-Team All-SEC

Coaches

RAZORBACK NOTEBOOK

Preseason Fourth-Team All-SEC

- Athlon
- Phil Steele

Wuerffel Trophy Watch List

#### **DWIGHT MCGLOTHERN • SR. • DB**

Preseason First-Team All-SEC

- Athlon
- Coaches

Preseason Second-Team All-SEC

- Media
- Phil Steele

Bronko Nagurski Trophy Watch List Reese's Senior Bowl Watch List

#### JOHN MORGAN III • \*R-SR. • DL

Reese's Senior Bowl Watch List

#### CHRIS PAUL JR. • R-SO. • LB

Preseason Second-Team All-SEC

· Phil Steele

**Butkus Award Watch List** 

#### **RAHEIM SANDERS • JR. • RB**

Preseason Second-Team All-American

- AP
- Phil Steele

Preseason First-Team All-SEC

- Athlon
- Coaches
- Media
- Phil Steele

Doak Walker Award Watch List

Maxwell Award Watch List

Walter Camp Player of the Year Award Watch List

#### ELI STEIN • SO. • LS

Patrick Mannelly Award Watch List

#### ISAAC TESLAA • SR. • WR

Reese's Senior Bowl Watch List

#### **ALFAHIYM WALCOTT • \*SR. • DB**

Reese's Senior Bowl Watch List



#### **EXTRA! EXTRA! READ ALL ABOUT IT!**

- Media and fans are encouraged to follow <u>@RazorbackComms</u>, the official Twitter account of Razorback Communications. The account is operated by members of the school's communications staff.
- In-game stats, notes and other information will be shared in addition to a traditional postgame notes package, which is disseminated via email and archived at ArkansasRazorbacks.com.

## **RAZORBACK NOTEBOOK**



				MISC	ELLAI	NEOUS	OFFENSE STA	TS					
GAMES WITH A RECEP	TION						GAMES WITH A RECEIV	/ING TD					
Player	2018	2019	2020	2021	2022	Career	Player	2018	2019	2020	2021	2022	Career
Nathan Bax		0	0	0	3	3	Rashod Dubinion					1	1
Harper Cole				0	1	1	AJ Green				1	0	1
Rashod Dubinion					7	7	Jadon Haselwood		1	0	3	3	7
AJ Green				5	2	7	Hudson Henry			1	0	0	1
Jadon Haselwood		6	3	12	12	33	Ketron Jackson Jr.				1	2	3
Hudson Henry		2	5	3	3	13	Dominique Johnson			0	1	0	1
Malik Hornsby				0	2	2	Trey Knox		2	0	1	3	6
Ketron Jackson Jr.				4	10	14	Matt Landers	0	1	0	4	5	10
KJ Jefferson		1	0	0	0	1	Raheim Sanders				1	2	3
Dominique Johnson			0	5	0	5	Bryce Stephens					1	1
Trey Knox		7	5	6	10	28	Warren Thompson			0	2	2	4
Matt Landers	0	6	1	7	12	26	Ty Washington					1	1
Raheim Sanders				6	11	17							
Isaiah Sategna					2	2	10+ YARD RUNS						
Bryce Stephens				1	6	7	Player	2018	2019	2020	2021	2022	Career
Warren Thompson				10	7	17	Reid Bauer	0	0	0	1	0	1
Ty Washington					1	1	Rashod Dubinion					13	13
Jaedon Wilson					2	2	Cade Fortin					1	1
							AJ Green				6	10	16
5+ RECEPTIONS	2010	2010		2024			Malik Hornsby			0	9	8	17
Player	2018	2019	2020	2021	2022	Career	Javion Hunt				1	0	1
Jadon Haselwood		0	0	1	8	9	Ketron Jackson Jr.				0	1	1
Hudson Henry		0	1	0	0	1	KJ Jefferson		3	3	34	24	66
Trey Knox		3	0	1	1	5	Dominique Johnson			0	20	1	21
Matt Landers	0	0	0	2	2 1	4	Matt Landers				10	1 43	1
Raheim Sanders				U	ı	1	Raheim Sanders				18	43 1	61 1
20+ YARD RECEPTION							Bryce Stephens					ı	I
Player	2018	2019	2020	2021	2022	Career	20+ YARD RUNS						
Rashod Dubinion	2010	2019	2020		1	1	Player	2018	2019	2020	2021	2022	Career
AJ Green				1	1	2	Reid Bauer	0	0	0	1	0	1
Jadon Haselwood				1	5	5	Rashod Dubinion					1	1
Ketron Jackson Jr.				1	5	6	AJ Green				2	2	4
Dominique Johnson			0	1	0	1	Malik Hornsby			0	3	2	5
Trey Knox		5	1	0	6	12	KJ Jefferson		1	0	4	6	11
Matt Landers		3	'	O	17	17	Dominique Johnson			0	6	0	6
Raheim Sanders				2	3	5	Raheim Sanders				3	15	18
Bryce Stephens					1	1	Bryce Stephens					1	1
Warren Thompson			0	4	3	7	bryce stephens						
narren mompson			· ·		Ü		100 YARDS RUSHING						
40+ YARD RECEPTION							Player	2018	2019	2020	2021	2022	Career
Player	2018	2019	2020	2021	2022	Career	Rashod Dubinion					1	1
AJ Green					1	1	Malik Hornsby				0	1	1
Jadon Haselwood					2	2	KJ Jefferson		0	0	1	2	3
Ketron Jackson Jr.				0	1	1	Dominique Johnson			0	1	0	1
Dominique Johnson				0	1	1	Raheim Sanders				1	7	8
Trey Knox			1	0	0	1							
Matt Landers					5	5	200 YARDS RUSHING						
Raheim Sanders				0	1	1	Player	2018	2019	2020	2021	2022	Career
Bryce Stephens					1	1	Raheim Sanders				0	1	1
Warren Thompson				0	1	1							
							GAMES WITH A RUSHII	NG TD					
100 YARDS RECEIVING	i						Player	2018	2019	2020	2021	2022	Career
Player	2018	2019	2020	2021	2022	Career	Rashod Dubinion					3	3
Jadon Haselwood		0	0	0	1	1	AJ Green				1	3	4
Matt Landers	0	0	0	2	4	6	Malik Hornsby			0	1	0	1
							KJ Jefferson		1	2	3	7	13
GAMES WITH MULTIPLE							Dominique Johnson			0	6	0	6
Player	2018	2019	2020	2021	2022	Career	Raheim Sanders				3	6	9
Jadon Haselwood		0	0	2	0	2							
Trey Knox		0	0	0	2	2	GAMES WITH MULTIPL						
Matt Landers	0	0	0	1	2	3	Player	2018	2019	2020	2021	2022	Career
							Rashod Dubinion					2	2
							KJ Jefferson		0	0	2	2	4
							Dominique Johnson			0	1	0	1
							Raheim Sanders				2	3	5



## MISC. OFFENSE STATS

100-YARD	<b>GAMES</b>

Raheim Sanders • So. • RB (8) 232 - Ole Miss, 2022 175 - BYU, 2022 177 - Auburn, 2022 167 - Missouri State, 2022 165 - South Carolina, 2022 139 - Ole Miss, 2021 117 - Cincinnati, 2022 101 - Alabama, 2022

KJ Jefferson • R-Jr. • QB (3) 130 - Kansas, 2022 110 - Penn State, 2022 105 - Texas A&M, 2022

Rashod Dubinion • Fr. • RB (1) 112 - Kansas, 2022

**Dominique Johnson • Jr. • RB (1)** 107 - Mississippi State, 2021

Malik Hornsby • R-So. • QB (1) 114 - Mississippi State, 2022

CAREER 100-YARD RECEIVING GAMES

Matt Landers \* Sr. \* WR (6)
\*150 - Eastern Michigan, 2021
\*137- Middle Tennssee, 2021
123 - Missouri State, 2022
121 - Kansas, 2022
119 - Liberty, 2022
115 - Auburn, 2022
\*at Toledo

**Jadon Haselwood • R-Jr. • WR (1)** 113 - Mississippi State, 2022

## MISC. DEFENSE STATS

DOUBL	F-DIGIT	TACKLES
DOODE	L DIVII	INVILLED

Player	2018	2019	2020	2021	2022	Career
Simeon Blair		0	0	0	1	1
Jalen Catalon			7	1	0	8
Hudson Clark			1	0	1	2
Dwight McGlot	thern				1	1
Chris Paul Jr.					1	1
Bumper Pool	1	3	6	7	4	21
Drew Sanders			0	0	6	6

#### **TEAM LEADER IN TACKLES (Ties included)**

Player	2018	2019	2020	2021	2022	Career
Latavious Bri	ini				1	1
Jalen Cataloi	n		1	1	0	2
Hudson Clark	(		1	0	1	2
Dwight McGlo	othern				1	1
Chris Paul Jr.					2	2
Bumper Pool	0	3	5	7	2	17
Drew Sander	s				7	7

#### **GAMES WITH A SACK (Half sacks included)**

Player 2	018	2019	2020	2021	2022	Career
Cam Ball					1	1
Simeon Blair			0	1	0	1
Taurean Carter		0	0	1	0	1
Jordan Domine	ck 0	0	3	5	6	14
Dorian Gerald		0	1	0	0	1
Eric Gregory			3	1	2	6
Terry Hampton	0	1	2	0	2	5
Landon Jacksor	۱			0	4	4
Jayden Johnson	n			0	2	2
Quincey McAdo	0				1	1
Isaiah Nichols			1	2	0	3
Chris Paul Jr.					3	3
Bumper Pool	0	1	1	0	2	4
Drew Sanders	0	0	0	1	8	9
Myles Slusher			0	1	2	3
Jashaud Stewar	t		0	0	2	2
Zach Williams		0	1	4	5	10

#### **MULTIPLE SACKS (1.5 sacks or more)**

2019	2020	2021	2022	Career
0	0	0	1	1
	0	1	0	1
			2	2
	0	0	2	2
0	0	0	1	1
	0	0 0 0	0 0 0 0 1	0 0 0 1 0 1 0 2

29

28

28

Pass

Run

Run

KJ Jefferson to Rashod Dubinion

Raheim Sanders

Raheim Sanders

Cincinnati

Ole Miss

Liberty

		ARKA	NSAS 2	0+	YAR	D PLAYS	
Yards	Туре	Player(s)	Opponent	Yards	Туре	Player(s)	Opponent
82*	PR	Bryce Stepehens	Missouri State	27*	Pass	KJ Jefferson to Matt Landers	Missouri
76	Run	Raheim Sanders	Auburn	27	Run	Raheim Sanders	Missouri State
73*	Pass	KJ Jefferson to Raheim Sanders	Missouri State	26	Run	Rashod Dubinion	Kansas
68*	Run	Raheim Sanders	Ole Miss	26	Run	Raheim Sanders	Alabama
68	Pass	Malik Hornsby to J. Haselwood	Mississippi State	26	Run	KJ Jefferson	Texas A&M
64*	Run	Raheim Sanders	BYU	26	Pass	KJ Jefferson to Matt Landers	Missouri State
64	Pass	KJ Jefferson to Ketron Jackson Jr	. Missouri State	25	Run	KJ Jefferson	Auburn
59*	Pass	KJ Jefferson to Matt Landers	Kansas	25	Run	Malik Hornsby	Mississippi State
56	Pass	KJ Jefferson to Matt Landers	Auburn	24	Run	Raheim Sanders	BYU
56*	Pass	KJ Jefferson to Warren Thompson	Texas A&M	24	Run	Raheim Sanders	Cincinnati
54*	Pass	Malik Hornsby to Bryce Stephens	Mississippi State	23	Run	KJ Jefferson	Ole Miss
52	Run	Malik Hornsby	Mississippi State	23*	Pass	KJ Jefferson to Matt Landers	Ole Miss
47	Pass	KJ Jefferson to Matt Landers	Missouri State	23	Pass	KJ Jefferson to Raheim Sanders	Liberty
47	Run	Raheim Sanders	South Carolina	23	Pass	Malik Hornsby to Raheim Sanders	Mississippi State
44	Pass	Malik Hornsby to J. Haselwood	Mississippi State	23*	Pass	KJ Jefferson to Warren Thompson	n South Carolina
43	Pass	KJ Jefferson to Matt Landers	Kansas	22	Run	KJ Jefferson	Ole Miss
43	Run	Raheim Sanders	Missouri State	22	Pass	KJ Jefferson to Matt Landers	Liberty
40*	Pass	Cade Fortin to Matt Landers	LSU	22	Pass	KJ Jefferson to Matt Landers	Auburn
39*	Pass	KJ Jefferson to Rashod Dubinion	BYU	22	Pass	KJ Jefferson to Trey Knox	BYU
38*	Pass	KJ Jefferson to Jadon Haselwood	Missouri State	22	Pass	KJ Jefferson to Trey Knox	Cincinnati
37	Pass	KJ Jefferson to Matt Landers	Missouri	21	Run	Bryce Stephens	Kansas
37	Run	Raheim Sanders	Cincinnati	21	Pass	KJ Jefferson to Jadon Haselwood	Missouri
36	Pass	KJ Jefferson to Matt Landers	Liberty	21	Pass	Malik Hornsby to Ketron Jackson	Mississippi State
36	Pass	KJ Jefferson to Trey Knox	BYU	20*	Run	KJ Jefferson	Kansas
36	Pass	KJ Jefferson to Trey Knox	Alabama	20*	Run	AJ Green	Kansas
35	Run	AJ Green	Kansas	20*	Run	Raheim Sanders	Ole Miss
34	Pass	KJ Jefferson to Matt Landers	Liberty	20	Run	KJ Jefferson	Ole Miss
34	KR	AJ Green	Missouri State	20*	Pass	KJ Jefferson to Ketron Jackson	Ole Miss
34	PR	Bryce Stephens	Missouri State	20	Pass	KJ Jefferson to Trey Knox	Ole Miss
32	Run	KJ Jefferson	Kansas	20	Pass	KJ Jefferson to Jadon Haselwood	Auburn
32	Run	Raheim Sanders	Ole Miss	20	Pass	KJ Jefferson to Matt Landers	Alabama
32*	Pass	KJ Jefferson to Ketron Jackson	Texas A&M	20	Pass	KJ Jefferson to Matt Landers	Missouri State
32*	Pass	KJ Jefferson to Trey Knox	Cincinnati	20	Pass	KJ Jefferson to Matt Landers	Cincinnati
30	Pass	KJ Jefferson to Jaedon Wilson	Kansas				
30	Pass	KJ Jefferson to Ketron Jackson	BYU	* touc	hdown sc	ored on play	
30	Pass	KJ Jefferson to AJ Green	BYU	:			
30	Pass	KJ Jefferson to Jadon Haselwood	Missouri State				
29	Pass	Cade Fortin to Matt Landers	LSU				
29	Pass	KJ Jefferson to Warren Thompson	Auburn				

# HEAD COACH **SAM PITTMAN**

- One of only four Arkansas head coaches, along with Lou Holtz, Ken Hatfield and Houston Nutt. to lead the Razorbacks to bowl eligibility in each of their first three seasons at the helm.
- Opened the 2022 campaign ranked No. 19 nationally, claiming a spot in the Associated Press Top 25 preseason poll for the first time since 2015.
- Guided Arkansas to eight regular-season wins in 2021, the team's most victories in a regular season since the 2011 campaign.

Sam Pittman is in his fourth season as the head coach of the Arkansas Razorbacks after taking over as the school's 34th head coach prior to the 2020 season and restoring pride in the state's flagship football program. Pittman is among an elite group of Arkansas coaches. including Lou Holtz, Ken Hatfield and Houston Nutt, to have led the Razorbacks to bowl eligibility in each of their first three seasons.

In 2020, Pittman's Razorbacks were headed to the Texas Bowl before the game was canceled due to COVID-19 issues within TCU's program. In year two under Pittman, the Hogs capped a 9-4 campaign with a win over Penn State in the Outback Bowl, the program's first bowl win since a Liberty Bowl victory in 2016 as well as the program's first January bowl win since 2012.

The Hogs went 9-4 and won four trophies for the first time in school history in 2021, capturing the Southwest Classic (Texas A&M), the Battle of the Golden Boot (LSU), the Battle Line Rivalry COACHING HISTORY (Missouri) and the Outback Bowl (Penn State).

The 2022 season ended in Memphis, Tenn., with a thrilling triple overtime 55-53 win over Kansas in the Liberty Bowl to clinch Pittman's second bowl game victory and give the Razorbacks seven wins. The Liberty Bowl victory was emblematic of the Razorbacks' entire season, which saw numerous key players miss time with injuries as six starters were unavailable for the bowl game for various reasons.

The Oklahoma native has coached at seven different Power 5 schools during his 33 years of coaching, including Georgia, Oklahoma, Missouri, Kansas, North Carolina and Tennessee. With a wealth of experience, Pittman is widely regarded as one of the nation's best offensive line coaches and recruiters. He has coached 16 offensive linemen that have been selected in the NFL Draft since 2013, including first round picks Andrew Thomas (4th in 2020), Isaiah Wilson (29th in 2020), Frank Ragnow (20th in 2018), Isaiah Wynn (23rd overall in 2018), Ja'Wuan James (19th overall in 2014) and Jonathan Cooper (7th overall in 2013). Overall, Pittman has coached seven offensive linemen that were selected in the first round of the NFL Draft, including Stockar McDougle (20th overall in 2000). Travis Swanson also became the highest drafted Razorback center in school history when he was picked 76th overall in 2014.

An original member of Bret Bielema's staff at Arkansas in 2013, Pittman helped build the Razorbacks' offensive line into one of the best in the league. He guickly made an impact, helping Swanson earn first-team All-America honors and be a Rimington Trophy finalist in 2013. His first two offensive lines at Arkansas led the SEC in sacks allowed per game and his offensive line in 2014 paved the way for two 1,000-yard rushers in Jonathan Williams and Alex Collins. That offensive line also averaged 328.4 pounds per player as the largest offensive line in both the FBS and NFL that season.

Pittman's coaching career began in 1987 as the head coach at Princeton (Mo.) High School. He coached at Hutchinson (Kan.) Community College for three seasons, including the final two as the head coach, before getting his first FBS coaching opportunity at Northern Illinois in 1994. He later returned to NIU to help the Huskies to a pair of division championships and two bowl games. Pittman got his first experience in the SEC in 2012 when he joined the coaching staff at Tennessee.

Pittman played defensive end at Pittsburg State, where he was a first-team NAIA All-American and twice earned all-conference recognition. He graduated with a bachelor's degree in 1986 and was inducted into the PSU Athletics Hall of Fame in 1998. He is married to his wife, Jamie.



2020-pres.	Arkansas
	Head Coach
2019	Georgia
	Associate Head Coach/OL
2016-18	Georgia
	Offensive Line
2013-15	Arkansas
	Asst. HC/OL/Recruiting Coord.
2012	Tennessee
	Offensive Line
2011	North Carolina
	Associate Head Coach/OL
2007-10	North Carolina
	Offensive Line
2004-06	Northern Illinois
	Assistant Head Coach/OL
2003	Northern Illinois
	Offensive Line
2001	Kansas
	Offensive Line
2000	Missouri
	Offensive Line
1999	Western Michigan
	Assistant Coach
1997-98	Oklahoma
	Offensive Line
1996	Cincinnati
	Offensive Tackles/Tight Ends
1994-95	Northern Illinois
	Offensive Line
1992-93	Hutchinson (Kan.) CC
	Hutchinson (Kan.) CC Head Coach
1992-93 1991	Hutchinson (Kan.) CC Head Coach Hutchinson (Kan.) CC
1991	Hutchinson (Kan.) CC Head Coach Hutchinson (Kan.) CC Offensive Line
	Hutchinson (Kan.) CC Head Coach Hutchinson (Kan.) CC

Princeton (Mo.) HS

Head Coach

1987-88

	2022 GAME-BY-GAME BREAKDOWN																						
GAME	FINAL SCORE	SC0	RE BY	QUAR	TER 4	ОТ	RU	IRST I	DOWN:	S TOT	R ATT	USHIN YDS	G TD	PA C-A-I	SSING YDS	TD	OFF ATT	ENSE	PUNTING NO-NET AVO	FUMBLES	PENALTY NO-YDS	THIRD DOWNS	TOTAL TOP
Cincinnati	24	0	0	<u> </u>	7	UI.	7	15	2	24	31	111	<u> 1</u>	26-43-1	325	2	76	436	4-185-46.2	2-1	10-65	8/16	31:24
Arkansas	31	7	7	10	7		11	11	1	23	45	224	1	18-26-0	223	3	71	447	6-231-38.5	3-1	7-63	8/16	28:36
S. Carolina	30	3	6	7	14		5	12	5	22	29	295	3	24-39-1	376	1	68	416	3-65-21.7	5-2	5-41	3-10	25:23
Arkansas	44	7	14	0	23		20	7	1	28	65	40	5	18-21-0	162	1	86	457	3-107-35.7	0-0	10-122	9-16	34-37
Missouri St.		7	10	7	3		5	14	2	21	32	52	2	24-43-0	357	1	75	409	8-380-47.5	0-0	8-63	7-18	35:51
Arkansas	38	0	14	3	21		10	11	1	22	36	212	2	19-31-1	385	2	67	597	3-113-37.7	2-2	6-58	5-13	24:09
Arkansas	21	14	0	0	7		17	7	0	24	54	244	1	12-19-0	171	2	73	415	6-218-36.3	5-1	3-30	6-15	30:34
Texas A&M	23	0	13	10	0		7	7	2	16	34	192	1	11-21-0	151	1	55	343	5-218-43.6	3-0	9-65	4-12	29:26
Alabama	49	14	14	0	21		9	7	1	17	42	317	5	11-22-1	238	2	64	555	3-137-45.7	3-0	10-101	9-14	26:38
Arkansas	26	0	7	16	3		14	9	4	27	51	187	2	17-34-0	190	1	85	377	8-340-42.5	2-1	6-31	5-17	33:22
Arkansas	17	0	10	7	0		11	7	0	18	44	241	1	10-23-2	242	1	67	483	4-164-41.0	1-0	10-84	8-16	24:19
Miss. State	40	14	7	13	6		11	16	6	33	37	173	3	31-48-0	395	3	85	568	3-131-43.7	0-0	4-45	5-13	35:41
Arkansas	52	7	25	14	7		14	18	2	34	42	277	2	29-40-0	367	5	82	644	1-62-62.0	1-1	7-98	12-15	31:13
BYU	35	13	8	14	0		7	16	4	27	30	115	2	26-41-1	356	3	71	471	2-86-43.0	4-2	4-50	7-13	28:47
Arkansas	41	7	10	14	10		11	10	2	23	48	286	4	16-24-0	234	1	72	520	3-129-43.0	1-1	10-53	8-14	29:50
Auburn	27	3	10	0	14		9	11	0	20	38	183	2	24-33-0	285	1	71	468	5-206-41.2	0-0	7-55	11-19	30:10
Liberty	21	7	14	0	0		9	8	0	17	38	91	0	15-25-1	315	3	63	315	7-251-35.9	3-0	3-27	7-15	30:38
Arkansas	19	0	3	2	14		10	11	1	22	42	144	0	23-37-2	284	2	79	428	6-265-44.2	1-0	6-36	4-16	29:22
LSU	12	0	6	7	0		11	4	0	15	51	198	1	8-15-1	86	0	66	284	6-261-43.5	1-1	7-44	4-14	32:44
Arkansas	10	3	0	0	7		11	4	0	15	46	133	0	12-22-0	116	1	68	249	7-277-39.6	2-2	2-15	6-17	27:16
Ole Miss	27	3	3	0	21		21	8	3	32	53	463	2	21-36-1	240	1	89	703	2-68-34.0	2-2	12-116	7-16	30:10
Arkansas	42	14	21	7	0		12	9	3	24	43	352	3	17-22-0	168	3	65	503	6-209-34.8	0-0	7-61	5-12	29:50
Arkansas	27	7	14	3	3		9	11	2	22	38	113	1	20-28-1	212	2	66	325	4-160-40.0	3-1	2-11	5-12	28:19
Missouri	29	10	10	9	0		7	11	1	19	39	226	2	16-26-0	242	1	65	468	4-172-43.0	0-0	10-61	5-14	31:41
Arkansas	55	24	7	7	0	17	18	10	1	29	52	394	5	19-29-1	287	2	81	681	6-222-37.0	1-1	7-61	8-15	29:05
Kansas	53	7	6	7	18	15	5	25	1	31	34	59	2	37-56-2	544	5	90	603	5-206-41.2	3-1	4-34	9-17	30:55
	AP POLL										US	A T	OD/	AY COA	CHES	POLL							

Rank	Team	Record	Points	Previous	Rank	Team	Record	Points	Previous
1	Georgia (60)	0-0	1,572	-	1	Georgia (61)	0-0	1,643	-
2	Michigan (2)	0-0	1,490	-	2	Michigan	0-0	1,510	-
3	Ohio State (1)	0-0	1,400	-	3	Alabama (4)	0-0	1,489	-
4	Alabama	0-0	1,398	-	4	Ohio State (1)	0-0	1,485	-
5	LSU	0-0	1,276	-	5	LSU	0-0	1,294	-
6	USC	0-0	1,245	-	6	USC	0-0	1,228	-
7	Penn State	0-0	1,177	-	7	Penn State	0-0	1,181	-
8	Florida State	0-0	1,147	-	8	Florida State	0-0	1,145	-
9	Clemson	0-0	1,032	-	9	Clemson	0-0	1,078	-
10	Washington	0-0	977	-	10	Tennessee	0-0	991	-
11	Texas	0-0	882	-	11	Washington	0-0	941	-
12	Tennessee	0-0	868	-	12	Texas	0-0	848	-
13	Notre Dame	0-0	863	-	13	Notre Dame	0-0	841	-
14	Utah	0-0	811		14	Utah	0-0	839	-
15	Oregon	0-0	732	-	15	Oregon	0-0	820	-
16	Kansas State	0-0	511	-	16	TCU	0-0	655	-
17	TCU	0-0	416	-	17	Kansas State	0-0	440	-
18	Oregon State	0-0	406	-	18	Oregon State	0-0	365	-
19	Wisconsin	0-0	386	-	19	Oklahoma	0-0	320	-
20	Oklahoma	0-0	296	-	20	North Carolina	0-0	315	-
21	North Carolina	0-0	292	-	21	Wisconsin	0-0	309	-
22	Ole Miss	0-0	281	-	22	Ole Miss	0-0	303	-
23	Texas A&M	0-0	227	-	23	Tulane	0-0	225	-
24	Tulane	0-0	224	-	24	Texas Tech	0-0	200	-
25	lowa	0-0	131	-	25	Texas A&M	0-0	196	-

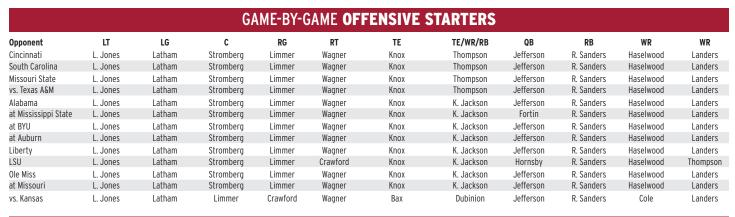
Other receiving votes: Texas Tech 101, South Carolina 73, UCLA 66, UTSA 64, Arkansas 22, Boise State 17, Pitt 16, Kentucky 14, Troy 11, Louisville 10, Auburn 7, Minnesota 6, Duke 4, Toledo 4, Mississippi State 4, Florida 4, Baylor 3, Illinois 3, Coastal Carolina 3, NC State 1, South Alabama 1, James Madison 1, Liberty 1.

Others receiving votes: Iowa 169, South Carolina 89, Florida 63, UTSA 59, Pitt 52, UCLA 42, Kentucky 34, Baylor 28, Troy 25, Arkansas 20, NC State 19, Fresno State 19, Boise State 18, Auburn 18, Minnesota 16, Miami 16, Mississippi State 13, Oklahoma State 12, Missouri 11, Maryland 10, SMU 8, South Alabama 8, Illinois 7.

	GAME-BY-GAME LEADERS												
Opponent	Rushes	Rush Yards	Catches	Receiving Yards	Tackles	Tackles For Loss	Sacks						
Cincinnati	20, Raheim Sanders	122, Raheim Sanders	6, Trey Knox	75, Trey Knox	13, Bumper Pool	1.5, Zach Williams	1, Sanders/Domineck						
South Carolina	24, Raheim Sanders	156, Raheim Sanders	5, Jadon Haselwood	45, Matt Landers	11, Drew Sanders	3.0, Drew Sanders	2, Drew Sanders						
Missouri State	22, Raheim Sanders	167, Raheim Sanders	7, Matt Landers	123, Matt Landers	12, Drew Sanders	2.5, Drew Sanders	2.5, Drew Sanders						
Texas A&M	18, KJ Jefferson	105, KJ Jefferson	5, Jadon Haselwood	57, Warren Thompson	7, Bumper Pool	2.0, Eric Gregory	1, Gregory/Jackson						
Alabama	22, Raheim Sanders	101, Raheim Sanders	6, Jadon Haselwood	48, Ketron Jackson Jr.	12, Drew Sanders	1.5, Bumper Pool	1.0, Drew Sanders						
Mississippi State	20, Raheim Sanders	114, Malik Hornsby	4, Raheim Sanders	113, Jadon Haselwood	16, Drew Sanders								
BYU	15, Raheim Sanders	175, Raheim Sanders	8, Matt Landers	99, Matt Landers	11, Hudson Clark	1.0, Brini, Paul Jr., Ball							
Auburn	16, Raheim Sanders	171, Raheim Sanders	5, Jadon Haselwood	115, Matt Landers	7, Brini/McGlothern	2.0, Latavious Brini	1.0, Three Tied						
Liberty	17, Raheim Sanders	60, Raheim Sanders	8, Jadon Haselwood	119, Matt Landers	9, Drew Sanders	3.5, Drew Sanders	1.0, Four Tied						
LSU	18, Malik Hornsby	79, Malik Hornsby	5, Jadon Haselwood	69, Matt Landers	12, Drew Sanders	2.0, Chris Paul Jr.	2.0, Chris Paul Jr.						
Ole Miss	24, Raheim Sanders	232, Raheim Sanders	5. Raheim Sanders	38, Matt Landers	10, Drew Sanders	1.0, Four Tied	1.0, McAdoo, Williams						
Missouri	19, KJ Jefferson	47, Raheim Sanders	7, Jadon Haselwood	79, Matt Landers	9, Chris Paul Jr.	2.0, Hudson Clark	1.0, Sanders, Stewart						
Kansas	20, Rashod Dubinion	130, KJ Jefferson	4, AJ Green	121, Matt Landers	12, Chris Paul Jr.	2.0, Jordan Domineck	1.0, Three Tied						

## DEPTH CHART

		OFFENS	Ε			<b>DEFENS</b>	E
WR	2	Andrew Armstrong	R-Sr. // 6-4 // 201	DE	40	Landon Jackson	Jr. // 6-7 // 281
	17	Tyrone Broden	R-Sr. // 6-7 // 195		6	John Morgan III	R-Sr. // 6-2 // 270
WR	16	Isaiah Sategna	R-Fr. // 5-11 // 180		58	Jashaud Stewart	Sr. // 6-2 // 257
-0R-	13	Jaedon Wilson	R-So. // 6-3 // 179	DT	9	Taurean Carter	R-Sr. // 6-3 // 303
	14	Bryce Stephens	R-So. // 6-0 // 181		93	Keivie Rose	R-Sr. // 6-3 // 303
LT	72	<b>Andrew Chamblee</b>	R-Fr. // 6-6 // 304	DT	50	Eric Gregory	R-Sr. // 6-4 // 318
-0R-	51	<b>Devon Manuel</b>	R-So. // 6-9 // 310		5	Cam Ball	R-So. // 6-5 // 319
LG	62	Brady Latham	R-Sr. // 6-5 // 312		10	Anthony Booker Jr.	R-Sr. // 6-4 // 351
	67	Josh Street	R-So. // 6-6 // 311	DE	7	Trajan Jeffcoat	*R-Sr. // 6-4 // 281
C	55	Beaux Limmer	R-Sr. // 6-5 // 307		56	Zach Williams	*Sr. // 6-4 // 250
	56	Amaury Wiggins	R-So. // 6-3 // 310	LB	27	Chris Paul Jr.	R-So. // 6-1 // 233
RG	78	Joshua Braun	R-Jr. // 6-6 // 348	-0R-	28	<b>Jaheim Thomas</b>	R-Jr. // 6-4 // 240
	53	Ty'Kieast Crawford	Sr. // 6-5 // 326		43	Brooks Both	R-Jr. // 6-0 // 230
RT	<b>75</b>	Patrick Kutas	So. // 6-5 // 313	LB	36	Jordan Crook	So. // 6-0 // 220
	76	E'Marion Harris	R-Fr. // 6-7 // 292		22	Brad Spence	Fr. // 6-2 // 237
QB	1	KJ Jefferson	R-Sr. // 6-3 // 247	CB	2	Dwight McGlothern	Sr. // 6-2 // 188
	6	Jacolby Criswell	R-Jr. // 6-1 // 230		11	LaDarrius Bishop	*R-Sr. // 6-0 // 183
RB	5	Raheim Sanders	Jr. // 6-2 // 242	-0R-	25	Kee'yon Stewart	R-Sr. // 6-0 // 185
	0	AJ Green	Jr. // 5-11 // 205	S	13	Alfahiym Walcott	*Sr. // 6-2 // 210
	7	Rashod Dubinion	So. // 5-10 // 216		4	Malik Chavis	R-Sr. // 6-2 // 194
	20	Dominique Johnson	R-Jr. // 6-1 // 252	S	17	<b>Hudson Clark</b>	R-Sr. // 6-2 // 188
TE	9	Luke Hasz	Fr. // 6-3 // 242	-OR-	8	Jayden Johnson	Jr. // 6-2 // 206
	44	Francis Sherman	Sr. // 6-3 // 247	CB	15	<b>Jaheim Singletary</b>	R-Fr. // 6-2 // 187
	89	Nathan Bax	*R-Sr. // 6-4 // 250		16	Jaylon Braxton	Fr. // 6-0 // 185
-0R-	30	Var'keyes Gumms	R-So. // 6-3 // 242	-0R-	25	Kee'yon Stewart	R-Sr. // 6-0 // 185
-0R-	8	Ty Washington	R-Fr. // 6-4 // 247	NB	1	Lorando Johnson	R-Jr. // 6-0 // 193
WR	4	Isaac TeSlaa	Sr. // 6-4 // 216		18	TJ Metcalf	Fr. // 6-1 // 206
	88	Davion Dozier	Fr. // 6-4 // 205		21	Jaylen Lewis	R-Fr. // 6-0 // 182
	83	Dazmin James	Fr. // 6-2 // 186				
			SPECIAL	. TE	AM	S	
K/KO	29	Cam Little	Jr. // 6-2 // 179	Н	31	Max Fletcher	So. // 6-5 // 174
	28	Blake Ford	R-Fr. // 6-1 // 225		37	Devin Bale	Jr. // 6-3 // 211
P	31	Max Fletcher	Fr. // 6-5 // 174	KR	16	Isaiah Sategna	R-Fr. // 5-11 // 180
	37	Devin Bale	Jr. // 6-3 // 211		0	AJ Green	Jr. // 5-11 // 205
LS	48	Eli Stein	So. // 6-3 // 231	PR	16	Isaiah Sategna	R-Fr. // 5-11 // 180
	30	Ashton Ngo	Jr. // 5-11 // 233		14	Bryce Stephens	R-So. // 6-0 // 181
	50	ASIILUII NYU	JI. // J II // LJJ		17	ni Ace archiiciia	11 30. // 0 0 // 101



	GAME-BY-GAME <b>DEFENSIVE STARTERS</b>													
Opponent	DE	DT	DT	DE	WILL	MIKE	СВ	s	S	СВ	NB	DIME		
Cincinnati	Stewart	Gregory	Nichols	Z. Williams	Pool	D. Sanders	McGlothern	Catalon	Blair	Clark	Slusher			
South Carolina	Gregory		Nichols	Z. Williams	Pool	D. Sanders	McGlothern	Brini	Blair	Clark	J. Johnson	K. Johnson		
Missouri State	Jackson	Gregory	Nichols	Z. Williams	Pool	D. Sanders	McGlothern	Brini	Blair	Chavis	J. Johnson			
vs. Texas A&M	Jackson	Gregory	Nichols	Z. Williams	Pool	D. Sanders	McGlothern	J. Johnson	Blair	Chavis	Slusher			
Alabama	Jackson		Nichols	Z. Wiliams	Pool	D. Sanders	McGlothern	J. Johnson	Blair	Chavis	Slusher	K. Johnson		
at Mississippi State	Jackson		Nichols	Z. Williams	Pool	D. Sanders	McGlothern	Clark	Blair	Chavis	J. Johnson	K. Johnson		
at BYU	Jackson	Hampton	Nichols	Gregory	Pool	D. Sanders	McGlothern	Clark	Brini	Chavis	Blair			
at Auburn	Jackson	Hampton	Nichols	Gregory	Pool	D. Sanders	McGlothern	Brini	Blair	Clark	Slusher			
Liberty	Stewart		Nichols	Gregory	Pool	D. Sanders	McGlothern	Brini	Blair	Chavis	Slusher	Clark		
LSU	Stewart		Nichols	Gregory	Pool	D. Sanders	McGlothern	Brini	Blair	McAdoo	J. Johnson	Clark		
Ole Miss	Stewart		Nichols	Gregory	Pool	D. Sanders	McGlothern	Brini	Blair	McAdoo	Slusher	Clark		
at Missouri	Stewart		Nichols	Gregory	Paul Jr.	D. Sanders	McGlothern	Brini	Blair	McAdoo	J. Johnson	Clark		
vs. Kansas	Stewart	Hampton	Ball	Jackson	Crook	Paul Jr.	McGlothern	Brini	Clark	McAdoo	Blair			

**STARTS** 

						CAF	REER
OFFENSE	2022	2021	2020	2019	2018	тот	CONS
Ricky Stromberg, OL, Sr.	12	13	8	11	-	44	-
Dalton Wagner, OL, *R-Sr.	12	10	5	12	1	40	3
Brady Latham, OL, R-Jr.	13	13	10	0	-	36	36
Trey Knox, WR, Sr.	12	0	6	11	-	29	-
Beaux Limmer, OL, R-Jr.	13	11	6	0	-	30	24
KJ Jefferson, QB, R-Jr.	11	13	1	1	-	26	3
Jadon Haselwood, WR, R-Jr.	12	12	0	0	1	25	-
Matt Landers, WR, Sr.	12	0	0	1	0	13	3
Luke Jones, OL, R-Sr.	13	0	0	0	0	13	13
Raheim Sanders, RB, So.	13	0	-	-		13	13
Warren Thompson, WR, R-Sr.	5	3	3	0	0	11	-
Ketron Jackson Jr., WR, So.	8	0	-	-	-	8	-
Dominique Johnson, RB, Jr.	0	6	0	-	-	6	-
Cade Fortin, QB, R-Sr.	1	2	0	0	2	5	-
Hudson Henry, TE, R-Jr.	0	0	5	-	-	5	-
Ty'Kieast Crawford, OL, Jr.	2	0	3	-		5	1
Malik Hornsby, QB, R-So.	1	0	-	-	-	1	-
Nathan Bax, TE, R-Sr.	1	0	0	0	1	1	1
Harper Cole, WR, R-So.	1	0	1	1	1	1	1
Rashod Dubinion, RB, Fr.	1	-	-	-	-	1	1

DEFENSE	2022	2021	<b>2020</b>	<b>2019</b>	2018	<b>TOT</b> 37	CONS
Bumper Pool, LB, *Sr. Isaiah Nichols, DL, R-Sr.	11 12	4	7	0	4	23	_
Terry Hampton, DL, *Sr.	3	2	11	6	0	23 22	1
Simeon Blair, DB, R-Sr.	13	7	2	0	-	22	16
Eric Gregory, DL, R-Jr.	10	3	7	U	-	20	10
Hudson Clark, DB, R-Jr.	10	4	7	-	-	21	8
Latavious Brini, DB, *Sr.	9	11	0	0	0	20	7
Dwight McGlothern, DB, Jr.	13	6	0	-	-	19	13
	13	-	9	0	-	16	13
Jalen Catalon, DB, R-Jr.	0	6 8	4	3	0	15	-
Jordan Domineck, DL, R-Sr.	•	-	•	3	U		-
Myles Slusher, DB, Jr.	6	7	2	•	-	15	-
Drew Sanders, LB, Jr.	12	3	0	-	-	15	-
LaDarrius Bishop, DB, R-Sr.	0	9	1	3	-	13	-
Zach Williams, DL, Sr.	6	0	4	0	-	10	-
Jayden Johnson, DB, So.	7	3	-	-	-	10	2
Malik Chavis, DB, R-Jr.	5	2	0	-	-	8	-
Dorian Gerald, DL, *R-Sr.	0	1	1	2	2	6	-
Landon Jackson, DL, So.	7	0	-	-	-	7	1
Jashaud Stewart, DL, Jr.	5	1	0	-	-	6	-
Khari Johnson, DB, Jr.	3	0	1	-	-	4	-
Quincey McAdoo, DB, Fr.	4	-	-	-	-	4	4
Taurean Carter, DL, R-Jr.	0	0	1	0	-	1	-
Chris Paul Jr., LB, R-Fr.	2	-	-	-		2	2
Cam Ball, DL, R-Fr.	1	-	-	-	-	1	1
Jordan Crook, LB, Fr.	1	-	-	-	-	1	1

## **EXPERIENCE ANALYSIS**

The chart to the right shows Arkansas' offensive and defensive starting lineups over the last 15 years with numbers representing total starts by classes and percentages of total starts for the entire season.

Season	G	SR	JR	S0	FR	UpperCI%
2022	13 (7-6)	122 (42.7%)	117 (40.9%)	38 (13.3%)	9 (3.1%)	239 (83.6%)
2021	13 (9-4)	159 (55.6%)	58 (20.3%)	66 (23.1%)	3 (0.1%)	217 (75.9%)
2020	10 (3-7)	70 (31.8%)	50 (22.7%)	45 (20.5%)	55 (25.0%)	120 (54.6%)
2019	12 (2-10)	77 (29.2%)	55 (20.8%)	73 (27.7%)	59 (22.4%)	132 (50.0%)
2018	12 (2-10)	103 (39.2%)	86 (32.7%)	44 (16.7%)	30 (11.4%)	189 (71.2%)
2017	12 (4-8)	66 (25.0%)	108 (40.1%)	65 (24.6%)	25 (9.5%)	174 (65.9%)
2016	13 (7-6)	114 (39.9%)	82 (28.7%)	70 (24.5%)	20 (6.9%)	196 (68.5%)
2015	13 (8-5)	67 (23.4%)	143 (50.0%)	58 (20.3%)	18 (6.3%)	210 (73.4%)
2014	13 (7-6)	92 (32.2%)	72 (25.2%)	89 (31.1%)	33 (11.5%)	164 (57.3%)
2013	12 (3-9)	107 (40.5%)	59 (22.3%)	57 (21.6%)	41 (15.5%)	166 (66.7%)
2012	12 (4-8)	99 (37.5%)	87 (33.0%)	31 (11.7%)	46 (17.4%)	186 (70.5%)
2011	13 (11-2)	110 (38.5%)	97 (33.9%)	65 (22.7%)	14 (4.9%)	207 (72.4%)
2010	13 (10-3)	102 (35.7%)	107 (37.4%)	44 (15.4%)	33 (11.5%)	209 (73.1%)
2009	13 (8-5)	74 (25.9%)	83 (29.0%)	115 (40.2%)	14 (4.9%)	157 (54.9%)
2008	12 (5-7)	58 (22.0%)	64 (24.2%)	65 (24.6%)	77 (29.2%)	112 (46.2%)

#### **ARKANSAS INDIVIDUAL SEASON-HIGHS**

Rush Attempts	24 (2x)	Raheim Sanders vs. Ole Miss, 11/19
Yards Rushing	232	Raheim Sanders vs. Ole Miss, 11/19
TD Rushes	3	Raheim Sanders vs. Ole Miss, 11/19
Long Rush	76	Raheim Sanders at Auburn, 10/29
Pass Attempts	40	KJ Jefferson at BYU, 10/15
Pass Completions	29	KJ Jefferson at BYU, 10/15
Yards Passing	385	KJ Jefferson vs. Missouri State, 9/17
TD Passes	5	KJ Jefferson at BYU, 10/15
Long Pass	73 Jeffe	erson to R. Sanders vs. Missouri State, 9/17
Receptions	8 (2x)	Jadon Haselwood vs. Liberty, 11/5
Yards Receiving	123	Matt Landers vs. Missouri State, 9/17
TD Receptions	3	Matt Landers at BYU, 10/15
Long Reception	73	Raheim Sanders vs. Missouri State, 9/17
Field Goals	2 (3x)	Cam Little at Missouri, 11/25
Long Field Goal	51	Cam Little at Mississippi State, 10/8
Punts	8	Max Fletcher vs. Alabama, 10/1
Punting Avg.	62.0	Reid Bauer at BYU, 10/15
Long Punt	78	Reid Bauer at Auburn, 10/29
Punts Inside 20	4	Max Fletcher vs. Ole Miss, 11/19
Long Punt Return	82	Bryce Stephens vs. Missouri State, 9/17
Long Kickoff Return	34 (2x)	AJ Green vs. Missouri State, 9/17
Tackles	16	Drew Sanders at Mississippi State, 10/8
Sacks	2.5	Jordan Domineck vs. Missouri State, 9/17
Tackles For Loss	3.5	Drew Sanders vs. Liberty, 11/5
Interceptions	1 (7x)	Drew Sanders vs. Ole Miss, 11/19

#### **ARKANSAS TEAM GAME-HIGHS**

Rushes	65	South Carolina, 9/10
Yards Rushing	396	vs. Kansas, 12/28
Yards Per Rush	7.8	Ole Miss, 11/19
TD Rushes	5 (2x)	vs. Kansas, 12/28
Pass Attempts	40	at BYU, 10/15
Pass Completions	29	at BYU, 10/15
Yards Passing	385	Missouri State, 9/17
Yards Per Pass Comp.	24.2	at Mississippi State, 10/8
TD Passes	5	at BYU, 10/15
Total Plays	86	South Carolina, 9/10
Total Offense	683	vs. Kansas, 12/28
Yards Per Play	8.9	Missouri State, 9/17
Points	55	vs. Kansas, 12/28
Sacks By	8	Missouri State, 9/17
First Downs	34	at BYU, 10/15
Penalties	10 (3x)	at Auburn, 10/29
Penalty Yards	121	South Carolina, 9/10
Turnovers	3	Missouri State, 9/17
Interceptions By	2	vs. Kansas, 12/28
Punts	8	Alabama, 10/1
Punting Avg	62.0	at BYU, 10/15
Long Punt	78	at Auburn, 10/29
Punts inside 20	5	Ole Miss, 11/19

#### **ARKANSAS' LONGEST PLAYS**

Rush	76	Raheim Sanders at Auburn, 10/29
Pass	73 Jef	ferson to R. Sanders vs. Missouri State, 9/17
Field Goal	51	Cam Little at Mississippi State, 10/8
Punt	78	Reid Bauer at Auburn, 10/29
Punt Return	82	Bryce Stephens vs. Missouri State, 9/17
Kickoff Return	34 (2x)	AJ Green vs. Missouri State, 9/17
Interception Return	51	Dwight McGlothern vs. Cincinnati, 9/3
Fumble Return	2 (2x)	Latavious Brini vs. LSU. 11/12

#### **OPPONENT INDIVIDUAL SEASON-HIGHS**

Rush Attempts	24	Quinshon Judkins vs. Ole Miss, 11/19
Yards Rushing	214	Quinshon Judkins vs. Ole Miss, 11/19
TD Rushes	2 (3x)	Puka Nacua at BYU, 10/15
Long Rush	77	Jalen Milroe vs. Alabama, 10/1
Pass Attempts	55	Jalon Daniels vs. Kansas, 12/28
Pass Completions	37	Jalon Daniels vs. Kansas, 12/28
Yards Passing	544	Jalon Daniels vs. Kansas, 12/28
TD Passes	5	Jalon Daniels vs. Kansas, 12/28
Long Pass	64	Rattler to Wells Jr. vs. South Carolina, 9/10
Receptions	11	Jo'quavous Marks at Mississippi State, 10/8
Yards Receiving	189	Antwane Wells Jr. vs. South Carolina, 9/10
TD Receptions	1 (24x)	Five tied vs. Kansas, 12/28
Long Reception	64	Antwane Wells Jr. vs. South Carolina, 9/10
Field Goals	3	Harrison Mevis at Missouri, 11/25
Long Field Goal	46	Anders Carlson at Auburn, 10/29
Punts	8	Grant Burkett vs. Missouri State, 9/17
Punting Avg.	48.0	Jalon Daniels vs. Kansas, 12/28
Long Punt	64	Grant Burkett vs. Missouri State, 9/17
Punts Inside 20	3 (3x)	Aidan Alves vs. Liberty, 11/5
Long Punt Return	45	Kool-Aid McKinstry vs. Alabama, 10/1
Long Kickoff Return	33	Lideatrick Griffin at Mississippi State, 10/8
Tackles	13	Antonio Johnson vs. Texas A&M, 9/24
Sacks	3.0	Harold Perkins vs. LSU, 11/12
Tackles For Loss	3.5 (2x)	Durrell Johnson vs. Liberty, 11/5
Interceptions	1 (7x)	O.J. Burroughs vs. Kansas, 12/28

#### **OPPONENT TEAM GAME-HIGHS**

Rushes	53	Ole Miss, 11/19
Yards Rushing	463	Ole Miss, 11/19
Yards Per Rush	8.7	Ole Miss, 11/19
TD Rushes	5	Alabama, 10/1
Pass Attempts	56	vs. Kansas, 12/28
Pass Completions	37	vs. Kansas, 12/28
Yards Passing	544	vs. Kansas, 12/28
Yards Per Pass Comp.	21.6	Alabama, 10/1
TD Passes	5	vs. Kansas, 12/28
Total Plays	90	vs. Kansas, 12/28
Total Offense	703	Ole Miss, 11/19
Yards Per Play	8.7	Alabama, 10/1
Points	53	vs. Kansas, 12/28
Sacks By	7.0	at Missouri, 11/25
First Downs	33	at Mississippi State, 10/8
Penalties	12	Ole Miss, 11/9
Penalty Yards	116	Ole Miss, 11/19
Turnovers	3 (4x)	vs. Kansas, 12/28
Interceptions By	2	Mississippi State, 10/8
Punts	8	Missouri State, 9/17
Punting Avg	47.5	Missouri State, 9/17
Long Punt	64	Missouri State, 9/17
Punts inside 20	3 (3x)	Liberty, 11/5

#### **OPPONENT'S LONGEST PLAYS**

Long Rush	77	Jalen Milroe vs. Alabama, 10/1
Long Pass	64	Rattler to Wells Jr. vs. South Carolina, 9/10
Field Goal	46	Anders Carlson at Auburn, 10/29
Punt	64	Grant Burkett vs. Missouri State, 9/17
Punt Return	45	Kool-Aid McKinstry vs. Alabama, 10/1
Kickoff Return	33	Lideatrick Griffin at Mississippi State, 10/8
Interception Return	7	Jackie Matthews at Mississippi State, 10/8
Fumble Return	82	Demani Richardson vs. Texas A&M, 9/24

## THE LAST TIME ARKANSAS . . .

RUSHING	
Had 500+ yards rushingvs. South Carolina, 2007 (542)	
Had 400+ yards rushing:	
Had 400+ yards rushing in consecutive games	
Had 300+ yards rushing:	
Had 300+ yards rushing in consecutive games	
vs. Nicholls, 2014 (495)	
Had 300+ yards rushing in three consecutive games	
vs. Kentucky, 2007 (338) vs. North Texas, 2007 (446)	
Had 300+ yards rushing in four consecutive games	
at Alabama, 2007 (301)	
vs. Kentucky, 2007 (338)	
Had 200+ yards rushing:	
Had 200+ yards in consecutive games at Mississippi State (241), at BYU (277), at Auburn (286) 2022	
Had 70+ rushing attempts: at Kentucky, 2003 (71)	
Had 60+ rushing attempts: at Texas Tech, 2014 (68)	
Had 50+ rushing attempts:       vs. Kansas, 2022 (52)         Had 7+ rushing TDs:       at Texas Tech, 2014 (7)	
Had 6+ rushing TDs:vs. UT Martin, 2015 (6)	
Had 6+ rushing TDs in consecutive games	
at Texas Tech, 2014 (7)	
Had 5+ rushing TDs:	
at Texas Tech, 2014 (7)	
Had 4+ rushing TDs:	
Had 4+ rushing TDs in consecutive games vs. Rice, 2021 (4) and vs. Texas, 2021 (4)	
Had 3+ rushing TDs:	
Had 3+ rushing TDs in Consecutive games	
vs. Georgia Southern, 2021 (3)	
Had 2+ players with 100 yards rushing:	
Had 3+ players with 100 yards rushing: vs. North Texas, 2007 (McFadden - 138, Jones - 132, Barnett - 105)	
PASSING	
Had 500+ yards passing:	
Had 400+ yards passing:	
Had 300+ yards passing:	
Had 200+ yards passing:         .vs. Kansas, 2022 (287)           Had 50+ pass attempts         .vs. San Jose State, 2019 (50)	
Had 40+ pass attempts:	
Had 30+ pass attempts:vs. Liberty, 2022 (37)	
Had 30+ pass completions: vs. Mississippi State, 2015 (30)	
Had 25+ pass completions:         at BYU, 2022 (29)           Had 20+ pass completions:         at Missouri, 2022 (20)	
Had fewer than 10 pass completions	
Had 7+ passing TDs:vs. Mississippi State, 2015 (7)	
Had 6+ passing TDs:	
Had 5+ passing TDs:       at BYU, 2022 (5)         Had 4+ passing TDs:       at BYU, 2022 (5)	
Had 3+ passing TDs:	
Had 5+ passes intercepted	
Had 4+ passes intercepted:	
Had 3+ passes intercepted: vs. Georgia, 2020 (3)	
RECEIVING	
Had two players with 100 yards receiving: at Ole Miss, 2015 (Morgan - 122, Reed - 105)	
Had 10+ different receivers catch a pass	
Had 9+ different receivers catch a pass	
Had 8+ different receivers catch a pass	
(Morgan - 7 & Henry - 7)	
COMBINATION OFFENSE	
Had one 300-yard passer and one 100-yard rusher in a game:	
(KJ Jefferson - 367 pass & Raheim Sanders - 175 rush)	
Had one 300-yard passer and one 200-yard rusher in a game:	
Had one 100-yard receiver and one 100-yard rusher in a game:	
(Matt Landers - 115 receiving & Raheim Sanders - 171 rush)	
Had one 100-yard receiver and one 100-yard rushers in a game:	
(Hatcher - 106 receiving & Williams III - 117 rush)	
Had one 200-yard rusher and one 100-yard receiver in a game:	
(McFadden - 219 rushing & Monk - 192 receiving) Had one 150-yard rusher and one 150-yard receiver in a game:	
(Trelon Smith - 172 rushing & Treylon Burks - 206 receiving)	
Had four different receivers catch a touchdown pass:	
(Sprinkle - 3, Henry - 2, Morgan - 1, Cornelius - 1)	

ARNANSAS	
Had two 100-yard rushers:	vs. Kansas, 2022
Had two 100-yard rushers in consecutive games:	(KJ Jefferson - 130 & Rashod Dubinion - 112)
	vs. Nicholls. 2014 (Collins - 143 & Williams - 131)
Had a 200-yard rusher and a 100-yard rusher in a game: .	at Mississippi State, 2015
Had two 150-yard rushers in a game:	(Williams III - 205 & Whaley - 112)
riad two iso yard rushers in a game	(McFadden - 321 & Jones - 166)
Had three 100-yard rushers in a game:	vs. North Texas , 2007
Had two 100-yard receivers in a game:	
TOTAL OFFENSE	(Morgan - 122 & Reed - 105)
Had 700+ yards total offense	vs. North Texas, 2007 (713)
Had 600+ yards total offense	
Had 550+ yards total offense	
Had 500+ yards total offense	
Had 500+ yards total offense in consecutive games	
Had 85+ plays total offense	
Had 75+ plays total offense	
, ,	
SCORING	
Scored 70+ points	vs. Nicholls, 2014 (73)
Scored 60+ points	
Scored 50+ points. Scored 40+ points.	
Scored 30+ points.	
Scored 40+ points in three consecutive games	
Scored 30+ points in five consecutive games	
Scored 30+ points in five consecutive games.	
Scored 40+ points in a half.	
Scored 30+ points in a half	
Scored 35+ points in a quarter	
Scored 28+ points in a quarter Scored 50+ points in consecutive games	
Scored 50+ points in consecutive games	
Scored 50+ points in three consecutive games	vs. Auburn, 2015 (54)
Scored 50+ points in consecutive SEC games	
	at Ole Miss, 2015 (53)
Both teams combined for 100+ points	
Allowed 60+ points	
Allowed 40+ points	
Allowed 30+ points	
Was held scoreless	
Was held scoreless on the road	
Was held scoreless at a neutral site	
Won a game without a rushing TD	
Won a game in the last 25 seconds of regulation with a TI	
Won a game in the last 25 seconds of regulation with a fi	· ·
Held opponent scoreless	
Held opponent scoreless at Donald W. Reynolds Razorbac Held opponent scoreless on the road.	
Held opponent without a touchdown	
Held opponent without an offensive touchdown	
Held two opponents scoreless in one season	
Held three opponents scoreless in one season	
U-14	
Held an opponent scoreless in consecutive games	
Held an SEC opponent scoreless	
Held an SEC opponent scoreless in consecutive games	vs. LSU, 2014 (17-0)
Held two SEC opponents scoreless in one season	
Heid two SEC opponents scoreless in one season	
Scored on the first offensive play of the game	vs. Nicholls, 2014 (Hatcher - 82-yard rush)
Scored on the first offensive series of the game	
Scored a two-point conversion passing Scored a two-point conversion rushing	
Had three players with 2 TDs in a game vs. Easter	



#### **DEFENSE**

DEI ENSE	
	vs. Florida A&M, 2017 (9)
	vs. Wisconsin, 2007 (-5)
Held opponent to 25 or fewer yards rushing:	vs. New Mexico State, 2017 (11)
Held opponent to 50 or fewer yards rushing:	vs. South Carolina, 2022 (40)
Held opponent to 50 or fewer yards passing:	vs. Vanderbilt, 2010 (36)
Held opponent to 100 or fewer yards rushing:	vs. Kansas, 2022 (59)
Held opponent to 100 or fewer yards passing:	vs. LSU, 2022 (86)
Held opponent to 200 or fewer yards total offense	:vs. Florida A&M, 2017 (175)
Held opponent to 250 or fewer yards total offense	:vs. UAPB, 2021 (223)
Held opponent to 300 or fewer yards total offense	:vs. LSU, 2022 (284)
Intercepted 6+ passes:	vs. Ole Miss, 2020 (6)
Intercepted 5+ passes:	vs. Ole Miss, 2020 (6)
Intercepted 4+ passes:	vs. Ole Miss, 2020 (6)
	vs. Rice, 2021 (3)
	vs. Ole Miss (7 - 6 INTs, 1 FUM)
Forced 6+ turnovers:	vs. Ole Miss (7 - 6 INTs, 1 FUM)
Forced 5+ turnovers:	vs. Ole Miss (7 - 6 INTs, 1 FUM)
Forced 4+ turnovers:	vs. Ole Miss (7 - 6 INTs, 1 FUM)
	vs. Liberty, 2022
Scored a touchdown:	vs. Ole Miss, 2020 (Jalen Catalon-INT, Grant Morgan-INT)
Scored two touchdowns:	vs. Ole Miss, 2020 (Jalen Catalon-INT, Grant Morgan-INT)
Recorded 8+ sacks:	vs. Missouri State, 2022 (8)
Recorded 7+ sacks:	vs. LSU, 2022 (7)
Recorded 6+ sacks:	vs. LSU, 2022 (7)
Recorded 5+ sacks:	vs. LSU, 2022 (7)
Recorded 4+ sacks:	vs. LSU, 2022 (7)
	vs. Missouri, 2021
	Bumper Pool (13), Grant Morgan (10), Hayden Henry (10)
Had 3 players with 10+ tackles in consecutive gam	esvs. Tennessee, 2020
	Bumper Pool (14), Grant Morgan (12), Jalen Catalon (12)
	vs. LSU, 2020
	Grant Morgan (19), Jalen Catalon (16), Bumper Pool (11)
	vs. Missouri State, 2022
Jord	lan Domineck (2.5), Drew Sanders (2.0), Zach Williams (2.0)

#### **SPECIAL TEAMS**

Returned a punt for a TD:	vs. Missouri State, 2022 (Stephens - 82 yards)
Returned two punts for TDs:	vs. Missouri State, 2011 (Adams - 61 yards, 69 yards)
Returned a blocked punt for a TD:	vs. Eastern Michigan, 2009 (Armbrust - 1 yard)
Returned a kickoff for a TD:	vs. Auburn, 2017 (Warren - 100)
Returned a game-opening kickoff for a TD:	vs. Northern Illinois, 2014 (Marshall - 97)
Returned a season-opening kickoff for a TD:	vs. Missouri State, 2009 (D. Johnson - 91 yards)
Returned a blocked FG for a TD:	at Mississippi State, 2004 (Brown - 76 yards)
Blocked one punt:	vs. Liberty, 2022 (Quincey McAdoo)
Punted 10+ times:	at Auburn, 2016 (10)
Did not punt:	vs. Alcorn State, 2016
Blocked a field goal	at Auburn, 2022 (Landon Jackson)
Had a punt blocked:	at Missouri, 2022 (Dameon Wilson)
Scored on a fake punt	vs. Texas A&M, 2014 (Sam Irwin-Hill - 51 yard rush)
	at Alabama, 2021 (Reid Bauer 32-yard pass to Blake Kern)
Had a field goal blocked:	vs. LSU, 2020 (Jay Ward)
Blocked a PAT kick:	vs. Eastern Illinois, 2018 (Bumper Pool)
	at Missouri, 2020 (A.J. Reed)
Had a kicking PAT blocked:	at Missouri, 2020 (Chris Turner)
Recovered an onside kick	

MISCELLANEOUS	
Had 35+ first downs:	at Ole Miss, 2021 (39)
Had 30+ first downs:	at BYU, 2022 (34)
Had 25+ first downs:	vs. Kansas, 2022 (29)
Had 20+ first downs:	vs. Kansas, 2022 (29)
Had 20+ passing first downs	vs. Mississippi State, 2015 (21)
Had 20+ rushing first downs	vs. South Carolina, 2022 (20)
Had 15+ penalties:	vs. Air Force, 1975 (17)
Had 10+ penalties:	at Auburn, 2022 (10)
Had no penalties:	at Alabama, 2019
Had 100+ yards in penalties:	vs. South Carolina, 2022 (122)
Had 35 minutes+ of possession time:	at Penn State, 2022 (36:13)
Was involved in an overtime game:	vs. Kansas, 2022 (W, 55-53 30T)
Defeated a ranked opponent	vs. No. 14 Ole Miss, 2022 (42-27)
Defeated a ranked opponent on the road	at No. 16 Mississippi State, 2020 (21-14)
Defeated ranked opponents in consecutive games	at No. 18 Ole Miss, 2015 (53-52, OT)
	at No. 9 LSU, 2015 (31-14)
Won game on final offensive play:	at LSU, 2021 (Cam Little 37-yard field goal)
Zero sacks allowed in a game:	vs. Kansas, 2022
Zero sacks allowed in consecutive games:	vs. Toledo, 2015
	vs. Texas Tech, 2015
Zero sacks allowed in three consecutive games:	vs. UTEP, 2015
	vs. Toledo, 2015
	vs. Texas Tech, 2015
Came back from 15+ points down to win:	
Recorded more points than plays:	vs. UT Martin, 2015 (63 points, 56 plays)

## THE LAST TIME AN ARKANSAS PLAYER.

INC LAST TIME AN A	AKNANSAS PLAYEK
RUSHING	TOTAL OFFENSE
Rushed 40+ times:	Had 450+ yards total offense: Tyler Wilson vs. Texas A&M, 2011 (481)
Rushed 35+ times: Michael Smith at Kentucky, 2008 (35)	Had 400+ yards total offense:
Rushed 30+ times:	Had 350+ yards total offense: KJ Jefferson vs. Kansas, 2022 (417)
Rushed 25+ times:	Had 300+ yards total offense:
Rushed for 300+ yards	Had 100 yards both passing and rushing: KJ Jefferson vs. Kansas, 2022 (287 passing, 130 rushing)
Rushed for 250+ yards:	COODING
Rushed for 200+ yards:	SCORING
Rushed for 175+ yards:	Accounted for 6+ touchdowns
Rushed for 150+ yards:	Accounted for 5+ touchdowns
Rushed for 125+ yards:	Accounted for 4+ touchdowns:
Rushed for 100+ yards:	Accounted for 3+ touchdowns:
Rushed for 100+ yards as a true freshman in his first career game: Chase Hayden vs. Florida A&M, 2017 (120)	Scored 4+ touchdowns:
Rushed for 100+ yards (quarterback):	Scored 3+ touchdowns:
Rushed for 150+ yards in consecutive games:	Scored 2+ touchdowns:
	Multiple players score 2+ touchdowns:
at Auburn, 2022 (171)	DEFENSE
Rushed for 5+ touchdowns:	Intercepted 3+ passes:
Rushed for 4+ touchdowns:	Intercepted 2+ passes:
Rushed for 3+ touchdowns:	Intercepted passes in consecutive games:
Rushed for 3+ touchdowns (quarterback):	
Rushed for 2+ touchdowns: KJ Jefferson, Rashod Dubinion vs. Kansas, 2022 (2, 2)	Recovered 2+ fumbles:
Had three players rush for touchdownsKJ Jefferson (2), Rashod Dubinion (2), AJ Green (1) vs. Kansas, 2022	Forced 2+ fumbles:
Had four players rush for touchdowns Sanders (2), Jefferson (1), Green (1), Dubinion (1) vs. S. Carolina, 2022	Recorded 5+ sacks: Wayne Martin vs. Ole Miss, 1988 (5.0)
Had a run of 80+ yards	Recorded 3+ sacks: Wayne Martin vs. Die Miss, 1988 (5.0) Recorded 3+ sacks: Chris Smith vs. Southern Miss, 2013 (3.0-22)
Had a run of 70+ yards	
Had a run of 60+ yards	Recorded 2+ sacks:
Had a run of 50+ yards:	Recorded 5+ tackles for loss: Jermaine Brooks vs. Auburn, 2001 (5-16)
Had 2 TD runs of 50+ yards. Rakeem Boyd vs. Western Kentucky, 2019 (86, 76)	Recorded 3+ tackles for loss Drew Sanders vs. Liberty, 2022 (3.5-5)
Had multiple players with a run of 50+ yards: Rawleigh Williams III (72) & Devwah Whaley (50) at Mississippi State, 2016	Recorded 20+ tackles: Bumper Pool at Mississippi State, 2020 (20)
That matthe players with a run of 50° yards. Namelyn millians in (12) a bernan maley (50) at hississippi state, 2010	Recorded 10+ tackles:
DICCINC	Recorded 10+ tackles in back-to-back games:
PASSING	Recorded 10+ tackles in three straight games:
Passed for 500+ yards:	at Alabama, 2021 (11)
Passed for 450+ yards:	
Passed for 400+ yards:	Recorded 15+ tackles in back-to-back games:
Passed for 350+ yards	vs. LSU (19)
Passed for 300+ yards:	Recorded 15+ tackles two+ times in one season:
Passed for 250+ yards	
Passed for 200+ yards:	at Florida (15)
Attempted 50+ passes: Nick Starkel vs. San Jose State, 2019 (50)	Returned an interception for a touchdown: Jalen Catalon, Grant Morgan vs. Ole Miss, 2020
Attempted 45+ passes: Nick Starkel vs. San Jose State, 2019 (50)	Returned a fumble for a touchdown:
Attempted 35+ passes:	2000114110 (0) 101 01040114111, 2017
Attempted 30+ passes	
Completed 25+ passes	SPECIAL TEAMS
Completed 20+ passes:	Returned a Kickoff for a TD
Threw 5+ touchdown passes:	Returned a Punt for a TD Bryce Stephens vs. Missouri State, 2022 (82 yards)
Threw 4+ touchdown passes:	Scored 10+ points kicking:
Threw 3+ touchdown passes:	Made 5+ field goals:
Threw 2+ touchdown passes:	Made 4+ field goals:
Threw 2+ touchdown passes in consecutive games:	Made two field goals of 50+ yards:
at Missouri, 2022 (2)	Made one field goal of 50+ yards:
vs. Kansas, 2022 (2)	Kicked a punt of 70+ yards:
Threw 5+ interceptions: Nick Starkel vs. San Jose State, 2019 (5)	Kicked a punt of 60+ yards:
Threw 4+ interceptions: Nick Starkel vs. San Jose State, 2019 (5)	Punted 10+ times
·	Totaled 175+ kick return yards: DeCori Birmingham vs. Alabama, 2002 (197)
Threw 3+ interceptions: Nick Starkel at Alabama, 2019 (3)	Totaled 150+ kick return yards: Dennis Johnson at Texas, 2008 (150)
Completed pass for 90+ yards:	Totaled 100+ kick return yards: Treylon Burks vs. Mississippi State, 2019 (134)
Completed pass for 80+ yards: KJ Jefferson vs. Texas A&M, 2021 (85)	Totaled 100+ punt return yards: Bryce Stephens vs. Missouri State, 2022 (105)
Completed pass for 70+ yards:	Totaled 50+ punt return yards: Bryce Stephens vs. Missouri State, 2022 (105)
Completed pass for 60+ yards: Malik Hornsby at Mississippi State, 2022 (68)	istance of pant return yards
Completed pass for 50+ yards:	
RECEIVING	
Caught 10+ passes: Treylon Burks at Missouri, 2020 (10)	
Caught 10+ passes: Treylon Burks at Missouri, 2020 (10)  Caught 9+ passes: Treylon Burks vs. Auburn, 2021 (9)	
Caught 8+ passes: Jadon Haselwood vs. Liberty, 2022 (8)	
Caught 7+ passes: Jadon Haselwood at Missouri, 2022 (7)	
Caught 10+ passes in consecutive games:	
vs. Ole Miss, 2012 (12)	
Had 300+ yards receiving:	
Had 200+ yards receiving:	
Had 175+ yards receiving:	
Had 150+ yards receiving:	
Had 100+ yards receiving:	
Had 100+ yards receiving in consecutive games:Treylon Burks at Alabama, 2021 (179)	
vs. Missouri, 2021 (129)	
Had 100+ yards receiving (tight end):	
Caught 3+ TD passes:	
Caught 2+ TD passes:	
Caught 2+ TD passes (tight end): Trey Knox vs. Liberty, 2022 (2)	
2+ tight ends caught TD passes: Hunter Henry (2) & Jeremy Sprinkle (3) vs. Mississippi State, 2015	
,	

## THE LAST TIME AN OPPONENT...

	THE LAST TIME
RUSHING	
Had 500+ yards rushing:	at Auburn, 2016 (543)
Had 400+ yards rushing:	
Had 300+ yards rushing:	Ole Miss, 2022 (463)
Had 200+ yards rushing:	at Missouri, 2022 (226)
Had 70+ rushing attempts:	
Had 60+ rushing attempts:	
Had 50+ rushing attempts:	
Had 7+ rushing TDs:	
Had 5+ rushing TDs:	
Had 4+ rushing TDs:	
PASSING	
Had 500+ yards passing:	vs. Kansas, 2022 (544)
Had 400+ yards passing:	
Had 300+ yards passing:	
Had 200+ yards passing:	
Had 50+ pass attempts:	
Had 40+ pass attempts:	
Had 30+ pass attempts:	vs. Kansas, 2022 (56)
Had 40+ pass completions:	
Had 30+ pass completions:	
Had 25+ pass completions:	
Had 20+ pass completions:	
Had 5+ passing TDs:	
Had 4+ passing TDs:	
Had 3+ passing TDs:	
RECEIVING	
Had two players with 100-yards receiving in a game:	vs. Kansas, 2022
(Luke	Grimm, 167 - Lawrence Arnold, 119)
Had 4+ players catch 5+ passes:	
(Keke Chism - 6, B. Banister 6, Dar	
Had 3+ players catch 5+ passes:	
Had 10+ players catch a pass	ce Arnold - 8, Mason Fairchild - 6)
Had 8+ players catch a pass.	
	,
TOTAL OFFENSE	
Had 700+ yards total offense:	
Had 650+ yards total offense:	
Had 600+ yards total offense:	
Had 500+ yards total offense:	
Had 400+ yards total offense:	
Had 100+ plays total offense:	at Missouri, 2017 (102)
Had 90+ plays total offense:	
Had 80+ plays total offense:	
Had 75+ plays total offense:	vs. Kansas, 2022 (90)
SCORING	
Scored 70+ points:	
Scored 60+ points:	
Scored 50+ points:	
Scored 30+ points:	
	V3. Naii3a3, LULL (J3)
Scored a two-point conversion rushing:	at Alahama 2021
· · · · · · · · · · · · · · · · · · ·	
Scored a two-point conversion passing:	vs. Kansas, 2022
Scored a two-point conversion rushing:	vs. Kansas, 2022
Scored a two-point conversion passing:	
Scored a two-point conversion passing:	vs. Kansas, 2022 vs. Kansas, 2022 Eastern Illinois, 2018 (6, lost 5)
Scored a two-point conversion passing: Failed on a two-point conversion attempt  TURNOVERS Had 5+ fumbles:	vs. Kansas, 2022 vs. Kansas, 2022 Eastern Illinois, 2018 (6, lost 5) Eastern Illinois, 2018 (5)
Scored a two-point conversion passing: Failed on a two-point conversion attempt.  TURNOVERS Had 5+ fumbles: Had 4+ fumbles lost: Had 3+ fumbles lost: Committed 7+ turnovers:	
Scored a two-point conversion passing: Failed on a two-point conversion attempt.  TURNOVERS Had 5+ fumbles: Had 4+ fumbles lost: Had 3+ fumbles lost: Committed 7+ turnovers: Committed 6+ turnovers:	vs. Kansas, 2022 vs. Kansas, 2022
Scored a two-point conversion passing: Failed on a two-point conversion attempt  TURNOVERS  Had 5+ fumbles: Had 4+ fumbles lost: Had 3+ fumbles lost: Committed 7+ turnovers: Committed 6+ turnovers: Committed 5+ turnovers:	vs. Kansas, 2022 vs. Kansas, 2022  Eastern Illinois, 2018 (6, lost 5) Eastern Illinois, 2018 (5) Eastern Illinois, 2018 (5) Ole Miss, 2020 (7) Ole Miss, 2020 (7)
Scored a two-point conversion passing: Failed on a two-point conversion attempt  TURNOVERS Had 5+ fumbles. Had 4+ fumbles lost:. Had 3+ fumbles lost:. Committed 7+ turnovers: Committed 6+ turnovers: Committed 5+ turnovers:	vs. Kansas, 2022 vs. Kansas, 2022  Eastern Illinois, 2018 (6, lost 5) Eastern Illinois, 2018 (5)  Eastern Illinois, 2018 (5) Ole Miss, 2020 (7) Ole Miss, 2020 (7) Ole Miss, 2020 (7) at SMU, 1951 (8)
Scored a two-point conversion passing: Failed on a two-point conversion attempt.  TURNOVERS Had 5+ fumbles Had 4+ fumbles lost Had 3+ fumbles lost Committed 7+ turnovers:. Committed 6+ turnovers Committed 5+ turnovers Intercepted 8+ Arkansas passes: Intercepted 7+ Arkansas passes:	vs. Kansas, 2022 vs. Kansas, 2022  Eastern Illinois, 2018 (6, lost 5) Eastern Illinois, 2018 (5)  Eastern Illinois, 2018 (5) Ole Miss, 2020 (7) Ole Miss, 2020 (7) at SMU, 1951 (8) at SMU, 1951 (8)
Scored a two-point conversion passing: Failed on a two-point conversion attempt.  TURNOVERS Had 5+ fumbles: Had 4+ fumbles lost: Had 3+ fumbles lost: Committed 7+ turnovers: Committed 6+ turnovers: Committed 5+ turnovers: Intercepted 8+ Arkansas passes: Intercepted 6+ Arkansas passes:	vs. Kansas, 2022 vs. Kansas, 2022  Eastern Illinois, 2018 (6, lost 5) Eastern Illinois, 2018 (5) Eastern Illinois, 2018 (5) Ole Miss, 2020 (7) Ole Miss, 2020 (7) Ole Miss, 2020 (7) at SMU, 1951 (8) North Texas, 2018 (6)
Scored a two-point conversion passing: Failed on a two-point conversion attempt.  TURNOVERS Had 5+ fumbles: Had 4+ fumbles lost: Had 3+ fumbles lost: Committed 7+ turnovers:	vs. Kansas, 2022 vs. Kansas, 2022  Eastern Illinois, 2018 (6, lost 5) Eastern Illinois, 2018 (5) Eastern Illinois, 2018 (5) Ole Miss, 2020 (7) Ole Miss, 2020 (7) Ole Miss, 2020 (7) at SMU, 1951 (8) North Texas, 2018 (6) San Jose State, 2019 (5)
Scored a two-point conversion passing: Failed on a two-point conversion attempt.  TURNOVERS  Had 5+ fumbles: Had 4+ fumbles lost: Had 3+ fumbles lost: Committed 7+ turnovers: Committed 6+ turnovers: Committed 6+ turnovers: Intercepted 8+ Arkansas passes: Intercepted 7+ Arkansas passes: Intercepted 6+ Arkansas passes: Intercepted 6+ Arkansas passes: Intercepted 6+ Arkansas passes: Intercepted 3+ Arkansas passes: Intercepted 3+ Arkansas passes: Intercepted 3+ Arkansas passes: Intercepted 3+ Arkansas passes:	vs. Kansas, 2022 vs. Kansas, 2022 vs. Kansas, 2022  Eastern Illinois, 2018 (6, lost 5) Eastern Illinois, 2018 (5) Eastern Illinois, 2018 (5) Ole Miss, 2020 (7) Ole Miss, 2020 (7) Ole Miss, 2020 (7) at SMU, 1951 (8) at SMU, 1951 (8) North Texas, 2018 (6) San Jose State, 2019 (5) San Jose State, 2019 (5) Georgia, 2020 (3)
Scored a two-point conversion passing: Failed on a two-point conversion attempt.  TURNOVERS  Had 5+ fumbles: Had 4+ fumbles lost: Had 3+ fumbles lost: Committed 7+ turnovers: Committed 6+ turnovers: Committed 5+ turnovers: Intercepted 8+ Arkansas passes: Intercepted 7+ Arkansas passes: Intercepted 6+ Arkansas passes: Intercepted 5+ Arkansas passes: Intercepted 5+ Arkansas passes: Intercepted 4+ Arkansas passes: Intercepted 4+ Arkansas passes:	vs. Kansas, 2022 vs. Kansas, 2022 vs. Kansas, 2022  Eastern Illinois, 2018 (6, lost 5) Eastern Illinois, 2018 (5) Ole Miss, 2020 (7) Ole Miss, 2020 (7) Ole Miss, 2020 (7) at SMU, 1951 (8) North Texas, 2018 (6) San Jose State, 2019 (5) Georgia, 2020 (3) Georgia, 2020 (3)

#### DEFENSE

Held Arkansas to 10 or fewer first downs:	at Georgia, 2021 (9)
Recorded 9+ sacks:	vs. Oklahoma, 2001 (9.0-55)
Recorded 8+ sacks:	Alabama, 2020 (8.0-49)
Recorded 7+ sacks:	Missouri, 2022 (7.0-36)
Recorded 6+ sacks:	Missouri, 2022 (7.0-36)
Recorded 5+ sacks:	Missouri, 2022 (7.0-36)
Scored a safety	Georgia, 2020
Held Arkansas to 50 or fewer yards rushing:	LSU, 2018 (16)
Held Arkansas to 25 or fewer yards rushing:	LSU, 2018 (16)
Held Arkansas to 100 or fewer yards passing:	vs. Penn State, 2022 (98)
Held Arkansas to 50 or fewer yards passing:	South Carolina, 2013 (30)
Held Arkansas to 300 or less yards total offense:	LSU, 2022 (249)
Held Arkansas to 200 or less yards total offense:	Georgia, 2021 (162)
Held Arkansas to 100 or fewer yards both rushing & passing: $\ldots \ldots$	Georgia, 2021 (Rush - 75, Pass - 87)

## SPECIAL TEAMS

Returned a punt for a ID:	
Returned a kickoff for a TD:	vs. Texas A&M, 2018
Punted 10+ times	Georgia Southern, 2021 (10)
Punted 10+ times in consecutive games	North Texas, 2007 (10)
	Chattanooga, 2007 (12)
Did not punt:	Alabama, 2018
Missed a kicking PAT:	at BYU, 2022
Missed two kicking PATs:	at LSU, 2017
Blocked a field goal:	LSU, 2020
Blocked a punt:	at Missouri, 2022

bid not punt.	
Missed a kicking PAT:	at BYU, 2022
Missed two kicking PATs:	at LSU, 2017
Blocked a field goal:	LSU, 2020
Blocked a punt:	at Missouri, 2022
MISCELLANEOUS	
Had 30+ first downs:	vs. Kansas, 2022 (31)
Had 10+ penalties:	Missouri, 2022 (10)
Had 100+ yards in penalties:	Ole Miss, 2022 (116)
Had 35+ minutes of possession time:	. at Mississippi State, 2022 (35:41)
Had 40+ minutes of possession time:	LSU, 2020 (41:43)
Had two 100-yard rushers and one 100-yard receiver:	Ole Miss, 2022
(Quinshon Judkins - 214 rushing, Zach Evans - 207 rush	ing & Malik Heath - 140 receiving)
Had one 100-yard rusher and one 100-yard receiver:	at Missouri, 2021
(Brady Cook - 138 rushing	& Dominic Lovett - 130 receiving)
Had one 100-yard rusher and two 100-yard receivers:	at Alabama, 2021
(Brian Robinson Jr 122 rushing, Jameson Williams - 190 receivir	ng & John Metchie - 173 receiving)



	IDIVIDUAL OF FUNLITI
INDIVIDUAL RUSHING	
	Tyler Badie (41), Missouri (2021)
	Tyler Badie (41), Missouri (2021)
	Tyler Badie (41), Missouri (2021)
	Quinshon Judkins (214), Zach Evans (207), Ole Miss (2022)
	Quinshon Judkins (214), Zach Evans (207), Ole Miss (2022)
•	Quinshon Judkins (214), Zach Evans (207), Ole Miss (2022)
•	Brady Cook (138), at Missouri (2022)
	Brady Cook (138), at Missouri (2022)
•	
•	Jahmyr Gibbs (76, 72), Jalen Milroe (77), Alabama (2022)
	Quinshon Judkins (60), Ole Miss (2022)
•	
nad a rail of 50° yards	
INDIVIDUAL PASSING	
Passed for 500+ yards:	Jalon Daniels (544), vs. Kansas (2022)
	Jalon Daniels (544), vs. Kansas (2022)
Passed for 400+ yards:	Jalon Daniels (544), vs. Kansas (2022)
	Jalon Daniels (544), vs. Kansas (2022)
	Kolton Browning (67), Louisiana-Monroe (2012)
Attempted 40+ passes:	Jalon Daniels (55), vs. Kansas (2022)
Completed 40+ passes:	K.J. Costello (43), at Mississippi State (2020)
	Jalon Daniels (37), vs. Kansas (2022)
•	
•	Jalon Daniels (5), vs. Kansas (2022)
	Trevor Knight (92), Texas A&M (2016)
	Bryce Young (79), at Alabama (2021)
	,
INDIVIDUAL RECEIVING	
Caught 15+ passes:	Willie Gosha (17), Auburn (1995)
Caught 10+ passes:	Luke Grimm (10), vs. Kansas (2022)
Caught 7+ passes:	Lawrence Arnold (8), vs. Kansas (2022)
Had 200+ yards receiving:	Jamayel Smith (208), Mississippi State (2007)
Had 150+ yards receiving:	Luke Grimm (167), vs. Kansas (2022)
Had 100+ yards receiving:	Lawrence Arnold (119), vs. Kansas (2022)
Caught 3+ TD passes:	Jameson Williams (3), at Alabama (2021)
	Jameson Williams (3), at Alabama (2021)
INDIVIDUAL TOTAL OFFENSE	
Had 500+ yards total offense:	Jalon Daniels (565; Pass - 544, Rush - 21), vs. Kansas (2022)
	Jalon Daniels (565; Pass - 544, Rush - 21), vs. Kansas (2022)
Had 300+ yards total offense:	Jalon Daniels (565; Pass - 544, Rush - 21), vs. Kansas (2022)
Had 100 yards both passing and rushing:	Brady Cook (380; Pass - 242, Rush - 138), at Auburn (2022)
INDIVIDUAL SCORING	
Accounted for 6+ touchdowns:	Jalon Daniels vs. Kansas, 2022 (6)
Accounted for 5+ touchdowns:	Jalon Daniels vs. Kansas, 2022 (6)
Accounted for 4+ touchdowns:	Jalon Daniels vs. Kansas, 2022 (6)
Scored 4+ touchdowns:	
Scored 3+ touchdowns:	Puka Nacua, at BYU, 2021 (3)
INDIVIDUAL DEFENSE	
	Minkah Fitzpatrick (3), Alabama (2016)
	Richard LeCounte (2), Georgia (2020)
	Harold Perkins (3.0), vs. LSU (2022)
Recorded 2+ sacks:	Isaiah McGuire (2.0), Martez Manuel (2.0), at Missouri (2022)
CDECIAL TEAMS	
SPECIAL TEAMS	,
KICKEG 5+ field goals:	Harrison Mevis (5-5), at Missouri (2020)
	Wyatt Bryan (4-4), at Colorado State (2018)
· · · · · · · · · · · · · · · · · · ·	DaVonta Smith, Alabama (2020)
	Jashaun Corbin, vs. Texas A&M (2018)

			I	ARKANS	AS <b>BIG</b>	<b>PLAYS FRO</b>	M SCRI	MMAGI	:		
	Rushi	ng				Pas	sing				
Opponent	10-19	20-29	30-39	40-49	50+	15-19	20-29	30-39	40-49	50+	
Cincinnati	6	1	1	0	0	3	3	1	0	0	
South Carolina	6	0	0	1	0	2	1	0	0	0	
Missouri State	4	1	0	1	0	1	3	2	1	2	
vs. Texas A&M	6	1	0	0	0	2	0	1	0	1	
Alabama	6	1	0	0	0	4	1	1	0	0	
at Mississippi State	5	1	0	0	1	1	2	0	1	2	
at BYU	6	1	0	0	1	4	1	4	0	0	
at Auburn	8	1	0	0	1	2	3	0	0	1	
Liberty	8	1	0	0	0	2	2	2	0	0	
LSU	6	0	0	0	0	0	1	0	1	0	
Ole Miss	3	5	1	0	1	3	3	0	0	0	
at Missouri	7	0	0	0	0	1	2	1	0	0	
vs. Kansas	10	4	2	0	0	4	0	1	1	1	
Totals	81	17	4	2	4	29	22	13	4	7	

			(	OPPONE	NT BIG	PLAYS FROM	I SCRI	MMAGI	Ε		
	Rushi	-				Passi	-				
<b>Opponent</b> Cincinnati	10-19	<b>20-29</b> 0	30-39	40-49	<b>50+</b> 0	15-19	20-29	30-39	40-49	<b>50+</b>	
South Carolina	2	0	0	0	0	4	0	2	1	2	
Missouri State	0	1	0	0	0	6	1	2	1	0	
vs. Texas A&M	4	1	0	0	1	3	1	1	0	0	
Alabama	1	0	0	0	3	1	2	0	2	1	
at Mississippi State	1	0	1	0	0	2	4	3	0	0	
at BYU	4	0	0	0	0	3	3	3	0	1	
at Auburn	3	0	1	1	0	4	1	1	1	0	
Liberty	2	0	0	0	0	2	1	2	1	0	
LSU	2	2	2	0	0	0	1	0	0	0	
Ole Miss	7	2	3	1	1	0	3	0	0	1	
at Missouri	3	2	1	0	0	1	5	0	0	1	
vs. Kansas	1	0	0	0	0	5	8	3	1	0	
Totals	32	8	9	2	5	34	33	20	7	6	

			r in.	SI DOMIN	GAME LUG				
		Arkansas	Arkansas			Opponents			
<b>Opponent</b> Cincinnati	Rush 11	Pass	Penalty	<b>Total</b> 23	<b>Opponent</b> Cincinnati	Rush	<b>Pass</b> 15	Penalty	<b>Total</b> 24
South Carolina	20	7	1	28	South Carolina	5	13	5	22
Missouri State	10	11	1	22	Missouri State	5	14	2	21
vs. Texas A&M	17	7	0	24	vs. Texas A&M	7	7	2	16
Alabama	14	9	4	27	Alabama	9	7	1	17
at Mississippi State	11	7	0	18	at Mississippi State	10	17	6	33
at BYU	14	18	2	34	at BYU	7	16	4	27
at Auburn	10	11	2	23	at Auburn	9	11	0	20
Liberty	10	11	1	22	Liberty	9	8	0	17
LSU	11	4	0	15	LSU	11	4	0	15
Ole Miss	12	9	3	24	Ole Miss	21	8	3	32
at Missouri	9	11	2	22	at Missouri	7	11	1	19
vs. Kansas	18	10	1	29	vs. Kansas	5	25	1	31
TOTAL	167	126	18	311	TOTAL	112	156	27	295

	TURNOVER <b>CHART</b>								
		Takeaways			:	Giveaways			
Opponent	Fumbles	Interceptions	Total	Pts Off	Fumbles	Interceptions	Total	Points Off	Margin
Cincinnati	1	1	2	14	1	0	1	3	+1
South Carolina	2	1	3	7	0	0	0	0	+3
Missouri State	0	0	0	0	2	1	3	10	-3
vs. Texas A&M	0	0	0	0	1	0	1	6	-1
Alabama	0	1	1	0	1	0	1	0	0
at Mississippi State	0	0	0	0	0	2	2	6	-2
at BYU	2	1	3	14	1	0	1	0	+2
at Auburn	0	0	0	0	1	0	1	3	-1
Liberty	0	1	1	7	0	2	2	7	-1
LSU	1	1	2	0	2	0	2	3	0
Ole Miss	2	1	3	7	0	0	0	0	+3
at Missouri	0	0	0	0	1	1	2	3	-2
vs. Kansas	1	2	3	14	1	1	2	7	+1
TOTAL	9	9	18	63	11	7	18	48	0

## DRIVE **SUPERLATIVES**

Longest Drive

**Shortest Drive** 

By No. of Plays

By No. of Yards By Time of Possession

90-99

**TOTALS** 

By No. of Plays By No. of Yards By Time of Possession

17 (84 yards, 5:07) vs. Liberty, TD 2x 94 (10 plays, 4:29) vs. LSU, TD 10:02 (16 plays, 73 yards) at BYU, downs

**Arkansas** 9x 1 (17 yards, 0:05) vs. Kansas, TD 2x -10 yards (3 plays, 1:46) vs. Ole Miss, punt 0:01 (1 play, -9 yards) at Auburn, end of game Opponents

15 (66 yards, 5:10) vs. Ole Miss, downs 96 yards (9 plays, 2:42) vs. Ole Miss, TD 6:23 (13 plays, 40 yards) at Auburn, missed FG

Opponents

9x 1 (-2 yards, 0:20) vs. Kansas, end of half -22 (4 plays, 1:13) vs. Alabama, downs 0:04 (1 play, 11 yards) vs. Ole Miss, end of half

	Scoring Drive Breakdown							
	ARKA	NSAS	OPPONENT					
Yardage	TD	FG	TD	FG				
No drive	1	-	1	-				
Neg. Yards	-	-	-	1				
0-9	2	-	-	-				
10-19	1	-	1	3				
20-29	3	1	2	-				
30-39	1	-	-	-				
40-49	3	4	4	4				
50-59	1	6	6	2				
60-69	8	1	3	4				
70-79	24	-	24	1				
80-89	8	1	7	-				

13

51

15

2

54

	Gam	e-Op	ening	Drives					
	AF	RKANS	AS	OPPONENTS					
OPP	PTS	1STS	YDS	PT:	S 1STS	YDS			
Cincinnati	0	1	25	0	3	59			
S. Carolina	7	5	68	0	1	32			
Missouri St.	0	0	6	0	3	29			
vs. Texas A&M	0	1	15	0	0	2			
Alabama	0	2	28	0	2	56			
at Miss. State	0	1	5	7	4	58			
at BYU	0	1	23	0	0	3			
at Auburn	0	0	-1	0	2	22			
Liberty	0	0	2	0	2	20			
LSU	0	0	5	0	3	36			
Ole Miss	0	0	-1	0	1	13			
at Missouri	0	0	-3	3	2	51			
vs. Kansas	3	3	56	7	3	75			
TOTALS	10	14	228	17	26	456			

Sec	Second Half-Opening Drives										
	AF	RKANS	AS		OPPONENTS						
OPP	PTS	1STS	YDS		PTS	1STS	YDS				
Cincinnati	7	4	75		7	5	75				
S. Carolina	0	2	23		7	3	88				
Missouri St.	0	1	20		0	1	6				
vs. Texas A&M	0	0	7		7	4	40				
Alabama	0	1	15		0	1	21				
at Miss. State	0	0	4		6	3	58				
at BYU	7	3	75		7	6	75				
at Auburn	7	4	64		0	3	40				
Liberty	0	1	25		0	2	58				
LSU	0	1	15		0	0	3				
Ole Miss	7	1	75		0	0	21				
at Missouri	0	0	-5		6	4	75				
vs. Kansas	7	5	80		0	2	27				
TOTALS	35	23	473		40	34	587				

#### Three & Out Drives

	ARKANSAS	OPPONENT
	THREE-&-OUTS/DRIVES	THREE-&-OUTS/DRIVES
Cincinnati	1/13 (7.7%)	2/13 (15.4%)
South Carolina	1/12 (8.3%)	2/13 (15.4%)
Missouri State	2/13 (15.4%)	4/14 (28.6%)
vs. Texas A&M	3/11 (27.3%)	4/11 (36.4%)
Alabama	4/15 (26.7%)	2/15 (13.3%)
at Mississippi State	3/12 (25.0%)	1/12 (8.3%)
at BYU	0/11 (0.0%)	2/12 (16.7%)
at Auburn	2/13 (15.4%)	2/12 (16.7%)
Liberty	3/13 (23.1%)	4/13 (30.8%)
LSU	3/13 (23.1%)	2/14 (14.7%)
Ole Miss	3/13 (23.1%)	0/14 (0.0%)
at Missouri	4/12 (33.3%)	1/11 (9.1%)
vs. Kansas	4/17 (23.5%)	4/17 (23.5%)
TOTALS	33/168 (19.6%)	30/171 (17.5%)

		N	EED 1	TO KNOV	W INFO				
Opponent	Captains	Length	Coin Toss	Kick/Receive	Helmet/Jersey/Pants	Attendance	1st Poss.	Opp. 1st Poss.	Result
Cincinnati	Catalon, Jefferson, Pool, Wagner	3:40	CIN	RECEIVE	Cardinal/Cardinal/White	74,751	PUNT	INT	W, 31-24
South Carolina	Blair, Jefferson, Pool, Wagner	3:54	ARK	KICK	Cardinal/Cardinal/White	72,437	TD	PUNT	W, 44-30
Missouri State	Blair, Jefferson, Pool, Wagner	3:18	ARK	KICK	Cardinal/Cardinal/White	74,133	PUNT	PUNT	W, 38-27
vs. Texas A&M	Blair, Jefferson, Pool, Wagner	3:21	TAMU	RECEIVE	White/White/White	63,580	PUNT	PUNT	L, 23-21
Alabama	Blair, Jefferson, Pool, Wagner	3:40	ARK	KICK	Cardinal/Cardinal/White	75,579	PUNT	INT	L, 49-26
at Miss. State	Blair, Jefferson, Pool, Wagner	3:27	ARK	KICK	Cardinal/White/White	57,849	PUNT	TD	L, 40-17
at BYU	Blair, Jefferson, Pool, Wagner	3:31	ARK	RECEIVE	Cardinal/Cardinal/White	63,470	FUM	PUNT	W, 52-35
at Auburn	Blair, Jefferson, Pool, Wagner	3:30	ARK	RECEIVE	Cardinal/White/White	83,792	PUNT	FGA	W, 41-27
Liberty	Blair, Jefferson, Pool, Wagner	3:10	LIB	RECEIVE	Cardinal/Cardinal/White	70,072	PUNT	PUNT	L, 21-19
LSU	Blair, Jefferson, Pool, Wagner	3:17	ARK	KICK	Cardinal/Cardinal/White	73,750	PUNT	INT	L, 13-10
Ole Miss	Blair, Jefferson, Pool, Wagner	3:30	MISS	RECEIVE	Cardinal/Cardinal/White	71,365	PUNT	FUM	W, 42-27
Missouri	Blair, Jefferson, Wagner	3:06	MIZ	RECEIVE	Cardinal/White/White	55,710	PUNT	FG	L, 29-27
vs. Kansas	Blair, Jefferson, Wagner	4:16	KU	RECEIVE	Cardinal/White/White	52,847	FG	TD W	, 55-53 30T

		ARKANSA:	DRIVE	CHART	5
Cincin	nati				
Qtr.	Time	Start	PI-Yds	TOP	Result
1st	15:00	ARK25	4-25	01:48	punt
1st	07:13	CIN29	3-29	00:55	*TOUCHDOWN
1st	04:27	ARK29	3-(-5)	01:36	punt
1st	00:13	ARK20	4-15	01:56	punt
2nd	11:23	ARK03	8-47	03:31	punt
2nd	06:24	ARK32	6-18	02:12	punt
2nd	01:14	ARK30	7-70	00:57	*TOUCHDOWN
			8-75	02:59	*TOUCHDOWN
3rd	10:59	ARK25			
3rd	06:44	ARK08	1-(-5)	00:06	fumble
3rd	04:44	ARK25	11-61	03:16	*FIELD GOAL
4th	13:30	ARK09	5-15	02:59	punt
4th	09:52	CIN49	2-49	00:26	*TOUCHDOWN
4th	05:49	ARK25	10-43	05:49	end of game
South	Carolina				
Qtr.	Time	Start	PI-Yds	TOP	Result
1st	12:20	ARK37	13-63	05:38	*TOUCHDOWN
1st	03:32	ARK25	12-75	04:04	*TOUCHDOWN
2nd	13:06	ARK39	12-61	04:53	*TOUCHDOWN
2nd	02:56	ARK25	7-43	02:06	missed fg
3rd	15:00	ARK25	8-23	03:14	punt
3rd	08:51	ARK25	5-56	01:57	downs
3rd	05:12	ARK41	14-59	05:17	*TOUCHDOWN
4th	14:06	SC41	5-41	01:57	*TOUCHDOWN
4th	10:57	ARK20	5-19	03:18	punt
4th	06:18	SC09	2-9	00:18	*TOUCHDOWN
4th	03:20	SC44	3-4	01:41	punt
4th	00:06	SC43	1-(-5)	00:06	end of game
Missou	ıri State				
Qtr.	Time	Start	PI-Yds	TOP	Result
1st	10:34	ARK27	3-6	00:51	punt
1st	07:59	ARK30	2-34	00:42	fumble
1st	02:47	ARK25	6-75	02:07	fumble
2nd	13:29	ARK25	3-0	01:21	punt
2nd	10:36	ARK25	8-75	02:11	*TOUCHDOWN
2nd	04:47	ARK19	8-47	02:20	downs
2nd	01:20	ARK15	2-85	00:16	*TOUCHDOWN
3rd	15:00	ARK25	6-20	02:16	interception
3rd	10:04	ARK07	14-84	04:28	*FIELD GOAL
3rd	03:18	ARK37	4-20	01:16	punt
4th	12:04	ARK25	2-75	00:26	*TOUCHDOWN
4th	06:50	ARK20	9-80	05:11	*TOUCHDOWN
4th	00:34	ARK22	1-(-3)	00:34	end of game
ve Ter	M2A ac				
vs. iex Qtr.	as A&M Time	Start	PI-Yds	TOP	Result
1st	15:00	ARK25	4-15	01:25	punt
1st	11:27	ARK31	5-69	01:43	*TOUCHDOWN
1st	07:32	ARK22	7-78	02:07	*TOUCHDOWN
1st	03:11	ARK24	3-2	01:19	punt
1st	00:59	ARK15	10-46	03:51	punt
2nd	08:45	ARK25	12-72	05:34	fumble
2nd	03:11	ARK25	3-(-2)	01:26	punt
3rd	11:41	ARK25	3-7	01:44	punt
	03:48	ARK25	5-14	01:36	punt
:Rrd	UJ. TU	AINILJ	J 1 <del>11</del>	01.30	
		V DKJY	12-74	04.40	*TOLICHDOM/NI
3rd 4th 4th	14:54 06:30	ARK26 ARK36	13-74 9-40	04:49 05:00	*TOUCHDOWN missed fg

OPPONENT <b>drive charts</b>										
Cincinna	ıti									
Qtr.	Time	Start	PI-Yds	TOP	Result					
1st	13:12	CIN15	11-59	05:59	interception					
1st	06:18	CIN25	3-(-5)	01:51	punt					
1st	02:51	CIN50	7-43	02:38	missed fg					
2nd	13:17	CIN25	5-28	01:54	punt					
2nd	07:52	CIN20	3-(-3)	01:28	punt					
2nd	04:12	CIN20	9-50	02:58	missed fg					
2nd	00:17	CIN25	1-12	00:17	end of half					
3rd	15:00	CIN25	12-75	04:01	*TOUCHDOWN					
3rd	07:52	CIN29	3-71	01:02	*TOUCHDOWN					
3rd	06:38	ARK03	4-(-5)	01:54	*FIELD GOAL					
3rd	01:28	CIN25	8-30	02:58	punt					
4th	10:31	ARK37	2-(-12)	00:39	fumble					
4th	09:26	CIN25	9-75	03:37	*TOUCHDOWN					
South C	arolina									
Qtr.	Time	Start	PI-Yds	TOP	Result					
1st	15:00	SC25	5-17	02:40	punt					
1st	06:42	SC25	6-65	03:10	*FIELD GOAL					
2nd	14:28	SC25	3-(-10)	01:22	punt					
2nd	08:08	SC30	11-70	05:12	*TOUCHDOWN					
2nd	00:50	SC32	5-27	00:50	downs					
3rd	11:46	SC12	8-88	02:55	*TOUCHDOWN					
3rd	06:54	SC19	3-(-2)	01:42	punt					
4th	14:55	SC25	2-11	00:49	fumble					
4th	12:04	SC31	6-52	01:07	interception					
4th	07:39	SC24	3-76	01:14	*TOUCHDOWN					
4th	06:00	SC25	10-75	02:39	*TOUCHDOWN					
4th	01:39	SC10	1-(-10)	00:06	safety					
4th	01:32	SC29	6-14	01:26	fumble					
Missour	i Stato									
Qtr.	Time	Start	PI-Yds	TOP	Result					
1st	15:00	MOS13	9-29	04:26	punt					
1st	09:43	M0S20	3-(-3)	04.20	punt					
ist 1st	07:43	M0S26	12-64	04:30	*TOUCHDOWN					
1st	00:40	M0S20	7-69	04.30	*FIELD GOAL					
2nd	12:08	ARK45	4-45	01:32	*TOUCHDOWN					
2nd	08:25	MOS25	6-18	03:38						
2nd	00.23	MOS34	3-1	03.36	punt punt					
2nd	01:04	M0S25	4-6	01:04	end of half					
3rd 3rd	12:44	ARK49 MOS25	4-6 5-75	02:40	punt *TOLICHDOWN					
3rd 3rd	05:36		5-75 10-71	02:08	*TOUCHDOWN					
3rd 4th	02:02 11:38	M0S15 M0S25	3-0	04:58 02:22	*FIELD GOAL					
				02:22	punt					
4th 4th	09:16 01:39	M0S25 M0S25	4-27 3-(-11)	02:26	punt punt					
	31.07	modeo	J (11)	01.00	pune					
vs. Texa		C41	DC V.4	TAR	D					
<b>vs. Texa</b> Qtr.	Time	Start	PI-Yds	TOP	Result					
<b>vs. Texa</b> <b>Qtr.</b> 1st	<b>Time</b> 13:35	TAMU35	3-(-3)	02:08	punt					
<b>vs. Texa</b> <b>Qtr.</b> 1st	<b>Time</b> 13:35 09:44	TAMU35 TAMU25	3-(-3) 3-9	02:08 02:12	punt punt					
vs. Texa Qtr. 1st 1st 1st	<b>Time</b> 13:35 09:44 05:25	TAMU35 TAMU25 TAMU25	3-(-3) 3-9 3-3	02:08 02:12 02:14	punt punt punt					
vs. Texa Qtr. 1st 1st 1st	<b>Time</b> 13:35 09:44 05:25 01:52	TAMU35 TAMU25 TAMU25 TAMU34	3-(-3) 3-9 3-3 3-4	02:08 02:12 02:14 00:53	punt punt punt punt					
vs. Texa Qtr. 1st 1st 1st 1st 2nd	Time 13:35 09:44 05:25 01:52 12:08	TAMU35 TAMU25 TAMU25 TAMU34 TAMU07	3-(-3) 3-9 3-3 3-4 6-93	02:08 02:12 02:14 00:53 03:23	punt punt punt punt *TOUCHDOWN					
vs. Texa Qtr. 1st 1st 1st 2nd 2nd	Time 13:35 09:44 05:25 01:52 12:08 01:45	TAMU35 TAMU25 TAMU25 TAMU34 TAMU07 TAMU32	3-(-3) 3-9 3-3 3-4 6-93 6-26	02:08 02:12 02:14 00:53 03:23 01:45	punt punt punt punt *TOUCHDOWN end of half					
vs. Texa Qtr. 1st 1st 1st 1st 2nd 2nd 3rd	Time 13:35 09:44 05:25 01:52 12:08 01:45 15:00	TAMU35 TAMU25 TAMU25 TAMU34 TAMU07 TAMU32 TAMU30	3-(-3) 3-9 3-3 3-4 6-93 6-26 6-70	02:08 02:12 02:14 00:53 03:23 01:45 03:19	punt punt punt punt *TOUCHDOWN end of half *TOUCHDOWN					
vs. Texa Qtr. 1st 1st 1st 1st 2nd 2nd 3rd 3rd	Time 13:35 09:44 05:25 01:52 12:08 01:45 15:00 09:57	TAMU35 TAMU25 TAMU25 TAMU34 TAMU07 TAMU32 TAMU30 TAMU39	3-(-3) 3-9 3-3 3-4 6-93 6-26 6-70 12-47	02:08 02:12 02:14 00:53 03:23 01:45 03:19 06:09	punt punt punt punt *TOUCHDOWN end of half *TOUCHDOWN *FIELD GOAL					
vs. Texa Qtr. 1st 1st 1st 2nd 2nd 3rd 3rd 3rd	Time 13:35 09:44 05:25 01:52 12:08 01:45 15:00 09:57 02:12	TAMU35 TAMU25 TAMU25 TAMU34 TAMU07 TAMU32 TAMU30 TAMU39 TAMU14	3-(-3) 3-9 3-3 3-4 6-93 6-26 6-70 12-47 4-17	02:08 02:12 02:14 00:53 03:23 01:45 03:19 06:09 02:18	punt punt punt punt *TOUCHDOWN end of half *TOUCHDOWN *FIELD GOAL punt					
vs. Texa Qtr. 1st 1st 1st 1st 2nd 2nd	Time 13:35 09:44 05:25 01:52 12:08 01:45 15:00 09:57	TAMU35 TAMU25 TAMU25 TAMU34 TAMU07 TAMU32 TAMU30 TAMU39	3-(-3) 3-9 3-3 3-4 6-93 6-26 6-70 12-47	02:08 02:12 02:14 00:53 03:23 01:45 03:19 06:09	punt punt punt punt *TOUCHDOWN end of half *TOUCHDOWN *FIELD GOAL					

Mall inta		. 46 ( 18 . 46 / 18 . 46 )			GAME	10 VV		11/11/11/11	14 (1887) (1887) (1887) (1887) (1887) (1887) (1887) (1887) (1887) (1887) (1887)		
ARKANSAS <b>drive charts</b>				<b>S</b>				OPPONENT <b>DRIVE CHARTS</b>			
Alabam	a					Alabai	ma				
Qtr.	Time	Start	PI-Yds	TOP	Result	Qtr.	Time	Start	PI-Yds	TOP	Result
lst	12:48	ARK01	7-28	02:58	punt	1st	15:00	ALA25	5-56	02:12	interception
st	07:41	ARK25	3-5	02:01	punt	1st	09:50	ALA35	6-65	02:09	*TOUCHDOWN
st	02:35	ARK25	4-15	01:47	punt	1st	05:40	ALA20	7-80	03:05	*TOUCHDOWN
2nd	13:16	ARK35	4-25	01:02	fumble	1st	00:48	ALA49	6-16	02:32	missed fg
2nd	10:47	ARK09	3-2	01:33	punt	2nd	12:14	ALA40	3-2	01:27	punt
2nd	08:29	ARK25	3-(-10)	01:33	punt	2nd	09:14	ARK17	3-17	00:45	*TOUCHDOWN
2nd	02:51	ARK25	9-75	02:30	*TOUCHDOWN	2nd	06:56	ALA41	10-59	04:05	*TOUCHDOWN
3rd	15:00	ARK25	5-15	01:29	punt	2nd	00:21	ALA25	1-(-1)	00:21	end of half
3rd	10:36	ARK22	7-78	02:49	*TOUCHDOWN	3rd	13:31	ALA08	6-21	02:55	punt
3rd	07:42	ARK46	12-50	06:04	*FIELD GOAL	3rd	01:38	ALA25	4-(-22)	01:13	downs
3rd	00:25	ALA03	1-3	00:06	*TOUCHDOWN	3rd	00:19	ALA25	5-75	01:10	*TOUCHDOWN
4th	14:09	ARK25	4-13	01:40	punt	4th	12:29	ALA28	1-72	00:12	*TOUCHDOWN
4th	12:17	ARK25	13-59	04:39	*FIELD GOAL	4th	07:38	ALA25	2-75	00:43	*TOUCHDOWN
4th	06:55	ARK25	3-3	00:37	punt	4th	06:18	ALA40	3-4	01:38	punt
4th	04:40	ARK45	9-46	02:34	downs	4th	02:06	ALA09	3-13	02:06	end of game
	issippi Sta						sissippi Sta				
Qtr.	<b>Time</b> 11:15	Start ARK25	<b>PI-Yds</b> 6-5	<b>TOP</b> 02:25	Result punt	<b>Qtr.</b> 1st	<b>Time</b> 15:00	Start MSU35	<b>PI-Yds</b> 9-65	<b>TOP</b> 03:45	Result *TOUCHDOWN
lst let				02.25							
Ist	04:10	ARK25	8-67		downs	1st	08:50	MSU45	12-55	04:40	*TOUCHDOWN
2nd	13:32	ARK01	3-9	01:27	punt *FIFI D COAL	1st	01:56	MSU08	6-50	03:24	punt
2nd	09:03	ARK25	9-42	03:07	*FIELD GOAL	2nd	12:05	ARK40	9-40	03:02	*TOUCHDOWN
2nd	01:27	ARK29	2-71	00:16	*TOUCHDOWN	2nd	05:56	MSU25	11-46	04:29	downs
2nd	00:13	ARK22	3-29	00:13	end of half	2nd	01:04	MSU31	6-47	00:51	missed fg
3rd	14:54	ARK01	3-4	01:30	punt	3rd	13:24	MSU42	6-58	02:08	*TOUCHDOWN
3rd	11:16	ARK25	9-74	03:00	downs	3rd	08:16	MSU01	5-30	02:23	punt
3rd	05:53	ARK20	5-80	02:20	*TOUCHDOWN	3rd	03:23	MSU25	7-75	02:29	*TOUCHDOWN
3rd	00:54	ARK25	10-38	02:10	interception	4th	13:44	MSU30	6-70	03:16	*TOUCHDOWN
4th	10:28	ARK25	7-45	03:05	interception	4th	07:23	MSU20	3-8	00:58	punt
4th	06:25	ARK28	3-4	02:26	punt	4th	03:59	MSU19	6-58	03:59	end of half
at BYU						at BY					
Qtr.	Time	Start	PI-Yds	TOP	Result	Qtr.	Time	Start	PI-Yds	TOP	Result
lst	15:00	ARK25	5-23	01:20	fumble	1st	13:40	ARK48	3-3	01:30	punt
lst	12:10	ARK01	6-24	01:34	punt	1st	10:36	BYU18	10-82	04:57	*TOUCHDOWN
lst	05:39	ARK25	9-75	03:02	*TOUCHDOWN	1st	02:37	BYU25	4-75	01:26	*TOUCHDOWN
lst	01:11	ARK25	10-75	03:52	*TOUCHDOWN	2nd	12:19	BYU25	7-75	02:31	*TOUCHDOWN
2nd	09:48	ARK25	10-59	03:02	*FIELD GOAL	2nd	06:46	BYU25	4-9	01:28	fumble
2nd	05:18	BYU34	4-34	01:39	*TOUCHDOWN	2nd	03:39	BYU25	4-15	01:17	interception
2nd	02:22	ARK32	7-68	01:42	*TOUCHDOWN	2nd	00:40	BYU25	4-45	00:40	end of half
3rd	09:53	ARK25	2-75	00:33	*TOUCHDOWN	3rd	15:00	BYU25	10-75	05:07	*TOUCHDOWN
3rd	05:11	ARK25	12-75	03:58	*TOUCHDOWN	3rd	09:20	BYU25	10-75	04:09	*TOUCHDOWN
4th	14:54	ARK32	2-68	00:29	*TOUCHDOWN	3rd	01:13	BYU25	3-1	01:19	punt
4th	10:29	ARK26	16-73	10:02	downs	4th	14:25	BYU25	11-49	03:56	fumble
a. L. A., Ib.,						4th	00:27	BYU01	1-5	00:27	end of game
at Aubu Qtr.	Time	Start	PI-Yds	TOP	Result	at Aut	ourn				
st	15:00	ARK25	3-(-1)	01:30	punt	Qtr.	Time	Start	PI-Yds	TOP	Result
st	10:06	ARK29	3-18	00:59	fumble	1st	13:30	AUB49	7-22	03:24	missed fg
st	05:55	ARK25	8-75	02:45	*TOUCHDOWN	1st	09:07	AUB47	7-18	03:12	*FIELD GOAL
st	00:19	ARK20	11-80	04:52	*TOUCHDOWN	1st	03:10	AUB25	6-16	02:51	punt
sı 2nd	07:01	ARK20 ARK17	5-(-2)	01:43	punt	2nd	10:27	AUB25	6-21	03:26	punt
2nd 2nd	07:01	ARKI7 ARK35	5-(-2)	01:43	*FIELD GOAL	2nd	05:18	AUB25 AUB07	5-93	03.26	*TOUCHDOWN
2nd	01:14	ARK42	3-(-7)	00:24	punt	2nd	02:25	AUB25	3-9	01:11	punt *FIELD COAL
2nd	00:02	ARK27	1-22	00:02	end of half	2nd	00:50	AUB41	7-52	00:47	*FIELD GOAL
3rd	08:37	ARK36	9-64	02:35	*TOUCHDOWN	3rd	15:00	AUB25	13-40	06:23	missed fg
Brd	04:10	ARK06	7-94	03:26	*TOUCHDOWN	3rd	06:02	AUB25	4-18	01:52	punt
4th	14:13	ARK16	10-84	06:38	*TOUCHDOWN	3rd	00:44	AUB25	3-4	01:31	punt
4th	05:22	AUB42	8-23	03:27	*FIELD GOAL	4th	07:35	AUB25	7-75	2:07	*TOUCHDOWN
4th	00:01	ARK48	1-(-9)	00:01	end of game	4th	01:55	AUB25	7-75	01:51	*TOUCHDOWN

11. M.					GAME	16 VV	CU				
		<b>ARKANSAS</b>	DRIVE	CHARTS	S			OPPONENT	DRIVE	CHART	S
Liberty						Libert	V				
Qtr.	Time	Start	PI-Yds	TOP	Result	Qtr.	Time	Start	PI-Yds	TOP	Result
1st	15:00	ARK25	3-2	01:18	punt	1st	13:42	LIB28	7-25	02:32	punt
1st	11:10	ARK08	5-42	02:36	punt	1st	08:34	LIB07	6-18	02:11	punt
1st	06:23	ARK25	3-(-1)	00:53	punt	1st	05:30	LIB32	3-2	02:00	punt
1st	03:30	ARK26	3-5	01:54	punt	1st	01:36	LIB41	5-59	01:19	*TOUCHDOWN
1st	00:11	ARK15	7-38	01:25	downs	2nd	13:46	LIB47	5-53	02:46	*TOUCHDOWN
2nd	11:00	ARK25	6-20	02:33	punt	2nd	08:27	LIB20	3-4	02:18	punt
2nd	06:09	ARK29	4-45	01:14	interception	2nd	04:55	LIB20	10-80	04:13	*TOUCHDOWN
2nd	00:35	ARK24	4-44	00:35	*FIELD GOAL	3rd	15:00	LIB25	9-58	05:03	downs
3rd	09:57	ARK17	6-25	03:03	punt	3rd	06:54	LIB08	3-(-1)	01:21	punt
3rd	05:28	ARK22	14-35	05:40	downs	4th	14:48	LIB43	3-3	01:40	punt
4th	13:08	ARK18	1-0	00:10	interception	4th	12:58	ARK37	1-0	00:09	interception
4th	12:49	ARK16	17-84	05:07	*TOUCHDOWN	4th	07:36	LIB21	6-22	03:49	punt
4th	03:47	ARK15	7-85	02:36	*TOUCHDOWN	4th	01:10	ARK44	2-3	01:10	end of game
LSU						LSU					
Qtr.	Time	Start	PI-Yds	TOP	Result	Qtr.	Time	Start	PI-Yds	TOP	Result
1st	11:29	ARK43	3-5	01:28	punt	1st	15:00	LSU25	8-36	03:31	interception
1st	08:12	ARK44	10-46	03:24	*FIELD GOAL	1st	10:01	LSU20	3-(-2)	01:49	punt
1st	04:09	LSU10	4-7	01:53	downs	1st	04:43	LSU10	2-2	00:34	fumble
2nd	13:10	ARK40	4-(-3)	01:46	fumble	1st	02:16	LSU03	6-7	04:06	punt
2nd	09:28	ARK35	5-8	02:25	punt	2nd	11:24	ARK37	5-17	01:56	*FIELD GOAL
2nd	01:51	ARK25	6-23	01:26	punt	2nd	07:03	LSU28	11-61	05:12	*FIELD GOAL
3rd	15:00	ARK25	7-15	03:47	punt	2nd	00:25	LSU20	1-(-1)	00:25	end of half
3rd	09:41	ARK33	7-7	02:25	downs	3rd	11:13	LSU12	3-3	01:32	punt
3rd	05:25	ARK25	3-7	01:06	punt	3rd	07:16	ARK40	5-40	01:51	*TOUCHDOWN
3rd	02:46	ARK06	10-94	04:29	*TOUCHDOWN	3rd	04:19	LSU29	4-29	01:33	punt
4th	09:40	ARK36	3-1	00:43	punt	4th	13:17	LSU25	5-3	03:37	punt
4th	06:08	ARK43	4-14	02:08	punt	4th	08:57	LSU17	7-40	02:49	downs
4th	01:35	ARK24	3-20	00:16	fumble	4th	04:00	LSU12	6-19	02:25	punt
01- W:-						4th	01:19	ARK44	2-(-2)	01:19	end of game
Ole Mis Qtr.	Time	Start	PI-Yds	TOP	Result	Ole Mi	cc				
lst	13:34	MISS38	3-(-1)	01:05	punt	Qtr.	Time	Start	PI-Yds	TOP	Result
ist Ist	10:54	ARK31	7-69	02:26	*TOUCHDOWN	1st	15:00	MISS25	4-13	01:26	fumble
ist 1st	05:35	ARK27	8-73	01:51	*TOUCHDOWN	1st	12:29	MISS11	5-21	01:25	punt
ist Ist	02:00	ARK25	7-75	02:57	*TOUCHDOWN	1st	08:28	MISS25	8-17	02:53	punt
2nd	11:11	ARK21	4-20	02:16	punt	1st	03:44	MISS25	5-48	02.33	*FIELD GOAL
2nd	04:38	ARK25	7-75	02:18	*TOUCHDOWN	2nd	14:03	MISS25	9-54	02:52	missed fg
2nd	01:07	MISS48	6-48	01:02	*TOUCHDOWN	2nd	08:55	MISS30	9-56	04:17	*FIELD GOAL
3rd	15:00	ARK25	2-75	00:44	*TOUCHDOWN	2nd	02:20	MISS25	4-32	01:13	interception
3rd	13:43	MISS46	5-17	02:58	missed fg	2nd	00:04	MISS15	1-11	00:04	end of half
3rd	05:35	ARK05	6-55	03:51	punt	3rd	14:16	MISS25	2-21	00:33	fumble
4th	14:02	ARK35	5-15	03.31	punt	3rd	10:45	MISS29	15-66	05:10	downs
4th	08:02	MISS39	3-(-10)	01:46	punt	3rd	01:44	MISS04	9-96	02:42	*TOUCHDOWN
4th	02:54	ARK45	3-1	02:25	punt	4th	09:52	MISS12	5-88	01:50	*TOUCHDOWN
7111	02.54	ANNAS	31	02.23	punt	4th	06:16	MISS12	12-86	03:21	*TOUCHDOWN
at Miss	ouri					4th	00:29	MISS14	4-53	00:29	end of game
Qtr.	Time	Start	PI-Yds	TOP	Result						
1st	15:00	ARK25	3-(-3)	02:10	punt	at Mis	souri				
lst	09:34	ARK25	9-75	04:08	*TOUCHDOWN	Qtr.	Time	Start	PI-Yds	TOP	Result
1st	02:56	ARK25	3-2	01:22	punt	1st	12:50	MIZ31	7-46	03:16	*FIELD GOAL
2nd	14:56	ARK25	12-75	05:30	*TOUCHDOWN	1st	05:26	MIZ25	7-75	02:30	*TOUCHDOWN
2nd	05:26	ARK25	11-75	03:51	*TOUCHDOWN	1st	01:34	MIZ26	5-74	01:38	*TOUCHDOWN
2nd	00:10	ARK14	1-(-1)	00:10	end of half	2nd	09:26	MIZ25	9-65	4:00	*FIELD GOAL
3rd	10:09	ARK25	3-(-5)	01:18	interception	2nd	01:35	MIZ25	4-22	01:25	punt
	05:32	ARK25	10-47	03:49	*FIELD GOAL	3rd	15:00	MIZ25	10-75	04:51	*TOUCHDOWN
3rd			7 51	02:30	*FIELD GOAL	3rd	08:51	ARK29	7-17	03:19	*FIELD GOAL
	00:10	ARK47	7-51	02.30	I ILLU GUAL	JIU	00.51	71111127			
3rd		ARK47 ARK10	7-51 3-5	02.30	punt	3rd	01:43	MIZ25	3-(-5)	01:33	punt
3rd 4th	00:10	ARK10 ARK37	3-5 3-3								
3rd 3rd 4th 4th 4th	00:10 08:24	ARK10	3-5	01:58	punt	3rd	01:43	MIZ25	3-(-5)	01:33	punt

\*TOUCHDOWN

00:00

#### **ARKANSAS DRIVE CHARTS** vs. Kansas Qtr. Start PI-Yds TOP Result Time 10-56 15:00 ARK25 03:48 \*FIELD GOAL 1st 1st 08:35 ARK18 3-7 00:50 punt 1st 06:35 ARK32 2-68 00:30 \*TOUCHDOWN 1st 06:02 KAN17 1-17 00:05 \*TOUCHDOWN 1st 04:34 ARK27 11-73 04:11 \*TOUCHDOWN 12:01 ARK15 02:11 2nd 4-12 punt 2nd 08:15 ARK22 8-78 03:13 \*TOUCHDOWN ARK25 interception 2nd 01:09 5-66 00:49 11:59 ARK20 10-80 03:16 \*TOUCHDOWN 3rd 3rd 07:08 ARK48 3-(-2) 01:27 punt 3rd 03:15 ARK25 3-1 01:21 punt 4th ARK25 4-15 03:10 14:07 punt 4th 09:49 ARK35 3-8 02:10 punt 4th 03:52 ARK21 5-64 01:09 fumble 4th 00:41 ARK25 6-57 00:41 end of half 00:00 0T1 00:00 KAN25 2-25 \*TOUCHDOWN

2-25

KAN25

0T2

00:00

## **OPPONENT DRIVE CHARTS**

vs. Ka	nsas				
Qtr.	Time	Start	PI-Yds	TOP	Result
1st	11:12	KAN25	6-75	02:32	*TOUCHDOWN
1st	07:45	KAN37	3-(-4)	01:10	punt
1st	05:57	KAN25	4-47	01:23	interception
1st	00:23	KAN25	7-40	03:22	interception
1st	09:50	KAN45	3-(-8)	01:35	punt
2nd	05:02	KAN25	10-75	03:44	*TOUCHDOWN
2nd	00:20	KAN20	1-(-2)	00:20	end of half
3rd	15:00	KAN25	6-27	03:01	punt
3rd	08:43	KAN25	3-1	01:35	punt
3rd	05:41	KAN14	5-86	02:26	*TOUCHDOWN
3rd	01:54	KAN37	8-44	02:47	*FIELD GOAL
4th	10:57	KAN16	3-(-4)	01:08	punt
4th	07:39	KAN22	12-57	03:47	downs
4th	02:43	ARK48	7-48	01:38	*TOUCHDOWN
4th	01:05	KAN50	4-50	00:24	*TOUCHDOWN
OT1	00:00	ARK25	5-25	00:00	*TOUCHDOWN
0T2	00.00	ARK25	4-25	00.00	*TOUCHDOWN



Company   Comp	No.	Name	Ht.	Wt.	CI.	Hometown (Previous School)
3	QB (	5)				
6 Jacolby Criswell 6-1 230 R.Jr. Morrilton, Ark. (UNC) 10 Cade Fortin 6-3 220 "R-Sr. Suwanee, Ga. (USF) 19 Rykar Acebo 6-4 197 "R-Sr. Suwanee, Ga. (USF) 19 Rykar Acebo 6-4 197 "R-Sr. Suwanee, Ga. (USF) 19 Rykar Acebo 6-4 197 "R-Sr. Suwanee, Ga. (USF) 19 RB (7) 10 A J Green 5-11 205 Jr. Tulsa, Okla. (Union HS) 10 Commingue Johnson 6-1 252 R.Jr. Crowley, Texas (Crowley HS) 10 Dominique Johnson 6-1 252 R.Jr. Crowley, Texas (Crowley HS) 11 Emmanuel Crawford 5-10 168 Fr. Grove, Okla. (Grove HS) 12 Jezreel Bachert 6-1 209 R-Fr. Big Sandy, Texas (Gig Sandy HS) 13 Jaaih Augustave 6-2 208 Fr. Big Sandy, Texas (Gig Sandy HS) 13 Jaaedon Wilson 6-3 179 R-So. Uklabonwille, Mich. (Hillsdale College) 11 Sam Mbake 6-3 205 So. Kennesaw, Ga. (North Cobb HS) 13 Jaedon Wilson 6-3 179 R-So. Oklabona Gity, Okla. (John Marshall HS) 15 Chris Harris 5-10 186 R-Jr. Dumas, Ark. (Dumas HS) 15 Chris Harris 5-10 186 R-Jr. Tyrone Broden 6-7 195 R-Sr. Detroit, Mich. (Bowling Green) 18 Chris Rhodes 6-0 179 R-So. Independence, Mo. (Butler CC) 182 Kaylon Morris 6-2 186 Fr. Clayton, N.C. (Clayton HS) 18 Jacon Bibby 6-2 186 Fr. Clayton, N.C. (Clayton HS) 18 Jacon Bibby 6-2 186 Fr. Clayton, N.C. (Clayton HS) 18 Jacon Bibby 6-2 187 R-Fr. Fr. Fr. Fr. Fr. Fr. Fr. Fr. Fr. Fr.	1	KJ Jefferson	6-3	247	R-Sr.	Sardis, Miss. (North Panola HS)
To Cade Fortin	3	•	6-1	228	Fr.	Kennesaw, Ga. (North Cobb HS)
Pack		,				
RB (7)						
0         AJ Green         5-11         205         Jr.         Tulsa, Okla. (Union HS)           5         Raheim Sanders         6-2         242         Jr.         Rockledge, Fla. (Rockledge HS)           20         Dominique Johnson         6-1         252         R-Jr.         Crowley, Texas (Crowley HS)           21         Emmanuel Crawford         5-10         168         Fr.         Grove, Okla. (Grove HS)           21         Emmanuel Crawford         5-10         168         Fr.         Grove, Okla. (Grove HS)           22         Jarcel Bachert         6-1         209         R-Fr.         Big Sandy, Frasa (Big Sandy HS)           23         Isaiah Augustave         6-2         208         Fr.         Naples, Fla. (Naples HS)           WR (16)         Turk (16)         Varian Mark         6-3         275         Naples, Fla. (Naples HS)           4         Isaac TeSlaa         6-4         216         Sr.         Hudsonville, Mich. (Hillsdale College)           4         Isaac TeSlaa         6-4         216         Sr.         Hudsonville, Mich. (Hillsdale College)           4         Isaac TeSlaa         6-7         216         R-So.         Oklahoma City, Okla. (Bish Sandy           11         San M		•	6-4	197	R-Fr.	Jonesboro, Ark. (Jonesboro HS)
5         Raheim Sanders         6-2         242         Jr.         Rockledge, Fla. (Rockledge HS)           7         Rashod Dubinion         5-10         216         So.         Ellenwood, Ga. (Cedar Grove HS)           20         Dominique Johnson         6-1         252         R-Jr.         Crowley, Texas (Growley HS)           21         Emmanuel Crawford         6-1         259         R-Fr.         Big Sandy, Texas (Big Sandy HS)           22         Jasaich Augustave         6-2         208         Fr.         Naples, Fla. (Naples HS)           WR (16)         WR         Tr.         Naples, Fla. (Naples HS)           WR (16)         WR         Tr.         Naples, Fla. (Naples HS)           WR (16)         WR         Tr.         Naples, Fla. (Naples HS)           4         Isaac TeSlaa         6-4         216         Sr.         Hudsonville, Mich. (Hillsdale College)           13         Jaedon Wilson         6-3         205         So.         Kennesaw, Ga. (North Cobb HS)           13         Jaedon Wilson         6-3         179         R-So.         Destot, Texas (Destot HS)           14         Bryce Stephens         6-0         181         R-So.         Destot, Texas (Destot HS)           15		•	Г 11	205	l.	Tules Olds (Union UC)
7         Rashod Dubinion         5-10         216         So.         Ellenwood, Ga. (Cedar Grove HS)           20         Dominique Johnson         6-1         252         R-Jr.         Crowley, Texas (Growley HS)           21         Emmanuel Crawford         6-1         209         R-Fr.         Grove, Okla. (Grove HS)           22         Jezreel Bachert         6-1         209         R-Fr.         Big Sandy, Texas (Big Sandy HS)           23         Isaiah Augustave         6-2         208         Fr.         Naples, Fla. (Naples HS)           WR (16)         2         Andrew Armstrong         6-4         201         R-Sr.         Dallas, Texas (Texas A&M-Commerce)           4         Isaac TeSlaa         6-4         216         Sr.         Hudsonville, Mich, (Hillsdale College)           4         Isaac TeSlaa         6-4         216         Sr.         Hudsonville, Mich, (Hillsdale College)           4         Isaac TeSlaa         6-3         205         So.         Kennesaw, Ge, Go. (North Cobb HS)           14         Bryce Stephens         6-0         181         R-So.         DeSoto, Texas (DeSoto HS)           14         Bryce Stephens         6-0         181         R-So.         DeSoto, Mack, (Eleyateville HS) <td></td> <td></td> <td></td> <td></td> <td></td> <td></td>						
20         Dominique Johnson         6-1         252         R-Jr.         Crowley, Texas (Crowley HS)           21         Emmanuel Crawford         5-10         168         Fr.         Grove, Okla. (Grove HS)           22         Jezzreel Bachert         6-1         209         R-Fr.         Big Sandy, Texas (Big Sandy HS)           23         Isalah Augustave         6-2         208         Fr.         Naples, Fla. (Naples HS)           WR (16)         2         Vandrew Armstrong         6-4         201         R-Sr.         Dallas, Texas (Texas A&M-Commerce)           4         Isaac TeSlaa         6-4         201         R-Sr.         Dallas, Texas (Texas A&M-Commerce)           4         Isaac TeSlaa         6-4         216         Sr.         Hudsonville, Mich. (Hillisdale College)           4         Brace Stephens         6-0         181         R-So.         DeSoto, Texas (DeSoto HS)           14         Bryce Stephens         6-0         181         R-So.         DeSoto, Texas (DeSoto HS)           15         Chris Harris         5-10         186         R-Jr.         Dumas, Ark. (Dumas HS)           15         Chris Harris         5-10         186         R-Jr.         Evestivelle HS)           16						
21						
22   Jezreel Bachert   6-1   209   R-Fr.   Big Sandy, Texas (Big Sandy HS)		•				• • • • • • • • • • • • • • • • • • • •
23						
WR (16)         2         Andrew Armstrong         6-4         201         R-Sr. Bac TeSlaa         6-4         216         Sr. Hudsonville, Mich. (Hillsdale College)           11         Sam Mbake         6-3         205         So. Kennesaw, Ga. (North Cobb HS)           13         Jaedon Wilson         6-3         179         R-So. DeSoto, Texas (DeSoto HS)           14         Bryce Stephens         6-0         181         R-So. Dumas, Ark. (Dumas HS)           15         Chris Harris         5-10         186         R-Jr. Dumas, Ark. (Dumas HS)           16         Isaiah Sategna         5-11         180         R-Fr. Fayetteville, Ark. (Fayetteville HS)           17         Tyrone Broden         6-7         195         R-Sr. Detroit, Mich. (Bowling Green)           18         Chris Rhodes         6-0         179         R-So. Detroit, Mich. (Rowling Green)           18         Chris Rhodes         6-0         179         R-Sr. Detroit, Mich. (Rowling Green)           18         Chris Rhodes         6-0         179         R-Sr. Detroit, Mich. (Rowling Green)           18         Chris Rhodes         6-0         179         R-Sr. Detroit, Mich. (Rowling Green)           18         Chris All Garia         R-Sr. Detroit, Mich. (Rowling Green)         R-Sr						
4         Isaac TeSlaa         6-4         216         Sr.         Hudsonville, Mich. (Hillsdale College)           11         Sam Mbake         6-3         205         So.         Kennesaw, Ga. (North Cobb HS)           13         Jaedon Wilson         6-3         279         R-So.         DeSoto, Texas (DeSoto HS)           14         Bryce Stephens         6-0         181         R-So.         Oklahoma City, Okla. (John Marshall HS)           15         Chris Harris         5-10         186         R-Jr.         Dumas, Ark. (Dumas HS)           16         Isaiah Sategna         5-11         180         R-Fr.         Fayetteville, Ark. (Gyetteville HS)           16         Isaiah Sategna         6-7         195         R-Sr.         Detroit, Mich. (Bowling Green)           18         Chris Rhodes         6-0         179         R-So.         Independence, Mo. (Butler CC)           82         Kaylon Morris         6-2         187         Fr.         Eyetteville, Ark. (Fayetteville HS)           83         Dazmin James         6-2         187         Fr.         Clayton, N.C. (Clayton HS)           84         Marlon Crockett         6-4         211         R-Sr.         Lasety, K. (Memphis)           85         Ja	WR	•				
11         Sam Mbake         6-3         205         So.         Kennesaw, Ga. (North Cobb HS)           13         Jaedon Wilson         6-3         179         R-So.         DeSoto, Texas (DeSoto HS)           14         Bryce Stephens         6-0         181         R-So.         Oklahoma City, Okla. (John Marshall HS)           15         Chris Harris         5-10         186         R-Jr.         Fayetteville, Ark. (Gayetteville HS)           16         Isaiah Sategna         5-11         180         R-Fr.         Fayetteville, Ark. (Fayetteville HS)           17         Tyrone Broden         6-7         195         R-So.         Detroit, Mich. (Bowling Green)           18         Chris Rhodes         6-0         179         R-So.         Independence, Mo. (Butler CC)           82         Kaylon Morris         6-2         186         Fr.         Clayton, N.C. (Clayton HS)           84         Marlon Grockett         6-4         211         R-So.         Searcy, Ark. (Memphis)           85         Jace Petty         5-8         170         R-Fr.         Frisco, Texas (Frisco Independence HS)           86         Kalil Girault         6-0         187         R-Fr.         Layetteville HS)           87         K	2	Andrew Armstrong	6-4	201	R-Sr.	Dallas, Texas (Texas A&M-Commerce)
13         Jaedon Wilson         6-3         179         R-So.         DeSoto, Texas (DeSoto HS)           14         Bryce Stephens         6-0         181         R-So.         Oklahoma City, Okla. (John Marshall HS)           15         Chris Harris         5-10         186         R-Jr.         Dumas, Ark. (Dumas HS)           16         Isaiah Sategna         5-11         180         R-Fr. Fayetteville, Ark. (Fayetteville HS)           17         Tyrone Broden         6-7         195         R-Sr.         Detroit, Mich. (Bowling Green)           18         Chris Rhodes         6-0         179         R-So.         Independence, Mo. (Butler CC)           82         Kaylon Morris         6-2         186         Fr.         Clayton, N.C. (Clayton HS)           84         Marlon Crockett         6-4         211         R-So.         Searcy, Ark. (Memphis)           85         Jace Petty         5-8         170         R-Fr.         Fr. Clayton, N.C. (Clayton HS)           86         Kalil Girault         6-0         187         R-So.         Haslet, Texas (Eaton HS)           87         Kamron Bibby         6-2         183         R-Fr.         El Dorado, Ark. (El Dorado HS)           88         Davin Dozier	4	Isaac TeSlaa	6-4	216	Sr.	Hudsonville, Mich. (Hillsdale College)
14         Bryce Stephens         6-0         181         R-So.         Oklahoma City, Okla. (John Marshall HS)           15         Chris Harris         5-10         186         R-Jr.         Dumas, Ark. (Dumas, Ark. (Fayetteville HS)           16         Isaiah Sategna         5-11         180         R-Fr.         Fayetteville, Ark. (Fayetteville HS)           17         Tyrone Broden         6-7         195         R-Sr.         Detroit, Mich. (Bowling Green)           18         Chris Rhodes         6-0         179         R-So.         Independence, Mo. (Butler CC)           82         Kaylon Morris         6-2         186         Fr.         Clayton, N.C. (Clayton HS)           84         Marlon Crockett         6-4         211         R-So.         Searcy, Ark. (Memphis)           85         Jace Petty         5-8         170         R-Fr.         Frisco, Texas (Frisco Independence HS)           86         Kalil Girault         6-0         187         R-So.         Haslet, Texas (Eaton HS)           87         Kamron Bibby         6-2         183         R-Fr.         El Dorado, Ark. (El Dorado HS)           88         Davion Dozier         6-4         247         R-Fr.         El Dorado, Ark. (Gundy HS)	11		6-3	205	So.	Kennesaw, Ga. (North Cobb HS)
15         Chris Harris         5-10         186         R-Jr.         Dumas, Ark. (Dumas HS)           16         Isaiah Sategna         5-11         180         R-Fr.         Fayetteville, Ark. (Fayetteville HS)           17         Tyrone Broden         6-7         195         R-Sr.         Detroit, Mich. (Bowling Green)           18         Chris Rhodes         6-0         179         R-So.         Independence, Mo. (Butler CC)           82         Kaylon Morris         6-2         186         Fr.         Clayton, N.C. (Clayton HS)           84         Marlon Crockett         6-4         211         R-So.         Searcy, Ark. (Memphis)           85         Jace Petty         5-8         170         R-Fr.         Frisco, Texas (Frisco Independence HS)           86         Kalil Girault         6-0         187         R-So.         Haslet, Texas (Eaton HS)           87         Kamron Bibby         6-2         183         R-Fr.         Eriscas (Eaton HS)           88         Davion Dozier         6-4         205         Fr.         Moody, Ala. (Moody HS)           80         Ty Washington         6-4         247         R-Fr.         Bixby, Okla. (Bixby HS)           30         Var'keyes Gumms         6-			6-3	179		DeSoto, Texas (DeSoto HS)
16         Isaiah Sategna         5-11         180         R-Fr.         Fayer Everville, Ark. (Fayetteville HS)           17         Tyrone Broden         6-7         195         R-Sr.         Detroit, Mich. (Bowling Green)           18         Chris Rhodes         6-0         179         R-So.         Independence, Mo. (Butler CC)           28         Kaylon Morris         6-2         186         Fr.         Fayetteville, Ark. (Fayetteville HS)           83         Dazmin James         6-2         186         Fr.         Fayetteville, Ark. (Fayetteville HS)           84         Marlon Crockett         6-4         211         R-So.         Searcy, Ark. (Memphis)           85         Jace Petty         5-8         170         R-Fr.         Frisco, Texas (Faton HS)           86         Kalil Girault         6-0         187         R-Fo.         Laslet, Texas (Eaton HS)           87         Kamron Bibby         6-2         183         R-Fr.         El Dorado, Ark. (El Dorado HS)           88         Davion Dozier         6-4         205         Fr.         Moody, Ala. (Moody HS)           80         Ty Washington         6-4         247         R-Fr.         Bibby, Okla. (Bixby HS)           30         Var'keyes Gum						· · · · · · · · · · · · · · · · · · ·
17         Tyrone Broden         6-7         195         R-Sr.         Detroit, Mich. (Bowling Green)           18         Chris Rhodes         6-0         179         R-So.         Independence, Mo. (Butler CC)           82         Kaylon Morris         6-2         187         Fr.         Fayetteville, Ark. (Fayetteville HS)           83         Dazmin James         6-2         186         Fr.         Clayton, N.C. (Clayton HS)           84         Marlon Crockett         6-4         211         R-So.         Searcy, Ark. (Memphis)           85         Jace Petty         5-8         170         R-Fr.         Frisco, Texas (Frisco Independence HS)           86         Kalil Girault         6-0         187         R-So.         Haslet, Texas (Eaton HS)           87         Kamron Bibby         6-2         183         R-Fr.         El Dorado, Ark. (El Dorado HS)           88         Davion Dozier         6-4         205         Fr.         Moody, Ala. (Moody HS)           80         Ty Washington         6-4         247         R-Fr.         Leesburg, Ga. (Lee County HS)           80         Luke Hasz         6-3         242         Fr.         Bixby, Okla. (Bixby HS)           30         Var'keyes Gumms						
18         Chris Rhodes         6-0         179         R-So.         Independence, Mo. (Butler CC)           82         Kaylon Morris         6-2         187         Fr.         Fayetteville, Ark. (Fayetteville HS)           83         Dazmin James         6-2         186         Fr.         Cayton, N.C. (Clayton HS)           84         Marlon Crockett         6-4         211         R-So.         Searcy, Ark. (Memphis)           85         Jace Petty         5-8         170         R-Fr.         Frisco.         Texas (Eaton HS)           86         Kalil Girault         6-0         187         R-So.         Haslet, Texas (Eaton HS)           87         Kamron Bibby         6-2         183         R-Fr.         El Dorado, Ark. (El Dorado HS)           88         Davion Dozier         6-4         205         Fr.         Moody, Ala. (Moody HS)           80         Shamington         6-4         247         R-Fr.         Leesburg, Ga. (Lee County HS)           9         Luke Hasz         6-3         242         Fr.         Leesburg, Ga. (Lee County HS)           9         Luke Hasz         6-3         242         Fr.         Leesburg, Ga. (Lee County HS)           94         Francis Sherman <t< td=""><td></td><td>,</td><td></td><td></td><td></td><td></td></t<>		,				
82         Kaylon Morris         6-2         187         Fr.         Fayetteville, Ark. (Fayetteville HS)           83         Dazmin James         6-2         186         Fr.         Clayton, N.C. (Clayton HS)           84         Marlon Crockett         6-4         211         R-So.         Searcy, Ark. (Memphis)           85         Jace Petty         5-8         170         R-Fr.         Frisco, Texas (Frisco Independence HS)           86         Kalil Girault         6-0         187         R-So.         Haslet, Texas (Eaton HS)           87         Kamron Bibby         6-2         183         R-Fr.         El Dorado, Ark. (El Dorado HS)           88         Davion Dozier         6-4         205         Fr.         Moody, Ala. (Moody HS)           87         Kamron Bibby         6-2         183         R-Fr.         Leesburg, Ga. (Lee County HS)           88         Davin Dozier         6-4         247         R-Fr.         Leesburg, Ga. (Lee County HS)           80         Var'keyes Gumms         6-3         242         R-So.         Houston, Texas (North Texas)           30         Var'keyes Gumms         6-3         242         R-So.         Houston, Texas (North Texas)           34         Hunter Talley </td <td></td> <td>,</td> <td></td> <td></td> <td></td> <td></td>		,				
83         Dazmin James         6-2         186         Fr.         Clayton, N.C. (Clayton HS)           84         Marlon Crockett         6-4         211         R-So.         Searcy, Ark. (Memphis)           85         Jace Petty         5-8         170         R-Fr.         Frisco, Texas (Frisco Independence HS)           86         Kalil Girault         6-0         187         R-So.         Lase, Fr.         Frisco, Texas (Frisco Independence HS)           87         Kamron Bibby         6-2         183         R-Fr.         El Dorado, Ark. (El Dorado HS)           88         Davion Dozier         6-4         205         Fr.         Moody, Ala. (Moody HS)           TE (8)           8         Ty Washington         6-4         247         R-Fr.         Leesburg, Ga. (Lee County HS)           9         Luke Hasz         6-3         242         R-Fr.         Bixby, Okla. (Bixby HS)           30         Var'keyes Gumms         6-3         242         R-Fr.         Bixby, Okla. (Bixby HS)           30         Var'keyes Gumms         6-3         242         R-Fr.         Bixby, Okla. (Bixby HS)           30         Var'keyes Gumms         6-3         247         Sr.         By Fir.         Waren						•
84         Marlon Crockett         6-4         211         R-So.         Searcy, Ark. (Memphis)           85         Jace Petty         5-8         170         R-Fr.         Frisco, Texas (Frisco Independence HS)           86         Kalil Girault         6-0         187         R-So.         Haslet, Texas (Eaton HS)           87         Kamron Bibby         6-2         183         R-Fr.         El Dorado, Ark. (El Dorado HS)           88         Davion Dozier         6-4         205         Fr.         Moody, Ala. (Moody HS)           TE (8)           8         Ty Washington         6-4         247         R-Fr.         Leesburg, Ga. (Lee County HS)           9         Luke Hasz         6-3         242         Fr.         Bixby, Okla. (Bixby HS)           30         Var'keyes Gumms         6-3         242         R-So.         Houston, Texas (North Texas)           34         Hunter Talley         6-4         251         R-Fr.         Siloam Springs, Ark. (Siloam Springs HS)           44         Francis Sherman         6-3         238         Fr.         Siloam Springs, Ark. (Siloam Springs HS)           84         Francis Sherman         6-3         238         Fr.         Ashdown, Ark. (Ashdown HS)		•				
85         Jace Petty         5-8         170         R-Fr.         Frisco, Texas (Frisco Independence HS)           86         Kalii Girault         6-0         187         R-So.         Haslet, Texas (Eaton HS)           87         Kamron Bibby         6-2         183         R-Fr.         El Dorado, Ark. (El Dorado HS)           88         Davion Dozier         6-4         205         Fr.         Moody, Ala. (Moody HS)           TE (8)           8         Ty Washington         6-4         247         R-Fr.         Leesburg, Ga. (Lee County HS)           9         Luke Hasz         6-3         242         Fr.         Bixby, Okla. (Bixby HS)           30         Var'keyes Gumms         6-3         242         R-So.         Houston, Texas (North Texas)           34         Hunter Talley         6-4         251         R-Fr.         Siloam Springs, Ark. (Siloam Springs HS)           44         Francis Sherman         6-3         247         Sr.         Bay Village, Ohio (Louisville)           47         Maddox Lassiter         6-3         238         Fr.         Warren, Ark. (Warren HS)           80         Shamar Easter         6-5         223         Fr.         Ashdown, Ark. (Ashdown HS) <t< td=""><td></td><td></td><td></td><td></td><td></td><td></td></t<>						
86         Kalil Girault         6-0         187         R-So.         Haslet, Texas (Eaton HS)           87         Kamron Bibby         6-2         183         R-Fr.         El Dorado, Ark. (El Dorado HS)           88         Davion Dozier         6-4         205         Fr.         Moody, Ala. (Moody HS)           TE (8)           8         Ty Washington         6-4         247         R-Fr.         Leesburg, Ga. (Lee County HS)           9         Luke Hasz         6-3         242         Fr.         Bixby, Okla. (Bixby HS)           30         Var'keyes Gumms         6-3         242         R-So.         Houston, Texas (North Texas)           34         Hunter Talley         6-4         251         R-Fr.         Siloam Springs, Ark. (Siloam Springs HS)           44         Francis Sherman         6-3         247         Sr.         Bay Village, Ohio (Louisville)           47         Maddox Lassiter         6-3         238         Fr.         Warren, Ark. (Warren HS)           80         Shamar Easter         6-5         223         Fr.         Ashdown, Ark. (Ashdown HS)           89         Nathan Bax         6-4         250         *R-Sr.         Jefferson City, Mo. (Illinois State) <tr< td=""><td></td><td></td><td></td><td></td><td></td><td></td></tr<>						
87         Kamron Bibby         6-2         183         R-Fr.         El Dorado, Ark. (El Dorado HS)           88         Davion Dozier         6-4         205         Fr.         Moody, Ala. (Moody HS)           TE (8)           8         Ty Washington         6-4         247         R-Fr.         Leesburg, Ga. (Lee County HS)           9         Luke Hasz         6-3         242         Fr.         Bixby, Okla. (Bixby HS)           30         Var'keyes Gumms         6-3         242         R-So.         Houston, Texas (North Texas)           34         Hunter Talley         6-4         251         R-Fr.         Siloam Springs, Ark. (Siloam Springs HS)           44         Francis Sherman         6-3         247         Sr.         Bay Village, Ohio (Louisville)           47         Maddox Lassiter         6-3         238         Fr.         Warren, Ark. (Warren HS)           80         Shamar Easter         6-5         223         Fr.         Ashdown, Ark. (Ashdown HS)           89         Nathan Bax         6-4         250         *R-Sr.         Jefferson City, Mo. (Illinois State)           0L(22)         OL         Cole Carson         6-5         302         R-So.         Bogata, Texas (Rivercrest		,				
88         Davion Dozier         6-4         205         Fr.         Moody, Ala. (Moody HS)           TE (8)           8         Ty Washington         6-4         247         R-Fr.         Leesburg, Ga. (Lee County HS)           9         Luke Hasz         6-3         242         Fr.         Bixby, Okla. (Bixby HS)           30         Var'keyes Gumms         6-3         242         R-So.         Houston, Texas (North Texas)           34         Hunter Talley         6-4         251         R-Fr.         Siloam Springs, Ark. (Siloam Springs HS)           44         Francis Sherman         6-3         247         Sr.         Bay Village, Ohio (Louisville)           47         Maddox Lassiter         6-3         238         Fr.         Warren, Ark. (Warren HS)           80         Shamar Easter         6-5         223         Fr.         Ashdown, Ark. (Ashdown HS)           89         Nathan Bax         6-4         250         *R-Sr.         Jefferson City, Mo. (Illinois State)           01 (22)         OL (22)         Cole Carson         6-5         302         R-So.         Bogata, Texas (Rivercrest HS)           51         Devon Manuel         6-9         310         R-So.         Carthage, Texas (Charlotte)						
TE (8)  8  Ty Washington 6-4 247 R-Fr. Leesburg, Ga. (Lee County HS) 9  Luke Hasz 6-3 242 Fr. Bixby, Okla. (Bixby HS) 30  Var'keyes Gumms 6-3 242 R-So. Houston, Texas (North Texas) 34  Hunter Talley 6-4 251 R-Fr. Siloam Springs, Ark. (Siloam Springs HS) 44  Francis Sherman 6-3 247 Sr. Bay Village, Ohio (Louisville) 47  Maddox Lassiter 6-3 238 Fr. Warren, Ark. (Warren HS) 80  Shamar Easter 6-5 223 Fr. Ashdown, Ark. (Ashdown HS) 89  Nathan Bax 6-4 250 *R-Sr. Jefferson City, Mo. (Illinois State)  OL (22) 50  Cole Carson 6-5 302 R-So. Bogata, Texas (Rivercrest HS) 51  Devon Manuel 6-9 310 R-So. Sunset, La. (Beau Chene HS) 53  Ty'Kieast Crawford 6-5 326 Sr. Carthage, Texas (Charlotte) 54  Joey Su'a 6-4 346 Fr. Bentonville, Ark. (Bentonville HS) 55  Beaux Limmer 6-5 307 R-Sr. Tyler, Texas (Tyler Lee HS) 56  Amaury Wiggins 6-3 310 R-So. Pensacola, Fla. (Coffeyville CC) 59  Eli Henderson 6-4 290 R-Fr. Duncan, S.C. (Byrnes HS) 60  Luke Johnston 6-5 231 Fr. Addison, Texas (Trinity Christian Academy) 62  Brady Latham 6-5 312 R-Sr. Jenks, Okla. (Jenks HS) 63  Terry Wells 6-5 310 R-So. Parkin, Ark. (Wynne HS) 64  Aron Smith 6-6 289 Fr. Conway, Ark. (Conway HS) 65  Aaron Smith 6-6 289 Fr. Conway, Ark. (Conway HS) 66  Kai Hamilton 6-4 299 R-Fr. Hope, Ark. (Hope HS) 67  Josh Street 6-6 311 R-So. Bentonville, Ark. (Bentonville HS) 70  Paris Patterson 6-6 350 Fr. East St. Louis, III. (East St. Louis HS) 71  Brock Burns 6-4 272 R-Fr. Ozark, Ark. (Ozark HS) 72  Andrew Chamblee 6-6 304 R-Fr. Bryant, Ark. (Maumelle HS) 73  Brooks Edmonson 6-4 315 R-Fr. Bryant, Ark. (Maumelle HS) 74  Luke Brown 6-6 313 Fr. Paris, Tenn. (Paris HS) 75  Patrick Kutas 6-5 313 So. Memphis, Tenn. (Christian Brothers HS) 76  E'Marion Harris 6-7 292 R-Fr. Little Rock, Ark. (Joe T. Robinson HS) 77  Joshua Braun 6-6 348 R-Jr. Live Oak, Fla. (Florida)		•				
9         Luke Hasz         6-3         242         Fr.         Bixby, Okla. (Bixby HS)           30         Var'keyes Gumms         6-3         242         R-So.         Houston, Texas (North Texas)           34         Hunter Talley         6-4         251         R-Fr.         Siloam Springs, Ark. (Siloam Springs HS)           44         Francis Sherman         6-3         247         Sr.         Bay Village, Ohio (Louisville)           47         Maddox Lassiter         6-3         238         Fr.         Warren, Ark. (Warren HS)           80         Shamar Easter         6-5         223         Fr.         Ashdown, Ark. (Ashdown HS)           89         Nathan Bax         6-4         250         *R-Sr.         Jefferson City, Mo. (Illinois State)           0L (22)         Ocole Carson         6-5         302         R-So.         Bogata, Texas (Rivercrest HS)           51         Devon Manuel         6-9         310         R-So.         Sunset, La. (Beau Chene HS)           53         Ty'Kieast Crawford         6-5         326         Sr.         Carthage, Texas (Charlotte)           54         Joey Su'a         6-4         346         Fr.         Bentonville, Ark. (Bentonville HS)           55         Beaux	TE (	8)				,, , , , ,
30Var'keyes Gumms6-3242R-So.Houston, Texas (North Texas)34Hunter Talley6-4251R-Fr.Siloam Springs, Ark. (Siloam Springs HS)44Francis Sherman6-3247Sr.Bay Village, Ohio (Louisville)47Maddox Lassiter6-3238Fr.Warren, Ark. (Warren HS)80Shamar Easter6-5223Fr.Ashdown, Ark. (Ashdown HS)89Nathan Bax6-4250*R-Sr.Jefferson City, Mo. (Illinois State)0L (22)Varian6-4250*R-So.Bogata, Texas (Rivercrest HS)51Devon Manuel6-9310R-So.Sunset, La. (Beau Chene HS)53Ty'Kieast Crawford6-5326Sr.Carthage, Texas (Charlotte)54Joey Su'a6-4346Fr.Bentonville, Ark. (Bentonville HS)55Beaux Limmer6-5307R-Sr.Tyler, Texas (Tyler Lee HS)56Amaury Wiggins6-3310R-So.Pensacola, Fla. (Coffeyville CC)59Eli Henderson6-4290R-Fr.Duncan, S.C. (Byrnes HS)60Luke Johnston6-5231Fr.Addison, Texas (Trinity Christian Academy)62Brady Latham6-5312R-Sr.Jenks, Okla. (Jenks HS)63Terry Wells6-5310R-So.Parkin, Ark. (Wynne HS)65Aaron Smith6-6289Fr.Conway, Ark. (Conway HS)66Kai Hamilton6-4 </td <td>8</td> <td>Ty Washington</td> <td>6-4</td> <td>247</td> <td>R-Fr.</td> <td>Leesburg, Ga. (Lee County HS)</td>	8	Ty Washington	6-4	247	R-Fr.	Leesburg, Ga. (Lee County HS)
Hunter Talley  44 Francis Sherman  6-3 247 Sr. Bay Village, Ohio (Louisville)  47 Maddox Lassiter  6-3 238 Fr. Warren, Ark. (Warren HS)  80 Shamar Easter  6-5 223 Fr. Ashdown, Ark. (Ashdown HS)  89 Nathan Bax  6-4 250 *R-Sr. Jefferson City, Mo. (Illinois State)  OL (22)  50 Cole Carson  6-5 302 R-So. Bogata, Texas (Rivercrest HS)  51 Devon Manuel  6-9 310 R-So. Sunset, La. (Beau Chene HS)  53 Ty'Kieast Crawford  6-5 326 Sr. Carthage, Texas (Charlotte)  54 Joey Su'a  6-4 346 Fr. Bentonville, Ark. (Bentonville HS)  55 Beaux Limmer  6-5 307 R-Sr. Tyler, Texas (Tyler Lee HS)  56 Amaury Wiggins  6-3 310 R-So. Pensacola, Fla. (Coffeyville CC)  59 Eli Henderson  6-4 290 R-Fr. Duncan, S.C. (Byrnes HS)  60 Luke Johnston  6-5 312 R-Sr. Jenks, Okla. (Jenks HS)  63 Terry Wells  6-5 310 R-So. Parkin, Ark. (Wynne HS)  65 Aaron Smith  6-6 289 Fr. Conway, Ark. (Conway HS)  66 Kai Hamilton  6-4 299 R-Fr. Hope, Ark. (Hope HS)  67 Josh Street  6-6 311 R-So. Bentonville, Ark. (Bentonville HS)  70 Paris Patterson  6-4 272 R-Fr. Dayra, Ark. (Ozark HS)  71 Brock Burns  6-4 272 R-Fr. Ozark, Ark. (Ozark HS)  72 Andrew Chamblee  6-6 304 R-Fr. Bryant, Ark. (Bryant HS)  73 Brooks Edmonson  6-4 315 R-Fr. Bryant, Ark. (Gryant HS)  74 Luke Brown  6-6 313 Fr. Paris, Tenn. (Paris HS)  75 Patrick Kutas  6-7 292 R-Fr. Little Rock, Ark. (Joe T. Robinson HS)  76 E'Marion Harris  6-7 292 R-Fr. Little Rock, Ark. (Joe T. Robinson HS)  78 Joshua Braun  6-6 348 R-Jr. Live Oak, Fla. (Florida)	-					
44 Francis Sherman 47 Maddox Lassiter 48 Addox Lassiter 49 Shamar Easter 40 Shamar Easter 4		,				
47 Maddox Lassiter 6-3 238 Fr. Warren, Ark. (Warren HS) 80 Shamar Easter 6-5 223 Fr. Ashdown, Ark. (Ashdown HS) 89 Nathan Bax 6-4 250 *R-Sr. Jefferson City, Mo. (Illinois State)  OL (22) 50 Cole Carson 6-5 302 R-So. Bogata, Texas (Rivercrest HS) 51 Devon Manuel 6-9 310 R-So. Sunset, La. (Beau Chene HS) 53 Ty'Kieast Crawford 6-5 326 Sr. Carthage, Texas (Charlotte) 54 Joey Su'a 6-4 346 Fr. Bentonville, Ark. (Bentonville HS) 55 Beaux Limmer 6-5 307 R-Sr. Tyler, Texas (Tyler Lee HS) 56 Amaury Wiggins 6-3 310 R-So. Pensacola, Fla. (Coffeyville CC) 59 Eli Henderson 6-4 290 R-Fr. Duncan, S.C. (Byrnes HS) 60 Luke Johnston 6-5 231 Fr. Addison, Texas (Trinity Christian Academy) 62 Brady Latham 6-5 312 R-Sr. Jenks, Okla. (Jenks HS) 63 Terry Wells 6-5 310 R-So. Parkin, Ark. (Wynne HS) 65 Aaron Smith 6-6 289 Fr. Conway, Ark. (Conway HS) 66 Kai Hamilton 6-4 299 R-Fr. Hope, Ark. (Hope HS) 67 Josh Street 6-6 311 R-So. Bentonville, Ark. (Bentonville HS) 70 Paris Patterson 6-6 350 Fr. East St. Louis, Ill. (East St. Louis HS) 71 Brock Burns 6-4 272 R-Fr. Ozark, Ark. (Ozark HS) 72 Andrew Chamblee 6-6 304 R-Fr. Maumelle, Ark. (Bryant HS) 73 Brooks Edmonson 6-4 315 R-Fr. Bryant, Ark. (Bryant HS) 74 Luke Brown 6-6 313 Fr. Paris, Tenn. (Paris HS) 75 Patrick Kutas 6-5 313 So. Memphis, Tenn. (Christian Brothers HS) 76 E'Marion Harris 6-7 292 R-Fr. Little Rock, Ark. (Joe T. Robinson HS) 78 Joshua Braun 6-6 348 R-Jr. Live Oak, Fla. (Florida)		'				
80Shamar Easter 96-5 10223 250<						
Nathan Bax OL (22)  So Cole Carson 6-5 302 R-So. Bogata, Texas (Rivercrest HS) Devon Manuel 6-9 310 R-So. Sunset, La. (Beau Chene HS) Ty'Kieast Crawford 6-5 326 Sr. Carthage, Texas (Charlotte) Joey Su'a 6-4 346 Fr. Bentonville, Ark. (Bentonville HS) Beaux Limmer 6-5 307 R-Sr. Tyler, Texas (Tyler Lee HS) Henderson 6-4 290 R-Fr. Duncan, S.C. (Byrnes HS) Luke Johnston 6-5 312 R-Sr. Jenks, Okla. (Jenks HS) Aaron Smith 6-6 289 Fr. Conway, Ark. (Wynne HS) Kai Hamilton 6-4 299 R-Fr. Hope, Ark. (Hope HS) Aaron Smith 6-6 311 R-So. Bentonville, Ark. (Bentonville HS) Andrew Chamblee 6-6 304 R-Fr. Maumelle, Ark. (Maumelle HS) Andrew Chamblee 6-6 313 Fr. Maumelle, Ark. (Wynne HS) Andrew Chamblee 6-6 313 Fr. Maumelle, Ark. (Maumelle HS) Aric Maumelle, Ark. (Maumelle HS) Aric Maumelle, Ark. (Maumelle HS) Andrew Chamblee 6-6 313 Fr. Paris, Tenn. (Paris HS) Aric Maumelle, Ark. (Maumelle HS) Aric Maric Maumelle, Ark. (Maumelle HS) Aric Maumelle, Ark. (Maumelle HS) Aric Maumelle, Ark. (Maumelle HS) Aric Maric Maumelle, Ark. (Maumelle HS) Aric Maumelle, Ark. (Maumelle, Ark. (Maumelle HS) Aric Maric Maumelle, Ark. (Maumelle, Ark.						
OL (22)           50         Cole Carson         6-5         302         R-So.         Bogata, Texas (Rivercrest HS)           51         Devon Manuel         6-9         310         R-So.         Sunset, La. (Beau Chene HS)           53         Ty'Kieast Crawford         6-5         326         Sr.         Carthage, Texas (Charlotte)           54         Joey Su'a         6-4         346         Fr.         Bentonville, Ark. (Bentonville HS)           55         Beaux Limmer         6-5         307         R-Sr.         Tyler, Texas (Tyler Lee HS)           56         Amaury Wiggins         6-3         310         R-So.         Pensacola, Fla. (Coffeyville CC)           59         Eli Henderson         6-4         290         R-Fr.         Duncan, S.C. (Byrnes HS)           60         Luke Johnston         6-5         231         Fr.         Addison, Texas (Trinity Christian Academy)           62         Brady Latham         6-5         312         R-Sr.         Jenks, Okla. (Jenks HS)           63         Terry Wells         6-5         310         R-So.         Parkin, Ark. (Wynne HS)           65         Aaron Smith         6-6         289         Fr.         Conway, Ark. (Hope HS)           6						
50Cole Carson6-5302R-So.Bogata, Texas (Rivercrest HS)51Devon Manuel6-9310R-So.Sunset, La. (Beau Chene HS)53Ty'Kieast Crawford6-5326Sr.Carthage, Texas (Charlotte)54Joey Su'a6-4346Fr.Bentonville, Ark. (Bentonville HS)55Beaux Limmer6-5307R-Sr.Tyler, Texas (Tyler Lee HS)56Amaury Wiggins6-3310R-So.Pensacola, Fla. (Coffeyville CC)59Eli Henderson6-4290R-Fr.Duncan, S.C. (Byrnes HS)60Luke Johnston6-5231Fr.Addison, Texas (Trinity Christian Academy)62Brady Latham6-5312R-Sr.Jenks, Okla. (Jenks HS)63Terry Wells6-5310R-So.Parkin, Ark. (Wynne HS)65Aaron Smith6-6289Fr.Conway, Ark. (Conway HS)66Kai Hamilton6-4299R-Fr.Hope, Ark. (Hope HS)67Josh Street6-6311R-So.Bentonville, Ark. (Bentonville HS)70Paris Patterson6-6350Fr.East St. Louis, Ill. (East St. Louis HS)71Brock Burns6-4272R-Fr.Ozark, Ark. (Ozark HS)72Andrew Chamblee6-6304R-Fr.Bryant, Ark. (Bryant HS)73Brooks Edmonson6-4315R-Fr.Bryant, Ark. (Bryant HS)74Luke Brown6-6313Fr.			0 4	230	IV 31.	Jenerson City, Mo. (minors State)
51Devon Manuel6-9310R-So.Sunset, La. (Beau Chene HS)53Ty'Kieast Crawford6-5326Sr.Carthage, Texas (Charlotte)54Joey Su'a6-4346Fr.Bentonville, Ark. (Bentonville HS)55Beaux Limmer6-5307R-Sr.Tyler, Texas (Tyler Lee HS)56Amaury Wiggins6-3310R-So.Pensacola, Fla. (Coffeyville CC)59Eli Henderson6-4290R-Fr.Duncan, S.C. (Byrnes HS)60Luke Johnston6-5231Fr.Addison, Texas (Trinity Christian Academy)62Brady Latham6-5312R-Sr.Jenks, Okla. (Jenks HS)63Terry Wells6-5310R-So.Parkin, Ark. (Wynne HS)65Aaron Smith6-6289Fr.Conway, Ark. (Conway HS)66Kai Hamilton6-4299R-Fr.Hope, Ark. (Hope HS)67Josh Street6-6311R-So.Bentonville, Ark. (Bentonville HS)70Paris Patterson6-6350Fr.East St. Louis, Ill. (East St. Louis HS)71Brock Burns6-4272R-Fr.Ozark, Ark. (Ozark HS)72Andrew Chamblee6-6304R-Fr.Bryant, Ark. (Bryant HS)73Brooks Edmonson6-4315R-Fr.Bryant, Ark. (Bryant HS)74Luke Brown6-6313Fr.Paris, Tenn. (Christian Brothers HS)75Patrick Kutas6-5313			6-5	302	R-So.	Bogata, Texas (Rivercrest HS)
54         Joey Su'a         6-4         346         Fr.         Bentonville, Ark. (Bentonville HS)           55         Beaux Limmer         6-5         307         R-Sr.         Tyler, Texas (Tyler Lee HS)           56         Amaury Wiggins         6-3         310         R-So.         Pensacola, Fla. (Coffeyville CC)           59         Eli Henderson         6-4         290         R-Fr.         Duncan, S.C. (Byrnes HS)           60         Luke Johnston         6-5         231         Fr.         Addison, Texas (Trinity Christian Academy)           62         Brady Latham         6-5         312         R-Sr.         Jenks, Okla. (Jenks HS)           63         Terry Wells         6-5         310         R-So.         Parkin, Ark. (Wynne HS)           65         Aaron Smith         6-6         289         Fr.         Conway, Ark. (Hope HS)           66         Kai Hamilton         6-4         299         R-Fr.         Hope, Ark. (Hope HS)           67         Josh Street         6-6         311         R-So.         Bentonville, Ark. (Bentonville HS)           70         Paris Patterson         6-6         350         Fr.         East St. Louis, Ill. (East St. Louis HS)           71         Brock Burns	51	Devon Manuel	6-9	310	R-So.	
55         Beaux Limmer         6-5         307         R-Sr.         Tyler, Texas (Tyler Lee HS)           56         Amaury Wiggins         6-3         310         R-So.         Pensacola, Fla. (Coffeyville CC)           59         Eli Henderson         6-4         290         R-Fr.         Duncan, S.C. (Byrnes HS)           60         Luke Johnston         6-5         231         Fr.         Addison, Texas (Trinity Christian Academy)           62         Brady Latham         6-5         312         R-Sr.         Jenks, Okla. (Jenks HS)           63         Terry Wells         6-5         310         R-So.         Parkin, Ark. (Wynne HS)           65         Aaron Smith         6-6         289         Fr.         Conway, Ark. (Conway HS)           66         Kai Hamilton         6-4         299         R-Fr.         Hope, Ark. (Hope HS)           67         Josh Street         6-6         311         R-So.         Bentonville, Ark. (Bentonville HS)           70         Paris Patterson         6-6         350         Fr.         East St. Louis, III. (East St. Louis HS)           71         Brock Burns         6-4         272         R-Fr.         Ozark, Ark. (Ozark HS)           72         Andrew Chamblee	53	Ty'Kieast Crawford	6-5	326	Sr.	Carthage, Texas (Charlotte)
56         Amaury Wiggins         6-3         310         R-So.         Pensacola, Fla. (Coffeyville CC)           59         Eli Henderson         6-4         290         R-Fr.         Duncan, S.C. (Byrnes HS)           60         Luke Johnston         6-5         231         Fr.         Addison, Texas (Trinity Christian Academy)           62         Brady Latham         6-5         312         R-Sr.         Jenks, Okla. (Jenks HS)           63         Terry Wells         6-5         310         R-So.         Parkin, Ark. (Wynne HS)           65         Aaron Smith         6-6         289         Fr.         Conway, Ark. (Hope HS)           66         Kai Hamilton         6-4         299         R-Fr.         Hope, Ark. (Hope HS)           67         Josh Street         6-6         311         R-So.         Bentonville, Ark. (Bentonville HS)           70         Paris Patterson         6-6         350         Fr.         East St. Louis, III. (East St. Louis HS)           71         Brock Burns         6-4         272         R-Fr.         Ozark, Ark. (Ozark HS)           72         Andrew Chamblee         6-6         304         R-Fr.         Bryant, Ark. (Bryant HS)           74         Luke Brown         <	54	,	6-4	346	Fr.	Bentonville, Ark. (Bentonville HS)
59         Eli Henderson         6-4         290         R-Fr.         Duncan, S.C. (Byrnes HS)           60         Luke Johnston         6-5         231         Fr.         Addison, Texas (Trinity Christian Academy)           62         Brady Latham         6-5         312         R-Sr.         Jenks, Okla. (Jenks HS)           63         Terry Wells         6-5         310         R-So.         Parkin, Ark. (Wynne HS)           65         Aaron Smith         6-6         289         Fr.         Conway, Ark. (Hope HS)           66         Kai Hamilton         6-4         299         R-Fr.         Hope, Ark. (Hope HS)           67         Josh Street         6-6         311         R-So.         Bentonville, Ark. (Bentonville HS)           70         Paris Patterson         6-6         350         Fr.         East St. Louis, III. (East St. Louis HS)           71         Brock Burns         6-4         272         R-Fr.         Ozark, Ark. (Ozark HS)           72         Andrew Chamblee         6-6         304         R-Fr.         Bryant, Ark. (Bryant HS)           73         Brooks Edmonson         6-4         315         R-Fr.         Bryant, Ark. (Bryant HS)           74         Luke Brown         6-6<						
60         Luke Johnston         6-5         231         Fr.         Addison, Texas (Trinity Christian Academy)           62         Brady Latham         6-5         312         R-Sr.         Jenks, Okla. (Jenks HS)           63         Terry Wells         6-5         310         R-So.         Parkin, Ark. (Wynne HS)           65         Aaron Smith         6-6         289         Fr.         Conway, Ark. (Conway HS)           66         Kai Hamilton         6-4         299         R-Fr.         Hope, Ark. (Hope HS)           67         Josh Street         6-6         311         R-So.         Bentonville, Ark. (Bentonville HS)           70         Paris Patterson         6-6         350         Fr.         East St. Louis, III. (East St. Louis HS)           71         Brock Burns         6-4         272         R-Fr.         Ozark, Ark. (Ozark HS)           72         Andrew Chamblee         6-6         304         R-Fr.         Maumelle, Ark. (Maumelle HS)           73         Brooks Edmonson         6-4         315         R-Fr.         Bryant, Ark. (Bryant HS)           74         Luke Brown         6-6         313         Fr.         Paris, Tenn. (Paris HS)           75         Patrick Kutas         6						
62         Brady Latham         6-5         312         R-Sr.         Jenks, Okla. (Jenks HS)           63         Terry Wells         6-5         310         R-So.         Parkin, Ark. (Wynne HS)           65         Aaron Smith         6-6         289         Fr.         Conway, Ark. (Conway HS)           66         Kai Hamilton         6-4         299         R-Fr.         Hope, Ark. (Hope HS)           67         Josh Street         6-6         311         R-So.         Bentonville, Ark. (Bentonville HS)           70         Paris Patterson         6-6         350         Fr.         East St. Louis, III. (East St. Louis HS)           71         Brock Burns         6-4         272         R-Fr.         Ozark, Ark. (Ozark HS)           72         Andrew Chamblee         6-6         304         R-Fr.         Maumelle, Ark. (Maumelle HS)           73         Brooks Edmonson         6-4         315         R-Fr.         Bryant, Ark. (Bryant HS)           74         Luke Brown         6-6         313         Fr.         Paris, Tenn. (Paris HS)           75         Patrick Kutas         6-5         313         So.         Memphis, Tenn. (Christian Brothers HS)           76         E'Marion Harris         6-7						
63         Terry Wells         6-5         310         R-So.         Parkin, Ark. (Wynne HS)           65         Aaron Smith         6-6         289         Fr.         Conway, Ark. (Conway HS)           66         Kai Hamilton         6-4         299         R-Fr.         Hope, Ark. (Hope HS)           67         Josh Street         6-6         311         R-So.         Bentonville, Ark. (Bentonville HS)           70         Paris Patterson         6-6         350         Fr.         East St. Louis, III. (East St. Louis HS)           71         Brock Burns         6-4         272         R-Fr.         Ozark, Ark. (Ozark HS)           72         Andrew Chamblee         6-6         304         R-Fr.         Maumelle, Ark. (Maumelle HS)           73         Brooks Edmonson         6-4         315         R-Fr.         Bryant, Ark. (Bryant HS)           74         Luke Brown         6-6         313         Fr.         Paris, Tenn. (Paris HS)           75         Patrick Kutas         6-5         313         So.         Memphis, Tenn. (Christian Brothers HS)           76         E'Marion Harris         6-7         292         R-Fr.         Little Rock, Ark. (Joe T. Robinson HS)           78         Joshua Braun						
65Aaron Smith6-6289Fr.Conway, Ark. (Conway HS)66Kai Hamilton6-4299R-Fr.Hope, Ark. (Hope HS)67Josh Street6-6311R-So.Bentonville, Ark. (Bentonville HS)70Paris Patterson6-6350Fr.East St. Louis, III. (East St. Louis HS)71Brock Burns6-4272R-Fr.Ozark, Ark. (Ozark HS)72Andrew Chamblee6-6304R-Fr.Maumelle, Ark. (Maumelle HS)73Brooks Edmonson6-4315R-Fr.Bryant, Ark. (Bryant HS)74Luke Brown6-6313Fr.Paris, Tenn. (Paris HS)75Patrick Kutas6-5313So.Memphis, Tenn. (Christian Brothers HS)76E'Marion Harris6-7292R-Fr.Little Rock, Ark. (Joe T. Robinson HS)78Joshua Braun6-6348R-Jr.Live Oak, Fla. (Florida)		,				
66Kai Hamilton6-4299R-Fr.Hope, Ark. (Hope HS)67Josh Street6-6311R-So.Bentonville, Ark. (Bentonville HS)70Paris Patterson6-6350Fr.East St. Louis, III. (East St. Louis HS)71Brock Burns6-4272R-Fr.Ozark, Ark. (Ozark HS)72Andrew Chamblee6-6304R-Fr.Maumelle, Ark. (Maumelle HS)73Brooks Edmonson6-4315R-Fr.Bryant, Ark. (Bryant HS)74Luke Brown6-6313Fr.Paris, Tenn. (Paris HS)75Patrick Kutas6-5313So.Memphis, Tenn. (Christian Brothers HS)76E'Marion Harris6-7292R-Fr.Little Rock, Ark. (Joe T. Robinson HS)78Joshua Braun6-6348R-Jr.Live Oak, Fla. (Florida)		,				
67Josh Street6-6311R-So.Bentonville, Ark. (Bentonville HS)70Paris Patterson6-6350Fr.East St. Louis, III. (East St. Louis HS)71Brock Burns6-4272R-Fr.Ozark, Ark. (Ozark HS)72Andrew Chamblee6-6304R-Fr.Maumelle, Ark. (Maumelle HS)73Brooks Edmonson6-4315R-Fr.Bryant, Ark. (Bryant HS)74Luke Brown6-6313Fr.Paris, Tenn. (Paris HS)75Patrick Kutas6-5313So.Memphis, Tenn. (Christian Brothers HS)76E'Marion Harris6-7292R-Fr.Little Rock, Ark. (Joe T. Robinson HS)78Joshua Braun6-6348R-Jr.Live Oak, Fla. (Florida)						
70Paris Patterson6-6350Fr.East St. Louis, III. (East St. Louis HS)71Brock Burns6-4272R-Fr.Ozark, Ark. (Ozark HS)72Andrew Chamblee6-6304R-Fr.Maumelle, Ark. (Maumelle HS)73Brooks Edmonson6-4315R-Fr.Bryant, Ark. (Bryant HS)74Luke Brown6-6313Fr.Paris, Tenn. (Paris HS)75Patrick Kutas6-5313So.Memphis, Tenn. (Christian Brothers HS)76E'Marion Harris6-7292R-Fr.Little Rock, Ark. (Joe T. Robinson HS)78Joshua Braun6-6348R-Jr.Live Oak, Fla. (Florida)						· · · · · · · · · · · · · · · · · · ·
71Brock Burns6-4272R-Fr.Ozark, Ark. (Ozark HS)72Andrew Chamblee6-6304R-Fr.Maumelle, Ark. (Maumelle HS)73Brooks Edmonson6-4315R-Fr.Bryant, Ark. (Bryant HS)74Luke Brown6-6313Fr.Paris, Tenn. (Paris HS)75Patrick Kutas6-5313So.Memphis, Tenn. (Christian Brothers HS)76E'Marion Harris6-7292R-Fr.Little Rock, Ark. (Joe T. Robinson HS)78Joshua Braun6-6348R-Jr.Live Oak, Fla. (Florida)						
72Andrew Chamblee6-6304R-Fr.Maumelle, Ark. (Maumelle HS)73Brooks Edmonson6-4315R-Fr.Bryant, Ark. (Bryant HS)74Luke Brown6-6313Fr.Paris, Tenn. (Paris HS)75Patrick Kutas6-5313So.Memphis, Tenn. (Christian Brothers HS)76E'Marion Harris6-7292R-Fr.Little Rock, Ark. (Joe T. Robinson HS)78Joshua Braun6-6348R-Jr.Live Oak, Fla. (Florida)						
73Brooks Edmonson6-4315R-Fr.Bryant, Ark. (Bryant HS)74Luke Brown6-6313Fr.Paris, Tenn. (Paris HS)75Patrick Kutas6-5313So.Memphis, Tenn. (Christian Brothers HS)76E'Marion Harris6-7292R-Fr.Little Rock, Ark. (Joe T. Robinson HS)78Joshua Braun6-6348R-Jr.Live Oak, Fla. (Florida)						
74Luke Brown6-6313Fr.Paris, Tenn. (Paris HS)75Patrick Kutas6-5313So.Memphis, Tenn. (Christian Brothers HS)76E'Marion Harris6-7292R-Fr.Little Rock, Ark. (Joe T. Robinson HS)78Joshua Braun6-6348R-Jr.Live Oak, Fla. (Florida)						
75 Patrick Kutas 6-5 313 So. Memphis, Tenn. (Christian Brothers HS) 76 E'Marion Harris 6-7 292 R-Fr. Little Rock, Ark. (Joe T. Robinson HS) 78 Joshua Braun 6-6 348 R-Jr. Live Oak, Fla. (Florida)						
76 E'Marion Harris 6-7 292 R-Fr. Little Rock, Ark. (Joe T. Robinson HS) 78 Joshua Braun 6-6 348 R-Jr. Live Oak, Fla. (Florida)						
	76	E'Marion Harris	6-7	292	R-Fr.	
79 Tommy Varhall 6-8 345 R-So. Overland Park, Kan. (Maryland)					R-Jr.	
	79	Tommy Varhall	6-8	345	R-So.	Overland Park, Kan. (Maryland)

## **RAZORBACKS BY POSITION**

	RAZU	KB/	ACN	72 B	Y POSITION			
No.	Name	Ht.	Wt.	CI.	Hometown (Previous School)			
DB (2	25)							
1	Lorando Johnson	6-0	193	R-Jr.	Lancaster, Texas (Baylor)			
2	Dwight McGlothern	6-2	188	Sr.	Houston, Texas (LSU)			
4	Malik Chavis	6-2	194	R-Sr.	Rison, Ark. (Rison HS)			
8	Jayden Johnson	6-2	206	Jr.	Cedartown, Ga. (Cedartown HS)			
11	LaDarrius Bishop	6-0	183	*R-Sr.	Ashdown, Ark. (Ashdown HS)			
13 14	Alfahiym Walcott RJ Johnson	6-2 6-2	210 180	*Sr.	Wilmington, N.C. (Baylor) Locust Grove, Ga. (Eagles Landing Christian)			
15	Jaheim Singletary	6-2	187	Fr. R-Fr.	Jacksonville, Fla. (Georgia)			
16	Jaylon Braxton	6-0	185	Fr.	Frisco, Texas (Lone Star HS)			
17	Hudson Clark	6-2	188	R-Sr.	Dallas, Texas (Highland Park HS)			
18	TJ Metcalf	6-1	206	Fr.	Birmingham, Ala. (Pinson Valley HS)			
19	Dallas Young	6-0	194	Fr.	Gardendale, Ala. (Gardendale HS)			
21	Jaylen Lewis	6-0	182	R-Fr.	Brownsville, Tenn. (Haywood HS)			
24	Quincey McAdoo	6-2	187	So.	Clarendon, Ark. (Clarendon HS)			
25	Kee'yon Stewart	6-0	185	R-Sr.	Houston, Texas (TCU)			
26	Christian Ford	6-0	181	Fr.	McKinney, Texas (McKinney HS)			
30	Ethan Joseph	6-2	205	R-Fr.	Alpharetta, Ga. (King's Ridge Christian)			
31	Courtney Snelling	5-11	167	R-Sr.	Little Rock, Ark. (Joe T. Robinson HS)			
32	Landon Phipps	6-0	191	R-Fr.	Springdale, Ark. (Springdale HS)			
33	Dylan Hasz	5-11	193	Fr.	Bixby, Okla. (Bixby HS)			
34	Jabrae Shaw	5-10	196	Fr.	Pine Bluff, Ark. (Mills HS)			
38	Anton Pierce	6-2	218	Fr.	Little Rock, Ark. (Mills HS)			
39 47	Aidan McCowan	5-10 6-2	160	R-Fr. R-Fr.	Frisco, Texas (Frisco Independence HS)			
47 49	Braylon Watson John Paul Pickens	6-2 6-0	201 183	R-F1.	Malvern, Ark. (Malvern HS) Jonesboro, Ark. (Jonesboro HS)			
LB (1		0 0	103	N 11.	Jonesboro, Ark. (Jonesboro 113)			
3	Antonio Grier	6-1	230	*R-Sr.	Atlanta, Ga. (USF)			
20	Alex Sanford	6-1	227	Fr.	Oxford, Miss. (Oxford HS)			
22	Brad Spence	6-2	237	Fr.	Houston, Texas (Klein Forest HS)			
23	Carson Dean	6-4	234	Fr.	Frisco, Texas (Hebron HS)			
27	Chris Paul Jr.	6-1	233	R-So.	Cordele, Ga. (Crisp County HS)			
28	Jaheim Thomas	6-4	240	R-Jr.	Cincinnati, Ohio (Cincinnati)			
35	Mani Powell	6-3	231	So.	Fayetteville, Ark. (Fayetteville HS)			
36	Jordan Crook	6-0	220	So.	Duncanville, Texas (Duncanville HS)			
43	Brooks Both	6-0	230	R-Jr.	Harrison, Ark. (Harrison HS)			
44	Kaden Henley	6-2	230	R-Fr.	Springdale, Ark. (Shiloh Christian Academy)			
52 57	Donovan Whitten Mason Schueck	6-3 6-2	242 225	Fr. R-Fr.	Arkadelphia, Ark. (Arkadelphia HS) Little Rock, Ark. (Pulaski Academy)			
DL (1		0-2	223	К⁻ГІ.	Little Rock, Alk. (Fuldski Acduelliy)			
0	Nico Davillier	6-4	268	So.	Maumelle, Ark. (Maumelle HS)			
5	Cameron Ball	6-5	319	R-So.	Atlanta, Ga. (Tri-Cities HS)			
6	John Morgan III	6-2	270	*R-Sr.	Upper Marlboro, Md. (Pitt)			
7	Trajan Jeffcoat	6-4	281	*R-Sr.	Columbia, S.C. (Irmo HS/Missouri)			
9	Taurean Carter	6-3	303	R-Sr.	Mansfield, Texas (Mansfield Legacy HS)			
10	Anthony Booker Jr.	6-4	351	R-Sr.	Cincinnati, Ohio (Maryland)			
40	Landon Jackson	6-7	281	Jr.	Texarkana, Texas (LSU)			
41	Kyle Thompson	6-3	284	R-Fr.	Aledo, Texas (Aledo HS)			
50	Eric Gregory	6-4	318	R-Sr.	Memphis, Tenn. (IMG Academy)			
55	JJ Hollingsworth	6-3	273	R-Fr.	Greenland, Ark. (Greenland HS)			
56	Zach Williams	6-4	250	*Sr.	Little Rock, Ark. (Joe T. Robinson HS)			
58	Jashaud Stewart	6-2	257	Sr.	Jonesboro, Ark. (Jonesboro HS)			
90	Marcus Miller Keivie Rose	6-5	296	R-Sr. R-Sr.	Warren, Ark. (Warren HS)			
93 94	Jon Hill	6-3 6-5	303 248	R-So.	Henderson, Texas (Louisiana Tech) Dumas, Ark. (Dumas HS)			
94 95	lan Geffrard	6-5	394	Fr.	Mableton, Ga. (Whitefield Academy)			
97	Quincy Rhodes Jr.	6-6	289	Fr.	N. Little Rock, Ark. (N. Little Rock HS)			
99	Kaleb James	6-4	276	Fr.	Mansfield, Texas (Mansfield HS)			
	ialists (9)	- 1						
28	Blake Ford (K)	6-1	225	R-Fr.	Arlington, Texas (Lamar HS)			
29	Cam Little (K/P)	6-2	179	Jr.	Moore, Okla. (Southmoore HS)			
30	Ashton Ngo (LS)	5-11	233	Jr.	Andover, Kan. (Hutchinson CC)			
31	Max Fletcher (P)	6-5	174	So.	Melbourne, Australia (ProKick Australia)			
37	Devin Bale (P)	6-3	211	Jr.	La Jolla, Calif. (Northern Colorado)			
39	Tyler Larco (K/P)	5-9	178	R-Jr.	Miami, Fla. (UT Martin)			
48	Eli Stein (LS)	6-3	231	So.	Cambridge, Wisc. (Cambridge HS)			
52	Max Schmidly (LS)	6-3	207	Fr.	Charlotte, N.C. (Myers Park HS)			
90	Vito Calvaruso (K)	6-3	200	Sr.	Jefferson City, Mo. (Wisconsin)			

## ALPHABETICAL ROSTER

No.	Name	Pos.
9	Rykar Acebo	
2 23	Andrew Armstrong	
23	Isaiah Augustave Jezreel Bachert	
<u>. z</u> 37	Devin Bale	
51	Cameron Ball	
39	Nathan Bax	
37	Kamron Bibby	
1	LaDarrius Bishop	
0	Anthony Booker Jr	
43	Brooks Both	
78	Joshua Braun	0L
6	Jaylon Braxton	DB
17	Tyrone Broden	WR
74	Luke Brown	0L
71	Brock Burns	0L
90	Vito Calvaruso	
50	Cole Carson	
9	Taurean Carter	
72	Andrew Chamblee	
1	Malik Chavis	
7	Hudson Clark Emmanuel Crawford	
21 53	Tv'Kieast Crawford	
os S	Jacolby Criswell	
34	Marlon Crockett	
36	Jordan Crook	
)	Nico Davillier	
23	Carson Dean	
38	Davion Dozier	
7	Rashod Dubinion	
30	Shamar Easter	
73	Brooks Edmonson	
31	Max Fletcher	P
28	Blake Ford	K
26	Christian Ford	DB
0	Cade Fortin	QB
95	lan Geffrard	DL
36	Kalil Girault	WR
)	AJ Green	
3	Antonio Grier	
50	Eric Gregory	
30	Var'Keyes Gumms	
56	Kai Hamilton	
15	Chris Harris	
76	E'Marion Harris	
33	Dylan Hasz	
9 59	Luke Hasz	
14	Eli Henderson Kaden Henley	
94	Jon Hill	
55	JJ Hollingsworth	
10	Landon Jackson	
33	Dazmin James	
99	Kaleb James	
7	Trajan Jeffcoat	
	KJ Jefferson	
20	Dominique Johnson	
3	Jayden Johnson	
	Lorando Johnson	
4	RJ Johnson	DB
60	Luke Johnston	
30	Ethan Joseph	DB
75	Patrick Kutas	
39	Tyler Larco	
47	Maddox Lassiter	
52	Brady Latham	
21	Jaylen Lewis	
55	Beaux Limmer	
29	Cam Little	-
51	Devon Manuel	
11	Sam Mbake	
24	Quincey McAdoo	DB

24

Quincey McAdoo ......

..DB

# NUMERICAL ROSTER

			NU	MER	ICA	L RO
No.	Name	Pos.	Ht.	Wt.	CI.	Exp.
0	Nico Davillier	DL	6-4	268	So.	1L
0	AJ Green	RB	5-11	205	Jr.	2L
1	KJ Jefferson	QB	6-3 6-0	247 193	R-Sr. R-Jr.	3L TR
2	Lorando Johnson Andrew Armstrong	DB WR	6-4	201	R-Sr.	TR
2	Dwight McGlothern	DB	6-2	188	Sr.	1L
3	Antonio Grier	LB	6-1	230	*R-Sr.	TR
3	Malachi Singleton	QB	6-1	228	Fr.	HS
4	Malik Chavis	DB	6-2	194	R-Sr.	3L
4	Isaac TeSlaa	WR	6-4	216	Sr.	TR
5	Cameron Ball	DL	6-5	319	R-So.	1L
5 6	Raheim Sanders Jacolby Criswell	RB QB	6-2 6-1	242 230	Jr. R-Jr.	2L TR
6	John Morgan III	DL	6-2	270	*R-Sr.	TR
7	Rashod Dubinion	RB	5-10	216	So.	1L
7	Trajan Jeffcoat	DL	6-4	281	*R-Sr.	TR
8	Jayden Johnson	DB	6-2	206	Jr.	2L
8	Ty Washington	TE	6-4	247	R-Fr.	RS
9 9	Taurean Carter Luke Hasz	DL TE	6-3 6-3	303 242	R-Sr. Fr.	2L HS
10	Anthony Booker Jr.	DL	6-3 6-4	242 351	rı. R-Sr.	пs TR
10	Cade Fortin	QB	6-3	220	*R-Sr.	1L
11	LaDarrius Bishop	DB	6-0	183	*R-Sr.	4L
11	Sam Mbake	WR	6-3	205	So.	1L
13	Alfahiym Walcott	DB	6-2	210	*Sr.	TR
13	Jaedon Wilson	WR	6-3	179	R-So.	1L
14 14	RJ Johnson	DB	6-2 6-0	180 181	Fr. R-So.	HS 11
15	Bryce Stephens Chris Harris	WR WR	5-10	186	R-SU. R-Jr.	1L SQ
15	Jaheim Singletary	DB	6-2	187	R-Fr.	TR
16	Jaylon Braxton	DB	6-0	185	Fr.	HS
16	Isaiah Sategna	WR	5-11	180	R-Fr.	RS
17	Tyrone Broden	WR	6-7	195	R-Sr.	TR
17	Hudson Clark	DB	6-2	188	R-Sr.	3L
18 18	TJ Metcalf Chris Rhodes	DB WR	6-1 6-0	206 179	Fr. R-So.	HS TR
19	Rykar Acebo	QB	6-4	197	R-Su. R-Fr.	RS
19	Dallas Young	DB	6-0	194	Fr.	HS
20	Dominique Johnson	RB	6-1	252	R-Jr.	2L
20	Alex Sanford	LB	6-1	227	Fr.	HS
21	Emmanuel Crawford	RB	5-10	168	Fr.	HS
21 22	Jaylen Lewis Jezreel Bachert	DB RB	6-0 6-1	182 209	R-Fr. R-Fr.	RS HS
22	Brad Spence	LB	6-2	237	Fr.	HS
23	Isaiah Augustave	RB	6-2	208	Fr.	HS
23	Carson Dean	LB	6-4	234	Fr.	HS
24	Quincey McAdoo	DB	6-2	187	So.	1L
25	Kee'yon Stewart	DB	6-0	185	R-Sr.	TR
26	Christian Ford	DB	6-0	181	Fr.	HS
27 28	Chris Paul Jr. Blake Ford	LB K	6-1 6-1	233 225	R-So. R-Fr.	1L RS
28	Jaheim Thomas	LB	6-4	240	R-Jr.	TR
29	Cam Little	K/P	6-2	179	Jr.	2L
30	Var'keyes Gumms	TE	6-3	242	R-So.	TR
30	Ethan Joseph	DB	6-2	205	R-Fr.	RS
30	Ashton Ngo	LS	5-11	233	Jr.	TR
31 31	Max Fletcher Courtney Snelling	P DB	6-5 5-11	174 167	So. R-Sr.	1L SQ
32	Landon Phipps	DB	6-0	191	R-Fr.	RS
33	Dylan Hasz	DB	5-11	193	Fr.	HS
34	Jabrae Shaw	DB	5-10	196	Fr.	HS
34	Hunter Talley	TE	6-4	251	R-Fr.	RS
35	Mani Powell	LB	6-3	231	So.	1L
36	Jordan Crook	LB	6-0	220	So.	1L
37 38	Devin Bale Anton Pierce	P DB	6-3 6-2	211 218	Jr. Fr.	TR HS
38 39	Tyler Larco	K/P	6-2 5-9	218 178	rr. R-Jr.	HS TR
39	Aidan McCowan	DB	5-10	160	R-Fr.	HS
40	Landon Jackson	DL	6-7	281	Jr.	1L
41	Kyle Thompson	DL	6-3	284	R-Fr.	RS
43	Brooks Both	LB	6-0	230	R-Jr.	1L
44	Kaden Henley	LB	6-2 6-3	230	R-Fr.	RS TD
44	Francis Sherman	TE	6-3	247	Sr.	TR

OSIER
Hometown (High School/Previous School)
Maumelle, Ark. (Maumelle HS)
Tulsa, Okla. (Union HS)
Sardis, Miss. (North Panola HS)
Lancaster, Texas (Lancaster HS/Baylor)
Dallas, Texas (Bishop Dunne HS/TAMUC)
Houston, Texas (Klein Oak HS/LSU)
Atlanta, Ga. (Mays HS/USF)
Kennesaw, Ga. (North Cobb HS)
Rison, Ark. (Rison HS)
Hudsonville, Mich. (Unity Christian/Hillsdale)
Atlanta, Ga. (Tri-Cities HS)
Rockledge, Fla. (Rockledge HS)
Morrilton, Ark. (Morrilton HS/UNC)
Upper Marlboro, Md. (DeMatha Catholic HS/Pitt)
Ellenwood, Ga. (Cedar Grove HS)
Columbia, S.C. (Irmo HS/Missouri)
Cedartown, Ga. (Cedartown HS)
Leesburg, Ga. (Lee County HS)
Mansfield, Texas (Mansfield Legacy HS)
Bixby, Okla. (Bixby HS)
Cincinnati, Ohio (Winton Woods HS/Maryland)
Suwanee, Ga. (North Gwinnett HS/USF)
Ashdown, Ark. (Ashdown HS)
Kennesaw, Ga. (North Cobb HS)
Wilmington, N.C. (Laney HS/Baylor)
DeSoto, Texas (DeSoto HS)
Locust Grove, Ga. (Eagles Landing Christian)
Oklahoma City, Okla. (John Marshall HS)
Dumas, Ark. (Dumas HS)
Jacksonville, Fla. (Riverside HS/Georgia)
Frisco, Texas (Lone Star HS)
Fayetteville, Ark. (Fayetteville HS)
Detroit, Mich. (West Bloomfield HS/BGSU)
Dallas, Texas (Highland Park HS)
Birmingham, Ala. (Pinson Valley HS)
Independence, Mo. (Truman HS/Butler CC)
Jonesboro, Ark. (Jonesboro HS)
Gardendale, Ala. (Gardendale HS)
Crowley, Texas (Crowley HS)
Oxford, Miss. (Oxford HS)
Grove, Okla. (Grove HS)
Brownsville, Tenn. (Haywood HS)
Big Sandy, Texas (Big Sandy HS)
Houston, Texas (Klein Forest HS)
Naples, Fla. (Naples HS)
Frisco, Texas (Hebron HS)
Clarendon, Ark. (Clarendon HS)
Houston, Texas (North Shore HS/TCU)
McKinney, Texas (McKinney HS)
Cordele, Ga. (Crisp County HS)
Arlington, Texas (Lamar HS)
Cincinnati, Ohio (Princeton HS/Cincinnati)
Moore, Okla. (Southmoore HS)
Houston, Texas (Dekaney HS/North Texas)
Alpharetta, Ga. (King's Ridge Christian)
Andover, Kan. (Andover HS/Hutchinson CC)
Melbourne, Australia (ProKick Australia)
Little Rock, Ark. (Joe T. Robinson HS)
Springdale, Ark. (Springdale HS)
Bixby, Okla. (Bixby HS)
Pine Bluff, Ark. (Mills HS)
Siloam Springs, Ark. (Siloam Springs HS)
Fayetteville, Ark. (Snoam Springs 113)
Duncanville, Texas (Duncanville HS)
La Jolla, Calif. (La Jolla HS/Northern Colorado)
Little Rock, Ark. (Mills HS)
Miami, Fla. (Miami Palmetto HS/UT Martin)
Frisco, Texas (Frisco Independence HS)
Texarkana, Texas (Pleasant Grove HS/LSU)
Aledo, Texas (Aledo HS)

Springdale, Ark. (Shiloh Christian Academy)

Bay Village, Ohio (Bay HS/Louisville)

Harrison, Ark. (Harrison HS)

# **NUMERICAL ROSTER**

No.	Name	Pos.	Ht.	Wt.	CI.	Ехр	. Hometown (High School/Previous School)
47	Maddox Lassiter	TE	6-3	238	Fr.	HS	Warren, Ark. (Warren HS)
47	Braylon Watson	DB	6-2	201	R-Fr.	RS	Malvern, Ark. (Malvern HS)
48	Eli Stein	LS	6-3	231	So.	1L	Cambridge, Wisc. (Cambridge HS)
49	John Paul Pickens	DB	6-0	183	R-Fr.	RS	Jonesboro, Ark. (Jonesboro HS)
50	Cole Carson	0L	6-5	302	R-So.	SQ	Bogata, Texas (Rivercrest HS)
50	Eric Gregory	DL	6-4	318	R-Sr.	3L	Memphis, Tenn. (IMG Academy)
51	Devon Manuel	0L	6-9	310	R-So.	1L	Sunset, La. (Beau Chene HS)
52	Max Schmidly	LS	6-3	207	Fr.	HS	Charlotte, N.C. (Myers Park HS)
52	Donovan Whitten	LB	6-3	242	Fr.	HS	Arkadelphia, Ark. (Arkadelphia HS)
53	Ty'Kieast Crawford	0L	6-5	326	Sr.	2L	Carthage, Texas (Carthage HS/Charlotte)
54	Joey Su'a	0L	6-4	346	Fr.	HS	Bentonville, Ark. (Bentonville HS)
55	JJ Hollingsworth	DL	6-3	273	R-Fr.	RS	Greenland, Ark. (Greenland HS)
55	Beaux Limmer	0L	6-5	307	R-Sr.	3L	Tyler, Texas (Tyler Lee HS)
56	Amaury Wiggins	0L	6-3	310	R-So.	TR	Pensacola, Fla. (Pine Forrest HS/Coffeyville CC)
56	Zach Williams	DL	6-4	250	*Sr.	4L	Little Rock, Ark. (Joe T. Robinson HS)
57	Mason Schueck	LB	6-2	225	R-Fr.	RS	Little Rock, Ark. (Pulaski Academy)
58	Jashaud Stewart	DL	6-2	257	Sr.	3L	Jonesboro, Ark. (Jonesboro HS)
59	Eli Henderson	0L	6-4	290	R-Fr.	RS	Duncan, S.C. (Byrnes HS)
60	Luke Johnston	0L	6-5	231	Fr.	HS	Addison, Texas (Trinity Christian Academy)
62	Brady Latham	0L	6-5	312	R-Sr.	3L	Jenks, Okla. (Jenks HS)
63	Terry Wells	0L	6-5	310	R-So.	SQ	Parkin, Ark. (Wynne HS)
65	Aaron Smith	0L	6-6	289	Fr.	HS	Conway, Ark. (Conway HS)
66	Kai Hamilton	0L	6-4	299	R-Fr.	RS	Hope, Ark. (Hope HS)
67	Josh Street	0L	6-6	311	R-So.	1L	Bentonville, Ark. (Bentonville HS)
70	Paris Patterson	0L	6-6	350	Fr.	HS	East St. Louis, III. (East St. Louis HS)
71	Brock Burns	0L	6-4	272	R-Fr.	RS	Ozark, Ark. (Ozark HS)
72	Andrew Chamblee	0L	6-6	304	R-Fr.	RS	Maumelle, Ark. (Maumelle HS)
73	Brooks Edmonson	0L	6-4	315	R-Fr.	RS	Bryant, Ark. (Bryant HS)
74	Luke Brown	0L	6-6	313	Fr.	HS	Paris, Tenn. (Paris HS)
75	Patrick Kutas	0L	6-5	313	So.	1L	Memphis, Tenn. (Christian Brothers HS)
76	E'Marion Harris	0L	6-7	292	R-Fr.	RS	Little Rock, Ark. (Joe T. Robinson HS)
78	Joshua Braun	0L	6-6	348	R-Jr.	TR	Live Oak, Fla. (Suwanee HS/Florida)
79	Tommy Varhall	0L	6-8	345	R-So.	TR	Overland Park, Kan. (IMG Academy/Maryland)
80	Shamar Easter	TE	6-5	223	Fr.	HS	Ashdown, Ark. (Ashdown HS)
82	Kaylon Morris	WR	6-2	187	Fr.	HS	Fayetteville, Ark. (Fayetteville HS)
83	Dazmin James	WR	6-2	186	Fr.	HS	Clayton, N.C. (Clayton HS)
84	Marlon Crockett	WR	6-4	211	R-So.	TR	Searcy, Ark. (Cabot HS/Memphis)
85	Jace Petty	WR	5-8	170	R-Fr.	HS	Frisco, Texas (Frisco Independence HS)
86	Kalil Girault	WR	6-0	187	R-So.	SQ	Haslet, Texas (Eaton HS)
87	Kamron Bibby	WR	6-2	183	R-Fr.	RS	El Dorado, Ark. (El Dorado HS)
88	Davion Dozier	WR	6-4	205	Fr.	HS	Moody, Ala. (Moody HS)
89	Nathan Bax	TE	6-4	250	*R-Sr.	3L	Jefferson City, Mo. (Helias Catholic HS/III. St.)
90	Vito Calvaruso	K	6-3	200	Sr.	2L	Jefferson City, Mo. (Helias Catholic HS/Wisconsin)
90	Marcus Miller	DL	6-5	296	R-Sr.	3L	Warren, Ark. (Warren HS)
93	Keivie Rose	DL	6-3	303	R-Sr.	TR	Henderson, Texas (Henderson HS/La. Tech)
94	Jon Hill	DL	6-5	248	R-So.	SQ	Dumas, Ark. (Dumas HS)
95	lan Geffrard	DL	6-5	394	Fr.	HS	Mableton, Ga. (Whitefield Academy)
97	Quincy Rhodes Jr.	DL	6-6	289	Fr.	HS	North Little Rock, Ark. (N. Little Rock HS)
00	Walah Januar	D.I		27/	F	110	Managaria Tanan (Managaria III)

Roster by Class: Senior - 28 | Junior - 15 | Sophomore - 24 | Freshman - 55

## **FOOTBALL STAFF**

Coaching Staff
Sam Pittman   Head Coach4th Season
Jimmy Smith   Associate HC/Running Backs4th Season
Scott Fountain   Asst. HC/Special Teams Coord4th Season
Dan Enos   Offensive Coordinator/QBs1st Season
Travis Williams   Defensive Coordinator1st Season
Marcus Woodson   Co-Defensive Coordinator 1st Season
Deke Adams   Defensive Line2nd Season
Kenny Guiton   Wide Receivers3rd Season
Cody Kennedy   Offensive Line3rd Season
Morgan Turner   Tight Ends1st Season
Deron Wilson   Secondary1st Season
Graduate Assistants
Branson Davis   Defense1st Season
Trey Fitch   Operations1st Season
HT Fountain   Special Teams1st Season
Tyrone Hopper   Defense1st Season
Will Kennedy   Offense2nd Season

Kaleb James

Quality Control/Analyst	
Sean Fogarty   Offense	2nd Season
Kelvin Green   Defense	2nd Season
Dan Sabock   Special Teams	
Derek Kief   Offense	1st Season
Nick Mathews   Defense	2nd Season
Jake Trump   Defense	4th Season
De'Vion Warren   Offense	2nd Season
Support Staff	
Support Stair	
Patrick Doherty   Football Chief of Staff	4th Season
Patrick Doherty   Football Chief of Staff	4th Season
Patrick Doherty   Football Chief of Staff Amanda Gilpin   Football Operations	4th Season
Patrick Doherty   Football Chief of Staff Amanda Gilpin   Football Operations Ben Sowders   Strength & Conditioning Dave Polanski   Athletic Training Dalton Withrow   Equipment	4th Season6th Season3rd Season
Patrick Doherty   Football Chief of Staff Amanda Gilpin   Football Operations Ben Sowders   Strength & Conditioning Dave Polanski   Athletic Training Dalton Withrow   Equipment Brian Overton   Player Personnel	4th Season6th Season3rd Season2nd Season
Patrick Doherty   Football Chief of Staff Amanda Gilpin   Football Operations Ben Sowders   Strength & Conditioning Dave Polanski   Athletic Training Dalton Withrow   Equipment	4th Season6th Season3rd Season2nd Season2nd Season3rd Season

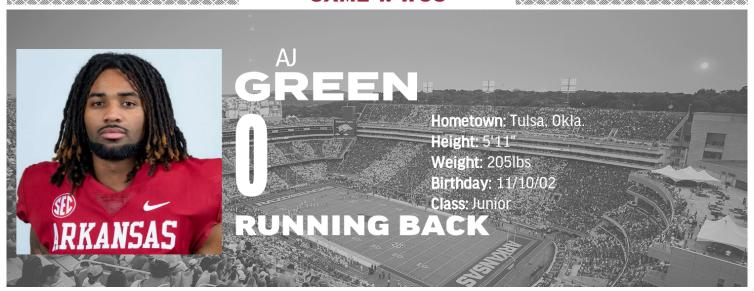
Mansfield, Texas (Mansfield HS)

## ALPHABETICAL ROSTER

No.	Name	Pos.
39	Aidan McCowan	
2	Dwight McGlothern	
18	TJ Metcalf	
90	Marcus Miller	
6	John Morgan III	
82	Kaylon Morris	
30	Ashton Ngo	
70	Paris Patterson	
27	Chris Paul Jr.	LB
85	Jace Petty	WR
32	Landon Phipps	
49	John Paul Pickens	
38	Anton Pierce	
35	Mani Powell	LB
18	Chris Rhodes	WR
97	Quincy Rhodes Jr.	DL
93	Keivie Rose	
5	Raheim Sanders	RB
20	Alex Sanford	LB
16	Isaiah Sategna	WR
57	Mason Schueck	LB
52	Max Schmidly	LS
34	Jabrae Shaw	DB
44	Francis Sherman	TE
15	Jaheim Singletary	
3	Malachi Singleton	QB
65	Aaron Smith	0L
31	Courtney Snelling	DB
22	Brad Spence	LB
48	Eli Stein	LS
14	Bryce Stephens	WR
58	Jashaud Stewart	DL
25	Kee'yon Stewart	DB
67	Josh Street	0L
54	Joey Su'a	
34	Hunter Talley	TE
4	Isaac TeSlaa	
28	Jaheim Thomas	LB
41	Kyle Thompson	
79	Tommy Varhall	
13	Alfahiym Walcott	
8	Ty Washington	
47	Braylon Watson	
63	Terry Wells	
52	Donovan Whitten	
56	Amaury Wiggins	
56	Zach Williams	
13	Jaedon Wilson	
19	Dallas Young	DB

## **PRONUNCIATIONS**

Isaiah Agustave	
Jezreel Bachert	
Taurean Carter	
Andrew Chamblee	
Malik Chavis	
Ty'Kieast Crawford	ty-KEAST
Nico Davillier	dava-YAY
E'Marion Harris	eh-mary-0N
lan Geffrard	jeff-rard
Kalil Girault	juh-rault
Dylan Hasz	haz
Luke <b>Hasz</b>	haz
Trajan Jeffcoat	tray-J0N
Lorando Johnson	luh-ran-doh
Patrick Kutas	koo-tas
Sam <b>Mbake</b>	
Ashton Ngo	no
Mani Powell	
Keivie Rose	
Isaiah Sategna	
Jashaud Stewart	
Isaac <b>TeSlaa</b>	
Alfahiym Walcott	
,,	



2022 (SOPHOMORE): Played in all 13 games, rushing for a career-best 414 yards on 87 carries with three touchdowns while adding six catches for 75 yards and eight kick returns for 127 yards ... Ran for 18 yards and one kick return for 16 yards in season-opening win over Cincinnati (Sept. 3) ... Carried nine times for 43 yards and his first touchdown of the season in win over South Carolina (Sept. 10) ... Returned a kick 34 yards, his longest of the season, in victory vs. Missouri State (Sept. 17) ... Gained 36 yards on nine carries against Texas A&M (Sept. 24) ... Scored his second TD of the year as part of an 18-yard, five carry game vs. Alabama (Oct. 1) ... Ran for 14 yards on six carries at Mississippi State (Oct. 8) ... Produced 51 rushing yards on 11 carries and 45 yards on a pair of receptions in win at BYU (Oct. 15) ... Carried the ball 10 times for 25 yards in victory at Auburn (Oct. 29) ... Gained 56 yards on six carries and 41 yards on three kick returns vs. Liberty (Nov. 5) ... Ran for 31 yards on seven carries vs. LSU (Nov. 12) ... Had 16 yards on five carries in win over Ole Miss (Nov. 19) ... Notched his first career 100-yard game in AutoZone Liberty Bowl win over Kansas (Dec. 28), running for 101 yards and a touchdown – a 20-yard run - on 13 carries to go with four catches for 30 yards.

2021 (FRESHMAN): Appeared in 12 games ... Totaled 227 yards and one touchdown on 47 rushing attempts, averaging 4.8 yards per carry ... Hauled in seven passes for 84 yards and a touchdown, averaging 12.0 yards per catch ... Recorded at least one reception in five games ... Accumulated 458 all-purpose yards during his freshman campaign ... Made his collegiate debut against Texas (Sept. 11), rushing for a career-high 67 yards and a touchdown on seven attempts ... Logged 37 yards on seven carries and caught two passes for 18 yards against Georgia Southern (Sept. 18) .... Had a career-long 48-yard reception, which resulted in his first collegiate receiving touchdown, against Texas A&M (Sept. 25) ... Averaged 4.7 yards per carry on six attempts at Georgia (Oct. 2) ... Rushed three times for 16 yards against Ole Miss (Oct. 9) ... Totaled 12 yards on four rushing attempts against Auburn (Oct. 16) ... Recorded a career-high nine rushing attempts for 36 yards, including a 29-yard scamper, against UAPB (Oct. 23) ... Tied career high in receptions with two at Alabama (Nov. 20) ... Totaled 26 yards on the ground, including a 17-yard run, on four attempts against Penn State (Jan. 1) in the Outback Bowl.

HIGH SCHOOL: Rated a four-star prospect by 247Sports and ESPN and a three-star prospect by Rivals ... Rated the No. 2 player in Oklahoma by 247Sports and No. 3 player in the state by ESPN ... Listed as an athlete by recruiting services ... Slotted in ESPN's Top 300 at No. 188 ... Played running back and cornerback for head coach Kirk Fridrich at Oklahoma power Union High School ... Named 6Al-2's co-MVP ... MaxPreps Preseason Oklahoma all-state ... His senior year rushed for 1,325 yards (7.8 ypc) and 19 touchdowns, leading Union to a state semifinal appearance ... During his senior season, ran for 808 yards and averaged 12.1 yards per carry over a five-game winning streak ... Scored five first half touchdowns (3 rushing, 2 receiving) in a win over Enid High School ... As a junior, rushed for 939 yards and nine touchdowns despite battling injuries ... Also competed in track and field, recording a wind-aided 10.38 time in the 100m dash at the Class 6A state meet as a freshman ... CHOSE ARKANSAS OVER: Oklahoma, Oklahoma State, LSU, Baylor, South Carolina, Texas Tech and others.

PERSONAL: Born Oct. 23, 2002.

## REGULAR SEASON RUSHING/RECEIVING STATISTICS

					RU	SHING	RECEIVING						
DATE	TEAM	GP	GS	NO.	YDS.	AVG.	LG	TD	NO.	YDS.	AVG.	LG	TD
2021	Arkansas	12	0	47	227	4.8	30	1	7	84	12.0	48	1
2022	Arkansas	13	0	87	414	4.8	35	3	6	75	12.5	30	0
TOTALS 25 0 134				134	641	4.8	35	4	13	159	12.2	48	1

## **REGULAR SEASON RETURN STATISTICS**

			PUNT RETURNS									
DATE	TEAM	RET.	YDS.	AVG.	LG	TD	NO.	FC	YDS.	AVG.	LG	TD
2021	Arkansas	0	147	0.0	31	0	0	0	0	0.0	0	0
2022	Arkansas	0	127	0.0	34	0	0	0	0	0.0	0	0
TOTALS	}	0	274	0.0	34	0	0	0	0	0.0	0	0

## SINGLE-GAME HIGHS: RUSHING/RECEIVING

Rush Attempts 13 vs. Kansas, Dec 28, 2022

11 at BYU, Oct 15, 2022 10 at Auburn, Oct 29, 2022 9 at Texas A&M, Sep 24, 2022 9 vs. South Carolina, Sep 10, 2022

...1 more at 9.

Rushing Yards 99 vs. Kansas, Dec 28, 2022

67 vs. Texas, Sep 11, 2021 56 vs. Liberty, Nov 05, 2022 51 at BYU, Oct 15, 2022

43 vs. South Carolina, Sep 10, 2022

Rushing Average 9.6 vs. Texas, Sep 11, 2021

7.6 vs. Kansas, Dec 28, 2022 5.3 vs. Ga. Southern, Sep 18, 2021 4.8 vs. South Carolina, Sep 10, 2022

4.6 at BYU, Oct 15, 2022

Rushing TDs 1 vs. Kansas, Dec 28, 2022

1 vs. Alabama, Oct 01, 2022 1 vs. South Carolina, Sep 10, 2022

...1 more at 1.

Receptions 4 vs. Kansas, Dec 28, 2022

2 at BYU, Oct 15, 2022 2 at Alabama, Nov 20, 2021 2 vs. Ga. Southern, Sep 18, 2021 1 at Georgia, Oct 02, 2021

...2 more at 1.

Receiving Yards 48 vs. Texas A&M, Sep 25, 2021

45 at BYU, Oct 15, 2022 30 vs. Kansas, Dec 28, 2022

20 vs. Ga. Southern, Sep 18, 2021 10 at Alabama, Nov 20, 2021

Receiving Average
Receiving TDs
All-Purpose Yards

7.5 vs. Kansas, Dec 28, 2022 1 vs. Texas A&M, Sep 25, 2021 167 vs. Kansas, Dec 28, 2022 97 vs. Liberty, Nov 05, 2022

97 vs. Liberty, Nov 05, 2022 96 at BYU, Oct 15, 2022 76 at Ole Miss, Oct 09, 2021 76 vs. Texas, Sep 11, 2021 60 at Ole Miss, Oct 09, 2021

Kickoff Return Yards

44 at LSU, Nov 13, 2021 41 vs. Liberty, Nov 05, 2022 38 vs. Kansas, Dec 28, 2022 34 vs. Missouri St., Sep 17, 2022

2022 GAME-BY-GAME REGULAR SEASON STATISTICS (ARKANSAS)

_\		RUSHING												
DATE	OPPONENT	P/S	NO.	YDS.	AVG.	LG	TD	NO.	YDS.	AVG.	LG	TD	W/L	SCORE
12/28	Kansas	Р	13	99	7.6	35	1	4	30	7.5	12	0	W	55-53+
09/03	Cincinnati	Р	3	18	6.0	6	0	0	0	0.0	0	0	W	31-24
09/10	South Carolina	Р	9	43	4.8	14	1	0	0	0.0	0	0	W	44-30
09/17	Missouri St.	Р	2	2	1.0	1	0	0	0	0.0	0	0	W	38-27
09/24	at Texas A&M	Р	9	36	4.0	9	0	0	0	0.0	0	0	L	21-23
10/01	Alabama	Р	5	18	3.6	13	1	0	0	0.0	0	0	L	26-49
10/08	at Mississippi St.	Р	6	14	2.3	5	0	0	0	0.0	0	0	L	17-40
10/15	at BYU	Р	11	51	4.6	14	0	2	45	22.5	30	0	W	52-35
10/29	at Auburn	Р	10	25	2.5	8	0	0	0	0.0	0	0	W	41-27
11/05	Liberty	Р	6	56	9.3	19	0	0	0	0.0	0	0	L	19-21
11/12	LSU	Р	7	31	4.4	10	0	0	0	0.0	0	0	L	10-13
11/19	Ole Miss	Р	5	16	3.2	11	0	0	0	0.0	0	0	W	42-27
11/25	at Missouri	Р	1	3	3.0	3	0	0	0	0.0	0	0	L	27-29
2022 TOT	TALS	13-0	87	412	4.7	35	3	6	75	12.5	30	0	7-6	

+ - Overtime

# 2022 GAME-BY-GAME REGULAR SEASON STATISTICS (ARKANSAS)

				KICKOF	F RETURNS					PUNT RETU	JRNS				
DATE	OPPONENT	P/S	RET	YDS	AVG	LG	TD	NO	FC	YDS	AVG	LG	TD	W/L	SCORE
12/28	Kansas	Р	0	38	0.0	22	0	0	0	0	0.0	0	0	W	55-53+
09/03	Cincinnati	Р	0	16	0.0	16	0	0	0	0	0.0	0	0	W	31-24
09/10	South Carolina	Р	0	0	0.0	0	0	0	0	0	0.0	0	0	W	44-30
09/17	Missouri St.	Р	0	34	0.0	34	0	0	0	0	0.0	0	0	W	38-27
09/24	at Texas A&M	Р	0	0	0.0	0	0	0	0	0	0.0	0	0	L	21-23
10/01	Alabama	Р	0	0	0.0	0	0	0	0	0	0.0	0	0	L	26-49
10/08	at Mississippi St.	Р	0	-2	0.0	1	0	0	0	0	0.0	0	0	L	17-40
10/15	at BYU	Р	0	0	0.0	0	0	0	0	0	0.0	0	0	W	52-35
10/29	at Auburn	Р	0	0	0.0	0	0	0	0	0	0.0	0	0	W	41-27
11/05	Liberty	Р	0	41	0.0	19	0	0	0	0	0.0	0	0	L	19-21
11/12	LSU	Р	0	0	0.0	0	0	0	0	0	0.0	0	0	L	10-13
11/19	Ole Miss	Р	0	0	0.0	0	0	0	0	0	0.0	0	0	W	42-27
11/25	at Missouri	Р	0	0	0.0	0	0	0	0	0	0.0	0	0	L	27-29
2022 TO	TALS	13-0	0	127	0.0	34	0	0	0	0	0.0	0	0	7-6	

<sup>+ -</sup> Overtime



2023 Davey Ö'Brien Award Watch List
2023 Maxwell Award Watch List
2023 Preseason First-Team All-SEC (Athlon)
2023 Preseason Second-Team All-SEC (Media, Phil Steele)
2022 AutoZone Liberty Bowl MVP
2022 Outback Bowl MVP
Davey O'Brien Award Great 8 (Sept. 27 & Oct. 11, 2021)
2020 Fall SEC Academic Honor Roll

2022 (REDSHIRT JUNIOR): Posted another career year despite missing a pair of games due to injury as he continues his ascent up numerous all-time lists at Arkansas, starting 11 of the team's 13 games to enter the season with 26 career starts ... Passed for 2,648 yards and 24 touchdowns with five interceptions, completing 204-of-300 passes to go with 640 yards rushing and nine touchdowns on 158 carries ... Completed 68.0% of his passes, surpassing his 2021 percentage (67.3%) for second all-time at Arkansas ... Passed for at least one touchdown in each of his 11 starts, including multiple TDs in eight games with a career-high five at BYU (Oct. 16) ... Ran for a touchdown in each of the first games of the season and added a pair of two TD games on the ground against Auburn (Oct. 29) and Kansas (Dec. 28) ... Sits inside Arkansas' all-time Top 10 in completions (436 - 7th), yards (5,816 - 7th), touchdown passes (48 - 6th), 300-yard passing games (5 – 3rd), total plays (1,028 – 6th), total yards (7,245 – 5th) and touchdown responsibility (67 – 4th) ... Led team to season-opening win over Cincinnati (Sept. 3) going 18-for-26 for 223 yards and three scores to go with 62 yards rushing and another score ... Went an efficient 18-for-21 for 162 yards and a score through the air in victory vs. South Carolina (Sept. 10) with an additional score on the ground with 67 yards rushing ... Passed for a career-high 385 yards on 19-of-31 passing in win over Missouri State (Sept. 17) with a touchdown pass and one rushing TD with 40 yards on nine carries ... Topped 100 yards rushing for the first time with 105 on 18 carries vs. Texas A&M (Sept. 24), passing for two touchdowns and 171 yards on 12-of-19 ... Tossed one TD on 13-of-24 for 155 yards vs. Alabama (Oct. 1) ... Set career-bests with five touchdown passes, 29 completions and 40 attempts with his fifth career 300-yard game going for 367 yards ... Five TD passes equaled third-most in a single game in school history and most since Brandon Allen's school record seven in 2015 ... Ran for a pair of scores and passed for a third in victory at Auburn going 16-for-24 with 234 yards passing and 45 yards rushing on 10 carries ... Played hurt vs. Liberty (Nov. 5) going 23-for-37 for 234 yards with one touchdown and a career-high two interceptions ... Threw three touchdown passes in win over Ole Miss (Nov. 19) and ran for 47 yards, passed for 168 yards on 17-of-22 ... Recorded his third straight game with 2+ touchdown passes with two at Missouri (Nov. 25), going 20-for-27 for 212 yards with 38 yards rushing and a touchdown ... Named AutoZone Liberty Bowl MVP after accounting for four total touchdowns (two rushing, two passing) and 417 total yards, including a career-high 130 yards rushing ... Passed for 287 yards on 19-of-29 on his way to earning his second straight bowl game MVP and leading Arkansas to their second consecutive bowl victory.

2021 (REDSHIRT SOPHOMORE): Started all 13 games at quarterback, completing 198-of-294 (67.3%) passes for 2,676 yards and 21 touchdowns ... Rushed for a team-leading 664 yards on 146 carries (4.5 ypc) with six scores on the ground ... His 2,676 passing yards rank ninth most in a single season in program history ... Wrote his name in the Arkansas record book in numerous places: season completions (198 - 8th), game completion percentage minimum 20 passes (.826 - 3rd), season completion percentage (.673 - 2nd), season passing yards (2,676 -7th), game touchdown passes (4 - T8th), season TD passes (21 - 7th) ... Finished the year third in the SEC in average yards per completion (13.5) and in yards per pass attempt (9.1), ranking fourth in the league and 10th among all FBS quarterbacks in passing efficiency (164.7) ... Also ranked fourth in the league in completion percentage (67.3%), the second-best mark in a single season in Arkansas history ... Owns the highest single-season completion percentage in school history when attempting at least 250 passes ... Finished sixth in the SEC in total offense, generating 256.9 total yards of offense per game ... Finished the season as one of five FBS quarterbacks to total 20 or more touchdown passes with four or fewer interceptions ... One of eight FBS quarterbacks with 2,500+ passing yards, 20+ passing touchdowns, 500+ rushing yards and 5+ rushing scores on the season ... Totaled three games with 300+ passing yards and at least three touchdown passes, becoming the first Arkansas signal-caller to do so since Brandon Allen in 2015 ... His three 300+ yard passing games were the most for an Árkansas QB since Austin Allen produced four in 2016 ... First Razorback quarterback to have multiple games with at least two rushing touchdowns in the same season since 1997 ... Threw only four interceptions on the year and completed 171 consecutive passes without an interception, the second-longest streak in program history ... Totaled 89 yards on the ground with two rushing touchdowns in the season opener against Rice (Sept. 4), also threw for 128 yards and a touchdown on 12-of-21 (57.1%) passing ... First Arkansas player to run for at least two touchdowns and throw for a touchdown in a game since Rawleigh Williams did so against Mississippi State in 2014 ... Broke out for a career-high 366 passing yards and three touchdowns on 13 completions against Georgia Southern (Sept. 18), becoming only the fifth FBS quarterback since 2000 to throw for over 365 yards on 13 or fewer completions ... Hooked up with WR Treylon Burks for a 91-yard touchdown against Georgia Southern, the second longest touchdown pass in school history ... Completed 25-of-35 (71.4%) passes for 336 yards and three touchdowns while rushing for 85 yards and three scores in an epic performance at Ole Miss (Oct. 9) accounting for six touchdowns (3 passing, 3 rushing), the second most in program history ... Became one of only six SEC signal-callers since 2000 to have thrown for 3+ touchdowns and rushed for 3+ scores in a game, joining Texas A&M QB Johnny Manziel, Mississippi State QB Dak Prescott, Ole Miss QB Chad Kelly, LSU QB Joe Burrow and Ole Miss QB Matt Corral ... Threw for a career-best four touchdowns against UAPB (Oct. 23), completing a career-high 82.6% of his passes (19-of-23), the third-highest single-game completion percentage in school history (minimum of 20 attempts), for 191 yards and a touchdown against Mississippi State (Nov. 6) ... Connected on 14-of-19 (73.7%) passes for 98 yards against Penn State (Jan. 1) in the Outback Bowl with a career-best 110 yards rushing and a touchdown on 20 carries, becoming the first Arkansas quarterback to rush for over 100 yards in a game since Matt Jones totaled 126 yards on the ground against Ole Miss in 2004 ... Earned Outback Bowl MVP honors for his performance, leading Arkansas to its first bowl game win since the 2016 Liberty Bowl and its first New Year's Day bowl game win since the 2000 Cotton Bowl ... Helped power the Razorbacks to a nine-win season, their most wins in a year since 2011 (10 wins).

2020 (REDSHIRT FRESHMAN): Played in five games, making one start ... Completed 20-of-41 (48.8%) passes for 295 yards and three touchdowns ... Rushed 28 times for 67 yards (2.4 ypc) and scored two touchdowns ... Saw first action of the season in the second half of the season opener against Georgia (Sept. 26), playing nine snaps and completing 1-of-2 passes for three yards and rushing for 16 yards ... Played two snaps at Mississippi State (Oct. 3) rushing twice ... Scored first rushing touchdown of the season on a 12-yard run in the fourth quarter at Florida

(Nov. 14), seeing action in nine snaps ... Made his first start of the year and set multiple career marks, completing 18-of-33 passes for 274 yards with three touchdowns and also ran 13 times for 32 yards and a touchdown at Missouri (Dec. 5) ... Completed his first career touchdown pass in the first quarter, a 2-yard completion to tight end Blake Kern ... Hooked up with wide receiver Treylon Burks for a 68-yard touchdown pass, the longest throw of his career ... Registered the most passing yards by a Razorback freshman quarterback since 2008 ... Became the first Arkansas quarterback since 2010 to throw for at least 270 yards and three touchdowns while also rushing for a score ... First Razorback quarterback to throw for two or more touchdowns and rush for a score in SEC play since 2017 ... Engineered an offense that posted 566 total yards, Arkansas' highest total since 2016 ... Played a career-high 87 snaps ... Played 21 snaps coming off the bench in the season finale against Alabama (Dec. 12), completing 1-of-6 passes for 18 yards and rushing six times for 11 yards ... According to Pro Football Focus, played 128 snaps and received a 57.1 passing grade.

2019 (FRESHMAN): Played in three games, starting one, as a true freshman for the Razorbacks in 2019 ... Appeared in games against Mississippi State (Nov. 2) and Western Kentucky (Nov. 9), before making his first collegiate start at LSU on Nov. 23 ... Made his debut against the Bulldogs and immediately made his presence known, rushing for 21 yards on his first snap ... After a 32-yard pass to Treylon Burks, Jefferson completed his first collegiate drive (four plays, 75 yards) with a five-yard touchdown run ... Saw 40 snaps against WKU, throwing for 60 yards on 6-of-15 passing, while rushing for 32 yards on 16 carries, scoring on a two-yard run ... Started against the top-ranked Tigers, going 7-of-14 for 105 yards passing in Baton Rouge ... First 100-yard passing game by an Arkansas QB since Oct. 19 against Auburn.

HIGH SCHOOL: Four-star prospect by Rivals, 247Sports and ESPN ... Rated as the fourth-ranked dual-threat quarterback in the country by 247Sports ... Slotted as the 12th overall player in the state of Mississippi by Rivals ... Placed in the Rivals Top 250 at No. 248 ... Four-year varsity letterwinner in football and basketball at North Panola High School in Sardis, Mississippi ... Helped the Cougars to the Mississippi state 3A semifinals, finishing the 2018 campaign with a 12-2 overall record ... Racked up 3,180 yards through the air on 166 of 275 passing in 14 games for a .604 completion percentage ... Averaged 227.1 yards per game, 19.2 per reception, with 37 passing touchdowns ... Second on the team in rushing by 40 yards, carrying the ball 115 times for 916 yards and seven touchdowns ... Played in the 2018 Alabama vs. Mississippi All-Star Game on Dec. 17 and set to play for USA Football in the 2019 International Bowl ... Back-to-back years throwing for 3,000+ yards, also doing so in 2017 ... Totaled 3,028 yards on 150 of 236 passing as the starting QB for the Cougars as a junior ... Tossed 36 touchdowns and three interceptions for a .636 completion percentage, averaging 216.3 yards per game ... Had a career year on the ground, rushing for 1,325 yards on 139 carries, scoring eight times with six games over 100 yards rushing ... Dropped the state semifinal game, completing 2017 with a 13-1 mark ... Completed his high school career with 40 wins, 9,582 passing yards, 2,922 rushing yards and 143 total touchdowns, including 119 passing ... CHOSE ARKANSAS OVER: Georgia, Kentucky, Mississippi State, Missouri, Ole Miss, Texas A&M, Vanderbilt, Baylor and others.

PERSONAL: Kenneth Dewayne Jefferson Jr. ... Has two dogs: Apollo and GiGi ... Enjoys shopping, shoes and cars ... Born May 20, 2001 ... Son of Katorie and James Moore ... Has one sibling, Jakaelyn.

			RE	EGULA	R SEA	SON P	ASSIN	G STA	TISTIC	CS					
DATE															
2019	Arkansas	0	0	31	14	45.2	197	6.4	0	1	38	5	45	52.8	
2020	Arkansas	0	0	41	20	48.8	295	7.2	3	0	68	4	31	97.1	
2021	Arkansas	13	13	294	198	67.3	2,676	9.1	21	4	91	27	161	114.3	
2022	Arkansas	11	11	300	204	68.0	2,648	8.8	24	5	73	23	159	115.3	
TOTALS	3	24	24	666	436	65.5	5,816	8.7	48	10	91	59	396	110.8	

			REG	JLAR SEASON RUSHING STA	TISTICS	
DATE	TEAM	NO.	YDS.	AVG.	LG	TD
2019	Arkansas	30	58	1.9	21	2
2020	Arkansas	28	67	2.4	19	2
2021	Arkansas	146	664	4.5	49	6
2022	Arkansas	158	640	4.1	32	9
TOTALS		362	1,429	3.9	49	19

		RI	EGU	LAR	SEAS	SON	PASS	SING	/RU	SHI	VG S	STA	TIST	rics					
								PASS	ING							RU	SHING		
DATE	TEAM	GP	GS	ATT.	CMP.	PCT.	YDS	AVG.	TD	INT.	LG	SK	LST	RATE	NO.	YDS.	AVG.	LG	TD
2019	Arkansas	0	0	31	14	45.2	197	6.4	0	1	38	5	45	52.8	30	58	1.9	21	2
2020	Arkansas	0	0	41	20	48.8	295	7.2	3	0	68	4	31	97.1	28	67	2.4	19	2
2021	Arkansas	13	13	294	198	67.3	2,676	9.1	21	4	91	27	161	114.3	146	664	4.5	49	6
2022	Arkansas	11	11	300	204	68.0	2,648	8.8	24	5	73	23	159	115.3	158	640	4.1	32	9
TOTALS	i	24	24	666	436	65.5	5,816	8.7	48	10	91	59	396	110.8	362	1,429	3.9	49	19

### **SINGLE-GAME HIGHS: QUARTERBACK**

29 at BYU, Oct 15, 2022 20 vs. Penn St., Jan 01, 2022 **Pass Completions** Rush Attempts 25 at Ole Miss, Oct 09, 2021 20 at Ole Miss, Oct 09, 2021 23 vs. Liberty, Nov 05, 2022 19 vs. South Carolina, Sep 10, 2022 22 at Alabama, Nov 20, 2021 18 at Texas A&M, Sep 24, 2022 21 vs. Auburn, Oct 16, 2021 18 vs. Cincinnati, Sep 03, 2022 Yards Passing 385 vs. Missouri St., Sep 17, 2022 ...1 more at 18. 367 at BYU, Oct 15, 2022 Rushing Yards 130 vs. Kansas, Dec 28, 2022 110 vs. Penn St., Jan 01, 2022 366 vs. Ga. Southern, Sep 18, 2021 326 at Alabama, Nov 20, 2021 105 at Texas A&M, Sep 24, 2022 326 at Ole Miss, Oct 09, 2021 89 vs. Rice, Sep 04, 2021 **TD Passes** 5 at BYU, Oct 15, 2022 85 at Ole Miss, Oct 09, 2021 4 vs. Ark.-Pine Bluff, Oct 23, 2021 Rushing Average 9.9 vs. Rice, Sep 04, 2021 3 vs. Ole Miss, Nov 19, 2022 9.3 vs. Kansas, Dec 28, 2022 3 vs. Cincinnati, Sep 03, 2022 7.3 vs. Texas, Sep 11, 2021 3 at Alabama. Nov 20, 2021 6.3 vs. Texas A&M, Sep 25, 2021 ...3 more at 3. 5.9 vs. Ole Miss, Nov 19, 2022 Completion Percentage 85.7 vs. South Carolina, Sep 10, 2022 Rushing TDs 3 at Ole Miss, Oct 09, 2021 2 vs. Kansas, Dec 28, 2022 82.6 vs. Mississippi St., Nov 06, 2021 78.9 vs. Missouri, Nov 26, 2021 2 at Auburn, Oct 29, 2022 77.3 vs. Ole Miss, Nov 19, 2022 2 vs. Rice, Sep 04, 2021 73.7 vs. Penn St., Jan 01, 2022 1 at Texas A&M, Sep 24, 2022 ...1 more at 73.7. ...8 more at 1.

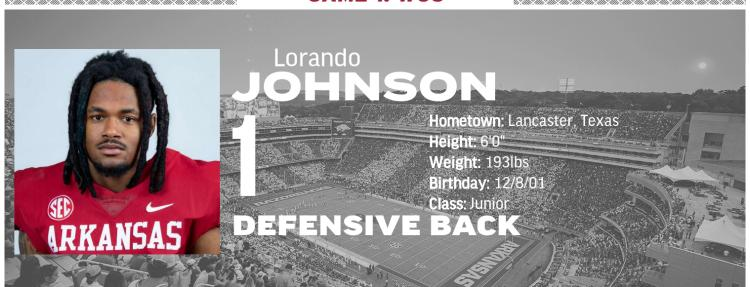
300-YARD PASSING GAMES (5): REGULAR SEASON

DATE	TEAM	NO.	YDS.	AVG.	LG	TD
09/18/21	GA. SOUTHERN	13	366	28.2	91	3
10/09/21	at Ole Miss	25	326	13.0	46	3
11/20/21	at Alabama	22	326	14.8	66	3
09/17/22	MISSOURI ST.	19	385	20.3	73	2
10/15/22	at BYU	29	367	12.7	39	5

### 2022 GAME-BY-GAME REGULAR SEASON STATISTICS (ARKANSAS)

							P/	ASSING							RUSHIN	IG			
DATE	OPPONENT	P/S	ATT	CMP	YDS	PCT	Y/A	Y/C	TD	INT	LG	SK/YD	RATE	ATT	YDS	LG	TD	W/L	SCORE
12/28	Kansas	S	29	19	287	65.5	9.9	15.1	2	1	59	0/0	106.5	14	130	32	2	W	55-53+
09/03	Cincinnati	S	26	18	223	69.2	8.6	12.4	3	0	32	2/19	134.0	18	62	16	1	W	31-24
09/10	South Carolina	S	21	18	162	85.7	7.7	9.0	1	0	23	2/12	114.7	19	67	11	1	W	44-30
09/17	Missouri St.	S	31	19	385	61.3	12.4	20.3	2	1	73	0/0	113.0	9	40	14	1	W	38-27
09/24	at Texas A&M	S	19	12	171	63.2	9.0	14.3	2	0	56	1/7	127.3	18	105	26	1	L	21-23
10/01	Alabama	S	24	13	155	54.2	6.5	11.9	1	0	36	3/24	88.0	17	38	13	0	L	26-49
10/08	at Mississippi St.							DID N	IOT PL	AY (NO	N-INJU	RY)						L	17-40
10/15	at BYU	S	40	29	367	72.5	9.2	12.7	5	0	39	0/0	140.3	10	32	14	0	W	52-35
10/29	at Auburn	S	24	16	234	66.7	9.8	14.6	1	0	56	3/18	112.2	10	45	25	2	W	41-27
11/05	Liberty	S	37	23	284	62.2	7.7	12.3	2	2	36	4/32	81.4	16	36	15	0	L	19-21
11/12	LSU							DID N	IOT PL	AY (NO	N-INJU	RY)						L	10-13
11/19	Ole Miss	S	22	17	168	77.3	7.6	9.9	3	0	23	1/11	137.9	8	47	23	0	W	42-27
11/25	at Missouri	S	27	20	212	74.1	7.9	10.6	2	1	37	7/36	105.8	19	38	13	1	L	27-29
2022 TC	TALS	11-11	300	204	2.648	68.0	8.8	13.0	24	5	73	23/159	115.3	158	640	32	9	7-6	

+ - Overtime



#### At Baylor

2022 (REDSHIRT SOPHOMORE): Played and started in 12 games, only missing the Armed Forces Bowl vs. Air Force ... Totaled 16 tackles, including 1.5 tackles for a loss with one forced fumble and five pass breakups ... Had two tackles at No. 21 BYU (9/10) ... Forced a fumble at lowa State (9/24) ... Had two tackles, including half a tackle for loss, and two pass breakups vs. No. 7 Oklahoma State (10/1) ... Had a pass breakup and a tackle at West Virginia (10/13) ... Broke up a pass vs. Kansas (10/22) ... Had three tackles in a win at Oklahoma (11/5) ... Had four tackles and a pass breakup at No. 23 Texas (11/25) ... Transferred to Arkansas following the season and went through spring practice with the Razorbacks.

**2021 (REDSHIRT FRESHMAN):** Played in eight games with one start in the Sugar Bowl against Ole Miss ... Missed six games due to injury after appearing in the first two games and returned for the TCU game (11/6) making four tackles with 0.5 sacks ... Recorded his first career tackle at TCU (11/6) ... Collected a solo tackle at Kansas State (11/20) ... Was credited with the half sack of his career against Texas Tech ... Notched a solo tackle against Ole Miss in the Sugar Bowl (1/1).

2020 (FRESHMAN): Redshirted during his first season at Baylor.

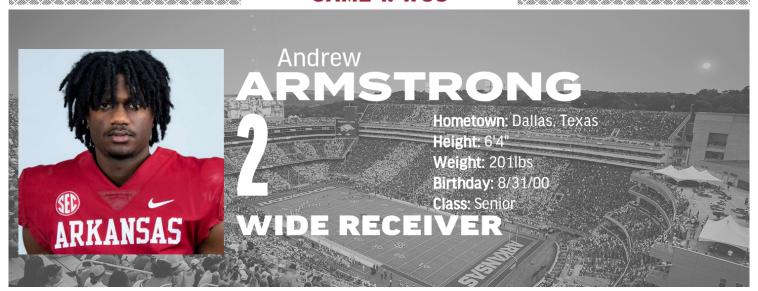
HIGH SCHOOL: Prepped at Lancaster High School for coach Chris Gilbert ... Led team to a 11-3 record in 2019 ... Top-ranked cornerback in the DFW area ... 2019 SportsDayHS First Team All-Area selection in 2019 after finishing his senior season with two interceptions and seven pass breakups ... Four-star prospect according to ESPN ... No. 252 nationally ... No. 41 in Texas ... No. 21 corner in the country ... 247 Sports rates as a four-star prospect ... No. 55 in Texas ... No. 28 corner nationally ... Rivals calls him a three-star recruit ... No. 52 in Texas ... Received a three-star ranking from Dave Campbell's Texas Football ... No. 58 in Texas ... Selected to DCTF 2019 Whataburger Super Team ... Dallas Morning-News ranked as No. 10 player overall in Metroplex ... Top ranked defensive back in Dallas-Forth Worth area ... Was named to the 2019 Preseason Texas All-State football team ... Named to the 2017 MaxPreps Sophomore All-America Second Team Defense ... Also competed in track & field ... Picked Baylor over 24 different schools, including Alabama, LSU, Texas A&M, TCU and Texas Tech.

PERSONAL: Son of Stacy Johnson ... Has one sister, Raina Delee ... Nickname is Snaxx.

			RE	EG	UL	AF	R SE	EAS	01	I DE	FEI	۱SI	VE	ST	ĄΤI	ST	ICS	S									
							TA	CKLES	;			I	NTERO	EPTI	ONS			O. Fl	JMB				ST			MIS	С
DATE	TEAM	GP	GS	TK	S	Α	TFL	YDS	SK	YDS	QBH	NO	YDS	LG	TD	PD	FF	FR	TD	YDS	TK	S	Α	FF	FR	S	Α
2021	Baylor	7	0	4	3	1	0	0	0.5	3.0	0	0	0	0	0	0	0	0	0	0	0	0	0	0	0	0	0
2022	Baylor	12	12	16	12	4	1	1	0.0	0.0	0	0	0	0	0	5	1	0	0	0	0	0	0	0	0	0	0
TOTALS		19	12	20	15	5	1	2	0.5	3.0	0	0	0	0	0	5	1	0	0	0	0	0	0	0	0	0	0

2022 GAME-BY-GAME REGULAR SEASON STATISTICS (BAYLOR)

						T.	ACKLE	ES .			ll.	NTERC	EPTI	ONS			0. F	UMB				ST			MIS	C		
DATE	OPPONENT	P/S	TK	S	Α	SK	YDS	TFL	YDS	QBH	NO	YDS	LG	TD	PD	FF	FR	TD	YDS	TK	S	Α	FF	FR	S	Α	W/L	SCORE
12/22	at Air Force										DID	NOT F	LAY	(NON	I-INJ	URY)											L	15-30
09/03	UAlbany	S	0	0	0	0.0	0.0	0	0	0	0	0	0	0	0	0	0	0	0	0	0	0	0	0	0	0	W	69-10
09/10	at BYU	S	2	2	0	0.0	0.0	0	0	0	0	0	0	0	0	0	0	0	0	0	0	0	0	0	0	0	L	20-26
09/17	Texas St.	S	1	1	0	0.0	0.0	0	0	0	0	0	0	0	0	0	0	0	0	0	0	0	0	0	0	0	W	42-7
09/24	at Iowa St.	S	2	2	0	0.0	0.0	1	1	0	0	0	0	0	0	1	0	0	0	0	0	0	0	0	0	0	W	31-24
10/01	Oklahoma St.	S	2	1	1	0.0	0.0	0	0	0	0	0	0	0	2	0	0	0	0	0	0	0	0	0	0	0	L	25-36
10/13	at West Virginia	S	1	1	0	0.0	0.0	0	0	0	0	0	0	0	1	0	0	0	0	0	0	0	0	0	0	0	L	40-43
10/22	Kansas	S	0	0	0	0.0	0.0	0	0	0	0	0	0	0	1	0	0	0	0	0	0	0	0	0	0	0	W	35-23
10/29	at Texas Tech	S	0	0	0	0.0	0.0	0	0	0	0	0	0	0	0	0	0	0	0	0	0	0	0	0	0	0	W	45-17
11/05	at Oklahoma	S	3	2	1	0.0	0.0	0	0	0	0	0	0	0	0	0	0	0	0	0	0	0	0	0	0	0	W	38-35
11/12	Kansas St.	S	1	1	0	0.0	0.0	0	0	0	0	0	0	0	0	0	0	0	0	0	0	0	0	0	0	0	L	3-31
11/19	TCU	S	0	0	0	0.0	0.0	0	0	0	0	0	0	0	0	0	0	0	0	0	0	0	0	0	0	0	L	28-29
11/25	at Texas	S	4	2	2	0.0	0.0	0	0	0	0	0	0	0	1	0	0	0	0	0	0	0	0	0	0	0	L	27-38
2022 TO	TALS	12-12	16	12	4	0.0	0.0	1	1	0	0	0	0	0	5	1	0	0	0	0	0	0	0	0	0	0	6-7	



#### At Texas A&M-Commerce

2022 (REDSHIRT JUNIOR): Played in 11 games and caught a team-leading 62 passes for a team-high 1,020 yards (16.5 ypc) and a team-best 13 touchdowns ... Averaged 92.7 receiving yards per game ... Finished the season as TAMUC's first 1,000-yard receiver since 2014 ... Eclipsed the 100-yard receiving mark in six of the Lions' 11 games ... Caught a touchdown in seven of 11 games, recording multiple touchdown receptions in four games ... Recorded at least three receptions in all 11 games ... Had three catches for 134 yards and a career-best three touchdowns against Lincoln (Calif.) (Sept. 1) ... Logged six receptions for 95 yards and a score at Tennessee Tech (Sept. 10) ... Posted seven catches for 104 yards at Sam Houston (Sept. 17) ... Matched his career best with three touchdowns on four receptions for 119 yards against North American (Sept. 24) ... Hauled in eight passes for a career-high 153 yards and a pair of touchdowns at No. 20/19 Southeastern Louisiana (Oct. 8) ... Turned in his third straight game with multiple receiving touchdowns at McNeese (Oct. 15), catching a career-best nine balls for 113 yards and two scores ... Had 102 receiving yards and a touchdown on six catches against Houston Christian (Oct. 22) ... Six catches for 42 yards against No. 9/8 UIW (Oct. 29) ... Posted four receptions for 83 yards and a touchdown against Northwestern State (Nov. 5) ... Tallied five catches for 38 yards at Nicholls (Nov. 12) ... Caught four passes for 37 yards in the season finale against Tennessee State (Nov. 19) ... Transferred to Arkansas following the season and participated in spring practice.

2021 (REDSHIRT SOPHOMORE): Played in 10 games ... Recorded 15 receptions for 297 yards (19.8 ypc) and three touchdowns ... First career reception came at No. 12 CSU Pueblo (Sept. 2) ... Caught one pass for a 74-yard touchdown against Western New Mexico (Oct. 16) ... Grabbed a season-high four catches for 36 yards at West Texas A&M (Oct. 23) ... Logged his first career multi-score game against UT-Permian Basin (Oct. 30), matching his season high with four catches for a season-best 81 yards and a pair of touchdowns.

2020 (REDSHIRT FRESHMAN): No season due to the COVID-19 pandemic.

2019 (FRESHMAN): Redshirt season ... Did not appear in any games.

HIGH SCHOOL: Two-year letter winner in football at Bishop Dunne High School ... Recorded 30 catches for 450 yards and seven touchdowns in his career... Was named Honorable Mention All-District ... National Honor Society member.

PERSONAL: Son of Kaprisha and Arthur Armstrong ... Has four siblings, Adonis Armstrong, Mark'll Walker, Arthur Armstrong Jr. and Ariel Peterson ... Birthdate: Oct. 31, 2000.

#### REGULAR SEASON RUSHING/RECEIVING STATISTICS RECEIVING RUSHING **TEAM** GP GS NO. AVG. LG TD NO. YDS. AVG. LG TD DATE **YDS** 2021 Tex. A&M-9 3 15 297 19.8 3 0 0 0.0 0 0 Commerce 2022 9 9 62 0 0.0 Tex. A&M-1,020 16.5 96 13 n 0 0 Commerce **TOTALS** 18 77 0 0 0 0 12 1,317 17.1 96 16 0.0

			KEGUI	AR SEF	130N F	KETUK	NOTAL	ISTICS	)			
			KICKOFF	RETURNS					PUNT RETU	RNS		
DATE	TEAM	RET.	YDS.	AVG.	LG	TD	NO.	FC	YDS.	AVG.	LG	TD
2021	Tex. A&M- Commerce	0	0	0.0	0	0	0	0	0	0.0	0	0
2022	Tex. A&M- Commerce	0	18	0.0	18	0	0	0	0	0.0	0	0
TOTALS	•	0	18	0.0	18	0	0	0	0	0.0	0	0

DECLIEAD CEACON DETUDN CTATICTICS

# 100-YARD RECEIVING GAMES (6): REGULAR SEASON

DATE	TEAM	NO.	YDS.	AVG.	LG	TD
09/01/22	LINCOLN (CA)	3	134	44.7	96	3
09/17/22	at Sam Houston	7	104	14.9	31	0
09/24/22	NORTH AMERICAN	4	119	29.8	49	3
10/08/22	at Southeastern La.	8	153	19.1	77	2
10/15/22	at McNeese	9	113	12.6	48	2
10/22/22	HOUSTON CHRISTIAN	6	102	17.0	45	1

# 2022 GAME-BY-GAME REGULAR SEASON STATISTICS (TEX. A&M-COMMERCE)

									`				,	
				REC	CEIVING				RU	SHING				
DATE	OPPONENT	P/S	NO.	YDS.	AVG.	LG	TD	NO.	YDS.	AVG.	LG	TD	W/L	SCORE
09/01	Lincoln (CA)	S	3	134	44.7	96	3	0	0	0.0	0	0	W	52-7
09/10	at Tennessee Tech					DID NO	ΓPLAY (NC	N-INJURY)					L	25-26
09/17	at Sam Houston					DID NO	Γ PLAY (NC	N-INJURY)					L	17-27
09/24	North American	S	4	119	29.8	49	3	0	0	0.0	0	0	W	63-3
10/08	at Southeastern	S	8	153	19.1	77	2	0	0	0.0	0	0	W	31-28
	La.													
10/15	at McNeese	S	9	113	12.6	48	2	0	0	0.0	0	0	W	40-15
10/22	Houston Christian	S	6	102	17.0	45	1	0	0	0.0	0	0	W	31-3
10/29	UIW	S	6	42	7.0	14	0	0	0	0.0	0	0	L	7-35
11/05	Northwestern St.	S	4	83	20.8	32	1	0	0	0.0	0	0	L	14-41
11/12	at Nicholls	S	5	38	7.6	12	0	0	0	0.0	0	0	L	10-12
11/19	Tennessee St.	S	4	37	9.3	13	0	0	0	0.0	0	0	L	14-22
2022 TO	TALS	9-9	49	821	16.8	96	12	0	0	0.0	0	0	5-6	



2023 Bronko Nagurski Watch List

2023 Preseason First-Team All-SEC (Athlon)

2023 Preseason Second-Team All-SEC (Media, Phil Steele)

2022 Second-Team All-SEC (Coaches)

2022 Third-Team All-SEC (PFF)

2022 (JUNIOR): Made an immediate impact in his first season at Arkansas, earning Second-Team All-SEC honors from the league's coaches and third-team recognition from Pro Football Focus after leading the team and ranking second in the league with four interceptions ... Posted a career year with highs in tackles (52), interceptions (4), forced fumbles (2), fumbles recovered (1) and passes defended (10) ... Started all 13 games in the Arkansas secondary at cornerback ... Started his Razorback career with a bang, picking off a pass to go with four tackles in the season-opening win over Cincinnati (Sept. 3) ... Made it two in a row with an interception vs. South Carolina (Sept. 10), recording four tackles in the win ... Logged one stop vs. Missouri State (Sept. 17) and two vs. Texas A&M (Sept. 24) ... Intercepted his third pass in the team's first five games, picking off Alabama QB Bryce Young in the red zone vs. Crimson Tide (Oct. 1) ... Recorded three tackles and broke one pass at Mississippi State (Oct. 8) ... Forced a fumble and made five stops in win at BYU (Oct. 15) ... Broke up a pass and made seven tackles at Auburn (Oct. 29) ... Posted three tackles vs. Liberty (Nov. 5) and a pair of stops vs. his former team LSU (Nov. 12) ... Made eight stops in win over Ole Miss (Nov. 19) to go with a forced fumble and fumble recovery ... Broke up a pair of passes and recorded two tackles at Missouri (Nov. 25) ... Set a career-high with 10 tackles in AutoZone Liberty Bowl victory over Kansas (Dec. 28), picking off his fourth pass of the season in the win.

### At LSU

2021 (SOPHOMORE): Played in 10 games with six starts, registering 32 tackles, six pass breakups, one forced fumble, one interception and a touchdown ... Made first collegiate start and finished with two solo tackles, including one tackle for loss against Central Michigan (Sept. 18) ... Accumulated five tackles against Mississippi State (Sept. 25) ... Finished with five unassisted stops, including one for loss, against Auburn (Oct. 2) ... Contributed one tackle and broke up a pass against Kentucky (Oct. 9) ... Picked off one pass and returned it 37 yards for a touchdown while also registering four solo tackles and three pass breakups against Florida (Oct. 16) ... Charted two tackles against Ole Miss (Oct. 23) ... Led the Tigers with a career-high eight tackles, including two for loss against Alabama (Nov. 6) ... Logged three tackles and broke up a pass against Arkansas (Nov. 13) ... Carded two tackles against Texas A&M (Nov. 27).

**2020 (FRESHMAN):** Played in seven games with no starts ... Came on strong at the end of the year, seeing significant action in wins over Florida and Ole Miss ... Had career-best four tackles and a pass breakup in win over Florida ... Followed that with a pair of tackles and a pass breakup in win over Ole Miss ... Had three tackles in win over Arkansas.

HIGH SCHOOL: One of the nation's top prep prospects for the Class of 2020 ... Ranked No. 19 in the 247Sports Composite Rankings and listed as a Top 300 overall prospect ... As a senior at Klein Oak, was a two-way standout ... Recorded four interceptions on the defensive side of the ball and caught 66 passes for 1,307 yards and 18 touchdowns on offense ... Totaled 15 interceptions during his prep career ... On offense, capped his career with 2,593 receiving yards and 34 touchdowns ... Competed in the 2020 All-American Bowl in San Antonio, where he recorded two interceptions.

PERSONAL: Born Feb. 6, 2002.

			RE	EG	UL	AR	SE	AS	ON	DE	FEN	ISI'	VE S	STA	۱T	ST	ICS	3									
	TACKLES											I	NTERC	EPTI	ONS			0. F	UMB				ST			MIS	С
DATE	TEAM	GP	GS	TK	S	Α	TFL	YDS	SK	YDS	QBH	NO	YDS	LG	TD	PD	FF	FR	TD	YDS	TK	S	Α	FF	FR	S	Α
2020	LSU	0	0	9	8	1	0	0	0.0	0.0	0	0	0	0	0	2	0	0	0	0	0	0	0	0	0	0	0
2021	LSU	9	6	32	26	6	2	2	0.0	0.0	0	1	37	37	1	5	1	0	0	0	0	0	0	0	0	0	0
2022	Arkansas	13	13	52	43	9	1	1	0.0	0.0	0	4	48	51	0	10	2	1	0	0	0	0	0	0	0	0	0
TOTALS	;	22	19	93	77	16	3	3	0.0	0.0	0	5	85	51	1	17	3	1	0	0	0	0	0	0	0	0	0

## **SINGLE-GAME HIGHS: DEFENSIVE**

Total Tackles 10 vs. Kansas, Dec 28, 2022

8 vs. Ole Miss, Nov 19, 2022 8 at Alabama, Nov 06, 2021 7 at Auburn, Oct 29, 2022 5 at BYU, Oct 15, 2022

...2 more at 5.

Solo Tackles 7 at Auburn, Oct 29, 2022

7 at Alabama, Nov 06, 2021

6 vs. Kansas, Dec 28, 2022 6 vs. Ole Miss, Nov 19, 2022 5 at BYU, Oct 15, 2022

...1 more at 5.

Passes Defensed 2 vs. Florida, Oct 16, 2021

1 vs. Kansas, Dec 28, 2022 1 vs. Ole Miss, Nov 19, 2022 1 vs. Liberty, Nov 05, 2022

...10 more at 1.

Forced Fumbles 1 vs. Ole Miss, Nov 19, 2022

1 at BYU, Oct 15, 2022 1 at Alabama, Nov 06, 2021 Fumble Recoveries 1 vs. Ole Miss, Nov 19, 2022
Tackles For Loss 1 vs. Kansas, Dec 28, 2022
1 vs. Auburn, Oct 02, 2021

1 vs. Auburn, Oct 02, 2021 1 vs. Central Mich., Sep 18, 2021

Interceptions 1 vs. Kansas, Dec 28, 2022

1 vs. Alabama, Oct 01, 2022 1 vs. South Carolina, Sep 10, 2022

...2 more at 1.

Interception Return Yards 51 vs. Cincinnati, Sep 03, 2022

37 vs. Florida, Oct 16, 2021

## 2022 GAME-BY-GAME REGULAR SEASON STATISTICS (ARKANSAS)

			TACKLES						- IN	ITERC	EPTI	ONS			0. F	UMB				ST			MIS	C				
DATE	OPPONENT	P/S	TK	S	Α	SK	YDS	TFL	YDS	QBH	NO	YDS	LG	TD	PD	FF	FR	TD	YDS	TK	S	A	FF	FR	S	Α	W/L	SCORE
12/28	Kansas	S	10	6	4	0.0	0.0	1	1	0	1	0	0	0	1	0	0	0	0	0	0	0	0	0	0	0	W	55-53+
09/03	Cincinnati	S	4	3	1	0.0	0.0	0	0	0	1	51	51	0	1	0	0	0	0	0	0	0	0	0	0	0	W	31-24
09/10	South Carolina	S	4	3	1	0.0	0.0	0	0	0	1	0	0	0	0	0	0	0	0	0	0	0	0	0	0	0	W	44-30
09/17	Missouri St.	S	1	1	0	0.0	0.0	0	0	0	0	0	0	0	1	0	0	0	0	0	0	0	0	0	0	0	W	38-27
09/24	at Texas A&M	S	2	2	0	0.0	0.0	0	0	0	0	0	0	0	0	0	0	0	0	0	0	0	0	0	0	0	L	21-23
10/01	Alabama	S	1	1	0	0.0	0.0	0	0	0	1	-3	0	0	1	0	0	0	0	0	0	0	0	0	0	0	L	26-49
10/08	at Mississippi St.	S	3	2	1	0.0	0.0	0	0	0	0	0	0	0	1	0	0	0	0	0	0	0	0	0	0	0	L	17-40
10/15	at BYU	S	5	5	0	0.0	0.0	0	0	0	0	0	0	0	0	1	0	0	0	0	0	0	0	0	0	0	W	52-35
10/29	at Auburn	S	7	7	0	0.0	0.0	0	0	0	0	0	0	0	1	0	0	0	0	0	0	0	0	0	0	0	W	41-27
11/05	Liberty	S	3	3	0	0.0	0.0	0	0	0	0	0	0	0	1	0	0	0	0	0	0	0	0	0	0	0	L	19-21
11/12	LSU	S	2	2	0	0.0	0.0	0	0	0	0	0	0	0	0	0	0	0	0	0	0	0	0	0	0	0	L	10-13
11/19	Ole Miss	S	8	6	2	0.0	0.0	0	0	0	0	0	0	0	1	1	1	0	0	0	0	0	0	0	0	0	W	42-27
11/25	at Missouri	S	2	2	0	0.0	0.0	0	0	0	0	0	0	0	2	0	0	0	0	0	0	0	0	0	0	0	L	27-29
2022 TO	TALS	13-13	52	43	9	0.0	0.0	1	1	0	4	48	51	0	10	2	1	0	0	0	0	0	0	0	0	0	7-6	

+ - Overtime



#### 2020 Fall SEC Academic Honor Roll

2022 (REDSHIRT JUNIOR): Started six games and played in 12 games, making 15 tackles ... Recorded his first tackle of the season with a solo stop against Missouri State (Sept. 17) ... Made one tackle against Texas A&M (Sept. 24) and added one against Alabama (Oct. 1) ... Matched his career-best with four tackles at Mississippi State (Oct. 8) ... Recorded one tackle at BYU (Oct. 15) ... Notched three tackles vs. Liberty (Nov. 5) ... Logged one stop in win over Ole Miss (Nov. 19) ... Picked up a pair of solo stops at Missouri (Nov. 25) ... Made one tackle in AutoZone Liberty Bowl victory vs. Kansas (Dec. 28).

2021 (REDSHIRT SOPHOMORE): Played in 11 games with two starts ... Finished with 14 tackles, including eight solo stops, and one interception ... According to Pro Football Focus, played in 344 snaps with 198 on special teams and 146 on defense ... Collected first tackle of the season against Rice (Sept. 4) ... Totaled one assisted tackle against Texas A&M (Sept. 25) ... Charted one solo stop against Ole Miss (Oct. 9) ... Snagged his first career interception in win over UAPB (Oct. 23) ... Carded a career-high four tackles against Mississippi State (Nov. 6) ... Finished with two solo stops and played a season-high 51 snaps at LSU (Nov. 13) ... Tied his career high with four tackles at Alabama (Nov. 20) ... Recorded one tackle against Penn State (Jan. 1) in the Outback Bowl.

**2020 (REDSHIRT FRESHMAN):** Played in seven games, registering one tackle ... Saw action in two games on defense against Florida (Nov. 14) and Missouri (Dec. 5) ... Recorded only tackle of the season against Florida ... Played a season-high 36 defensive snaps against Missouri ... According to Pro Football Focus, played 39 defensive and 49 special teams snaps ... Posted a 61.3 season defensive grade.

2019 (FRESHMAN): Played in two games for the Razorbacks in 2019, seeing time against Mississippi State (Nov. 2) and Western Kentucky (Nov. 9) ... Totaled 38 plays as a freshman, seeing 21 lined up defensively and 17 on Arkansas' various special teams units, according to Pro Football Focus ... Recorded two tackles, with a solo stop against the Bulldogs.

HIGH SCHOOL: Three-star prospect by Rivals, 247Sports and ESPN ... No. 7 overall recruit in the state of Arkansas by Rivals and ESPN ... Four-year varsity football letterwinner at Rison High School in Rison, Arkansas ... Also lettered in basketball, baseball and track & field ... Played on both sides of the ball as a defensive back and running back ... Recorded 46 tackles, one for loss, along with six pass breakups ... Rushed for 939 yards on 91 carries, scoring 11 touchdowns on the ground and two via TD receptions ... Helped the Wildcats to a 14-1 overall record, with the only loss of the season coming in the Arkansas state 3A semifinal on Dec. 1 ... Totaled 29 tackles and two interceptions as a junior, while rushing for 998 yards and 14 touchdowns and hauling in 13 passes for 201 yards and two touchdowns through the air ... CHOSE ARKANSAS OVER: Memphis and others.

PERSONAL: Born Sept. 25, 2000 ... Son of Pamela and Johnny Chavis ... Has one sibling, Aaliyah.

			RE	G	UL	AR	SE	AS	ON	DE	FEN	ISI'	VE :	STA	٩TI	ST	ICS	3									
							TA	CKLES				- 1	NTERO	EPTI	ONS			0. F	UMB				ST			MIS	С
DATE	TEAM	GP	GS	TK	S	Α	TFL	YDS	SK	YDS	QBH	NO	YDS	LG	TD	PD	FF	FR	TD	YDS	TK	S	Α	FF	FR	S	Α
2019	Arkansas	0	0	2	1	1	0	0	0.0	0.0	0	0	0	0	0	0	0	0	0	0	0	0	0	0	0	0	0
2020	Arkansas	0	0	1	1	0	0	0	0.0	0.0	0	0	0	0	0	0	0	0	0	0	0	0	0	0	0	0	0
2021	Arkansas	11	2	14	8	6	0	0	0.0	0.0	0	1	3	3	0	0	0	0	0	0	0	0	0	0	0	0	0
2022	Arkansas	12	6	15	7	8	0	0	0.0	0.0	0	0	0	0	0	0	0	0	0	0	0	0	0	0	0	0	0
TOTALS		23	8	32	17	15	0	0	0.0	0.0	0	1	3	3	0	0	0	0	0	0	0	0	0	0	0	0	0

### SINGLE-GAME HIGHS: DEFENSIVE

Total Tackles 4 at Mississippi St., Oct 08, 2022

4 at Alabama, Nov 20, 2021 4 vs. Mississippi St., Nov 06, 2021 3 vs. Liberty, Nov 05, 2022 2 at LSU, Nov 13, 2021

Solo Tackles 2 at Alabama, Nov 20, 2021 2 at LSU. Nov 13, 2021

2 vs. Mississippi St., Nov 06, 2021 1 vs. Kansas, Dec 28, 2022

...8 more at 1.

Interception Return Yards

1 vs. Ark.-Pine Bluff, Oct 23, 2021 3 vs. Ark.-Pine Bluff, Oct 23, 2021

# 2022 GAME-BY-GAME REGULAR SEASON STATISTICS (ARKANSAS)

						Ţ	ACKL	ES			I	NTERO	EPTI	ONS			0. F	UMB				ST			MIS	C		
DATE	OPPONENT	P/S	TK	s	Α	SK	YDS	TFL	YDS	QBH	NO	YDS	LG	TD	PD	FF	FR	TD	YDS	TK	s	Α	FF	FR	s	Α	W/L	SCORE
12/28	Kansas	Р	1	1	0	0.0	0.0	0	0	0	0	0	0	0	0	0	0	0	0	0	0	0	0	0	0	0	W	55-53+
09/03	Cincinnati	Р	0	0	0	0.0	0.0	0	0	0	0	0	0	0	0	0	0	0	0	0	0	0	0	0	0	0	W	31-24
09/10	South Carolina	Р	0	0	0	0.0	0.0	0	0	0	0	0	0	0	0	0	0	0	0	0	0	0	0	0	0	0	W	44-30
09/17	Missouri St.	S	1	1	0	0.0	0.0	0	0	0	0	0	0	0	0	0	0	0	0	0	0	0	0	0	0	0	W	38-27
09/24	at Texas A&M	S	1	0	1	0.0	0.0	0	0	0	0	0	0	0	0	0	0	0	0	0	0	0	0	0	0	0	L	21-23
10/01	Alabama	S	1	0	1	0.0	0.0	0	0	0	0	0	0	0	0	0	0	0	0	0	0	0	0	0	0	0	L	26-49
10/08	at Mississippi St.	S	4	1	3	0.0	0.0	0	0	0	0	0	0	0	0	0	0	0	0	0	0	0	0	0	0	0	L	17-40
10/15	at BYU	S	1	0	1	0.0	0.0	0	0	0	0	0	0	0	0	0	0	0	0	0	0	0	0	0	0	0	W	52-35
10/29	at Auburn										DID	NOT	PLAY	(NOI	N-INJ	URY	)										W	41-27
11/05	Liberty	S	3	1	2	0.0	0.0	0	0	0	0	0	0	0	0	0	0	0	0	0	0	0	0	0	0	0	L	19-21
11/12	LSU	Р	0	0	0	0.0	0.0	0	0	0	0	0	0	0	0	0	0	0	0	0	0	0	0	0	0	0	L	10-13
11/19	Ole Miss	Р	1	1	0	0.0	0.0	0	0	0	0	0	0	0	0	0	0	0	0	0	0	0	0	0	0	0	W	42-27
11/25	at Missouri	Р	2	2	0	0.0	0.0	0	0	0	0	0	0	0	0	0	0	0	0	0	0	0	0	0	0	0	L	27-29
2022 TO	TALS	12-6	15	7	8	0.0	0.0	0	0	0	0	0	0	0	0	0	0	0	0	0	0	0	0	0	0	0	7-6	

<sup>+ -</sup> Overtime



#### At Hillsdale College

2022 (JUNIOR): Named the Great Midwest American Conference Offensive Player of the Year and team MVP after hauling in 68 passes for 1,325 yards and 13 touchdowns ... Earned All-American Honorable Mention recognition from Don Hansen Football Committee ... Caught at least one pass in all 11 games for Hillsdale while recording seven 100-yard receiving games and averaging 120.5 yards per game ... Opened the season with seven catches for 157 yards and a pair of scores in win at Lake Erie (9/3) ... Followed up with a career game in win over Walsh (9/10), posting career-bests in receptions (8), yards (189) and touchdowns (3) ... Caught five passes for 49 yards and a score in a loss to Truman (9/17) ... Matched his career-best with eight receptions at Missouri S&T (9/24), catching a TD pass for the fourth straight game with two scores and 177 yards ... Racked up 85 yards on six catches at Kentucky Wesleyan (10/1) but was held out of the end zone for the first time during the 2022 season ... Had only one reception for 55 yards against Tiffin (10/8) ... Caught seven passes for 96 yards and a TD at Northwood (10/15) ... Posted his first of four straight 100-yard games with six receptions for 107 yards and two touchdowns against Findlay (10/22) ... Tallied six catches for 116 in win over Ashland (10/29) ... Snagged a pair of scores on six catches for 146 yards against Michigan Tech (11/5) ... Matched his career-best for the third time during the season with eight receptions for 148 yards at Ohio Dominican in season finale ... Transferred to Arkansas following the season in order to participate in spring practice.

2021 (SOPHOMORE): Had a breakout season for the Chargers, seizing a starting job in the second week of the season and finishing the year as Hillsdale's leader in receptions (45), receiving yards (698) and receiving touchdowns (7) to earn second-team all-conference ... Finished fourth in the Great Midwest American Conference in receiving yards and third in touchdown catches with fewer catches than any other player in the top eight of either category (45) ... Recorded his first career 100-yard game with 166 yards and a score on nine catches against Indianapolis (9/11) ... Earned G-MAC Offensive Player of the Week honors after hauling in three touchdown passes and recording the eighth-most receiving yards in school history with 193 yards against Findlay (10/23) ... Named the team's Outstanding Offensive Back following the 2021 season.

2020-21 (FRESHMAN): Saw action on special teams before earning a spot in the starting lineup midseason as a true freshman ... Finished second on the team in total receiving yardage (93) and led the Chargers in yards per catch (18.6) in just three games ... His 51-yard reception against Ohio Dominican (4/24) was Hillsdale's longest offensive play from scrimmage in the Spring 2021 season, and his 69 yards against the Panthers were a team best during the season.

HIGH SCHOOL: Led Unity Christian to a MHSAA Division 5 state title in 2018 and a Division 4 semifinal appearance in 2019 as the team's QB ... Also starred on the hardwood for the Crusaders, winning the 2018-19 Division 2 state championship ... Earned OK Green All-Conference honors in both 2018 and 2019, and was named first-team All-State in Division 4 in 2019 ... As a senior, ran for 1,139 yards and 14 touchdowns with 448 yards passing and 10 more touchdowns ... Won a Division 2 regional championship in the long jump in 2019, setting the Unity Christian school record with a distance of 22' 3.75" ... Graduated Summa Cum Laude from Unity Christian with a 4.0 GPA.

PERSONAL: Son of Mark and Stephanie TeSlaa ... Has three sisters - Maddie, Ellie and Josie ... Father played wide receiver at Hillsdale (1992-96), earning team MVP honors in 1996 ... The Athletic named him one of the top available transfers out of Hillsdale College ... TRANSFERRED TO ARKANSAS OVER: Arizona, Baylor, Colorado, Houston, Iowa, Iowa State, Miami, Oklahoma State, Ole Miss, Nebraska, Purdue, Texas A&M, Wisconsin, among others.

	SEASON RUSH	JINIC/DECEIV/INI	COLTOITATE
REGULAR	OLAOUN KUOI	711VG/KECEIVIIV	a otatiotico.

					REC	EIVING				RU	SHING		
DATE	TEAM	GP	GS	NO.	YDS.	AVG.	LG	TD	NO.	YDS.	AVG.	LG	TD
2020	Hillsdale	0	0	5	93	18.6	51	0	0	0	0.0	0	0
2021	Hillsdale	10	9	45	698	15.5	81	6	0	0	0.0	0	0
2022	Hillsdale	11	11	68	1,325	19.5	76	13	0	0	0.0	0	0
TOTALS	}	21	20	118	2,116	17.9	81	19	0	0	0.0	0	0

## REGULAR SEASON RETURN STATISTICS

			KICKOFF	RETURNS					PUNT RETU	RNS		
DATE	TEAM	RET.	YDS.	AVG.	LG	TD	NO.	FC	YDS.	AVG.	LG	TD
2020	Hillsdale	0	0	0.0	0	0	0	0	0	0.0	0	0
2021	Hillsdale	0	20	0.0	20	0	0	0	0	0.0	0	0
2022	Hillsdale	0	0	0.0	0	0	2	0	1	0.5	1	0
TOTALS	;	0	20	0.0	20	0	2	0	1	0.5	1	0

# 100-YARD RECEIVING GAMES (9): REGULAR SEASON

			\ /			
DATE	TEAM	NO.	YDS.	AVG.	LG	TD
09/11/21	UINDY	6	166	27.7	63	1
10/23/21	at Findlay	9	193	21.4	81	2
09/03/22	at Lake Erie	7	157	22.4	70	2
09/10/22	WALSH	8	189	23.6	53	3
09/24/22	at Missouri S&T	8	177	22.1	76	2
10/22/22	FINDLAY	6	107	17.8	46	2
10/29/22	ASHLAND	6	116	19.3	41	0
11/05/22	MICHIGAN TECH	6	146	24.3	42	2
11/12/22	at Ohio Dominican	8	148	18.5	42	0

## 2022 GAME-BY-GAME REGULAR SEASON STATISTICS (HILLSDALE)

				REC	EIVING				RU	SHING				
DATE	OPPONENT	P/S	NO.	YDS.	AVG.	LG	TD	NO.	YDS.	AVG.	LG	TD	W/L	SCORE
09/03	at Lake Erie	S	7	157	22.4	70	2	0	0	0.0	0	0	W	35-31
09/10	Walsh	S	8	189	23.6	53	3	0	0	0.0	0	0	W	35-17
09/17	Truman St.	S	5	49	9.8	18	1	0	0	0.0	0	0	L	13-21
09/24	at Missouri S&T	S	8	177	22.1	76	2	0	0	0.0	0	0	W	17-10
10/01	at Ky. Wesleyan	S	6	85	14.2	34	0	0	0	0.0	0	0	L	27-31
10/08	Tiffin	S	1	55	55.0	55	0	0	0	0.0	0	0	L	0-41
10/15	at Northwood	S	7	96	13.7	25	1	0	0	0.0	0	0	W	41-7
10/22	Findlay	S	6	107	17.8	46	2	0	0	0.0	0	0	L	20-41
10/29	Ashland	S	6	116	19.3	41	0	0	0	0.0	0	0	W	36-20
11/05	Michigan Tech	S	6	146	24.3	42	2	0	0	0.0	0	0	L	24-28
11/12	at Ohio Dominican	S	8	148	18.5	42	0	0	0	0.0	0	0	L	10-20
2022 TO	TALS	11-11	68	1,325	19.5	76	13	0	0	0.0	0	0	5-6	



2022 (REDSHIRT FRESHMAN): Saw action in all 13 games, including his first career start vs. Kansas in the AutoZone Liberty Bowl (Dec. 28) ... Made a pair of stops, including a solo tackle, in the season opener vs. Cincinnati (Sept. 3) ... Recorded two tackles in win over South Carolina (Sept. 10) ... Racked up two tackles for third straight game in Missouri State (Sept. 17) victory ... Made one stop vs. Alabama (Oct. 1) ... Collected a career-best five tackles at Mississippi State (Oct. 8) ... Notched his first tackle for loss at BYU (Oct. 15) as part of a three-tackle afternoon ... At Auburn (Oct. 29) made two tackles ... Recorded two tackles, including a half tackle for loss, against Liberty (Nov. 5) ... Produced four stops vs. LSU (Nov. 12) ... Made two solo tackles and three total to go with a quarterback hurry in win over Ole Miss (Nov. 19) ... Recorded two stops at Missouri (Nov. 25) ... Made three tackles, including his first career sack, to go with a forced fumble in Liberty Bowl victory over Kansas.

2021 (FRESHMAN): Redshirt season ... Played in two games ... Made collegiate debut against Georgia Southern (Sept. 18) ... Notched his first career tackle against UAPB (Oct. 23).

HIGH SCHOOL: Rated a consensus three-star prospect by 247Sports, Rivals and ESPN ... Ranked the No. 35 defensive tackle in his class by Rivals ... Rated the No. 29 overall player in Georgia by 247Sports ... Played for head coach Cuevas Dargan at Tri-Cities High School ... Played in six games as a senior making 42 tackles with 6.0 tackles for loss and 4.0 sacks ... Also broke up three passes, recovered two fumbles and forced one fumble ... As a junior played in six games, making 30 tackles with 3.0 tackles for loss and 2.0 sacks ... Also recovered one fumble and forced two fumbles ... CHOSE ARKANSAS OVER: Arizona State, Georgia Tech, Duke, Minnesota, Boston College and others.

PERSONAL: Born Feb. 19, 2003.

			RE	EG	UL	_AF	R SI	EAS	10	I DE	FEI	<b>NSI</b>	VE	ST	ΑT	ST	ICS	S									
	TACKLES INTERCEPTIONS O.FUMB ST MISC TE TEAM GP GS TK S A TFL YDS SK YDS QBH NO YDS LG TD PD FF FR TD YDS TK S A FF FR S A															SC											
DATE	TEAM	GP	GS	TK	S	Α	TFL	YDS	SK	YDS	QBH	NO	YDS	LG	TD	PD	FF	FR	TD	YDS	TK	S	Α	FF	FR	S	Α
2021	Arkansas	2	0	1	0	1	0	0	0.0	0.0	0	0	0	0	0	0	0	0	0	0	0	0	0	0	0	0	0
2022	Arkansas	13	1	31	9	22	2	2	1.0	4.0	0	0	0	0	0	0	1	0	0	0	0	0	0	0	0	0	0
TOTALS	i	15	1	32	9	23	2	2.5	1.0	4.0	0	0	0	0	0	0	1	0	0	0	0	0	0	0	0	0	0

### SINGLE-GAME HIGHS: DEFENSIVE

Total Tackles 5 at Mississippi St., Oct 08, 2022

4 vs. LSU, Nov 12, 2022 3 vs. Kansas, Dec 28, 2022 3 vs. Ole Miss, Nov 19, 2022 3 at BYU, Oct 15, 2022 2 vs. Kansas, Dec 28, 2022

2 vs. Kansas, Dec 28, 2022 2 vs. Ole Miss, Nov 19, 2022 2 at BYU, Oct 15, 2022 1 at Auburn, Oct 29, 2022

...1 more at 1.

Sacks 1.0 vs. Kansas, Dec 28, 2022

Solo Tackles

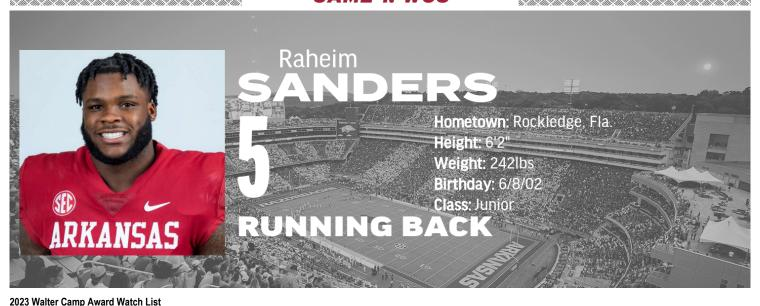
Forced Fumbles 1 vs. Kansas, Dec 28, 2022
Tackles For Loss 1 vs. Kansas, Dec 28, 2022

1 at BYU, Oct 15, 2022

# 2022 GAME-BY-GAME REGULAR SEASON STATISTICS (ARKANSAS)

						T.	ACKL	S			II	NTERC	EPTI	ONS			0. F	UMB				ST			MIS	С		
DATE	OPPONENT	P/S	TK	S	Α	SK	YDS	TFL	YDS	QBH	NO	YDS	LG	TD	PD	FF	FR	TD	YDS	TK	S	Α	FF	FR	S	Α	W/L	SCORE
12/28	Kansas	S	3	2	1	1.0	4.0	1	1	0	0	0	0	0	0	1	0	0	0	0	0	0	0	0	0	0	W	55-53+
09/03	Cincinnati	Р	2	1	1	0.0	0.0	0	0	0	0	0	0	0	0	0	0	0	0	0	0	0	0	0	0	0	W	31-24
09/10	South Carolina	Р	2	0	2	0.0	0.0	0	0	0	0	0	0	0	0	0	0	0	0	0	0	0	0	0	0	0	W	44-30
09/17	Missouri St.	Р	2	0	2	0.0	0.0	0	0	0	0	0	0	0	0	0	0	0	0	0	0	0	0	0	0	0	W	38-27
09/24	at Texas A&M	Р	0	0	0	0.0	0.0	0	0	0	0	0	0	0	0	0	0	0	0	0	0	0	0	0	0	0	L	21-23
10/01	Alabama	Р	1	0	1	0.0	0.0	0	0	0	0	0	0	0	0	0	0	0	0	0	0	0	0	0	0	0	L	26-49
10/08	at Mississippi St.	Р	5	0	5	0.0	0.0	0	0	0	0	0	0	0	0	0	0	0	0	0	0	0	0	0	0	0	L	17-40
10/15	at BYU	Р	3	2	1	0.0	0.0	1	1	0	0	0	0	0	0	0	0	0	0	0	0	0	0	0	0	0	W	52-35
10/29	at Auburn	Р	2	1	1	0.0	0.0	0	0	0	0	0	0	0	0	0	0	0	0	0	0	0	0	0	0	0	W	41-27
11/05	Liberty	Р	2	0	2	0.0	0.0	0	0	0	0	0	0	0	0	0	0	0	0	0	0	0	0	0	0	0	L	19-21
11/12	LSU	Р	4	0	4	0.0	0.0	0	0	0	0	0	0	0	0	0	0	0	0	0	0	0	0	0	0	0	L	10-13
11/19	Ole Miss	Р	3	2	1	0.0	0.0	0	0	0	0	0	0	0	0	0	0	0	0	0	0	0	0	0	0	0	W	42-27
11/25	at Missouri	Р	2	1	1	0.0	0.0	0	0	0	0	0	0	0	0	0	0	0	0	0	0	0	0	0	0	0	L	27-29
2022 TO	TALS	13-1	31	9	22	1.0	4.0	2	2	0	0	0	0	0	0	1	0	0	0	0	0	0	0	0	0	0	7-6	

<sup>+ -</sup> Overtime



2023 Doak Walker Award Watch List 2023 Maxwell Award Watch List 2023 Preseason First-Team All-SEC (Athlon, Phil Steele, Media) 2023 Preseason Second-Team All-American (Phil Steele) 2022 First-Team All-SEC (AP, USA Today) 2022 Second-Team All-SEC (Coaches, PFF)

2022 Fall SEC Academic Honor Roll

2021 SEC All-Freshman (Coaches)

2021 First-Year SEC Academic Honor Roll

2022 (SOPHOMORE): Started all 13 games, emerging as one of the nation's premiere running backs with 1,443 yards rushing and 10 touchdowns to go with 28 receptions for 271 yards and two scores ... His 1,443 rushing yards are the fourth-most by a Razorback all time and ranked second in the SEC and 13th nationally ... One of just 20 players at the FBS level to average of 100 yards rushing per game, averaging 111.0 yards per game ... His 6.50 yards per carry ranks fifth in school history and is the best since Felix Jones set the school record in 2007 ... 222 carries ranks 10th all time at Arkansas for a single season ... His seven 100-yard games are tied for the third-most in a season in school history and his eight 100-yard games in his career already put him 11th all time at Arkansas in just 26 career games ... Proved to be versatile out of the backfield, catching at least one pass in 11 of 13 games (is the team's leading returning receiver in receptions, yards and touchdowns) ... Ran for 117 yards on 20 carries with three catches for 12 yards in season-opening win over Cincinnati (Sept. 3) ... Scored twice and rolled to 156 yards on 24 carries to go with three more receptions and 30 yards in victory vs. South Carolina (Sept. 10) ... Found the end zone twice in win over Missouri State (Sept. 17), taking a shovel pass 73 yards for a score and rushing for 167 yards on 22 carries with another touchdown for a total of 242 yards, making him one of just two SEC players (Florida's Percy Harvin) in history since 2000 to record 150+ rushing yards with a rushing TD and 70+ receiving yards with a receiving TD ... Held under 100 yards for the first time during the season with 68 yards on 17 carries vs. Texas A&M (Sept. 24) ... Became just the sixth Razorback - first since Rakeem Boyd in 2018 - to rush for 100+ yards against Alabama (Oct. 1), gaining 101 yards on 22 carries with a touchdown ... Ran for 86 yards and a score on 20 carries with four receptions for 49 yards at Mississippi State (Oct. 8) ... Posted back-to-back games with 170+ yards rushing, going for 175 yards and two TDs on 15 carries in win at BYU (Oct. 15) and followed up with 171 yards on 16 carries in win at Auburn (Oct. 29) ... Performance at Auburn garnered him his first SEC Offensive Player of the Week accolade ... Gained 60 yards on 17 carries vs. Liberty (Nov. 5) ... Rushed for 46 yards on 12 carries vs. LSU (Nov. 5) ... Recorded a career-best 232 yards – fifth-most in Arkansas history – with a career-high three touchdowns on 24 carries in bowl-clinching win over Ole Miss (Nov. 19) to earn his second SEC Offensive Player of the Week honor of the season ... Caught three passes for 22 yards and a score to go with 47 yards rushing on 10 carries at Missouri (Nov. 25) ... Injured early in AutoZone Liberty Bowl victory vs. Kansas (Dec. 28), rushing for just 17 yards on three carries.

2021 (FRESHMAN): Earned SEC All-Freshman honors from the league's coaches after playing in all 13 games finishing with 578 rushing yards (5.2 ypc) and five touchdowns on the ground while also contributing 11 receptions for 109 yards and a score ... Part of a Razorback rushing attack that saw four different Hogs gain over 500 yards for the first time since 1975 ... Tallied 706 all-purpose yards on the year ... Ranked second on the team in rushing yards ... Registered one 100-yard rushing game (at Ole Miss), logging three runs of 20+ yards on the season ... Had two games with multiple rushing touchdowns on the year ... In his collegiate debut, ran the ball seven times for 44 yards against Rice (Sept. 4) ... Rushed eight times for 50 yards while scoring his first collegiate touchdown against Texas (Sept. 11) ... Carried the ball 10 times for 43 yards against Georgia Southern (Sept. 18) ... Rushed the ball six times for 27 yards against Texas A&M (Sept. 25) ... Registered 21 rushing yards on six attempts and recorded his first collegiate reception for 22 yards at Georgia (Oct. 2) ... Went for a career-high 139 yards on 17 rushing attempts (8.2 ypc) with a long of 42 yards and added a career-best three receptions for 26 yards at Ole Miss (Oct. 9) ... His 139 rushing yards were the most by an Arkansas rusher during the season ... Racked up 64 yards on 16 carries and hauled in one reception for seven yards against Auburn (Oct. 16) ... Rushed for 46 yards on nine attempts against UAPB (Oct. 23) ... Tallied 26 yards on eight carries while tying his career high in receptions with three for 41 yards, including a long of 24 yards, against Mississippi State (Nov. 6) ... Had one reception at LSU (Nov. 13) ... Rushed the ball six times for 18 yards and carded two receptions for 16 yards and a score at Alabama (Nov. 20) ... Carried the ball eight times for 21 yards and a season high two touchdowns in victory against Missouri (Nov. 26) ... Charted 79 yards on 13 carries in bowl win over Penn State (Jan. 1).

HIGH SCHOOL: Rated a four-star prospect by 247Sports and Rivals and a three-star prospect by ESPN ... Rated the No. 19 player in Florida by 247Sports and No. 8 athlete in the country ... Slotted at No. 160 in the Top247 list ... Ranked No. 250 in Rivals250 ... Played running back, wide receiver and linebacker for head coach Wayne Younger at Rockledge High School ... As a senior, rushed for 317 yards (15.9 ypc) and four touchdowns while making 24 catches for 391 yards (16.3 ypc) with four touchdowns ... Also totaled 237 kick return yards with a touchdown ... As a junior rushed for 33 yards (6.6 ypc) and a touchdown, made 15 catches for 368 yards (24.5 ypc) with two scores and registered 225 kickoff return yards ... Defensively, made 24 tackles in his high school career, totaling 8.0 tackles for loss and 6.0 sacks as a junior ... Made a career-high six catches for 165 yards and two touchdowns in a win over Bayside High School ... Appeared in the state playoffs each of the last two seasons, finishing with a 7-2 record as a senior and an 8-2 record as a junior ... Also, played basketball and competed in track and field at Rockledge ... Averaged 9.5 points and 5.7 rebounds as a junior ... CHOSE ARKANSAS OVER: Oklahoma, Auburn, Miami (Fla.), Florida State, UCF and others.

PERSONAL: Born June 8, 2002 ... Has a son, Raheim Jr. ... Impressed in the weight room during the offseason, bench pressing 365 pounds and squatting 515 pounds to be among the team's best.

## REGULAR SEASON RUSHING/RECEIVING STATISTICS

					RU	SHING				REC	EIVING		
DATE	TEAM	GP	GS	NO.	YDS.	AVG.	LG	TD	NO.	YDS.	AVG.	LG	TD
2021	Arkansas	13	0	114	578	5.1	42	5	11	109	9.9	24	1
2022	Arkansas	13	13	222	1,443	6.5	76	10	28	271	9.7	73	2
TOTALS	6	26	13	336	2,021	6.0	76	15	39	380	9.7	73	3

## REGULAR SEASON RETURN STATISTICS

			KICKOFF	RETURNS					PUNT RETUR	RNS		
DATE	TEAM	RET.	YDS.	AVG.	LG	TD	NO.	FC	YDS.	AVG.	LG	TD
2021	Arkansas	0	19	0.0	19	0	0	0	0	0.0	0	0
2022	Arkansas	0	0	0.0	0	0	0	0	0	0.0	0	0
TOTALS	3	0	19	0.0	19	0	0	0	0	0.0	0	0

### SINGLE-GAME HIGHS: RUSHING/RECEIVING

Rush Attempts 24 vs. Ole Miss, Nov 19, 2022

24 vs. South Carolina, Sep 10, 2022 22 vs. Alabama, Oct 01, 2022 22 vs. Missouri St., Sep 17, 2022 20 at Mississippi St., Oct 08, 2022

...1 more at 20.

Rushing Yards 232 vs. Ole Miss, Nov 19, 2022

175 at BYU, Oct 15, 2022 171 at Auburn, Oct 29, 2022 167 vs. Missouri St., Sep 17, 2022 156 vs. South Carolina, Sep 10, 2022

Rushing Average 11.7 at BYU, Oct 15, 2022

10.7 at Auburn, Oct 29, 2022 9.7 vs. Ole Miss, Nov 19, 2022 8.2 at Ole Miss, Oct 09, 2021 7.6 vs. Missouri St., Sep 17, 2022

Rushing TDs 3 vs. Ole Miss, Nov 19, 2022

2 at BYU, Oct 15, 2022

2 vs. South Carolina, Sep 10, 2022 2 vs. Penn St., Jan 01, 2022

...1 more at 2.

Receptions 5 vs. Ole Miss, Nov 19, 2022

4 at Mississippi St., Oct 08, 2022 3 vs. South Carolina, Sep 10, 2022 3 vs. Cincinnati, Sep 03, 2022 3 vs. Mississippi St., Nov 06, 2021

...1 more at 3.

Receiving Yards 75 vs. Missouri St., Sep 17, 2022

49 at Mississippi St., Oct 08, 2022 41 vs. Mississippi St., Nov 06, 2021 30 vs. South Carolina, Sep 10, 2022 29 vs. Ole Miss, Nov 19, 2022

Receiving Average 13.7 vs. Mississippi St., Nov 06, 2021

12.3 at Mississippi St., Oct 08, 2022 10.0 vs. South Carolina, Sep 10, 2022 8.7 at Ole Miss, Oct 09, 2021 5.8 vs. Ole Miss, Nov 19, 2022

Receiving TDs 1 vs. Missouri St., Sep 17, 2022 1 at Alabama, Nov 20, 2021

All-Purpose Yards 261 vs. Ole Miss, Nov 19, 2022

242 vs. Missouri St., Sep 17, 2022 186 vs. South Carolina, Sep 10, 2022

179 at BYU, Oct 15, 2022 177 at Auburn, Oct 29, 2022

Kickoff Return Yards 19 vs. Texas, Sep 11, 2021

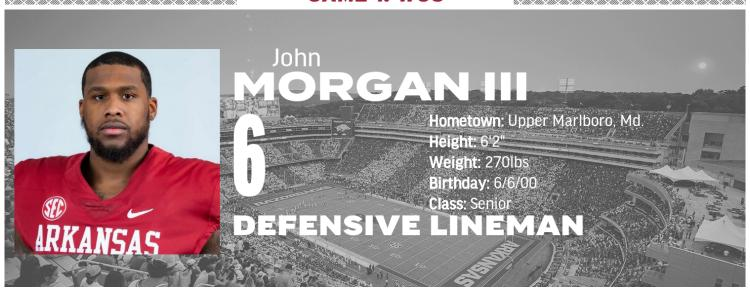
## 100-YARD RUSHING GAMES (8): REGULAR SEASON

DATE	TEAM	ATT.	YDS.	AVG.	LG	TD
10/09/21	at Ole Miss	17	139	8.2	42	0
09/03/22	CINCINNATI	20	117	5.9	37	0
09/10/22	SOUTH CAROLINA	24	156	6.5	47	2
09/17/22	MISSOURI ST.	22	167	7.6	43	1
10/01/22	ALABAMA	22	101	4.6	26	1
10/15/22	at BYU	15	175	11.7	64	2
10/29/22	at Auburn	16	171	10.7	76	0
11/19/22	OLE MISS	24	232	9.7	68	3

# 2022 GAME-BY-GAME REGULAR SEASON STATISTICS (ARKANSAS)

				RU	SHING				REC	EIVING				
DATE	OPPONENT	P/S	NO.	YDS.	AVG.	LG	TD	NO.	YDS.	AVG.	LG	TD	W/L	SCORE
12/28	Kansas	S	3	17	5.7	12	0	0	0	0.0	0	0	W	55-53+
09/03	Cincinnati	S	20	117	5.9	37	0	3	12	4.0	10	0	W	31-24
09/10	South Carolina	S	24	156	6.5	47	2	3	30	10.0	17	0	W	44-30
09/17	Missouri St.	S	22	167	7.6	43	1	2	75	37.5	73	1	W	38-27
09/24	at Texas A&M	S	17	68	4.0	12	0	0	0	0.0	0	0	L	21-23
10/01	Alabama	S	22	101	4.6	26	1	2	19	9.5	16	0	L	26-49
10/08	at Mississippi St.	S	20	86	4.3	12	1	4	49	12.3	23	0	L	17-40
10/15	at BYU	S	15	175	11.7	64	2	1	4	4.0	4	0	W	52-35
10/29	at Auburn	S	16	171	10.7	76	0	1	6	6.0	6	0	W	41-27
11/05	Liberty	S	17	60	3.5	28	0	2	25	12.5	23	0	L	19-21
11/12	LSU	S	12	46	3.8	14	0	2	0	0.0	2	0	L	10-13
11/19	Ole Miss	S	24	232	9.7	68	3	5	29	5.8	12	0	W	42-27
11/25	at Missouri	S	10	47	4.7	17	0	3	22	7.3	16	1	L	27-29
2022 TO	TALS	13-13	222	1,443	6.5	76	10	28	271	9.7	73	2	7-6	

<sup>+ -</sup> Overtime



#### At Pit

2022 (REDSHIRT SENIOR): Played in 12 games with five starts ... Racked up 19 total tackles with 5.5 tackles for loss and 2.5 sacks ... Credited with six quarterback hurries ... Logged two forced fumbles ... Matched his career-high with four stops, including a career-best three tackles for loss, against West Virginia (Sept. 1) ... Recorded a sack and a forced fumble against the Mountaineers ... Also credited with three quarterback hurries ... Had two tackles with one tackle for loss against Rhode Island (Sept. 24) ... Made two tackles and forced a fumble against Virginia Tech (Oct. 8) ... Carded a pair of tackles with 1.5 tackles for loss at Virginia (Nov. 12), matching his career high with 1.5 sacks against the Cavaliers ... Transferred to Arkansas following the season and participated in spring practice.

2021 (REDSHIRT JUNIOR): Played in all 14 games, starting three at defensive end ... Starting assignments came against Massachusetts (Sept. 4), at Tennessee (Sept. 11) and vs. Michigan State (Dec. 30) in the Chick-fil-A Peach Bowl ... Totaled 27 tackles, 6.5 tackles for loss, 5.5 sacks and a forced fumble ... Two tackles for loss at Georgia Tech (Oct. 2) ... Logged a career-high four stops against Miami (Oct. 30) ... Had a career-high 1.5 sacks against Virginia (Nov. 20) ... Forced a Michigan State fumble that was returned for a 26-yard touchdown by teammate Cam Bright in the Chick-fil-A Peach Bowl.

2020 (REDSHIRT SOPHOMORE): Played in all 11 games as a reserve defensive end ... Collected 13 tackles, seven tackles for loss and four sacks on the year ... Had a season-high three tackles on two occasions: Austin Peay (Sept. 12) and at Miami (Oct. 17) ... Two tackles for loss, including a sack, at Miami ... Also logged sacks against Syracuse (Sept. 19), at Florida State (Nov. 7) and at Georgia Tech (Dec. 10).

2019 (REDSHIRT FRESHMAN): Played in all 13 games as a reserve defensive end ... Totaled 14 tackles, four tackles for loss and two sacks ... Had a season-best two tackles for loss against UCF (Sept. 19) ... Had a season-high three total stops on two occasions: at Duke (Oct. 5) and at Syracuse (Oct. 18) ... Had sacks at Georgia Tech (Nov. 2) and at Syracuse.

2018 (FRESHMAN): Played in three games as a true freshman, preserving a redshirt ... Made appearances at defensive end against Virginia Tech (Nov. 10), vs. Clemson (Dec. 1) in the ACC Championship and vs. Stanford (Dec. 31) in the Sun Bowl ... Had one tackle against the Hokies.

HIGH SCHOOL: Considered one of the top defensive linemen in Maryland ... Rated the No. 1 strong-side defensive end in the state by Rivals ... Rated the No. 11 overall prospect in Maryland by ESPN, No. 12 by Rivals and No. 14 by 247Sports ... Played on both sides of the ball for head coach Elijah Brooks at DeMatha Catholic High School in Hyattsville, Md. ... Excelled as a pass rusher, compiling eight sacks as a senior ... Also was a starter at tight end ... Earned All-Washington Catholic Athletic Conference honors ... Helped DeMatha to a combined 18-5 record (.783) over his final two varsity seasons ... As a junior, DeMatha finished 12-0, capturing the WCAC title and finishing No. 4 in the USA TODAY Super 25 high school rankings ... Selected to play in the Maryland Crab Bowl All-Star Game (Washington D.C. vs. Baltimore).

**PERSONAL:** Son of John and Tisa Morgan Jr. ... Has one brother and one sister... Father, John, played football at Bowie State ... Grandfather played basketball and ran track at Alabama A&M ... Birthdate: June 6, 2000.

			RE	EG	UL	AR	SE	EAS	ON	DE	FEN	SIV	Έ S	STA	ΙΤ	STI	CS	}									
							TA	CKLES	6			IN	ITERO	EPTI	ONS			0. F	UMB				ST			MIS	С
DATE	TEAM	GP	GS	TK	S	Α	TFL	YDS	SK	YDS	QBH	NO	YDS	LG	TD	PD	FF	FR	TD	YDS	TK	S	Α	FF	FR	S	Α
2018	Pittsburgh	0	0	1	1	0	0	0	0.0	0.0	0	0	0	0	0	0	0	0	0	0	0	0	0	0	0	0	0
2019	Pittsburgh	0	0	14	8	6	4	4	2.0	7.0	0	0	0	0	0	1	0	0	0	0	0	0	0	0	0	0	0
2020	Pittsburgh	0	0	14	9	5	7	8	5.0	33.0	0	0	0	0	0	0	0	0	0	0	0	0	0	0	0	0	0
2021	Pittsburgh	13	2	27	17	10	6	6	5.5	34.0	0	0	0	0	0	1	1	0	0	0	0	0	0	0	0	0	0
2022	Pittsburgh	12	5	19	11	8	5	5	2.5	20.0	0	0	0	0	0	0	2	0	0	0	0	0	0	0	0	0	0
TOTALS	3	25	7	75	46	29	22	24	15.0	94.0	0	0	0	0	0	2	3	0	0	0	0	0	0	0	0	0	0

## **SINGLE-GAME HIGHS: DEFENSIVE**

Total Tackles 4 vs. West Virginia, Sep 01, 2022

4 vs. Miami (FL), Oct 30, 2021 3 vs. North Carolina, Nov 11, 2021

3 at Duke, Nov 06, 2021

...5 more at 3.

Solo Tackles 3 vs. West Virginia, Sep 01, 2022

3 vs. Miami (FL), Oct 30, 2021 2 vs. Virginia Tech, Oct 08, 2022 2 at Wake Forest, Dec 04, 2021

...6 more at 2.

Sacks 1.5 at Virginia, Nov 12, 2022

1.5 vs. Virginia, Nov 20, 20211.0 vs. West Virginia, Sep 01, 20221.0 vs. North Carolina, Nov 11, 2021

...10 more at 1.0.

Passes Defensed 1 vs. New Hampshire, Sep 25, 2021

1 vs. Miami (FL), Oct 26, 2019

Forced Fumbles 1 vs. Virginia Tech, Oct 08, 2022

1 vs. West Virginia, Sep 01, 2022

1 at Michigan St., Dec 30, 2021

Tackles For Loss 3 vs. West Virginia, Sep 01, 2022

2 at Georgia Tech, Oct 02, 2021 2 vs. UCF, Sep 21, 2019 1 at Virginia, Nov 12, 2022

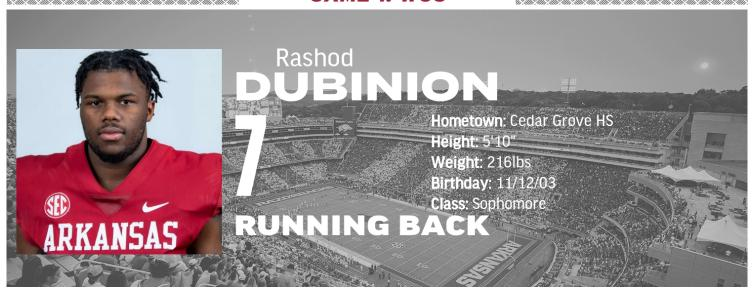
1 vs. Rhode Island, Sep 24, 2022

...13 more at 1.

2022 GAME-BY-GAME REGULAR SEASON STATISTICS (PITTSBURGH)

						T.	ACKL	ES			I	NTERC	EPT	ONS			0. F	UMB				ST			MIS	C		
DATE	OPPONENT	P/S	TK	S	Α	SK	YDS	TFL	YDS	QBH	NO	YDS	LG	TD	PD	FF	FR	TD	YDS	ΤK	S	Α	FF	FR	S	Α	W/L	SCORE
12/30	at UCLA										DID	NOT F	PLAY	(NON	I-INJ	URY)											W	37-35
09/01	West Virginia	Р	4	3	1	1.0	7.0	3	3	0	0	0	0	0	0	1	0	0	0	0	0	0	0	0	0	0	W	38-31
09/10	Tennessee	S	2	1	1	0.0	0.0	0	0	0	0	0	0	0	0	0	0	0	0	0	0	0	0	0	0	0	L	27-34+
09/17	at Western Mich.	S	0	0	0	0.0	0.0	0	0	0	0	0	0	0	0	0	0	0	0	0	0	0	0	0	0	0	W	34-13
09/24	Rhode Island	S	2	1	1	0.0	0.0	1	1	0	0	0	0	0	0	0	0	0	0	0	0	0	0	0	0	0	W	45-24
10/01	Georgia Tech	Р	1	1	0	0.0	0.0	0	0	0	0	0	0	0	0	0	0	0	0	0	0	0	0	0	0	0	L	21-26
10/08	Virginia Tech	Р	2	2	0	0.0	0.0	0	0	0	0	0	0	0	0	1	0	0	0	0	0	0	0	0	0	0	W	45-29
10/22	at Louisville	Р	2	1	1	0.0	0.0	0	0	0	0	0	0	0	0	0	0	0	0	0	0	0	0	0	0	0	L	10-24
10/29	at North Carolina	Р	1	0	1	0.0	0.0	0	0	0	0	0	0	0	0	0	0	0	0	0	0	0	0	0	0	0	L	24-42
11/05	Syracuse	Р	0	0	0	0.0	0.0	0	0	0	0	0	0	0	0	0	0	0	0	0	0	0	0	0	0	0	W	19-9
11/12	at Virginia	Р	2	1	1	1.5	13.0	1	1	0	0	0	0	0	0	0	0	0	0	0	0	0	0	0	0	0	W	37-7
11/19	Duke	S	2	0	2	0.0	0.0	0	0	0	0	0	0	0	0	0	0	0	0	0	0	0	0	0	0	0	W	28-26
11/26	at Miami (FL)	S	1	1	0	0.0	0.0	0	0	0	0	0	0	0	0	0	0	0	0	0	0	0	0	0	0	0	W	42-16
2022 TO	TALS	12-5	19	11	8	2.5	20.0	5	5	0	0	0	0	0	0	2	0	0	0	0	0	0	0	0	0	0	9-4	

+ - Overtime



2022 (FRESHMAN): Played in all 13 games as a true freshman, starting the AutoZone Liberty Bowl victory over Kansas (Dec. 28) .... Ran for 293 yards (fourth on the team) and five touchdowns (third-most on team) on 71 carries ... Added 12 catches for 108 yards and a score ... Made his collegiate debut in win over Cincinnati (Sept. 3) with two carries for 16 yards and a reception for 29 yards ... Carried the ball eight times for 15 yards and his first career touchdown, a one-yard run in win vs. South Carolina (Sept. 10) ... Ran for five yards on two carries in victory vs. Missouri State (Sept. 17) ... Ran for 17 yards on two carries vs. Texas A&M (Sept. 24) ... Gained 10 yards on four carries and hauled in one pass for 14 yards vs. Alabama (Oct. 1) ... Ran for a then career-best 28 yards on seven carries at Mississippi State (Oct. 8) ... Caught a career-best four passes for 40 yards and his first career receiving touchdown in win at BYU (Oct. 15), adding 16 yards rushing on four carries ... Scored twice on just five carries and 11 yards in win at Auburn (Oct. 29) ... Ran for 40 yards on six carries in win vs. Ole Miss (Nov. 19) ... Gained 26 yards on six carries at Missouri (Nov. 25) ... Produced his best game of the season in win over Kansas, running for 112 yards and two touchdowns on 20 carries to go with three receptions for 19 yards.

HIGH SCHOOL: Enrolled early at Arkansas and participated in spring practices ... Rated a four-star prospect by Rivals and a three-star prospect by 247Sports and ESPN ... The No. 37 player in Georgia and No. 21 athlete in the nation according to 247Sports ... Played for head coach John Adams at Cedar Grove High School ... Won a state championship, helping the team to a 12-3 record as a senior ... Ran 180 times for 1,565 yards (8.7 ypc) and 22 touchdowns and added 10 catches for 149 yards (14.9 ypc) with a touchdown ... Contributed three kick-off returns for 205 yards (68.3 ypr) and a touchdown ... As a junior rushed 72 times for 536 yards (7.4 ypc) and nine touchdowns and caught eight passes for 129 yards (16.1 ypc) and three touchdowns ... As a freshman, played for head coach Jimmy Smith at Cedar Grove, who is now Arkansas' running backs coach ... Totaled 61 rushes for 501 yards (8.2 ypc) and seven touchdowns and returned two punts for touchdowns on a 14-1 team that won the state championship ... CHOSE ARKANSAS OVER: Georgia, Baylor, Florida, Auburn, Ole Miss and others.

PERSONAL: Son of Byron Scott and Lawanda Dubinion ... Has two brothers, Jaquez and Armond, and two sisters, Arkeyviondra and Neeoriyah ... Born November 12, 2003.

### REGULAR SEASON RUSHING/RECEIVING STATISTICS

					RU	SHING				REC	EIVING		
DATE	TEAM	GP	GS	NO.	YDS.	AVG.	LG	TD	NO.	YDS.	AVG.	LG	TD
2022	Arkansas	13	1	71	293	4.1	26	5	12	108	9.0	29	1
TOTALS	6	13	1	71	293	4.1	26	5	12	108	9.0	29	1

## REGULAR SEASON RETURN STATISTICS

			KICKOFF	RETURNS					PUNT RETUI	RNS		
DATE	TEAM	RET.	YDS.	AVG.	LG	TD	NO.	FC	YDS.	AVG.	LG	TD
2022	Arkansas	0	0	0.0	0	0	1	0	3	3.0	3	0
TOTALS	3	0	0	0.0	0	0	1	0	3	3.0	3	0

### SINGLE-GAME HIGHS: RUSHING/RECEIVING

Rush Attempts 20 vs. Kansas, Dec 28, 2022

8 vs. South Carolina, Sep 10, 2022 7 at Mississippi St., Oct 08, 2022 6 vs. Ole Miss, Nov 19, 2022

5 at Auburn, Oct 29, 2022

Rushing Yards 112 vs. Kansas, Dec 28, 2022

40 vs. Ole Miss, Nov 19, 2022 28 at Mississippi St., Oct 08, 2022 17 at Texas A&M, Sep 24, 2022 16 at BYU, Oct 15, 2022

...1 more at 16.

Rushing Average 5.6 vs. Kansas, Dec 28, 2022

4.0 at Mississippi St., Oct 08, 2022 1.9 vs. South Carolina, Sep 10, 2022

Rushing TDs 2 vs. Kansas, Dec 28, 2022

2 at Auburn, Oct 29, 2022

1 vs. South Carolina, Sep 10, 2022

Receptions 4 at BYU, Oct 15, 2022

3 vs. Kansas, Dec 28, 2022 1 vs. Ole Miss, Nov 19, 2022 1 vs. LSU, Nov 12, 2022 1 vs. Alabama, Oct 01, 2022

...1 more at 1.

Receiving Yards 40 at BYU, Oct 15, 2022

29 vs. Cincinnati, Sep 03, 2022 19 vs. Kansas, Dec 28, 2022 14 vs. Alabama, Oct 01, 2022 1 vs. LSU, Nov 12, 2022 Receiving Average 10.0 at BYU, Oct 15, 2022

6.3 vs. Kansas, Dec 28, 2022

Receiving TDs 1 at BYU, Oct 15, 2022

All-Purpose Yards 134 vs. Kansas, Dec 28, 2022

56 at BYU, Oct 15, 2022 45 vs. Cincinnati, Sep 03, 2022 39 vs. Ole Miss, Nov 19, 2022 28 at Mississippi St., Oct 08, 2022

Punt Return Yards
Punt Returns

3 vs. Kansas, Dec 28, 2022 1 vs. Kansas, Dec 28, 2022

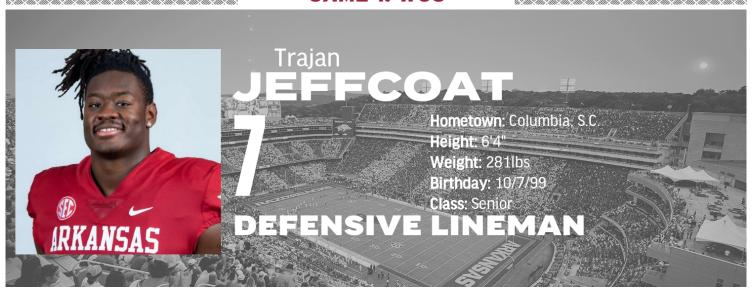
100-YARD RUSHING GAMES (1): REGULAR SEASON

DATE	TEAM	ATT.	YDS.	AVG.	LG	TD
12/28/22	KANSAS	20	112	5.6	26	2

## 2022 GAME-BY-GAME REGULAR SEASON STATISTICS (ARKANSAS)

				RU	SHING				REC	EIVING				
DATE	OPPONENT	P/S	NO.	YDS.	AVG.	LG	TD	NO.	YDS.	AVG.	LG	TD	W/L	SCORE
12/28	Kansas	S	20	112	5.6	26	2	3	19	6.3	8	0	W	55-53+
09/03	Cincinnati	Р	2	16	8.0	13	0	1	29	29.0	29	0	W	31-24
09/10	South Carolina	Р	8	15	1.9	4	1	0	0	0.0	0	0	W	44-30
09/17	Missouri St.	Р	2	6	3.0	5	0	0	0	0.0	0	0	W	38-27
09/24	at Texas A&M	Р	2	17	8.5	14	0	0	0	0.0	0	0	L	21-23
10/01	Alabama	Р	4	10	2.5	11	0	1	14	14.0	14	0	L	26-49
10/08	at Mississippi St.	Р	7	28	4.0	12	0	0	0	0.0	0	0	L	17-40
10/15	at BYU	Р	4	16	4.0	11	0	4	40	10.0	17	1	W	52-35
10/29	at Auburn	Р	5	11	2.2	5	2	0	0	0.0	0	0	W	41-27
11/05	Liberty	Р	2	-6	-3.0	0	0	0	0	0.0	0	0	L	19-21
11/12	LSU	Р	3	2	0.7	3	0	1	1	1.0	1	0	L	10-13
11/19	Ole Miss	Р	6	40	6.7	13	0	1	-1	-1.0	0	0	W	42-27
11/25	at Missouri	Р	6	26	4.3	12	0	1	6	6.0	6	0	L	27-29
2022 TO	TALS	13-1	71	293	4.1	26	5	12	108	9.0	29	1	7-6	

+ - Overtime



2023 Preseason Fourth-Team All-SEC (Phil Steele) 2020 First-Team All-SEC (AP, Coaches) 2020, 2021 SEC Academic Honor Roll

#### At Missouri

**2022 (REDSHIRT SENIOR):** Saw action in all 13 games, making 11 starts, to run his total to 47 games in his career for the Tigers ... Finished the regular season with 21 total tackles, 2.5 TFLs and a sack ... Made three tackles and 0.5 tackles for loss at Auburn (Sept. 24) ... Had three tackles for loss and a sack against Georgia (Oct. 1) ... Recorded three tackles against Kentucky (Nov. 5) ... Transferred to Arkansas following the season and participated in spring practice.

2021 (REDSHIRT JUNIOR): Started all 13 games on the defensive line with 34 tackles, 23 of which were solo stops ... Racked up 10 tackles for loss for 56 yards ... Had 3.5 sacks and tied for the team lead with four QB hurries ... Forced a fumble in the season opener against Central Michigan (Sept. 4) and recovered a fumble against South Carolina (Nov. 13) ... Recorded 3.5 TFL against Florida (Nov. 20) to earn SEC Defensive Lineman of the Week honors.

2020 (REDSHIRT SOPHOMORE): First-team All-SEC selection by the Associated Press and the league's coaches ... Recorded 23 tackles, 6.0 TFL, 6.0 sacks, seven quarterback hurries and a forced fumble ... His 6.0 sacks led the team and 6.0 TFL ranked third on the squad ... Recorded sacks in six of 10 games ... Made three tackles and notched a sack in first action vs. No. 2 Alabama (Sept. 26) ... Made three tackles and had 1.0 sack at No. 20 Tennessee (Oct. 3) ... Registered 1.0 sack, three tackles and four quarterback hurries vs. No. 17/16 LSU (Oct. 10) ... Recorded four tackles and 1.0 sack against No. 12/10 Georgia (Dec. 12) ... Had a career-high five tackles and 1.0 sack vs. Arkansas (Dec. 5).

2019 (SOPHOMORE): Redshirted during his second season at Missouri.

2018 (FRESHMAN): Saw action in all 13 games ... Totaled seven tackles, including one quarterback sack, which came in the regular-season finale against Arkansas (Nov. 23) as the Tigers pitched their first conference shutout (38-0) since 2010 ... Made two tackles in Mizzou's Homecoming win over Memphis (Oct. 20).

HIGH SCHOOL: Rivals.com rated him as a three-star prospect at DE and the No. 19 prospect in the state of South Carolina ... 247Sports.com rated him a two-star prospect ... Participated in the South Carolina Shrine Bowl ... Guided Irmo to its first six-win season since 2013 as a senior in 2017 ... Led the team with 13.0 sacks and 23 additional quarterback hurries ... Finished third on the team with 72 tackles from his defensive end spot ... Forced three fumbles as a senior.

PERSONAL: Son of Tawanna Jeffcoat and Chatric Darby ... Has two siblings, Raniyah Williams and Fa'Quon Jeffcoat.

			RE	EG	UL	AR	SE	EAS	ON	DE	FEN	ISI\	/E S	STA	\TI	STI	CS	6									
							TA	CKLES	5			II	NTERC	EPTI	ONS			0. F	UMB				ST			MIS	SC
DATE	TEAM	GP	GS	TK	S	Α	TFL	YDS	SK	YDS	QBH	NO	YDS	LG	TD	PD	FF	FR	TD	YDS	TK	S	Α	FF	FR	S	Α
2018	Missouri	0	0	7	6	1	1	1	1.0	2.0	0	0	0	0	0	0	0	0	0	0	0	0	0	0	0	0	0
2020	Missouri	0	0	23	18	5	6	6	6.0	32.0	0	0	0	0	0	0	1	0	0	0	0	0	0	0	0	0	0
2021	Missouri	12	12	34	23	11	9	10	3.5	37.0	0	0	0	0	0	1	1	1	2	0	0	0	0	0	0	0	0
2022	Missouri	13	11	21	14	7	1	2	1.0	5.0	0	0	0	0	0	0	0	0	0	0	0	0	0	0	0	0	0
TOTALS	<b>i</b>	25	23	85	61	24	17	19.5	11.5	76.0	0	0	0	0	0	1	2	1	2	0	0	0	0	0	0	0	0

### SINGLE-GAME HIGHS: DEFENSIVE

5 at Arkansas, Nov 26, 2021 **Total Tackles** 

> 5 vs. Arkansas, Dec 05, 2020 4 vs. Florida, Nov 20, 2021 4 vs. Georgia, Dec 12, 2020 3 vs. Kentucky, Nov 05, 2022

...8 more at 3.

Solo Tackles 4 vs. Georgia, Dec 12, 2020

> 4 vs. Arkansas, Dec 05, 2020 3 vs. Florida, Nov 20, 2021 3 at Boston College, Sep 25, 2021

...1 more at 3.

Sacks 1.0 vs. Georgia, Oct 01, 2022

> 1.0 vs. Florida, Nov 20, 2021 1.0 vs. North Texas, Oct 09, 2021

...8 more at 1.0.

Passes Defensed 1 vs. North Texas, Oct 09, 2021 Forced Fumbles 1 vs. Central Mich., Sep 04, 2021

1 vs. Vanderbilt, Nov 28, 2020

Fumble Recoveries 1 vs. South Carolina, Nov 13, 2021 Tackles For Loss

3 vs. Florida, Nov 20, 2021

1 vs. Georgia, Oct 01, 2022

1 vs. South Carolina, Nov 13, 2021

1 at Georgia, Nov 06, 2021

...11 more at 1.

## 2022 GAME-BY-GAME REGULAR SEASON STATISTICS (MISSOURI)

						T.	ACKL	S			l II	NTERC	EPTI	ONS			0. F	UMB				ST			MIS	C		
DATE	OPPONENT	P/S	TK	s	Α	SK	YDS	TFL	YDS	QBH	NO	YDS	LG	TD	PD	FF	FR	TD	YDS	TK	S	Α	FF	FR	S	Α	W/L	SCORE
12/23	Wake Forest	S	0	0	0	0.0	0.0	0	0	0	0	0	0	0	0	0	0	0	0	0	0	0	0	0	0	0	L	17-27
09/01	Louisiana Tech	S	1	0	1	0.0	0.0	0	0	0	0	0	0	0	0	0	0	0	0	0	0	0	0	0	0	0	W	52-24
09/10	at Kansas St.	S	2	2	0	0.0	0.0	0	0	0	0	0	0	0	0	0	0	0	0	0	0	0	0	0	0	0	L	12-40
09/17	Abilene Christian	S	1	1	0	0.0	0.0	0	0	0	0	0	0	0	0	0	0	0	0	0	0	0	0	0	0	0	W	34-17
09/24	at Auburn	S	3	2	1	0.0	0.0	0	0	0	0	0	0	0	0	0	0	0	0	0	0	0	0	0	0	0	L	14-17+
10/01	Georgia	S	3	2	1	1.0	5.0	1	1	0	0	0	0	0	0	0	0	0	0	0	0	0	0	0	0	0	L	22-26
10/08	at Florida	S	1	1	0	0.0	0.0	0	0	0	0	0	0	0	0	0	0	0	0	0	0	0	0	0	0	0	L	17-24
10/22	Vanderbilt	S	1	0	1	0.0	0.0	0	0	0	0	0	0	0	0	0	0	0	0	0	0	0	0	0	0	0	W	17-14
10/29	at South Carolina	S	1	1	0	0.0	0.0	0	0	0	0	0	0	0	0	0	0	0	0	0	0	0	0	0	0	0	W	23-10
11/05	Kentucky	S	3	2	1	0.0	0.0	0	0	0	0	0	0	0	0	0	0	0	0	0	0	0	0	0	0	0	L	17-21
11/12	at Tennessee	Р	2	1	1	0.0	0.0	0	0	0	0	0	0	0	0	0	0	0	0	0	0	0	0	0	0	0	L	24-66
11/19	New Mexico St.	S	2	1	1	0.0	0.0	0	0	0	0	0	0	0	0	0	0	0	0	0	0	0	0	0	0	0	W	45-14
11/25	Arkansas	Р	1	1	0	0.0	0.0	0	0	0	0	0	0	0	0	0	0	0	0	0	0	0	0	0	0	0	W	29-27
2022 TC	TALS	13-11	21	14	7	1.0	5.0	1	2	0	0	0	0	0	0	0	0	0	0	0	0	0	0	0	0	0	6-7	

+ - Overtime



2022 (SOPHOMORE): Played in 12 games with seven starts, making a career-best 35 tackles with 2.5 tackles for loss and a forced fumble ... Recorded a pair of tackles in season-opening win over Cincinnati (Sept. 3) ... Earned his first start of the season vs. South Carolina (Sept. 10), making three tackles, including a sack, to go with a forced fumble in the victory ... Tallied a career-best 1.5 tackles for loss as part of five-tackle game vs. Missouri State (Sept. 17) ... Recorded six stops vs. Texas A&M (Sept. 24) ... Made three tackles vs. Alabama (Oct. 1) ... Logged a pair of tackles at Mississippi State (Oct. 8) ... Posted a career-high eight tackles vs. LSU (Nov. 12) ... Finished the season with three tackles at Missouri (Nov. 25) and one stop in victory over Kansas in the AutoZone Liberty Bowl (Dec. 28).

2021 (FRESHMAN): Appeared in 11 games with three starts as a true freshman ... Finished with 24 tackles with nine being solo and 15 being assisted stops ... Totaled two tackles for loss ... According to Pro Football Focus, saw action in 337 snaps with 269 coming on defense and 68 on special teams ... Registered six games with multiple tackles ... Recorded first career tackle in season opening win over Rice (Sept. 4) ... Finished with two stops including a tackle for loss against Georgia Southern (Sept. 18) ... Compiled four tackles, including a tackle for a loss at Georgia (Oct. 2) ... Made one solo stop against Ole Miss (Oct. 9) ... Filed one assisted tackle versus Auburn (Oct. 16) ... Made first career start, tallying two assisted stops in win over UAPB (Oct. 23) ... Logged second straight start and totaled three tackles in win over Mississippi State (Nov. 6) ... Recorded third consecutive start, finishing with a career high six tackles in road win at LSU (Nov. 13) ... Charted three stops at Alabama (Nov. 20) ... Totaled one solo stop in Outback Bowl win over Penn State (Jan. 1).

HIGH SCHOOL: Consensus three-star prospect by 247Sports, Rivals and ESPN ... Rated the No. 44 safety in the country by ESPN ... Played on both sides of the ball, seeing time at quarterback, wide receiver, running back, cornerback and safety for head coach Jamie Abrams at Cedartown High School ... Named the No. 26 player in Georgia by 247Sports ... As a senior, rushed 48 times for 347 yards (7.2 ypc) and five touchdowns, made 17 receptions for 336 yards (19.8 ypc) and three touchdowns, while also adding 17 tackles, three interceptions, a pass deflection, a forced fumble and a fumble recovery ... As a senior, won a Region 7A-4 Conference championship ... CHOSE ARKANSAS OVER: South Carolina, Georgia Tech, Oklahoma, Kansas State, Virginia and others.

PERSONAL: Born July 22, 2003

			RE	EG	UL	AR	SE	AS	ON	DE	FEN	ISI	VE S	STA	٩TI	ST	ICS	3									
							TA	CKLES				- 1	NTERC	EPTI	ONS			0. F	UMB				ST			MIS	C
DATE	TEAM	GP	GS	TK	S	Α	TFL	YDS	SK	YDS	QBH	NO	YDS	LG	TD	PD	FF	FR	TD	YDS	TK	S	Α	FF	FR	S	Α
2021	Arkansas	11	3	24	9	15	2	2	0.0	0.0	0	0	0	0	0	0	0	0	0	0	0	0	0	0	0	0	0
2022	Arkansas	12	7	35	18	17	2	2	1.5	8.0	0	0	0	0	0	0	1	0	0	0	0	0	0	0	0	0	0
TOTALS		23	10	59	27	32	4	4.5	1.5	8.0	0	0	0	0	0	0	1	0	0	0	0	0	0	0	0	0	0

### SINGLE-GAME HIGHS: DEFENSIVE

8 vs. LSU, Nov 12, 2022 **Total Tackles** 

6 at Texas A&M, Sep 24, 2022

6 at LSU, Nov 13, 2021

5 vs. Missouri St., Sep 17, 2022

4 at Georgia, Oct 02, 2021

3 vs. LSU, Nov 12, 2022 Solo Tackles

3 at Texas A&M, Sep 24, 2022

3 vs. South Carolina, Sep 10, 2022

2 vs. Alabama, Oct 01, 2022

...2 more at 2.

1.0 vs. South Carolina, Sep 10, 2022 Sacks

0.5 vs. Missouri St., Sep 17, 2022

Forced Fumbles 1 vs. South Carolina, Sep 10, 2022

Tackles For Loss 1 vs. Missouri St., Sep 17, 2022

1 vs. South Carolina, Sep 10, 2022

1 at Georgia, Oct 02, 2021

...1 more at 1.



# 2022 GAME-BY-GAME REGULAR SEASON STATISTICS (ARKANSAS)

						T/	CKLE	S			11	NTERC	EPTI	ONS			0. F	UMB				ST			MIS	C		
DATE	OPPONENT	P/S	TK	S	Α	SK	YDS	TFL	YDS	QBH	NO	YDS	LG	TD	PD	FF	FR	TD	YDS	TK	S	Α	FF	FR	S	Α	W/L	SCORE
12/28	Kansas	Р	1	1	0	0.0	0.0	0	0	0	0	0	0	0	0	0	0	0	0	0	0	0	0	0	0	0	W	55-53+
09/03	Cincinnati	Р	2	1	1	0.0	0.0	0	0	0	0	0	0	0	0	0	0	0	0	0	0	0	0	0	0	0	W	31-24
09/10	South Carolina	S	3	3	0	1.0	6.0	1	1	0	0	0	0	0	0	1	0	0	0	0	0	0	0	0	0	0	W	44-30
09/17	Missouri St.	S	5	2	3	0.5	2.0	1	1	0	0	0	0	0	0	0	0	0	0	0	0	0	0	0	0	0	W	38-27
09/24	at Texas A&M	S	6	3	3	0.0	0.0	0	0	0	0	0	0	0	0	0	0	0	0	0	0	0	0	0	0	0	L	21-23
10/01	Alabama	S	3	2	1	0.0	0.0	0	0	0	0	0	0	0	0	0	0	0	0	0	0	0	0	0	0	0	L	26-49
10/08	at Mississippi St.	S	2	0	2	0.0	0.0	0	0	0	0	0	0	0	0	0	0	0	0	0	0	0	0	0	0	0	L	17-40
10/15	at BYU										DID I	NOT P	LAY (	NON	-INJl	JRY)											W	52-35
10/29	at Auburn	Р	0	0	0	0.0	0.0	0	0	0	0	0	0	0	0	0	0	0	0	0	0	0	0	0	0	0	W	41-27
11/05	Liberty	Р	2	1	1	0.0	0.0	0	0	0	0	0	0	0	0	0	0	0	0	0	0	0	0	0	0	0	L	19-21
11/12	LSU	S	8	3	5	0.0	0.0	0	0	0	0	0	0	0	0	0	0	0	0	0	0	0	0	0	0	0	L	10-13
11/19	Ole Miss	Р	0	0	0	0.0	0.0	0	0	0	0	0	0	0	0	0	0	0	0	0	0	0	0	0	0	0	W	42-27
11/25	at Missouri	S	3	2	1	0.0	0.0	0	0	0	0	0	0	0	0	0	0	0	0	0	0	0	0	0	0	0	L	27-29
2022 TO	TALS	12-7	35	18	17	1.5	8.0	2	2	0	0	0	0	0	0	1	0	0	0	0	0	0	0	0	0	0	7-6	

<sup>+ -</sup> Overtime



2020, 2021, 2022 Fall SEC Academic Honor Roll

2022 (REDSHIRT JUNIOR): Missed the entire season after enduring a knee injury near the end of spring practice.

2021 (REDSHIRT SOPHOMORE): Appeared in all 13 games totaling 24 tackles, three tackles for loss, one sack and one pass break-up ... Registered five games with multiple tackles ... According to Pro Football Focus, played in 262 snaps with 244 at defensive line and 18 on special teams ... Made a career high six tackles and 0.5 tackles for loss in season opening win over Rice (Sept. 4) ... Made one assisted stop and broke up one pass in win against Texas (Sept. 11) ... Collected four tackles in victory versus Georgia Southern (Sept. 18) ... Recorded one stop in win over Texas A&M (Sept. 25) ... Made two stops against Georgia (Oct. 2) ... Filed one assisted stop at Ole Miss (Oct. 09) ... Logged one solo stop against Auburn (Oct. 16) ... Finished with three tackles in win over UAPB (Oct. 23) ... Made first career sack in road victory over LSU (Nov. 13) ... Totaled one tackle for loss at Alabama (Nov. 20) ... Posted three assisted stops in win against Missouri (Nov. 26).

strong>REDSHIRT FRESHMAN (2020): Played in eight games and made one start against LSU (Nov. 21) ... Totaled 11 tackles (four solo) and one pass broken up ... Made two stops in the season opener and broke up a pass against Georgia (Sept. 26) ... Had one tackle at Texas A&M (Oct. 31) ... Totaled a career-high three tackles in the win against Tennessee (Nov. 7) ... Wrapped up one tackle at Florida (Nov. 14) ... Tied career-high with three stops against LSU (Nov. 21) ... Registered one tackle in the season finale against Alabama (Dec. 12) ... According to Pro Football Focus, played in 155 defensive and 10 special teams snaps ... Posted a season-best defensive game grade of 71.1 against Georgia ... Recorded three games with a tackling grade over 70.

FRESHMAN (2019): Did not play during the 2019 season.

HIGH SCHOOL: Three-star prospect by Rivals, 247Sports and ESPN ... Rated as the No. 30 defensive tackle in the country by Rivals ... Ranked No. 51 overall in the state of Texas by 247Sports ... Four-year varsity letterwinner at Mansfield Legacy High School in Mansfield, Texas ... Tallied 28 total tackles, eight for loss with four sacks, 15 quarterback hurries and a forced fumble in 2018 ... Invited to play in the Offense-Defense All-American Bowl on Dec. 31 ... Racked up 63 total tackles, 38 solo, with 14 for loss as a junior in 2017 ... Posted seven sacks with a forced fumble, helping the Broncos to a 10-3 overall record and a berth in the Texas High School Football 5A-II semifinals ... Had 66 tackles, 39 solo, with six for loss, all sacks, and seven QBH as a sophomore on the 11-3 state quarterfinal Mansfield Legacy squad ... CHOSE ARKANSAS OVER: Florida, Michigan State, Oklahoma State, Purdue, TCU, Texas, Texas Tech, Wisconsin and others.

PERSONAL: Taurean Carter (tour-ee-an) ... Born March 5, 2001 ... Son of Chantal Brown and Taurean Carter Sr. ... Has four siblings, Z'Kharyah, Anthony, Don and Natilya.

			RE	ΞG	UL	AR	SE	AS	ON	DE	FEN	ISI	VE S	STA	۱T۶	ST	ICS	3									
							TA	CKLES				II	NTERC	EPTI	ONS			0. F	UMB				ST			MIS	C
DATE	TEAM	GP	GS	TK	S	Α	TFL	YDS	SK	YDS	QBH	NO	YDS	LG	TD	PD	FF	FR	TD	YDS	TK	S	Α	FF	FR	S	Α
2020	Arkansas	0	0	11	4	7	0	0	0.0	0.0	0	0	0	0	0	1	0	0	0	0	0	0	0	0	0	0	0
2021	Arkansas	13	0	24	6	18	2	3	1.0	2.0	0	0	0	0	0	1	0	0	0	0	0	0	0	0	0	0	0
2022	Arkansas	0	0	0	0	0	0	0	0.0	0.0	0	0	0	0	0	0	0	0	0	0	0	0	0	0	0	0	0
TOTALS		13	0	35	10	25	2	3	1.0	2.0	0	0	0	0	0	2	0	0	0	0	0	0	0	0	0	0	0

### SINGLE-GAME HIGHS: DEFENSIVE

Total Tackles 6 vs. Rice, Sep 04, 2021

4 vs. Ga. Southern, Sep 18, 2021

3 vs. Missouri, Nov 26, 2021 3 vs. Ark.-Pine Bluff, Oct 23, 2021

 $3\ vs.\ LSU,\ Nov\ 21,\ 2020$ 

...1 more at 3.

Solo Tackles 1 at LSU, Nov 13, 2021

1 vs. Ark.-Pine Bluff, Oct 23, 2021

1 vs. Auburn, Oct 16, 2021

...7 more at 1.

Sacks 1.0 at LSU. Nov 13, 2021

Passes Defensed 1 vs. Texas, Sep 11, 2021

1 vs. Georgia, Sep 26, 2020

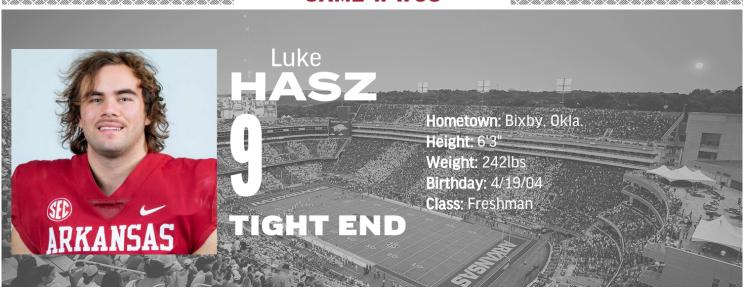
Tackles For Loss 1 at LSU, Nov 13, 2021

1 vs. Ark.-Pine Bluff, Oct 23, 2021

# 2021 GAME-BY-GAME REGULAR SEASON STATISTICS (ARKANSAS)

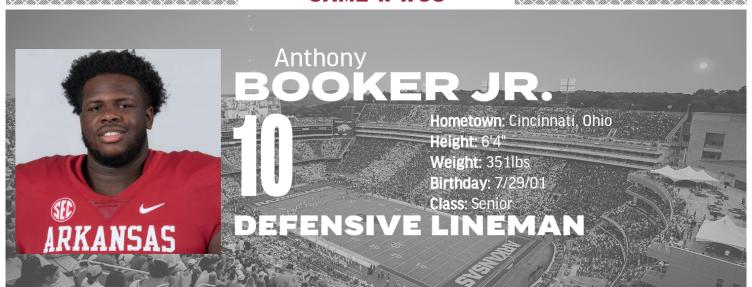
						T.	ACKLE	S			11	NTERO	CEPT	ONS			0. F	UMB				ST			MIS	C		
DATE	OPPONENT	P/S	TK	s	Α	SK	YDS	TFL	YDS	QBH	NO	YDS	LG	TD	PD	FF	FR	TD	YDS	ΤK	s	Α	FF	FR	s	Α	W/L	SCORE
09/04	Rice	Р	6	1	5	0.0	0.0	0	0	0	0	0	0	0	0	0	0	0	0	0	0	0	0	0	0	0	W	38-17
09/11	Texas	Р	1	0	1	0.0	0.0	0	0	0	0	0	0	0	1	0	0	0	0	0	0	0	0	0	0	0	W	40-21
09/18	Ga. Southern	Р	4	1	3	0.0	0.0	0	0	0	0	0	0	0	0	0	0	0	0	0	0	0	0	0	0	0	W	45-10
10/02	at Georgia	Р	2	1	1	0.0	0.0	0	0	0	0	0	0	0	0	0	0	0	0	0	0	0	0	0	0	0	L	0-37
10/09	at Ole Miss	Р	1	0	1	0.0	0.0	0	0	0	0	0	0	0	0	0	0	0	0	0	0	0	0	0	0	0	L	51-52
09/25	Texas A&M	Р	1	0	1	0.0	0.0	0	0	0	0	0	0	0	0	0	0	0	0	0	0	0	0	0	0	0	W	20-10
11/06	Mississippi St.	Р	0	0	0	0.0	0.0	0	0	0	0	0	0	0	0	0	0	0	0	0	0	0	0	0	0	0	W	31-28
10/16	Auburn	Р	1	1	0	0.0	0.0	0	0	0	0	0	0	0	0	0	0	0	0	0	0	0	0	0	0	0	L	23-38
10/23	ArkPine Bluff	Р	3	1	2	0.0	0.0	1	1	0	0	0	0	0	0	0	0	0	0	0	0	0	0	0	0	0	W	45-3
11/13	at LSU	Р	1	1	0	1.0	2.0	1	1	0	0	0	0	0	0	0	0	0	0	0	0	0	0	0	0	0	W	16-13+
11/26	Missouri	Р	3	0	3	0.0	0.0	0	0	0	0	0	0	0	0	0	0	0	0	0	0	0	0	0	0	0	W	34-17
11/20	at Alabama	Р	1	0	1	0.0	0.0	0	0	0	0	0	0	0	0	0	0	0	0	0	0	0	0	0	0	0	L	35-42
01/01	Penn St.	Р	0	0	0	0.0	0.0	0	0	0	0	0	0	0	0	0	0	0	0	0	0	0	0	0	0	0	W	24-10
2021 TO	TALS	13-0	24	6	18	1.0	2.0	2	3	0	0	0	0	0	1	0	0	0	0	0	0	0	0	0	0	0	9-4	

<sup>+ -</sup> Overtime



High School: Enrolled early at Arkansas in order to go through spring practice ... A consensus four-star prospect according to 247Sports, Rivals, ESPN and On3 ... No. 87 prospect in ESPN 300 rankings ... No. 182 prospect in Top247 rankings ... Rated the No. 2 player in Oklahoma and the No. 3 tight end in the country by ESPN ... No. 4 player in Oklahoma and the No. 9 tight end nationally according to 247Sports Composite ... Played for head coach Loren Montgomery at Bixby High School in Bixby, Okla. ... As a sophomore on varsity, recorded 32 catches for 703 yards (22.0 ypc) and nine touchdowns ... Also rushed for a pair of two-point conversions ... As a junior, hauled in 33 passes for 436 yards (13.2 ypc) and two touchdowns ... As a senior, tallied 35 receptions for 597 yards (17.1 ypc) and nine touchdowns ... Also rushed for a 17-yard touchdown and caught three two-point conversions ... CHOSE ARKANSAS OVER: Alabama, Baylor, Colorado, Florida State, Iowa State, Kansas, Kansas State, LSU, Miami (FL), Michigan, Michigan State, Missouri, Nebraska, Ohio State, Oklahoma, Oklahoma State, Ole Miss, Oregon, Penn State, South Carolina, TCU, Tennessee, Texas, Texas A&M, Texas Tech, USC, Utah and others.

Personal: Son of Darren and Stacy Hasz ... Has two siblings, Dylan and Jenna ... Twin brother, Dylan, is also a member of the Razorbacks' 2023 signing class ... Birthdate: April 19, 2004.



#### At Maryland

2022 (REDSHIRT JUNIOR): Tallied a career-best two tackles for loss including an eight-yard sack vs. Rutgers (11/26)... Earned first start of his career at Wisconsin (11/5), matching career high with six tackles (two solo)... Notched first sack of career for a 15-yard loss and forced two fumbles at #4 Michigan (9/24)... Recorded a career-best six tackles (four solo) and a tackle for loss vs. SMU (9/17)... Tallied first career pass breakup in season opening win over Buffalo (9/3)

2021 (REDSHIRT SOPHOMORE): Appeared in 10 of 13 games ... Totaled nine tackles (seven solo) and one tackle for loss for two yards ... Secured tackle for loss in New Era Pinstripe Bowl vs. Virginia Tech (12/29) ... Posted two solo tackles vs. #8 Michigan (11/20) and Indiana (10/30) ... Tallied three tackles (two solo) vs. Kent State (9/25)

2020 (REDSHIRT FRESHMAN): Appeared in four of five games ... Totaled seven tackles (four solo) and 1.5 tackles for loss ... Posted one tackle in each of the Rutgers (12/12), Indiana (11/28) and Minnesota (10/30) games ... Had career day in season opener at Northwestern (10/24), tallying four tackles (two solo) and a team-best 1.5 tackles for loss.

2019 (FRESHMAN): Appeared in three games (Howard, 8/31; at #17 Minnesota, 10/26; #14 Michigan, 11/2) ... Tallied three tackles (two solo) and one tackle for loss ... Had an assisted tackle at #17 Minnesota (10/26) ... In career debut vs. Howard (8/31), recorded two tackles including one for loss.

HIGH SCHOOL: Consensus three-star recruit across all recruiting outlets ... Second-team all-state selection ... Cincinnati Enquirer Division II Defensive Player of the Year as a senior ... As a sophomore racked up 40 tackles and 3.5 sacks ... Chose Maryland over Rutgers, Pitt, Kentucky and Indiana.

PERSONAL: Son of Anthony, and Marsha Booker ... Has three siblings: Aubrey, Ashley and Andrew ... Dad, Anthony, played football at Indiana State ('91) ... Was an Eagle Scout.

			RE	EG	UL	AR	SE	AS	ON	DE	FEN	ISI'	VE S	STA	۱T	ST	ICS	3									
							TA	CKLES	;			I	NTERC	EPTI	ONS			0. F	UMB				ST			MIS	С
DATE	TEAM	GP	GS	TK	S	Α	TFL	YDS	SK	YDS	QBH	NO	YDS	LG	TD	PD	FF	FR	TD	YDS	TK	S	Α	FF	FR	S	Α
2019	Maryland	0	0	3	2	1	1	1	0.0	0.0	0	0	0	0	0	0	0	0	0	0	0	0	0	0	0	0	0
2020	Maryland	0	0	14	9	5	2	3	0.0	0.0	0	0	0	0	0	0	0	0	0	0	0	0	0	0	0	0	0
2021	Maryland	10	0	9	7	2	1	1	0.0	0.0	0	0	0	0	0	0	0	0	0	0	0	0	0	0	0	0	0
2022	Maryland	13	2	27	17	10	5	5	2.0	23.0	0	0	0	0	0	1	2	0	0	0	0	0	0	0	0	0	0
TOTALS	,	23	2	53	35	18	9	10	2.0	23.0	0	0	0	0	0	1	2	0	0	0	0	0	0	0	0	0	0

## 2022 GAME-BY-GAME REGULAR SEASON STATISTICS (MARYLAND)

						TA	CKLE	S			II.	ITERC	EPTI	ONS			0. F	UMB				ST			MIS	C		
DATE	OPPONENT	P/S	TK	S	Α	SK	YDS	TFL	YDS	QBH	NO	YDS	LG	TD	PD	FF	FR	TD	YDS	TK	S	Α	FF	FR	S	Α	W/L	SCORE
12/30	at NC State	S	2	1	1	0.0	0.0	1	1	0	0	0	0	0	0	0	0	0	0	0	0	0	0	0	0	0	W	16-12
09/03	Buffalo	Р	0	0	0	0.0	0.0	0	0	0	0	0	0	0	1	0	0	0	0	0	0	0	0	0	0	0	W	31-10
09/10	at Charlotte	Р	1	1	0	0.0	0.0	0	0	0	0	0	0	0	0	0	0	0	0	0	0	0	0	0	0	0	W	56-21
09/17	SMU	Р	6	5	1	0.0	0.0	1	1	0	0	0	0	0	0	0	0	0	0	0	0	0	0	0	0	0	W	34-27
09/24	at Michigan	Р	2	2	0	1.0	15.0	1	1	0	0	0	0	0	0	2	0	0	0	0	0	0	0	0	0	0	L	27-34
10/01	Michigan St.	Р	0	0	0	0.0	0.0	0	0	0	0	0	0	0	0	0	0	0	0	0	0	0	0	0	0	0	W	27-13
10/08	Purdue	Р	0	0	0	0.0	0.0	0	0	0	0	0	0	0	0	0	0	0	0	0	0	0	0	0	0	0	L	29-31
10/15	at Indiana	Р	1	1	0	0.0	0.0	0	0	0	0	0	0	0	0	0	0	0	0	0	0	0	0	0	0	0	W	38-33
10/22	Northwestern	Р	2	1	1	0.0	0.0	0	0	0	0	0	0	0	0	0	0	0	0	0	0	0	0	0	0	0	W	31-24
11/05	at Wisconsin	S	6	2	4	0.0	0.0	0	0	0	0	0	0	0	0	0	0	0	0	0	0	0	0	0	0	0	L	10-23
11/12	at Penn St.	Р	3	1	2	0.0	0.0	0	0	0	0	0	0	0	0	0	0	0	0	0	0	0	0	0	0	0	L	0-30
11/19	Ohio St.	Р	2	1	1	0.0	0.0	0	0	0	0	0	0	0	0	0	0	0	0	0	0	0	0	0	0	0	L	30-43
11/26	Rutgers	Р	2	2	0	1.0	8.0	2	2	0	0	0	0	0	0	0	0	0	0	0	0	0	0	0	0	0	W	37-0
2022 TO	TALS	13-2	27	17	10	2.0	23.0	5	5	0	0	0	0	0	1	2	0	0	0	0	0	0	0	0	0	0	8-5	



#### At Baylor

2022 (REDSHIRT SENIOR): Earned Second-Team All-Big 12 honors from the Associated Press and Pro Football Network ... Also named Fourth-Team All-Big 12 by Phil Steele and earned honorable mention all-league honors from the league's coaches ... Played in all 13 games with 12 starts at the STAR position ... Played several early season games with a hard cast on his hand ... Finished the year ranked second on the team with 82 tackles, including 10 tackles for a loss and two sacks to go with three forced fumbles, one interception and four pass breakups ... Had two games with 10-plus tackles ... Opened the year with four stops and a blank year (9/3) ... Had four tackles and half a tackle for a loss at No. 21 BYU (9/10), also breaking up a pass ... Had nine tackles and forced a fumble in a win over Texas State (9/17) ... Went for seven stops and a tackle for a loss in a win at lowa State (9/24) ... Had seven tackles and 15 for a loss vs. No. 7 Oklahoma State (10/11) ... Finished with five tackles at West Virginia (10/13) ... Had four stops, including a sack and a pass breakup, in a win over Kansas (10/22) ... Had eight tackles, a tackle for a loss and an interception in a win at Texas Tech (10/29) ... Had seven tackles and a breakup in a win at Oklahoma (11/5) ... Totaled a season-best 11 tackles with two for a loss vs. No. 19 Kansas State (11/12) ... Had four tackles vs. No. 4 TCU (11/19) ... Recorded a 17-yard sack and forced two fumbles to go with 10 tackles at No. 23 Texas (11/25) ... Had two stops vs. Air Force in the Armed Forces Bowl (12/22) ... Was named preseason Fourth-Team All-Big 12 selection by Athlon.

2021 (REDSHIRT JUNIOR): Played 12 games starting the final eight games in 2021 ... Finished seventh on the team with 30 tackles ... Set a Sugar Bowl Record with a 96-yard interception return for a touchdown against Ole Miss ... Had one tackle in his season debut at Kansas (9/18) ... Notched six solo tackles including a tackle for loss and a pass breakup against lowa State (9/25) ... Recorded four solo tackles in his career-first start at Oklahoma State (10/2) ... Tallied five tackles against West Virginia (10/9) ... Had a pass breakup against BYU (10/16) ... Notched six tackles and a pass breakup against Texas (10/30) ... Recorded a pass breakup at TCU (11/6) ... Collected his first interception along with two tackles in an upset win over Oklahoma (11/13) ... Grabbed his second interception of the season and had one tackle at Kansas State (11/20) ... Made one tackle against Texas Tech (11/27) ... Contributed four tackles in a Big 12 Championship Game victory over Oklahoma State (12/4) ... Scored his career-first touchdown on the second-longest interception return in Baylor history (96 yards) against Ole Miss in the Sugar Bowl (1/1).

2020 (REDSHIRT SOPHOMORE): Played eight games, primarily on special teams ... Totaled three tackles on the year ... Made the first tackle of his Baylor career at Oklahoma (12/5) ... Tallied two tackles in the season finale vs. Oklahoma State (12/12).

#### At Butler CC

2019 (REDSHIRT FRESHMAN): Played one season at Butler (Kan.) Community College for coach Tim Schaffner ... Appeared in 13 games ... Helped team to 10-3 record and win over Trinity Valley CC in the Midwest Classic Bowl ... Tallied 70 tackles (52 solo) with three interceptions ... Added 3.0 tackles for loss and two forced fumbles ... Finished with 14 pass breakups ... Honorable Mention All-Jayhawk Conference ... Top game came on Aug. 31 against Snow College where he finished with eight tackles, an interception and a forced fumble ... Against Dodge City, totaled nine tackles with six solo stops, an interception and two pass breakups.

2018 (FRESHMAN): Redshirted 2018 season.

HIGH SCHOOL: Prepped at Laney High School in Wilmington, N.C. for coach Ashaad Yeoman ... Had 20 carries for 146 yards and two touchdowns as a senior ... Added 21 receptions for 349 yards and two touchdowns ... Three-star prospect ... No. 14 Junior College defensive back prospect according to 247Sports ... No. 123 on 247Sports' JUCO list ... No. 28 player in North Carolina ... ESPN's No. 15 junior college corner nationally ... Selected Baylor over Auburn.

PERSONAL: Son of Jocelyn Crawford.

			RE	EGl	JL	٩R	SE	AS(	NC	DE	FEN	ISI\	/E S	STA	ΙΤ	STI	CS	}									
							TAC	KLES				ll.	NTERC	EPTI	ONS			0. F	UMB				ST			MIS	С
DATE	TEAM	GP	GS	TK	S	Α	TFL	YDS	SK	YDS	QBH	NO	YDS	LG	TD	PD	FF	FR	TD	YDS	TK	S	Α	FF	FR	S	Α
2020	Baylor	0	0	3	2	1	0	0	0.0	0.0	0	0	0	0	0	0	0	0	0	0	0	0	0	0	0	0	0
2021	Baylor	11	7	30	27	3	1	1	0.0	0.0	0	3	101	96	1	5	0	0	0	0	0	0	0	0	0	0	0
2022	Baylor	13	12	82	43	39	8	10	2.0	20.0	0	1	4	4	0	4	3	0	0	0	0	0	0	0	0	0	0
TOTALS	1	24	19	115	72	43	9	11	2.0	20.0	0	4	105	96	1	9	3	0	0	0	0	0	0	0	0	0	0

2022 GAME-BY-GAME REGULAR SEASON STATISTICS (BAYLOR)

			77 111	-	_	т.	CKLE					ITERO	1011	ONE	-		Λ.					ST			MIG			
						17	CKLE	.o			"	NIERU	EP II	UNS			О. Г	UMB				31			MIS			
DATE	OPPONENT	P/S	TK	S	Α	SK	YDS	TFL	YDS	QBH	NO	YDS	LG	TD	PD	FF	FR	TD	YDS	TK	S	Α	FF	FR	S	Α	W/L	SCORE
12/22	at Air Force	Р	2	2	0	0.0	0.0	0	0	0	0	0	0	0	0	0	0	0	0	0	0	0	0	0	0	0	L	15-30
09/03	UAlbany	S	4	3	1	0.0	0.0	0	0	0	0	0	0	0	1	0	0	0	0	0	0	0	0	0	0	0	W	69-10
09/10	at BYU	S	4	1	3	0.0	0.0	0	0	0	0	0	0	0	1	0	0	0	0	0	0	0	0	0	0	0	L	20-26
09/17	Texas St.	S	9	4	5	0.0	0.0	1	2	0	0	0	0	0	0	1	0	0	0	0	0	0	0	0	0	0	W	42-7
09/24	at Iowa St.	S	7	2	5	0.0	0.0	1	1	0	0	0	0	0	0	0	0	0	0	0	0	0	0	0	0	0	W	31-24
10/01	Oklahoma St.	S	7	4	3	0.0	0.0	1	1	0	0	0	0	0	0	0	0	0	0	0	0	0	0	0	0	0	L	25-36
10/13	at West Virginia	S	5	2	3	0.0	0.0	0	0	0	0	0	0	0	0	0	0	0	0	0	0	0	0	0	0	0	L	40-43
10/22	Kansas	S	4	2	2	1.0	3.0	1	1	0	0	0	0	0	1	0	0	0	0	0	0	0	0	0	0	0	W	35-23
10/29	at Texas Tech	S	8	5	3	0.0	0.0	1	1	0	1	4	4	0	0	0	0	0	0	0	0	0	0	0	0	0	W	45-17
11/05	at Oklahoma	S	7	2	5	0.0	0.0	0	0	0	0	0	0	0	1	0	0	0	0	0	0	0	0	0	0	0	W	38-35
11/12	Kansas St.	S	11	7	4	0.0	0.0	2	2	0	0	0	0	0	0	0	0	0	0	0	0	0	0	0	0	0	L	3-31
11/19	TCU	S	4	3	1	0.0	0.0	0	0	0	0	0	0	0	0	0	0	0	0	0	0	0	0	0	0	0	L	28-29
11/25	at Texas	S	10	6	4	1.0	17.0	1	1	0	0	0	0	0	0	2	0	0	0	0	0	0	0	0	0	0	L	27-38
2022 TO	ΤΔΙ S	13-12	82	43	39	2 0	20.0	8	10	0	1	4	4	0	1	3	0	0	0	0	0	0	0	0	0	0	6-7	



#### At Georgia

2022 (FRESHMAN): Redshirt season ... Played in three games as a true freshman but did not record any stats ... Made his collegiate debut against Samford (Sept. 10).

HIGH SCHOOL: Played for head coach O.J. Small at Riverside High School in Jacksonville, Fla. ... Selected to play in 2022 Under Armour All-American Game ... 247Sports.com four-star prospect ... Ranked as the No. 8 cornerback prospect nationally, the No. 8 prospect in Florida and the No. 66 prospect nationally ... PrepStar Magazine five-star prospect, No. 5 CB prospect, No. 3 Prospect in Florida and No. 18 prospect nationally ... ESPN.com four-star prospect, No. 3 CB prospect, No. 5 prospect in Florida and No. 20 prospect nationally ... Rivals.com five-star prospect, No. 2 CB prospect, No. 2 Prospect in Florida and No. 10 prospect nationally ... Helped lead Riverside HS to a 10-2 record and FHSAA Class 6A regional semifinals in his 2021 senior season ... Finished his senior season with Generals with 28 total tackles, 21 solo tackles, with seven passes defended and four interceptions ... Registered 18 tackles, 15 solo stops, with six passes defended and three interceptions in 2020 junior season ... Notched 47 total tackles, 37 solo and 11 assists in 2019 sophomore season ... Posted 27 tackles, 24 solo, with six passes defended and seven interceptions in 2018 freshman season.

			RE	EG	UL	.Al	R S	EAS	108	N DE	FE	NS	IVE	ST	ΑT	IST	TIC.	S									
DATE	TEAM	C.D.	20	TI	c			CKLE		VDC	OPU		NTERC					0. F		VDC	TI	c	ST		ED	MIS	
DATE	TEAM	GP	GS	IIV	ુ	А	IFL	פעז	2V	פעז	QBH	NU	פעז	LG	עו	PU	FF	FK	עו	פעז	IIN	ુ	Α	FF	FK	ુ	Α
2022	Georgia	2	0	0	0	0	0	0	0.0	0.0	0	0	0	0	0	0	0	0	0	0	0	0	0	0	0	0	0
TOTALS		2	0	0	0	0	0	0	0.0	0.0	0	0	0	0	0	0	0	0	0	0	0	0	0	0	0	0	0

2022 GAME-BY-GAME REGULAR SEASON STATISTICS (GEORGIA)

						T,	ACKLE	S			INT	ERC	EPTI	ONS			O. Fl	UMB				ST			MIS	SC \		
DATE	OPPONENT	P/S	TK	S	Α	SK	YDS	TFL	YDS	QBH	NO Y	YDS	LG	TD	PD	FF	FR	TD	YDS	TK	S	Α	FF	FR	S	Α	W/L	SCORE
09/03	Oregon										DID N	IOT F	PLAY	(NON	'-INJ	URY)	1									_	W	49-3
09/10	Samford	Р	0	0	0	0.0	0.0	0	0	0	0	0	0	0	0	0	0	0	0	0	0	0	0	0	0	0	W	33-0
09/17	at South Carolina	Р	0	0	0	0.0	0.0	0	0	0	0	0	0	0	0	0	0	0	0	0	0	0	0	0	0	0	W	48-7
09/24	Kent St.										DID N	IOT F	PLAY	(NON	'-INJ	URY)	)										W	39-22
10/01	at Missouri										DID N	IOT F	PLAY	(NON	'-INJ	URY)	1										W	26-22
10/08	Auburn										DID N	IOT F	PLAY	(NON	I-INJ	URY)	1										W	42-10
10/15	Vanderbilt										DID N	IOT F	PLAY	(NON	I-INJ	URY)	1										W	55-0
10/29	Florida										DID N	IOT F	PLAY	(NON	'-INJ	URY)	1										W	42-20
11/05	Tennessee										DID N	IOT F	PLAY	(NON	'-INJ	URY)	1										W	27-13
11/12	at Mississippi St.										DID N	IOT F	PLAY	(NON	'-INJ	URY)	1										W	45-19
11/19	at Kentucky										DID N	IOT F	PLAY	(NON	'-INJ	URY)	)										W	16-6
11/26	Georgia Tech										DID N	IOT F	PLAY	(NON	'-INJ	URY)	1										W	37-14
12/03	LSU										DID N	IOT F	PLAY	(NON	'-INJ	URY)	\										W	50-30
2022 TOT	ALS	2-0	0	0	0	0.0	0.0	0	0	0	0	0	0	0	0	0	0	0	0	0	0	0	0	0	0	0	13-0	



HIGH SCHOOL: Consensus four-star prospect by 247Sports, Rivals and ESPN ... Member of Rivals250, coming in as the No. 159 overall prospect in the nation ... Top-rated prospect in the state of Arkansas and No. 29 wide receiver according to 247Sports ... No. 1 overall prospect in Arkansas and No. 24 wide receiver in the country by Rivals ... Played wide receiver for head coach and former Arkansas QB Casey Dick at Fayetteville High School ... 172 receptions for 3,261 yards and 25 touchdowns during his high school career, including 100 catches for a nation-leading 1,908 yards and 17 touchdowns as a senior for state runner-up Bulldogs ... Totaled six rushing attempts for 157 yards and three touchdowns on the ground in his career ... Also returned kickoffs, accumulating 484 total return yards (24.2 avg.) with one kickoff return touchdown during his high school career ... Competed in track & field at Fayetteville, checking in as the No. 4 prospect in the nation for the 2022 class by MileSplit ... Named 2021-22 Gatorade Arkansas Boys Track & Field Player of the Year ... CHOSE ARKANSAS OVER: Auburn, Baylor, Cincinnati, Colorado, Florida State, Oregon and others.

PERSONAL: Son of Mario and Dahlia Sategna ... Has one sister, Isabella ... Born July 11, 2003.

## REGULAR SEASON RUSHING/RECEIVING STATISTICS

					REC	EIVING				RU	SHING		
DATE	TEAM	GP	GS	NO.	YDS.	AVG.	LG	TD	NO.	YDS.	AVG.	LG	TD
2022	Arkansas	4	0	2	12	6.0	10	0	0	0	0.0	0	0
TOTALS	S	4	0	2	12	6.0	10	0	0	0	0.0	0	0

### REGULAR SEASON RETURN STATISTICS

			KICKOFF	RETURNS					PUNT RETU	RNS		
DATE	TEAM	RET.	YDS.	AVG.	LG	TD	NO.	FC	YDS.	AVG.	LG	TD
2022	Arkansas	0	0	0.0	0	0	0	0	0	0.0	0	0
TOTALS	3	0	0	0.0	0	0	0	0	0	0.0	0	0

### SINGLE-GAME HIGHS: RECEIVING

Receptions 1 vs. Kansas, Dec 28, 2022

1 at Auburn, Oct 29, 2022

Receiving Yards 10 at Auburn, Oct 29, 2022

2 vs. Kansas, Dec 28, 2022

All-Purpose Yards

10 at Auburn, Oct 29, 2022 2 vs. Kansas, Dec 28, 2022

# 2022 GAME-BY-GAME REGULAR SEASON STATISTICS (ARKANSAS)

				REC	EIVING				RU	SHING				
DATE	OPPONENT	P/S	NO.	YDS.	AVG.	LG	TD	NO.	YDS.	AVG.	LG	TD	W/L	SCORE
12/28	Kansas	Р	1	2	2.0	2	0	0	0	0.0	0	0	W	55-53+
09/03	Cincinnati					DID NOT	PLAY (NO	N-INJURY)					W	31-24
09/10	South Carolina					DID NOT	PLAY (NO	N-INJURY)					W	44-30
09/17	Missouri St.					DID NOT	PLAY (NO	N-INJURY)					W	38-27
09/24	at Texas A&M					DID NOT	PLAY (NO	N-INJURY)					L	21-23
10/01	Alabama					DID NOT	PLAY (NO	N-INJURY)					L	26-49
10/08	at Mississippi St.					DID NOT	PLAY (NO	N-INJURY)					L	17-40
10/15	at BYU	Р	0	0	0.0	0	0	0	0	0.0	0	0	W	52-35
10/29	at Auburn	Р	1	10	10.0	10	0	0	0	0.0	0	0	W	41-27
11/05	Liberty					DID NOT	PLAY (NO	N-INJURY)					L	19-21
11/12	LSU					DID NOT	PLAY (NO	N-INJURY)					L	10-13
11/19	Ole Miss					DID NOT	PLAY (NO	N-INJURY)					W	42-27
11/25	at Missouri	Р	0	0	0.0	0	0	0	0	0.0	0	0	L	27-29
2022 TO	TALS	4-0	2	12	6.0	10	0	0	0	0.0	0	0	7-6	

<sup>+ -</sup> Overtime



2023 NFF Hampshire Honor Society Member 2022 First-Team All-SEC (USA Today) 2022 Burlsworth Trophy Nominee 2022 Jim Thorpe Award Player of the Week 2022 Fall Dean's List - Walton College of Business 2020 SEC Freshman of the Week 2020 Jim Thorpe Award Player of the Week 2020, 2021, 2022 Fall SEC Academic Honor Roll

2022 (REDSHIRT JUNIOR): Posted career bests in games (13), starts (10) and tackles (67) while seeing playing time and starting in multiple positions in the secondary while earning first-team All-SEC honors from USA Today ... Former walk-on nominated for Burlsworth Trophy ... His 67 tackles ranked fourth on the team with his 11 pass breakups leading the team ... His two forced fumbles and two fumble recoveries were tied for the team lead ... Made three tackles, forced a fumble and broke up a pass in season-opening win over Cincinnati (Sept. 3) ... Recovered a fumble and made three tackles with pass breakup in win over South Carolina (Sept. 10) ... Broke up a pass and made one tackle vs. Texas A&M (Sept. 24) ... Recorded his first tackle for loss of the season against Alabama (Oct. 1) to go with three stops and a forced fumble ... Saw his first significant action at safety at Mississippi State (Oct. 18), making eight tackles and break up three passes ... Enjoyed a monster performance in win at BYU (Oct. 15), earning SEC Defensive Player of the Week and Paycom Jim Thorpe Award Player of the Week honors after recording a career-best 11 tackles, recovering a fumble and picking off a pass to set up a touchdown before halftime ... Made four tackles vs. Liberty (Nov. 5) ... Broke up a pair of passes and made nine tackles vs. LSU (Nov. 12) ... Notched eight stops in win over Ole Miss (Nov. 19) ... Logged a career-best two tackles for loss as part of his four stops at Missouri (Nov. 25) ... Made four tackles in AutoZone Liberty Bowl victory vs. Kansas (Dec. 28).

2021 (REDSHIRT SOPHOMORE): Played in 12 games with four starts ... Finished with 22 tackles, one tackle for loss and one pass breakup ... According to Pro Football Focus, played in 545 snaps with 392 on defense and 153 on special teams ... Recorded nine games with at least one tackle .....Totaled five games with multiple tackles ... Recorded one assisted stop in win over Texas (Sept. 11) ... Logged one solo tackle in win against Texas A&M (Sept. 25) ... Registered two stops at Georgia (Oct. 2) ... Made one solo tackle at Ole Miss (Oct. 9) ... Logged first start of the season against Auburn, filing three tackles against the Tigers (Oct. 16) ... Carded his second game of the season with three tackles in win over Mississippi State (Nov. 6) ... Recorded one solo stop in road victory at LSU (Nov. 13) ... Tied his career high in tackles with seven and a tackle for loss in win over Missouri (Nov. 26) ... Finished with three tackles and a pass breakup in Outback Bowl win against Penn State (Jan. 1).

2020 (REDSHIRT FRESHMAN): Played in eight games and made seven starts at cornerback as a walk-on ... Team's fifth-leading tackler, posting 47 stops (32 solo) and tied for the team lead making three interceptions ... Tied for fifth on the team breaking up three passes ... Saw his first collegiate action in the win at Mississippi State (Oct. 3), playing 49 snaps and making two tackles ... Earned his first career start the following week at Auburn (Oct. 10), making seven tackles, all solo, with a pass broken up ... Turned in a career performance against Ole Miss (Oct. 17), registering five tackles and three interceptions in the win ... He tied the school record for second-most picks in a single-game and tied for third in the SEC record book ... First freshman in Arkansas history to intercept three passes in the same game and first SEC freshman since Mississippi State's Darren Williams in 2003 against Troy ... Earned SEC co-Freshman of the Week, Jim Thorpe Award Player of the Week and PFF College MVP for his performance against the Rebels ... Registered nine tackles at Texas A&M (Oct. 31), wrapping up seven solo stops ... Broke up his second pass of the year and made three tackles in the win over Tennessee (Nov. 7) ... Logged seven tackles at Florida (Nov. 14) ... Totaled first double-digit tackle game, making a career-high 10 stops with his first career tackle for loss at Missouri (Dec. 5) ... Did not play in the season finale against Alabama (Dec. 12) ... During the season, head coach Sam Pittman announced on SEC Network that Clark will receive a scholarship in January ... According to Pro Football Focus, saw action in 592 defensive and 53 special teams snaps ... Recorded a season-high defensive grade of 81.7 against Ole Miss.

2019 (FRESHMAN): Did not play during the 2019 season.

HIGH SCHOOL: Four-year letterwinner at Highland Park High School in Dallas, Texas, winning three 5A state championships ... First team all-state selection as a senior and first team all-district all-district as a senior and junior ... 31-1 as a varsity starter for his career, losing only his first start ... Tabbed academic all-state in 2015 and 2016 ... Team captain as a senior for the Scots, helping the team to a spotless 16-0 record and the program's third consecutive 5A State Championship ... Finished the year with 40 tackles, 31 solo, three for loss and nine interceptions ... Earned Dave Campbell's Texas Football Player to Watch and Dallas Morning News Player of the Week in senior season ... Posted 55 total stops as a junior in 2017, with 46 unassisted, along with 14 passes defended, two interceptions, two fumbles recovered and a fumble forced, pushing Highland Park to a 15-1 overall mark ... A three-sport athlete, also lettering in basketball and track and field as a junior and senior.

PERSONAL: Born Feb. 17, 2001 ... Son of Travis and Jennifer Clark, both graduates of the University of Arkansas ... Dad, Travis, works for the Dallas Cowboys as Senior Director of Suites & Events ... Grandfather, Ronnie Clark, is in the Arkansas High School Coaches Association Hall of Fame after a 27-year tenure as head football coach of Berryville ... Graduated Magna Cum Laude in the Fall of 2022 with a degree in finance and a minor in marketing ... Pursuing his MBA in finance at the Walton College of Business.

			RE	EGl	JL	AR	SE	AS	NC	DE	FEN	ISI\	/E S	ST <i>F</i>	۱T	ST	ICS	3									
							TAC	CKLES				I	NTERC	EPTI	ONS			0. F	JMB				ST			MIS	С
DATE	TEAM	GP	GS	TK	S	Α	TFL	YDS	SK	YDS	QBH	NO	YDS	LG	TD	PD	FF	FR	TD	YDS	TK	S	Α	FF	FR	S	Α
2020	Arkansas	0	0	47	32	15	1	1	0.0	0.0	0	3	18	18	0	3	0	0	0	0	0	0	0	0	0	0	0
2021	Arkansas	12	4	22	9	13	1	1	0.0	0.0	0	0	0	0	0	1	0	0	0	0	0	0	0	0	0	0	0
2022	Arkansas	13	10	67	33	34	4	4	0.0	0.0	0	1	0	0	0	11	2	2	0	-5	0	0	0	0	0	0	0
TOTALS	i	25	14	136	74	62	6	6	0.0	0.0	0	4	18	18	0	15	2	2	0	-5	0	0	0	0	0	0	0

### **SINGLE-GAME HIGHS: DEFENSIVE**

Total Tackles 11 at BYU, Oct 15, 2022

10 at Missouri, Dec 05, 2020 9 vs. LSU, Nov 12, 2022 9 at Texas A&M, Oct 31, 2020 8 vs. Ole Miss, Nov 19, 2022

...1 more at 8.

Solo Tackles 8 at Missouri, Dec 05, 2020

7 at Texas A&M, Oct 31, 2020 7 at Auburn, Oct 10, 2020 5 at Florida, Nov 14, 2020 4 at Auburn, Oct 29, 2022

...1 more at 4.

Passes Defensed 3 at Mississippi St., Oct 08, 2022

2 vs. LSU, Nov 12, 2022 1 at Auburn, Oct 29, 2022 1 at Texas A&M, Sep 24, 2022 1 vs. Missouri St., Sep 17, 2022

...6 more at 1.

Forced Fumbles 1 vs. Alabama, Oct 01, 2022

1 vs. Cincinnati, Sep 03, 2022

Fumble Recoveries 1 at BYU, Oct 15, 2022

1 vs. South Carolina, Sep 10, 2022

Tackles For Loss 1 at Auburn, Oct 29, 2022 1 vs. Alabama, Oct 01, 2022

1 vs. Missouri, Nov 26, 2021

...1 more at 1.

Interceptions 3 vs. Ole Miss, Oct 17, 2020

1 at BYU, Oct 15, 2022

Interception Return Yards 18 vs. Ole Miss, Oct 17, 2020

2022 GAME-BY-GAME REGULAR SEASON STATISTICS (ARKANSAS)

						T/	CKLE	S			II.	NTERC	FPTI	ONS			0 F	UMB		_		ST			MIS	C		
DATE	OPPONENT	P/S	TK	s		017			YDS	QBH	NO	YDS		TD	PD	FF	FR		YDS	тк		Α		FR	s		W/L	SCORE
		* * *	IIV		Α			IFL	103	ДБП	NU	IDS		עו	Гυ	ГГ	FIV	עו	103	IIV		А	тг	FK	3	Α		
12/28	Kansas	S	4	3	1	0.0	0.0	0	0	0	0	0	0	0	0	0	0	0	0	0	0	0	0	0	0	0	W	55-53+
09/03	Cincinnati	S	3	2	1	0.0	0.0	0	0	0	0	0	0	0	1	1	0	0	0	0	0	0	0	0	0	0	W	31-24
09/10	South Carolina	S	3	2	1	0.0	0.0	0	0	0	0	0	0	0	1	0	1	0	-5	0	0	0	0	0	0	0	W	44-30
09/17	Missouri St.	Р	0	0	0	0.0	0.0	0	0	0	0	0	0	0	1	0	0	0	0	0	0	0	0	0	0	0	W	38-27
09/24	at Texas A&M	Р	1	1	0	0.0	0.0	0	0	0	0	0	0	0	1	0	0	0	0	0	0	0	0	0	0	0	L	21-23
10/01	Alabama	Р	2	1	1	0.0	0.0	1	1	0	0	0	0	0	0	1	0	0	0	0	0	0	0	0	0	0	L	26-49
10/08	at Mississippi St.	S	8	2	6	0.0	0.0	0	0	0	0	0	0	0	3	0	0	0	0	0	0	0	0	0	0	0	L	17-40
10/15	at BYU	S	11	4	7	0.0	0.0	0	0	0	1	0	0	0	0	0	1	0	0	0	0	0	0	0	0	0	W	52-35
10/29	at Auburn	S	4	4	0	0.0	0.0	1	1	0	0	0	0	0	1	0	0	0	0	0	0	0	0	0	0	0	W	41-27
11/05	Liberty	S	7	3	4	0.0	0.0	0	0	0	0	0	0	0	0	0	0	0	0	0	0	0	0	0	0	0	L	19-21
11/12	LSU	S	9	3	6	0.0	0.0	0	0	0	0	0	0	0	2	0	0	0	0	0	0	0	0	0	0	0	L	10-13
11/19	Ole Miss	S	8	3	5	0.0	0.0	0	0	0	0	0	0	0	0	0	0	0	0	0	0	0	0	0	0	0	W	42-27
11/25	at Missouri	S	7	5	2	0.0	0.0	2	2	0	0	0	0	0	1	0	0	0	0	0	0	0	0	0	0	0	L	27-29
2022 TO	TALS	13-10	67	33	34	0.0	0.0	4	4	0	1	0	0	0	11	2	2	0	-5	0	0	0	0	0	0	0	7-6	

+ - Overtime



2022 (JUNIOR): Missed the first three games of the season while recovering from a knee injury before playing in four straight games then reinjuring the same knee ... Played in four games, rushing for 43 yards on eight carries ... Ran for 32 yards on five touches in his first action of the season vs. Texas A&M (Sept. 24) ... Carried twice for 11 yards vs. Alabama (Oct. 1).

2021 (SOPHOMORE): Played in all 13 games with six starts ... According to Pro Football Focus, appeared in 320 snaps, primarily at running back ... Finished fourth on the team with 575 yards on the ground ... Totaled a team-best seven rushing touchdowns ... Finished with seven receptions for 71 yards and one touchdown ... Recorded 70-plus rushing yards in four different games ... Averaged 44.2 rushing yards per game and 5.5 receiving yards per game ... Rushed four times for 16 yards with a three-yard touchdown in season-opening win over Rice (Sept. 4) ... Carried the ball six times for 44 yards with a five-yard touchdown run in win against Texas (Sept. 11) ... Registered 72 yards on five carries and a touchdown in win against Georgia Southern (Sept. 18), including a 48-yard sprint ... Added six carries for 19 yards in win against Texas A&M (Sept. 25) ... Carried the ball four times for 19 yards at Ole Miss (Oct. 9), also hauling in one reception for 11 yards against the Rebels ... Rushed six times for 42 yards with a 10-yard touchdown and totaled two receptions for 16 yards against Auburn (Oct. 16) in his first career start ... Recorded six carries for 91 yards, including a 34-yard sprint, against UAPB (Oct. 23) ... Logged 17 carries for a career-high 107 yards while adding a career-best two touchdowns against Mississippi State (Nov. 6), including the game winner, with one reception for seven yards ... Hauled in two receptions for 40 yards and a touchdown while also posting 40 yards on the ground at LSU (Nov. 13) ... Rushed nine times for 23 yards and one touchdown at Alabama (Nov. 20) ... Ran six times for 11 yards in win against Missouri (Nov. 26) ... Filed 77 yards on 11 carries and finished with one reception against Penn State (Jan. 1) in the Outback Bowl victory.

**2020 (FRESHMAN):** Played in seven games, primarily seeing action on special teams ... Did not record any statistics ... According to Pro Football Focus, saw action in 59 special teams plays, predominately on kickoff return and coverage units, and two offensive plays ... Played one offensive snap against Mississippi State (Oct. 3) and Ole Miss (Oct. 17).

HIGH SCHOOL: Three-star prospect by Rivals, 247Sports and ESPN ... Three-year varsity letterwinner at Crowley High School in Crowley, Texas ... Guided the Eagles to a 9-2 overall record in 2019, including a first-round appearance in the Texas state 5A playoffs ... Earned All-District honors after his junior season ... Rushed for 1,109 yards and 15 touchdowns in 2018, helping the Eagles to a 7-4 record and a berth in the 5A playoffs ... Rushed for over 100 yards in six games, including a season-high 231 yards and three touchdowns against Brewer HS on Sept. 20 ... CHOSE ARKANSAS OVER: Missouri and others.

PERSONAL: Son of Naquisha Gipson ... Born May 24, 2002.

		RE	GULA	R SEAS	SON RU	ISHING	RECE	IVING	STATIS	STICS			
					RU	SHING				REC	EIVING		
DATE	TEAM	GP	GS	NO.	YDS.	AVG.	LG	TD	NO.	YDS.	AVG.	LG	TD
2020	Arkansas	0	0	0	0	0.0	0	0	0	0	0.0	0	0
2021	Arkansas	13	6	97	575	5.9	48	7	7	71	10.1	43	1
2022	Arkansas	4	0	8	43	5.4	12	0	0	0	0.0	0	0
TOTALS	3	17	6	105	618	5.9	48	7	7	71	10.1	43	1

			ILCOI		100111	(LIOI)	NOIAI	101100	,			
			KICKOFF	RETURNS					PUNT RETU	RNS		
DATE	TEAM	RET.	YDS.	AVG.	LG	TD	NO.	FC	YDS.	AVG.	LG	TD
2020	Arkansas	0	0	0.0	0	0	0	0	0	0.0	0	0
2021	Arkansas	0	0	0.0	0	0	0	0	0	0.0	0	0
2022	Arkansas	0	0	0.0	0	0	0	0	0	0.0	0	0
TOTALS	3	0	0	0.0	0	0	0	0	0	0.0	0	0

RECLU AR SEASON RETURN STATISTICS

### SINGLE-GAME HIGHS: RUSHING/RECEIVING

Rush Attempts 17 vs. Mississippi St., Nov 06, 2021 Receptions 2 at LSU, Nov 13, 2021

 15 at LSU, Nov 13, 2021
 2 vs. Auburn, Oct 16, 2021

 11 vs. Penn St., Jan 01, 2022
 1 vs. Penn St., Jan 01, 2022

 9 at Alabama, Nov 20, 2021
 1 vs. Mississippi St., Nov 06, 2021

6 vs. Missouri, Nov 26, 2021 ....1 more at 1. ...4 more at 6. Receiving Yards 40 at LSU, Nov 13, 2021

107 vs. Mississispipi St., Nov 06, 2021 16 vs. Auburn, Oct 16, 2021 11 at Ole Miss, Oct 09, 2021 11 at Ole Miss, Oct 09, 2021

77 vs. Penn St., Jan 01, 2022 7 vs. Mississippi St., Nov 06, 2021 72 vs. Ga. Southern, Sep 18, 2021 Receiving TDs 1 at LSU, Nov 13, 2021

44 vs. Texas, Sep 11, 2021 All-Purpose Yards 114 vs. Mississippi St., Nov 06, 2021

Rushing Average 7.0 vs. Penn St., Jan 01, 2022 91 vs. Ark.-Pine Bluff, Oct 23, 2021

6.3 vs. Mississippi St., Nov 06, 2021 80 at LSU, Nov 13, 2021 2.7 at LSU, Nov 13, 2021 74 vs. Penn St., Jan 01, 2022 2.6 at Alabama, Nov 20, 2021 72 vs. Ga. Southern, Sep 18, 2021

2.6 at Alabama, Nov 20, 2021 72 vs. Ga. Southern, Sep 18, 202

Rushing TDs 2 vs. Mississippi St., Nov 06, 2021

s 2 vs. Mississippi St., Nov 06, 2021 1 at Alabama, Nov 20, 2021

1 vs. Ga. Southern, Sep 18, 2021

...2 more at 1.

1 vs. Auburn, Oct 16, 2021

100-YARD RUSHING GAMES (1): REGULAR SEASON

DATE	TEAM	ATT.	YDS.	AVG.	LG	TD
11/06/21	MISSISSIPPI ST.	17	107	6.3	24	2

### 2021 GAME-BY-GAME REGULAR SEASON STATISTICS (ARKANSAS)

				RU	SHING				REC	EIVING				
DATE	OPPONENT	P/S	NO.	YDS.	AVG.	LG	TD	NO.	YDS.	AVG.	LG	TD	W/L	SCORE
09/04	Rice	Р	4	16	4.0	7	1	0	0	0.0	0	0	W	38-17
09/11	Texas	Р	6	44	7.3	19	1	0	0	0.0	0	0	W	40-21
09/18	Ga. Southern	Р	5	72	14.4	48	1	0	0	0.0	0	0	W	45-10
10/02	at Georgia	Р	2	6	3.0	4	0	0	0	0.0	0	0	L	0-37
10/09	at Ole Miss	Р	4	19	4.8	9	0	1	11	11.0	11	0	L	51-52
09/25	Texas A&M	Р	6	19	3.2	16	0	0	0	0.0	0	0	W	20-10
11/06	Mississippi St.	S	17	107	6.3	24	2	1	7	7.0	7	0	W	31-28
10/16	Auburn	S	6	42	7.0	17	1	2	16	8.0	9	0	L	23-38
10/23	ArkPine Bluff	Р	6	91	15.2	34	0	0	0	0.0	0	0	W	45-3
11/13	at LSU	S	15	40	2.7	13	0	2	40	20.0	43	1	W	16-13+
11/26	Missouri	S	6	19	3.2	11	0	0	0	0.0	0	0	W	34-17
11/20	at Alabama	S	9	23	2.6	12	1	0	0	0.0	0	0	L	35-42
01/01	Penn St.	S	11	77	7.0	25	0	1	-3	-3.0	0	0	W	24-10
2021 TC	TALS	13-6	97	575	5.9	48	7	7	71	10.1	43	1	9-4	

+ - Overtime

Rushing Yards

# 2022 GAME-BY-GAME REGULAR SEASON STATISTICS (ARKANSAS)

				RU	SHING				REC	EIVING				
DATE	OPPONENT	P/S	NO.	YDS.	AVG.	LG	TD	NO.	YDS.	AVG.	LG	TD	W/L	SCORE
12/28	Kansas					DID NO	ΓPLAY (NC	N-INJURY)					W	55-53+
09/03	Cincinnati					DID NO	ΓPLAY (NC	N-INJURY)					W	31-24
09/10	South Carolina					DID NO	ΓPLAY (NC	N-INJURY)					W	44-30
09/17	Missouri St.					DID NO	ΓPLAY (NC	N-INJURY)					W	38-27
09/24	at Texas A&M	Р	5	32	6.4	12	0	0	0	0.0	0	0	L	21-23
10/01	Alabama	Р	2	11	5.5	6	0	0	0	0.0	0	0	L	26-49
10/08	at Mississippi St.	Р	1	0	0.0	0	0	0	0	0.0	0	0	L	17-40
10/15	at BYU	Р	0	0	0.0	0	0	0	0	0.0	0	0	W	52-35
10/29	at Auburn					DID NO	ΓPLAY (NC	N-INJURY)					W	41-27
11/05	Liberty					DID NO	ΓPLAY (NC	N-INJURY)					L	19-21
11/12	LSU					DID NO	ΓPLAY (NC	N-INJURY)					L	10-13
11/19	Ole Miss					DID NO	ΓPLAY (NC	N-INJURY)					W	42-27
11/25	at Missouri					DID NO	ΓPLAY (NC	N-INJURY)					L	27-29
2022 TO	TALS	4-0	8	43	5.4	12	0	0	0	0.0	0	0	7-6	

<sup>+ -</sup> Overtime



2022 (REDSHIRT FRESHMAN): Produced an outstanding season, earning Second-Team Freshman All-American from College Football News and The Athletic and Freshman All-SEC honors from the league's coaches ... Played in all 13 games, starting the final two games of the season, making 62 tackles along with eight tackles for loss, four sacks, one forced fumble and one fumble recovery... His eight tackles for loss ranked third on the team with his four sacks ranking fourth on the squad ... Made five tackles in season-opening win over Cincinnati (Sept. 3) ... Followed up with a career-best two tackles for loss, including a sack, as part of a five-tackle performance with a forced fumble and fumble recovery in South Carolina (Sept. 10) victory ... Picked up two more tackles in win over Missouri State (Sept. 17) ... Made one stop vs. Texas A&M (Sept. 24) and added two more vs. Alabama (Oct. 1) ... Recorded five stops at Mississippi State (Oct. 8) ... Logged three tackles, including a tackle for loss, at BYU (Oct. 15) ... Notched his second sack of the season in win at Auburn (Oct. 29) as part of a five-tackle game ... Made two tackles vs. Liberty (Nov. 5) ... Matched his career-best with two tackles for loss and set a career-high with a pair of sacks vs. LSU (Nov. 12) ... Recorded a TFL for the second straight game, making seven stops in win over Ole Miss (Nov. 19) ... Earned his first career start and made it three straight games with a tackle for loss at Missouri (Nov. 25), led the team with nine tackles ... Collected a career-high 12 tackles in AutoZone Liberty Bowl victory over Kansas (Dec. 28).

2021 (FRESHMAN): Redshirted during his first season ... Appeared in four games, seeing time against Georgia Southern (Sept. 18), against UAPB (Oct. 23), against Missouri (Nov. 26) and against Penn State (Jan. 1) in the Outback Bowl win ... Made first collegiate appearance against Georgia Southern ... Credited with his first career tackle and tackle for loss against UAPB.

HIGH SCHOOL: Rated a consensus three-star prospect by 247Sports, Rivals and ESPN ... Rated the No. 22 inside linebacker in his class ... Ranked the No. 61 player in Georgia by Rivals ... Played linebacker and running back for head coach Brad Barber at Crisp County High School ... As a senior, made 91 total tackles in 11 games and added 20.0 tackles for loss and 2.5 sacks ... Also forced one fumble and blocked one punt ... Offensively, rushed eight times for 67 yards (8.4 ypc) and a touchdown and made four grabs for 57 yards (14.3 ypc) and a touchdown ... As a junior, made 157 tackles with 10.0 tackles for loss and 4.5 sacks, leading Crisp County to an 11-4 record ... He also rushed 13 times for 113 yards (8.7 ypc) and three touchdowns and also made 10 catches for 112 yards (11.2 ypc) and two touchdowns ... As a sophomore, recorded 92 tackles, 12.0 tackles for loss and 6.5 sacks, while reaching the state championship game ... CHOSE ARKANSAS OVER: Nebraska, Cincinnati, Louisville, Tennessee and others.

PERSONAL: Born Nov. 4, 2002 ... Son of Velieka and Chris Paul Sr. ... Father is a United States Navy veteran ... Has six older sisters and one younger brother.

			RI	ΞG	UL	AR	R SE	EAS	ON	DE	FEN	ISI	VE :	STA	٩TI	ST	ICS	3									
	TACKLES INTERCEPTIONS O. FUMB ST MIS ATE TEAM GP GS TK S A TFL YDS SK YDS QBH NO YDS LG TD PD FF FR TD YDS TK S A FF FR S															C											
DATE	TEAM	GP	GS	TK	S	Α	TFL	YDS	SK	YDS	QBH	NO	YDS	LG	TD	PD	FF	FR	TD	YDS	TK	S	Α	FF	FR	S	Α
2021	Arkansas	4	0	1	0	1	0	0	0.0	0.0	0	0	0	0	0	0	0	0	0	0	0	0	0	0	0	0	0
2022	Arkansas	13	2	62	38	24	8	8	4.0	31.0	0	0	0	0	0	0	1	1	0	0	0	0	0	0	0	0	0
TOTALS		17	2	63	38	25	8	8.5	4.0	31.0	0	0	0	0	0	0	1	1	0	0	0	0	0	0	0	0	0

### SINGLE-GAME HIGHS: DEFENSIVE

**Total Tackles** 12 vs. Kansas, Dec 28, 2022

7 vs. Ole Miss, Nov 19, 2022 5 at Auburn, Oct 29, 2022 5 at Mississippi St., Oct 08, 2022 5 vs. South Carolina, Sep 10, 2022

1 more at 5

7 vs. Kansas, Dec 28, 2022 Solo Tackles

> 5 vs. Ole Miss, Nov 19, 2022 5 vs. South Carolina, Sep 10, 2022 4 at Auburn, Oct 29, 2022

3 vs. LSU, Nov 12, 2022

Sacks 2.0 vs. LSU, Nov 12, 2022

...1 more at 3.

1.0 at Auburn, Oct 29, 2022

1.0 vs. South Carolina, Sep 10, 2022

Forced Fumbles **Fumble Recoveries** 

Tackles For Loss

1 vs. South Carolina, Sep 10, 2022 1 vs. South Carolina, Sep 10, 2022

2 vs. LSU, Nov 12, 2022

2 vs. South Carolina, Sep 10, 2022 1 vs. Ole Miss. Nov 19, 2022

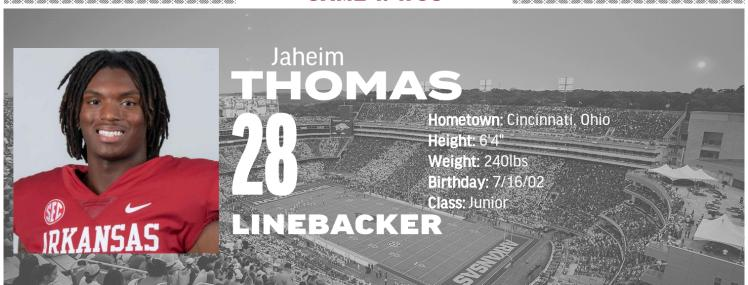
1 at Auburn, Oct 29, 2022

...1 more at 1.

## 2022 GAME-BY-GAME REGULAR SEASON STATISTICS (ARKANSAS)

															_					<b>\</b>					,	,		
						T/	ACKLE	S			11	NTERC	EPTI	ONS			0. F	UMB				ST			MIS	C		
DATE	OPPONENT	P/S	TK	S	Α	SK	YDS	TFL	YDS	QBH	NO	YDS	LG	TD	PD	FF	FR	TD	YDS	TK	S	Α	FF	FR	S	Α	W/L	SCORE
12/28	Kansas	S	12	7	5	0.0	0.0	0	0	0	0	0	0	0	0	0	0	0	0	0	0	0	0	0	0	0	W	55-53+
09/03	Cincinnati	Р	5	1	4	0.0	0.0	0	0	0	0	0	0	0	0	0	0	0	0	0	0	0	0	0	0	0	W	31-24
09/10	South Carolina	Р	5	5	0	1.0	8.0	2	2	0	0	0	0	0	0	1	1	0	0	0	0	0	0	0	0	0	W	44-30
09/17	Missouri St.	Р	2	1	1	0.0	0.0	0	0	0	0	0	0	0	0	0	0	0	0	0	0	0	0	0	0	0	W	38-27
09/24	at Texas A&M	Р	1	0	1	0.0	0.0	0	0	0	0	0	0	0	0	0	0	0	0	0	0	0	0	0	0	0	L	21-23
10/01	Alabama	Р	2	0	2	0.0	0.0	0	0	0	0	0	0	0	0	0	0	0	0	0	0	0	0	0	0	0	L	26-49
10/08	at Mississippi St.	Р	5	3	2	0.0	0.0	0	0	0	0	0	0	0	0	0	0	0	0	0	0	0	0	0	0	0	L	17-40
10/15	at BYU	Р	3	2	1	0.0	0.0	1	1	0	0	0	0	0	0	0	0	0	0	0	0	0	0	0	0	0	W	52-35
10/29	at Auburn	Р	5	4	1	1.0	7.0	1	1	0	0	0	0	0	0	0	0	0	0	0	0	0	0	0	0	0	W	41-27
11/05	Liberty	Р	2	2	0	0.0	0.0	0	0	0	0	0	0	0	0	0	0	0	0	0	0	0	0	0	0	0	L	19-21
11/12	LSU	Р	4	3	1	2.0	16.0	2	2	0	0	0	0	0	0	0	0	0	0	0	0	0	0	0	0	0	L	10-13
11/19	Ole Miss	Р	7	5	2	0.0	0.0	1	1	0	0	0	0	0	0	0	0	0	0	0	0	0	0	0	0	0	W	42-27
11/25	at Missouri	S	9	5	4	0.0	0.0	1	1	0	0	0	0	0	0	0	0	0	0	0	0	0	0	0	0	0	L	27-29
2022 TC	TALS	13-2	62	38	24	4.0	31.0	8	8	0	0	0	0	0	0	1	1	0	0	0	0	0	0	0	0	0	7-6	

<sup>+ -</sup> Overtime



#### At Cincinnati

2022 (REDSHIRT SOPHOMORE): Breakout redshirt season for the Bearcats ... Third on the team with 70 total tackles and second with 6.5 tackles for loss to go along with two sacks... Appeared in all 13 games, rotating with the first team at linebacker ... Filed a half-tackle for loss in each of first three games ... Opened the season with seven stops (five solo) and a half-tackle for loss at Arkansas (Sept. 3) ... Recorded nine tackles, a half-tackle for a loss of one yard and a quarterback hurry vs. Kennesaw State (Sept. 10) ... Made three stops and a half-tackle for loss vs. Indiana (Sept. 24) ... Had seven tackles (three solo) and two sacks for a loss of 17 yards at SMU (Oct. 22) ... ... Tallied five tackles against Navy (Nov. 5) and six stops against ECU (Nov. 11) ... Made six tackles, including two tackles for a loss of two yards, at Temple (Nov. 19) ... Notched a career high 11 tackles against Tulane (Nov. 25) ... Capped season with eight tackles and one tackle for a loss of a yard against Louisville (Dec. 17) in the Wasabi Fenway Bowl.

2021 (REDSHIRT FRESHMAN): Appeared in 12 games with one start ... Tallied 23 tackles (nine solo), a half-sack and a quarterback hurry on the year ... Compiled two tackles in back-to-back games against Miami (Sept. 4) and Murray State (Sept. 11) to open the season ... Made a solo stop vs. Indiana (Sept. 18) ... Had career-high seven stops against UCF (Oct. 16) ... In first career career start against Tulane (Oct. 30), had four tackles and a half-sack ... Finished with three stops against Houston (Dec. 4) in the AAC Championship... Appeared in College Football Playoff Semifinals against No. 1 Alabama (Dec. 31) at the 86th Goodyear Cotton Bowl Classic.

2020 (FRESHMAN): Redshirt season ... Saw action in four games as a true freshman ... Made his collegiate debut against Austin Peay (Sept. 19) ... Totaled two tackles, with one stop apiece against Austin Peay and USF (Oct. 3).

HIGH SCHOOL: Four-star recruit out of Cincinnati's Princeton High School ... Ranked as the No. 5 recruit in Ohio by 247sports.com and the No. 22 outside linebacker nationally ... Had 73 tackles, including 46 solo, as a senior ... Finished with 6.5 sacks, one forced fumble, one fumble recovery and one interception during 2019 season ... Chose Cincinnati over Michigan State, Tennessee, Kentucky, LSU, Maryland and Louisville.

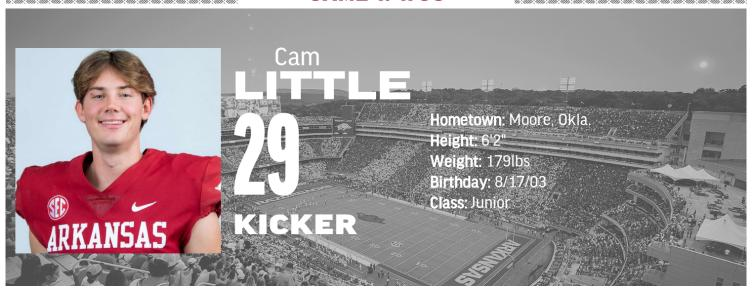
			RE	EG	UL	AR	SE	AS	ON	DE	FEN	ISI'	VE S	STA	١T	ST	ICS	3									
							TA	CKLES				I	NTERC	EPTI	ONS			0. F	UMB				ST			MIS	SC
DATE	TEAM	GP	GS	TK	S	Α	TFL	YDS	SK	YDS	QBH	NO	YDS	LG	TD	PD	FF	FR	TD	YDS	TK	S	Α	FF	FR	S	Α
2020	Cincinnati	0	0	2	0	2	0	0	0.0	0.0	0	0	0	0	0	0	0	0	0	0	0	0	0	0	0	0	0
2021	Cincinnati	9	0	23	9	14	0	0	0.5	3.0	0	0	0	0	0	0	0	0	0	0	0	0	0	0	0	0	0
2022	Cincinnati	13	0	70	25	45	4	6	2.0	17.0	0	0	0	0	0	0	0	0	0	0	0	0	0	0	0	0	0
TOTALS	i	22	0	95	34	61	4	7	2.5	20.0	0	0	0	0	0	0	0	0	0	0	0	0	0	0	0	0	0

### 2022 GAME-BY-GAME REGULAR SEASON STATISTICS (CINCINNATI)

						TA	CKLE	S			II.	ITERC	EPTI	ONS			0. F	UMB				ST			MIS	C		
DATE	OPPONENT	P/S	TK	S	Α	SK	YDS	TFL	YDS	QBH	NO	YDS	LG	TD	PD	FF	FR	TD	YDS	TK	S	Α	FF	FR	S	Α	W/L	SCORE
12/17	at Louisville	Р	8	3	5	0.0	0.0	1	1	0	0	0	0	0	0	0	0	0	0	0	0	0	0	0	0	0	L	7-24
09/03	at Arkansas	Р	7	5	2	0.0	0.0	0	0	0	0	0	0	0	0	0	0	0	0	0	0	0	0	0	0	0	L	24-31
09/10	Kennesaw St.	Р	9	1	8	0.0	0.0	0	0	0	0	0	0	0	0	0	0	0	0	0	0	0	0	0	0	0	W	63-10
09/17	at Miami (OH)	Р	0	0	0	0.0	0.0	0	0	0	0	0	0	0	0	0	0	0	0	0	0	0	0	0	0	0	W	38-17
09/24	Indiana	Р	3	0	3	0.0	0.0	0	0	0	0	0	0	0	0	0	0	0	0	0	0	0	0	0	0	0	W	45-24
10/01	at Tulsa	Р	2	2	0	0.0	0.0	0	0	0	0	0	0	0	0	0	0	0	0	0	0	0	0	0	0	0	W	31-21
10/08	South Fla.	Р	4	1	3	0.0	0.0	0	0	0	0	0	0	0	0	0	0	0	0	0	0	0	0	0	0	0	W	28-24
10/22	at SMU	Р	7	3	4	2.0	17.0	2	2	0	0	0	0	0	0	0	0	0	0	0	0	0	0	0	0	0	W	29-27
10/29	at UCF	Р	2	1	1	0.0	0.0	0	0	0	0	0	0	0	0	0	0	0	0	0	0	0	0	0	0	0	L	21-25
11/05	Navy	Р	5	1	4	0.0	0.0	0	0	0	0	0	0	0	0	0	0	0	0	0	0	0	0	0	0	0	W	20-10
11/11	East Carolina	Р	6	0	6	0.0	0.0	0	0	0	0	0	0	0	0	0	0	0	0	0	0	0	0	0	0	0	W	27-25
11/19	at Temple	Р	6	3	3	0.0	0.0	1	2	0	0	0	0	0	0	0	0	0	0	0	0	0	0	0	0	0	W	23-3
11/25	Tulane	Р	11	5	6	0.0	0.0	0	0	0	0	0	0	0	0	0	0	0	0	0	0	0	0	0	0	0	L	24-27
2022 TO	TALS	13-0	70	25	45	2.0	17.0	4	6	0	0	0	0	0	0	0	0	0	0	0	0	0	0	0	0	0	9-4	

# **ARKANSASRAZORBACKS.COM**





2023 Wuerffel Trophy Watch List

2023 Preseason Fourth-Team All-SEC (Athlon)

2023 Preseason Fourth-Team All-SEC (Phil Steele)

2022 Preseason Third-Team All-SEC (Phil Steele)

2022 SEC Community Service Team

2022 Fall SEC Academic Honor Roll

2021 Freshman All-American (PFF, FWAA, The Athletic)

2021 SEC All-Freshman Team (Coaches)

2021 First-Year SEC Academic Honor Roll

2022 (SOPHOMORE): Backed up a Freshman-All-America campaign with another outstanding season, scoring a team-high 89 points on 50-of-50 PATs and 13-of-16 field goals ... Named to the SEC Community Service Team for his work with Down Syndrome Connection of Northwest Arkansas, donating money for all of his made field goals ... He was featured on Good Morning America for his work with the organization ... His 50 PAT attempts rank seventh in a single season in school history with his 50 made PATs matching Bill McClard for sixth on the single season all-time list ... His 89 points cracked the single season Top 10, ranking 10th in school history ... He has already moved into the career Top 10 in PAT attempts (96 – 8th), PATs made (96 – 8th) and points (195 – T-10th) ... Connected on a 32-yard field goal in the third quarter of season-opening win over Cincinnati (Sept. 3) ... Capped a 14-play drive a field goal in third quarter of win over Missouri State (Sept. 17) ... Made a pair of field goals for the first time of 2022 season, booting kicks of 22 and 34 yards vs. Alabama (Oct. 1) ... Matched his career-best with a 51-yard field goal at Mississippi State (Oct. 8) ... Made his fourth straight field goal with a 34-yarder in win at BYU (Oct. 15) ... Matched his season-best with a pair of field goals in victory at Auburn (Oct. 29), connecting from 27 and 37 yards ... Kicked his second 50-yard field goal of the season with a 50-yarder vs. Liberty (Nov. 5) ... Extended his streak to eight straight made field goals with a 28-yard boot vs. LSU (Nov. 12) ... Made two field goals in a game for the third time during the season, connecting from 46 yards and 20 yards at Missouri (Nov. 25) ... Nailed his final field goal attempt of the season with a 37-yarder in AutoZone Liberty Bowl win over Kansas (Dec. 28).

2021 (FRESHMAN): Enjoyed a stellar freshman campaign, earning Freshman All-America honors from the FWAA, Pro Football Focus and The Athletic while also being named to the SEC All-Freshman Team ... Filed Lou Groza Award Star of the Week after making four field goals against Mississippi State ... Collected two SEC Freshman of the Week honors, one for his performance against Texas and the other for his outing against Mississippi State ... Earned SEC Special Teams Player of the Week for his game-winning field goal in overtime at LSU ... Logged five games with multiple field goals ... Appeared in all 13 games connecting on 20 of his 24 field goal attempts, the third-most makes in a single season by a Razorback kicker ... Drilled all 46 of his point after attempts to match the seventh-most in a single-season in program history and most since 2015 .... Charted the fifth-best single season field goal percentage (83.3 percent) in school history and the best by an Arkansas kicker since 2013 ... Hit his first career collegiate field goal in the season opener against Rice (Sept. 4) ... Earned SEC Freshman of the Week after nailing a career-best four field goals (4-for-4) against Texas (Sept. 11) ... Totaled nine points after hitting a 25-yard field goal and going 4-for-4 on PATs against Georgia Southern (Sept. 18) ... Made both field goals, including a 46-yarder, while adding two made PATs against Texas A&M (Sept. 25) ... Converted on all six PATs and connected on a 31-yard field goal against Ole Miss (Oct. 9) ... Contributed five points against Auburn (Oct. 16) thanks to a pair of PATs and a 44-yard field goal ... Secured Sec Special Teams Player of the Week after kicking a 37-yard game-winning field goal in overtime at LSU (Nov. 13) and finishing the game with 10 points thanks to three made field goals from 48, 27 and 37 yards and a made PAT ... Made all five PATs vs. Alabama (Nov. 20) ... Registered 10 points against Missouri (Nov. 26) after notching two made field goals and all four PATs ... Called on for one field goa

HIGH SCHOOL: According to Kohl's Kicking, rated a five-star punter and kicker and is the No. 2 kicker and No. 5 punter in his class ... Consensus three-star prospect by 247Sports, Rivals and ESPN ... Ranked as the No. 1 kicker in his class by 247Sports ... Handled place kicking, kickoff and punting duties for head coach Josh Norman at Southmoore High School ... As a senior was named Central Oklahoma Athletic Conference Special Teams Player of the Year ... Selected an Adidas All-American and named to the Under Armour All-American Game roster ... USA Today Preseason Second Team All-American ... As a junior was named to the Tulsa World All-State Second Team and Oklahoman Big All-City Second Team ... Was also named Central Oklahoma Athletic Conference Special Teams Player of the Year and Oklahoman All-State Honorable Mention ... As a senior, made 6-of-10 field goals with a long of 49 yards and made 24-of-24 point after tries ... Punted 41 times, placing nine inside the 20-yard line ... CHOSE ARKANSAS OVER: Colorado, Oklahoma State, Nevada, Air Force, Navy, Army and others.

PERSONAL: Born August 17, 2003 ... Son of Ronda and Todd Little.

			REGL	JLAR SE	ASON KI	CKING	STATIS	TICS			
DATE	TEAM	GP	FGM	FGA	PCT.	LG	XP	XPA	PCT.	BLK	PTS
2021	Arkansas	13	20	24	83.3	51	46	46	100.0	0	106
2022	Arkansas	13	13	16	81.3	51	50	50	100.0	0	89
TOTALS	3	26	33	40	82.5	51	96	96	100.0	0	195

		REGUL	AR SEA	SON FIE	LD-GOA	AL ACCU	RACY S	TATISTI	CS		
DATE	TEAM	1-19	PCT.	20-29	PCT.	30-39	PCT.	40-49	PCT.	50+	PCT.
2021	Arkansas	0-0	0.0	7-7	100.0	6-7	85.7	6-7	85.7	1-3	33.3
2022	Arkansas	0-0	0.0	5-5	100.0	5-5	100.0	1-3	33.3	2-3	66.7
TOTALS	1	0-0	0.0	12-12	100.0	11-12	91.7	7-10	70.0	3-6	50.0

### **SINGLE-GAME HIGHS: KICKER**

Field Goals Made 4 vs. Texas, Sep 11, 2021

3 at LSU, Nov 13, 2021

3 vs. Mississippi St., Nov 06, 2021 2 at Auburn, Oct 29, 2022 2 vs. Alabama, Oct 01, 2022

...2 more at 2.

Field Goal Attempts 4 vs. Mississippi St., Nov 06, 2021

4 vs. Texas, Sep 11, 2021 3 at LSU, Nov 13, 2021 2 at Auburn, Oct 29, 2022 2 vs. Alabama, Oct 01, 2022

...4 more at 2.

Longest Field Goals Made 51 at Mississippi St., Oct 08, 2022

51 vs. Mississippi St., Nov 06, 2021 50 vs. Liberty, Nov 05, 2022 48 at LSU, Nov 13, 2021 46 vs. Texas A&M, Sep 25, 2021

PATs Made 7 at BYU, Oct 15, 2022

6 vs. Kansas, Dec 28, 2022 6 vs. Ole Miss, Nov 19, 2022 6 vs. South Carolina, Sep 10, 2022

...3 more at 6.

PAT Attempts 7 at BYU, Oct 15, 2022

6 vs. Kansas, Dec 28, 2022 6 vs. Ole Miss, Nov 19, 2022 6 vs. South Carolina, Sep 10, 2022

...3 more at 6.

Points

16 vs. Texas, Sep 11, 2021 11 at Auburn, Oct 29, 2022

11 vs. Mississippi St., Nov 06, 2021

10 at BYU, Oct 15, 2022 10 vs. Missouri, Nov 26, 2021

65.0 vs. Penn St., Jan 01, 2022

...1 more at 10.

Kickoff Average

Extra Point Attempt Percentage

100.0 vs. Kansas, Dec 28, 2022 100.0 vs. Ole Miss, Nov 19, 2022 100.0 at Auburn, Oct 29, 2022

...8 more at 100.0.

Field Goal Percentage 100.0 vs. Texas, Sep 11, 2021

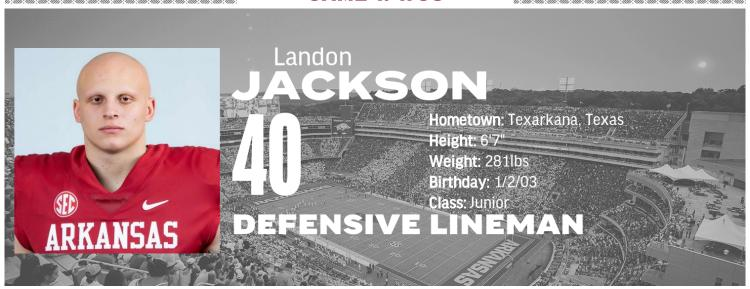
75.0 vs. Mississippi St., Nov 06, 2021

Touchbacks 5 vs. Penn St., Jan 01, 2022

2022 GAME-BY-GAME REGULAR SEASON STATISTICS (ARKANSAS)

				FIELD GOA	LS			EXT	RA POINTS				
DATE	OPPONENT		FGM	FGA	PCT	LG	ХР	XPA	PCT	BLK	PTS	W/L	SCORE
12/28	Kansas	Р	1	1	100.0	37	6	6	100.0	0	9	W	55-53+
09/03	Cincinnati	Р	1	1	100.0	32	4	4	100.0	0	7	W	31-24
09/10	South Carolina	Р	0	1	0.0	0	6	6	100.0	0	6	W	44-30
09/17	Missouri St.	Р	1	1	100.0	27	5	5	100.0	0	8	W	38-27
09/24	at Texas A&M	Р	0	1	0.0	0	3	3	100.0	0	3	L	21-23
10/01	Alabama	Р	2	2	100.0	34	2	2	100.0	0	8	L	26-49
10/08	at Mississippi St.	Р	1	1	100.0	51	2	2	100.0	0	5	L	17-40
10/15	at BYU	Р	1	1	100.0	34	7	7	100.0	0	10	W	52-35
10/29	at Auburn	Р	2	2	100.0	37	5	5	100.0	0	11	W	41-27
11/05	Liberty	Р	1	1	100.0	50	0	0	0.0	0	3	L	19-21
11/12	LSU	Р	1	1	100.0	28	1	1	100.0	0	4	L	10-13
11/19	Ole Miss	Р	0	1	0.0	0	6	6	100.0	0	6	W	42-27
11/25	at Missouri	Р	2	2	100.0	46	3	3	100.0	0	9	L	27-29
2022 TO	TALS	13	13	16	81.3	51	50	50	100.0	0	89	7-6	

<sup>+ -</sup> Overtime



2022 (SOPHOMORE): Played in all 13 games, starting seven, while collecting 23 total tackles with three sacks, 3.5 tackles for loss and one forced fumble ... Three sacks ranked fifth on the team and ranks third among returners ... Made his Arkansas debut with a five-tackle game with a half sack in win over Cincinnati (Sept. 3) ... Recorded a sack as part of three-tackle performance in win vs. Missouri State (Sept. 17) ... Made it two games in a row with a sack with one vs. Texas A&M (Sept. 24), made three total tackles and forced a fumble ... Logged a pair of stops vs. Alabama (Oct. 1) ... Made three tackles at Mississippi State (Oct. 8) ... Blocked a field goal attempt at Auburn (Oct. 29) ... Chipped in three tackles vs. Liberty (Nov. 5) ... Made one stop vs. LSU (Nov. 12), including a half sack ... Made two tackles, including a half tackle for loss, in AutoZone Liberty Bowl victory over Kansas (Dec. 28).

#### At LSU

**Total Tackles** 

Sacks

**2021 (FRESHMAN):** Played in five games, seeing all his action on special teams ... Did not record any statistics ... Joined the program as an early enrollee, graduating from high school in December and enrolling at LSU in January 2021.

HIGH SCHOOL: Consensus four-star prospect by 247Sports, Rivals and ESPN ... Rated the No. 7 defensive lineman nationally and the No. 19 prospect in the state of Texas by 247Sports ... Ranked the nation's No. 76 prospect in the class of 2021 by ESPN ... Played on the defensive line for head coach Josh Gibson at Pleasant Grove High School ... Racked up over 45 sacks in his high school career, including 17.0 in 2019 as a junior... As a junior, named the Texas Sports Writers Association 4A Defensive Player of the Year, MaxPreps First-Team All-American as he helped Pleasant Grove to a Texas 4A D-II state championship ... As a sophomore, unanimous first team all-district selection ... As a freshman, was named Texas District 7-4A-II Defensive Newcomer of the Year and helped Pleasant Grove to a state championship ... Sports Illustrated All-American candidate ... CHOSE LSU OVER: Alabama, Arizona, Arkansas, Baylor, Florida State, Tennessee and others.

PERSONAL: Son of Katie Peek and Larry Jackson ... Has two brothers, Lance Jackson and Bronx Peek, and one sister, Kensington Peek ... Born January 2, 2003.

			RE	G	UL	.AF	R SE	EAS	10	I DE	FEI	<b>NSI</b>	VE	ST	AT	ST	IC:	S									
							TA	CKLES	;			I	NTERO	EPTI	ONS			0. F	UMB				ST			MIS	C
DATE	TEAM	GP	GS	TK	S	Α	TFL	YDS	SK	YDS	QBH	NO	YDS	LG	TD	PD	FF	FR	TD	YDS	TK	S	Α	FF	FR	S	Α
2021	LSU	5	0	0	0	0	0	0	0.0	0.0	0	0	0	0	0	0	0	0	0	0	0	0	0	0	0	0	0
2022	Arkansas	13	7	23	9	14	1	3	3.0	23.0	0	0	0	0	0	1	1	0	0	0	0	0	0	0	0	0	0
TOTALS		18	7	23	9	14	1	3.5	3.0	23.0	0	0	0	0	0	1	1	0	0	0	0	0	0	0	0	0	0

### SINGLE-GAME HIGHS: DEFENSIVE

4 vs. Missouri St., Sep 17, 2022
3 vs. Liberty, Nov 05, 2022
3 at Mississippi St., Oct 08, 2022
3 at Texas A&M, Sep 24, 2022
2 at Texas A&M, Sep 24, 2022
2 vs. Missouri St., Sep 17, 2022
2 vs. Cincinnati, Sep 03, 2022
1 vs. Liberty, Nov 05, 2022

...2 more at 1. 1.0 at Texas A&M, Sep 24, 2022

> 1.0 vs. Missouri St., Sep 17, 2022 0.5 vs. LSU, Nov 12, 2022 0.5 vs. Cincinnati, Sep 03, 2022

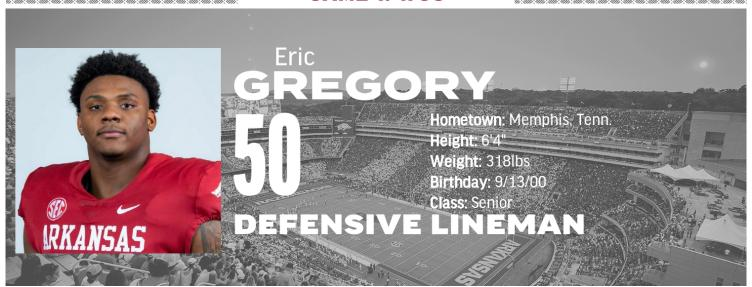
5 vs. Cincinnati, Sep 03, 2022

Passes Defensed1 at Mississippi St., Oct 08, 2022Forced Fumbles1 at Texas A&M, Sep 24, 2022Tackles For Loss1 at Texas A&M, Sep 24, 2022

# 2022 GAME-BY-GAME REGULAR SEASON STATISTICS (ARKANSAS)

						T.	ACKLE	S			ll	NTERC	EPTI	ONS			0. F	UMB				ST			MIS	С		
DATE	OPPONENT	P/S	TK	S	Α	SK	YDS	TFL	YDS	QBH	NO	YDS	LG	TD	PD	FF	FR	TD	YDS	TK	S	Α	FF	FR	S	Α	W/L	SCORE
12/28	Kansas	S	2	0	2	0.0	0.0	0	0	0	0	0	0	0	0	0	0	0	0	0	0	0	0	0	0	0	W	55-53+
09/03	Cincinnati	Р	5	2	3	0.5	6.0	0	0	0	0	0	0	0	0	0	0	0	0	0	0	0	0	0	0	0	W	31-24
09/10	South Carolina	Р	0	0	0	0.0	0.0	0	0	0	0	0	0	0	0	0	0	0	0	0	0	0	0	0	0	0	W	44-30
09/17	Missouri St.	S	4	2	2	1.0	6.0	0	1	0	0	0	0	0	0	0	0	0	0	0	0	0	0	0	0	0	W	38-27
09/24	at Texas A&M	S	3	2	1	1.0	10.0	1	1	0	0	0	0	0	0	1	0	0	0	0	0	0	0	0	0	0	L	21-23
10/01	Alabama	S	2	1	1	0.0	0.0	0	0	0	0	0	0	0	0	0	0	0	0	0	0	0	0	0	0	0	L	26-49
10/08	at Mississippi St.	S	3	1	2	0.0	0.0	0	0	0	0	0	0	0	1	0	0	0	0	0	0	0	0	0	0	0	L	17-40
10/15	at BYU	S	0	0	0	0.0	0.0	0	0	0	0	0	0	0	0	0	0	0	0	0	0	0	0	0	0	0	W	52-35
10/29	at Auburn	S	0	0	0	0.0	0.0	0	0	0	0	0	0	0	0	0	0	0	0	0	0	0	0	0	0	0	W	41-27
11/05	Liberty	Р	3	1	2	0.0	0.0	0	0	0	0	0	0	0	0	0	0	0	0	0	0	0	0	0	0	0	L	19-21
11/12	LSU	Р	1	0	1	0.5	1.0	0	0	0	0	0	0	0	0	0	0	0	0	0	0	0	0	0	0	0	L	10-13
11/19	Ole Miss	Р	0	0	0	0.0	0.0	0	0	0	0	0	0	0	0	0	0	0	0	0	0	0	0	0	0	0	W	42-27
11/25	at Missouri	Р	0	0	0	0.0	0.0	0	0	0	0	0	0	0	0	0	0	0	0	0	0	0	0	0	0	0	L	27-29
2022 TO	TALS	13-7	23	9	14	3.0	23.0	1	3	0	0	0	0	0	1	1	0	0	0	0	0	0	0	0	0	0	7-6	

<sup>+ -</sup> Overtime



#### 2021, 2022 Fall SEC Academic Honor Roll

2022 (REDSHIRT JUNIOR): Started a career-best nine games, playing in all 13 and recording 19 tackles, including four tackles for loss and two sacks ... Earned the start in the season opening win vs. Cincinnati (Sept. 3), recording two quarterback hurries ... Made one tackle in win over South Carolina (Sept. 10) ... Picked up his first sack and two tackles for loss of the season as part of a three-tackle performance vs. Texas A&M (Sept. 24) ... Made three stops vs. Alabama (Oct. 1) ... Registered two tackles and a QB hurry in win at BYU (Oct. 15) ... Had a half tackle for loss as part of a three-tackle game vs. Liberty (Nov. 5) ... Logged his second sack of the season against LSU (Nov. 12) ... Made three tackles, including a half tackle for loss, in win over Ole Miss (Nov. 19) ... Recorded three solo stops at Missouri (Nov. 25).

2021 (REDSHIRT SOPHOMORE): Played in all 13 games with three starts ... Recorded 27 tackles with 4.0 tackles for loss ... Posted one sack and three QB hurries ... Carded one pass breakup on the year ... Notched three assisted tackles, including 0.5 tackles for loss, in season opener against Rice (Sept. 4) ... Made two tackles against Texas (Sept. 11) ... Charted a solo stop against Georgia Southern (Sept. 18) ... Turned in a three-tackle effort at Georgia (Oct. 2) ... Totaled three tackles for the second straight week at Ole Miss (Oct. 9) ... Made first start of the season against Auburn (Oct. 16), carding three total tackles for the third consecutive week along with a pass breakup ... Finished with two assisted stops in the win over UAPB (Oct. 23) ... Registered one tackle against Mississippi State (Nov. 6) ... Made second start of the season at LSU (Nov. 13) and recorded a season-high four total tackles ... Accounted for two tackles for loss at Alabama (Nov. 20) ... Accumulated three tackles, including 1.5 tackles for loss, against Penn State (Jan. 1) in Outback Bowl win.

2020 (REDSHIRT FRESHMAN): Played in nine games and made seven starts at defensive end ... Totaled 27 tackles and 3.0 tackles for loss ... Led the team with 2.5 sacks and also had one quarterback hurry and one interception ... Made three tackles with his first career quarterback hurry in the season opener against Georgia (Sept. 26) ... Recorded three tackles for the second straight week and tallied first sack of the year in his first career start in the win at Mississippi State (Oct. 3) ... Tallied a career-high six tackles with half-a-sack, recording a stop behind the line for the second week in a row, at Auburn (Oct. 10) ... Registered one tackle against Ole Miss (Oct. 17) and did not record any statistics at Texas A&M (Oct. 31) ... Totaled five tackles and 0.5 tackles for loss in the win over Tennessee (Nov. 7) and recorded his first career interception, picking off QB Harrison Bailey in the fourth quarter ... First interception by an Arkansas defensive lineman since JaMichael Winston in 2013 against Louisiana ... Logged four stops at Florida (Nov. 14) and sacked QB Kyle Trask for a 10-yard loss in the third quarter ... Did not play against LSU (Nov. 21) ... Started the final two games of the year, logging two tackles at Missouri (Dec. 5) and three against Alabama (Dec. 12) ... According to Pro Football Focus, saw action in 396 defensive and 42 special teams plays ... Posted highest defensive game grade of 70.8 against Tennessee ... Totaled five games with tackle grades of 70-plus, with a season-high of 77.1 against Tennessee

2019 (FRESHMAN): Played in two games as a freshman in 2019, appearing against Auburn (Oct. 19) and Mississippi State (Nov. 2) ... Totaled 27 snaps, 25 on the defensive line, according to Pro Football Focus ... Recorded four tackles, with two coming against Auburn and two against Mississippi State.

HIGH SCHOOL: Four-star prospect by Rivals and ESPN ... Rated as the No. 32 strongside defensive end in the country and 38th overall player in the state of Florida by Rivals ... Three-year varsity letterwinner, playing his final high school season at IMG Academy in Bradenton, Florida ... Totaled 17 tackles, 10 solo, along with 3.5 tackles for loss, including 1.5 sacks as a senior ... Helped IMG Academy to a 7-1 record in 2018 ... Racked up 56 tackles, 16 for loss, with 12 sacks as a junior at Memphis Central High School in 2017 ... CHOSE ARKANSAS OVER: Auburn, LSU, Mississippi State, Ole Miss, South Carolina, Tennessee, Memphis and others.

PERSONAL: Born Sept. 13, 2000 ... Son of Aneesah Wallace ... Has one sibling, Aariona.

			RE	EG	UL	AR	SE	AS	ON	DE	FEN	ISI'	VE S	STA	۱T	ST	ICS	3									
							TA	CKLES	;			I	NTERC	EPTI	ONS			0. F	UMB				ST			MIS	С
DATE	TEAM	GP	GS	TK	S	Α	TFL	YDS	SK	YDS	QBH	NO	YDS	LG	TD	PD	FF	FR	TD	YDS	TK	S	Α	FF	FR	S	Α
2019	Arkansas	0	0	4	1	3	0	0	0.0	0.0	0	0	0	0	0	0	0	0	0	0	0	0	0	0	0	0	0
2020	Arkansas	0	0	27	12	15	2	3	2.5	21.0	0	1	0	0	0	0	0	0	0	0	0	0	0	0	0	0	0
2021	Arkansas	13	3	27	7	20	3	4	1.0	9.0	0	0	0	0	0	1	0	0	0	0	0	0	0	0	0	0	0
2022	Arkansas	13	10	19	8	11	3	4	2.0	11.0	0	0	0	0	0	0	0	0	0	0	0	0	0	0	0	0	0
TOTALS		26	13	77	28	49	8	11	5.5	41.0	0	1	0	0	0	1	0	0	0	0	0	0	0	0	0	0	0

### SINGLE-GAME HIGHS: DEFENSIVE

Total Tackles 6 at Auburn, Oct 10, 2020

5 vs. Tennessee, Nov 07, 2020 4 at LSU, Nov 13, 2021 4 at Florida, Nov 14, 2020 3 vs. Ole Miss, Nov 19, 2022

...11 more at 3.

Solo Tackles 4 at Auburn, Oct 10, 2020

2 at Texas A&M, Sep 24, 2022 2 vs. Penn St., Jan 01, 2022 2 at Alabama, Nov 20, 2021

...3 more at 2.

Sacks 1.0 vs. LSU, Nov 12, 2022

1.0 at Texas A&M, Sep 24, 2022 1.0 at Alabama, Nov 20, 2021

...2 more at 1.0.

Passes Defensed Tackles For Loss

Interceptions

1 vs. Auburn, Oct 16, 2021 2 at Texas A&M, Sep 24, 2022

2 at Alabama, Nov 20, 2021 1 vs. LSU, Nov 12, 2022 1 vs. Penn St., Jan 01, 2022

...2 more at 1.

1 vs. Tennessee, Nov 07, 2020

2022 GAME-BY-GAME REGULAR SEASON STATISTICS (ARKANSAS)

					_ :												• • • •			12								
						T.	ACKL	S			- 1	NTERC	EPTI	ONS			0. F	UMB				ST			MIS	C		
DATE	OPPONENT	P/S	TK	S	Α	SK	YDS	TFL	YDS	QBH	NO	YDS	LG	TD	PD	FF	FR	TD	YDS	TK	S	Α	FF	FR	S	Α	W/L	SCORE
12/28	Kansas	Р	0	0	0	0.0	0.0	0	0	0	0	0	0	0	0	0	0	0	0	0	0	0	0	0	0	0	W	55-53+
09/03	Cincinnati	S	0	0	0	0.0	0.0	0	0	0	0	0	0	0	0	0	0	0	0	0	0	0	0	0	0	0	W	31-24
09/10	South Carolina	S	1	0	1	0.0	0.0	0	0	0	0	0	0	0	0	0	0	0	0	0	0	0	0	0	0	0	W	44-30
09/17	Missouri St.	S	0	0	0	0.0	0.0	0	0	0	0	0	0	0	0	0	0	0	0	0	0	0	0	0	0	0	W	38-27
09/24	at Texas A&M	S	3	2	1	1.0	3.0	2	2	0	0	0	0	0	0	0	0	0	0	0	0	0	0	0	0	0	L	21-23
10/01	Alabama	Р	3	0	3	0.0	0.0	0	0	0	0	0	0	0	0	0	0	0	0	0	0	0	0	0	0	0	L	26-49
10/08	at Mississippi St.	Р	0	0	0	0.0	0.0	0	0	0	0	0	0	0	0	0	0	0	0	0	0	0	0	0	0	0	L	17-40
10/15	at BYU	S	2	1	1	0.0	0.0	0	0	0	0	0	0	0	0	0	0	0	0	0	0	0	0	0	0	0	W	52-35
10/29	at Auburn	S	0	0	0	0.0	0.0	0	0	0	0	0	0	0	0	0	0	0	0	0	0	0	0	0	0	0	W	41-27
11/05	Liberty	S	3	0	3	0.0	0.0	0	0	0	0	0	0	0	0	0	0	0	0	0	0	0	0	0	0	0	L	19-21
11/12	LSU	S	1	1	0	1.0	8.0	1	1	0	0	0	0	0	0	0	0	0	0	0	0	0	0	0	0	0	L	10-13
11/19	Ole Miss	S	3	1	2	0.0	0.0	0	0	0	0	0	0	0	0	0	0	0	0	0	0	0	0	0	0	0	W	42-27
11/25	at Missouri	S	3	3	0	0.0	0.0	0	0	0	0	0	0	0	0	0	0	0	0	0	0	0	0	0	0	0	L	27-29
2022 TO	TALS	13-10	19	8	11	2.0	11.0	3	4	0	0	0	0	0	0	0	0	0	0	0	0	0	0	0	0	0	7-6	

+ - Overtime



#### 2022 Fall SEC Academic Honor Roll

2022 (SENIOR): Played in all 13 games for the second straight season, starting six, setting career-bests in tackles (34), tackles for loss (6.5) and sacks (4.5) ... Recorded 1.5 tackles for loss, including a half sack, as part of a two-tackle performance in win over Cincinnati (Sept. 3) in season-opener ... Made one tackle and logged a quarterback hurry in win vs. South Carolina (Sept. 10) ... Posted a season-best in tackles with five to go with and matched his career-bests with two tackles for loss and two sacks in Missouri State (Sept. 17) win ... Recorded a half sack vs. Texas A&M (Sept. 24) ... Made four stops and had one quarterback hurry vs. Alabama (Oct. 1) ... Logged three tackles at Mississippi State (Oct. 8) ... Added three stops in victory at BYU (Oct. 15) ... Picked up one tackle for loss as part of three-tackle performance vs. Liberty (Nov. 5) ... Split a sack vs. LSU (Nov. 12) in three-tackle game ... Matched his season-best with five stops in win over Ole Miss (Nov. 19), including his fourth sack of the season ... Made two tackles in AutoZone Liberty Bowl victory over Kansas (Dec. 28).

2021 (JUNIOR): Played in all 13 games recording 23 tackles, including 5.5 tackles for loss with 2.5 sacks, and one forced fumble on the year ... According to Pro Football Focus, played in 276 defensive snaps and 151 special teams snaps ... Recorded four tackles, including 0.5 sacks for a loss of two yards, in season opener against Rice (Sept. 4) ... Recorded 0.5 tackles for loss and finished two total tackles and a forced fumble against Texas (Sept. 11) ... Made three assisted stops against Georgia Southern (Sept. 18) ... Totaled two tackles in win over Texas A&M (Sept. 25) ... Finished with two tackles with one being a tackle for loss at Georgia (Oct. 2) ... Made a season-high five tackles, including 1.5 tackles for a loss, in win over UAPB (Oct. 23) ... Finished with 0.5 tackles for loss in road win at LSU (Nov. 13) ... Totaled three tackles, including 1.5 tackles for loss, at Alabama (Nov. 20) ... Tallied one solo stop in win over Missouri (Nov. 26).

2020 (SOPHOMORE): Played in nine games and made four starts on the defensive line ... Registered 22 tackles (9 solo) with 1.5 tackles for loss, 1.0 sack and one quarterback hurry ... Made a career-high seven tackles while also recording a career-best 1.5 tackles for loss and 1.0 sack in the season opener against Georgia (Sept. 26) ... Wrapped up Georgia QB D'Wan Mathis for an eight-yard loss on his first career sack ... Later in the game, combined with Bumper Pool for a half tackle for loss ... Registered six tackles and made his first career start the following week in the win over Mississippi State (Oct. 3) ... Logged four tackles at Aubum (Oct. 10), totaling 17 of his 22 tackles on the year in the season's first three weeks ... Recorded two tackles in the win over Ole Miss (Oct. 17) ... Did not record any statistics at Texas A&M (Oct. 31) ... Made one tackle in each game against Tennessee (Nov. 7) and at Florida (Nov. 14) and tallied his first career quarterback hurry against the Gators ... Did not play against LSU (Nov. 21) ... Registered one tackle at Missouri (Dec. 5) ... Did not record any statistics in the season finale against Alabama (Dec. 12) ... According to Pro Football Focus, saw action in 305 defensive and 40 special teams snaps ... Posted five games with a tackle grade over 70, with a season-best 78.8 mark against Georgia.

**2019 (FRESHMAN):** Played in nine games as a freshman for the Razorbacks in 2019, primarily on the defensive line (130 snaps), while seeing a limited number of plays (14) on Arkansas' special teams units ... Totaled 12 tackles, six solo, registering a season-high four in his first SEC game at Ole Miss on Sept. 7 ... Added two more stops against Colorado State (Sept. 14) and Kentucky (Oct. 12) ... Posted a tackle against both Auburn (Oct. 19) and Alabama (Oct. 26), before tallying two more against Mississippi State on Nov. 2 ... Notched tackling grades over 71.0 from PFF in every game with a mark, including a season-best 75.9 against Ole Miss to finish the year at 81.0 overall in the category.

HIGH SCHOOL: Four-star prospect by 247Sports and ESPN ... Rated as the No. 15 weakside defensive end in the country by 247Sports ... Ranked fourth overall player in the state of Arkansas by 247Sports and ESPN ... Three-year varsity letterwinner at Joe T. Robinson High School in Little Rock, Arkansas ... Racked up 97 tackles, 56 solo, with a team-best 31 for loss as a senior for the Senators ... Also paced the squad in sacks with 17.0, totaling 165 yards lost on the plays ... Caused five fumbles and recovered three, helping Robinson HS to a 12-3 overall record, falling in the 2018 Centennial Bank Arkansas state 4A football championship game on Dec. 8 ... Invited to play in the Pro Football Hall of Fame World All-Star Bowl on Dec. 22 ... Totaled 65 tackles as a junior, 34 solo and 28 for loss, with 11 sacks in 2017 ... Forced two fumbles and recovered three, pushing the Senators to a 13-1 mark, as the only loss of the season came in the Arkansas state 4A semifinal game ... CHOSE ARKANSAS OVER: Alabama, Florida, Georgia, Tennessee, Vanderbilt, California, Purdue, Texas, Texas Tech and others.

PERSONAL: Zach Williams ... Born Jan. 5, 2001 ... Son of Keli and Rickey Williams, former Arkansas linebacker (1984-87) ... Has two siblings, Sydni and Shelbi ... Posted a broad jump of 10'2" during the offseason, one of just seven on the roster to jump 10+ feet.

			RE	ΞG	UL	AR	SE	AS	ON	DE	FEN	ISI	VE S	STA	۱T	ST	ICS	3									
							TA	CKLES				I	NTERO	EPTI	ONS			0. F	UMB				ST			MIS	SC
DATE	TEAM	GP	GS	TK	S	Α	TFL	YDS	SK	YDS	QBH	NO	YDS	LG	TD	PD	FF	FR	TD	YDS	TK	S	Α	FF	FR	S	Α
2019	Arkansas	0	0	12	6	6	0	0	0.0	0.0	0	0	0	0	0	0	0	0	0	0	0	0	0	0	0	0	0
2020	Arkansas	0	0	22	9	13	1	1	1.0	8.0	0	0	0	0	0	0	0	0	0	0	0	0	0	0	0	0	0
2021	Arkansas	13	0	23	7	16	3	5	2.5	13.0	0	0	0	0	0	0	1	0	0	0	0	0	0	0	0	0	0
2022	Arkansas	13	6	34	11	23	5	6	4.5	32.0	0	0	0	0	0	0	0	0	0	0	0	0	0	0	0	0	0
TOTALS	1	26	6	91	33	58	9	13.5	8.0	53.0	0	0	0	0	0	0	1	0	0	0	0	0	0	0	0	0	0

### **SINGLE-GAME HIGHS: DEFENSIVE**

Total Tackles 7 vs. Georgia, Sep 26, 2020

6 at Mississippi St., Oct 03, 2020 5 vs. Ole Miss, Nov 19, 2022 5 vs. Missouri St., Sep 17, 2022 5 vs. Ark.-Pine Bluff, Oct 23, 2021

Solo Tackles 3 vs. Ole Miss, Nov 19, 2022

3 vs. Georgia, Sep 26, 2020 3 at Ole Miss, Sep 07, 2019 2 vs. Missouri St., Sep 17, 2022

...3 more at 2.

Sacks 2.0 vs. Missouri St., Sep 17, 2022

1.0 vs. Ole Miss, Nov 19, 20221.0 at Alabama, Nov 20, 20211.0 vs. Ark.-Pine Bluff, Oct 23, 2021

...1 more at 1.0.

Forced Fumbles
Tackles For Loss

1 vs. Texas, Sep 11, 2021 2 vs. Missouri St., Sep 17, 2022 1 vs. Ole Miss, Nov 19, 2022 1 vs. Liberty, Nov 05, 2022 1 vs. Cincinnati, Sep 03, 2022

...4 more at 1.

### 2022 GAME-BY-GAME REGULAR SEASON STATISTICS (ARKANSAS)

						TA	ACKLES	S			II.	NTERCI	EPTI	ONS			O. FL	UMB				ST			MIS	SC		
DATE	OPPONENT	P/S	TK	S	Α	SK	YDS	TFL	YDS	QBH	NO	YDS	LG	TD	PD	FF	FR	TD	YDS	TK	S	Α	FF	FR	S	Α	W/L	SCORE
12/28	Kansas	Р	2	0	2	0.0	0.0	0	0	0	0	0	0	0	0	0	0	0	0	0	0	0	0	0	0	0	W	55-53+
09/03	Cincinnati	S	2	1	1	0.5	6.0	1	1	0	0	0	0	0	0	0	0	0	0	0	0	0	0	0	0	0	W	31-24
09/10	South Carolina	S	1	0	1	0.0	0.0	0	0	0	0	0	0	0	0	0	0	0	0	0	0	0	0	0	0	0	W	44-30
09/17	Missouri St.	S	5	2	3	2.0	15.0	2	2	0	0	0	0	0	0	0	0	0	0	0	0	0	0	0	0	0	W	38-27
09/24	at Texas A&M	S	1	0	1	0.5	4.0	0	0	0	0	0	0	0	0	0	0	0	0	0	0	0	0	0	0	0	L	21-23
10/01	Alabama	S	4	1	3	0.0	0.0	0	0	0	0	0	0	0	0	0	0	0	0	0	0	0	0	0	0	0	L	26-49
10/08	at Mississippi St.	S	3	0	3	0.0	0.0	0	0	0	0	0	0	0	0	0	0	0	0	0	0	0	0	0	0	0	L	17-40
10/15	at BYU	Р	3	1	2	0.0	0.0	0	0	0	0	0	0	0	0	0	0	0	0	0	0	0	0	0	0	0	W	52-35
10/29	at Auburn	Р	1	0	1	0.0	0.0	0	0	0	0	0	0	0	0	0	0	0	0	0	0	0	0	0	0	0	W	41-27
11/05	Liberty	Р	3	1	2	0.0	0.0	1	1	0	0	0	0	0	0	0	0	0	0	0	0	0	0	0	0	0	L	19-21
11/12	LSU	Р	3	1	2	0.5	6.0	0	0	0	0	0	0	0	0	0	0	0	0	0	0	0	0	0	0	0	L	10-13
11/19	Ole Miss	Р	5	3	2	1.0	1.0	1	1	0	0	0	0	0	0	0	0	0	0	0	0	0	0	0	0	0	W	42-27
11/25	at Missouri	Р	1	1	0	0.0	0.0	0	0	0	0	0	0	0	0	0	0	0	0	0	0	0	0	0	0	0	L	27-29
2022 TOT	TALS	13-6	34	11	23	4.5	32.0	5	6	0	0	0	0	0	0	0	0	0	0	0	0	0	0	0	0	0	7-6	

+ - Overtime



2022 First-Team All-Conference USA 2021 Honorable Mention All-Conference USA 2020 C-USA Commissioner's Honor Roll

#### At Louisiana Tech

2022 (REDSHIRT JUNIOR): Started in all 12 games at defensive tackle ... Picked up First-Team All-Conference USA honors ... Posted 24 total tackles, including 18 solo stops, with 4.0 tackles for loss and two sacks ... Forced two fumbles ... Registered three quarterback hurries ... Tallied a quarterback hurry in back-to-back games against SFA (Sept. 10) and Clemson (Sept. 17) ... Recorded first career forced fumble vs. Rice (Oct. 22) ... Had a dominant outing vs. Middle Tennessee (Nov. 5), compiling two tackles, include one sack for a loss of seven yards, while forcing a fumble ... Made a season high four tackles and one sack vs. Charlotte (Nov. 19) ... Notched at least one tackle in 11 of 12 games ... Registered five games with multiple stops.

2021 (REDSHIRT SOPHOMORE): Started in all 12 games at defensive tackle ... Filed 25 total tackles, including 11 solo stops with 4.0 tackles for loss and a sack ... Recorded four quarterback hurries and two pass breakups ... Had a tackle in nine of 12 games ... Registered four tackles in four games ... Posted four tackles, including two tackles for loss, and a sack vs. Rice (Nov. 27).

2020 (REDSHIRT FRESHMAN): Saw action in all 10 games and made eight starts at defensive tackle ... Recorded 23 total tackles, including eight solo stops, 1.5 tackles for loss and one pass breakup ... Totaled a season high five tackles in back-to-back games at UTSA (Oct. 24) and UAB (Oct. 31) ... Registered at least one tackle in eight of 10 games.

2019 (FRESHMAN): Redshirted in his first season, playing in just one game ... Made his collegiate debut at Texas (Aug. 31).

HIGH SCHOOL: Rated a three-star prospect by 247Sports out of Henderson High School in Henderson, Texas ... Helped lead Henderson to a 9-5 record and a quarterfinal appearance in state playoffs as a senior ... Named all-district as a senior in 2018.

PERSONAL: Del'Keiveon Ke'Unta Rose ... Nickname is "Keivie" ... Son of Lakeyshia Medford ... Has two siblings, Missy and Jay ... Birthdate: Dec. 14, 2000.

			RE	EG	UL	AR	SE	EAS	ON	DE	FEN	ISI	VE :	STA	۱T۶	ST	ICS	3									
							TA	CKLES					NTERO	EPTI	ONS			0. F	JMB				ST			MIS	С
DATE	TEAM	GP	GS	TK	S	Α	TFL	YDS	SK	YDS	QBH	NO	YDS	LG	TD	PD	FF	FR	TD	YDS	TK	S	Α	FF	FR	S	Α
2019	Louisiana Tech	0	0	0	0	0	0	0	0.0	0.0	0	0	0	0	0	0	0	0	0	0	0	0	0	0	0	0	0
2020	Louisiana Tech	1	1	22	6	16	0	1	0.5	1.0	0	0	0	0	0	1	0	0	0	0	0	0	0	0	0	0	0
2021	Louisiana Tech	11	11	26	11	15	3	4	1.0	1.0	0	0	0	0	0	2	0	0	0	0	0	0	0	0	0	0	0
2022	Louisiana Tech	12	12	24	18	6	4	4	2.0	11.0	0	0	0	0	0	0	2	0	0	0	0	0	0	0	0	0	0
TOTALS	i	24	24	72	35	37	7	10	3.5	13.0	0	0	0	0	0	3	2	0	0	0	0	0	0	0	0	0	0



# 2022 GAME-BY-GAME REGULAR SEASON STATISTICS (LOUISIANA TECH)

						T.	ACKL	S			I	NTERC	EPTI	ONS			0. F	UMB				ST			MIS	C	<u> </u>	
DATE	OPPONENT	P/S	TK	S	Α	SK	YDS	TFL	YDS	QBH	NO	YDS	LG	TD	PD	FF	FR	TD	YDS	TK	S	Α	FF	FR	S	Α	W/L	SCORE
09/01	at Missouri	S	1	1	0	0.0	0.0	0	0	0	0	0	0	0	0	0	0	0	0	0	0	0	0	0	0	0	L	24-52
09/10	SFA	S	1	0	1	0.0	0.0	0	0	0	0	0	0	0	0	0	0	0	0	0	0	0	0	0	0	0	W	52-17
09/17	at Clemson	S	1	1	0	0.0	0.0	0	0	0	0	0	0	0	0	0	0	0	0	0	0	0	0	0	0	0	L	20-48
09/24	at South Alabama	S	2	1	1	0.0	0.0	0	0	0	0	0	0	0	0	0	0	0	0	0	0	0	0	0	0	0	L	14-38
10/08	UTEP	S	2	1	1	0.0	0.0	0	0	0	0	0	0	0	0	0	0	0	0	0	0	0	0	0	0	0	W	41-31
10/15	at North Texas	S	2	1	1	0.0	0.0	0	0	0	0	0	0	0	0	0	0	0	0	0	0	0	0	0	0	0	L	27-47
10/22	Rice	S	3	2	1	0.0	0.0	0	0	0	0	0	0	0	0	1	0	0	0	0	0	0	0	0	0	0	L	41-42+
10/28	at FIU	S	2	2	0	0.0	0.0	0	0	0	0	0	0	0	0	0	0	0	0	0	0	0	0	0	0	0	L	34-42+
11/05	Middle Tenn.	S	2	1	1	1.0	7.0	1	1	0	0	0	0	0	0	1	0	0	0	0	0	0	0	0	0	0	W	40-24
11/12	at UTSA	S	2	2	0	0.0	0.0	1	1	0	0	0	0	0	0	0	0	0	0	0	0	0	0	0	0	0	L	7-51
11/19	at Charlotte	S	4	4	0	1.0	4.0	2	2	0	0	0	0	0	0	0	0	0	0	0	0	0	0	0	0	0	L	21-26
11/26	UAB	S	2	2	0	0.0	0.0	0	0	0	0	0	0	0	0	0	0	0	0	0	0	0	0	0	0	0	L	27-37
2022 TO	TALS	12-12	24	18	6	2.0	11.0	4	4	0	0	0	0	0	0	2	0	0	0	0	0	0	0	0	0	0	3-9	

<sup>+ -</sup> Overtime

# **GAME 1 ||| CINCINNATI**

#23/22 Cincinnati (0-1)	24
#19/23 Arkansas (1-0)	31

**SCORING SUMMARY** 1st 2nd 4th Final Cincinnati 0 0 17 7 24 Arkansas 7 10 31 QTR. TEAM SCORING PLAY 1st ARK Jefferson 15-yd rush (Little kick), 3-29 0:55 ARK Knox 5-yd pass from Jefferson (Little kick) 7-70 0:57 2nd CIN Kiner 5-yd rush (Coe kick), 12-75 4:01 3rd ARK Haselwood 19-yd pass from Jefferson (Little kick), 8-75 2:59 CIN Mardner 35-yd pass from Bryant (Coe kick), 3-71 1:02 CIN Coe 26-yd FG, 4-(-5) 1:54 ARK Little 32-yd FG, 11-61 3:16 4th ARK Knox 32-yd pass from Jefferson (Little kick), 2:49 0:26 CIN Taylor 15-yd pass from Bryant (Coe kick), 9-75 3:37

	CINCINNATI	ARKANSAS
FIRST DOWNS	24	23
RUSHES-YARDS (NET)	113	224
PASSING YDS (NET)	325	223
Passes Att-Comp-Int	26-43-1	18-26-0
TOTAL OFFENSE PLAYS-YARDS	74-438	71-447
Fumble Returns-Yards	0-0	1-2
Punt Returns-Yards	2-37	1-3
Kickoff Returns-Yards		
Interception Returns-Yards		
Punts (Number-Ava)	4-46.2	6-38.5
Fumbles-Lost	2-1	3-
Penalties-Yards	10-65	7-63
Possession Time	31:24	28:36
Third-Down Conversions	8-16	8-16
Fourth-Down Conversions	1-1	0-0
Red-Zone Scores-Chances	3-4	4-4
Sacks By: Number-Yards	2-19	3-28



TE TREY KNOX caught a team-best six passes for 75 yards to go along with a career-high two touchdowns in the season-opening win over No. 23 Cincinnati.

September 3, 2022 | Fayetteville, Ark.

Donald W. Reynolds Razorback Stadium | Time: 2:30 p.m. | Attendance: 74,751 TV: ESPN > Dave Flemming (PBP), Rod Gilmore (Analyst) & Tiffany Blackmon (Sideline)

	INI		IN	N.I	Α 7	
u	IИ	•	I IN	IM	A	

RUSHING	Att.	Gain	Lost	Net	TD	Long	Avg.
Corey Kiner	12	60	1	59	1	12	4.9
Charles McClelland	5	46	2	44	0	35	8.8
Evan Prater	1	8	0	8	0	8	8.0
Tre Tucker	1	8	0	8	0	8	8.0
Ryan Montgomery	4	9	2	7	0	5	1.8
Myles Montgomery	3	4	0	4	0	2	1.3
Ben Bryant	5	11	28	-17	0	6	-3.4
Totals:	31	146	33	113	1	35	3.6
PASSING	Comp.	Att.	Int	Yds	TDs	Long	Sack
Ben Bryant	26	43	1	325	2	35	3
RECEIVING	No.	Yds	YAC	TD	Long		
Tyler Scott	5	77	18	0	30		
Josh Whyle	5	38	18	0	17		
Tre Tucker	4	66	45	0	25		
Charles McClelland	4	42	25	0	30		
Leonard Taylor	3	20	1	1	15		
Will Pauling	3	19	11	0	12		
Nick Mardner	ა 1	35	0	1	35		
Jadon Thompson	1	28	19	0	28		
•	26	20 325		2	26 35		
Totals:	20	323	137	۷	33		
PUNTING	No.	Yds	Avg.	Long	120	ТВ	
Mason Fletcher	4	185	46.2	54	2	0	
FIELD GOALS	Made	Att.	Long	Kicks	. 26		
Ryan Coe	1	3	26	25x,48	(,20		
ARKANSAS							
RUSHING	Att.	Gain	Lost	Net	TD	Long	Avg.
Raheim Sanders	20	122	5	117	0	37	5.8
KJ Jefferson	18	87	25	62	1	16	3.4
AJ Green	3	18	0	18	0	6	6.0
	•						
Rashod Dubinion	2	16	0				8.0
Rashod Dubinion Malik Hornsby	2	16 13	0	16	0	13	8.0 13.0
Malik Hornsby	_	16 13 0	0 0 2		0		13.0
	1	13	0	16 13	0	13 13	
Malik Hornsby Jadon Haselwood Totals:	1 1 45	13 0 256	0 2 32	16 13 -2 224	0 0 0 1	13 13 0 37	13.0 -2.0 5.0
Malik Hornsby Jadon Haselwood Totals: PASSING	1 1 45 <b>Comp.</b>	13 0 256 <b>Att.</b>	0 2	16 13 -2 224 <b>Yds</b>	0 0 0 1	13 13 0 37	13.0 -2.0 5.0 <b>Sack</b>
Malik Hornsby Jadon Haselwood Totals:	1 1 45	13 0 256	0 2 32	16 13 -2 224	0 0 0 1	13 13 0 37	13.0 -2.0 5.0
Malik Hornsby Jadon Haselwood Totals: PASSING KJ Jefferson	1 1 45 <b>Comp.</b> 18	13 0 256 <b>Att.</b> 26	0 2 32 <b>Int</b> 0	16 13 -2 224 <b>Yds</b> 223	0 0 0 1 <b>TDs</b>	13 13 0 37	13.0 -2.0 5.0 <b>Sack</b>
Malik Hornsby Jadon Haselwood Totals:  PASSING KJ Jefferson  RECEIVING	1 1 45 <b>Comp.</b> 18	13 0 256 <b>Att.</b> 26 <b>Yds</b>	0 2 32 Int 0	16 13 -2 224 <b>Yds</b> 223	0 0 0 1 <b>TDs</b> 3	13 13 0 37	13.0 -2.0 5.0 <b>Sack</b>
Malik Hornsby Jadon Haselwood Totals:  PASSING KJ Jefferson  RECEIVING Trey Knox	1 1 45 <b>Comp.</b> 18	13 0 256 <b>Att.</b> 26 <b>Yds</b> 75	0 2 32 Int 0 YAC 46	16 13 -2 224 <b>Yds</b> 223	0 0 0 1 <b>TDs</b> 3 <b>Long</b>	13 13 0 37	13.0 -2.0 5.0 <b>Sack</b>
Malik Hornsby Jadon Haselwood Totals:  PASSING KJ Jefferson  RECEIVING Trey Knox Matt Landers	1 1 45 <b>Comp.</b> 18 <b>No.</b> 6	13 0 256 <b>Att.</b> 26 <b>Yds</b> 75 43	0 2 32 <b>Int</b> 0 <b>YAC</b> 46 19	16 13 -2 224 <b>Yds</b> 223 <b>TD</b> 2	0 0 0 1 <b>TDs</b> 3 <b>Long</b> 32 20	13 13 0 37	13.0 -2.0 5.0 <b>Sack</b>
Malik Hornsby Jadon Haselwood Totals:  PASSING KJ Jefferson  RECEIVING Trey Knox	1 1 45 <b>Comp.</b> 18 <b>No.</b> 6 3 3	13 0 256 <b>Att.</b> 26 <b>Yds</b> 75 43 42	0 2 32 <b>Int</b> 0 <b>YAC</b> 46 19 26	16 13 -2 224 <b>Yds</b> 223 <b>TD</b> 2	0 0 0 1 <b>TDs</b> 3 <b>Long</b> 32 20	13 13 0 37	13.0 -2.0 5.0 <b>Sack</b>
Malik Hornsby Jadon Haselwood Totals:  PASSING KJ Jefferson  RECEIVING Trey Knox Matt Landers Jadon Haselwood Raheim Sanders	1 1 45 <b>Comp.</b> 18 <b>No.</b> 6	13 0 256 <b>Att.</b> 26 <b>Yds</b> 75 43 42 12	0 2 32 <b>Int</b> 0 <b>YAC</b> 46 19	16 13 -2 224 <b>Yds</b> 223 <b>TD</b> 2 0	0 0 0 1 <b>TDs</b> 3 <b>Long</b> 32 20 19	13 13 0 37	13.0 -2.0 5.0 <b>Sack</b>
Malik Hornsby Jadon Haselwood Totals:  PASSING KJ Jefferson  RECEIVING Trey Knox Matt Landers Jadon Haselwood Raheim Sanders Warren Thompson	1 1 45 <b>Comp.</b> 18 <b>No.</b> 6 3 3 3	13 0 256 <b>Att.</b> 26 <b>Yds</b> 75 43 42 12 22	0 2 32 Int 0 YAC 46 19 26 18 7	16 13 -2 224  Yds 223  TD 2 0 1 0 0	0 0 0 1 <b>TDs</b> 3 <b>Long</b> 32 20 19 10	13 13 0 37	13.0 -2.0 5.0 <b>Sack</b>
Malik Hornsby Jadon Haselwood Totals:  PASSING KJ Jefferson  RECEIVING Trey Knox Matt Landers Jadon Haselwood Raheim Sanders	1 1 45 <b>Comp.</b> 18 <b>No.</b> 6 3 3 3	13 0 256 <b>Att.</b> 26 <b>Yds</b> 75 43 42 12	0 2 32 Int 0 YAC 46 19 26 18	16 13 -2 224  Yds 223  TD 2 0 1 0	0 0 0 1 <b>TDs</b> 3 <b>Long</b> 32 20 19	13 13 0 37	13.0 -2.0 5.0 <b>Sack</b>
Malik Hornsby Jadon Haselwood Totals:  PASSING KJ Jefferson  RECEIVING Trey Knox Matt Landers Jadon Haselwood Raheim Sanders Warren Thompson Rashod Dubinion Totals:	1 1 45 <b>Comp.</b> 18 <b>No.</b> 6 3 3 3 2 1 18	13 0 256 <b>Att.</b> 26 <b>Yds</b> 75 43 42 12 22 29 223	0 2 32 Int 0 YAC 46 19 26 18 7 33 149	16 13 -2 224  Yds 223  TD 2 0 1 0 0 0 3	0 0 0 1 <b>TDs</b> 3 <b>Long</b> 32 20 19 10 12 29 32	13 13 0 37 <b>Long</b> 32	13.0 -2.0 5.0 <b>Sack</b>
Malik Hornsby Jadon Haselwood Totals:  PASSING KJ Jefferson  RECEIVING Trey Knox Matt Landers Jadon Haselwood Raheim Sanders Warren Thompson Rashod Dubinion Totals:  PUNTING	1 1 45 Comp. 18 No. 6 3 3 3 2 1 18	13 0 256 <b>Att.</b> 26 <b>Yds</b> 75 43 42 12 22 29 223 <b>Yds</b>	0 2 32 Int 0 YAC 46 19 26 18 7 33 149	16 13 -2 224  Yds 223  TD 2 0 1 0 0 3  Long	0 0 0 1 <b>TDs</b> 3 <b>Long</b> 32 20 19 10 12 29 32	13 13 0 37 <b>Long</b> 32	13.0 -2.0 5.0 <b>Sack</b>
Malik Hornsby Jadon Haselwood Totals:  PASSING KJ Jefferson  RECEIVING Trey Knox Matt Landers Jadon Haselwood Raheim Sanders Warren Thompson Rashod Dubinion Totals:	1 1 45 <b>Comp.</b> 18 <b>No.</b> 6 3 3 3 2 1 18	13 0 256 <b>Att.</b> 26 <b>Yds</b> 75 43 42 12 22 29 223	0 2 32 Int 0 YAC 46 19 26 18 7 33 149	16 13 -2 224  Yds 223  TD 2 0 1 0 0 0 3	0 0 0 1 <b>TDs</b> 3 <b>Long</b> 32 20 19 10 12 29 32	13 13 0 37 <b>Long</b> 32	13.0 -2.0 5.0 <b>Sack</b>
Malik Hornsby Jadon Haselwood Totals:  PASSING KJ Jefferson  RECEIVING Trey Knox Matt Landers Jadon Haselwood Raheim Sanders Warren Thompson Rashod Dubinion Totals:  PUNTING	1 1 45 Comp. 18 No. 6 3 3 3 2 1 18	13 0 256 <b>Att.</b> 26 <b>Yds</b> 75 43 42 12 22 29 223 <b>Yds</b>	0 2 32 Int 0 YAC 46 19 26 18 7 33 149	16 13 -2 224  Yds 223  TD 2 0 1 0 0 3  Long	0 0 0 1 <b>TDs</b> 3 <b>Long</b> 32 20 19 10 12 29 32	13 13 0 37 <b>Long</b> 32	13.0 -2.0 5.0 <b>Sack</b>
Malik Hornsby Jadon Haselwood Totals:  PASSING KJ Jefferson  RECEIVING Trey Knox Matt Landers Jadon Haselwood Raheim Sanders Warren Thompson Rashod Dubinion Totals:  PUNTING Max Fletcher	1 1 45 Comp. 18 No. 6 3 3 3 2 1 18 No. 6	13 0 256 <b>Att.</b> 26 <b>Yds</b> 75 43 42 12 22 29 223 <b>Yds</b>	0 2 32 Int 0 YAC 46 19 26 18 7 33 149 Avg. 38.5	16 13 -2 224  Yds 223  TD 2 0 1 0 0 3  Long 50	0 0 0 1 <b>TDs</b> 3 <b>Long</b> 32 20 19 10 12 29 32	13 13 0 37 <b>Long</b> 32	13.0 -2.0 5.0 <b>Sack</b>

# **GAME 2 ||| SOUTH CAROLINA**

South Carolina (1-1, 0-1)	30
#16/17 Arkansas (2-0, 1-0)	44

**SCORING SUMMARY** 1st 2nd 4th Final 30 South Carolina 3 6 14 Arkansas 14 0 23 44 QTR. TEAM SCORING PLAY ARK Sanders 1-yd rush (Little kick), 13-63 5:38 Jeter 28-yd FG, 6-65 3:10 SC ARK Sanders 11-yd rush (Little kick), 12-75 4:04 2nd ARK Dubinion 1-yd rush (Little kick), 12-61 4:53 Lloyd 7-yd rush (Jeter kick missed), 11-70 5:12 3rd Wells 62-yd pass from Rattler (Jeter kick), 8-88 2:55 SC 4th ARK Jefferson 2-yd rush (Little kick), 14-59 5:17 ARK Thompson 23-yd pass from Jefferson (Little kick), 5-41 1:57 SC McDowell 1-yd rush (Brown pass from Rattler), 3-76 1:14 ARK Green 1-yd rush (Little kick), 2-9 0:18 SC Bell 1-yd rush (Brooks pass from Rattler failed), 10-75 2:39 ARK Safety

	SOUTH CAROLINA	ARKANSAS
FIRST DOWNS		
RUSHES-VARDS (NET)	40	205
PASSING YDS (NET)Passes Att-Comp-Int.	376	162
Passes Att-Comp-Int	24-39-1	18-21-0
TOTAL OFFENSE PLAYS-YARDS	68-416	86-457
Fumble Returns-Yards	0-0	1-(-5)
Punt Returns-Yards	0-0	1-13
Kickoff Returns-Yards	2-55	1-34
Interception Returns-Yards	0-0	1-0
Punts (Number-Ava)	3-34.7	3-35.7
Fumbles-Lost	5-2	0-0
Fumbles-LostPenalties-Yards	5-41	10-122
Possession Time	25:22	34:38
Third-Down Conversions	3-10	9-16
Fourth-Down Conversions	1-2	2-3
Red-Zone Scores-Chances		
Sacks By: Number-Yards	2-12	6-51



LB DREW SANDERS was all over the field in the win over South Carolina, making a career-high 11 tackles with two forced fumbles and 3.0 tackles for loss, including 2.0 sacks.

September 10, 2022 | Fayetteville, Ark.

Donald W. Reynolds Razorback Stadium | Time: 11 a.m. | Attendance: 72,437 TV: ESPN > Bob Wischusen (PBP), Dan Orlovsky (Analyst) & Kris Budden (Sideline)

#### **SOUTH CAROLINA**

SOUTH CAROL	INA						
RUSHING	Att.	Gain	Lost	Net	TD	Long	Avg.
Juju McDowell	6	35	0	35	1	14	5.8
MarShawn Lloyd	7	23	0	23	1	7	3.3
Jaheim Bell	4	7	2	5	1	6	1.2
Spencer Rattler	12	28	51	-23	0	8	-1.9
Totals:	29	93	53	40	3	14	1.4
PASSING	Comp.	Att.	Int	Yds	TDs	Long	Sack
Spencer Rattler	24	39	1	376	1	64	6
RECEIVING	No.	Yds	YAC	TD	Long		
Antwane Wells Jr.	8	189	103	1	64		
MarShawn Lloyd	6	72	73	0	43		
Austin Stogner	5	68	27	0	38		
Jalen Brooks	2	29	22	0	18		
Juju McDowell	2	0	0	0	5		
Ahmarean Brown	1	18	0	0	18		
Totals:	24	376	225	1	64		
PUNTING	No.	Yds	Avg.	Long	120	ТВ	
Kai Kroeger	3	104	34.7	44	0	0	
FIELD GOALS	Made	Att.	Long	Kicks			
Mitch Jeter	1	1	28	28			
ARKANSAS							
RUSHING	Att.	Gain	Lost	Net	TD	Long	Avg.
Raheim Sanders	24	160	4	156	2	47	6.5
KJ Jefferson	19	79	12	67	1	11	3.5
AJ Green	9	43	0	43	1	14	4.8
Rashod Dubinion	8	15	0	15	1	4	1.9
Malik Hornsby	1	8	0	8	0	8	8.0
Matt Landers	1	6	0	6	0	6	6.0
Jadon Haselwood	2	5	0	5	0	3	2.5
TEAM	1	0	5	-5	0	0	-5.0
Totals:	65	316	21	295	5	47	4.5
PASSING	Comp.	Att.	Int	Yds	TDs	Long	Sack
KJ Jefferson	18	21	0	162	1	23	2
RECEIVING	No.	Yds	YAC	TD	Long		
Jadon Haselwood	5	30	25	0	9		
Matt Landers	4	45	5	0	16		
Warren Thompson	3	36	4	1	23		
Raheim Sanders	3	30	40	0	17		
Malik Hornsby	1	9	13	0	9		
Ketron Jackson Jr.	1	7	1	0	7		
Trey Knox	1	5	7	0	5		
Totals:	18	162	95	1	23		
PUNTING	No.	Yds	Avg.	Long	120	ТВ	
Max Fletcher	3	107	35.7	40	2	0	
FIELD GOALS							
I ILLD OUALS	Made	Att.	Long	Kicks			

# GAME 3 ||| MISSOURI STATE

#10/11 Arkansas (3-0, 1-0).....

		1st	2nd	3rd	4th	Fina
Misso	uri Stat	e 7	10	7	3	2
Arkan	sas	0	14	3	21	3
QTR.	TEAM	SCORING PLAY				
lst	MoSt	Wright 1-yd rush (Piza	no kick), 12-6	4 4:30		
2nd	MoSt	Pizano 28-yd FG, 7-69	2:11			
	MoSt	Shelley 24-yd rush (Pi	izano kick), 4-	45 1:32		
	ARK	R. Sanders 3-yd rush	(Little kick), 8	3-75 2:11		
	ARK	Haselwood 38-yd pas	s from Jeffer:	son (Little ki	ck), 2-85 0:16	
3rd	ARK	Little 27-yd FG, 14-84	4:28			
	MoSt	Scott 47-yd pass from	Shelley (Piza	ano kick), 5-7	5 2:08	
4th	MoSt	Pizano 31-yd FG, 10-71	4:58			
	ARK	R. Sanders 73-yd pass	from Jeffers	on (Little kic	k), 2-75 0:26	
	ARK	Stephens 82-yd punt	return			
	ARK	Jefferson 1-yd rush, 9	-80 5:11			

	MISSOURI STATE	ARKANSAS
FIRST DOWNS	21	22
RUSHES-YARDS (NET)	52	212
PASSING YDS (NET)	357	385
RUSHES-YARDS (NET)PASSING YDS (NET)Passes Att-Comp-Int	24-43-0	19-31-0
TOTAL OFFENSE PLAYS-YARDS	75-409	67-597
Fumble Returns-Yards	0-0	0-0
Punt Returns-Yards	1-18	3-105
(ickoff Returns-Yards	0-0	1-34
nterception Returns-Yards	1-1	0-(
'unts (Number-Avg)	8-47.5	3-37.1
Tumbles-Lost Penalties-Yards	0-0	2-7
Penalties-Yards	8-63	6-58
Possession Time	35:51	24:09
hird-Down Conversions		
ourth-Down Conversions	1-1	1-7
Red-Zone Scores-Chances		
Sacks By: Number-Yards	0-0	8-48



RB RAHEIM SANDERS put on a show in the comeback win over Missouri State, rushing for 167 yards and a score to go with 79 receiving yards and a TD.

September 17, 2022 | Fayetteville, Ark.

Donald W. Reynolds Razorback Stadium | Time: 6 p.m. | Attendance: 74,133 TV: ESPN+ > Jay Alter (PBP), Brian Kinchen (Analyst) & Tera Talmadge (Sideline)

	I ST/	

RUSHING	Att.	Gain	Lost	Net	TD	Long	Avg.
Jacardia Wright	14	37	0	37	1	9	2.6
Jason Shelley	17	62	48	14	1	24	0.8
Celdon Manning	1	1	0	1	0	1	1.0
Totals:	32	100	48	52	2	24	1.6
PASSING	Comp.	Att.	Int	Yds	TDs	Long	Sack
Jason Shelley	24	43	0	357	1	47	8
RECEIVING	No.	Yds	YAC	TD	Long		
Kevon Latulas	5	71	68	0	38		
Jahod Booker	5	57	37	0	19		
Jacardia Wright	4	37	41	0	19		
Naveon Mitchell	3	66	45	0	45		
Ty Scott	3	65	31	1	47		
Lance Mason	2	33	29	0	20		
Jordan Jones	1	19	3	0	19		
Celdon Manning	1	9	14	0	9		
D'Vontae Key	0	0	0	0	0		
Totals:	24	357	268	1	47		
PUNTING	No.	Yds	Avg.	Long	120	ТВ	
Grant Burkett	8	380	47.5	64	3	1	
FIELD GOALS	Made	Att.	Long	Kicks			
Jose Pizano	2	2	31	28,31			
ARKANSAS							
RUSHING	Att.	Gain	Lost	Net	TD	Long	Avg.
Raheim Sanders	22	171	4	167	1	43	7.6
KJ Jefferson	9	41	1	40	1	14	4.4
Rashod Dubinion	2	6	0	6	0	5	3.0
AJ Green	2	2	0	2	0	1	1.0
TEAM	1	0	3	-3	0	0	-3.0
Totals:	36	220	8	212	2	43	5.9
PASSING	Comp.	Att.	Int	Yds	TDs	Long	Sack
KJ Jefferson	19	31	1	385	2	73	0
RECEIVING	No.	Yds	YAC	TD	Long		
Matt Landers	7	123	48	0	47		
Jadon Haselwood	5	86	45	1	38		
Trey Knox	3	30	9	0	21		
Raheim Sanders	2	75	79	1	73		
Ketron Jackson Jr.	1	64	25	0	64		
Warren Thompson	1	7	0	0	7		
Totals:	19	385	206	2	73		
PUNTING		Vda	Avg.	Long	120	ТВ	
	No.	Yds	Avg.	Long			
Max Fletcher	<b>No.</b> 3	113	37.7	47	1	0	
			-	-			
Max Fletcher	3	113	37.7	47			

# GAME 4 || vs. TEXAS A&M

#10/10 Arkansas (3-1, 1-1)..... . 21 #23/20 Texas A&M (3-1, 1-0) .....

**SCORING SUMMARY** 1st 2nd 4th Final Arkansas 14 0 0 7 21 Texas A&M 0 13 10 0 23 QTR. TEAM SCORING PLAY 1st ARK K. Jackson 32-yd pass from Jefferson (Little kick), 5-69 1:43 ARK Thompson 56-yd pass from Jefferson (Little kick), 7-78 2:07 TAMU Stewart 10-yd pass from Johnson (Bond kick), 6-93, 3:23 2nd TAMU Richardson 82-yd fumble return (Bond pass to Constantinou failed) TAMU Achane 9-yd rush (Bond kick), 6-70 3:19 3rd TAMU Bond 31-yd FG, 12-47 6:09 ARK Jefferson 6-yd rush (Little kick), 13-74 4:49 4th

	ARKANSAS	TEXAS A&M				
FIRST DOWNS	24	16				
RUSHES-YARDS (NET)	54-244	34-192				
PASSING YDS (NET)	171	15				
Passes Att-Comp-Int	12-19-0	11-21-(				
TOTAL OFFENSE PLAYS-YARDS	73-415	55-343				
Fumble Returns-Yards	0-0	1-97				
Punt Returns-Yards	2-(-1)	0-(				
Kickoff Returns-Yards	0-0	0-(				
Interception Returns-Yards	0-0	0-(				
Punts (Number-Avg)	6-36.3	5-43.6				
Fumbles-Lost	5-1	3-0				
Penalties-Yards	3-30	9-65				
Possession Time	30:34	29:26				
Third-Down Conversions	6-15	4-12				
Fourth-Down Conversions	2-2	0-0				
Red-Zone Scores-Chances	1-3	3-3				
Sacks By: Number-Yards	3-21	2-12				



LB BUMPER POOL moved into second all-time in tackles at Arkansas with seven stops against the Aggies, pushing his career total to 385 passing Ken Hamlin and Jerry Franklin.

September 24, 2022 | Arlington, Texas

AT&T Stadium | Time: 6 p.m. | Attendance: 63,580

TV: ESPN > Joe Tessitore (PBP), Greg McElroy (Analyst) & Katie George (Sideline)

#### **ARKANSAS**

Randy Bond	1	2	31	31,53x			
FIELD GOALS	Made	Att.	Long	Kicks			
Nik Constantinou	5	218	43.6	47	1	0	
PUNTING	No.	Yds	Avg.	Long	120	ТВ	
Totals:	11	151	79	1	32		
Yulkeith Brown	1	18	16 70	0	18		
Ainias Smith	1	32	28	0	32		
Devon Achane	3	15	12	0	7		
Evan Stewart	3	36	4	1	18		
Donovan Green	3	50	19	0	26		
RECEIVING	No.	Yds	YAC	TD ^	Long		
DECENTIVO.		W.1	V4.6	TP	Le-		
Max Johnson	11	21	0	151	1	32	3
PASSING	Comp.	Att.	Int	Yds	TDs	Long	Sack
	0.1		00	.,_		00	0.0
Totals:	34	225	33	192	1	63	5.6
TEAM	2	0	6	-6	0	0	-3.0
Max Johnson	13	62	23	39	0	18	3.0
Devon Achane	19	163	4	159	1	63	8.4
RUSHING	Att.	Gain	Lost	Net	TD	Long	Avg.
TEXAS A&M							
Cam Little	0	1	-	42x			
FIELD GOALS	Made	Att.	Long	Kicks			
	-				_	-	
Max Fletcher	<b>NO.</b>	218	36.3	47	2	0	
PUNTING	No.	Yds	Avg.	Long	120	ТВ	
Totals:	12	171	79	2	56		
Malik Hornsby	1	-1	6	0	0		
Nathan Bax	1	0	4	0	0		
Trey Knox	1	8	3	0	8		
Matt Landers	1	19	1	0	19		
Ketron Jackson Jr.	1	32	35	1	32		
Warren Thompson	2	57	9	1	56		
Jadon Haselwood	5	56	21	0	16		
RECEIVING	No.	Yds	YAC	TD	Long		
ויס חבוובו אווו	IΔ	۱۶	U	1/1	۷	30	ı
PASSING KJ Jefferson	<b>Comp.</b> 12	<b>Att.</b> 19	Int O	<b>Yds</b> 171	<b>TDs</b> 2	Long 56	Sack 1
Totals:	54	271	27	244	1	26	4.5
TEAM	1	0	9	-9	0	0	-9.0
Jadon Haselwood	1	0	5	-5	0	0	-5.0
Malik Hornsby	1	0	0	0	0	0	0.0
Rashod Dubinion	2	32 17	0	32 17	0	14	8.5
Dominique Johnson	5	32	0	32	0	12	6.4
AJ Green	9	40	4	36	0	9	4.0
Raheim Sanders	17	70	2	68	0	12	4.0
KJ Jefferson	18	112	7	105	1	26	5.8
RUSHING	Att.	Gain	Lost	Net	TD	Long	Avg.
V K V V C V C							

## **GAME 5 ||| ALABAMA**

#2/2 Alabama (5-0, 2-0)..... #20/19 Arkansas (3-2, 1-2).....

**SCORING SUMMARY** 4th Final 1st 2nd 3rd Alabama 14 14 0 21 49 Arkansas 0 26 QTR. TEAM SCORING PLAY ALA Prentice 47-yd pass from Young (Reichard kick), 6-65 2:09 1st Young 8-yd rush (Reichard kick), 7-80 3:05 Milroe 3-yd rush (Reichard kick), 3-17 0:45 2nd ALA ALA Earle 22-yd pass from Milroe (Reichard kick), 10-59 4:05 K. Jackson 6-yd pass from Jefferson (Little kick), 9-75 2:30 3rd Green 13-yd rush (Little kick), 7-78 2:49 ARK ARK Little 22-yd FG, 12-50 6:04 R. Sanders 3-yd rush (Jefferson rush failed), 1-3 0:06 ARK 4th ALA McClellan 3-yd rush (Reichard kick), 5-75 1:10 Gibbs 72-yd rush (Reichard kick), 1-72 0:12 ALA ARK Little 34-yd FG, 13-59 4:39 ALA Gibbs 76-yd rush (Reichard kick), 2-75 0:43

	ALABAMA	ARKANSAS
FIRST DOWNS	17	27
RUSHES-YARDS (NET)	317	187
PASSING YDS (NET)	238	190
Passes Att-Comp-Int	11-22-1	17-34-0
TOTAL OFFENSE PLAYS-YARDS	64-555	85-377
Fumble Returns-Yards		
Punt Returns-Yards	3-77	1-13
Kickoff Returns-Yards	0-0	0-0
Interception Returns-Yards	0-0	1-(-3)
Punts (Number-Ava)	3-45.7	8-42.5
Fumbles-Lost	3-0	2-
Penalties-Yards	10-101	6-3 <sup>-</sup>
Possession Time	26:38	33:22
Third-Down Conversions	9-14	9-14
Fourth-Down Conversions		
Red-Zone Scores-Chances	4-5	5-ε
Sacks By: Number-Yards	3-24	1-4



WR KETRON JACKSON JR. caught a career-high four passes and a touchdown against Alabama, his second TD in as many weeks.

October 1, 2022 | Fayetteville, Ark.

Donald W. Reynolds Razorback Stadium | Time: 2:30 p.m. | Attendance: 75,579 TV: CBS > Brad Nessler (PBP), Gary Danielson (Analyst) & Jenny Dell (Sideline)

Λ.	IΛ	0	Λ	N.A	Α.
A	ᅜᄶ	. 0	м	IVI	м

RUSHING	Att.	Gain	Lost	Net	TD	Long	Avg.
Jahmyr Gibbs	18	207	1	206	2	76	11.4
		94	3		1		
Jalen Milroe	6			91	-	77	15.2
Roydell Williams	5	17	0	17	0	6	3.4
Trey Sanders	3	13	0	13	0	7	4.3
Jase McClellan	6	13	2	11	1	6	1.8
Bryce Young	2	8	4	4	1	8	2.0
TEAM	2	0	25	-25	0	0	-12.5
Totals:	42	352	35	317	5	77	7.5
PASSING	Comp.	Att.	Int	Yds	TDs	Long	Sack
Bryce Young	7	13	1	173	1	53	1
Jalen Milroe	4	9	0	65	1	23	0
Totals:	11	22	1	238	2	53	1
RECEIVING	No.	Yds	YAC	TD	Long		
Kobe Prentice	3	92	48	1	47		
Isaiah Bond	2	76	20	0	53		
Jahmyr Gibbs	2	20	29	0	17		
Traeshon Holden	2	14	1	0	9		
JoJo Earle	1	22	25	1	22		
	•						
Jermaine Burton	1	14	9	0	14		
Totals:	11	238	132	2	53		
PUNTING	No.	Yds	Avg.	Long	120	ТВ	
James Burnip	3	137	45.7	49	1	0	
FIELD GOALS	Made	Att.	Long	Kicks			
Will Reichard	0	1	-	53x			
ARKANSAS							
ARKANSAS RUSHING	Att.	Gain	Lost	Net	TD	Long	Δvn
RUSHING	Att.	Gain 107	Lost	<b>Net</b>	<b>TD</b>	Long 26	Avg.
<b>RUSHING</b> Raheim Sanders	22	107	6	101	1	26	4.6
<b>RUSHING</b> Raheim Sanders KJ Jefferson	22 17	107 67	6 29	101 38	1 0	26 13	4.6 2.2
RUSHING Raheim Sanders KJ Jefferson AJ Green	22 17 5	107 67 18	6 29 0	101 38 18	1 0 1	26 13 13	4.6 2.2 3.6
RUSHING Raheim Sanders KJ Jefferson AJ Green Dominique Johnson	22 17 5 2	107 67 18 11	6 29 0 0	101 38 18 11	1 0 1 0	26 13 13 6	4.6 2.2 3.6 5.5
RUSHING Raheim Sanders KJ Jefferson AJ Green Dominique Johnson Rashod Dubinion	22 17 5 2 4	107 67 18 11 15	6 29 0 0 5	101 38 18 11 10	1 0 1 0 0	26 13 13 6 11	4.6 2.2 3.6 5.5 2.5
RUSHING Raheim Sanders KJ Jefferson AJ Green Dominique Johnson	22 17 5 2	107 67 18 11	6 29 0 0	101 38 18 11	1 0 1 0	26 13 13 6	4.6 2.2 3.6 5.5
RUSHING Raheim Sanders KJ Jefferson AJ Green Dominique Johnson Rashod Dubinion Cade Fortin Totals:	22 17 5 2 4 1 51	107 67 18 11 15 9 227	6 29 0 0 5 0 40	101 38 18 11 10 9 187	1 0 1 0 0 0 2	26 13 13 6 11 9 26	4.6 2.2 3.6 5.5 2.5 9.0 3.7
RUSHING Raheim Sanders KJ Jefferson AJ Green Dominique Johnson Rashod Dubinion Cade Fortin Totals:  PASSING	22 17 5 2 4 1 51	107 67 18 11 15 9 227	6 29 0 0 5 0 40	101 38 18 11 10 9 187	1 0 1 0 0 0 2 TDs	26 13 13 6 11 9 26	4.6 2.2 3.6 5.5 2.5 9.0 3.7
RUSHING Raheim Sanders KJ Jefferson AJ Green Dominique Johnson Rashod Dubinion Cade Fortin Totals:  PASSING KJ Jefferson	22 17 5 2 4 1 51 <b>Comp.</b>	107 67 18 11 15 9 227 <b>Att.</b>	6 29 0 0 5 0 40 <b>Int</b>	101 38 18 11 10 9 187 <b>Yds</b>	1 0 1 0 0 0 2 <b>TDs</b>	26 13 13 6 11 9 26 <b>Long</b> 36	4.6 2.2 3.6 5.5 2.5 9.0 3.7 <b>Sack</b> 3
RUSHING Raheim Sanders KJ Jefferson AJ Green Dominique Johnson Rashod Dubinion Cade Fortin Totals:  PASSING KJ Jefferson Cade Fortin	22 17 5 2 4 1 51 <b>Comp.</b>	107 67 18 11 15 9 227 <b>Att.</b> 24	6 29 0 0 5 0 40 <b>Int</b> 0	101 38 18 11 10 9 187 <b>Yds</b> 155 35	1 0 1 0 0 0 2 <b>TDs</b> 1 0	26 13 13 6 11 9 26 <b>Long</b> 36 16	4.6 2.2 3.6 5.5 2.5 9.0 3.7 <b>Sack</b> 3
RUSHING Raheim Sanders KJ Jefferson AJ Green Dominique Johnson Rashod Dubinion Cade Fortin Totals:  PASSING KJ Jefferson	22 17 5 2 4 1 51 <b>Comp.</b>	107 67 18 11 15 9 227 <b>Att.</b>	6 29 0 0 5 0 40 <b>Int</b>	101 38 18 11 10 9 187 <b>Yds</b>	1 0 1 0 0 0 2 <b>TDs</b>	26 13 13 6 11 9 26 <b>Long</b> 36	4.6 2.2 3.6 5.5 2.5 9.0 3.7 <b>Sack</b> 3
RUSHING Raheim Sanders KJ Jefferson AJ Green Dominique Johnson Rashod Dubinion Cade Fortin Totals:  PASSING KJ Jefferson Cade Fortin	22 17 5 2 4 1 51 <b>Comp.</b>	107 67 18 11 15 9 227 <b>Att.</b> 24	6 29 0 0 5 0 40 <b>Int</b> 0	101 38 18 11 10 9 187 <b>Yds</b> 155 35	1 0 1 0 0 0 2 <b>TDs</b> 1 0	26 13 13 6 11 9 26 <b>Long</b> 36 16	4.6 2.2 3.6 5.5 2.5 9.0 3.7 <b>Sack</b> 3
RUSHING Raheim Sanders KJ Jefferson AJ Green Dominique Johnson Rashod Dubinion Cade Fortin Totals:  PASSING KJ Jefferson Cade Fortin Totals:	22 17 5 2 4 1 51 <b>Comp.</b> 13 4	107 67 18 11 15 9 227 <b>Att.</b> 24 10 34	6 29 0 0 5 0 40 <b>Int</b> 0 0	101 38 18 11 10 9 187 <b>Yds</b> 155 35 190	1 0 1 0 0 0 2 <b>TDs</b> 1 0	26 13 13 6 11 9 26 <b>Long</b> 36 16	4.6 2.2 3.6 5.5 2.5 9.0 3.7 <b>Sack</b> 3
RUSHING Raheim Sanders KJ Jefferson AJ Green Dominique Johnson Rashod Dubinion Cade Fortin Totals:  PASSING KJ Jefferson Cade Fortin Totals:  RECEIVING	22 17 5 2 4 1 51 <b>Comp.</b> 13 4 17	107 67 18 11 15 9 227 <b>Att.</b> 24 10 34	6 29 0 0 5 0 40 <b>Int</b> 0 0	101 38 18 11 10 9 187  Yds 155 35 190	1 0 1 0 0 0 2 <b>TDs</b> 1 0 1	26 13 13 6 11 9 26 <b>Long</b> 36 16	4.6 2.2 3.6 5.5 2.5 9.0 3.7 <b>Sack</b> 3
RUSHING Raheim Sanders KJ Jefferson AJ Green Dominique Johnson Rashod Dubinion Cade Fortin Totals:  PASSING KJ Jefferson Cade Fortin Totals:  RECEIVING Jadon Haselwood	22 17 5 2 4 1 51 <b>Comp.</b> 13 4 17	107 67 18 11 15 9 227 <b>Att.</b> 24 10 34 <b>Yds</b>	6 29 0 0 5 0 40 <b>Int</b> 0 0 0 <b>YAC</b>	101 38 18 11 10 9 187  Yds 155 35 190  TD 0	1 0 1 0 0 0 2 <b>TDs</b> 1 0 1	26 13 13 6 11 9 26 <b>Long</b> 36 16	4.6 2.2 3.6 5.5 2.5 9.0 3.7 <b>Sack</b> 3
RUSHING Raheim Sanders KJ Jefferson AJ Green Dominique Johnson Rashod Dubinion Cade Fortin Totals:  PASSING KJ Jefferson Cade Fortin Totals:  RECEIVING Jadon Haselwood Ketron Jackson Jr.	22 17 5 2 4 1 51 <b>Comp.</b> 13 4 17 <b>No.</b> 6 4	107 67 18 11 15 9 227 <b>Att.</b> 24 10 34 <b>Yds</b> 37 48 31	6 29 0 0 5 0 40 <b>Int</b> 0 0 0 <b>YAC</b> 33	101 38 18 11 10 9 187 <b>Yds</b> 155 35 190 <b>TD</b> 0 1	1 0 1 0 0 0 2 <b>TDs</b> 1 0 1 <b>Long</b> 16 17 20	26 13 13 6 11 9 26 <b>Long</b> 36 16	4.6 2.2 3.6 5.5 2.5 9.0 3.7 <b>Sack</b> 3
RUSHING Raheim Sanders KJ Jefferson AJ Green Dominique Johnson Rashod Dubinion Cade Fortin Totals:  PASSING KJ Jefferson Cade Fortin Totals:  RECEIVING Jadon Haselwood Ketron Jackson Jr. Matt Landers Raheim Sanders	22 17 5 2 4 1 51 <b>Comp.</b> 13 4 17 <b>No.</b> 6 4 2	107 67 18 11 15 9 227 <b>Att.</b> 24 10 34 <b>Yds</b> 37 48 31 19	6 29 0 0 5 0 40 <b>Int</b> 0 0 0 <b>YAC</b> 33 11 5	101 38 18 11 10 9 187 <b>Yds</b> 155 35 190 <b>TD</b> 0	1 0 1 0 0 0 2 <b>TDs</b> 1 0 1 <b>Long</b> 16 17 20 16	26 13 13 6 11 9 26 <b>Long</b> 36 16	4.6 2.2 3.6 5.5 2.5 9.0 3.7 <b>Sack</b> 3
RUSHING Raheim Sanders KJ Jefferson AJ Green Dominique Johnson Rashod Dubinion Cade Fortin Totals:  PASSING KJ Jefferson Cade Fortin Totals:  RECEIVING Jadon Haselwood Ketron Jackson Jr. Matt Landers Raheim Sanders Trey Knox	22 17 5 2 4 1 51 <b>Comp.</b> 13 4 17 <b>No.</b> 6 4 2 2	107 67 18 11 15 9 227 <b>Att.</b> 24 10 34 <b>Yds</b> 37 48 31 19 36	6 29 0 0 5 0 40 <b>Int</b> 0 0 0 <b>YAC</b> 33 11 5 18 25	101 38 18 11 10 9 187  Yds 155 35 190  TD 0 1 0 0 0	1 0 1 0 0 0 2 <b>TDs</b> 1 0 1 <b>Long</b> 16 17 20 16 36	26 13 13 6 11 9 26 <b>Long</b> 36 16	4.6 2.2 3.6 5.5 2.5 9.0 3.7 <b>Sack</b> 3
RUSHING Raheim Sanders KJ Jefferson AJ Green Dominique Johnson Rashod Dubinion Cade Fortin Totals:  PASSING KJ Jefferson Cade Fortin Totals:  RECEIVING Jadon Haselwood Ketron Jackson Jr. Matt Landers Raheim Sanders Trey Knox Rashod Dubinion	22 17 5 2 4 1 51 <b>Comp.</b> 13 4 17 <b>No.</b> 6 4 2 2 1	107 67 18 11 15 9 227 <b>Att.</b> 24 10 34 <b>Yds</b> 37 48 31 19 36 14	6 29 0 0 5 0 40 <b>Int</b> 0 0 0 <b>YAC</b> 33 11 5 18 25 16	101 38 18 11 10 9 187  Yds 155 35 190  TD 0 1 0 0 0 0	1 0 1 0 0 0 2 <b>TDs</b> 1 0 1 <b>Long</b> 16 17 20 16 36 14	26 13 13 6 11 9 26 <b>Long</b> 36 16	4.6 2.2 3.6 5.5 2.5 9.0 3.7 <b>Sack</b> 3
RUSHING Raheim Sanders KJ Jefferson AJ Green Dominique Johnson Rashod Dubinion Cade Fortin Totals:  PASSING KJ Jefferson Cade Fortin Totals:  RECEIVING Jadon Haselwood Ketron Jackson Jr. Matt Landers Raheim Sanders Trey Knox	22 17 5 2 4 1 51 <b>Comp.</b> 13 4 17 <b>No.</b> 6 4 2 2	107 67 18 11 15 9 227 <b>Att.</b> 24 10 34 <b>Yds</b> 37 48 31 19 36	6 29 0 0 5 0 40 <b>Int</b> 0 0 0 <b>YAC</b> 33 11 5 18 25	101 38 18 11 10 9 187  Yds 155 35 190  TD 0 1 0 0 0	1 0 1 0 0 0 2 <b>TDs</b> 1 0 1 <b>Long</b> 16 17 20 16 36	26 13 13 6 11 9 26 <b>Long</b> 36 16	4.6 2.2 3.6 5.5 2.5 9.0 3.7 <b>Sack</b> 3
RUSHING Raheim Sanders KJ Jefferson AJ Green Dominique Johnson Rashod Dubinion Cade Fortin Totals:  PASSING KJ Jefferson Cade Fortin Totals:  RECEIVING Jadon Haselwood Ketron Jackson Jr. Matt Landers Raheim Sanders Trey Knox Rashod Dubinion Nathan Bax Totals:	22 17 5 2 4 1 51 <b>Comp.</b> 13 4 17 <b>No.</b> 6 4 2 2 1 1 1	107 67 18 11 15 9 227 <b>Att.</b> 24 10 34 <b>Yds</b> 37 48 31 19 36 14 5	6 29 0 0 5 0 40 <b>Int</b> 0 0 0 <b>YAC</b> 33 11 5 18 25 16 2	101 38 18 11 10 9 187  Yds 155 35 190  TD 0 0 0 0 0 1	1 0 1 0 0 2 <b>TDs</b> 1 0 1 <b>Long</b> 16 17 20 16 36 14 5 36	26 13 13 6 11 9 26 <b>Long</b> 36 16 36	4.6 2.2 3.6 5.5 2.5 9.0 3.7 <b>Sack</b> 3
RUSHING Raheim Sanders KJ Jefferson AJ Green Dominique Johnson Rashod Dubinion Cade Fortin Totals:  PASSING KJ Jefferson Cade Fortin Totals:  RECEIVING Jadon Haselwood Ketron Jackson Jr. Matt Landers Raheim Sanders Trey Knox Rashod Dubinion Nathan Bax	22 17 5 2 4 1 51 <b>Comp.</b> 13 4 17 <b>No.</b> 6 4 2 2 1 1	107 67 18 11 15 9 227 <b>Att.</b> 24 10 34 <b>Yds</b> 37 48 31 19 36 14 5	6 29 0 0 5 0 40 <b>Int</b> 0 0 0 <b>YAC</b> 33 11 5 18 25 16 2	101 38 18 11 10 9 187  Yds 155 35 190  TD 0 1 0 0 0 0 0	1 0 1 0 0 0 2 <b>TDs</b> 1 0 1 <b>Long</b> 16 17 20 16 36 14 5	26 13 13 6 11 9 26 <b>Long</b> 36 16	4.6 2.2 3.6 5.5 2.5 9.0 3.7 <b>Sack</b> 3
RUSHING Raheim Sanders KJ Jefferson AJ Green Dominique Johnson Rashod Dubinion Cade Fortin Totals:  PASSING KJ Jefferson Cade Fortin Totals:  RECEIVING Jadon Haselwood Ketron Jackson Jr. Matt Landers Raheim Sanders Trey Knox Rashod Dubinion Nathan Bax Totals:  PUNTING Max Fletcher	22 17 5 2 4 1 51 <b>Comp.</b> 13 4 17 <b>No.</b> 6 4 2 2 1 1 1 17 <b>No.</b> 8	107 67 18 11 15 9 227 <b>Att.</b> 24 10 34 <b>Yds</b> 37 48 31 19 36 14 5 190 <b>Yds</b> 340	6 29 0 0 5 0 40 <b>Int</b> 0 0 0 <b>YAC</b> 33 11 5 18 25 16 2 110 <b>Avg.</b>	101 38 18 11 10 9 187  Yds 155 35 190  TD 0 0 0 0 1 Co 0 0 TD 1 Co 0 TD 0 T	1 0 1 0 0 0 2 2 <b>TDs</b> 1 0 1 1 <b>Long</b> 16 17 20 16 36 14 5 36 <b>120</b>	26 13 13 6 11 9 26 <b>Long</b> 36 16 36	4.6 2.2 3.6 5.5 2.5 9.0 3.7 <b>Sack</b> 3
RUSHING Raheim Sanders KJ Jefferson AJ Green Dominique Johnson Rashod Dubinion Cade Fortin Totals:  PASSING KJ Jefferson Cade Fortin Totals:  RECEIVING Jadon Haselwood Ketron Jackson Jr. Matt Landers Raheim Sanders Trey Knox Rashod Dubinion Nathan Bax Totals:  PUNTING	22 17 5 2 4 1 51 <b>Comp.</b> 13 4 17 <b>No.</b> 6 4 2 2 1 1 1 17	107 67 18 11 15 9 227 <b>Att.</b> 24 10 34 <b>Yds</b> 37 48 31 19 36 14 5 190 <b>Yds</b>	6 29 0 0 5 0 40 <b>Int</b> 0 0 0 <b>YAC</b> 33 11 5 18 25 16 2 110	101 38 18 11 10 9 187  Yds 155 35 190  TD 0 0 0 0 0 1 Long	1 0 1 0 0 0 2 2 <b>TDs</b> 1 0 1 1 <b>Long</b> 16 17 20 16 36 14 5 36 <b>120</b>	26 13 13 6 11 9 26 <b>Long</b> 36 16 36	4.6 2.2 3.6 5.5 2.5 9.0 3.7 <b>Sack</b> 3

# GAME 6 ||| at MISSISSIPPI STATE

#RV/25 Arkansas (3-3, 1-3)	17
#17/17 Mississippi State (5-1, 2-1)	40

	-			MARY		
		1st	2nd	3rd	4th	Fina
Arkan	sas	0	10	7	0	1
Missis	sippi St	ate 14	7	13	6	40
QTR.	TEAM	SCORING PLAY				
1st	MSU	D. Johnson 1-yd rush (	(Raybon kick)	, 9-65 3:45		
	MSU	Walley 5-yd pass from	Rogers (Ray	bon kick), 12-	55 4:40	
2nd	MSU	A. Williams 10-yd pass	from Rogers	(Raybon kicl	k), 9-40 3:02	
	ARK	Little 51-yd FG, 9-42 3:	07			
	ARK	R. Sanders 3-yd rush (	Little kick), 2	-71 0:16		
3rd	MSU	Ducking 33-yd pass fr	om Rogers (T	rafford rush	failed), 6-58	2:08
	ARK	Stephens 54-yd pass f	from Hornsby	(Little kick),	5-80 2:20	
	MSU	D. Johnson 30-yd rush	n (Raybon kic	k), 7-75 2:29		
4th	MSU	Marks 2-yd rush (Rayb	nnn kirk miss	od) 6-70 3:16		

	ABKANSAS	MISSISSIPPI STATE
FIRST DOWNS		
RUSHES-YARDS (NET)	44-241	37-162
PASSING YDS (NET)	242	406
Passes Att-Comp-Int	10-23-2	32-49-0
TOTAL OFFENSE PLAYS-YARDS	67-483	85-568
Fumble Returns-Yards	0-0	0-(
Punt Returns-Yards	1-(-3)	2-7
Kickoff Returns-Yards	1-(-2)	2-64
Interception Returns-Yards	0-0	2-7
Interception Returns-YardsPunts (Number-Avg)Fumbles-Lost	4-41.0	3-43.7
Fumbles-Lost	1-0	0-0
Penalties-Yards	10-84	4-45
Possession Time	24:19	35:4
Third-Down Conversions	8-16	5-13
Fourth-Down Conversions	0-3	3-4
Red-Zone Scores-Chances	1-3	4-4
Sacks By: Number-Yards	0-0	2-1



LB BUMPER POOL became Arkansas' all-time leading tackler with 14 stops at Mississippi State to give him 409 career tackles and pass Tony Bua's school record 408.

October 8, 2022 | Starkville, Miss.

Davis Wade Stadium | Time: 11 a.m. | Attendance: 57,849

TV: SECN > Dave Neal (PBP), Deuce McAllister (Analyst) & Tiffany Blackmon (Sideline)

Δ	κ		ς		

ARKANSAS							
RUSHING	Att.	Gain	Lost	Net	TD	Long	Avg.
Malik Hornsby	8	116	2	114	0	52	14.2
Raheim Sanders	20	86	0	86	1	12	4.3
Rashod Dubinion	7	30	2	28	0	12	4.0
AJ Green	6	14	0	14	0	5	2.3
Jadon Haselwood	1	8	0	8	0	8	8.0
Dominique Johnson	1	0	0	0	0	0	0.0
Cade Fortin	1	0	9	-9	0	0	-9.0
Totals:	44	254	13	241	1	52	5.5
PASSING	Comp.	Att.	Int	Yds	TDs	Long	Sack
Malik Hornsby	8	17	2	234	1	68	Jack 1
Cade Fortin	2	6	0	8	0	6	1
Totals:	10	23	2	242	1	68	2
Totals.	10	LJ	L	L4L	,	00	L
RECEIVING	No.	Yds	YAC	TD	Long		
Raheim Sanders	4	49	56	0	23		
Jadon Haselwood	3	113	56	0	68		
Bryce Stephens	2	59	9	1	54		
Ketron Jackson Jr.	1	21	2	0	21		
Totals:	10	242	123	1	68		
PUNTING	No.	Yds	Avg.	Long	120	ТВ	
Reid Bauer	3	139	46.3	53	1	0	
Max Fletcher	1	25	25.0	25	0	0	
Totals:	4	164	41.0	53	1	0	
=:=: D 00.1.0							
FIELD GOALS	Made	Att.	Long	Kicks			
Cam Little	1	1	51	51			
MISSISSIPPI ST	ATE						
RUSHING	Att.	Gain	Lost	Net	TD	Long	Avg.
		<b>Gain</b> 89	<b>Lost</b> 0	Net 89	<b>TD</b> 2	Long 30	<b>Avg.</b> 5.9
<b>RUSHING</b> Dillon Johnson	Att.					-	
<b>RUSHING</b> Dillon Johnson Jo'quavious Marks	<b>Att.</b> 17	89	0	89	2	30	5.9
<b>RUSHING</b> Dillon Johnson	<b>Att.</b> 17 16	89 52	0	89 52	2 1	30 7	5.9 3.2
RUSHING Dillon Johnson Joʻquavious Marks J.J. Jernighan	17 16 3	89 52 13	0 0 0	89 52 13	2 1 0	30 7 7	5.9 3.2 4.3
RUSHING Dillon Johnson Jo'quavious Marks J.J. Jernighan Simeon Price Totals:	17 16 3 1 37	89 52 13 8 162	0 0 0 0	89 52 13 8 162	2 1 0 0 3	30 7 7 8 30	5.9 3.2 4.3 8.0 4.7
RUSHING Dillon Johnson Jo'quavious Marks J.J. Jernighan Simeon Price	17 16 3 1	89 52 13 8	0 0 0 0	89 52 13 8	2 1 0 0	30 7 7 8	5.9 3.2 4.3 8.0
RUSHING Dillon Johnson Jo'quavious Marks J.J. Jernighan Simeon Price Totals:  PASSING Will Rogers	17 16 3 1 37 <b>Comp.</b> 32	89 52 13 8 162 <b>Att.</b> 49	0 0 0 0 0 0	89 52 13 8 162 <b>Yds</b> 406	2 1 0 0 3 <b>TDs</b> 3	30 7 7 8 30 <b>Long</b>	5.9 3.2 4.3 8.0 4.7
RUSHING Dillon Johnson Jo'quavious Marks J.J. Jernighan Simeon Price Totals:  PASSING Will Rogers  RECEIVING	Att. 17 16 3 1 37  Comp. 32	89 52 13 8 162 <b>Att.</b> 49 <b>Yds</b>	0 0 0 0 0 Int 0	89 52 13 8 162 <b>Yds</b> 406	2 1 0 0 3 <b>TDs</b> 3	30 7 7 8 30 <b>Long</b>	5.9 3.2 4.3 8.0 4.7
RUSHING Dillon Johnson Jo'quavious Marks J.J. Jernighan Simeon Price Totals:  PASSING Will Rogers  RECEIVING Jo'quavious Marks	Att. 17 16 3 1 37  Comp. 32  No. 11	89 52 13 8 162 <b>Att.</b> 49 <b>Yds</b> 80	0 0 0 0 0 Int 0 YAC 95	89 52 13 8 162 <b>Yds</b> 406 <b>TD</b> 0	2 1 0 0 3 <b>TDs</b> 3 <b>Long</b>	30 7 7 8 30 <b>Long</b>	5.9 3.2 4.3 8.0 4.7
RUSHING Dillon Johnson Jo'quavious Marks J.J. Jernighan Simeon Price Totals:  PASSING Will Rogers  RECEIVING Jo'quavious Marks Caleb Ducking	Att. 17 16 3 1 37  Comp. 32  No. 11 4	89 52 13 8 162 <b>Att.</b> 49 <b>Yds</b> 80 50	0 0 0 0 0 <b>Int</b> 0 <b>YAC</b> 95 20	89 52 13 8 162  Yds 406  TD 0 1	2 1 0 3 <b>TDs</b> 3 <b>Long</b> 16 33	30 7 7 8 30 <b>Long</b>	5.9 3.2 4.3 8.0 4.7
RUSHING Dillon Johnson Jo'quavious Marks J.J. Jernighan Simeon Price Totals:  PASSING Will Rogers  RECEIVING Jo'quavious Marks Caleb Ducking Dillon Johnson	Att. 17 16 3 1 37  Comp. 32  No. 11 4 2	89 52 13 8 162 <b>Att.</b> 49 <b>Yds</b> 80 50 60	0 0 0 0 0 <b>Int</b> 0 <b>YAC</b> 95 20	89 52 13 8 162 <b>Yds</b> 406 <b>TD</b> 0 1	2 1 0 3 <b>TDs</b> 3 <b>Long</b> 16 33 38	30 7 7 8 30 <b>Long</b>	5.9 3.2 4.3 8.0 4.7
RUSHING Dillon Johnson Jo'quavious Marks J.J. Jernighan Simeon Price Totals:  PASSING Will Rogers  RECEIVING Jo'quavious Marks Caleb Ducking Dillon Johnson Rufus Harvey	Att. 17 16 3 1 37  Comp. 32  No. 11 4 2 3	89 52 13 8 162 <b>Att.</b> 49 <b>Yds</b> 80 50 60 42	0 0 0 0 0 1nt 0 <b>YAC</b> 95 20 71 30	89 52 13 8 162  Yds 406  TD 0 1 0 0	2 1 0 0 3 <b>TDs</b> 3 <b>Long</b> 16 33 38 20	30 7 7 8 30 <b>Long</b>	5.9 3.2 4.3 8.0 4.7
RUSHING Dillon Johnson Jo'quavious Marks J.J. Jernighan Simeon Price Totals:  PASSING Will Rogers  RECEIVING Jo'quavious Marks Caleb Ducking Dillon Johnson Rufus Harvey Austin Williams	Att. 17 16 3 1 37  Comp. 32  No. 11 4 2 3 3 3	89 52 13 8 162 <b>Att.</b> 49 <b>Yds</b> 80 50 60 42 42	0 0 0 0 0 1nt 0 <b>YAC</b> 95 20 71 30 5	89 52 13 8 162  Yds 406  TD 0 1 0 0 1	2 1 0 0 3 <b>TDs</b> 3 <b>Long</b> 16 33 38 20 20	30 7 7 8 30 <b>Long</b>	5.9 3.2 4.3 8.0 4.7
RUSHING Dillon Johnson Jo'quavious Marks J.J. Jernighan Simeon Price Totals:  PASSING Will Rogers  RECEIVING Jo'quavious Marks Caleb Ducking Dillon Johnson Rufus Harvey Austin Williams Jordan Mosley	Att. 17 16 3 1 37  Comp. 32  No. 11 4 2 3 3 3 2	89 52 13 8 162 <b>Att.</b> 49 <b>Yds</b> 80 50 60 42 42 43	0 0 0 0 0 1nt 0 7AC 95 20 71 30 5	89 52 13 8 162 <b>Yds</b> 406 <b>TD</b> 0 1 0 0	2 1 0 0 3 <b>TDs</b> 3 <b>Long</b> 16 33 38 20 20 28	30 7 7 8 30 <b>Long</b>	5.9 3.2 4.3 8.0 4.7
RUSHING Dillon Johnson Jo'quavious Marks J.J. Jernighan Simeon Price Totals:  PASSING Will Rogers  RECEIVING Jo'quavious Marks Caleb Ducking Dillon Johnson Rufus Harvey Austin Williams Jordan Mosley Jaden Walley	Att. 17 16 3 1 37  Comp. 32  No. 11 4 2 3 3 3 2 2 2	89 52 13 8 162 <b>Att.</b> 49 <b>Yds</b> 80 50 60 42 42 43 27	0 0 0 0 0 1nt 0 7AC 95 20 71 30 5 3	89 52 13 8 162  Yds 406  TD 0 1 0 0 1 0 1	2 1 0 0 3 <b>TDs</b> 3 <b>Long</b> 16 33 38 20 20 28 22	30 7 7 8 30 <b>Long</b>	5.9 3.2 4.3 8.0 4.7
RUSHING Dillon Johnson Jo'quavious Marks J.J. Jernighan Simeon Price Totals:  PASSING Will Rogers  RECEIVING Jo'quavious Marks Caleb Ducking Dillon Johnson Rufus Harvey Austin Williams Jordan Mosley Jaden Walley Lideatrick Griffin	Att. 17 16 3 1 37  Comp. 32  No. 11 4 2 3 3 2 2 1	89 52 13 8 162 <b>Att.</b> 49 <b>Yds</b> 80 50 60 42 42 43 27 33	0 0 0 0 0 1nt 0 7AC 95 20 71 30 5 3 7	89 52 13 8 162  Yds 406  TD 0 1 0 0 1 0 1 0	2 1 0 0 3 <b>TDs</b> 3 <b>Long</b> 16 33 38 20 20 28 22 33	30 7 7 8 30 <b>Long</b>	5.9 3.2 4.3 8.0 4.7
RUSHING Dillon Johnson Jo'quavious Marks J.J. Jernighan Simeon Price Totals:  PASSING Will Rogers  RECEIVING Jo'quavious Marks Caleb Ducking Dillon Johnson Rufus Harvey Austin Williams Jordan Mosley Jaden Walley Lideatrick Griffin Justin Robinson	Att. 17 16 3 1 37  Comp. 32  No. 11 4 2 3 3 2 2 1 1	89 52 13 8 162 <b>Att.</b> 49 <b>Yds</b> 80 50 60 42 42 43 27 33 11	0 0 0 0 0 1nt 0 7AC 95 20 71 30 5 3 7 2	89 52 13 8 162 <b>Yds</b> 406 <b>TD</b> 0 1 0 0 1 0 0	2 1 0 0 3 <b>TDs</b> 3 <b>Long</b> 16 33 38 20 20 28 22 33 11	30 7 7 8 30 <b>Long</b>	5.9 3.2 4.3 8.0 4.7
RUSHING Dillon Johnson Jo'quavious Marks J.J. Jernighan Simeon Price Totals:  PASSING Will Rogers  RECEIVING Jo'quavious Marks Caleb Ducking Dillon Johnson Rufus Harvey Austin Williams Jordan Mosley Jaden Walley Lideatrick Griffin Justin Robinson Scoobie Ford	Att. 17 16 3 1 37  Comp. 32  No. 11 4 2 3 3 2 2 1 1 1	89 52 13 8 162 <b>Att.</b> 49 <b>Yds</b> 80 50 60 42 42 43 27 33 11 9	0 0 0 0 0 1nt 0 7AC 95 20 71 30 5 3 7 2	89 52 13 8 162  Yds 406  TD 0 1 0 0 1 0 0 0 0 0	2 1 0 0 3 <b>TDs</b> 3 <b>Long</b> 16 33 38 20 20 28 22 33 11 9	30 7 7 8 30 <b>Long</b>	5.9 3.2 4.3 8.0 4.7
RUSHING Dillon Johnson Jo'quavious Marks J.J. Jernighan Simeon Price Totals:  PASSING Will Rogers  RECEIVING Jo'quavious Marks Caleb Ducking Dillon Johnson Rufus Harvey Austin Williams Jordan Mosley Jaden Walley Lideatrick Griffin Justin Robinson Scoobie Ford Rara Thomas	Att. 17 16 3 1 37  Comp. 32  No. 11 4 2 3 3 2 2 1 1 1 1	89 52 13 8 162 <b>Att.</b> 49 <b>Yds</b> 80 50 60 42 42 43 27 33 11 9	0 0 0 0 0 1nt 0 7AC 95 20 71 30 5 3 7 2 1 9 9 -	89 52 13 8 162  Yds 406  TD 0 1 0 0 1 0 0 0 0 0 0	2 1 0 0 3 <b>TDs</b> 3 <b>Long</b> 16 33 38 20 20 28 22 33 11 9	30 7 7 8 30 <b>Long</b>	5.9 3.2 4.3 8.0 4.7
RUSHING Dillon Johnson Jo'quavious Marks J.J. Jernighan Simeon Price Totals:  PASSING Will Rogers  RECEIVING Jo'quavious Marks Caleb Ducking Dillon Johnson Rufus Harvey Austin Williams Jordan Mosley Jaden Walley Lideatrick Griffin Justin Robinson Scoobie Ford	Att. 17 16 3 1 37  Comp. 32  No. 11 4 2 3 3 2 2 1 1 1	89 52 13 8 162 <b>Att.</b> 49 <b>Yds</b> 80 50 60 42 42 43 27 33 11 9	0 0 0 0 0 1nt 0 7AC 95 20 71 30 5 3 7 2	89 52 13 8 162  Yds 406  TD 0 1 0 0 1 0 0 0 0 0	2 1 0 0 3 <b>TDs</b> 3 <b>Long</b> 16 33 38 20 20 28 22 33 11 9	30 7 7 8 30 <b>Long</b>	5.9 3.2 4.3 8.0 4.7
RUSHING Dillon Johnson Jo'quavious Marks J.J. Jernighan Simeon Price Totals:  PASSING Will Rogers  RECEIVING Jo'quavious Marks Caleb Ducking Dillon Johnson Rufus Harvey Austin Williams Jordan Mosley Jaden Walley Lideatrick Griffin Justin Robinson Scoobie Ford Rara Thomas Totals:  PUNTING	Att. 17 16 3 1 37  Comp. 32  No. 11 4 2 3 3 2 2 1 1 1 1 32  No.	89 52 13 8 162 <b>Att.</b> 49 <b>Yds</b> 80 50 60 42 42 43 27 33 11 9 9 406 <b>Yds</b>	0 0 0 0 0 1nt 0 7AC 95 20 71 30 5 3 7 2 1 9 -3 240	89 52 13 8 162  Yds 406  TD 0 1 0 0 1 0 0 3  Long	2 1 0 0 3 <b>TDs</b> 3 <b>Long</b> 16 33 38 20 20 28 22 33 11 9 9 388	30 7 7 8 30 <b>Long</b> 38	5.9 3.2 4.3 8.0 4.7
RUSHING Dillon Johnson Jo'quavious Marks J.J. Jernighan Simeon Price Totals:  PASSING Will Rogers  RECEIVING Jo'quavious Marks Caleb Ducking Dillon Johnson Rufus Harvey Austin Williams Jordan Mosley Jaden Walley Lideatrick Griffin Justin Robinson Scoobie Ford Rara Thomas Totals:  PUNTING Archer Trafford	Att. 17 16 3 1 37  Comp. 32  No. 11 4 2 3 3 2 2 1 1 1 1 32  No. 2	89 52 13 8 162 <b>Att.</b> 49 <b>Yds</b> 80 50 60 42 42 43 27 33 11 9 9 406 <b>Yds</b>	0 0 0 0 0 1nt 0 7AC 95 20 71 30 5 3 7 2 1 9 -3 240	89 52 13 8 162  Yds 406  TD 0 1 0 0 1 0 0 3  Long 46	2 1 0 0 3 <b>TDs</b> 3 <b>Long</b> 16 33 38 20 20 28 22 33 11 9 9 388	30 7 7 8 30 <b>Long</b> 38	5.9 3.2 4.3 8.0 4.7
RUSHING Dillon Johnson Jo'quavious Marks J.J. Jernighan Simeon Price Totals:  PASSING Will Rogers  RECEIVING Jo'quavious Marks Caleb Ducking Dillon Johnson Rufus Harvey Austin Williams Jordan Mosley Jaden Walley Lideatrick Griffin Justin Robinson Scoobie Ford Rara Thomas Totals:  PUNTING Archer Trafford George Georgopoulos	Att. 17 16 3 1 37  Comp. 32  No. 11 4 2 3 3 2 2 1 1 1 1 32  No. 2 1	89 52 13 8 162 <b>Att.</b> 49 <b>Yds</b> 80 50 60 42 42 43 27 33 11 9 9 406 <b>Yds</b>	0 0 0 0 0 1nt 0 7AC 95 20 71 30 5 3 7 2 1 9 -3 240 Avg. 43.5 44.0	89 52 13 8 162  Yds 406  TD 0 1 0 0 1 0 0 3  Long 46 44	2 1 0 0 3 <b>TDs</b> 3 <b>Long</b> 16 33 38 20 20 28 22 33 11 9 9 38 <b>IDS</b>	30 7 7 8 30 <b>Long</b> 38	5.9 3.2 4.3 8.0 4.7
RUSHING Dillon Johnson Jo'quavious Marks J.J. Jernighan Simeon Price Totals:  PASSING Will Rogers  RECEIVING Jo'quavious Marks Caleb Ducking Dillon Johnson Rufus Harvey Austin Williams Jordan Mosley Jaden Walley Lideatrick Griffin Justin Robinson Scoobie Ford Rara Thomas Totals:  PUNTING Archer Trafford	Att. 17 16 3 1 37  Comp. 32  No. 11 4 2 3 3 2 2 1 1 1 1 32  No. 2	89 52 13 8 162 <b>Att.</b> 49 <b>Yds</b> 80 50 60 42 42 43 27 33 11 9 9 406 <b>Yds</b>	0 0 0 0 0 1nt 0 7AC 95 20 71 30 5 3 7 2 1 9 -3 240	89 52 13 8 162  Yds 406  TD 0 1 0 0 1 0 0 3  Long 46	2 1 0 0 3 <b>TDs</b> 3 <b>Long</b> 16 33 38 20 20 28 22 33 11 9 9 388	30 7 7 8 30 <b>Long</b> 38	5.9 3.2 4.3 8.0 4.7

0

40x

Ben Raybon

# GAME 7 ||| at BYU

Arkansas (4-3, 1-3)..... #RV/RV BYU (4-3).....

		SCORIN	IG SUI	MMAR	7	
		1st	2nd	3rd	4th	Final
Arkan	sas	7	24	14	7	52
BYU		13	8	14	0	35
QTR.	TEAM	SCORING PLAY				
1st	BYU	Rex 4-yd pass from J.	Hall (J. Smith	h kick), 10-82,	04:57	
	ARK	R. Sanders 15-yd rush				
	BYU	Epps 21-yd pass from				6
2nd	ARK	Knox 6-yd pass from				
	BYU	Nacua 5-yd rush (K. Hi	,	J. Hall), 1-15,	02:31	
	ARK ARK	Little 34-yd FG, 10-59, Landers 4-yd pass fro		(Little kick)	4-24 N1·20	
	ARK	Dubinion 15-yd pass fr				
3rd	BYU	Nacua 3-yd rush (Oldr			, 1 00, 01.12	
	ARK	Landers 39-yd pass fr	,		2-75, 00:33	
	BYU	Nacua 33-yd pass fror	n J. Hall (Old	royd kick), 10	-75, 04:09	
	ARK	Landers 5-yd pass fro			12-75, 03:58	
4th	ARK	R. Sanders 64-yd rush	(Little kiek)	2-60 00.20		

	ARKANSAS	BYU
FIRST DOWNS	34	27
RUSHES-YARDS (NET)	42-277	30-115
PASSING YDS (NET)	367	356
Passes Att-Comp-Int	29-40-0	26-41-1
TOTAL OFFENSE PLAYS-YARDS	82-644	71-471
Fumble Returns-Yards	0-0	0-0
Punt Returns-Yards	0-0	1-5
Kickoff Returns-Yards	0-0	0-0
Interception Returns-Yards	1-0	0-0
Punts (Number-Ava)	1-62.0	2-43.0
Fumbles-Lost	1-1	4-2
Penalties-Yards	7-98	4-50
Possession Time	31:13	28:47
Third-Down Conversions	12-15	7-13
Fourth-Down Conversions	0-1	1-3
Red-Zone Scores-Chances	6-7	3-3
Sacks By: Number-Yards	0-0	0-0



DB HUDSON CLARK collected a career-best 11 tackles to go with his first interception of the season and a fumble recovery to become the second FBS player this season with 10+ tackles, a pick and a fumble recovery.

October 15, 2022 | Provo, Utah

LaVell Edwards Stadium | Time: 2:30 p.m. CT | Attendance: 63,470

TV: ESPN > Dave Pasch (PBP), Dusty Dvoracek (Analyst) & Tom Luginbill (Sideline)

Α				

RUSHING	Att.	Gain	Lost	Net	TD	Long	Avg.
Raheim Sanders	15	175	0	175	2	64	11.7
AJ Green	11	51	0	51	0	14	4.6
KJ Jefferson	10	32	0	32	0	14	3.2
Rashod Dubinion	4	16	0	16	0	11	4.0
Jadon Haselwood	1	3	0	3	0	3	3.0
Malik Hornsby	1	0	0	0	0	0	0.0
Totals:	42	277	0	277	2	64	6.6
PASSING	Comp.	Att.	Int	Yds	TDs	Long	Sack
KJ Jefferson	29	40	0	367	5	39	0
RECEIVING	No.	Yds	YAC	TD	Long		
Matt Landers	8	99	23	3	39		
Trey Knox	4	66	31	1	36		
Jadon Haselwood	4	42	21	0	14		
Rashod Dubinion	4	40	27	1	17		
Ketron Jackson Jr.	3	55	8	0	30		
AJ Green	2	45	33	0	30		
Bryce Stephens	1	7	5	0	7		
Warren Thompson	1	7	0	0	7		
Raheim Sanders	1	4	6	0	4		
Jaedon Wilson	1	2	0	0	2		
Totals:	29	367	154	5	39		
	_,	00.		ŭ	0,		
PUNTING	No.	Yds	Avg.	Long	120	TB	
Reid Bauer	1	62	62.0	62	1	0	
FIELD GOALS	Made	Att.	Long	Kicks			
Cam Little	1	1	34	34			
cam Entire				•			
BYU							
RUSHING	Att.	Gain	Lost	Net	TD	Long	Avg.
Christopher Brooks	10	54	1	53	0	14	5.3
Jaren Hall	6	24	1	23	0	11	3.8
Puka Nacua	6	20	0	20	2	5	3.3
Mason Fakahua	7	16	2	14	0	5	2.0
Jacob Conover	1	5	0	5	0	5	5.0
Totals:	30	119	4	115	2	14	3.8
PASSING	Comp.	Att.	Int	Yds	TDs	Long	Sack
Jaren Hall	26	41	1	356	3	37	0
RECEIVING	No.	Yds	YAC	TD	Long		
Kody Epps	9	125	47	1	37		
Puka Nacua	8	141	52	1	33		
Keanu Hill	4	61	19	0	22		
Isaac Rex	2	6	6	1	4		
Brayden Cosper	1	10	3	0	10		
Christopher Brooks	1	7	5	0	7		
Chase Roberts	1	6	6	0	6		
Totals:	26	356	138	3	37		
PUNTING	No.	Yds	Avg.	Long	120	ТВ	
Ryan Rehkow	2	86	43.0	44		0	
FIELD COALS	Mede	A LL		Viele			
FIELD GOALS	Made	Att.	Long	Kicks			

# GAME 8 ||| at AUBURN

**SCORING SUMMARY** 1st 2nd 4th Final Arkansas 7 10 10 41 Auburn 3 10 0 14 27 QTR. TEAM SCORING PLAY Carlson 46-yd FG, 7-18, 03:12 AUB 1st Jefferson 1-yd rush (Little kick), 8-75, 02:45 ARK 2nd ARK Jefferson 13-yd rush (Little kick), 11-80, 04:52 Bigsby 41-yd rush (Carlson kick), 5-93, 01:35 AUB ARK Little 27-yd FG, 5-56, 01:18 AUB Carlson 24-yd FG, 7-52, 00:47 3rd Haselwood 11-yd pass from Jefferson (Little kick), 9-64, 02:35 ARK ARK Dubinion 2-yd rush (Little kick), 7-94, 03:26 4th ARK Dubinion 2-yd rush (Little kick), 10-84, 06:38 AUB Brown 9-yd pass from Ashford (Carlson kick), 7-75, 02:07 ARK Little 37-yd FG, 8-23, 03:27 Hunter 1-yd rush (#26 A.Carlson kick), 7-75, 01:51 AUB

TEAM		
FIRST DOWNS	ARKANSAS	AUBURN
RUSHES-YARDS (NET)		
PASSING YDS (NET)	234	285
Passes Att-Comp-Int	16-24-0	24-33-0
TOTAL OFFENSE PLAYS-YARDS		
Fumble Returns-Yards		
Punt Returns-Yards	0-0	0-0
Kickoff Returns-Yards	0-0	0-0
Interception Returns-Yards	0-0	0-0
Punts (Number-Avg)	3-43.0	5-41.2
Fumbles-Lost	1-1	0-0
Penalties-Yards	10-53	7-55
Possession Time	29:50	30:10
Third-Down Conversions	8-14	11-19
Fourth-Down Conversions	0-0	0-0
Red-Zone Scores-Chances	7-7	3-4
Sacks By: Number-Yards	3-15	3-18



RB ROCKET SANDERS matched Madre Hill's school record of quickest to 1,000 rushing yards in a season in just eight games with 171 yards in the win at Auburn to run his season total to 1,041 yards.

October 29, 2022 | Auburn, Ala.

Jordan-Hare Stadium | Time: 11 a.m. | Attendance: 83,792

TV: SECN > Dave Neal (PBP), Deuce McAllister (Analyst) & Andraya Carter (Sideline)

Δ	κ		ς		

ARKANSAS							
RUSHING	Att.	Gain	Lost	Net	TD	Long	Avg.
Raheim Sanders	16	174	3	171	0	76	10.7
KJ Jefferson	10	63 28	18 3	45 25	2	25	4.5
AJ Green Ketron Jackson Jr.	10 1	20 19	0	25 19	0	8 19	2.5 19.0
Rashod Dubinion	5	11	0	11	2	5	2.2
Isaiah Sategna	1	10	0	10	0	10	10.0
James Jointer	3	9	0	9	0	4	3.0
Malik Hornsby	1	0	0	0	0	0	0.0
TEAM	1	0	4	-4	0	0	-4.0
Totals:	48	314	28	286	4	76	6.0
PASSING	Comp.	Att.	Int	Yds	TDs	Long	Sack
KJ Jefferson	16	24	0	234	1	56	3
RECEIVING	No.	Yds	YAC	TD	Long		
Jadon Haselwood	5	61	27	1	20		
Matt Landers	4	115	44	0	56		
Bryce Stephens	2	11	11	0	8		
Warren Thompson	1	29	12	0	29		
Ketron Jackson Jr.	1	7	2	0	7		
Raheim Sanders	1	6	1	0	6		
Hudson Henry	1	5	6	0	5		
Trey Knox	1	0	1	0	0		
Totals:	16	234	114	1	56		
PUNTING	No.	Yds	Avg.	Long	120	ТВ	
Reid Bauer	3	129	43.0	78	1	0	
FIELD GOALS	Made	Att.	Long	Kicks			
Cam Little	2	2	37	27,37			
Cam Little	2	2	37	27,37			
	2 Att.	2 <b>Gain</b>	37 Lost	27,37 <b>Net</b>	TD	Long	Avg.
Cam Little  AUBURN				·	<b>TD</b> 0	Long 34	<b>Avg.</b> 4.6
Cam Little  AUBURN RUSHING	Att.	Gain	Lost	Net		-	-
AUBURN RUSHING ROBBY AShford Tank Bigsby Jarquez Hunter	<b>Att.</b> 19 11 6	<b>Gain</b> 102 67 18	<b>Lost</b> 15 4 0	<b>Net</b> 87 63 18	0 1 1	34 41 6	4.6 5.7 3.0
AUBURN RUSHING ROBBY Ashford Tank Bigsby Jarquez Hunter Damari Alston	<b>Att.</b> 19 11 6 2	<b>Gain</b> 102 67 18 15	15 4 0	Net 87 63 18	0 1 1 0	34 41 6 11	4.6 5.7 3.0 7.5
AUBURN RUSHING ROBBY AShford Tank Bigsby Jarquez Hunter	<b>Att.</b> 19 11 6	<b>Gain</b> 102 67 18	<b>Lost</b> 15 4 0	<b>Net</b> 87 63 18	0 1 1	34 41 6	4.6 5.7 3.0
AUBURN RUSHING ROBBY Ashford Tank Bigsby Jarquez Hunter Damari Alston	<b>Att.</b> 19 11 6 2	<b>Gain</b> 102 67 18 15	15 4 0	Net 87 63 18	0 1 1 0	34 41 6 11	4.6 5.7 3.0 7.5
AUBURN RUSHING ROBBY Ashford Tank Bigsby Jarquez Hunter Damari Alston Totals:	<b>Att.</b> 19 11 6 2 38	<b>Gain</b> 102 67 18 15 202	15 4 0 0	Net 87 63 18 15 183	0 1 1 0 2	34 41 6 11 41	4.6 5.7 3.0 7.5 4.8
AUBURN RUSHING ROBBY AShford Tank Bigsby Jarquez Hunter Damari Alston Totals:  PASSING	Att. 19 11 6 2 38 Comp.	Gain 102 67 18 15 202	Lost 15 4 0 0 19	Net 87 63 18 15 183	0 1 1 0 2 TDs	34 41 6 11 41	4.6 5.7 3.0 7.5 4.8
AUBURN RUSHING ROSHING ROSHING ROSHING Tank Bigsby Jarquez Hunter Damari Alston Totals:  PASSING ROSHING	Att. 19 11 6 2 38 Comp.	Gain 102 67 18 15 202 Att. 33	Lost 15 4 0 0 19 Int 0	Net 87 63 18 15 183 Yds 285	0 1 1 0 2 <b>TDs</b>	34 41 6 11 41	4.6 5.7 3.0 7.5 4.8
AUBURN RUSHING ROSHY ASHFORD Tank Bigsby Jarquez Hunter Damari Alston Totals:  PASSING ROSHY ASHFORD RECEIVING	Att. 19 11 6 2 38 Comp. 24	Gain 102 67 18 15 202 Att. 33	Lost 15 4 0 0 19 Int 0	Net 87 63 18 15 183 Yds 285	0 1 1 0 2 <b>TDs</b> 1	34 41 6 11 41	4.6 5.7 3.0 7.5 4.8
Cam Little  AUBURN RUSHING Robby Ashford Tank Bigsby Jarquez Hunter Damari Alston Totals:  PASSING Robby Ashford  RECEIVING Tank Bigsby Camden Brown Jarquez Hunter	Att. 19 11 6 2 38  Comp. 24  No. 6 4 4	Gain 102 67 18 15 202 Att. 33 Yds 37 83 12	Lost 15 4 0 0 19 Int 0 YAC 39 13 11	Net 87 63 18 15 183 Yds 285 TD 0 1 0	0 1 1 0 2 <b>TDs</b> 1 <b>Long</b> 14 49 11	34 41 6 11 41	4.6 5.7 3.0 7.5 4.8
Cam Little  AUBURN RUSHING Robby Ashford Tank Bigsby Jarquez Hunter Damari Alston Totals:  PASSING Robby Ashford  RECEIVING Tank Bigsby Camden Brown Jarquez Hunter Ja'Varrius Johnson	Att. 19 11 6 2 38  Comp. 24  No. 6 4 4 3	Gain 102 67 18 15 202 Att. 33 Yds 37 83 12 64	Lost 15 4 0 0 19 Int 0  YAC 39 13 11 17	Net 87 63 18 15 183  Yds 285  TD 0 1 0 0	0 1 1 0 2 <b>TDs</b> 1 <b>Long</b> 14 49 11 36	34 41 6 11 41	4.6 5.7 3.0 7.5 4.8
AUBURN RUSHING Robby Ashford Tank Bigsby Jarquez Hunter Damari Alston Totals:  PASSING Robby Ashford  RECEIVING Tank Bigsby Camden Brown Jarquez Hunter Ja'Varrius Johnson Shedrick Jackson	Att. 19 11 6 2 38  Comp. 24  No. 6 4 4 3 2	Gain 102 67 18 15 202 Att. 33 Yds 37 83 12 64 29	Lost 15 4 0 0 19 Int 0  YAC 39 13 11 17 14	Net 87 63 18 15 183   Yds 285   TD 0 1 0 0 0 0	0 1 1 0 2 <b>TDs</b> 1 <b>Long</b> 14 49 11 36 16	34 41 6 11 41	4.6 5.7 3.0 7.5 4.8
AUBURN RUSHING RObby Ashford Tank Bigsby Jarquez Hunter Damari Alston Totals:  PASSING Robby Ashford  RECEIVING Tank Bigsby Camden Brown Jarquez Hunter Ja'Varrius Johnson Shedrick Jackson Koy Moore	Att. 19 11 6 2 38  Comp. 24  No. 6 4 4 3 2 2	Gain 102 67 18 15 202  Att. 33  Yds 37 83 12 64 29 28	Lost 15 4 0 19 Int 0  YAC 39 13 11 17 14 18	Net 87 63 18 15 183  Yds 285  TD 0 1 0 0 0 0 0 0	0 1 1 0 2 <b>TDs</b> 1 <b>Long</b> 14 49 11 36 16 17	34 41 6 11 41	4.6 5.7 3.0 7.5 4.8
AUBURN RUSHING Robby Ashford Tank Bigsby Jarquez Hunter Damari Alston Totals:  PASSING Robby Ashford  RECEIVING Tank Bigsby Camden Brown Jarquez Hunter Ja'Varrius Johnson Shedrick Jackson Koy Moore John Samuel Shenker	Att. 19 11 6 2 38  Comp. 24  No. 6 4 4 3 2 2 2 2	Gain 102 67 18 15 202  Att. 33  Yds 37 83 12 64 29 28 24	Lost 15 4 0 0 19 Int 0  YAC 39 13 11 17 14 18 12	Net 87 63 18 15 183   Yds 285   TD 0 1 0 0 0 0 0 0 0 0	0 1 1 0 2 <b>TDs</b> 1 <b>Long</b> 14 49 11 36 16 17 15	34 41 6 11 41	4.6 5.7 3.0 7.5 4.8
AUBURN RUSHING RObby Ashford Tank Bigsby Jarquez Hunter Damari Alston Totals:  PASSING Robby Ashford  RECEIVING Tank Bigsby Camden Brown Jarquez Hunter Ja'Varrius Johnson Shedrick Jackson Koy Moore	Att. 19 11 6 2 38  Comp. 24  No. 6 4 4 3 2 2	Gain 102 67 18 15 202  Att. 33  Yds 37 83 12 64 29 28	Lost 15 4 0 19 Int 0  YAC 39 13 11 17 14 18	Net 87 63 18 15 183  Yds 285  TD 0 1 0 0 0 0 0 0	0 1 1 0 2 <b>TDs</b> 1 <b>Long</b> 14 49 11 36 16 17	34 41 6 11 41	4.6 5.7 3.0 7.5 4.8
AUBURN RUSHING Robby Ashford Tank Bigsby Jarquez Hunter Damari Alston Totals:  PASSING Robby Ashford  RECEIVING Tank Bigsby Camden Brown Jarquez Hunter Ja'Varrius Johnson Shedrick Jackson Koy Moore John Samuel Shenker Dazalin Worsham Totals:	Att. 19 11 6 2 38  Comp. 24  No. 6 4 4 3 2 2 2 1 24	Gain 102 67 18 15 202  Att. 33  Yds 37 83 12 64 29 28 24 8 285	Lost 15 4 0 0 19 Int 0  YAC 39 13 11 17 14 18 12 2 126	Net 87 63 18 15 183   Yds 285   TD 0 1 0 0 0 0 0 0 0 1	0 1 1 0 2 <b>TDs</b> 1 <b>Long</b> 14 49 11 36 16 17 15 8	34 41 6 11 41 <b>Long</b> 49	4.6 5.7 3.0 7.5 4.8
AUBURN RUSHING RObby Ashford Tank Bigsby Jarquez Hunter Damari Alston Totals:  PASSING Robby Ashford  RECEIVING Tank Bigsby Camden Brown Jarquez Hunter Ja'Varrius Johnson Shedrick Jackson Koy Moore John Samuel Shenker Dazalin Worsham Totals:	Att. 19 11 6 2 38  Comp. 24  No. 6 4 4 3 2 2 2 1 24  No.	Gain 102 67 18 15 202  Att. 33  Yds 37 83 12 64 29 28 24 8 285	Lost 15 4 0 0 19 Int 0 YAC 39 13 11 17 14 18 12 2 126 Avg.	Net 87 63 18 15 183   Yds 285   TD 0 1 0 0 0 0 0 0 1   Long	0 1 1 0 2 <b>TDs</b> 1 <b>Long</b> 14 49 11 36 16 17 15 8 49	34 41 6 11 41 <b>Long</b> 49	4.6 5.7 3.0 7.5 4.8
AUBURN RUSHING Robby Ashford Tank Bigsby Jarquez Hunter Damari Alston Totals:  PASSING Robby Ashford  RECEIVING Tank Bigsby Camden Brown Jarquez Hunter Ja'Varrius Johnson Shedrick Jackson Koy Moore John Samuel Shenker Dazalin Worsham Totals:	Att. 19 11 6 2 38  Comp. 24  No. 6 4 4 3 2 2 2 1 24	Gain 102 67 18 15 202  Att. 33  Yds 37 83 12 64 29 28 24 8 285	Lost 15 4 0 0 19 Int 0  YAC 39 13 11 17 14 18 12 2 126	Net 87 63 18 15 183   Yds 285   TD 0 1 0 0 0 0 0 0 0 1	0 1 1 0 2 <b>TDs</b> 1 <b>Long</b> 14 49 11 36 16 17 15 8	34 41 6 11 41 <b>Long</b> 49	4.6 5.7 3.0 7.5 4.8
AUBURN RUSHING RObby Ashford Tank Bigsby Jarquez Hunter Damari Alston Totals:  PASSING Robby Ashford  RECEIVING Tank Bigsby Camden Brown Jarquez Hunter Ja'Varrius Johnson Shedrick Jackson Koy Moore John Samuel Shenker Dazalin Worsham Totals:	Att. 19 11 6 2 38  Comp. 24  No. 6 4 4 3 2 2 2 1 24  No.	Gain 102 67 18 15 202  Att. 33  Yds 37 83 12 64 29 28 24 8 285	Lost 15 4 0 0 19 Int 0 YAC 39 13 11 17 14 18 12 2 126 Avg.	Net 87 63 18 15 183   Yds 285   TD 0 1 0 0 0 0 0 0 1   Long	0 1 1 0 2 <b>TDs</b> 1 <b>Long</b> 14 49 11 36 16 17 15 8 49	34 41 6 11 41 <b>Long</b> 49	4.6 5.7 3.0 7.5 4.8
AUBURN RUSHING RObby Ashford Tank Bigsby Jarquez Hunter Damari Alston Totals:  PASSING Robby Ashford  RECEIVING Tank Bigsby Camden Brown Jarquez Hunter Ja'Varrius Johnson Shedrick Jackson Koy Moore John Samuel Shenker Dazalin Worsham Totals:  PUNTING Oscar Chapman	Att. 19 11 6 2 38  Comp. 24  No. 6 4 4 3 2 2 1 24  No. 5	Gain 102 67 18 15 202  Att. 33  Yds 37 83 12 64 29 28 24 8 285  Yds 206	Lost 15 4 0 0 19 Int 0  YAC 39 13 11 17 14 18 12 2 126  Avg. 41.2	Net 87 63 18 15 183   Yds 285   TD 0 0 0 0 0 0 1   Long 55	0 1 1 0 2 <b>TDs</b> 1 <b>Long</b> 14 49 11 36 16 17 15 8 49 <b>I20</b> 3	34 41 6 11 41 <b>Long</b> 49	4.6 5.7 3.0 7.5 4.8

# GAME 9 ||| LIBERTY

#23/23 Liberty (7-1)	21
Arkansas (5-4, 2-3)	19

1st L	EAM SCORIN	7 0 <b>IG PLAY</b>	14 3	0 2	0 14	2 19
QTR. TE	EAM SCORIN	ŭ	3	2	14	19
1st L		IG PLAY				
L A	LIB Dougla LIB Sibley 1	-yd pass from I s 20-yd pass fro 8-yd pass from 0-yd FG, 4-44, C , 01:21	om Bennett (1 Bennett (Bro	Brown kick),	5-53, 02:46	
		yd pass from J yd pass from J				02:36

	LIBERTY	ARKANSAS
FIRST DOWNS		22
RUSHES-YARDS (NET)		42-144
PASSING YDS (NET).	224	284
Passes Att-Comp-Int	15-25-1	23-37-2
TOTAL OFFENSE PLAYS-YARDS	315	428
Fumble Returns-Yards	0-0	0-0
Punt Returns-Yards	1-0	2-4
Kickoff Returns-Yards	1-21	3-41
Interception Returns-Yards	2-13	1-0
Punts (Number-Avg)	7-35.9	6-44.2
Fumbles-Lost	3-0	1-0
Penalties-Yards	3-27	6-36
Possession Time	30:38	29:22
Third-Down Conversions	7-15	4-16
Fourth-Down Conversions	0-1	4-6
Red-Zone Scores-Chances		
Sacks By: Number-Yards	4-32	4-11



DB QUINCEY MCADOO became the first Razorback since 2010 to block a punt and intercept a pass in the same game. The freshman also added three tackles in his first action on defense.

November 5, 2022 | Fayetteville, Ark.

Donald W. Reynolds Razorback Stadium | Time: 3 p.m. | Attendance: 70,072 TV: SECN > Taylor Zarzour (PBP), Aaron Murray (Analyst) & Alyssa Lang (Sideline)

10.0	_	<b>D</b> -	F\/	

RUSHING	Att.	Gain	Lost	Net	TD	Long	Avg.
Shedro Louis	15	59	2	57	0	9	3.8
Dae Dae Hunter	9	32	3	29	0	10	3.2
Johnathan Bennett	9	29	11	18	0	12	2.0
TJ Green	1	4	0	4	0	4	4.0
Malik Caper	1	0	1	-1	0	0	-1.0
Demario Douglas	1	0	8	-8	0	0	-8.0
TEAM	2	0	8	-8	0	0	-4.0
Totals:	38	124	33	91	0	12	2.4
PASSING	Comp.	Att.	Int	Yds	TDs	Long	Sack
Johnathan Bennett	15	25	1	224	3	42	4
RECEIVING	No.	Yds	YAC	TD	Long		
Demario Douglas	7	145	31	1	42		
Treon Sibley	2	27	1	1	18		
Jerome Jackson	2	15	13	0	9		
Caleb Snead	2	14	0	0	7		
Noah Frith	1	16	0	1	16		
Austin Henderson	1	7	7	0	7		
Totals:	15	224	52	3	42		
PUNTING	No.	Yds	Avg.	Long	120	TB	
Aidan Alves	6	251	41.8	47	3	0	
TEAM	1	0	0.0	0	0	0	
Totals:	7	251	35.9	47	3	0	
FIELD GOALS	Mada	A 4.4	Lana	Viele			
GUALS	Made	Att.	Long	Kicks			
ARKANSAS							
ARKANSAS RUSHING	Att.	Gain	Lost	Net	TD	Long	Avg.
	<b>Att.</b> 17	Gain 73	<b>Lost</b> 13	Net 60	<b>TD</b> 0	Long 28	<b>Avg.</b> 3.5
<b>RUSHING</b> Raheim Sanders AJ Green						-	3.5 9.3
<b>RUSHING</b> Raheim Sanders	17	73	13	60	0	28	3.5
<b>RUSHING</b> Raheim Sanders AJ Green	17 6 16 1	73 58	13 2	60 56	0	28 19	3.5 9.3
RUSHING Raheim Sanders AJ Green KJ Jefferson Jadon Haselwood Rashod Dubinion	17 6 16 1 2	73 58 72	13 2 36 2 6	60 56 36 -2 -6	0 0 0	28 19 15 0	3.5 9.3 2.2 -2.0 -3.0
RUSHING Raheim Sanders AJ Green KJ Jefferson Jadon Haselwood	17 6 16 1	73 58 72 0	13 2 36 2	60 56 36 -2	0 0 0 0	28 19 15 0	3.5 9.3 2.2 -2.0
RUSHING Raheim Sanders AJ Green KJ Jefferson Jadon Haselwood Rashod Dubinion Totals:	17 6 16 1 2 42	73 58 72 0 0 203	13 2 36 2 6 59	60 56 36 -2 -6 144	0 0 0 0 0	28 19 15 0 0 28	3.5 9.3 2.2 -2.0 -3.0 3.4
RUSHING Raheim Sanders AJ Green KJ Jefferson Jadon Haselwood Rashod Dubinion	17 6 16 1 2 42 <b>Comp.</b>	73 58 72 0 0 203	13 2 36 2 6 59	60 56 36 -2 -6 144 <b>Yds</b>	0 0 0 0 0	28 19 15 0 0 28	3.5 9.3 2.2 -2.0 -3.0
RUSHING Raheim Sanders AJ Green KJ Jefferson Jadon Haselwood Rashod Dubinion Totals:  PASSING	17 6 16 1 2 42	73 58 72 0 0 203	13 2 36 2 6 59	60 56 36 -2 -6 144	0 0 0 0 0	28 19 15 0 0 28	3.5 9.3 2.2 -2.0 -3.0 3.4
RUSHING Raheim Sanders AJ Green KJ Jefferson Jadon Haselwood Rashod Dubinion Totals:  PASSING	17 6 16 1 2 42 <b>Comp.</b>	73 58 72 0 0 203	13 2 36 2 6 59	60 56 36 -2 -6 144 <b>Yds</b>	0 0 0 0 0	28 19 15 0 0 28	3.5 9.3 2.2 -2.0 -3.0 3.4
RUSHING Raheim Sanders AJ Green KJ Jefferson Jadon Haselwood Rashod Dubinion Totals:  PASSING KJ Jefferson	17 6 16 1 2 42 <b>Comp.</b> 23	73 58 72 0 0 203 <b>Att.</b> 37	13 2 36 2 6 59 Int 2	60 56 36 -2 -6 144 <b>Yds</b> 284	0 0 0 0 0 0 TDs	28 19 15 0 0 28	3.5 9.3 2.2 -2.0 -3.0 3.4
RUSHING Raheim Sanders AJ Green KJ Jefferson Jadon Haselwood Rashod Dubinion Totals:  PASSING KJ Jefferson  RECEIVING	17 6 16 1 2 42 <b>Comp.</b> 23	73 58 72 0 0 203 <b>Att.</b> 37	13 2 36 2 6 59 Int 2	60 56 36 -2 -6 144 <b>Yds</b> 284	0 0 0 0 0 0 TDs 2	28 19 15 0 0 28	3.5 9.3 2.2 -2.0 -3.0 3.4
RUSHING Raheim Sanders AJ Green KJ Jefferson Jadon Haselwood Rashod Dubinion Totals:  PASSING KJ Jefferson  RECEIVING Jadon Haselwood	17 6 16 1 2 42 <b>Comp.</b> 23 <b>No.</b> 8	73 58 72 0 0 203 <b>Att.</b> 37 <b>Yds</b> 86	13 2 36 2 6 59 Int 2 YAC 52	60 56 36 -2 -6 144 <b>Yds</b> 284 <b>TD</b> 0	0 0 0 0 0 0 <b>TDs</b> 2 <b>Long</b>	28 19 15 0 0 28	3.5 9.3 2.2 -2.0 -3.0 3.4
RUSHING Raheim Sanders AJ Green KJ Jefferson Jadon Haselwood Rashod Dubinion Totals:  PASSING KJ Jefferson  RECEIVING Jadon Haselwood Matt Landers Raheim Sanders Warren Thompson	17 6 16 1 2 42  Comp. 23  No. 8 6 2 2	73 58 72 0 0 203 <b>Att.</b> 37 <b>Yds</b> 86 119	13 2 36 2 6 59 Int 2 YAC 52 60 23 8	60 56 36 -2 -6 144 <b>Yds</b> 284 <b>TD</b> 0 0	0 0 0 0 0 0 <b>TDs</b> 2 <b>Long</b> 18 36	28 19 15 0 0 28	3.5 9.3 2.2 -2.0 -3.0 3.4
RUSHING Raheim Sanders AJ Green KJ Jefferson Jadon Haselwood Rashod Dubinion Totals:  PASSING KJ Jefferson  RECEIVING Jadon Haselwood Matt Landers Raheim Sanders Warren Thompson Trey Knox	17 6 16 1 2 42  Comp. 23  No. 8 6 2 2 2	73 58 72 0 0 203 <b>Att.</b> 37 <b>Yds</b> 86 119 25 20 13	13 2 36 2 6 59 Int 2 YAC 52 60 23 8 2	60 56 36 -2 -6 144 <b>Yds</b> 284 <b>TD</b> 0 0 0	0 0 0 0 0 0 <b>TDs</b> 2 <b>Long</b> 18 36 23 13 8	28 19 15 0 0 28	3.5 9.3 2.2 -2.0 -3.0 3.4
RUSHING Raheim Sanders AJ Green KJ Jefferson Jadon Haselwood Rashod Dubinion Totals:  PASSING KJ Jefferson  RECEIVING Jadon Haselwood Matt Landers Raheim Sanders Warren Thompson Trey Knox Bryce Stephens	17 6 16 1 2 42  Comp. 23  No. 8 6 2 2	73 58 72 0 0 203 <b>Att.</b> 37 <b>Yds</b> 86 119 25 20 13	13 2 36 2 6 59 Int 2 YAC 52 60 23 8 2	60 56 36 -2 -6 144 <b>Yds</b> 284 <b>TD</b> 0 0	0 0 0 0 0 0 <b>TDs</b> 2 <b>Long</b> 18 36 23 13 8 7	28 19 15 0 0 28	3.5 9.3 2.2 -2.0 -3.0 3.4
RUSHING Raheim Sanders AJ Green KJ Jefferson Jadon Haselwood Rashod Dubinion Totals:  PASSING KJ Jefferson  RECEIVING Jadon Haselwood Matt Landers Raheim Sanders Warren Thompson Trey Knox Bryce Stephens Hudson Henry	17 6 16 1 2 42  Comp. 23  No. 8 6 2 2 2 2 1	73 58 72 0 0 203 <b>Att.</b> 37 <b>Yds</b> 86 119 25 20 13 12 9	13 2 36 2 6 59 Int 2 YAC 52 60 23 8 2 1	60 56 36 -2 -6 144 <b>Yds</b> 284 <b>TD</b> 0 0 0 0	0 0 0 0 0 0 <b>TDs</b> 2 <b>Long</b> 18 36 23 13 8 7	28 19 15 0 0 28	3.5 9.3 2.2 -2.0 -3.0 3.4
RUSHING Raheim Sanders AJ Green KJ Jefferson Jadon Haselwood Rashod Dubinion Totals:  PASSING KJ Jefferson  RECEIVING Jadon Haselwood Matt Landers Raheim Sanders Warren Thompson Trey Knox Bryce Stephens	17 6 16 1 2 42  Comp. 23  No. 8 6 2 2 2 2 2	73 58 72 0 0 203 <b>Att.</b> 37 <b>Yds</b> 86 119 25 20 13	13 2 36 2 6 59 Int 2 YAC 52 60 23 8 2	60 56 36 -2 -6 144 <b>Yds</b> 284 <b>TD</b> 0 0 0 0	0 0 0 0 0 0 <b>TDs</b> 2 <b>Long</b> 18 36 23 13 8 7	28 19 15 0 0 28	3.5 9.3 2.2 -2.0 -3.0 3.4
RUSHING Raheim Sanders AJ Green KJ Jefferson Jadon Haselwood Rashod Dubinion Totals:  PASSING KJ Jefferson  RECEIVING Jadon Haselwood Matt Landers Raheim Sanders Warren Thompson Trey Knox Bryce Stephens Hudson Henry Totals:	17 6 16 1 2 42  Comp. 23  No. 8 6 2 2 2 2 1 23	73 58 72 0 0 203  Att. 37  Yds 86 119 25 20 13 12 9 284	13 2 36 2 6 59 Int 2 YAC 52 60 23 8 2 1 10 156	60 56 36 -2 -6 144 <b>Yds</b> 284 <b>TD</b> 0 0 0 0 2	0 0 0 0 0 0 <b>TDs</b> 2 <b>Long</b> 18 36 23 13 8 7 9 36	28 19 15 0 0 28 <b>Long</b> 36	3.5 9.3 2.2 -2.0 -3.0 3.4
RUSHING Raheim Sanders AJ Green KJ Jefferson Jadon Haselwood Rashod Dubinion Totals:  PASSING KJ Jefferson  RECEIVING Jadon Haselwood Matt Landers Raheim Sanders Warren Thompson Trey Knox Bryce Stephens Hudson Henry Totals:	17 6 16 16 1 2 42  Comp. 23  No. 8 6 2 2 2 1 23  No.	73 58 72 0 0 203  Att. 37  Yds 86 119 25 20 13 12 9 284  Yds	13 2 36 2 6 59 Int 2 YAC 52 60 23 8 2 1 10 156	60 56 36 -2 -6 144 <b>Yds</b> 284 <b>TD</b> 0 0 0 0 2 0	0 0 0 0 0 0 <b>TDs</b> 2 <b>Long</b> 18 36 23 13 8 7 9 36	28 19 15 0 0 28	3.5 9.3 2.2 -2.0 -3.0 3.4
RUSHING Raheim Sanders AJ Green KJ Jefferson Jadon Haselwood Rashod Dubinion Totals:  PASSING KJ Jefferson  RECEIVING Jadon Haselwood Matt Landers Raheim Sanders Warren Thompson Trey Knox Bryce Stephens Hudson Henry Totals:	17 6 16 1 2 42  Comp. 23  No. 8 6 2 2 2 2 1 23	73 58 72 0 0 203  Att. 37  Yds 86 119 25 20 13 12 9 284	13 2 36 2 6 59 Int 2 YAC 52 60 23 8 2 1 10 156	60 56 36 -2 -6 144 <b>Yds</b> 284 <b>TD</b> 0 0 0 0 2	0 0 0 0 0 0 <b>TDs</b> 2 <b>Long</b> 18 36 23 13 8 7 9 36	28 19 15 0 0 28 <b>Long</b> 36	3.5 9.3 2.2 -2.0 -3.0 3.4
RUSHING Raheim Sanders AJ Green KJ Jefferson Jadon Haselwood Rashod Dubinion Totals:  PASSING KJ Jefferson  RECEIVING Jadon Haselwood Matt Landers Raheim Sanders Warren Thompson Trey Knox Bryce Stephens Hudson Henry Totals:  PUNTING Reid Bauer	17 6 16 16 1 2 42  Comp. 23  No. 8 6 2 2 2 1 23  No. 5	73 58 72 0 0 203  Att. 37  Yds 86 119 25 20 13 12 9 284  Yds 237	13 2 36 2 6 59 Int 2 YAC 52 60 23 8 2 1 10 156 Avg.	60 56 36 -2 -6 144 <b>Yds</b> 284 <b>TD</b> 0 0 0 0 2 0 0 2 <b>Long</b>	0 0 0 0 0 0 <b>TDs</b> 2 <b>Long</b> 18 36 23 13 8 7 9 36 <b>I20</b>	28 19 15 0 0 28 <b>Long</b> 36	3.5 9.3 2.2 -2.0 -3.0 3.4
RUSHING Raheim Sanders AJ Green KJ Jefferson Jadon Haselwood Rashod Dubinion Totals:  PASSING KJ Jefferson  RECEIVING Jadon Haselwood Matt Landers Raheim Sanders Warren Thompson Trey Knox Bryce Stephens Hudson Henry Totals:  PUNTING Reid Bauer TEAM Totals:	17 6 16 16 1 2 42  Comp. 23  No. 8 6 2 2 2 1 23  No. 5 1 6	73 58 72 0 0 203  Att. 37  Yds 86 119 25 20 13 12 9 284  Yds 237 28 265	13 2 36 2 6 59 Int 2 YAC 52 60 23 8 2 1 10 156 Avg. 47.4 28.0 44.2	60 56 36 -2 -6 144 <b>Yds</b> 284 <b>TD</b> 0 0 0 2 0 0 2 <b>Long</b> 55 28 55	0 0 0 0 0 0 <b>TDs</b> 2 <b>Long</b> 18 36 23 13 8 7 9 36 <b>I20</b>	28 19 15 0 0 28 <b>Long</b> 36	3.5 9.3 2.2 -2.0 -3.0 3.4
RUSHING Raheim Sanders AJ Green KJ Jefferson Jadon Haselwood Rashod Dubinion Totals:  PASSING KJ Jefferson  RECEIVING Jadon Haselwood Matt Landers Raheim Sanders Warren Thompson Trey Knox Bryce Stephens Hudson Henry Totals:  PUNTING Reid Bauer TEAM	17 6 16 16 1 2 42  Comp. 23  No. 8 6 2 2 2 1 23  No. 5 1	73 58 72 0 0 203  Att. 37  Yds 86 119 25 20 13 12 9 284  Yds 237 28	13 2 36 2 6 59 Int 2 YAC 52 60 23 8 2 1 10 156 Avg. 47.4 28.0	60 56 36 -2 -6 144 <b>Yds</b> 284 <b>TD</b> 0 0 0 2 0 0 2 <b>Long</b>	0 0 0 0 0 0 <b>TDs</b> 2 <b>Long</b> 18 36 23 13 8 7 9 36 <b>I20</b>	28 19 15 0 0 28 <b>Long</b> 36	3.5 9.3 2.2 -2.0 -3.0 3.4

# GAME 10 ||| LSU

13 10

#7/8 LSU (8-2, 6-1)
Arkansas (5-5, 2-4)

**SCORING SUMMARY** 1st 2nd 3rd 4th Final

LSU Arkan	sas	0 3	6	7 0	0 7
QTR.	TEAM	SCORING PLAY			
1st	ARK	Little 28-yd FG, 10-46, 03:24			
2nd	LSU	Ramos 38-yd FG, 5-17, 01:56			

Ramos 29-yd FG, 11-61, 05:12

LSU

3rd LSU Williams 1-yd rush (Ramos kick), 5-40, 01:51 4th ARK Landers 40-yd pass from Fortin (Little kick), 10-94, 04:29

**TEAM STATISTICS ARKANSAS** LSU FIRST DOWNS. RUSHES-YARDS (NET). 51-200. 46-133 PASSING YDS (NET). . 86. Passes Att-Comp-Int. 12-22-0 TOTAL OFFENSE PLAYS-YARDS, 286 249 Fumble Returns-Yards 3-14 Punt Returns-Yards.. 0-0Kickoff Returns-Yards 1-18 .0-0 ..0-0.. .1-5 Interception Returns-Yards. Punts (Number-Avg)... 6-43 5 7-39.6 Fumbles-Lost. .2-2 Penalties-Yards.. .7-44. .2-15 Possession Time.... 32.44 27:16 .4-14. Third-Down Conversions. .6-17 . 0-2 .. 1-2 Fourth-Down Conversions Red-Zone Scores-Chances. 7-41 Sacks By: Number-Yards. 5-46



DB LATAVIOUS BRINI came up with two turnovers against LSU, picking off a pass and recovering a fumble to become the second Razorback this season to record an interception and a fumble recovery.

November 12, 2022 | Fayetteville, Ark.

Donald W. Reynolds Razorback Stadium | Time: 11 a.m. | Attendance: 73,750 TV: ESPN > Joe Tessitore (PBP), Greg McElroy (Analyst) & Katie George (Sideline)

LSU							
RUSHING	Att.	Gain	Lost	Net	TD	Long	Avg.
Josh Williams	19	122	0	122	1	31	6.4
John Emery Jr.	3	40	0	40	0	32	13.3
Noah Cain	5	25	0	25	0	13	5.0
Jayden Daniels	19	53	43	10	0	20	0.5
Armoni Goodwin	2	6	0	6	0	3	3.0
TEAM	3	0	3	-3	0	0	-1.0
Totals:	51	246	46	200	1	32	3.9
Totals.	31	240	40	200	'	JL	3.7
PASSING	Comp.	Att.	Int	Yds	TDs	Long	Sack
Jayden Daniels	8	15	1	86	0	26	7
RECEIVING	No.	Yds	YAC	TD	Long		
Kayshon Boutte	4	49	3	0	26		
Malik Nabers	2	24	16	0	12		
	_	9	8	-	9		
Josh Williams	1	-	_	0	-		
Jaray Jenkins	1	4	1	0	4		
Totals:	8	86	28	0	26		
PUNTING	No.	Yds	Avg.	Long	120	ТВ	
Jay Bramblett	6	261	43.5	52	1	0	
FIELD GOALS	Made	Att.	Long	Kicks			
Damian Ramos	2	2	38	38,29			
Dailliali Raillos	۷	L	30	30,27			
ARKANSAS							
RUSHING	Att.	Gain	Lost	Net	TD	Long	Avg.
Raheim Sanders	12	46	0	46	0	14	3.8
Malik Hornsby	18	79	42	37	0	14	2.1
AJ Green	7	31	0	31	0	10	4.4
Cade Fortin	5	24	7	17	0	17	3.4
Rashod Dubinion	3	4	2	2	0	3	0.7
Jadon Haselwood	1	0	0	0	0	0	0.0
Totals:	46	184	51	133	0	17	2.9
PASSING	Comp.	Att.	Int	Yds	TDs	Long	Sack
Cade Fortin	8	13	0	92	1	40	2
Malik Hornsby	4	9	0	24	0	11	3
•	12	22	0		1	40	5 5
Totals:	IZ	22	U	116	1	40	Э
RECEIVING	No.	Yds	YAC	TD	Long		
Jadon Haselwood	5	39	19	0	14		
Matt Landers	2	69	21	1	40		
Raheim Sanders	2	0	9	0	2		
Ketron Jackson Jr.	1	4	6	0	4		
Bryce Stephens	1	3	8	0	3		
Rashod Dubinion	1	1	1	0	1		
Totals:	12	116	64	1	40		
PUNTING	No.	Yds	Ave	Long	120	ТВ	
Reid Bauer	<b>NO.</b>	7 <b>us</b> 246	<b>Avg.</b>	Long 52	2	1 D	
			41.0	52 31	1	0	
Max Fletcher	1	31	31.0		-	-	
Totals:	7	277	39.6	52	3	1	
FIELD GOALS	Made	Att.	Long	Kicks			
Cam Little	1	1	28	28			

# GAME 11 ||| OLE MISS

		1st	2nd	3rd	4th	Fin
Ole M	iss	3	3	0	21	i
Arkar	ısas	14	21	7	0	4
QTR.	TEAM	SCORING PLAY				
1st	ARK	Landers 8-yd pass fro	m Jefferson	(Little kick), 7	7-69, 02:26	
	ARK	Landers 23-yd pass fr	om Jefferson	ı (Little kick),	8-73, 01:51	
	MISS	Cruz 45-yd FG, 5-48, 0	1:44			
2nd	ARK	Jackson Jr. 20-yd pas	s from Jeffer	son (Little ki	ck), 7-75, 02:	57
	MISS	Cruz 32-yd FG, 9-56, 0	4:17			
	ARK	R. Sanders 20-yd rush	ı (Little kick),	7-75, 02:18		
	ARK	R. Sanders 8-yd rush	(Little kick), 6	5-48, 01:02		
3rd	ARK	R. Sanders 68-yd rush	(Little kick),	2-75, 00:44		
4th	MISS	Judkins 1-yd rush (Mir	ngo pass fron	n Dart failed)	, 9-96, 02:42	
	MISS	Evans 48-yd rush (Mir	ngo pass from	n Dart), 5-88,	01:50	
	MISS	Heath 13-yd pass fron	Dart (Cruz k	ials) 12 07 0	0.21	

	OI E MICC	ADVANCAC
FIRST DOWNS	OLE MISS	
RUSHES-YARDS (NET)	52-463	Δ3-33F
PASSING YDS (NET)	240	168
Passes Att-Comp-Int	21-36-1	17-22-0
TOTAL OFFENSE PLAYS-YARDS	89-703	65-503
Fumble Returns-Yards		
Punt Returns-Yards	0-0	0-0
Kickoff Returns-Yards	1-0	0-0
Interception Returns-Yards	0-0	1-13
Punts (Number-Ava)	2-34.0	6-34.8
Fumbles-Lost	2-2	0-0
Penalties-Yards	12-116	7-6 <sup>-</sup>
Possession Time	30:10	29:50
Third-Down Conversions	7-16	5-12
Fourth-Down Conversions	2-3	0-C
Red-Zone Scores-Chances	3-5	4-4
Sacks By: Number-Yards	1-11	2-7



RB RAHEIM SANDERS ran for a career-high 232 yards in the win over Ole Miss, rushing for the most yards by a Razorback since Darren McFadden's school record 321 yards in 2007.

November 19, 2022 | Fayetteville, Ark.

Donald W. Reynolds Razorback Stadium | Time: 6:30 p.m. | Attendance: 71,350 TV: SECN > Tom Hart (PBP), Jordan Rodgers (Analyst) & Cole Cubelic (Sideline)

OLE MISS							
RUSHING	Att.	Gain	Lost	Net	TD	Long	Avg.
Quinshon Judkins	24	214	0	214	1	60	8.9
Zach Evans	17	208	1	207	1	48	12.2
Jaxson Dart	11	51	7	44	0	21	4.0
Dayton Wade	1	0	2	-2	0	0	-2.0
Totals:	53	473	10	463	2	60	8.7
PASSING	Comp.	Att.	Int	Yds	TDs	Long	Sack
Jaxson Dart	21	36	1	240	1	53	2
RECEIVING	No.	Yds	YAC	TD	Long		
Malik Heath	9	140	59	1	53		
Jonathan Mingo	4	45	22	0	23		
Jordan Watkins	4	28	19	0	11		
Quinshon Judkins	2	27	28	0	25		
Dayton Wade	2	0	2	0	4		
Totals:	21	240	130	1	53		
PUNTING	No.	Yds	Avg.	Long	120	TB	
Fraser Masin	2	68	34.0	37	1	0	
FIELD GOALS	Made	Att.	Long	Kicks			
Jonathan Cruz	2	3	45	45,39x,	32		
ARKANSAS							
RUSHING	Att.	Gain	Lost	Net	TD	Long	Avg.
Raheim Sanders	24	238	6	232	3	68	9.7
KJ Jefferson	8	58	11	47	0	23	5.9
Rashod Dubinion	6	40	0	40	0	13	6.7
AJ Green	5	16	0	16	0	11	3.2
Totals:	43	352	17	335	3	68	7.8
PASSING	Comp.	Att.	Int	Yds	TDs	Long	Sack
KJ Jefferson	17	22	0	168	3	23	1
RECEIVING	No.	Yds	YAC	TD	Long		
Raheim Sanders	5	29	39	0	12		
Matt Landers	3		0	2			
		38			23		
Jadon Haselwood	3	36	30	0	18		
Trey Knox	3	34	13	0	20		
Ketron Jackson Jr.	2	32	0	1	20		
Rashod Dubinion	1	-1	2	0	0		
Totals:	17	168	84	3	23		
DUNTING	N -	WJ -	A.c.	1	120	TO	
PUNTING May Flatabar	No.	Yds	Avg.	Long	120	TB	
Max Fletcher	4	137	34.2	38		0	
Reid Bauer	2	72	36.0	43		0	
Totals:	6	209	34.8	43	5	0	
FIELD GOALS	Made	Att.	Long	Kicks			
Cam Little	made 0	<b>Att.</b>	LUIIY -	47x			
Culli Littic	U	'		41 X			

# GAME 12 ||| at MISSOURI

Arkansas (6-6, 3-5) ..... Missouri (6-6, 3-5).....

**SCORING SUMMARY** 1st 2nd 4th Final Arkansas 7 14 3 3 27 Missouri 10 10 0 29 QTR. TEAM SCORING PLAY 1st MIZ Mevis 40-yd FG, 7-46, 03:16 ARK Jefferson 3-yd rush (#29 C.Little kick), 9-75, 04:08 MIZ Schrader 3-yd rush (#92 H.Mevis kick), 7-75, 02:30 2nd MIZ Cook 9-yd rush (#92 H.Mevis kick), 5-74, 01:38 ARK Landers 27-yd pass from #1 K.Jefferson (Little kick), 12-75, 05:30 MIZ Mevis 27-yd FG, 9-65, 04:00 ARK Sanders 8-yd pass from #1 K.Jefferson (#29 C.Little kick), 11-75, 03:51 MIZ Burden 23-yd pass from Cook (Lovett pass from Cook failed), 10-75, 04:51 3rd MIZ Mevis 29-yd FG, 7-17, 03:19 21-29 ARK Little 46-yd FG, 10-47, 03:49 24-29 4th ARK Little 20-yd FG, 7-51, 02:30

	ARKANSAS	MISSOURI
FIRST DOWNS	22	19
RUSHES-YARDS (NET)	38-113	39-226
PASSING YDS (NET)	212	242
Passes Att-Comp-Int	20-28-1	16-26-1
TOTAL OFFENSE PLAYS-YARDS		468
Fumble Returns-Yards	0-0	0-0
Punt Returns-Yards	1-11	0-0
Kickoff Returns-Yards	0-0	0-0
Interception Returns-Yards	0-0	1-1
Punts (Number-Avg)	4-40.0	4-43.0
Fumbles-Lost	3-1	0-0
Penalties-Yards	2-11	10-61
Penalties-YardsPossession Time	28:19	31:41
Third-Down Conversions	5-12	5-14
Fourth-Down Conversions	0-0	1-1
Red-Zone Scores-Chances	3-3	5-5
Sacks By: Number-Yards		



WR JADON HASELWOOD caught a career-best seven passes for 74 yards in the regular season finale at Missouri. The wideout caught at least three passes in all 12 games during the regular season.

November 25, 2022 | Columbia, Mo.

Faurot Field | Time: 2:30 p.m. | Attendance: 55,710

TV: CBS > Joe McCarthy (PBP), Rick Neuheisel (Analyst) & Sherree Burress (Sideline)

Λ	κ	N		

ARKANSAS							
RUSHING	Att.	Gain	Lost	Net	TD	Long	Avg.
Raheim Sanders	10	48	1	47	0	17	4.7
KJ Jefferson	19	74	36	38	1	13	2.0
Rashod Dubinion	6	28	2	26	0	12	4.3
AJ Green	1	3	0	3	0	3	3.0
Trey Knox	1	0	0	0	0	0	0.0
TEAM	1	0	1	-1	0	0	-1.0
Totals:	38	153	40	113	1	17	3.0
PASSING	Comp.	Att.	Int	Yds	TDs	Long	Sack
KJ Jefferson	20	27	1	212	2	37	7
TEAM	0	1	0	0	0	0	0
Totals:	20	28	1	212	2	37	7
RECEIVING	No.	Yds	YAC	TD	Long		
Jadon Haselwood	7	74	34	0	21		
Matt Landers	4	79	20	1	37		
Trev Knox	4	29	22	0	12		
Raheim Sanders	3	22	11	1	16		
Ketron Jackson Jr.	1	7	6	0	7		
Rashod Dubinion	1			0			
	-	6	6		6		
Totals:	20	213	9	2	37		
PUNTING	No.	Yds	Avg.	Long	120	TB	
Reid Bauer	3	140	46.7	47	1	0	
TEAM	1	20	20.0	20	0	0	
Totals:	4	160	40.0	47	1	0	
FIELD GOALS	Made	Att.	Long	Kicks			
Cam Little	2	2	46	46,20			
MISSOURI							
RUSHING	Att.	Gain	Lost	Net	TD	Long	Avg.
Brady Cook	18	151	13	138	1	37	7.7
Cody Schrader	18	88	1	87	1	29	4.8
Nathaniel Peat	3	2	1	1	0	2	0.3
Totals:	39	241	15	226	2	37	5.8
PASSING	Comp.	Att.	Int	Yds	TDs	Long	Sack
Brady Cook	16	26	0	242	1	55	2
RECEIVING	No.	Yds	YAC	TD	Long		
Dominic Lovett	6	130	49	0	55		
Mookie Cooper	3	45	29	0	24		
Luther Burden	2	30	29	1	23		
Mekhi Miller	2	28	25	0	22		
Cody Schrader	2	-5	1	0	0		
Tauskie Dove	1	14	4	0	14		
Totals:	16	242	137	1	55		
PUNTING	No.	Yds	Avg.	Long	120	ТВ	
Jack Stonehouse	4	172	43.0	50	2	1	
FIELD GOALS	Made	Att.	Long	Kicks			
Harrison Mevis	3	4	40	40,27,29	.55x		
	-			. , ,			

# **AUTOZONE LIBERTY BOWL ||| vs. KANSAS**

Kansas (6-7)	53
Arkansas (7-6)	55

Sta & With	MATERIA 7.	HAN BURY CHARLES	TAK TEN TAKE	Sa but	duntage s	7. TAKTERIK	Para c	total and the	THE TANK OF THE PERSON OF THE
		SCOR	ING	S	JMI	IAN	RY		
		1st	2nd	3rd	4th	0T1	0T2	0T3	Final
Kansa	is .	7	6	7	18	7	8	0	53
Arkan	sas	24	7	7	0	7	8	2	55
2nd 3rd 4th 0T1 0T1 0T2 0T2 0T3	ARK KAN ARK ARK ARK KAN KAN KAN KAN KAN KAN KAN KAN	SCORING PLAY Little 37-yd FG, 10- Thomas 29-yd pas Landers 59-yd pas Washington 17-yd Jefferson 3-yd rus Green 20-yd rush Fairchild 24-yd pass f Dubinion 2-yd rush Thomas 2-yd rush Piepergerdes 36-y Emilien 10-yd pass Grimm 21-yd pass Casey 2-yd pass fr Dubinion 6-yd rush Dubinion pass froi	s from s from cass from h (#29 (#29 C. rom Dar n (#29 d FG, 8 from Dar om Dar n (Little (Casey	Daniel Jeffer om Jef C.Little Little k Niels (Fa C.Little Pieper -44, 02 aniels aniels (Fa kick), son pa pass fi	son (Li ferson e kick), ick), 8 irchild p kick), rgerde :47 (Piepe (Arnolo iepero 2-25	ittle ki (Little , 11-73, -78, 03 bass fro 10-80, s kick) rgerded pass jerdes m Jeff	ck), 2-e kick), 04:11 ::13 m Dani 03:16 , 5-86, es kick from kick), erson)	68, 00:30 1-17, 00:0 els failed), 02:26 ), 7-48, 0 Daniels), 5-25	05 10-75, 03:44 1:38

	VANCAC	ADVANCAC
FIRST DOWNS	KANSAS 31	ARKANSAS
RUSHES-YARDS (NET)		
PASSING YDS (NET)	544	287
Passes Att-Comp-Int	37-56-2	19-29-1
TOTAL OFFENSE PLAYS-YARDS		
Fumble Returns-Yards		
Punt Returns-Yards	0-0	1-3
Kickoff Returns-Yards		
Interception Returns-Yards	1-0	2-17
Punts (Number-Avg)	5-41.2	6-37.0
Fumbles-LostPenalties-Yards	3-1	1-1
Penalties-Yards	4-34	7-61
Possession Time		
Third-Down Conversions	9-17	8-15
Fourth-Down Conversions	1-2	0-0
Red-Zone Scores-Chances		
Sacks By: Number-Yards		



QB KJ JEFFERSON earned his second straight MVP trophy in a bowl game, accounting for four touchdowns while recording his first career game with 200+ passing yards and 100+ rushing yards.

Cam Little

December 28, 2022 | Memphis, Tenn.

Simmons Bank Liberty Bowl Stadium | Time: 4:30 p.m. | Attendance: 52,847 TV: FSPN > Dave O'Brian (PBP) Dan Mullen (Analyst) & Taylor MacGregor (Sideline)

FIELD GOALS	Made	Att.	Long	Kicks			
Max Fletcher	6	222	37.0	44	2	0	
PUNTING	No.	Yds	Avg.	Long	120	ТВ	
Isaiah Sategna Totals:	1 19	2 287	4 131	0 2	2 59		
Harper Cole	1	10	4	0	10		
Nathan Bax	1	11	7	0	11		
Ty Washington	1	17 17	3	1	17 17		
Hudson Henry Bryce Stephens	2 1	13 17	10 0	0	11 17		
Jaedon Wilson	2	47	7	0	30		
Rashod Dubinion	3	19	21	0	8		
Matt Landers	3	121	47	1	59		
RECEIVING AJ Green	<b>No.</b> 4	<b>Yds</b> 30	<b>YAC</b> 28	<b>TD</b> 0	Long 12		
						37	U
PASSING KJ Jefferson	<b>Comp.</b> 19	<b>Att.</b> 29	Int 1	<b>Yds</b> 287	<b>TDs</b> 2	Long 59	Sack 0
Totals:	52	406	12	394	5	35	7.6
Matt Landers	ა 1	15	0	15	0	15	15.0
Raheim Sanders	1	21 17	0	21 17	0	21 12	21.0 5.7
AJ Green Bryce Stephens	13	100	1	99 21	1	35 21	7.6
Rashod Dubinion	20	123	11	112	2	26	5.6
KJ Jefferson	14	130	0	130	2	32	9.3
ARKANSAS RUSHING	Att.	Gain	Lost	Net	TD	Long	Avg.
Owen Piepergerdes	1	1	36	36			
FIELD GOALS	Made	Att.	Long	Kicks			
Totals:	5	206	41.2	53	0	1	
Jalon Daniels	1	48	48.0	48	0	1	
Grayden Addison	4	158	39.5	53	0	0	
PUNTING	No.	Yds	Avg.	Long	120	ТВ	
Totals:	37	544	247	5	45		
Quentin Skinner	1	4	1	0	4		
Douglas Emilien	1	10	0	1	10		
Tanaka Scott	1	20	0	0	20		
Jared Casey Kevin Terry	1	30	U 11	0	30		
Devin Neal	2	23 6	31 0	0 1	15 4		
Ky Thomas	2	35	23	1	29		
Torry Locklin	3	50	37	0	28		
Mason Fairchild	6	80	27	1	24		
Lawrence Arnold	8	119	53	0	35		
RECEIVING Luke Grimm	<b>No.</b> 10	<b>Yds</b> 167	<b>YAC</b> 64	<b>TD</b> 1	Long 45		
iotuis.	31	30		JTT	J	73	3
Jason Bean Totals:	0 37	1 56	0 2	0 544	0 5	0 45	0
Jalon Daniels	37	55	2	544	5	45	3
PASSING	Comp.	Att.	Int	Yds	TDs	Long	Sack
Totals:	34	92	33	59	2	10	1.7
Ky Thomas TEAM	10 1	15 0	4 2	11 -2	1 0	4 0	1.1 -2.0
Jalon Daniels	14	46	25	21	1	10	1.5
Devin Neal	9	31	2	29	0	7	3.2
RUSHING	Att.	Gain	Lost	Net	TD	Long	Avg.
KANSAS							
TV: ESPN > Dave O'E	oriali (FDF),	Dali Mui	ieii (Alidi	ysi) & idyi	OI MIGCO	negor (2)	ideime)

37

## TEAM **STATISTICS**

	ARK	OPP
Scoring	423	398
Points per game	32.5	30.6
Points Off Turnovers	57	45
First Downs	311	295
Rushing	167	112
Passing	126	156
Penalty	18	27
Rushing Yardage	3075	2216
Yards gained rushing	3423	2578
Yards lost rushing	348	362
Rushing attempts	605	487
Average per rush	5.1	4.6
Average per game	236.5	170.5
TDs Rushing	27	26
Passing Yardage	3039	3831
Comp-Att-Int	231-357-7	275-449-9
Average per pass	8.5	8.5
Average per catch	13.2	13.9
Average per game	233.8	294.7
TDs Passing	26	24
Total offense	6114	6047
Total plays	962	936
Average per play	6.4	6.5
Average per game	470.3	465.2
Kick returns: #-Yards	9-161	9-194
Punt returns: #-Yards	16-152	10-144
Int returns: #-Yards	9-83	7-22
Kick return average	17.9	21.6
Punt return average	9.5	14.4
Int return average	9.2	3.1
Fumbles-Lost	22-11	27-9
Penalties-Yards	83-722	93-767
Average per game	55.5	59.0
Punts-Yards	63-2497	57-2405
Average per punt	39.6	42.2
Net punt average	35.7	39.3
Kickoffs-Yards	75-4835	74-4495
Average per kick	64.5	60.7
Net kick average	40.1	38.6
Time of possession / game	29:21	31:53
3rd-down conversion	89/194	86/191
3rd-down pct	46%	45%
4rd-down conversion	9/20	12/22
4rd-down pct	45%	55%
· · · · · · · · · · · · · · · · · · ·		
Sacks by-Yards	42-250	31-221
Misc Yards	0	0
Touchdowns scored	54	51
Field goals - attempts	13-16	15-24
On-Side kicks	0-0	2-6
Red-zone scores	(49-59) 83%	(47-54) 87%
Red-zone touchdowns	(39-59) 66%	(35-54) 65%
PAT-attempts	(50-50) 100%	(37-40) 93%
2-point conversion-attempts	(3-5) 60%	(5-12) 42%
Attendance	512087	260821
Games / Avg per game	7/73155	4/65205
Neutral site games	1	2/58214

### Score by Periods

Team	1st	2nd	3rd	4th	ОТ	тот
Arkansas	90	131	83	102	17	423
Opponents	81	107	91	104	15	398

## **ARKANSAS** GAME-BY-GAME STATISTICS

			Rushii	ng		ı	Receiv	ing		Pa	ssing			Kie	k Re	tur	ns	Pu	nt Re	tuı	'ns	tot
Date	Opponent	no.	yds	td	lg	no.	yds	td	lg	cmp-att-int	yds	td	lg	no.	yds	td	lg	no.	yds	td	lg	off
09/03/2022	Cincinnati	45	224	1	37	18	223	3	32	18-26-0	223	3	32	1	16	0	16	1	3	0	3	447
09/10/2022	South Carolina	65	295	5	47	18	162	1	23	18-21-0	162	1	23	1	34	0	34	2	10	0	13	457
09/17/2022	Missouri St.	36	212	2	43	19	385	2	73	19-31-1	385	2	73	1	34	0	34	3	105	1	82	597
09/24/2022	vs Texas A&M	54	244	1	26	12	171	2	56	12-19-0	171	2	56	0	0	0	0	2	-1	0	0	415
10/01/2022	Alabama	51	187	2	26	17	190	1	36	17-34-0	190	1	36	0	0	0	0	1	13	0	13	377
10/08/2022	at Mississippi St.	44	241	1	52	10	242	1	68	10-23-2	242	1	68	1	-2	0	1	1	-3	0	0	483
10/15/2022	at BYU	42	277	2	64	29	367	5	39	29-40-0	367	5	39	0	0	0	0	0	0	0	0	644
10/29/2022	at Auburn	47	276	4	76	17	244	1	56	17-25-0	244	1	56	0	0	0	0	0	0	0	0	520
11/05/2022	Liberty	42	144	0	28	23	284	2	36	23-37-2	284	2	36	3	41	0	19	1	-3	0	0	428
11/12/2022	LSU	46	133	0	17	12	116	1	40	12-22-0	116	1	40	0	0	0	0	3	14	0	14	249
11/19/2022	Ole Miss	43	335	3	68	17	168	3	23	17-22-0	168	3	23	0	0	0	0	0	0	0	0	503
11/25/2022	at Missouri	38	113	1	17	20	200	2	37	20-28-1	200	2	37	0	0	0	0	1	11	0	11	313
12/28/2022	vs Kansas	52	394	5	35	19	287	2	59	19-29-1	287	2	59	2	38	0	22	1	3	0	3	681
Arkansas		605	3075	27	76	231	3039	26	73	231-357-7	3039	26	73	9	161	0	34	16	152	1	82	6114
Opponents		487	2216	26	77	275	3831	24	64	275-449-9	3831	24	64	9	194	0	33	10	144	0	45	6047

### **Arkansas Averages**

Games	Avg/ rush	Avg/ catch	Pass effic	KR avg	PR avg	All purpose avg/game	Total offense avg/game
13	5.1	13.2	156.3	17.9	9.5	500.8	470.3

			7	Tackle:	S	Sacks	Fu	mble	Pass	Defe	ıse	blkd	PAT a	ttem	ots		off	
Date	Opponent	ua	а	total	tfl-yds	no-yds	ff	fr-yds	int-yds	qbh	brup	kick	kick	rush	rcv	saf	t/o	pts
09/03/2022	Cincinnati	36	38	74	8.0-35	3-28	2	1-2	1-51	4	2	0	4-4	0	0	0	7	31
09/10/2022	South Carolina	36	24	60	8.0-57	6-51	5	25	1-0	6	3	0	6-6	0	0	1	7	44
09/17/2022	Missouri St.	34	38	72	9.0-53	8-48	0	0-0	0-0	5	5	0	5-5	0	0	0	0	38
09/24/2022	vs Texas A&M	25	24	49	5.0-27	3-21	1	0-0	0-0	4	3	0	3-3	0	0	0	0	21
10/01/2022	Alabama	26	34	60	4.0-10	1-4	1	0-0	13	3	2	0	2-2	0	0	0	0	26
10/08/2022	at Mississippi St.	27	76	103	0.0-0	0-0	0	0-0	0-0	1	9	0	2-2	0	0	0	0	17
10/15/2022	at BYU	33	28	61	3.0-5	0-0	2	2-0	1-0	5	1	0	7-7	0	0	0	14	52
10/29/2022	at Auburn	50	10	60	6.0-21	3-15	0	0-0	0-0	2	3	1	5-5	0	0	0	0	41
11/05/2022	Liberty	24	44	68	9.0-17	4-11	0	0-0	1-0	2	4	1	0-0	1	0	1	8	19
11/12/2022	LSU	30	48	78	8.0-43	7-41	1	1-2	1-5	1	4	0	1-1	0	0	0	0	10
11/19/2022	Ole Miss	46	34	80	6.0-10	2-2	1	2-0	1-13	4	2	0	6-6	0	0	0	7	42
11/25/2022	at Missouri	41	18	59	6.0-20	2-13	0	0-0	0-0	0	6	0	3-3	0	0	0	0	27
12/28/2022	vs Kansas	45	28	73	7.0-34	3-16	1	1-0	2-17	3	2	0	6-6	0	2	0	14	55
Arkansas		453	444	897	79.0-332	42-250	14	91	9-83	40	46	2	50-50	1	2	2	57	423
Opponents		503	534	1037	84.0-335	31-221	11	11-58	7-22	17	44	2	37-40	0	5	0	45	398

					Punt	ing					Field	d Goa	ls		Kic	koffs		
Date	Opponent	no.	yds	avg	long	blkd	tb	fc	50+	i20	md-att	long	blkd	no.	yds	avg	tb	ob
09/03/2022	Cincinnati	6	231	38.5	50	0	1	1	1	1	1-1	32	0	6	390	65.0	5	0
09/10/2022	South Carolina	3	107	35.7	40	0	0	2	0	2	0-1	0	0	7	449	64.1	5	0
09/17/2022	Missouri St.	3	113	37.7	47	0	0	2	0	1	1-1	27	0	7	455	65.0	6	0
09/24/2022	vs Texas A&M	6	218	36.3	47	0	0	2	0	2	0-1	0	0	4	260	65.0	4	0
10/01/2022	Alabama	8	340	42.5	51	0	0	2	2	1	2-2	34	0	5	325	65.0	5	0
10/08/2022	at Mississippi St.	4	164	41.0	53	0	0	0	1	1	1-1	51	0	4	253	63.3	1	1
10/15/2022	at BYU	1	62	62.0	62	0	0	0	1	1	1-1	34	0	9	585	65.0	9	0
10/29/2022	at Auburn	3	129	43.0	78	0	0	0	1	1	2-2	37	0	8	520	65.0	8	0
11/05/2022	Liberty	6	265	44.2	55	1	1	1	2	2	1-1	50	0	2	130	65.0	1	0
11/12/2022	LSU	7	277	39.6	52	0	1	2	1	3	1-1	28	0	3	193	64.3	2	0
11/19/2022	Ole Miss	6	209	34.8	43	0	0	4	0	5	0-1	0	0	7	440	62.9	6	0
11/25/2022	at Missouri	4	160	40.0	47	1	0	0	0	1	2-2	46	0	6	390	65.0	6	0
12/28/2022	vs Kansas	6	222	37.0	44	0	0	3	0	2	1-1	37	0	7	445	63.6	6	0
Arkansas		63	2497	39.6	78	2	3	19	9	23	13-16	51	0	75	4835	64.5	64	1
Opponents		57	2405	42.2	64	1	3	19	12	19	15-24	46	1	74	4495	60.7	50	4

## **OPPONENT** GAME-BY-GAME STATISTICS

			Rushir	ng		ı	Receiv	ing		Pas	ssing			Kie	k Re	tur	ns	Pur	nt Re	tui	'ns	tot
Date	Opponent	no.	yds	td	lg	no.	yds	td	lg	cmp-att-int	yds	td	lg	no.	yds	td	lg	no.	yds	td	lg	off
09/03/2022	Cincinnati	31	113	1	35	26	325	2	35	26-43-1	325	2	35	1	29	0	29	2	37	0	30	438
09/10/2022	South Carolina	29	40	3	14	24	377	1	64	24-39-1	377	1	64	2	55	0	31	0	0	0	0	417
09/17/2022	Missouri St.	32	52	2	24	24	357	1	47	24-43-0	357	1	47	0	0	0	0	1	18	0	18	409
09/24/2022	vs Texas A&M	34	195	1	63	11	151	1	32	11-21-0	151	1	32	0	0	0	0	0	0	0	0	346
10/01/2022	Alabama	42	317	5	77	11	238	2	53	11-22-1	238	2	53	0	0	0	0	3	77	0	45	555
10/08/2022	at Mississippi St.	36	162	3	30	32	406	3	38	32-49-0	406	3	38	2	64	0	33	2	7	0	12	568
10/15/2022	at BYU	30	115	2	14	26	356	3	37	26-41-1	356	3	37	0	0	0	0	1	5	0	5	471
10/29/2022	at Auburn	38	183	2	41	24	285	1	49	24-33-0	285	1	49	0	0	0	0	0	0	0	0	468
11/05/2022	Liberty	38	91	0	12	15	224	3	42	15-25-1	224	3	42	1	21	0	21	1	0	0	0	315
11/12/2022	LSU	51	200	1	32	8	86	0	26	8-15-1	86	0	26	1	18	0	18	0	0	0	0	286
11/19/2022	Ole Miss	53	463	2	60	21	240	1	53	21-36-1	240	1	53	1	0	0	0	0	0	0	0	703
11/25/2022	at Missouri	39	226	2	37	16	242	1	55	16-26-0	242	1	55	0	0	0	0	0	0	0	0	468
12/28/2022	vs Kansas	34	59	2	10	37	544	5	45	37-56-2	544	5	45	1	7	0	7	0	0	0	0	603
Opponents		487	2216	26	77	275	3831	24	64	275-449-9	3831	24	64	9	194	0	33	10	144	0	45	6047
Arkansas		605	3075	27	76	231	3039	26	73	231-357-7	3039	26	73	9	161	0	34	16	152	1	82	6114

**Opponents Averages** 

Game	Avg/ rush	Avg/ catch	Pass effic	KR avg	PR avg	All purpose avg/game	Total offense avg/game
1	3 4.6	13.9	146.5	21.6	14.4	492.8	465.2

			7	ackle	5	Sacks	Fu	ımble	Pass	Defe	nse	blkd	PAT a	ttemp	ots		off	
Date	Opponent	ua	а	total	tfl-yds	no-yds	ff	fr-yds	int-yds	qbh	brup	kick	kick	rush	rcv	saf	t/o	pts
09/03/2022	Cincinnati	43	30	73	9.0-29	2-19	1	1-0	0-0	0	2	0	3-3	0	0	0	3	24
09/10/2022	South Carolina	41	66	107	4.0-16	2-12	0	0-0	0-0	1	2	0	1-2	0	1	0	0	30
09/17/2022	Missouri St.	27	48	75	2.0-5	0-0	2	2-0	1-1	2	0	0	3-3	0	0	0	10	27
09/24/2022	vs Texas A&M	41	40	81	5.0-19	2-12	1	1-15	0-0	0	4	0	2-2	0	0	0	6	23
10/01/2022	Alabama	40	52	92	9.0-44	3-24	1	1-0	0-0	0	5	0	7-7	0	0	0	0	49
10/08/2022	at Mississippi St.	26	56	82	4.0-13	2-11	0	0-0	2-7	4	3	0	4-5	0	0	0	6	40
10/15/2022	at BYU	42	38	80	1.0-1	0-0	1	1-0	0-0	2	5	0	3-4	0	1	0	0	35
10/29/2022	at Auburn	45	24	69	5.0-24	3-18	1	1-0	0-0	1	3	0	3-3	0	0	0	3	27
11/05/2022	Liberty	40	46	86	14.0-57	4-32	0	0-0	2-13	0	7	1	3-3	0	0	0	7	21
11/12/2022	LSU	44	28	72	9.0-53	5-46	2	2-0	0-0	3	4	0	1-1	0	0	0	0	13
11/19/2022	Ole Miss	28	44	72	8.0-21	1-11	0	0-0	0-0	1	2	0	1-1	0	1	0	0	27
11/25/2022	at Missouri	44	16	60	10.0-41	7-36	1	1-6	1-1	0	2	1	2-2	0	0	0	3	29
12/28/2022	vs Kansas	42	46	88	4.0-12	0-0	1	1-37	1-0	3	5	0	4-4	0	2	0	7	53
Opponents		503	534	1037	84.0-335	31-221	11	11-58	7-22	17	44	2	37-40	0	5	0	45	398
Arkansas	_	453	444	897	79.0-332	42-250	14	91	9-83	40	46	2	50-50	1	2	2	57	423

					Punt	ing					Field	d Goa	ls		Kic	koffs		
Date	Opponent	no.	yds	avg	long	blkd	tb	fc	<b>50</b> +	i20	md-att	long	blkd	no.	yds	avg	tb	ob
09/03/2022	Cincinnati	4	185	46.3	54	0	0	2	2	2	1-3	26	0	5	325	65.0	4	0
09/10/2022	South Carolina	3	104	34.7	44	0	0	0	0	0	1-1	28	0	5	264	52.8	3	0
09/17/2022	Missouri St.	8	380	47.5	64	0	1	3	4	3	2-2	31	0	6	371	61.8	3	0
09/24/2022	vs Texas A&M	5	218	43.6	47	0	0	2	0	1	1-2	31	0	5	325	65.0	5	0
10/01/2022	Alabama	3	137	45.7	49	0	0	2	0	1	0-1	0	0	8	515	64.4	7	0
10/08/2022	at Mississippi St.	3	131	43.7	46	0	0	0	0	1	0-1	0	0	7	452	64.6	6	0
10/15/2022	at BYU	2	86	43.0	44	0	0	1	0	1	0-0	0	0	6	375	62.5	6	0
10/29/2022	at Auburn	5	206	41.2	55	0	0	2	2	3	2-4	46	1	6	231	38.5	1	2
11/05/2022	Liberty	7	251	35.9	47	1	0	4	0	3	0-0	0	0	5	320	64.0	2	0
11/12/2022	LSU	6	261	43.5	52	0	0	2	2	1	2-2	38	0	4	256	64.0	2	1
11/19/2022	Ole Miss	2	68	34.0	37	0	0	0	0	1	2-3	45	0	4	240	60.0	2	1
11/25/2022	at Missouri	4	172	43.0	50	0	1	0	1	2	3-4	40	0	7	455	65.0	7	0
12/28/2022	vs Kansas	5	206	41.2	53	0	1	1	1	0	1-1	36	0	6	366	61.0	2	0
Opponents		57	2405	42.2	64	1	3	19	12	19	15-24	46	1	74	4495	60.7	50	4
Arkansas		63	2497	39.6	78	2	3	19	9	23	13-16	51	0	75	4835	64.5	64	1

## **TEAM COMPARISON** GAME-BY-GAME STATISTICS

			First D	owns		Rushing	Passing		Total Offense	Return	Turn-
Opponent	Score	Total	Rush	Pass	Pen	Number-Yards	Comp-AttInt	Yards	Plays-Yards	Yards	Overs
Cincinnati	31-24	23 / 24	11 / 7	11 / 15	1/2	45-224 / 31-113	18-26-0 / 26-43-1	223 / 325	71-447 / 74-438	72 / 66	1/2
South Carolina	44-30	28 / 23	20/5	7 / 13	1/5	65-295 / 29-40	18-21-0 / 24-39-1	162 / 377	86-457 / 68-417	39 / 55	0/3
Missouri St.	38-27	22 / 21	10/5	11 / 14	1/2	36-212 / 32-52	19-31-1 / 24-43-0	385 / 357	67-597 / 75-409	139 / 19	3/0
Texas A&M	21-23	24 / 16	17 / 7	7/7	0/2	54-244 / 34-195	12-19-0 / 11-21-0	171 / 151	73-415 / 55-346	-1 / 15	1/0
Alabama	26-49	27 / 17	14/9	9/7	4/1	51-187 / 42-317	17-34-0 / 11-22-1	190 / 238	85-377 / 64-555	10 / 77	1/1
Mississippi St.	17-40	18 / 33	11 / 10	7 / 17	0/6	44-241 / 36-162	10-23-2 / 32-49-0	242 / 406	67-483 / 85-568	-5 / 78	2/0
BYU	52-35	34 / 27	14 / 7	18 / 16	2/4	42-277 / 30-115	29-40-0 / 26-41-1	367 / 356	82-644 / 71-471	0/5	1/3
Auburn	41-27	23 / 20	10/9	11 / 11	2/0	47-276 / 38-183	17-25-0 / 24-33-0	244 / 285	72-520 / 71-468	0/0	1/0
Liberty	19-21	22 / 17	10/9	11/8	1/0	42-144 / 38-91	23-37-2 / 15-25-1	284 / 224	79-428 / 63-315	38 / 34	2/1
LSU	10-13	15 / 15	11 / 11	4/4	0/0	46-133 / 51-200	12-22-0 / 8-15-1	116 / 86	68-249 / 66-286	21 / 18	2/2
Ole Miss	42-27	24 / 32	12 / 21	9/8	3/3	43-335 / 53-463	17-22-0 / 21-36-1	168 / 240	65-503 / 89-703	13 / 0	0/3
Missouri	27-29	22 / 19	9/7	11 / 11	2/1	38-113 / 39-226	20-28-1 / 16-26-0	200 / 242	66-313 / 65-468	11 / 7	2/0
Kansas	55-53	29 / 31	18 / 5	10 / 25	1/1	52-394 / 34-59	19-29-1 / 37-56-2	287 / 544	81-681 / 90-603	58 / 44	2/3
Totals	423-398	311 / 295	167 / 112	126 / 156	18 / 27	605-3075 / 487-2216	231-357-7 / 275-449-9	3039 / 3831	962-6114 / 936-6047	395 / 418	18 / 18

	3rd Down	4th Down	Time of	TOP	Avg	Avg	Avg	Punting	Penalties	
Opponents	Conversion	Conversion	Possession	Margin	Yds/Rush	Yds/Pass	Yds/Play	Number-Avg	Number-Yards	Sacks
Cincinnati	8-16 / 8-16	0-0 / 1-1	28:36 / 31:24	-02:48	5.0 / 3.6	8.6 / 7.6	6.3 / 5.9	6-38.5 / 4-46.3	7-63.0 / 10-65.0	3/2
South Carolina	9-16 / 3-10	2-3 / 1-2	34:38 / 25:22	09:16	4.5 / 1.4	7.7 / 9.7	5.3 / 6.1	3-35.7 / 3-34.7	10-121.0 / 5-41.0	6/2
Missouri St.	5-13 / 7-18	1-2 / 1-1	24:09 / 35:51	-11:42	5.9 / 1.6	12.4 / 8.3	8.9 / 5.5	3-37.7 / 8-47.5	6-58.0 / 8-63.0	8/0
Texas A&M	6-15 / 4-12	2-2 / 0-0	31:30 / 29:26	02:04	4.5 / 5.7	9.0 / 7.2	5.7 / 6.3	6-36.3 / 5-43.6	3-30.0 / 9-65.0	3/2
Alabama	5-17 / 9-14	0-1 / 0-2	33:22 / 26:38	06:44	3.7 / 7.5	5.6 / 10.8	4.4 / 8.7	8-42.5 / 3-45.7	6-31.0 / 10-101.0	1/3
Mississippi St.	8-16 / 5-13	0-3 / 3-4	24:19 / 35:41	-11:22	5.5 / 4.5	10.5 / 8.3	7.2 / 6.7	4-41.0 / 3-43.7	10-84.0 / 4-45.0	0/2
BYU	12-15 / 7-13	0-1 / 1-3	31:13 / 28:47	02:26	6.6 / 3.8	9.2 / 8.7	7.9 / 6.6	1-62.0 / 2-43.0	7-98.0 / 4-50.0	0/0
Auburn	8-14 / 11-19	0-0 / 0-0	29:50 / 30:10	-00:20	5.9 / 4.8	9.8 / 8.6	7.2 / 6.6	3-43.0 / 5-41.2	10-53.0 / 7-55.0	3/3
Liberty	4-16 / 7-15	4-6 / 0-1	29:22 / 30:38	-01:16	3.4 / 2.4	7.7 / 9.0	5.4 / 5.0	6-44.2 / 7-35.9	6-36.0 / 3-27.0	4/4
LSU	6-17 / 4-14	0-2 / 1-2	27:16 / 32:44	-05:28	2.9 / 3.9	5.3 / 5.7	3.7 / 4.3	7-39.6 / 6-43.5	2-15.0 / 7-44.0	7/5
Ole Miss	5-12 / 7-16	0-0 / 2-3	29:50 / 30:10	-00:20	7.8 / 8.7	7.6 / 6.7	7.7 / 7.9	6-34.8 / 2-34.0	7-61.0 / 12-116.0	2/1
Missouri	5-12 / 5-14	0-0 / 1-1	28:19 / 31:41	-03:22	3.0 / 5.8	7.1 / 9.3	4.7 / 7.2	4-40.0 / 4-43.0	2-11.0 / 10-61.0	2/7
Kansas	8-15 / 9-17	0-0 / 1-2	29:05 / 45:55	-16:50	7.6 / 1.7	9.9 / 9.7	8.4 / 6.7	6-37.0 / 5-41.2	7-61.0 / 4-34.0	3/0
Totals	89-194 / 86-191	9-20 / 12-22	381:29 / 414:27	-32:58	5.1 / 4.6	8.5 / 8.5	6.4 / 6.5	63-39.6 / 57-42.2	83-722.0 / 93-767.0	42 / 31

Note: Game totals are displayed in the format TEAM/OPPONENT for each category

### **ARKANSAS INDIVIDUAL STATISTICS**

### Rushing

Player	gp	att	gain	loss	net	avg	td	lg	avg/g
Raheim Sanders	13	222	1487	44	1443	6.5	10	76	111.0
KJ Jefferson	11	158	815	175	640	4.1	9	32	58.2
AJ Green	13	87	422	10	412	4.7	3	35	31.7
Rashod Dubinion	13	71	321	28	293	4.1	5	26	22.5
Malik Hornsby	8	31	216	44	172	5.5	0	52	21.5
Dominique Johnson	4	8	43	0	43	5.4	0	12	10.8
Matt Landers	13	2	21	0	21	10.5	0	15	1.6
Bryce Stephens	13	1	21	0	21	21.0	0	21	1.6
Ketron Jackson Jr.	12	1	19	0	19	19.0	0	19	1.6
Cade Fortin	3	7	33	16	17	2.4	0	17	5.7
James Jointer, Jr.	1	3	9	0	9	3.0	0	4	9.0
Jadon Haselwood	12	8	16	9	7	0.9	0	8	0.6
Team	13	5	0	22	-22	-4.4	0	0	-1.7
Total	13	605	3423	348	3075	5.1	27	76	236.5
Opponents	13	487	2578	362	2216	4.6	26	77	170.5

### **Passing**

Player	gp	effic	comp-att-int	pct	yds	td	lg	avg/g
KJ Jefferson	11	164.9	204-300-5	68.0	2636	24	73	239.6
Cade Fortin	3	98.8	14-29-0	48.3	135	1	40	45.0
Malik Hornsby	8	128.9	13-27-2	48.1	268	1	68	33.5
Team	13	0.0	0-1-0	0.0	0	0	0	0.0
Total	13	156.3	231-357-7	64.7	3039	26	73	233.8
Opponents	13	146.5	275-449-9	61.2	3831	24	64	294.7

### Receiving

Player	gp	no.	yds	avg	td	lg	avg/g
Jadon Haselwood	12	59	704	11.9	3	68	58.7
Matt Landers	13	47	901	19.2	8	59	69.3
Raheim Sanders	13	28	271	9.7	2	73	20.8
Trey Knox	12	26	287	11.0	5	36	23.9
Ketron Jackson Jr.	12	16	277	17.3	3	64	23.1
Warren Thompson	9	12	178	14.8	2	56	19.8
Rashod Dubinion	13	12	108	9.0	1	29	8.3
Bryce Stephens	13	9	109	12.1	1	54	8.4
AJ Green	13	6	75	12.5	0	30	5.8
Hudson Henry	10	4	27	6.8	0	11	2.7
Nathan Bax	11	3	16	5.3	0	11	1.5
Jaedon Wilson	8	3	49	16.3	0	30	6.1
Malik Hornsby	8	2	8	4.0	0	9	1.0
Isaiah Sategna	4	2	12	6.0	0	10	3.0
Harper Cole	12	1	10	10.0	0	10	0.8
Ty Washington	5	1	17	17.0	1	17	3.4
Total	13	231	3039	13.2	26	73	233.8
Opponents	13	275	3831	13.9	24	64	294.7

## **ARKANSAS INDIVIDUAL STATISTICS**

### Scoring

				PAT					
Player	td	fg	kick	rush	rcv	pass	dxp	saf	pts
Cam Little	-	13-16	50-50	-	-	-	-	-	89
Raheim Sanders	12	-	-	1	-	-	-	-	74
KJ Jefferson	9	-	-	-	-	2	-	-	54
Matt Landers	8	-	-	-	-	-	-	-	48
Rashod Dubinion	6	-	-	-	1	-	-	-	38
Trey Knox	5	-	-	-	-	-	-	-	30
Jadon Haselwood	3	-	-	-	-	-	-	-	18
AJ Green	3	-	-	-	-	-	-	-	18
Ketron Jackson Jr.	3	-	-	-	-	-	-	-	18
Warren Thompson	2	-	-	-	-	-	-	-	12
Bryce Stephens	2	-	-	-	-	-	-	-	12
Ty Washington	1	-	-	-	-	-	-	-	6
Jaedon Wilson	-	-	-	-	1	-	-	-	2
Total	54	13-16	50-50	1	2	2	0	2	423
Opponents	51	15-24	37-40	0	5	5	0	0	398

### **Field Goals**

Player	fg	pct.	01-19	20-29	30-39	40-49	50-99	lg	blk
Cam Little	13-16	81.3	0-0	5-5	5-5	1-3	2-3	51	0
Opponents	15-24	62.5	0-0	7-8	5-6	3-6	0-4	46	1

### **FG** Sequence

Team Name	Arkansas	Opponents
Cincinnati	(32)	25,48,(26)
South Carolina	50	(28)
Missouri St.	(27)	(28),(31)
Texas A&M	42	(31),53
Alabama	(22),(34)	53
Mississippi St.	(51)	40
BYU	(34)	
Auburn	(27),(37)	46,(46),(24),52
Liberty	(50)	
LSU	(28)	(38),(29)
Ole Miss	47	(45),39,(32)
Missouri	(46),(20)	(40),(27),(29),55
Kansas	(37)	(36)

Numbers in (parentheses) indicate field goal was made

### **Total Offense**

Player	g	plays	rush	pass	total	avg/g
KJ Jefferson	11	458	640	2636	3276	297.8
Raheim Sanders	13	222	1443	0	1443	111.0
Malik Hornsby	8	58	172	268	440	55.0
AJ Green	13	87	412	0	412	31.7
Rashod Dubinion	13	71	293	0	293	22.5
Cade Fortin	3	36	17	135	152	50.7
Dominique Johnson	4	8	43	0	43	10.8
Matt Landers	13	2	21	0	21	1.6
Bryce Stephens	13	1	21	0	21	1.6
Ketron Jackson Jr.	12	1	19	0	19	1.6
James Jointer, Jr.	1	3	9	0	9	9.0
Jadon Haselwood	12	8	7	0	7	0.6
Team	13	0	-22	0	-22	-1.7
Total	13	962	3075	3039	6114	470.3
Opponents	13	936	2216	3831	6047	465.2

### **Punting**

Player	no.	yds	avg	lg	tb	fc	i20	50+	blk
Max Fletcher	38	1424	37.5	51	1	14	14	3	0
Reid Bauer	23	1025	44.6	78	2	5	9	6	0
Team	2	48	24.0	0	0	0	0	0	2
Total	63	2497	39.6	78	3	19	23	9	2
Opponents	57	2405	42.2	64	3	19	19	12	1

### **Kickoffs**

Player	no.	yds	avg	tb	ob	retn	net	ydln
Jake Bates	75	4835	64.5	64	1			
	1	4835	:	:	:	:	40.1	:
Opponents	74	4495	60.7	50	4	11	38.6	26

				CAN	IE_DV	-CAL	AE O	CEEN	ICIV	EII	NIE C	• K I A 1	ne	
GAME-BY-GAME OFFENSIVE LINE SNAPS														
Player	Total	CIN	SC	MSU	A&M	ALA	MSU	BYU	AUB	LIB	LSU	OM	MIZ	KU
Brady Latham	983	73	88	67	73	89	67	85	70	82	69	68	67	85
Beaux Limmer	983	73	88	67	73	89	61	85	76	82	69	68	67	85
Luke Jones	971	73	88	67	73	89	64	85	70	82	69	68	58	85
Dalton Wagner	902	73	79	67	73	89	67	85	70	82	-	65	67	85
Ricky Stromberg	898	73	88	67	73	89	67	85	70	82	69	68	67	-
Ty'Kieast Crawford	114	0	9	0	0	0	9	-	6	0	69	3	9	9
E'Marion Harris	82	-	-	-	-	-	-	-	6	-	-	-	-	76
Devon Manuel	6	-	-	-	-	-	-	-	6	-	-	-	-	-
Jalen St. John	6	0	0	0	0	0	0	0	6	0	-	-	-	-
Patrick Kutas	1	0	0	0	0	1	0	0	0	0	0	0	-	-



### All Purpose

Player	g	rush	rcv	pr	kr	ir	total	avg/g
Raheim Sanders	13	1443	271	0	0	0	1714	131.8
Matt Landers	13	21	901	0	0	0	922	70.9
Jadon Haselwood	12	7	704	0	0	0	711	59.3
KJ Jefferson	11	640	0	0	0	0	640	58.2
AJ Green	13	412	75	0	127	0	614	47.2
Rashod Dubinion	13	293	108	3	0	0	404	31.1
Ketron Jackson Jr.	12	19	277	0	0	0	296	24.7
Trey Knox	12	0	287	0	0	0	287	23.9
Bryce Stephens	13	21	109	149	0	0	279	21.5
Malik Hornsby	8	172	8	0	0	0	180	22.5
Warren Thompson	9	0	178	0	0	0	178	19.8
Jaedon Wilson	8	0	49	0	0	0	49	6.1
Dwight McGlothern	13	0	0	0	0	48	48	3.7
Dominique Johnson	4	43	0	0	0	0	43	10.8
Bumper Pool	11	0	0	0	34	0	34	3.1
Hudson Henry	10	0	27	0	0	0	27	2.7
Cade Fortin	3	17	0	0	0	0	17	5.7
Ty Washington	5	0	17	0	0	0	17	3.4
Quincey McAdoo	9	0	0	0	0	17	17	1.9
Nathan Bax	11	0	16	0	0	0	16	1.5
Drew Sanders	12	0	0	0	0	13	13	1.1
Isaiah Sategna	4	0	12	0	0	0	12	3.0
Harper Cole	12	0	10	0	0	0	10	0.8
James Jointer, Jr.	1	9	0	0	0	0	9	9.0
Latavious Brini	13	0	0	0	0	5	5	0.4
Ricky Stromberg	12	0	-4	0	0	0	-4	-0.3
Brady Latham	12	0	-6	0	0	0	-6	-0.5
Team	13	-22	0	0	0	0	-22	-1.7
Total	13	3075	3039	152	161	83	6510	500.8
Opponents	13	2216	3831	144	194	22	6407	492.8

### **Punt Returns**

Player	no.	yds	avg	td	lg
Bryce Stephens	15	149	9.9	1	82
Rashod Dubinion	1	3	3.0	0	3
Total	16	152	9.5	1	82
Opponents	10	144	14.4	0	45

### Interceptions

Player	no.	yds	avg	td	lg
Dwight McGlothern	4	48	12.0	0	51
Quincey McAdoo	2	17	8.5	0	17
Hudson Clark	1	0	0.0	0	0
Latavious Brini	1	5	5.0	0	5
Drew Sanders	1	13	13.0	0	13
Total	9	83	9.2	0	51
Opponents	7	22	3.1	0	13

### **Kick Returns**

Player	no.	yds	avg	td	lg
AJ Green	8	127	15.9	0	34
Bumper Pool	1	34	34.0	0	34
Total	9	161	17.9	0	34
Opponents	9	194	21.6	0	33

#### **Fumble Returns**

ruilible ketul	115				
Player	no.	yds	avg	td	lg
Latavious Brini	2	2	1.0	0	2
Jordan Domineck	1	2	2.0	0	2
Harper Cole	1	0	0.0	0	0
Dwight McGlothern	1	0	0.0	0	0
Drew Sanders	1	0	0.0	0	0
Chris Paul Jr.	1	0	0.0	0	0
Hudson Clark	2	-5	-2.5	0	0
Total	9	-1	-0.1	0	2
Opponents	11	58	5.3	1	37

# **ARKANSAS DEFENSIVE** STATISTICS

				Ta	ckles		Sacks	Pass	defen	se	Fumb	les	blk	d
##	Player	gp	ua	а	tot	tfl/yds	no-yds	int-yds	brup	qbh	fr-yds	ff	kick	saf
42	Drew Sanders	12	40	63	103	13.5-51	9.5-45	1-13	5	6	1-0	3		╗
10	Bumper Pool	11	37	55	92	4.5-20	2-16		3	5				
15	Simeon Blair	13	42	31	73	2-8			5					╗
17	Hudson Clark	13	33	34	67	4-9		1-0	11		25	2		
27	Chris Paul Jr.	13	38	24	62	8-38	4-31			3	1-0	1		╗
7	Latavious Brini	13	32	23	55	4-8		1-5	1	1	2-2	1		
3	Dwight McGlothern	13	43	9	52	1-5		4-48	10		1-0	2		╗
8	Jayden Johnson	12	18	17	35	2.5-13	1.5-8			3		1		
56	Zach Williams	13	11	23	34	6.5-35	4.5-32			6				╗
14	Jordan Domineck	13	19	15	34	9.5-61	7.5-55				1-2	2		
5	Cameron Ball	13	9	22	31	2.5-7	1-4			1		1		$\Box$
24	Quincey McAdoo	9	20	10	30	1-1	1-1	2-17	4				1	
2	Myles Slusher	6	18	10	28	5-13	2-6		1	2				$\Box$
99	Terry Hampton	13	7	18	25	3.5-12	2-10		1					
19	Khari Johnson	10	10	15	25				1					╗
40	Landon Jackson	13	9	14	23	3.5-24	3-23		1	2		1	1	
50	Eric Gregory	13	8	11	19	4-14	2-11			4				$\Box$
33	Isaiah Nichols	12	8	8	16	1-4			1	2				
4	Malik Chavis	12	7	8	15									╗
18	Trent Gordon	12	7	7	14									
58	Jashaud Stewart	10	8	6	14	2.5-8	2-8		1	1				╗
36	Jordan Crook	13	8	4	12	0.5-1				1				
1	Jalen Catalon	1	5	3	8					1				$\Box$
45	Jackson Woodard	13	4	3	7				1	1				
23	Dorian Gerald	9	3	2	5					1				╗
37	Eric Thomas Jr.	11		2	2									
14	Bryce Stephens	13	1	1	2									╗
48	Eli Stein	11	2		2									
11	LaDarrius Bishop	2	1	1	2									╗
31	Max Fletcher	9	1		1									
3	Matt Landers	13	1		1									╗
7	Trey Knox	12		1	1									
16	Keuan Parker	5		1	1									╗
6	Jacorrei Turner	12		1	1									
11	Sam Mbake	9	1		1									司
0	AJ Green	13	1		1									
21	Jaylen Lewis	3	1		1									$\Box$
89	Nathan Bax	11		1	1									
85	Harper Cole	12		1	1						1-0			$\Box$
	Totals	13	453	444	897	79-332	42-250	9-83	46	40	91	14	2	2
	Onnonents	13	503		1037	84-335	31-221	7-22					2	n

## **ARKANSAS** INDIVIDUAL GAME HIGHS

		IL OAME INONS
RUSHES	24	Raheim Sanders vs Ole Miss (11/19/2022)
	24	Raheim Sanders vs South Carolina (09/10/2022)
YARDS RUSHING	232	Raheim Sanders vs Ole Miss (11/19/2022)
TD RUSHES	3	Raheim Sanders vs Ole Miss (11/19/2022)
LONG RUSH	76	Raheim Sanders at Auburn (10/29/2022)
PASS ATTEMPTS	40	KJ Jefferson at BYU (10/15/2022)
PASS COMPLETIONS	29	KJ Jefferson at BYU (10/15/2022)
YARDS PASSING	385	KJ Jefferson vs Missouri St. (09/17/2022)
TD PASSES	5	KJ Jefferson at BYU (10/15/2022)
LONG PASS	73	KJ Jefferson vs Missouri St. (09/17/2022)
RECEPTIONS	8	Jadon Haselwood vs Liberty (11/05/2022)
	8	Matt Landers at BYU (10/15/2022)
YARDS RECEIVING	123	Matt Landers vs Missouri St. (09/17/2022)
TD RECEPTIONS	3	Matt Landers at BYU (10/15/2022)
LONG RECEPTION	73	Raheim Sanders vs Missouri St. (09/17/2022)
PUNTS	8	Max Fletcher vs Alabama (10/01/2022)
PUNTING AVG	62.0	Reid Bauer at BYU (10/15/2022)
LONG PUNT	78	Reid Bauer at Auburn (10/29/2022)
PUNTS INSIDE 20	4	Max Fletcher vs Ole Miss (11/19/2022)
LONG PUNT RETURN	82	Bryce Stephens vs Missouri St. (09/17/2022)
LONG KICKOFF RETURN	34	AJ Green vs Missouri St. (09/17/2022)
	34	Bumper Pool vs South Carolina (09/10/2022)
TACKLES	16	,
SACKS	2.5	Jordan Domineck vs Missouri St. (09/17/2022)
TACKLES FOR LOSS	3.5	Drew Sanders vs Liberty (11/05/2022)

_	_	_	_						
							$\sim \Lambda \Lambda$	v. 1 <b>– 1</b> –	
_ ^ ^	- 4	. w	A W \			IIVV/II		V/	
_		1 A A	- 1 1	P1.				VIL I	IIGHS

RUSHES	65	South Carolina (09/10/2022)
YARDS RUSHING	394	vs Kansas (N) (12/28/2022)
YARDS PER RUSH	7.8	Ole Miss (11/19/2022)
TD RUSHES	5	vs Kansas (N) (12/28/2022)
	5	South Carolina (09/10/2022)
PASS ATTEMPTS	40	at BYU (10/15/2022)
PASS COMPLETIONS	29	at BYU (10/15/2022)
YARDS PASSING	385	Missouri St. (09/17/2022)
YARDS PER PASS	12.4	Missouri St. (09/17/2022)
TD PASSES	5	at BYU (10/15/2022)
TOTAL PLAYS	86	South Carolina (09/10/2022)
TOTAL OFFENSE	681	vs Kansas (N) (12/28/2022)
YARDS PER PLAY	8.9	Missouri St. (09/17/2022)
POINTS	55	vs Kansas (N) (12/28/2022)
SACKS BY	8	Missouri St. (09/17/2022)
FIRST DOWNS	34	at BYU (10/15/2022)
PENALTIES	10	at Auburn (10/29/2022)
	10	at Mississippi St. (10/08/2022)
	10	South Carolina (09/10/2022)
PENALTY YARDS	121	South Carolina (09/10/2022)
TURNOVERS	3	Missouri St. (09/17/2022)
PUNTS	8	Alabama (10/01/2022)
PUNTING AVG	62.0	at BYU (10/15/2022)
LONG PUNT	78	at Auburn (10/29/2022)
PUNTS INSIDE 20	5	Ole Miss (11/19/2022)
LONG PUNT RETURN	82	Missouri St. (09/17/2022)

# **OPPONENT** INDIVIDUAL GAME HIGHS

	<u> </u>	
RUSHES	24	Quinshon Judkins vs Ole Miss (11/19/2022)
YARDS RUSHING	214	Quinshon Judkins vs Ole Miss (11/19/2022)
TD RUSHES	2	Puka Nacua at BYU (10/15/2022)
	2	Dillon Johnson at Mississippi St. (10/08/2022)
	2	Jahmyr Gibbs vs Alabama (10/01/2022)
LONG RUSH	77	Jalen Milroe vs Alabama (10/01/2022)
PASS ATTEMPTS	55	Jalon Daniels vs Kansas (N) (12/28/2022)
PASS COMPLETIONS	37	Jalon Daniels vs Kansas (N) (12/28/2022)
YARDS PASSING	544	Jalon Daniels vs Kansas (N) (12/28/2022)
TD PASSES	5	Jalon Daniels vs Kansas (N) (12/28/2022)
LONG PASS	64	Spencer Rattler vs South Carolina (09/10/2022)
RECEPTIONS	11	Jo'quavious Marks at Mississippi St. (10/08/2022)
YARDS RECEIVING	189	Antwane Wells Jr. vs South Carolina (09/10/2022)
TD RECEPTIONS	1	Ky Thomas vs Kansas (N) (12/28/2022)
	1	Jared Casey vs Kansas (N) (12/28/2022)
	1	Douglas Emilien vs Kansas (N) (12/28/2022)
	1	Luke Grimm vs Kansas (N) (12/28/2022)
	1	Mason Fairchild vs Kansas (N) (12/28/2022)
	1	Luther Burden at Missouri (11/25/2022)
	1	Malik Heath vs Ole Miss (11/19/2022)
	1	Demario Douglas vs Liberty (11/05/2022)
	1	Noah Frith vs Liberty (11/05/2022)
	1	Treon Sibley vs Liberty (11/05/2022)
	1	Camden Brown at Auburn (10/29/2022)
	1	Puka Nacua at BYU (10/15/2022)
	1	Isaac Rex at BYU (10/15/2022)
	1	Kody Epps at BYU (10/15/2022)
	1	Caleb Ducking at Mississippi St. (10/08/2022)
	1	Austin Williams at Mississippi St. (10/08/2022)
	1	Jaden Walley at Mississippi St. (10/08/2022)
		JoJo Earle vs Alabama (10/01/2022)
	1	Kobe Prentice vs Alabama (10/01/2022)
		Evan Stewart vs Texas A&M (N) (09/24/2022)
LONG RECEPTION		Antwane Wells Jr. vs South Carolina (09/10/2022)
FIELD GOALS		Harrison Mevis at Missouri (11/25/2022)
LONG FIELD GOALS		Anders Carlson at Auburn (10/29/2022)
PUNTS		Grant Burkett vs Missouri St. (09/17/2022)
PUNTING AVG		Jalon Daniels vs Kansas (N) (12/28/2022)
LONG PUNT		Grant Burkett vs Missouri St. (09/17/2022)
PUNTS INSIDE 20		Aidan Alves vs Liberty (11/05/2022)
		Oscar Chapman at Auburn (10/29/2022)
		Grant Burkett vs Missouri St. (09/17/2022)
LONG PUNT RETURN		Kool-Aid McKinstry vs Alabama (10/01/2022)
LONG KICKOFF RETURN		Lideatrick Griffin at Mississippi St. (10/08/2022)
TACKLES		Antonio Johnson vs Texas A&M (N) (09/24/2022)
SACKS		Harold Perkins Jr. vs LSU (11/12/2022)
TACKLES FOR LOSS		Durrell Johnson vs Liberty (11/05/2022)
	3.5	Ivan Pace Jr. vs Cincinnati (09/03/2022)

## **OPPONENT** TEAM GAME HIGHS

RUSHES	53	Ole Miss (11/19/2022)
YARDS RUSHING	463	Ole Miss (11/19/2022)
YARDS PER RUSH	8.7	Ole Miss (11/19/2022)
TD RUSHES	5	Alabama (10/01/2022)
PASS ATTEMPTS	56	vs Kansas (N) (12/28/2022)
PASS COMPLETIONS	37	vs Kansas (N) (12/28/2022)
YARDS PASSING	544	vs Kansas (N) (12/28/2022)
YARDS PER PASS	10.8	Alabama (10/01/2022)
TD PASSES	5	vs Kansas (N) (12/28/2022)
TOTAL PLAYS	90	vs Kansas (N) (12/28/2022)
TOTAL OFFENSE	703	Ole Miss (11/19/2022)
YARDS PER PLAY	8.7	Alabama (10/01/2022)
POINTS	53	vs Kansas (N) (12/28/2022)
SACKS BY	7	at Missouri (11/25/2022)
FIRST DOWNS	33	at Mississippi St. (10/08/2022)
PENALTIES	12	Ole Miss (11/19/2022)
PENALTY YARDS	116	Ole Miss (11/19/2022)
TURNOVERS	3	vs Kansas (N) (12/28/2022)
	3	Ole Miss (11/19/2022)
	3	at BYU (10/15/2022)
	3	South Carolina (09/10/2022)
PUNTS	8	Missouri St. (09/17/2022)
PUNTING AVG	47.5	Missouri St. (09/17/2022)
LONG PUNT	64	Missouri St. (09/17/2022)
PUNTS INSIDE 20	3	Liberty (11/05/2022)
	3	at Auburn (10/29/2022)
	3	Missouri St. (09/17/2022)
LONG PUNT RETURN	45	Alabama (10/01/2022)

## ARKANSAS 3RD-DOWN CONVERSIONS

Date	Opponent		Score	Over	all	1st (	Qtr	2nd	Qtr	3rd	Qtr	4th	Qtr	Over	time
09/03/2022	Cincinnati	W	31-24	8-16	50.0	0-2	0.0	4-7	57.1	2-3	66.7	2-4	50.0	0-0	0.0
09/10/2022	South Carolina	W	44-30	9-16	56.3	3-4	75.0	1-3	33.3	3-5	60.0	2-4	50.0	0-0	0.0
09/17/2022	Missouri St.	W	38-27	5-13	38.5	0-2	0.0	2-4	50.0	2-6	33.3	1-1	100.0	0-0	0.0
09/24/2022	vs Texas A&M	L	21-23	6-15	40.0	2-4	50.0	2-5	40.0	0-2	0.0	2-4	50.0	0-0	0.0
10/01/2022	Alabama	L	26-49	5-17	29.4	0-3	0.0	1-3	33.3	3-5	60.0	1-6	16.7	0-0	0.0
10/08/2022	at Mississippi St.	L	17-40	8-16	50.0	2-4	50.0	1-3	33.3	3-5	60.0	2-4	50.0	0-0	0.0
10/15/2022	at BYU	W	52-35	12-15	80.0	2-3	66.7	5-6	83.3	3-3	100.0	2-3	66.7	0-0	0.0
10/29/2022	at Auburn	W	41-27	8-14	57.1	1-3	33.3	2-5	40.0	4-4	100.0	1-2	50.0	0-0	0.0
11/05/2022	Liberty	L	19-21	4-16	25.0	0-4	0.0	1-3	33.3	3-5	60.0	0-4	0.0	0-0	0.0
11/12/2022	LSU	L	10-13	6-17	35.3	1-4	25.0	1-4	25.0	3-6	50.0	1-3	33.3	0-0	0.0
11/19/2022	Ole Miss	W	42-27	5-12	41.7	3-4	75.0	2-3	66.7	0-2	0.0	0-3	0.0	0-0	0.0
11/25/2022	at Missouri	L	27-29	5-12	41.7	0-2	0.0	4-4	100.0	1-3	33.3	0-3	0.0	0-0	0.0
12/28/2022	vs Kansas	Wot3	55-53	8-15	53.3	4-6	66.7	1-2	50.0	1-3	33.3	2-4	50.0	0-0	0.0
	Arkansas			89-194	45.9	18-45	40.0	27-52	51.9	28-52	53.8	16-45	35.6	0-0	0.0
	Opponents			86-191	45.0	23-48	47.9	21-51	41.2	20-44	45.5	21-46	45.7	0-1	0.0

## ARKANSAS 4TH-DOWN CONVERSIONS

Date	Opponent		Score	Ove	rall	1s	t Qtr	2n	d Qtr	3rc	d Qtr	4ti	ı Qtr	Ove	ertime
09/03/2022	Cincinnati	W	31-24	0-0	0.0	0-0	0.0	0-0	0.0	0-0	0.0	0-0	0.0	0-0	0.0
09/10/2022	South Carolina	W	44-30	2-3	66.7	1-1	100.0	1-1	100.0	0-1	0.0	0-0	0.0	0-0	0.0
09/17/2022	Missouri St.	W	38-27	1-2	50.0	1-1	100.0	0-1	0.0	0-0	0.0	0-0	0.0	0-0	0.0
09/24/2022	vs Texas A&M	L	21-23	2-2	100.0	0-0	0.0	1-1	100.0	0-0	0.0	1-1	100.0	0-0	0.0
10/01/2022	Alabama	L	26-49	0-1	0.0	0-0	0.0	0-0	0.0	0-0	0.0	0-1	0.0	0-0	0.0
10/08/2022	at Mississippi St.	L	17-40	0-3	0.0	0-1	0.0	0-0	0.0	0-1	0.0	0-1	0.0	0-0	0.0
10/15/2022	at BYU	W	52-35	0-1	0.0	0-0	0.0	0-0	0.0	0-0	0.0	0-1	0.0	0-0	0.0
10/29/2022	at Auburn	W	41-27	0-0	0.0	0-0	0.0	0-0	0.0	0-0	0.0	0-0	0.0	0-0	0.0
11/05/2022	Liberty	L	19-21	4-6	66.7	0-0	0.0	0-1	0.0	1-1	100.0	3-4	75.0	0-0	0.0
11/12/2022	LSU	L	10-13	0-2	0.0	0-1	0.0	0-0	0.0	0-1	0.0	0-0	0.0	0-0	0.0
11/19/2022	Ole Miss	W	42-27	0-0	0.0	0-0	0.0	0-0	0.0	0-0	0.0	0-0	0.0	0-0	0.0
11/25/2022	at Missouri	L	27-29	0-0	0.0	0-0	0.0	0-0	0.0	0-0	0.0	0-0	0.0	0-0	0.0
12/28/2022	vs Kansas	Wot3	55-53	0-0	0.0	0-0	0.0	0-0	0.0	0-0	0.0	0-0	0.0	0-0	0.0
	Arkansas			9-20	45.0	2-4	50.0	2-4	50.0	1-4	25.0	4-8	50.0	0-0	0.0
	Opponents			12-22	54.5	2-2	100.0	5-8	62.5	3-6	50.0	1-5	20.0	1-1	100.0

## ARKANSAS TIME OF POSSESSION

Date	Opponent		Score	Overall	1st Qtr	2nd Qtr	3rd Qtr	4th Qtr	Overtime
09/03/2022	Cincinnati	W	31-24	28:36	04:19	08:36	06:27	09:14	00:00
09/10/2022	South Carolina	W	44-30	34:38	05:38	11:03	05:11	12:46	00:00
09/17/2022	Missouri St.	W	38-27	24:09	03:40	06:08	08:10	06:11	00:00
09/24/2022	vs Texas A&M	L	21-23	31:30	07:30	10:51	03:20	09:49	00:00
10/01/2022	Alabama	L	26-49	33:22	06:46	06:38	10:28	09:30	00:00
10/08/2022	at Mississippi St.	L	17-40	24:19	04:39	05:03	06:56	07:41	00:00
10/15/2022	at BYU	W	52-35	31:13	05:56	10:15	04:31	10:31	00:00
10/29/2022	at Auburn	W	41-27	29:50	05:14	08:20	06:01	10:15	00:00
11/05/2022	Liberty	L	19-21	29:22	06:47	05:54	03:08	13:33	00:00
11/12/2022	LSU	L	10-13	27:16	06:45	05:37	07:18	07:36	00:00
11/19/2022	Ole Miss	W	42-27	29:50	05:22	08:33	07:33	08:22	00:00
11/25/2022	at Missouri	L	27-29	28:19	07:40	09:31	05:07	06:01	00:00
12/28/2022	vs Kansas	Wot3	55-53	29:05	09:29	06:22	06:04	07:10	00:00
	Arkansas		Total	381:29	79:45	102:51	80:14	118:39	00:00
			Avg.	29:21	06:08	07:55	06:10	09:08	00:00
	Opponents		Total	414:27	100:09	108:11	88:40	102:27	15:00
			Avg.	31:53	07:42	08:19	06:49	07:53	15:00

## **ARKANSAS PASSING GAME-BY-GAME STATISTICS**

#1 KJ Jefferson	Comp	Att	Int	Pct	Yards	TD	Long	Sacked	Effic.
Cincinnati	18	26	0	69.2	223	3	32	2-19	179.4
South Carolina	18	21	0	85.7	162	1	23	2-12	166.2
Missouri St.	19	31	1	61.3	385	2	73	0-0	180.5
Texas A&M	12	19	0	63.2	171	2	56	1-7	173.5
Alabama	13	24	0	54.2	155	1	36	3-24	122.2
BYU	29	40	0	72.5	367	5	39	0-0	190.8
Auburn	16	24	0	66.7	234	1	56	3-18	162.3
Liberty	23	37	2	62.2	284	2	36	4-32	133.7
Ole Miss	17	22	0	77.3	168	3	23	1-11	186.4
Missouri	20	27	1	74.1	200	2	37	7-36	153.3
Kansas	19	29	1	65.5	287	2	59	0-0	164.5
Totals	204	300	5	68.0	2636	24	73	23-159	164.9

#4 Malik Hornsby	Comp	Att	Int	Pct	Yards	TD	Long	Sacked	Effic.
Mississippi St.	8	17	2	47.1	234	1	68	1-2	158.6
Auburn	1	1	0	100.0	10	0	10	0-0	184.0
LSU	4	9	0	44.4	24	0	11	4-39	66.8
Totals	13	27	2	48.1	268	1	68	5-41	128.9

#10 Cade Fortin	Comp	Att	Int	Pct	Yards	TD	Long	Sacked	Effic.
Alabama	4	10	0	40.0	35	0	16	0-0	69.4
Mississippi St.	2	6	0	33.3	8	0	6	1-9	44.5
LSU	8	13	0	61.5	92	1	40	1-7	146.4
Totals	14	29	0	48.3	135	1	40	2-16	98.8

## ARKANSAS RUSHING/RECEIVING GAME-BY-GAME STATISTICS

Player	No-Yds/TD	UC	USC	MOST	TA&M	Bama	MSU	BYU	AUB	Lib	LSU	ОМ	MIZ	KU
Raheim Sanders	222-1443/10	20-117/0	24-156/2	22-167/1	17-68/0	22-101/1	20-86/1	15-175/2	16-171/0	17-60/0	12-46/0	24-232/3	10-47/0	3-17/0
KJ Jefferson	158-640/9	18-62/1	19-67/1	9-40/1	18-105/1	17-38/0	DNP	10-32/0	10-45/2	16-36/0	DNP	8-47/0	19-38/1	14-130/2
AJ Green	87-412/3	3-18/0	9-43/1	2-2/0	9-36/0	5-18/1	6-14/0	11-51/0	10-25/0	6-56/0	7-31/0	5-16/0	1-3/0	13-99/1
Rashod Dubinion	71-293/5	2-16/0	8-15/1	2-6/0	2-17/0	4-10/0	7-28/0	4-16/0	5-11/2	26/0	3-2/0	6-40/0	6-26/0	20-112/2
Malik Hornsby	31-172/0	1-13/0	1-8/0	DNP	1-0/0	DNP	8-114/0	1-0/0	1-0/0	DNP	18-37/0	DNP	-	DNP
Dominique Johnson	8-43/0	DNP	DNP	DNP	5-32/0	2-11/0	1-0/0	-	DNP	DNP	DNP	DNP	DNP	DNP
Jadon Haselwood	8-7/0	12/0	2-5/0	-	15/0	-	1-8/0	1-3/0	-	12/0	1-0/0	-	-	DNP
Cade Fortin	7-17/0	DNP	DNP	DNP	DNP	1-9/0	19/0	DNP	DNP	DNP	5-17/0	DNP	DNP	DNP
James Jointer, Jr.	3-9/0	DNP	DNP	DNP	DNP	DNP	DNP	DNP	3-9/0	DNP	DNP	DNP	DNP	DNP
Matt Landers	2-21/0	-	1-6/0	-	-	-	-	-	-	-	-	-	-	1-15/0
Bryce Stephens	1-21/0	-	-	-	-	-	-	-	-	-	-	-	-	1-21/0
Ketron Jackson Jr.	1-19/0	-	-	-	-	-	-	-	1-19/0	-	-	-	-	DNP
Trey Knox	1-0/0	-	-	-	-	-	-	-	-	-	-	-	1-0/0	DNP

#### Receiving

Player	No-Yds/TD	UC	USC	MOST	TA&M	Bama	MSU	BYU	AUB	Lib	LSU	ОМ	MIZ	KU
Jadon Haselwood	59-704/3	3-42/1	5-30/0	5-86/1	5-56/0	6-37/0	3-113/0	4-42/0	5-61/1	8-86/0	5-39/0	3-36/0	7-76/0	DNP
Matt Landers	47-901/8	3-43/0	4-45/0	7-123/0	1-19/0	2-31/0	-	8-99/3	4-115/0	6-119/0	2-69/1	3-38/2	4-79/1	3-121/1
Raheim Sanders	28-271/2	3-12/0	3-30/0	2-75/1	-	2-19/0	4-49/0	1-4/0	1-6/0	2-25/0	2-0/0	5-29/0	3-22/1	-
Trey Knox	26-287/5	6-75/2	1-5/0	3-30/0	1-8/0	1-36/0	-	4-66/1	1-0/0	2-13/2	-	3-34/0	4-20/0	DNP
Ketron Jackson Jr.	16-277/3	-	1-7/0	1-64/0	1-32/1	4-48/1	1-21/0	3-55/0	1-7/0	-	1-4/0	2-32/1	1-7/0	DNP
Warren Thompson	12-178/2	2-22/0	3-36/1	1-7/0	2-57/1	DNP	-	1-7/0	1-29/0	2-20/0	-	DNP	DNP	DNP
Rashod Dubinion	12-108/1	1-29/0	-	-	-	1-14/0	-	4-40/1	-	-	1-1/0	11/0	1-6/0	3-19/0
Bryce Stephens	9-109/1	-	-	-	-	-	2-59/1	1-7/0	2-11/0	2-12/0	1-3/0	-	-	1-17/0
AJ Green	6-75/0	-	-	-	-	-	-	2-45/0	-	-	-	-	-	4-30/0
Hudson Henry	4-27/0	DNP	-	DNP	DNP	-	-	-	1-5/0	1-9/0	-	-	-	2-13/0
Jaedon Wilson	3-49/0	DNP	-	-	DNP	-	-	1-2/0	-	DNP	DNP	-	DNP	2-47/0
Nathan Bax	3-16/0	-	-	-	1-0/0	1-5/0	-	-	-	DNP	DNP	-	-	1-11/0
Isaiah Sategna	2-12/0	DNP	DNP	DNP	DNP	DNP	DNP	-	1-10/0	DNP	DNP	DNP	-	1-2/0
Malik Hornsby	2-8/0	-	1-9/0	DNP	11/0	DNP	-	-	-	DNP	-	DNP	-	DNP
Ty Washington	1-17/1	-	-	-	-	DNP	DNP	DNP	DNP	DNP	DNP	DNP	DNP	1-17/1
Harper Cole	1-10/0	-	-	-	-	DNP	-	-	-	-	-	-	-	1-10/0



### **Punt Returns**

Player	No-Yds	UC	USC	MOST	TA&M	Bama	MSU	BYU	AUB	Lib	LSU	ОМ	MIZ	KU
Bryce Stephens	15-149	1-3	2-10	3-105	21	1-13	13	-	-	13	3-14	-	1-11	-
Rashod Dubinion	1-3	-	-	-	-	-	-	-	-	-	-	-	-	1-3

#### **Kick Returns**

Player	No-Yds	UC	USC	MOST	TA&M	Bama	MSU	BYU	AUB	Lib	LSU	ОМ	MIZ	KU
AJ Green	8-127	1-16	-	1-34	-	-	12	-	-	3-41	-	-	-	2-38
Bumper Pool	1-34	-	1-34	-	-	-	-	-	-	-	-	-	DNP	DNP

#### **Interceptions Returns**

Player	No-Yds	UC	USC	MOST	TA&M	Bama	MSU	BYU	AUB	Lib	LSU	ОМ	MIZ	KU
Dwight McGlothern	4-48	1-51	1-0	-	-	13	-	-	-	-	-	-	-	1-0
Quincey McAdoo	2-17	DNP	DNP	-	-	DNP	DNP	-	-	1-0	-	-	-	1-17
Drew Sanders	1-13	-	-	-	-	-	-	-	-	-	-	1-13	-	DNP
Latavious Brini	1-5	-	-	-	-	-	-	-	-	-	1-5	-	-	-
Hudson Clark	1-0	-	-	-	-	-	-	1-0	-	-	-	-	-	-

#### **Fumble Returns**

Player	No-Yds	UC	USC	MOST	TA&M	Bama	MSU	BYU	AUB	Lib	LSU	ОМ	MIZ	KU
Latavious Brini	2-2	-	-	-	-	-	-	1-0	-	-	1-2	-	-	-
Hudson Clark	25	-	15	-	-	-	-	1-0	-	-	-	-	-	-
Jordan Domineck	1-2	1-2	-	-	-	-	-	-	-	-	-	-	-	-
Dwight McGlothern	1-0	-	-	-	-	-	-	-	-	-	-	1-0	-	-
Chris Paul Jr.	1-0	-	1-0	-	-	-	-	-	-	-	-	-	-	-
Drew Sanders	1-0	-	-	-	-	-	-	-	-	-	-	1-0	-	DNP
Harper Cole	1-0	-	-	-	-	DNP	-	-	-	-	-	-	-	1-0

### **ARKANSAS TACKLES FOR LOSS GAME-BY-GAME STATISTICS**

Player	UA-A	Total	UC	USC	MOST	TA&M	Bama	MSU	BYU	AUB	Lib	LSU	ОМ	MIZ	KU
Drew Sanders	11-5	13.5	1.0-6	3.0-14	2.0-10	0.5-4	1.0-4	-	-	-	3.5-5	1.0-2	0.5-0	1.0-6	DNP
Jordan Domineck	9-1	9.5	1.0-10	1.0-10	2.5-15	-	-	-	-	1.0-7	1.0-4	1.0-2	-	-	2.0-13
Chris Paul Jr.	8-0	8.0	-	2.0-12	-	-	-	-	1.0-1	1.0-7	-	2.0-16	1.0-1	1.0-1	-
Zach Williams	5-3	6.5	1.5-8	-	2.0-15	0.5-4	-	-	-	-	1.0-1	0.5-6	1.0-1	-	-
Myles Slusher	5-0	5.0	1.0-1	DNP	DNP	1.0-4	-	DNP	DNP	1.0-1	1.0-5	DNP	1.0-2	DNP	DNP
Bumper Pool	4-1	4.5	1.0-2	1.0-15	-	-	1.5-2	-	-	-	1.0-1	-	-	DNP	DNP
Latavious Brini	4-0	4.0	-	-	-	-	-	-	1.0-2	2.0-4	-	-	-	1.0-2	-
Hudson Clark	4-0	4.0	-	-	-	-	1.0-3	-	-	1.0-2	-	-	-	2.0-4	-
Eric Gregory	3-2	4.0	-	-	-	2.0-5	-	-	-	-	0.5-0	1.0-8	0.5-1	-	-
Terry Hampton	2-3	3.5	1.0-1	-	-	-	0.5-1	-	-	-	-	1.0-7	-	-	1.0-3
Landon Jackson	1-5	3.5	0.5-6	-	1.0-6	1.0-10	-	-	-	-	-	0.5-1	-	-	0.5-1
Cameron Ball	2-1	2.5	-	-	-	-	-	-	1.0-2	-	0.5-1	-	-	-	1.0-4
Jayden Johnson	2-1	2.5	-	1.0-6	1.5-7	-	-	-	DNP	-	-	-	-	-	-
Jashaud Stewart	2-1	2.5	-	-	DNP	DNP	DNP	-	-	-	0.5-0	1.0-1	-	1.0-7	-
Simeon Blair	2-0	2.0	1.0-1	-	-	-	-	-	-	-	-	-	-	-	1.0-7
Dwight McGlothern	1-0	1.0	-	-	-	-	-	-	-	-	-	-	-	-	1.0-5
Quincey McAdoo	1-0	1.0	DNP	DNP	-	-	DNP	DNP	-	-	-	-	1.0-1	-	-
Isaiah Nichols	1-0	1.0	-	-	-	-	-	-	-	-	-	-	1.0-4	-	DNP
Jordan Crook	0-1	0.5	-	-	-	-	-	-	-	-	-	-	-	-	0.5-1

### **ARKANSAS SACKS GAME-BY-GAME STATISTICS**

Player	UA-A	Total	UC	USC	MOST	TA&M	Bama	MSU	BYU	AUB	Lib	LSU	ОМ	MIZ	KU
Drew Sanders	8-3	9.5	1-6	2-12	2-10	0.5-4	1-4	-	-	-	1-1	1-2	-	1-6	DNP
Jordan Domineck	7-1	7.5	1-10	1-10	2.5-15	-	-	-	-	1-7	1-4	-	-	-	1-9
Zach Williams	3-3	4.5	0.5-6	-	2-15	0.5-4	-	-	-	-	-	0.5-6	1-1	-	-
Chris Paul Jr.	4-0	4	-	1-8	-	-	-	-	-	1-7	-	2-16	-	-	-
Landon Jackson	1-4	3	0.5-6	-	1-6	1-10	-	-	-	-	-	0.5-1	-	-	-
Myles Slusher	2-0	2	-	DNP	DNP	-	-	DNP	DNP	1-1	1-5	DNP	-	DNP	DNP
Bumper Pool	2-0	2	-	1-15	-	-	-	-	-	-	1-1	-	-	DNP	DNP
Eric Gregory	2-0	2	-	-	-	1-3	-	-	-	-	-	1-8	-	-	-
Jashaud Stewart	2-0	2	-	-	DNP	DNP	DNP	-	-	-	-	1-1	-	1-7	-
Terry Hampton	1-2	2	-	-	-	-	-	-	-	-	-	1-7	-	-	1-3
Jayden Johnson	1-1	1.5	-	1-6	0.5-2	-	-	-	DNP	-	-	-	-	-	-
Cameron Ball	1-0	1	-	-	-	-	-	-	-	-	-	-	-	-	1-4
Quincey McAdoo	1-0	1	DNP	DNP	-	-	DNP	DNP	-	-	-	-	1-1	-	-

## **ARKANSAS TOTAL TACKLES** GAME-BY-GAME STATISTICS

Drew Sanders	Player	S-A	Total	UC	USC	MOST	TA&M	Bama	MSU	BYU	AUB	Lib	LSU	ОМ	MIZ	KU
Simeon Blair   42-31   73   3-4   2-3   9-1   1-2   3-6   3-2   0-2   4-0   2-5   2-1   2-3   5-1   6-1	Drew Sanders	40-63	103	3-2	8-3	5-6	0-4	6-6	3-13	1-3	2-0	3-6	2-10	4-6	3-4	DNP
Hudson Clark   33-34   67   2-1   2-1   2-1   1-0   1-1   2-6   4-7   4-0   3-4   3-6   3-5   5-2   3-1     Chris Paul Jr.   38-24   62   1-4   5-0   1-1   0-1   0-2   3-2   2-1   4-1   2-0   3-1   5-2   5-4   7-5     Latavious Brini   32-23   55   2-3   3-1   1-4   1-3   0-1   2-3   6-0   7-0   1-4   0-2   4-0   4-0   1-2     Dwight McGlothern   43-9   52   3-1   3-1   1-0   2-0   1-0   2-1   5-0   7-0   3-0   2-0   6-2   2-0   6-4     Jayden Johnson   18-17   35   1-1   3-0   2-3   3-3   2-1   0-2   DNP   - 1-1   3-5   - 2-1   1-0     Jordan Domineck   19-15   34   1-1   0-1   2-3   3-3   3-1   1-1   1-4   1-1   1-0   1-0   1-2   0-2   2-0   3-0     Cach Williams   11-23   34   1-1   0-1   2-3   0-1   1-3   0-3   1-2   0-1   1-2   0-2   2-2   3-0     Cameron Ball   9-22   31   1-1   0-2   0-2   - 0-1   0-5   2-1   1-1   0-2   0-4   2-1   1-1   2-1     Quincey McAdoo   20-10   30   DNP   DN	Bumper Pool	37-55	92	4-9	3-4	2-7	5-2	6-4	3-11	3-3	3-3	2-6	5-5	1-1	DNP	DNP
Chris Paul Jr.   38-24   62   1-4   5-0   1-1   0-1   0-2   3-2   2-1   4-1   2-0   3-1   5-2   5-4   7-5	Simeon Blair	42-31	73	3-4	2-3	9-1	1-2	3-6	3-2	0-2	4-0	2-5	2-1	2-3	5-1	6-1
Latavious Brini   32-23   55   2-3   3-1   1-4   1-3   0-1   2-3   6-0   7-0   1-4   0-2   4-0   4-0   1-2     Dwight McGlothern   43-9   52   3-1   3-1   1-0   2-0   1-0   2-1   5-0   7-0   3-0   2-0   6-2   2-0   6-4     Jayden Johnson   18-17   35   1-1   3-0   2-3   3-3   2-1   0-2   DNP   - 1-1   3-5   - 2-1   1-0     Jordan Domineck   19-15   34   1-1   1-0   4-3   2-1   1-1   1-1   1-1   1-1   1-0   1-2   2-2   2-0   3-0     Zach Williams   11-23   34   1-1   0-1   2-3   0-1   1-3   0-3   1-2   0-1   1-2   1-2   3-2   1-0   0-2     Cameron Ball   9-22   31   1-1   0-2   0-2   0-1   0-5   2-1   1-1   0-2   0-4   2-1   1-1   2-1     Quincey McAdoo   20-10   30   DNP   DNP     DNP   DNP   DNP     1-2   4-2   6-1   4-1   5-4     Myles Slusher   18-10   2-8   3-0   DNP   DNP     DNP   DNP     1-2   4-2   6-1   4-1   5-4     Myles Slusher   18-10   2-8   3-0   DNP   DNP     DNP   DNP   DNP     DNP	Hudson Clark	33-34	67	2-1	2-1	-	1-0	1-1	2-6	4-7	4-0	3-4	3-6	3-5	5-2	3-1
Dwight McGlothern   43-9   52   3-1   3-1   1-0   2-0   1-0   2-1   5-0   7-0   3-0   2-0   6-2   2-0   6-4     Jayden Johnson   18-17   35   1-1   3-0   2-3   3-3   2-1   0-2   0-1   0-1   1-1   3-5   0-2   2-1   1-0     Jordan Domineck   19-15   34   1-1   1-0   4-3   2-1   1-1   1-4   1-1   1-0   1-0   1-2   0-2   2-0   3-0     Zach Williams   11-23   34   1-1   1-0   2-3   0-1   1-3   0-3   1-2   0-1   1-2   1-2   3-2   1-0   0-2     Cameron Ball   9-22   31   1-1   0-2   0-2   0-1   0-5   2-1   1-1   0-2   0-4   2-1   1-1   2-1     Quincey McAdoo   20-10   30   DNP   D	Chris Paul Jr.	38-24	62	1-4	5-0	1-1	0-1	0-2	3-2	2-1	4-1	2-0	3-1	5-2	5-4	7-5
Jayden Johnson   18-17   35   1-1   3-0   2-3   3-3   2-1   0-2   DNP   -   1-1   3-5   -   2-1   1-0     Jordan Domineck   19-15   34   1-1   1-0   4-3   2-1   1-1   1-4   1-1   1-0   1-0   1-2   0-2   2-0   3-0     Zach Williams   11-23   34   1-1   0-1   2-3   0-1   1-3   0-3   1-2   0-1   1-2   1-2   3-2   1-0   0-2     Cameron Ball   9-22   31   1-1   0-2   0-2   0-2   0-1   0-5   2-1   1-1   0-2   0-4   2-1   1-1   2-1     Cyuincey McAdoo   20-10   30   DNP   DNP   0-   -   DNP   DNP   DNP   0-   1-2   4-2   6-1   4-1   5-4     Myles Slusher   18-10   28   3-0   DNP   DNP   0-   -   DNP   DNP   DNP   0-   1-2   4-2   6-1   4-1   5-4     Myles Slusher   18-10   28   3-0   DNP   DNP   0-2   0-2   1-0   DNP   DNP   0-1   0-1   0-1   0-1     Khari Johnson   10-15   25   -   1-2   1-3   1-0   2-0   1-8   DNP   0-2   -   DNP   DNP   DNP     Khari Johnson   10-15   25   -   1-2   1-3   1-0   2-0   1-8   DNP   0-2   -   DNP   DNP   DNP     Terry Hampton   7-18   25   2-1   0-2   0-2   1-0   0-3   0-3   1-1   2-1   -   0-2   0-1   0-1   1-1     Landon Jackson   9-14   23   2-3   2-2   2-1   1-1   1-2   -   1-2   0-1   -   0-2     Fric Gregory   8-11   19   -   0-1   -   2-1   0-3   -   1-1   0-3   1-0   1-2   3-0   -     Isaiah Nichols   8-8   16   -   3-0   1-1   0-2   -   1-0   0-1   0-1   0-1   0-1   0-1   0-1   0-1     Jashaud Stewart   8-6   14   0-1   0-1   DNP   DNP   DNP   DNP   DNP   DNP   1-2   -   0-1   0-1   0-1     Jashaud Stewart   8-6   14   0-1   0-1   DNP   DN	Latavious Brini	32-23	55	2-3	3-1	1-4	1-3	0-1	2-3	6-0	7-0	1-4	0-2	4-0	4-0	1-2
Jordan Domineck   19-15   34	Dwight McGlothern	43-9	52	3-1	3-1	1-0	2-0	1-0	2-1	5-0	7-0	3-0	2-0	6-2	2-0	6-4
Zach Williams         11-23         34         1-1         0-1         2-3         0-1         1-3         0-3         1-2         0-1         1-2         3-2         1-0         0-2           Cameron Ball         9-22         31         1-1         0-2         0-2         -         0-1         0-5         2-1         1-1         0-2         0-4         2-1         1-1         2-1         2-1         1-1         0-2         0-4         2-1         1-1         2-1         2-1         1-1         0-2         0-4         2-1         1-1         2-1         2-1         1-2         1-2         1-3         1-0         DNP         DNP         4-1         2-3         DNP         4-4         DNP         DNP         DNP         1-1         1-0         DNP         1-1         1-0         2-0         1-1         0-2         1-1         1-0         2-0         1-1         1-0         2-0         1-1         1-1         1-1         1-2         -         1-2         0-1         0-1         1-1         1-1         1-1         1-1         1-1         1-1         1-1         1-1         1-1         1-1         1-1         1-1         1-1         1-1	Jayden Johnson	18-17	35	1-1	3-0	2-3	3-3	2-1	0-2	DNP	-	1-1	3-5	-	2-1	1-0
Cameron Ball	Jordan Domineck	19-15	34	1-1	1-0	4-3	2-1	1-1	1-4	1-1	1-0	1-0	1-2	0-2	2-0	3-0
Quincey McAdoo         20-10         30         DNP         DNP         -         -         DNP         DNP         -         -         1-2         4-2         6-1         4-1         5-4           Myles Slusher         18-10         28         3-0         DNP         DNP         4-2         1-0         DNP         DNP         4-1         2-3         DNP         4-4         DNP         1-2         -         -         -         DNP         DNP         DNP         1-2         -         -         -         0-1         DNP         DNP         DNP         1-0         -         -         1-0         1-1         DNP	Zach Williams	11-23	34	1-1	0-1	2-3	0-1	1-3	0-3	1-2	0-1	1-2	1-2	3-2	1-0	0-2
Myles Slusher         18-10         28         3-0         DNP         DNP         4-2         1-0         DNP         DNP         4-1         2-3         DNP         4-4         DNP         DNP         DNP         Charlon Son         10-15         25         -         1-2         1-3         1-0         2-0         1-8         DNP         4-2         -         -         -         DNP         DNP           Terry Hampton         7-18         25         2-1         0-2         0-2         1-0         0-3         0-3         1-1         2-1         -         0-2         0-1         0-1         1-1         1-1         1-1         0-2         1-1         0-1         0-1         0-1         1-1         0-2         1-1         0-3         1-1         0-2	Cameron Ball	9-22	31	1-1	0-2	0-2	-	0-1	0-5	2-1	1-1	0-2	0-4	2-1	1-1	2-1
Khari Johnson         10-15         25         -         1-2         1-3         1-0         2-0         1-8         DNP         4-2         -         -         DNP         DNP           Terry Hampton         7-18         25         2-1         0-2         0-2         1-0         0-3         0-3         1-1         2-1         -         0-2         0-1         0-1         1-1           Landon Jackson         9-14         23         2-3         -         2-2         2-1         1-1         1-2         -         1-2         0-1         -         0-2           Eric Gregory         8-11         19         -         0-1         -         2-1         0-3         -         1-1         0-2         0-1         1-0         0-1         1-0         0-1         1-0         1-1         0-1	Quincey McAdoo	20-10	30	DNP	DNP	-	-	DNP	DNP	-	-	1-2	4-2	6-1	4-1	5-4
Terry Hampton         7-18         25         2-1         0-2         0-2         1-0         0-3         0-3         1-1         2-1         -0-2         0-1         0-1         1-1           Landon Jackson         9-14         23         2-3         -         2-2         2-1         1-1         1-2         -         1-2         0-1         -         0-2           Eric Gregory         8-11         19         -         0-1         -         2-1         0-3         -         1-1         0-03         1-0         1-2         0-1	Myles Slusher	18-10	28	3-0	DNP	DNP	4-2	1-0	DNP	DNP	4-1	2-3	DNP	4-4	DNP	DNP
Landon Jackson         9-14         23         2-3         -         2-2         2-1         1-1         1-2         -         1-2         0-1         -         0-2           Eric Gregory         8-11         19         -         0-1         -         2-1         0-3         -         1-1         -         0-3         1-0         1-2         3-0         -           Isaiah Nichols         8-8         16         -         3-0         1-1         0-2         -         1-0         0-1         0-1         0-1         0-1         2-1         0-1         DNP           Malik Chavis         7-8         15         -         -         1-0         0-1         0-1         1-0         0-1         0-1         2-0         1-0         1-0         1-0         1-0         1-0         1-0         1-0         2-0         1-0         1-0         1-1         1-0         1-1         1-0         1-1         1-0         1-1         1-0         1-1         1-1         1-1         1-1         1-1         1-1         1-1         1-1         1-1         1-1         1-1         1-1         1-1         1-1         1-1         1-1         1-1 <td< td=""><td>Khari Johnson</td><td>10-15</td><td>25</td><td>-</td><td>1-2</td><td>1-3</td><td>1-0</td><td>2-0</td><td>1-8</td><td>DNP</td><td>4-2</td><td>-</td><td>-</td><td>-</td><td>DNP</td><td>DNP</td></td<>	Khari Johnson	10-15	25	-	1-2	1-3	1-0	2-0	1-8	DNP	4-2	-	-	-	DNP	DNP
Erric Gregory         8-11         19         -         0-1         -         2-1         0-3         -         1-1         -         0-3         1-0         1-2         3-0         -           Isaiah Nichols         8-8         16         -         3-0         1-1         0-2         -         1-0         0-1         1-0         0-1         0-1         2-1         0-1         DNP           Malik Chavis         7-8         15         -         -         1-0         0-1         0-1         1-0         0-1         0-1         2-0         1-0         2-0         1-0         2-0         1-0         1-0         1-0         1-0         2-0         1-0         1-0         1-1         1-0         2-0         1-0         1-0         1-1         1-0         1-1         1-0         1-0         1-1         1-0         1-1         1-0         1-1         1	Terry Hampton	7-18	25	2-1	0-2	0-2	1-0	0-3	0-3	1-1	2-1	-	0-2	0-1	0-1	1-1
Isaiah Nichols   8-8   16   - 3-0   1-1   0-2   - 1-0   0-1   1-0   0-1   0-1   2-1   0-1   DNP     Malik Chavis   7-8   15   1-0   0-1   0-1   0-1   1-3   0-1   DNP   1-2   - 1-0   2-0   1-0     Jashaud Stewart   8-6   14   0-1   0-1   DNP   DNP   DNP   DNP   DNP   1-0   0-1   3-2   2-0   1-0   1-1     Trent Gordon   7-7   14     - 1-4   4-3   2-0     - DNP     Jordan Crook   8-4   12   - 2-0     -   0-1   - 2-0   -   -   2-0   -   -   4-3     Jalen Catalon   5-3   8   5-3   DNP     Jackson Woodard   4-3   7   0-1   -   -   -   1-0   0-1   1-0   1-0   -   -   -   1-1     Dorian Gerald   3-2   5   -   -   DNP   DNP   DNP   DNP   DNP   DNP   DNP   DNP   DNP     LaDarrius Bishop   1-1   2   1-0   0-1   DNP   DNP   DNP   DNP   DNP   DNP   DNP   DNP   DNP     Bryce Stephens   1-1   2   1-0   0-1   0-1   -   -   -   1-0   -   -   -   -   DNP   DNP     AJ Green   1-0   1   -   -   -   -   -   -   1-0   -   -   -   -   -   DNP   DNP     Jaylen Lewis   1-0   1   DNP	Landon Jackson	9-14	23	2-3	-	2-2	2-1	1-1	1-2	-	-	1-2	0-1	-	-	0-2
Malik Chavis         7-8         15         -         -         1-0         0-1         0-1         1-3         0-1         DNP         1-2         -         1-0         2-0         1-0           Jashaud Stewart         8-6         14         0-1         0-1         DNP         DNP         DNP         1-0         -         -         0-1         3-2         2-0         1-0         1-1           Trent Gordon         7-7         14         -         -         -         -         1-4         4-3         2-0         -         -         -         DNP           Jordan Crook         8-4         12         -         2-0         -         -         0-1         -         2-0         -         -         -         4-3           Jalen Catalon         5-3         8         5-3         DNP	Eric Gregory	8-11	19	-	0-1	-	2-1	0-3	-	1-1	-	0-3	1-0	1-2	3-0	-
Jashaud Stewart   8-6   14   0-1   0-1   DNP   DNP   DNP   DNP   1-0   -   0-1   3-2   2-0   1-0   1-1     Trent Gordon   7-7   14   -   -   -   -   -   -   1-4   4-3   2-0   -   -   -   DNP     Jordan Crook   8-4   12   -   2-0   -   -   -   0-1   -   2-0   -   -   -   4-3     Jalen Catalon   5-3   8   5-3   DNP	Isaiah Nichols	8-8	16	-	3-0	1-1	0-2	-	1-0	0-1	1-0	0-1	0-1	2-1	0-1	DNP
Trent Gordon         7-7         14         -         -         -         -         1-4         4-3         2-0         -         -         DNP           Jordan Crook         8-4         12         -         2-0         -         -         0-1         -         2-0         -         -         4-3           Jalen Catalon         5-3         8         5-3         DNP	Malik Chavis	7-8	15	-	-	1-0	0-1	0-1	1-3	0-1	DNP	1-2	-	1-0	2-0	1-0
Jordan Crook	Jashaud Stewart	8-6	14	0-1	0-1	DNP	DNP	DNP	1-0	-	-	0-1	3-2	2-0	1-0	1-1
Jalen Catalon         5-3         8         5-3         DNP         DNP <th< td=""><td>Trent Gordon</td><td>7-7</td><td>14</td><td>-</td><td>-</td><td>-</td><td>-</td><td>-</td><td>1-4</td><td>4-3</td><td>2-0</td><td>-</td><td>-</td><td>-</td><td>-</td><td>DNP</td></th<>	Trent Gordon	7-7	14	-	-	-	-	-	1-4	4-3	2-0	-	-	-	-	DNP
Jackson Woodard         4-3         7         0-1         -         -         1-0         0-1         1-0         1-0         1-0         -         -         1-1           Dorian Gerald         3-2         5         -         -         -         DNP         DNP         DNP         -         1-0         DNP         0-2         -         1-0         1-0           Eli Stein         2-0         2         1-0         -         -         -         -         1-0         -         -         -         DNP	Jordan Crook	8-4	12	-	2-0	-	-	-	0-1	-	2-0	-	-	-	-	4-3
Dorian Gerald   3-2   5	Jalen Catalon	5-3	8	5-3	DNP	DNP	DNP	DNP	DNP	DNP		DNP	DNP	DNP	DNP	DNP
Eli Stein   2-0   2   1-0   -   -   -   -   -   1-0   -   -   -   DNP   DNP	Jackson Woodard	4-3	7	0-1	-	-	-	1-0	0-1	1-0	1-0	-	-	-	-	1-1
LaDarrius Bishop         1-1         2         1-0         0-1         DNP	Dorian Gerald	3-2	5	-	-	-	DNP	DNP	DNP	-	1-0	DNP	0-2	-	1-0	1-0
Bryce Stephens         1-1         2         -         -         -         -         1-1         -	Eli Stein	2-0	2	1-0	-	-	-	-	-	1-0	-	-	-	-	DNP	DNP
Eric Thomas Jr.         0-2         2         0-1         0-1         -         -         -         -         -         DNP         -         -         -         -         DNP         -	LaDarrius Bishop	1-1	2	1-0	0-1	DNP	DNP	DNP	DNP	DNP	DNP	DNP	DNP	DNP	DNP	DNP
AJ Green       1-0       1       -       -       -       -       1-0       - <t< td=""><td>Bryce Stephens</td><td>1-1</td><td>2</td><td>-</td><td>-</td><td>-</td><td>-</td><td>-</td><td>1-1</td><td>-</td><td>-</td><td>-</td><td>-</td><td>-</td><td>-</td><td>-</td></t<>	Bryce Stephens	1-1	2	-	-	-	-	-	1-1	-	-	-	-	-	-	-
Matt Landers         1-0         1         -         -         -         -         -         -         -         -         1-0         1-0         Sam Mbake         1-0         1         DNP         -         1-0         -         <	Eric Thomas Jr.	0-2	2	0-1	0-1	-	-	-	-	-	-	DNP	-	-	-	DNP
Sam Mbake         1-0         1         DNP         -         1-0         -         -         -         -         DNP         -         DNP         DNP         DNP         DNP         -         -         DNP         DNP         -         -         -         -         DNP         DNP         DNP         -         -         -         -         -         -         -         -         -         -         -         -         -         -         -         -         -         -         DNP         DNP         -	AJ Green	1-0	1	-	-	-	-	-	1-0	-	-	-	-	-	-	-
Jaylen Lewis         1-0         1         DNP         DNP         DNP         DNP         -         -         DNP         DNP         DNP         1-0           Max Fletcher         1-0         1         -         1-0         -         -         -         DNP         DNP         DNP         -         -         DNP         DNP         -         -         -         -         DNP         DNP         -         -         -         -         -         DNP         DNP         DNP         -	Matt Landers	1-0	1	-	-	-	-	-	-	-	-	-	-	-	-	1-0
Max Fletcher         1-0         1         -         -         1-0         -         -         DNP         DNP         DNP         -         DNP         DNP         DNP         DNP         DNP         DNP         DNP         DNP         DNP         -         DNP         DNP         DNP         DNP         DNP         -         DNP	Sam Mbake	1-0	1	DNP	-	1-0	-	-	-	-	DNP	-	DNP	DNP	-	-
Jacorrei Turner         0-1         1         -         -         -         -         -         -         -         0-1         -         DNP           Trey Knox         0-1         1         -         -         -         -         -         -         -         0-1         DNP           Keuan Parker         0-1         1         -         DNP         DNP         DNP         -         0-1         -         DNP         DNP         DNP	Jaylen Lewis	1-0	1	DNP	DNP	DNP	DNP	DNP	-	-	DNP	DNP	DNP	DNP	DNP	1-0
Trey Knox         0-1         1         -         -         -         -         -         -         -         -         -         -         -         -         -         -         0-1         DNP           Keuan Parker         0-1         1         -         DNP         DNP         DNP         -         0-1         -         DNP         -         DNP	Max Fletcher	1-0	1	-	-	1-0	-	-	-	DNP	DNP	DNP	-	-	DNP	-
Keuan Parker 0-1 1 - DNP DNP DNP - 0-1 - DNP - DNP DNP DNP	Jacorrei Turner	0-1	1	-	-	-	-	-	-	-	-	-	-	0-1	-	DNP
		0-1	1	-	-	-	-	-	-	-	-	-	-	-	0-1	DNP
DAID DAID		0-1	1	-	DNP	DNP	DNP	DNP	-	0-1	-	DNP	-	DNP	DNP	DNP

## **ARKANSAS FUMBLES** GAME-BY-GAME STATISTICS

### **Fumbles Forced**

i dilibles i di ced														
Player	Number	UC	USC	MOST	TA&M	Bama	MSU	BYU	AUB	Lib	LSU	ОМ	MIZ	KU
Drew Sanders	3	-	2	-	-	-	-	1	-	-	-	-	-	DNP
Dwight McGlothern	2	-	-	-	-	-	-	1	-	-	-	1	-	-
Jordan Domineck	2	1	-	-	-	-	-	-	-	-	1	-	-	-
Hudson Clark	2	1	-	-	-	1	-	-	-	-	-	-	-	-
Cameron Ball	1	-	-	-	-	-	-	-	-	-	-	-	-	1
Latavious Brini	1	-	1	-	-	-	-	-	-	-	-	-	-	-
Jayden Johnson	1	-	1	-	-	-	-	DNP	-	-	-	-	-	-
Chris Paul Jr.	1	-	1	-	-	-	-	-	-	-	-	-	-	-
Landon Jackson	1	-	-	-	1	-	-	-	-	-	-	-	-	-

#### **Fumbles Recovered**

Player	Number	UC	USC	MOST	TA&M	Bama	MSU	BYU	AUB	Lib	LSU	ОМ	MIZ	KU
Latavious Brini	2	-	-	-	-	-	-	1	-	-	1	-	-	-
Hudson Clark	2	-	1	-	-	-	-	1	-	-	-	-	-	-
Dwight McGlothern	1	-	-	-	-	-	-	-	-	-	-	1	-	-
Jordan Domineck	1	1	-	-	-	-	-	-	-	-	-	-	-	-
Chris Paul Jr.	1	-	1	-	-	-	-	-	-	-	-	-	-	-
Drew Sanders	1	-	-	-	-	-	-	-	-	-	-	1	-	DNP
Harper Cole	1	-	-	-	-	DNP	-	-	-	-	-	-	-	1

### **WEEKLY MEDIA SCHEDULE: WESTERN CAROLINA**

No media availability

MON

Presser: Coach Pittman

4:35 p.m. **Practice Viewing** 

Practice Viewing

6:30 p.m. Zoom: Student-Athletes

SEC Teleconference: Coach Pittman

2 p.m. Zoom: Coach Pittman

Sam Pittman Live

No media availability

FRI

No media availability

SAT

Gameday Western Carolina Kickoff - Noon TV - SECN+/ESPN+

Postgame Presser Coach Pittman & Student-Athletes

### ARKANSAS COMMUNICATIONS



#### **KYLE PARKINSON** Associate AD/Communications

Cell .....(479) 387-4753 Email.....kparkin@uark.edu Twitter.....@TheOtherKP



### **OLIVER GRIGG** Assistant Director/Communications Cell ..... (479) 502-6577

Email.....ogrigg@uark.edu Twitter.....@Oliver\_Grigg



### **GRACE TAFOLLA** Assistant Director/Communications

Cell ......(319) 310-4576 Email.....gtafolla@uark.edu Twitter.....@GraceTafolla

Office: (479) 575-2751 Fax: (479) 575-7481

Favetteville Press Box: (479) 575-6622 Little Rock Press Box: (501) 663-0514

**Mailing Address:** 

**Arkansas Communications** P.O. Box 7777 Fayetteville, AR 72701

#### Overnight/Physical Address:

University of Arkansas Arkansas Communications 350 N Razorback Road Fayetteville, AR 72701

#### **GAME CREDENTIAL REQUESTS**

All requests for media and/or photo credentials must be made online at SportsSystems.com/Arkansas. Requests should be made at least 10 days in advance. Credentials must be requested and will be granted on a game-by-game basis only. No multi-game or full season credentials will be issued.

Credentials will not be mailed. They may be picked up beginning three hours prior to kickoff at the media will call station at the base of the elevator at both Donald W. Reynolds Razorback Stadium in Fayetteville and War Memorial Stadium in Little Rock. Photo identification is required when picking up credentials

#### **ARKANSAS FTP SITE**

An FTP site is available for members of the media. For more information concerning the FTP site, contact Michelle Glover (mlglover@uark.edu).

#### SEC COACHES TELECONFERENCE

In conjunction with the Southeastern Conference, head coach Sam Pittman will participate each week in the league's teleconference of football coaches. The teleconferences will be conducted each Wednesday from Aug. 30 to Nov. 15 from 10 a.m. CT to 12:10 p.m. CT.

Accredited media members only may access the broadcast-quality teleconference. Callers may participate in the question-and-answer session with an individual coach or all SEC coaches. For more information and the teleconference number, contact the SEC Media Relations Office at (205) 458-3000.

	Brian Kelly, LSU
10:10 a.m	Kirby Smart, Georgia
10:20 a.m	Billy Napier, Florida
10:30 a.m	OPEN
10:40 a.m	Sam Pittman, Arkansas
10:50 a.m	Josh Heupel, Tennessee
11:00 a.m	Nick Saban, Alabama
11:10 a.m	Shane Beamer, South Carolina
11:20 a.m	Eliah Drinkwitz, Missouri
11:30 a.m	Jimbo Fisher, Texas A&M
11:40 a.m	Mark Stoops, Kentucky
11:50 a.m	Zach Arnett, Mississippi State
12:00 p.m	Lane Kiffin, Ole Miss
12:10 p.m	Hugh Freeze, Auburn
12:20 p.m	Clark Lea, Vanderbilt

### **SAM PITTMAN LIVE**

"Sam Pittman Live," Coach Pittman's weekly radio show presented by Lindsey and Westrock Coffee Company airs on Wednesday nights starting at 7 p.m. For the 14th straight year, the one-hour radio show will be broadcast live from the Catfish Hole.

The show will be carried throughout the state of Arkansas on the Razorback Sports Network and locally in Fayetteville on 105.3 FM, 99.5, 92.1 FM and 1290 AM.

### **RAZORBACK FOOTBALL WITH SAM PITTMAN**

"Razorback Football with Sam Pittman" is the official television coach's show of Razorback football. The one-hour show will air statewide and throughout the region on numerous television affiliates. A total of 12 shows will air throughout the season on the following stations: KATV (Sunday at 10:30 p.m.), KFSM (Sunday at 10:30 p.m.) and KNXW (Sunday at 9:30 p.m.).

The show will also be available regionally on Cox Sports Television on Wednesdays at 6 p.m. and Fox Sports Southwest on Tuesdays at 4 p.m.

### RADIO AFFILIATES

Batesville	KWOZ-FM	103.3
Camden	KCXY-FM	95.3
Camden	KAMD-FM	97.1
Crossett	KAGH-FM	104.9
Crossett	KAGH-AM	800
DeQueen	KDQN-FM	92.1
DeWitt	KDEW-FM	97.3
El Dorado	KMRX-FM	96.1
Fayetteville	KQSM-FM	92.1
Fayetteville	KAKS-FM	99.5
Fayetteville	K237GR	95.3
Forrest City	KBFC-FM	93.5
Fort Smith	KERX-FM	95.3
Glenwood	KHGZ-FM	98.9
Glenwood	KHGZ-AM	670
Hot Springs/Mena	KTTG-FM	96.3
Jonesboro	KEGI-FM	100.5
Joplin, Mo	KHST-FM	101.7
Little Rock	KABZ-FM	103.7
Magnolia	KZHE-FM	100.5
Marshall	KBCN-FM	104.3
Mena	KENA-FM	104.1
Monett, Mo	KKBL-FM	95.9
Monticello	KGPQ-FM	99.9
Morrilton	KCON-FM	99.3
Mountain Home	KOMT-FM	93.5
Ozark	KDYN-FM	96.7
Ozark	KDYN-AM	1540
Searcy	KRZS-FM	99.1
Texarkana	KKTK-AM	1400
Tulsa, Okla	KYAL-FM	99.9
Tulsa, Okla	KYAL-AM	1550
Wynne	KWYN-FM	92.5