

Saturday, Sept. 16, 2023 • 6:30 p.m. • ESPN2 • Donald W. Reynolds Razorback Stadium (76,000) • Fayetteville, Ark.

ESPN2

Brian Custer (play-by-play) Rod Gilmore (analyst) Lauren Sisler (reporter)

RAZORBACK/LEARFIELD RADIO NETWORK

Chuck Barrett (play-by-play) Quinn Grovey (analyst) Geno Bell (reporter)

SIRIUS XM RADIO

Channel 134 or 191 App 962

COACHING STAFF

ON THE FIELD (Year at Arkansas)

Sam Pittman - Head Coach (4th)

Jimmy Smith – Associate Head Coach/Running Backs (4th) Scott Fountain - Assistant Head Coach/Special Teams (4th) Marcus Woodson - Co-Defensive Coordinator (1st)

Deke Adams - Defensive Line (2nd)

Kenny Guiton - Wide Receivers (3rd)

Cody Kennedy - Offensive Line (3rd)

Deron Wilson - Secondary (1st)

IN THE BOOTH

Dan Enos - Offensive Coordinator/QBs (1st) Travis Williams - Defensive Coordinator (1st) Morgan Turner - Tight Ends (1st)

FOUR DOWNS

Under head coach Sam Pittman, the Hogs are a perfect 14-0 when winning the turnover battle. Arkansas boasts a 9-0 record when generating three or more takeways in the Pittman era.

The Razorback defense held Kent State to 26 rushing yards, the fewest rushing yards by an Arkansas opponent since 2017 when the Razorback defense limited New Mexico State to 11 rushing vards.

>>>>>

QB KJ Jefferson has thrown at least two touchdown passes in six consecutive games under center. His 53 career passing touchdowns are tied for fourthmost in the Razorbacks' record book.

QB KJ Jefferson, who accounted for a pair of touchdowns in Arkansas' win over Kent State, is currently second on the Hogs' career touchdown responsibility list with 73 (53 passing, 20 rushing).













ARKANSAS



BYU COUGARS (2-0, 0-0 Big 12)

AP/Coaches: NR/NR

Head Coach: Kalani Sitake (BYU, '00) Career Record: 58-34 (8th season)

Record at BYU: Same

ARKANSAS RAZORBACKS (2-0, 0-0 SEC)

AP/Coaches: RV/RV

Head Coach: Sam Pittman (Pittsburg State, '86)

Career Record: 21-17 (4th season) Record at Arkansas: Same

THE RUNDOWN

- · Arkansas will play under the lights at Donald W. Reynolds Razorback Stadium for the first time this season when it hosts Big 12 foe BYU on Saturday, Sept. 16. Kickoff between the Hogs and Cougars is scheduled for 6:30 p.m. on ESPN2.
- With a win against BYU, Arkansas would start 3-0 for the third consecutive season under head coach Sam Pittman. The Razorbacks have not started 3-0 in three consecutive seasons since 1977-79 under the legendary Lou Holtz.
- The Razorback defense turned in a dominant effort in the win against Kent State, limiting the Golden Flashes to 200 yards of total offense and just 26 rushing yards. Arkansas racked up 11 tackles for loss, including seven sacks, and returned an interception for a touchdown for the second consecutive game for the first time since 2016.
- QB KJ Jefferson completed 13-of-19 passes (68.4%) for 136 yards and a pair of touchdowns in the Razorbacks' win over the Golden Flashes. Jefferson, who has thrown for at least two touchdowns in each of his last six games played, is second on Arkansas' career touchdown responsibility list with 73 (53 passing touchdowns, 20 rushing touchdowns).
- **RB AJ Green** started in place of the injured RB Raheim "Rocket" Sanders in Arkansas' win against Kent State and ran for a career-high 82 yards on a career-high 15 carries (5.5 vpc). For his career, Green has totaled 743 yards and four rushing scores on 157 carries (5.7 ypc) over 27 games.
- WR Andrew Armstrong hauled in a team-leading four passes for 21 yards and two scores in the Hogs' win over Kent State. The transfer from Texas A&M-Commerce has at least one reception in 18 consecutive games dating back to 2021 and has started his Arkansas career with at least one touchdown catch in each of the first two games of 2023.
- · LB Jaheim Thomas had a career day in Arkansas' win against the Golden Flashes, tallying his second double-digit tackle game of the season with a career-high 12 total stops and two tackles for loss, including a career-high 1.5 sacks. The Cincinnati transfer ranks third among SEC defenders in total tackles (20) through two games this season.
- DL Trajan Jeffcoat carded two tackles for loss as well as a career-high 1.5 sacks in the Hogs' win over Kent State. Jeffcoat and the Arkansas defense held the Golden Flashes to 26 rushing yards, the fewest by an Arkansas opponent since New Mexico State totaled just 11 rushing yards in 2017.




PASSING

31/42 (73.8%)

382 YDS

5 TD/O INT




RUSHING

19 ATT

104 YDS

O TD




RECEIVING

9 REC

99 YDS

3 TD



TACKLES

20 TOTAL

3.5 TFL

1.5 SACKS























THE GAME: ARKANSAS vs. BYU

INSIDE THE SERIES

All-Time Record: Arkansas leads, 1-0 In Fayetteville, Ark.: N/A In Little Rock, Ark.: N/A In Provo, Utah: Arkansas leads, 1-0 Most points scored by Arkansas: 52 (2022) Most points scored by BYU: 35 (2022) Largest margin of victory by Arkansas: 17 (2022) Largest margin of victory by BYU: N/A Longest win streak by Arkansas: 1 (2022-pres.) Longest win streak by BYU: N/A

SERIES HISTORY

Date	UA/Opp Rank	Site	Result
Oct. 15, 2022		Provo, Utah	W, 52-35

100-YARD RUSHING GAMES (1)

Player	Date	Rushes	Yards	TDs
Raheim Sanders	10/15/22	15	175	2

300-YARD PASSING GAMES (1)

Player	Date	C-A	Yards	TDs
KJ Jefferson	10/15/22	29-40	367	5

100-YARD RECEIVING GAMES (0)

Rec. Yards Player Date

TOTALS

100-Yard Rushing Games (Players): 1 (1) 300-Yard Passing Games (Players): 1 (1) 100-Yard Receiving Games (Players): 0 (0)

STATISTICAL BREAKDOWN: ARKANSAS vs. BYU

Arkansas	Rank: SEC (FB:	S) Category	BYU	Rank: Big 12 (FBS)
42.0	5 (22)	Scoring Offense	27.5	11 (77)
9.5	2 (14)	Scoring Defense	8.0	3 (10)
343.5	14 (97)	Total Offense	325.5	13 (110)
245.5	4 (18)	Total Defense	265.5	3 (26)
138.5	8 (82)	Rushing Offense	79.0	14 (118)
45.0	1 (4)	Rushing Defense	61.0	2 (10)
205.0	12 (92)	Passing Offense	246.5	11 (60)
200.5	7 (59)	Passing Defense	204.5	6 (62)
21.0	6 (49)	Kickoff Return Avg.	27.0	2 (22)
19.7	3 (15)	Punt Return Avg.	3.7	13 (89)
30:47	2 (55)	Time of Possession	30:07	7 (63)
.556	3 (18)	3rd Down Conv. Pct.	.296	14 (116)
.296	6 (29)	3rd Down Conv. Pct. Defense	.333	7 (44)
47.3	3 (6)	Net Punting	49.4	1 (2)
3.0	1 (1)	Turnover Margin	2.0	2 (8)
1	5 (42)	Fumbles Recovered	1	6 (42)
0	1 (1)	Fumbles Lost	0	1 (1)
5	1(3)	Passes Intercepted	4	1 (6)
6	1(6)	Turnovers Gained	5	1 (14)
0	1 (1)	Turnovers Lost	1	3 (10)
198.3	2 (9)	Passing Efficiency	145.6	9 (59)
104.7	4 (29)	Pass Efficiency Defense	97.9	2 (19)
5.5	5 (57)	Fewest Penalties Per Game	5.5	6 (57)
60.0	11 (90) F	ewest Yards Penalized Per Game	45.5	7 (58)
4.5	2 (5)	Sacks	0.5	14 (122)
1.5	5 (57)	Sacks Allowed	0.0	1 (1)
10.5	2 (3)	Tackles for Loss	5.0	14 (83)
5.0	8 (55)	Tackles for Loss Allowed	4.0	3 (25)
40	11 (86)	First Downs	30	13 (117)
32	6 (35)	First Downs Allowed	26	1 (9)
1.000	1 (1)	Red Zone Offense	1.000	1 (1)
.667	2 (19)	Red Zone Defense	.667	1 (19)

INDIVIDUAL STATS

ARKANSAS						BYU					
Rushing	Att.	Yds.	Avg.		TD	Rushing	Att.	Yds.	Avg.	TD	
AJ Green	19	104	5.5		0	LJ Martin	22	118	5.4	0	
KJ Jefferson	18	59	3.3		1	Aidan Robbins	10	29	2.9	0	
Rashod Dubinion	13	49	3.8		1	Deion Smith	10	14	1.4	1	
Raheim Sanders	15	42	2.8		2	Kedon Slovis	6	8	1.3	3	
Passing	Comp.	Att.	Yds.	Т	D/INT	Passing	Comp.	Att.	Yds.	TD/INT	
KJ Jefferson	31	42	382		5/0	Kedon Slovis	42	65	493	4/1	
Receiving	Rec.	Yds.	Avg.		TD	Receiving	Rec.	Yds.	Avg.	TD	
Andrew Armstrong	9	99	11.0		3	Chase Roberts	11	126	11.5	1	
Isaac TeSlaa	6	117	19.5		1	Darius Lassiter	9	116	12.9	1	
Jaedon Wilson	5	114	22.8		1	Isaac Rex	6	127	21.2	1	
Luke Hasz	5	45	9.0		0	Mason Fakahua	5	30	6.0	0	
Punting	No.	Yds.	Avg.		Long	Punting	No.	Yds.	Avg.	Long	
Max Fletcher	8	379	47.4		52	Ryan Rehkow	13	665	51.2	65	
Punt Returns	No.	Yds.	Avg.	TD	Long	Punt Returns	No.	Yds.	Avg.	TD Long	
Bryce Stephens	3	59	19.7	0	39	Hobbs Nyberg	6	22	3.7	0 14	
Kickoff Returns	No.	Yds.	Avg.	TD	Long	Kickoff Returns	No.	Yds.	Avg.	TD Long	
AJ Green	3	63	21.0	0	28	Parker Kingston	4	108	27.0	0 41	
Scoring	TD	FG	PAT		Total	Scoring	TD	FG	PAT	Points	
Andrew Armstrong	3	-	-		18	Kedon Slovis	3	-	-	18	
Cam Little	-	-	12-12		12	Will Ferrin	-	-	7-9	7	
Tackles	UT-AT	TT	TFL		Other	Tackles	UT-AT	TT	TFL	Other	
Jaheim Thomas	7-13	20	3.5-16	1.5 S	SK,1PBU	Ben Bywater	4-12	16	1.5-5	-	
Jayden Johnson	7-6	13	0.5-0	1 IN	NT, 1 FF	Max Tooley	8-6	14	0.5-1	-	
Chris Paul Jr.	4-6	10	1.0-6		1.0 SK	Ethan Slade	4-5	9	1.0-1	1 PBU	
Taurean Carter	2-5	7	1.5-5		1.0 SK	Tyler Batty	3-5	8	2.0-12	1.0 SK	

LAST MEETING: ARKANSAS 52, BYU 34



SCORE BY QUARTERS					
Team	1st	2nd	3rd	4th	Total
Arkansas	7	24	14	7	52
BYU	13	8	14	0	35

SCORING SUMMARY

Qtr	Time	Scoring Play	V-H
1st	05:39	BYU - #83 I.Rex 4 yd pass from #3 J.Hall (#37 J.Smith kick), 10-82, 04:57	0-7
1st	02:37	ARK - #5 R.Sanders 15 yd rush (#29 C.Little kick), 9-75, 03:02	7-7
1st	01:11	BYU - #0 K.Epps 21 yd pass from #3 J.Hall (#37 J.Smith kick missed), 4-75, 01:26	7-13
2nd	12:19	ARK - #7 T.Knox 6 yd pass from #1 K.Jefferson (#29 C.Little kick), 10-75, 03:52	14-13
2nd	09:48	BYU - #12 P.Nacua 5 yd rush (#1 K.Hill pass from #3 J.Hall), 7-75, 02:31	14-21
2nd	06:46	ARK - #29 C.Little 34 yd FG, 10-59, 03:02	17-21
2nd	03:39	ARK - #3 M.Landers 4 yd pass from #1 K.Jefferson (#29 C.Little kick), 4-34, 01:39	24-21
2nd	00:40	ARK - #6 R.Dubinion 15 yd pass from #1 K.Jefferson (#29 C.Little kick), 7-68, 01:42	31-21
3rd	09:53	BYU - #12 P.Nacua 3 yd rush (#39 J.Oldroyd kick), 10-75, 05:07	31-28
3rd	09:20	ARK - #3 M.Landers 39 yd pass from #1 K.Jefferson (#29 C.Little kick), 2-75, 00:33	38-28
3rd	05:11	BYU - #12 P.Nacua 33 yd pass from #3 J.Hall (#39 J.Oldroyd kick), 10-75, 04:09	38-35
3rd	01:13	ARK - #3 M.Landers 5 yd pass from #1 K.Jefferson (#29 C.Little kick), 12-75, 03:58	45-35
4th	14:25	ARK - #5 R.Sanders 64 yd rush (#29 C.Little kick), 2-68, 00:29	52-35

TIME DETAILS

Kickoff time: 01:35 PM End of Game: 05:07 PM Total elapsed: 03:31

OFFICIALS

Referee: David Smith Umpire: Paul Myers Linesman: Johnny Crawford Line judge: Michael Taylor Back judge: Paul Schardein Field judge: Raymond Tate III Side judge: Bryan Murphy Center judge: Eddie Albiriton Replay Official: Ken Switzer

WEATHER

Weather: Sunny 65 F Wind: East 4 mph



Date: Oct 15, 2022 Site: Provo, Utah Stadium: LaVell Edwards Attendance: 63470

FULL GAME

ARKANSAS

RUSHING			No		ain	Los		Ne		TD	Lo		Avg
Rushing Raheim Sanders			15		75 75	0	Ξ,	17	٠,	2	64		11 :
A.I Green			11		13	0		51	٦.	0	14	- 1	4.6
K.I. Jefferson			10		32	0	- 1	32	- 1	0	14		3.2
Rashod Dubinion			4		16	0		16		0	11	- 1	4.0
						-			•			ч	
Jadon Haselwood			1		3	0		3	4	0	3	-	3.0
Malik Hornsby	_	_	1		0	0		0	_	0	0	_	0.0
	Tota	ls:	42	. 1 -	77	0		27	_1	2	64		6.6
PASSING			_	C-A		Yd	_	TE)		ng	S	acl
KJ Jefferson			Т.	29-4		36	•	5		_	39		0
	Tot	als		29-4		36		5			39	L	0
RECEIVING			1	AR	No.	. Y	ard	s	YΑ	C	TD	L	on
Matt Landers				10	8		99		2	3	3		39
Trey Knox				6	4		66		3	1	1		36
Jadon Haselwood				6	4		42		2	1	0		14
Rashod Dubinion				4	4		40		2	7	1		17
Ketron Jackson Jr.				6	3		55		8	1	0		30
AJ Green				2	2		45		3	3	0		30
Bryce Stephens				3	1		7		5	,	0		7
Warren Thompson				1	1		7		C)	0		7
Raheim Sanders				1	1		4		е	;	0		4
Jaedon Wilson				1	1		2		C)	0		2
	Tot	tals	:	40	29	1	367	1	15	4	5		39
PUNTING			1	ło.	Yds	s A	ivg	L	10.	ng	In2	0	TE
Reid Bauer			Т	1	62	6	2.0	Т	62	2	-1	П	0
	Tot	tals	:	1	62	6	2.0	Т	62	2	1		0
RETURNS		Pu	int	•		Kic	kof	f			Inter	ce	pt
	No	Y	is	Lg	No	Y	ds	Lg	,	No	Yo	is	L
Hudson Clark	0	()	0	0		0	0		1	()	C
Totals:	0	()	0	0		0	0		1	()	0
FIELD GOALS			•	Qtr		Tim	е		Dis	st	R	esi	ılt
Cam Little			Т	2nd	Т	06:4	6	Т	34	,	G	00	D
KICKOFFS			1	No.	Y	ards	3	A	vg		ТВ		ОВ
Jake Bates			Т	9	Π.	585	П		5.0	Т	9	Т	0
ALL-PURPOSE			F	Rush		cv	KE		PF		IR	т	ota
Raheim Sanders			Ť	175	Ť	4	0	Т	0	T	0	Ė	179
Matt Landers			1	0		99	0		0		0		99
A.I Green			1	51	-	15	0		0		0		96
Trev Knox			1	0		36	0		0		0	_	66
TUMBLES			-1	U	1 ,	~	U		U				00


BYU

Offilatoprier Diooka			10	54			55	0		4 3.3
Jaren Hall			6	24	1		23	0	1	1 3.8
Puka Nacua			6	20	C)	20	2		5 3.3
Mason Fakahua			7	16	2	2	14	0		5 2.0
Jacob Conover			1	5	C)	5	0		5 5.0
	Tota	ls:	30	119	4	1	115	2	1	4 3.8
PASSING			C-/	_I	Yd		TD	1.	ong	Sack
Jaren Hall			26-4		35	_	3	_	37	0
	Tot	als:	26-4	1-1	35	6	3	:	37	0
RECEIVING			TAR	No	. Y	ards	Y	AC	TD	Long
Kody Epps			14	9	Т	125	4	7	1	37
Puka Nacua			13	8		141	5	2	1	33
Keanu Hill			4	4		61	1	9	0	22
Isaac Rex			3	2		6	- 6	6	1	4
Brayden Cosper			1	1		10	:	3	0	10
Christopher Brooks			2	1		7		5	0	7
Chase Roberts			2	1		6	- 6	3	0	6
Mason Fakahua			2	0		0	-)	0	0
Blake Freeland			0	0		0	- 0)	0	0
	Tot	als:	41	26	:	356	13	38	3	37
PUNTING			No.	Yd	s A	vg	Lo	na	In2	0 TB
Rvan Rehkow			2	86	4	3.0	4	4	1	0
•	Tot	als:	2	86	4	3.0	4	4	1	0
RETURNS		Pun	t		Kic	koff			Inte	rcept
	No	Yds	s Lg	No	Y	ds	Lg	No	Y	ds Lg
Hobbs Nyberg	1	5	5	0		0	0	0	Т	0 0
Totals:	1	5	5	0	-	0	0	0	Т	0 0
FIELD GOALS			Qtr		Tim	е	Di	st	F	Result
KICKOFFS			No.	Y	ards	3	Avg		тв	ОВ
			6	Т	375		62.5	_	6	0
Jacob Oldroyd					cv	KR	P		IR	Total
Jacob Oldroyd ALL-PURPOSE			Rus	1 н						
			Rusi 20		41	0	()	0	161
ALL-PURPOSE				1		0	(_	0	161 125
ALL-PURPOSE Puka Nacua			20	1	41		1 -)		



Team Statistics report Arkansas vs BYU (Oct 15, 2022)

FULL GAME	ARK	BYU
FIRST DOWNS	34	27
Rushing	14	7
Passing	18	16
Penalty	2	4
NET YARDS RUSHING	277	115
Rushing Attempts	42	30
Average Per Rush	6.6	3.8
Rushing Touchdowns	2	2
Yards Gained Rushing	277	119
Yards Lost Rushing	0	4
NET YARDS PASSING	367	356
Completions-Attempts-Int	29-40-0	26-41-1
Average Per Attempt	9.2	8.7
Average Per Completion	12.7	13.7
Passing Touchdowns	5	3
TOTAL OFFENSE YARDS	644	471
Total offense plays	82	71
Average Gain Per Play	7.9	6.6
Fumbles: Number-Lost	1-1	4-2
Penalties: Number-Yards	7-98	4-50
PUNTS-YARDS	1-62	2-86
Average Yards Per Punt	62.0	43.0
Net Yards Per Punt	57	43
Inside 20	1	1
50+ Yards	1	0
Touchbacks	0	0
Fair catch	0	1
KICKOFF-YARDS	9-585	6-375
Average Yards Per Kickoff	65.0	62.5
Net Yards Per Kickoff	40	37.5
Touchbacks	9	6
Fair Catch Yards	0	0
Punt returns: Number-Yards-TD	0-0-0	1-5-0
Average Per Return	0.0	5.0
Kickoff returns: Number-Yds-TD	0-0-0	0-0-0
Average Per Return	0.0	0.0
Interceptions: Number-Yds-TD	1-0-0	0-0-0
Fumble Returns: Number-Yds-TD	0-0-0	0-0-0
Miscellaneous Yards	0	0
Possession Time	31:13	28:47
1st Quarter	07:07	07:53
2nd Quarter	09:04	05:56
3rd Quarter	04:31	10:29
4th Quarter	10:31	04:29
Third-Down Conversions	12-15	7-13
Fourth-Down Conversions	0-1	1-3
Red-Zone Scores-Chances	6-7	3-3
Touchdowns	6-7 5-7	3-3
Field goals	1-7	0-3
Field goals Sacks By: Number-Yards	0-0	0-3
Sacks By: Number-Yards PAT Kicks	7-7	3-4
	/-/ 0-0	- ·
2Pts Conversions	**	1-1
Field Goals	1-1	0-0
Points off Turnover	14	0



Date: Oct 15, 2022 Site: Provo, Utah Stadium: LaVell Edwards Attendance: 63470

FULL GAME ARKANSAS

#	Name		Solo	Ast	Total	Sacks-Yds	TFL-Yds	FF	FR-Yds	Int-Yds	BrUp	Blks	QBH
17	Hudson Clark		4	7	11	0.0-0	0.0-0	0	1-0	1-0	0	0	0
18	Trent Gordon		4	3	7	0.0-0	0.0-0	0	0-0	0-0	0	0	0
7	Latavious Brini		6	0	6	0.0-0	1.0-2	0	1-0	0-0	0	0	0
10	Bumper Pool		3	3	6	0.0-0	0.0-0	0	0-0	0-0	0	0	0
3	Dwight McGlothern		5	0	5	0.0-0	0.0-0	1	0-0	0-0	0	0	0
42	Drew Sanders		1	3	4	0.0-0	0.0-0	1	0-0	0-0	0	0	2
27	Chris Paul Jr.		2	1	3	0.0-0	1.0-1	0	0-0	0-0	0	0	1
5	Cameron Ball		2	1	3	0.0-0	1.0-2	0	0-0	0-0	0	0	0
56	Zach Williams		1	2	3	0.0-0	0.0-0	0	0-0	0-0	0	0	0
99	Terry Hampton		1	1	2	0.0-0	0.0-0	0	0-0	0-0	0	0	0
50	Eric Gregory		1	1	2	0.0-0	0.0-0	0	0-0	0-0	0	0	1
14	Jordan Domineck		1	1	2	0.0-0	0.0-0	0	0-0	0-0	0	0	0
15	Simeon Blair		0	2	2	0.0-0	0.0-0	0	0-0	0-0	1	0	0
48	Eli Stein		1	0	1	0.0-0	0.0-0	0	0-0	0-0	0	0	0
45	Jackson Woodard		1	0	1	0.0-0	0.0-0	0	0-0	0-0	0	0	0
33	Isaiah Nichols		0	1	1	0.0-0	0.0-0	0	0-0	0-0	0	0	0
4	Malik Chavis		0	1	1	0.0-0	0.0-0	0	0-0	0-0	0	0	0
16	Keuan Parker		0	1	1	0.0-0	0.0-0	0	0-0	0-0	0	0	0
23	Dorian Gerald		0	0	0	0.0-0	0.0-0	0	0-0	0-0	0	0	1
		Totals	33	28	61	0.0-0	3.0-5	2	2-0	1-0	1	0	5
вγι	J												

#	Name		Solo	Ast	Total	Sacks-Yds	TFL-Yds	FF	FR-Yds	Int-Yds	BrUp	Blks	QBH
31	Max Tooley		6	2	8	0.0-0	0.0-0	- 1	0-0	0-0	0	0	0
1	Micah Harper		4	4	8	0.0-0	0.0-0	0	0-0	0-0	0	0	0
11	Gabe Jeudy-Lally		3	4	7	0.0-0	0.0-0	0	0-0	0-0	0	0	0
2	Ben Bywater		3	4	7	0.0-0	0.0-0	0	0-0	0-0	0	0	0
18	Kaleb Hayes		5	0	5	0.0-0	0.0-0	0	0-0	0-0	1	0	0
41	Keenan Pili		3	2	5	0.0-0	0.0-0	0	1-0	0-0	0	0	0
25	Talan Alfrey		2	2	4	0.0-0	0.0-0	0	0-0	0-0	1	0	0
92	Tyler Batty		2	1	3	0.0-0	0.0-0	0	0-0	0-0	0	0	0
94	John Nelson		2	1	3	0.0-0	1.0-1	0	0-0	0-0	0	0	2
13	Jackson Kaufusi		2	- 1	3	0.0-0	0.0-0	0	0-0	0-0	0	0	0
95	Caden Haws		1	2	3	0.0-0	0.0-0	0	0-0	0-0	1	0	0
51	Alden Tofa		1	2	3	0.0-0	0.0-0	0	0-0	0-0	0	0	0
45	Pepe Tanuvasa		0	3	3	0.0-0	0.0-0	0	0-0	0-0	0	0	0
28	Hayden Livingston		2	0	2	0.0-0	0.0-0	0	0-0	0-0	0	0	0
0	Jakob Robinson		2	0	2	0.0-0	0.0-0	0	0-0	0-0	0	0	0
97	Hunter Greer		1	- 1	2	0.0-0	0.0-0	0	0-0	0-0	0	0	0
26	Ethan Slade		1	1	2	0.0-0	0.0-0	0	0-0	0-0	1	0	0
91	Earl Tuioti-Mariner		1	1	2	0.0-0	0.0-0	0	0-0	0-0	0	0	0
49	Payton Wilgar		0	2	2	0.0-0	0.0-0	0	0-0	0-0	0	0	0
55	Lorenzo Fauatea		0	2	2	0.0-0	0.0-0	0	0-0	0-0	0	0	0
34	Josh Wilson		1	0	1	0.0-0	0.0-0	0	0-0	0-0	0	0	0
5	D'Angelo Mandell		0	1	1	0.0-0	0.0-0	0	0-0	0-0	1	0	0
53	Fisher Jackson		0	1	1	0.0-0	0.0-0	0	0-0	0-0	0	0	0
19	Mory Bamba		0	- 1	1	0.0-0	0.0-0	0	0-0	0-0	0	0	0
_		Totals	42	38	80	0.0-0	1.0-1	- 1	1-0	0-0	5	0	2

IN DEPTH CHART: OFFENSE

	IN DEPTH CHART: OFFENSE				
WR	2 Andrew Amrstrong 6-4, 201, R-Sr. Caught 2 TDs vs. Kent State Led team with 5 catches vs. WCU Transfer from D2 Texas A&M Commerce, played 2 seasons appearing in 20 games with 13 starts Jumped onto scene with 62 catches for 1,020 yards and 13 scores in 2022.	2023 2022 TAMC 2021 TAMC Totals	REC 9 62 15 86	YDS 99 1020 297 1416	TD 3 13 3 19
n.	17 Tyrone Broden 6-7, 195, R-Sr. Transfer from Bowling Green State, where he played in 32 games with 21 starts over four seasons Arrived in ARK in time to participate in spring drills Detroit native was a 3-star prospect from W. Bloomfield HS. 13 Jaedon Wilson 6-3, 179, R-So.	2023 2022 BG 2021 BG 2020 BG 2019 BG Totals	REC 1 32 36 6 0 75	YDS 3 506 596 97 0 1202 YDS	TD 0 7 5 0 0 0 12
WR 🔊	Scored first TD of the season with first career TD, 65-yd catch vs. WCU Caught 3 passes for 49 yards last season in 8 games Snagged a 2-point conversion pass in Liberty Bowl win Former 3-star recruit out of DeSoto HS (Texas). 16 Isaiah Sategna 5-11, 180, R-Fr.	2023 2022 2021 Totals	5 3 0 8 REC	114 49 0 163 YDS	1 0 0 1 TD
	Consensus four-star prospect by 247Sports, Rivals and ESPN Member of Rivals250, coming in as the No. 159 overall prospect in the nation Named 2021-22 Gatorade Arkansas Boys Track & Field Athlete of the Year. 72 Andrew Chamblee 6-6, 304, R-Fr.	2023 2022 Totals	2 2 4	14 12 26	0 0 0
	Earned first career start vs. Western Carolina Former 4-star prospect Rated No. 2 player in Arkansas High school teammates with ARK DL Nico Davillier at Maumelle (Ark.) HS. -OR- 51 Devon Manuel 6-9, 310, R-So.	2023 Totals	2 2 GP	i	2 2 GS
TM	Played in 1 game last season, seeing action in win at Auburn Consensus 3-star recruit out of Sunset, La., where he also played basketball. 62 Brady Latham 6-5, 312, R-Sr.	2023 2022 Totals	2 1 3 GP	(0 0 0 cs
LG	Missed season opener vs. WCU Voted a team captain Team-best 36 straight starts snapped vs. WCU Preseason 2nd team All-SEC (Coaches, Media) Earned 3rd team All-SEC from PFF last season Pronounced lay-them. 67 Josh Street 6-6, 311, R-So.	2023 2022 2021 2020 2019 Totals	13 13 10 3 40	1	13 13 10 0 37
	Former walk-on from Bentonville, Ark. earned scholarship this preseason Played in all 13 games last season, primarily on special teams Can also play center. 55 Beaux Limmer 6-5, 307, R-Sr.	2022 Totals	14 14 6P		0 0 0 6S 2 11
C	26 straight starts (23 at RG) Preseason 3rd Team All-American (Athlon, Phil Steele), Preseason 1st Team All-SEC (Athlon), 2nd Team (Coaches, Phil Steele) Earned 3rd Team All-America from PFF in 2022, 2nd team All-SEC (AP, PFF). 56 Amaury Wiggins 6-3, 310, R-So.	2022 2021 2020 2019 Totals	13 6 4 38 GP		GS
	Transfer from Coffeyville CC, where he played in four games last year at center Earned first-team honors in the Kansas Jayhawk Community College Conference Can also play guard. 78 Joshua Braun 6-6, 348, R-Jr.	2022 COF Totals	4 5 GP 2		0 0 0 GS 2
RG	Started at LG in opener Transfer from Florida, where he played in 26 games Saw time at both guard spots for Gators Originally committed to play at Georgia when Coach Pittman was OL coach at UGA Married to Azucena. 53 Ty'Kieast Crawford 6-5, 326, Sr.	2022 FLA 2021 FLA 2020 FLA Totals 2023 2022 2021	13 11 28 GP 2 12		7 0 9 GS 1 2
BT	Earned start in opener vs. WCU Started his first game at ARK vs. LSU Played 2020 season at Charlotte, playing in 6 games and starting 3 Originally committed to Arkansas out of high school. 75 Patrick Kutas 6-5, 313, So.	2020 Totals 2023	13 6 33 GP 2		0 3 6 GS 2
KI 💮	Earned first career start vs. WCU Played in all 13 games as a true freshman, primarily on special teams 4-star recruit out of Christian Brothers HS in Memphis, Tenn. playing both offensive line and defensive line. 76 E'Marion Harris 6-7, 292, R-Fr. Played in 2 games during his freshman season, including the majority of the Liberty Bowl win over Kansas Son of	2022 Totals 2023	13 15 GP 1		-
OP	former Razorback Elliott Harris. 1 KJ Jefferson 6-3, 247, R-Sr. Preseason 1st team All-SEC (Athlon), 2nd team All-SEC (Coaches, Media, Phil Steele) Entered season in career Top	2022 Totals 2023 2022 2021 2020	2 3 C-A-I 31-42-0 204-300-5 198-294-4	YDS 382 2636 2676 295 197 6186	0 0 TD 5 24 21
AD S	10 at Arkansas in pass attempts, completions, passing yards, TD passes, total plays, total yards and TD responsibility. 6 Jacolby Criswell 6-1, 230, R-Jr. Transfer from North Carolina, where he played three seasons as the Tar Heels' back-up QB Arkansas native is from	2020 2019 Totals 2023 2022 UNC 2021 UNC	20-41-0 14-31-1 467-708-10 C-A-1 2-2-0 2-6-0 13-21-1 3-4-1	295 197 6186 YDS 28 9 179	3 0 53 TD 1 0
DR	Morrilton, Ark., where he was a 4-star prospect and No. 2 player in Arkansas Arkansas Gatorade POY in 2019. 5 Raheim Sanders 6-2, 242, Jr. Missed game vs. Kent State Voted a team captain Only returning player in the nation with 1400+ yards rushing/250+	2020 UNC Totals 2023 2022	20-33-2 ATT 15 222	16 232 YDS 42 1443	TD 2 10
IND	yards receiving First Razorback to rush for 1400+ yards and return to school since Darren McFadden. O AJ Green 5-11, 205, Jr. Earned first career start vs. Kent State Ran for career-best 414 yards as a sophomore Ran for career-high 99 yards and a score in Liberty Bowl win over Kansas to cap 2022 season Former 4 star prospect and No. 2 player in Oklahoma.	2021 Totals 2023 2022 2021	114 351 ATT 19 87 47	578 2063 YDS 104 414 227	5 17 TD 0 3 1
TE	9 Luke Hasz 6-3, 242, Fr. Highest rated recruit in ARK class according to ESPN 4-star TE and No. 3 TE in the nation according to ESPN Caught 35 passes for 597 yards and 9 TDs as a senior at Bixby HS Twin brother Dylan is a DB for the Hogs Pronounced HAZ.	Totals 2023 Totals	153 REC 5 5	745 YDS 45 45	7 D 0 0
	44 Francis Sherman 6-3, 247, Sr. Transfer from Louisville where he played three seasons Played in all 13 games during 2022 season, making a pair of starts Played TE and DE at Bay HS in Bay Village, Ohio.	2023 2022 LOU 2021 LOU 2020 LOU Totals	REC 0 1 0 3 4	YDS 0 13 0 19 32	TD 0 0 0 1 1
WR	4 Isaac TeSlaa 6-4, 216, Sr. Transfer from D2 Hillsdale College in Michigan Named the 2022 GMAC Offensive Player of the Year Named to Bruce Feldman's Freaks List during preseason (10-5 broad jump, 38" vertical) Pronounced teh-SLAW.	2023 2022 HIL 2021 HIL 2020 HIL Totals	REC 6 68 45 5 124	YDS 117 1325 698 93 2233	TD 1 13 7 0 21
	88 Davion Dozier 6-4, 205, Fr. First career catch was a TD vs. WCU A 4-star prospect according to Rivals and On3 Rated the No. 22 player in Alabama and the No. 43 wide receiver in the country by Rivals.	2023 Totals	REC 1	YDS 14 14	TD 1

IN DEPTH CHART: DEFENSE

2023 2022	U-A-T 3-3-6 9-14-23	TFL 3.0 3.5	SACK 1.0 3.0
2021 LSU Totals	0-0-0 12-17-29 U-A-T 1-2-3	0.0 6.5 TFL	0.0 4.0 SACK
2022 PIT 2021 PIT 2020 PIT 2020 PIT 2019 PIT Totals	11-8-19 17-9-26 8-5-13 8-6-14 46-30-76	5.5 6.5 7.0 4.0 24.0	1.0 2.5 5.5 4.0 2.0 15.0
2023 2022 2021 2020	U-A-T 2-5-7 DNP - Injured 6-18-24 4-7-11	1.5 3.0 0.0	1.0 1.0 0.0
Totals 2023 2022 LT 2021 IT	12-30-42 U-A-T 3-2-5 18-6-24 11-14-25	4.5 TFL 2.0 4.0 4.0	2.0 SACK 1.5 2.0 1.0
2020 LT 2019 LT Totals	8-15-23 0-0-0 40-37-77 U-A-T 2-2-4	1.5 0.0 11.0 TFL 0.5	0.5 0.0 4.5 SACK 0.0
2022 2022 2021 2020 2019 Totals	8-11-19 7-20-27 12-15-27 1-3-4 30-51-81	4.0 4.0 3.0 0.0 11.5	2.0 1.0 2.5 0.0 5.5
2023 2022 2021 Totals	U-A-T 1-5-6 9-22-31 0-1-1 10-28-38	TFL 0.0 2.5 0.0 2.5	0.0 1.0 0.0 1.0
2023 2022 MIZ 2021 MIZ 2020 MIZ 2019 MIZ Totals	U-A-T 12-3 15-5-20 23-11-34 18-5-23 DNP - redshirt 63-24-87	TFL 20 3.0 2.0 10.0	\$ACK 1.5 1.0 3.5 6.0
2023 2022 2021 2020 2019 Totals	U-A-T 0-2-2 11-23-34 7-16-23 9-13-22 6-6-12 33-60-93	TFL 0.0 6.5 5.5 1.5 0.0 13.5	SACK 0.0 4.5 2.5 1.0 0.0 8.0
2023 2022 2021 Totals	U-A-T 4-6-10 38-24-62 0-1-1 42-31-73	TFL 1.0 8.0 0.0 9.0	1.0 4.0 0.0 5.0
Spence		TFL	SACK
2023 Totals	1-4-5 1-4-5	0.0	0.0
2023 2022 CIN 2021 CIN 2020 CIN Totals	U-A-T 7-13-20 25-45-70 9-14-23 0-2-2 41-74-115	3.5 6.5 0.5 0.0 10.5	5ACK 1.5 2.0 0.5 0.0 4.0
2023 2022 Totals	U-A-T 1-2-3 8-4-12 9-6-15	TFL 0.0 0.5 0.5	0.0 0.0 0.0
2023 2022 2021 LSU 2020 LSU Totals	U-A-T 1-0-1 43-9-52 26-6-32 8-1-9 78-16-94	1.0 1.0 2.0 0.0 3.0	INT 1 4 1 0 6
2023 2022 TCU 2021 TCU 2020 TCU 2019 TCU Totals	U-A-T 1-0-1 13-1-14 5-0-5 6-3-9 14-4-18 39-8-47	TFL 0.0 0.0 0.0 1.5 0.0 1.5	INT 0 0 1 1 0 0 0 0 1 1 0 0 1 1
2023 2022 BAY 2021 BAY 2020 BAY 2019 BUT Totals	U-A-T 32-5 41-39-80 29-4-33 2-1-3 52-18-70 127-64-191	TFL 0.0 10.0 2.0 0.0 3.0 15.0	INT 0 1 3 0 3 7
2023 2022 2021 2020 2019 Totals	U-A-T 0-0-0 7-8-15 8-6-14 1-0-1 1-1-2 17-15-32	TFL 0.0 0.0 0.0 0.0 0.0 0.0	INT 0 0 1 1 0 0
2023 2022 2021 Totals	U-A-T 7-6-13 18-17-35 9-15-24 30-37-67	TFL 0.5 2.5 2.0 5.0	1NT 1 0 0
2023 2022 2021 2020 Totals	U-A-T 2-1-3 33-34-67 9-13-22 32-15-47 76-63-139	TFL 1.0 4.0 1.0 1.0 7.0	INT 1 1 0 3 5
2023 Totals	U-A-T 4-3-7 4-3-7	TFL 0.5 0.5	INT 0 0
2023 Totals	U-A-T 2-1-3 2-1-3	TFL 0.0 0.0	INT 0 0
2023 2022 BAY 2021 BAY Totals	U-A-T 2+3 12-4-16 2-2-4 16-7-23	TFL 10 1.5 0.5 3.0	INT 0 0 0
	U-A-T	TFL	INT

40 Landon Jackson | 6-7, 281, Jr.

Voted a team captain by his teammates ... Represented ARK at SEC Media Days ... Transfer from LSU, played in 5 games as a true freshman in 2021 ... 4-star prospect out of Texarkana, Texas where he was the No. 7 DE in the nation.

6 John Morgan III ||| 6-2, 270, R-Sr.

Transfer from Pitt, where he played in 53 games (8 starts) over 5 seasons for the Panthers ... Practiced with the Hogs during spring drills after transferring ... His 14.0 career sacks are most on ARK roster.

9 Taurean Carter ||| 6-3, 303, R-Sr.

Logged his 2nd career sack in opener ... Missed the 2022 season while recovering from knee surgery, injured knee during 2022 spring game ... Appeared in all 13 games in 2021 with 24 tackles ... Pronounced tour-ee-an.

93 Keivie Rose | 6-3, 303, R-Sr.

Notched a sack and 1.5 TFLs vs. WCU ... Transfer from Louisiana Tech ... Played 4 seasons for the Bulldogs, appearing in 35 games ... Did not participate in spring practices at Arkansas, arriving in the summer ... Pronounced KEE-vee.

50 Eric Gregory ||| 6-4, 318, R-Sr.

Played in all 13 games with a career-high 10 starts in 2022, making 19 tackles and matching his career-high with 4.0 TFLs ... Has played in every game each of last 2 years (26) ... Has played both DT and DE in his career.

5 Cam Ball ||| 6-5, 319, R-So.

Saw action in all 13 games during his redshirt freshman season, making 31 stops with 2.5 TFLs ... Earned start in Liberty Bowl win over Kansas, recording his first career sack ... Played in 2 games a true freshman in 2021.

7 Trajan Jeffcoat ||| 6-4, 281, *R-Sr.

Recorded a career-best 1.5 sacks vs. Kent State ... Voted a team captain ... Transfer from Missouri, played in 48 games (30 starts) ... Earned 1st Team All-SEC honors (AP, Coaches) in 2020 ... Preseason 4th team All-SEC (Phil Steele).

56 Zach Williams | 6-4, 250, *Sr.

Made a career-best 34 tackles last season to go with career-bests in TFLs (6.5) and sacks (4.5) ... Son of former Arkansas linebacker Rickey Williams (1984-87) ... 1 of 7 Hogs to broad jump 10+ feet this offseason.

27 Chris Paul Jr. | 6-1, 233, R-So.

Made 62 tackles with 8.0 TFLs in 13 games as a redshirt freshman ... Earned 2nd team Freshman All-America status (The Athletic, PFN) and Freshman All-SEC ... Saw action in four games as a true freshman in 2021, making one tackle .

3 Antonio Grier ||| 6-1, 230, *R-Sr. -OR- 22 Brad Spence ||| 6-2, 237, Fr.

Grier played in 48 games (27 starts) over 5 seasons at USF ... Pick-6 on his first snap at ARK ... Spence logged team's first pick-6 of the season - first since 2020 - vs. WCU returning it 85 yards ... 3-star recruit from Klein Forest HS (Texas).

28 Jaheim Thomas ||| 6-4, 240, R-Jr.

Logged a career-high 12 stops vs. Kent State ... Transfer from Cincinnati played in 29 games (1 start) for Bearcats . Posted career year in 2022 (70 tackles, 6.5 TFLs, 2 sacks) ... Former 4-star recruit and No. 5 recruit out of Ohio in 2019.

36 Jordan Crook | 6-0, 220, So.

Played in all 13 games as a true freshman, earning start in Liberty Bowl victory ... Made 12 stops in first campaign, including 7 in Liberty Bowl win over Kansas ... No. 9 player in Dallas Metro according to Dallas Morning News.

2 Dwight McGlothern || 6-2, 188, Sr.

1st team preseason All-SEC (Coaches, Athlon) ... Forced 6 turnovers (4 INTs, 2 FFs) with a career-best 52 tackles in his first season at ARK ... Transfer from LSU, where he played in 17 games with 6 starts in 2 seasons.

25 Kee'yon Stewart | 6-0, 185, R-Sr.

Started 8 games and played in 30 games over 4 seasons at TCU ... Made 14 stops and played in 13 games for Horned Frogs, finishing as national runner-up ... Former 3-star recruit won Texas HS stat championship as a senior.

13 Alfahiym Walcott ||| 6-2, 210, *Sr.

Transfer from Baylor, where he was a 2nd team Big 12 performer for the Bears in 2022, making a career-best 80 tackles ... Began his career at Butler CC, spending 2 seasons there, playing in 1 (70 tackles and 3 INTs in 13 games).

4 Malik Chavis ||| 6-2, 194, R-Sr.

Started 6 games and played in 12 as a junior in 2022, primarily at safety ... Made a career-high 15 tackles ... Intercepted his first career pass in his first career start vs. UAPB in 2021 ... Pronounced chav-is (rhymes with have).

8 Jayden Johnson | 6-2, 206, Jr.

Picked a pass and forced a fumble in opener ... Made 7 starts and played in 12 games as a sophomore in 2022, making a career-best 35 stops ... Three-star prospect out of Cedartown, Ga. ... Played QB, WR, RB, CB and safety in high school.

17 Hudson Clark III 6-2, 188, R-Sr.

Earned 1st team All-SEC honors from USA Today last season after recording career marks in games (13), starts (10) and tackles (67) ... Former walk-on burst onto scene in 2020 with 3 INTs vs. Ole Miss ... Both parents are U of A grads.

15 Jaheim Singletary | 6-2, 187, R-Fr.

Former 5-star recruit transferred from Georgia following spring practice ... Played in 3 games at UGA during freshman season to preserve redshirt ... No. 3 CB and No. 5 prospect in Florida according to ESPN.

11 Jaylon Braxton ||| 6-0, 185, Fr.

Saw first action in opener vs. WCU ... Braxton is highest rated recruit in ARK class according to 247Sports ... No. 141 in Top247 rankings and No. 217 in ESPN 300, No. 8 CB nationall and No. 9 player in Texas.

1 Lorando Johnson | 6-0, 193, R-Jr.

Transfer from Baylor, where he played in 19 games with 13 starts in 2 seasons ... Participated in spring practice at Arkansas following transfer ... Former 4-star prospect out of Lancaster HS (Texas) ... Nickname is Snaxx.

18 TJ Metcalf | 6-1, 206, Fr.

Recovered a fumble in win over WCU ... 4-start recruit out of Pinson Valley HS (Alabama), where he was ranked the No. 33 safety in the nation and 23rd best prospect in Alabama.









































RAZORBACK TRENDS

	2023	Streak	Pittman
Overall	2-0	W3	21-17
At Home	2-0	W3	14-7
On the Road	0-0	L1	4-9
Neutral	0-0	W1	3-1
September	2-0	W2	9-2
October	0-0	W2	5-7
November	0-0	L1	5-6
December/January	0-0	W2	2-2
050	0.0	14	10.16
vs. SEC vs. Non-Conference	0-0 2-0	L1 W3	10-16 11-1
vs. Ranked Opponents	0-0	W1	5-13
vs. numeu opponents	0 0	•••	0 10
Record in Games			
Decided by 7 pts or less	0-0	W1	4-9
Decided by 3 pts or less	0-0	W1	3-8
During the day At night	2-0 2-1	W3 W1	15-13 6-4
At Hight	۷ ۱	441	0 4
Record When Scoring			
Less than 21 points	0-0	L3	2-6
21+ points	2-0	W3	19-11
30+ points	1-0	W9	13-5
40+ points	1-0	W7	9-2
50+ points	1-0	W3	3-1
Record When Allowing			
Less than 14 points	2-0	W2	8-1
Less than 21 points	2-0	W2	11-1
21+ points	7-5	W1	10-16
•			
Record When	1.0	1110	47.5
Scoring first	1-0	W3	16-5
Opponents score first	1-0 2-0	W1 W4	5-12 16-5
Leading after the 1Q Trailing after the 1Q	0-0	L2	3-1
Tied after the 1Q	0-0	W1	2-1
Leading at halftime	2-0	W3	16-4
Trailing at halftime	0-0	L4	5-13
Tied at halftime	0-0	L2	0-0
Leading after the 3Q	2-0	W16	19-2
Trailing after the 3Q	0-0	L6	1-14
Tied after the 3Q	0-0	L1	1-1
In overtime games	0-0	W2	2-0
Record With			
Less than 400 yards total offense	2-0	W2	7-6
400+ yards total offense	0-0	W2	14-1
500+ yards total offense	0-0	W6	7-2
600+ yards total offense	0-0	W2	3-
Less than 100 yards rushing	0-0	L2	1-3
100+ yards rushing	2-0	W3	20-14
200+ yards rushing	0-0	W4	13-7
300+ yards rushing	0-0	W3	4-
Less than 200 yards passing	1-0	W2	8-5
200+ yards passing	1-0	W2	13-12
300+ yards passing	0-0	W2	3-4
400+ yards passing	0-0	L2	0-0
A 300-yard passer	0-0	W2	3-4
A 100-yard rusher	0-0	W4	10-7
Record When Allowing			
Less than 200 total yards	0-0	W6	0-0
200+ total yards	2-0	W3	21-17
300+ total vards	0-0	W1	14-16
400+ total yards	0-0	W1	10-12
Less than 100 rush yards	2-0	W3	8-
100+ rush yards	0-0	L1	13-16
200+ rush yards	0-0	L1	3-8
Less than 200 pass yards	1-0	W1	8-4
200+ pass yards	1-0	W2	13-13
300+ pass yards	0-0	W2	7-2 2-2
400+ pass yards A 300-yard passer	0-0	W1 W2	7-2
	0-0	WZ	4-9
A 1()()-vard riisher		Li	٦,
A 100-yard rusher			
Record When Having			
Record When Having No turnovers	2-0	W6	
Record When Having No turnovers Less than 3 turnovers	2-0	W3	20-15
Record When Having No turnovers Less than 3 turnovers 3 or more turnovers	2-0 0-0	W3 W1	20-15 1-2
Record When Having No turnovers Less than 3 turnovers 3 or more turnovers No takeaways	2-0 0-0 0-0	W3 W1 L1	20-15 1-2 3-8
Record When Having No turnovers Less than 3 turnovers 3 or more turnovers No takeaways Less than 3 takeaways	2-0 0-0 0-0 1-0	W3 W1 L1 W1	20-15 1-2 3-8 12-17
Record When Having No turnovers Less than 3 turnovers 3 or more turnovers No takeaways Less than 3 takeaways 3 or more takeaways	2-0 0-0 0-0 1-0 1-0	W3 W1 L1 W1 W11	9-2 20-15 1-2 3-8 12-17 9-0
Record When Having No turnovers Less than 3 turnovers 3 or more turnovers No takeaways Less than 3 takeaways 3 or more takeaways Win turnover battle	2-0 0-0 0-0 1-0 1-0 2-0	W3 W1 L1 W1 W11	20-15 1-2 3-8 12-17 9-0 14-0
Record When Having No turnovers Less than 3 turnovers 3 or more turnovers No takeaways Less than 3 takeaways 3 or more takeaways Win turnover battle Lost turnover battle	2-0 0-0 0-0 1-0 1-0 2-0 0-0	W3 W1 L1 W1 W11 W14 L2	20-15 1-2 3-8 12-17 9-0 14-0 2-7
A 100-yard rusher Record When Having No turnovers Less than 3 turnovers 3 or more turnovers No takeaways Less than 3 takeaways 3 or more takeaways Win turnover battle Lost turnovers bettle Turnovers even	2-0 0-0 0-0 1-0 1-0 2-0 0-0	W3 W1 L1 W1 W11 W14 L2 L2	20-15 1-2 3-8 12-17 9-0 14-0 2-7 5-10
Record When Having No turnovers Less than 3 turnovers 3 or more turnovers No takeaways Less than 3 takeaways 3 or more takeaways Win turnover battle Lost turnover battle	2-0 0-0 0-0 1-0 1-0 2-0 0-0	W3 W1 L1 W1 W11 W14 L2	20-15 1-2 3-8 12-17 9-0 14-0 2-7

RAZORBACK NOTEBOOK

HEAD HOG

- Fourth-year head coach Sam Pittman leads Arkansas in 2023 on the heels of its second straight bowl appearance.
- Pittman has led the Razorbacks to seven-plus wins in two consecutive seasons as well as bowl eligibility in each of the last three seasons
- Pittman is the fourth Arkansas head coach in history to lead the Razorbacks to bowl eligibility in each of their first three seasons on the job, joining Lou Holtz (1977-79), Ken Hatfield (1984-86) and Houston Nutt (1998-2000).
- Saturday night's game against BYU marks Pittman's 39th game as the head coach at Arkansas. Of those 39 games, 33 have been against an opponent from the SEC, a Power 5 foe and/or an opponent ranked in the AP Top 25 poll.
- Arkansas has beat five ranked FBS teams under Pittman. Since his first season, 25 of Arkansas' 36 FBS foes have either been ranked or received votes in the national polls.



Sam Pittman is the fourth Arkansas head coach in history to lead the Razorbacks to bowl eligiblity in each of their first three seasons, joining Lou Holtz, Ken Hatfield and Houston Nutt.

QB1

- QB KJ Jefferson, the unquestioned leader of the Arkansas offense, is the Razorbacks' full-time starting quarterback for a third consecutive season and makes his 29th career start under center this Saturday against Kent State.
- Arkansas has a 18-8 record including two bowl victories in games that Jefferson has started over the past two seasons.
- Voted a captain by his teammates for the third consecutive season, Jefferson is just the second three-time team captain

in school history. He follows Herbert Fishback, a three-time team captain from 1895-97 at Arkansas - the second, third and fourth years of the program's existence.

- Jefferson has led the Hogs to a bowl game in back-to-back seasons, highlighted by a nine-win season in 2021 - their most wins in a year since 2011. He led the Razorbacks to their first bowl game win since the 2016 Liberty Bowl and their first New Year's Day bowl game win since the 2000 Cotton Bowl.
- In 2022, Jefferson passed for 2,648 yards and 24 scores with just five interceptions, completing 68% of his passes and surpassing his 2021 percentage (67.3%) for the secondbest all-time single-season mark at Arkansas.
- Jefferson also totaled 640 rushing yards and nine scores on the ground. He is the first Arkansas quarterback to rush for 500-plus yards in back-to-back seasons since QB Matt Jones, who rushed for 500-plus yards from 2001-04.
- Jefferson's name is all over the program's all-time records, having already cracked the career top 10 lists for:
 - » Pass attempts: 708 No. 8
 - » Pass completions: 467 No. 7
 - » Passing yards: 6,186 No. 5
 - » Touchdown passes: 53 No. 4
 - » Total plays: 1,088 No. 5
 - » Total yards: 7,674 No. 3
 - » Touchdown responsibility: 73 No. 2
- The closest school record in Jefferson's sights is touchdown responsibility. Jefferson has accounted for 73 touchdowns - 53 passing, 20 rushing - from 2019-23 and is four shy of matching QB Matt Jones' program record of 77 total touchdowns - 53 passing, 24 rushing - from 2001-04.
- Jefferson's 53 career touchdown passes rank fourth

KJ Jefferson is one of only five quarterbacks in Arkansas history to throw for 6,000-plus yards in their career.

behind QB Brandon Allen's record of 64 by 11. Jefferson's 6,186 passing yards are less than 1,600 yards shy of QB Tyler Wilson's career mark of 7,765, and he is one of only five quarterbacks in Arkansas history to throw for 6,000-plus yards:

Rank	Player	Career Passing Yards	Years at Arkansas
1.	Tyler Wilson	7,765	2008-12
2.	Ryan Mallett	7,493	2009-10
3.	Brandon Allen	7,463	2012-15
4.	Clint Stoerner	7,422	1996-99
5.	KJ Jefferson	6,186	2019-pres.

RAZORBACK NOTEBOOK

RUNNIN' RAZORBACKS

- Led by the four-headed monster of RB Raheim Sanders, QB KJ Jefferson, RB AJ Green and **RB Rashod Dubinion**, Arkansas rushing attack was one of the nation's most explosive in 2022.
- No rushing attack in the SEC brings back more production from last year than the Razorbacks.
- The quartet of Sanders (1,443 yards, 10 touchdowns), Jefferson (640 yards, nine touchdowns), Green (414 yards, three touchdowns) and Dubinion (293 yards, five touchdowns) accounted for 90.7% (2,788 yards) of the Razorbacks' 3,075 total rushing yards and 100% (27 touchdowns) of the Hogs' 27 total rushing touchdowns from a year ago.
- Arkansas finished the year ranked second in the SEC and seventh nationally in rushing, averaging 236.7 yards per game for a total of 3,075 rushing yards on the year.
- Arkansas totaled 200 or more rushing yards in nine of its 13 games games in 2022, led by a 100yard rusher in 10 of 13 games. Sanders recorded a team-leading seven 100-yard rushing games.
- The Hogs' nine 200-yard rushing games led the SEC and tied for third-most nationally in 2022.

ROCKET MAN

- RB Raheim "Rocket" Sanders is one of the country's top running backs.
- Sanders started all 13 games in 2022, emerging as one of the nation's premier running backs with 1,443 yards rushing and 10 touchdowns to go with 28 receptions for 271 yards and two scores.
- Sanders proved to be versatile out of the backfield, hauling in at least one pass in 11 of 13 games. Entering 2023, he is the team's leading returning receiver in receptions, yards and touchdowns.
- Sanders' 1,443 rushing yards in 2022 were the fourth-most by a Razorback all-time and ranked second in the SEC and 13th nationally. Sanders finished the season as one of just 20 players at the FBS level to average of 100 yards rushing per game, averaging 111.0 yards per game.
- His 6.50 yards per carry in 2022 were good for fifth-best in school history and represented the best yards per carry mark since RB Felix Jones set the school record (8.74 ypc) in 2007.
- Sanders has rushed for 100 yards eight times in his career, doing so seven times in 2022. He eclipsed the 100-yard mark in each of the first three games of 2022, becoming the first Arkansas rusher to run for 100 yards in each of the first three games of a season since 2013.
- Sanders' seven 100-yard games in 2022 tied for the third-most in a season in school history. His eight career 100-yard games put him 11th all-time at Arkansas in just 27 career games.
- In 2022, Sanders was one of only two SEC rushers to eclipse the 1,000-yard mark on the ground and total double-digit rushing touchdowns. Ole Miss RB Quinshon Judkins, who finished as the SEC's leading rusher, also accomplished the feat.
- Sanders led the SEC in both total yards from scrimmage (1,714) and total yards from scrimmage per game (131.8). Nationally, he ranked ninth and 12th, respectively, in total yards from scrimmage and total yards from scrimmage per game.
- Sanders was the only SEC player and one of just six FBS players with 1,400 or more rushing yards and 250 or more receiving yards in 2022:

Player	School	Rushing Yards	Receiving Yards
RB Chase Brown	Illinois	1,643	240
RB Tyjae Spears	Tulane	1,581	256
RB Bijan Robinson	Texas	1,580	314
RB Deuce Vaughn	Kansas State	1,558	378
RB Keaton Mitchell	East Carolina	1,452	252
RB Raheim Sanders	Arkansas	1,443	271

- Sanders ran wild in the last year's win over Missouri State, totaling 167 rushing yards and a score on 22 carries (7.6 avg). He also hauled in two passes for 75 yards and a touchdown, becoming one of only two SEC players (Florida WR Percy Harvin) since 2000 to record 150+ rushing yards with a rushing score and 70+ receiving yards with a receiving score in a game.
- Sanders posted back-to-back games with 170+ yards rushing, going for 175 yards and two scores on 15 carries in win at BYU and followed up with 171 yards on 16 carries in win at Auburn. The performance at Auburn garnered him his first SEC Offensive Player of the Week award.
- Sanders became the second Arkansas player in the past 25 seasons to have 200 rushing yards and three rushing touchdowns against a ranked opponent after exploding for 232 yards fifth-most in Arkansas history - and three scores against No. 14 Ole Miss to earn his second SEC Offensive Player of the Week honor of the season. RB Darren McFadden also accomplished the feat in a 50-48 win over No. 1 LSU during the 2007 campaign.
- For his career, Sanders has totaled 2,063 rushing yards and 17 rushing touchdowns on 351 carries (5.9 ypc) over 27 games.
- Sanders is just 344 yards shy of matching RB Madre Hill's mark of 2,407 for 10th on Arkansas' career rushing yards list.



AJ Green made his first career start at running back in Arkansas' win over Kent State. Filling in for the injured Raheim Sanders, Green ran for a career-high 82 yards on a career-high 15 carries (5.5 ypc).



Raheim Sanders has six career games with multiple rushing touchdowns. He recorded his fifth career game with two rushing scores in the Hogs' season-opening win against Western Carolina.

RAZORBACKS IN THE NFL

#PR®HOGS



Δс	of Sent	10	2023

7.0 07 00pt. 70, 2020	
Name	Pos.
Hjalte Froholdt	0L
Feleipe Franks *	TE
Drew Sanders	LB
Jerry Jacobs	DB
Frank Ragnow	0L
McTelvin Agim ^	DL
Montaric Brown	DB
Jeremiah Ledbetter	DL
Dalton Wagner *	0L
Trey Flowers *	DL
Hunter Henry	TE
Deatrich Wise Jr.	DL
Jonathan Marshall ^	DL
Armon Watts	DL
Matt Landers ^	WR
Brandon Allen	QB
Dre Greenlaw	LB
Treylon Burks	WR
Kamren Curl	DB
De'Jon Harris *	LB
John Ridgeway	DL
Ricky Stromberg	0L
* Reserve/Injured // ^ Practice So	quad

NFL Team

Arizona Cardinals Atlanta Falcons Denver Broncos Detroit Lions **Detroit Lions** Indianapolis Colts Jacksonville Jaguars Jacksonville Jaguars Las Vegas Raiders **New England Patriots New England Patriots New England Patriots** Pittsburgh Steelers Pittsburgh Steelers Seattle Seahawks San Francisco 49ers San Francisco 49ers Tennessee Titans Washington Commanders **Washington Commanders Washington Commanders Washington Commanders**



THE HOG POD WITH BO MATTINGLY

Check out the Hog Pod with Bo Mattingly for great stories and insight about Razorback football, including episodes with AD Hunter Yurachek, head coach Sam Pittman, offensive coordinator Dan Enos, co-defensive coordinator Marcus Woodson, QB KJ Jefferson and RB Raheim Sanders and many others. Find The Hog Pod anywhere you get your podcasts, or visit ArkansasRazorbacks.com/TheHogPod.

RAZORBACK NOTEBOOK

DYNAMIC DUO

- The best backfield in the SEC resides in Arkansas.
- **QB KJ Jefferson** and **RB Raheim Sanders** were among the league's best at their respective positions a year ago.
- As a tandem, Jefferson and Sanders combined for 5,001 all-purpose yards and 45 total touchdowns in 2022.
- The duo tallied 2,083 total rushing yards while also combining for 5.5 yards per carry and 19 rushing touchdowns to form one of the country's most elite 1-2 punches.
- Sanders narrowly missed on winning the SEC rushing title as a sophomore, finishing with 1,443 rushing yards – second to only Ole Miss RB Quinshon Judkins (1,567 rushing yards).
- Sanders' 6.5 yards per carry tied for the league's best.
- His 10 rushing touchdowns led the Razorbacks, one ahead of Jefferson's nine rushing touchdowns.
- Jefferson, meanwhile, has been responsible for 73 touchdowns 53 passing and 20 rushing and has passed for more than 2,600 yards and rushed for more than 600 yards each season since taking over as the full-time starter in 2021.



WANTED: PASS CATCHERS

- Arkansas is tasked with replacing five of the team's top six pass catchers from last season. WR Jadon Haselwood led the Razorbacks in receptions with 59, while WR Matt Landers led the squad in both receiving yards (901) and touchdowns (8).
- In total, the Hogs will need to replace 2,399 yards (78.6%), 167 receptions (72.3%) and 21 receiving touchdowns (80.8%).
- RB Raheim Sanders returns as the Razorbacks' leading receiver after posting 28 catches for 271 receiving yards with a pair of touchdowns in 2022. Sanders, who caught at least one pass in 11 of Arkansas' 13 games last season, has tallied 41 receptions for 376 yards and three touchdowns over 27 career games as a Hog.
- WR Bryce Stephens showed flashes last season with 9 catches for 109 yards and a touchdown, while WR Jaedon Wilson emerged late in the 2022 campaign, highlighted by a pair of catches for 47 yards against Kansas in the Liberty Bowl.
- Arkansas' top-five returning pass catchers, led by Sanders, are listed below in order of career receptions:

Rank	Player	Receptions	Receiving Yards	Receiving Touchdowns
1.	RB Raheim Sanders	41	376	3
2.	RB AJ Green	14	166	1
	RB Rashod Dubinion	13	109	1
4.	WR Bryce Stephens	12	114	1
5.	WR Jaedon Wilson	8	163	1

- In addition to the returners, transfers WR Andrew Armstrong (Texas A&M-Commerce), WR Tyrone Broden (Bowling Green) and WR Isaac TeSlaa (Hillsdale College) will be counted on to provide veteran experience to the Hogs' wideout room.
- The Razorbacks' trio of wide receiver transfers, who have combined for 285 career receptions for 4,851 receiving yards and 51 receiving touchdowns, are listed below in order of career receptions:

Rank	Player	Receptions	Receiving Yards	Receiving Touchdowns
1.	WR Isaac TeSlaa (Hillsdale)	124	2,233	20
2.	WR Andrew Armstrong (TAMUC)	86	1,416	19
3.	WR Tyrone Broden (Bowling Green)	75	1,202	12

- TeSlaa was named the Great Midwest American Conference Offensive Player of the Year after hauling in 68 passes for 1,325 yards and 13 scores in 2022. He recorded seven 100-yard receiving games while averaging 120.5 receiving yards per game.
- Armstrong caught a team-leading 62 passes for a team-high 1,020 yards (16.5 ypc) and a team-best 13 touchdowns last season at Texas A&M-Commerce. The Dallas, Texas, native averaged 92.7 receiving yards per game and finished the season as Texas A&M-Commerce's first 1,000-yard receiver since 2014.
- Broden caught 32 passes for 506 yards and a team-high seven touchdowns at Bowling Green last year. Standing six-foot-seven, he was the tallest wide receiver in the nation in 2022, sharing that distinction with three other players.
- Arkansas also added a pass-catching transfer in TE Var'keyes Gumms (North Texas). Gumms caught 34 passes for 458 yards and five touchdowns to earn freshman All-America honors from The Athletic in 2022.
- The Houston, Texas, native set North Texas' single-season school record for receptions (34) and receiving yards (458) by a tight end. His five receiving touchdowns were good for second-most in a single season by a tight end in North Texas history.
- Gumms is one of four tight ends on the Razorback roster with at least one career reception:
 - » TE Francis Sherman four career receptions for 32 yards and one touchdown
 - » **TE Nathan Bax** three career receptions for 16 yards
 - » TE Ty Washington one career reception for 17 yards and one touchdown

RAZORBACK NOTEBOOK

O-LINE

- Arkansas offensive line coach Cody Kennedy is replacing multiple starters for the first time in his tenure at Arkansas following the departures of multiple-year starters OL Ricky Stromberg at center and OL Dalton Wagner at right tackle. Stromberg started 44 games in his career, including the final 25, and Wagner started 40 total games across five seasons as a Hog.
- In 2022, the Razorback offensive line helped pave the way for one of the most dynamic offenses in school history, gaining 6,128 total yards second-most in school history and rushing for 3,077 yards - 10th-most in school history. The offensive line allowed RB Raheim Sanders to rush for 1,443 yards - fourth-most in program history and the most since 2015.
- The Razorbacks return three players that all started games last season in OL Brady Latham (team-high 37 career starts), OL Beaux Limmer (32 career starts) and OL Ty'Kieast Crawford (6 career starts). Limmer is expected to slide over to center from his right guard position, while Latham - one of six team captains - is entrenched at left guard.
- A list of Arkansas' returning offensive linemen is below in order by career games played:

Player	Career Games Played	Career Starts (Consecutive Starts)
OL Brady Latham	39	37 (1)
OL Beaux Limmer	39	32 (26)
OL Ty'Kieast Crawford	37	6 (0)
Total	115	75

- Last season, Limmer produced a stellar campaign as the team's starting right guard in the first 12 games before getting the nod at center in the AutoZone Liberty Bowl victory over Kansas (Dec. 28). The Tyler, Texas, native, who earned third-team All-America honors from Pro Football Focus, second-team All-SEC recognition from the Associated Press and PFF and fourth-team All-SEC praise from Phil Steele, has started 24 straight games - the longest streak of consecutive starts on the team - with 31 total starts in his career.
- During the summer, Limmer became a viral sensation after a video of him squatting 700 pounds made the rounds on Twitter. As of Aug. 27, 2023, the video has garnered more than 300,000 impressions and was shared by Bleacher Report and Barstool Sports.
- Latham started all 13 games for the second straight season to run his consecutive starts to a then team-longest 36 games, starting all 13 games at left guard. The Jenks, Okla., native earned third-team All-SEC honors from Pro Football Focus after committing only two penalties and allowing only two sacks all season long.
- Arkansas will also have plenty of options with the additions of transfer OL Joshua Braun (Florida) as well as the continued emergence of a talented trio of young studs in redshirt freshman OL Andrew Chamblee, redshirt freshman OL E'Marion Harris, sophomore OL Patrick Kutas and redshirt sophomore OL Devon Manuel.
- A transfer from Florida, Braun started in seven of the 13 games he appeared in at left and right guard during the 2021 season, helping the Gator offense stay in the top 16 in total offense all year. The Live Oak, Fla., native was a key piece of an offensive line that only allowed 14 sacks/1.08 per game, tied for the seventh lowest in FBS and second in the SEC.
- Braun blocked for Florida's 717 total yards of offense against Samford (Nov. 13), which ranked second all-time in program history and third-most by a team that season. He anchored a line that led Florida to rank No. 23 nationally in rushing yards per game (208.7) that season as the Gators averaged 5.5 yards per carry to rank first in the SEC and fourth in the country\

NUDIE

- DB Dwight 'Nudie' McGlothern made an immediate impact in his first season as a Hog.
- In 2022, the LSU transfer earned second-team All-SEC honors from the league's coaches and third-team recognition from Pro Football Focus after leading the Razorbacks and ranking second in the league with four interceptions last season.
- The Houston, Texas, native turned in a career year, starting all 13 games in the Arkansas secondary at cornerback and racking up career highs in total tackles (52), interceptions (4), forced fumbles (2), fumbles recovered (1) and passes defended (10).

HUD ISLAND

- DB Hudson Clark, a former walk-on, has developed into one of the Razorbacks' most dependable defensive backs year in and year out.
- In 2022, the Dallas, Texas, product earned first-team All-SEC honors from USA Today after posting career bests in games (13), starts (10) and tackles (67) while seeing playing time and starting in multiple positions in the Arkansas secondary.
- His 67 tackles ranked fourth on the Razorbacks, and his 11 pass breakups led the team.
- Clark's two forced fumbles and two fumble recoveries were also tied for the team lead.
- The former walk-on was nominated for Burlsworth Trophy in 2022.

NO-FLY ZONE

- Since the start of the 2020 season (Sam Pittman's first as head coach), the Razorbacks have totaled 40 interceptions in 38 games. Arkansas tallied 13 interceptions in 10 games in 2020, 13 interceptions in 13 games in 2021, and had nine picks in 13 games in 2022.
- Arkansas has an SEC-leading five interceptions through the first two games of 2023. The Hogs began the 2023 campaign with a four-interception effort in the win against Western Carolina (Sept. 3), the team's most in a game since picking off six against Ole Miss in 2020.
- In 15 games as a Razorback, **DB Dwight McGlothern** has totaled five interceptions. The LSU transfer, who has six career interceptions, led Arkansas with four interceptions in 2022 and picked off a pass against Western Carolina (Sept. 3) in the 2023 season opener.
- DB Hudson Clark boasts five career interceptions, including one against against Western Carolina (Sept. 3) in the 2023 season opener. Clark's first three career interceptions came during his redshirt freshman campaign in 2020 when he turned in a career performance against Ole Miss, registering three interceptions to tie the school record for second-most picks in a single game and tie for third in the SEC record book.



Hudson Clark, a former walk-on, has picked off five passes in his Razorback career. Clark, who led the team in interceptions (3) in 2020, picked off a pass in the season-opening win over Western Carolina.

ACTIVE CAREER LEADERS

TACKLES			
Rank	Player, Position, Class	Tackles	
1.	Antonio Grier, LB, *R-Sr.	241	
2.	Hudson Clark, DB, R-Sr.	139	
3.	Alfahiym Walcott, DB, *Sr.	120	
4.	Jaheim Thomas, LB, R-Jr.	115	
5.	Dwight McGlothern, DB, Sr.	94	

TACKLES FOR LOSS

Rank	Player, Position, Class	TFL
1.	John Morgan III, DL, *R-Sr.	24.0
2.	Antonio Grier, LB, *R-Sr.	23.5
3.	Trajan Jeffcoat, DL, *R-Sr.	21.5
4.	Zach Williams, DL, *Sr.	13.5
5.	Keivie Rose, DL, R-Sr.	12.0

SACKS

Rank	Player, Position, Class	Sacks
1.	John Morgan III, DL, *R-Sr.	15.0
2.	Trajan Jeffcoat, DL, *R-Sr.	13.0
3.	Antonio Grier, LB, *R-Sr.	10.0
4.	Zach Wlliams, DL, Sr.	8.0
5.	Eric Gregory, DL, R-Jr.	5.5

INTERCEPTIONS

Rank	Player, Position, Class	INT
1.	Dwight McGlothern, DB, Sr.	6
2.	Hudson Clark, DB, R-Jr.	5
3.	Alfahiym Walcott, DB, *Sr.	4
4.	Antonio Grier, LB, *R-Sr.	3
5.	Quincey McAdoo, DB, So.	2

RUSHING

Rank	Player, Position, Class	Yards
1.	Raheim Sanders, RB, Jr.	2,063
2.	KJ Jefferson, QB, R-Sr.	1,488
3.	AJ Green, RB, Jr.	743
4.	Dominique Johnson, RB, R-Jr.	640
5.	Rashod Dubinion, RB	342

RECEPTIONS

Rank	Player, Position, Class	Receptions/Yards
1.	Isaac TeSlaa, WR, Sr.	124/2,233
2.	Andrew Armstrong, WR, R-Sr.	86/1,416
3.	Tyrone Broden, WR, R-Sr.	75/1,202
4.	Raheim Sanders, RB, Jr.	41/376
5.	Var'keyes Gumms, TE	34/458



THE RAZORBACK DAILY

The Razorback Daily is the official daily podcast of the Arkansas Razorbacks. Hosted by Quinn Grovey and Matt Zimmerman, it's the one-stop shop for everything fans need to know about the Hogs: the biggest stories, exclusive interviews and opinions on the most important news of the day. Find The Razorback Daily anywhere you get your podcasts, or visit linktr.ee/razorbackdaily.

RAZORBACK NOTEBOOK

APPLYING PRESSURE

- Arkansas set a single-season program record for sacks in 2022 with 42 the most since logging 40 sacks as a team in 1998.
- The Razorbacks ranked first in the SEC and tied for seventh nationally with their impressive sack numbers on the year.
- LB Chris 'Pooh' Paul Jr. was responsible for four of the Hogs' 42 sacks in 2022. The Cordele, Ga., native produced an outstanding season, earning Freshman All-America honors from College Football News and The Athletic as well as Freshman All-SEC honors from the league's coaches.
- Paul played in all 13 games, starting the final two games of the season, making 62 tackles along with eight tackles for loss, four sacks, one forced fumble and one fumble recovery. His eight tackles for loss ranked third on the team with his four sacks ranking fourth on the squad.
- DL Zach Williams tallied 4.5 sacks in 2022, doing his part to help Arkansas set a new single-season sack total. The Little Rock, Ark., native played in all 13 games for the second straight season, starting six games, and set career-bests in tackles (34), tackles for loss (6.5) and sacks (4.5) on the year.
- **DL Landon Jackson** carded three sacks on the year. The LSU transfer flashed his potential in his first season as a Razorback, playing in all 13 games with seven starts, while collecting 23 total tackles with three sacks, 3.5 tackles for loss and one forced fumble. Jackson's three sacks ranked fifth on the team and ranks third among returners.
- DL Eric Gregory had two of the Hogs' 42 sacks in 2022. Gregory started a career-best nine games last season, playing in all 13 and recording 19 tackles, including four tackles for loss and two sacks on the year.

CAM KICKS FOR A CAUSE

- For every field goal hit, **K Cam Little** has pledged to donate \$50 to Down Syndrome Connection of Northwest Arkansas.
- In 28 career games over two-plus seasons as the Razorbacks' full-time kicker, he has totaled \$460 in made field goals—donating all the money for all of his made field goals to the DSCNWA.
- As a sophomore in 2022, Little was named to the SEC
 Community Service Team for his continued charitable efforts with the organization. He was featured on Good Morning America for his work with the organization.
- In 2021, Little donated \$10 per made field goal to DSCNWA in the midst of turning in one of the best freshman campaigns in program history, earning Freshman All-America praise from the Football Writers Association of America.
- In his first year on campus, Little connected on 20-of-24 (83.3%) field goal attempts, was a perfect 46-for-46 on point after attempts and led the Razorbacks with 106 points just the sixth 100-point season by an Arkansas kicker in history.
- Little's stellar freshman campaign etched his name into the Arkansas record books as his 20 made field goals tied K Todd Wright (20 field goals in 1989) for third most in a single season.
- Nationally, Little's 20 made field goals were second most among all FBS freshman kickers last season, and his field goal percentage (83.3%) was the best among all FBS freshman kickers with a minimum of 20 field goal attempts.
- In 2022, Little increased his contribution by \$10 per made field goal, donating \$20 to DSCNWA with every made field goal try.
- Little drilled 13-of-16 field goal tries and was a perfect for 50for-50 on point after attempts in 2022.
- For his career, Little is 33-of-40 (82.5%) on field goal attempts, including a 23-of-24 (95.8%) mark on field goals from inside 40 yards, with a pair of career-long makes from 51 yards.
- His career field goal percentage (82.5%) currently ranks first all-time in Arkansas history (minimum 20 made field goals).
- Below is a chart of Little's career numbers from inside 20 yards, inside 30 yards, inside 40 yards, inside 50 yards and over 50 yards:
 - » Inside 20: 1-for-1
 - » Inside 30: 12-for-12
 - » Inside 40: 23-for-24
 - » Inside 50: 31-for-37
 - » Over 50: 2-for-3
- Little is a perfect 108-for-108 on point after attempts in his career. He ranks eighth in program history in both point after attempts (108) point after attempts made (108).
- Little owns the Arkansas record for consecutive PATs made.

FIELD GOAL FUNDRAISER Game Opponent Money Raised Rice 1-1 \$10 2 4-4 \$40 Texas Georgia Southern \$10 Texas A&M 2-2 \$20 Georgia 0-1 \$0 Ole Miss 1-2 \$10 7 Auburn 1-2 \$10 8 UAPB 1-1 \$10 Mississippi State \$30 3-4 10 LSU 3-3 \$30 11 Alabama 0-0 N/A 12 Missouri 2-2 \$20 13 Penn State \$10 1-1 14 Cincinnati 1-1 \$20 15 South Carolina 0-1 \$0 16 Missouri State 1-1 \$20 17 Texas A&M 0-1 \$0 18 Alabama \$40 19 Mississippi State \$20 20 BYU \$20 21 \$40 Auburn 2-2 Liberty 1-1 \$20 23 LSU \$20 1-1 24 Ole Miss 0-1 \$0 25 Missouri \$40 2-2 26 Kansas 1-1 \$20 27 Western Carolina 0-0 N/A Kent State 0-0 N/A 28 33-40 \$460

RAZORBACK NOTEBOOK

POWER TO THE PORTAL

Arkansas added 39 scholarship newcomers during the offseason, including a handful of players from the transfer portal:

Player	Previous School	Player	Previous School
WR Andrew Armstrong	Texas A&M-Commerce	K/P Tyler Larco	UT Martin
P Devin Bale	Northern Colorado	DL John Morgan III	Pitt
DL Anthony Booker Jr.	Maryland	DL Keivie Rose	Louisiana Tech
OL Joshua Braun	Florida	TE Francis Sherman	Louisville
WR Tyrone Broden	Bowling Green	DB Jaheim Singletary	Georgia
QB Jacolby Criswell	North Carolina	DB Kee'yon Stewart	TCU
WR Marlon Crockett	Memphis	WR Isaac TeSlaa	Hillsdale College
LB Antonio Grier	South Florida	LB Jaheim Thomas	Cincinnati
TE Var'keyes Gumms	North Texas	OL Tommy Varhall	Maryland
DL Trajan Jeffcoat	Missouri	DB Alfahiym Walcott	Baylor
DB Lorando Johnson	Baylor		

THE NEW GUYS & THE OLD GUYS

- Two coaches from head coach Sam Pittman's original staff remain with assistant head coach/special teams coordinator Scott Fountain and associate head coach/running backs Jimmy Smith preparing for their fourth seasons at Arkansas.
- Smith was promoted to associate head xoach during the offseason, while Fountain remains the Razorbacks' assistant head coach. Wide receivers coach Kenny Guiton and offensive line coach Cody Kennedy will be in their third season under Pittman with defensive line coach Deke Adams entering his second season after a successful first campaign in 2022.
- Arkansas touts five new coaches entering the 2023 season:
 - » Offensive coordinator Dan Enos
 - » Defensive coordinator Travis Williams
- » Tight ends coach Morgan Turner
- » Defensive backs coach Deron Wilson.
- » Co-defensive coordinator Marcus Woodson
- Williams was hired as the Razorbacks' new defensive coordinator after leading the UCF defense. Woodson came from Florida State, where his secondary helped the Seminoles rank fourth nationally in pass defense in 2022.
- Wilson was added to coach the secondary after serving as an analyst last season at Florida. The New Orleans, La., native brings defensive coordinator experience from McNeese with him to Fayetteville.
- On the offensive side of the ball, Enos returns to call the plays. Enos and Pittman worked together at Arkansas in 2015 when Enos was the offensive coordinator and Pittman was the team's offensive line coach for then head coach Brett Bielema. That seaon, the Razorbacks' offense gained 6,051 yards -a figure that is good for third-most in school history.
- Turner was named the Hogs' tight ends coach after running a tight end factory at Stanford for a decade. He has produced numerous NFL tight ends including Dalton Schultz, Austin Hooper, Zach Ertz and, most recently, Colby Parkinson.
- For the first time in school history, Arkansas has an all African-American coaching staff on one side of the ball. All four coaches on the defensive side are African-American: Williams, Woodson, Adams and Wilson.
- Currently, Arkansas is one of just two SEC schools (along with South Carolina) to have one side of the ball coached by an all African-American staff.

STRONG STARTS UNDER PITTMAN

• **Head coach Sam Pittman** has guided the Razorbacks to a 2-0 or better start in three consecutive seasons.

2021: 4-0 start

Week 1: W, 38-17 against Rice

Week 2: W, 40-21 against #15 Texas

Week 3: W, 45-10 against Georgia Southern

Week 4: W, 20-10 vs. #7 Texas A&M (Arlington, Texas)

2022: 3-0 start

Week 1: W, 31-24 against #23 Cincinnati

Week 2: W, 44-30 against South Carolina

Week 3: W, 38-27 against Missouri State

2023: 2-0 start

Week 1: W, 56-13 against Western Carolina

Week 2: W, 28-6 against Kent State

Week 3: TBD against BYU

- Before Pittman, Arkansas had not started 2-0 in three consecutive seasons since 1998-2000 under head coach Houston Nutt.
- With a win against BYU, Arkansas would improve to 3-0 or better for the third consecutive season under Pittman.
- The Razorbacks have not started 3-0 or better in three consecutive seasons since 1977-1979 under the legendary head coach Lou Holtz.

HOG TRACKER

- Under head coach Sam Pittman, Arkansas has gained 400 or more total yards of offense in 25 of 38 games and rushed for 200 or more yards in 20 of 38 games. The Hogs are 14-11 when gaining 400 or more yards of total offense in a game and are 13-7 when rushing for 200 or more yards in a game.
- Of QB KJ Jefferson's 28 career starts under center, 11 have come against top-25 teams in the AP Poll: #1 LSU (2019), #2 Alabama (2021 & 2022), #2 Georgia (2021), #7 Texas A&M (2021), #15 Texas (2021), #17 Ole Miss (2021), #23 Cincinnati (2022), #23 Texas A&M (2022), #23 Liberty (2022), #14 Ole Miss (2022).
- Arkansas has scored 30+ points in 17 of QB KJ Jefferson's 28 career starts: 48 at Missouri (2020), 38 vs. Rice (2021), 40 vs. Texas (2021), 45 vs. Georgia Southern (2021), 51 at Ole Miss (2021), 45 vs. UAPB (2021), 31 vs. Mississippi State (2021), 35 at Alabama (2021), 34 vs. Missouri (2021), 31 vs. Cincinnati (2022), 44 vs. South Carolina (2022), 38 vs. Missouri State (2022), 52 at BYU (2022), 41 at Auburn (2022), 42 vs. Ole Miss (2022), 55 vs. Kansas (2022), 56 vs. Western Carolina (2023).
- The Razorback offense is a perfect 8-for-8 (all touchdowns) in the red zone this season. Through two games, Arkansas is the only SEC team that is perfect in red zone conversions with all touchdowns.
- QB KJ Jefferson has thrown and rushed for a touchdown in a game 11 times in his career. He did so once as a redshirt freshman in 2020, twice as a redshirt sophomore during the 2021 campaign, seven times as a redshirt junior in 2022 and has done so once in 2023.
- QB KJ Jefferson has thrown at least two touchdowns in each of his last six games under center. He has thrown at least one touchdown in 13 consecutive games dating back to the start of the 2022 season.
- RB Raheim Sanders is the first Arkansas running back to rush for 1,400+ yards and return to school since RB Darren McFadden in 2007. McFadden, the two-time Doak Walker Award winner produced the two greatest seasons by a running back in school history, doing it in back-to-back seasons in 2006-07. McFadden ran for a then-school record 1,647 yards in 2006 before breaking his own record with 1,830 yards in 2007 as an encore.
- **RB Raheim Sanders** is one of only two SEC players (Florida WR Percy Harvin) since 2000 to record 150+ rushing yards with a rushing score and 70+ receiving yards with a receiving score in the same game.
- K Cam Little has connected on 33-of-40 field goals and all 108 of his point-after attempts in his career. His career field goal percentage (82.5%) ranks first all-time in Arkansas history (min. 20 made field goals).
- K Cam Little owns the Arkansas record for consecutive successful point-after attempts with 108.

SEC STANDINGS

EASTERN DIVISION

Team	OVR	SEC	Home	Road	Strk
Georgia	2-0	0-0	2-0	0-0	W2
Kentucky	2-0	0-0	2-0	0-0	W2
Missouri	2-0	0-0	2-0	0-0	W2
Tennessee	2-0	0-0	1-0	0-0	W2
Vanderbilt	2-1	0-0	2-0	0-1	L1
Florida	1-1	0-0	1-0	0-1	W1
South Carolina	1-1	0-0	1-0	0-0	W1

WESTERN DIVISION

Team	OVR	SEC	Home	Road	Strk
Arkansas	2-0	0-0	2-0	0-0	W2
Auburn	2-0	0-0	1-0	1-0	W2
Ole Miss	2-0	0-0	1-0	1-0	W2
Mississippi St.	2-0	0-0	2-0	0-0	W2
Alabama	1-1	0-0	1-1	0-0	L1
LSU	1-1	0-0	1-0	0-0	W1
Texas A&M	1-1	0-0	1-0	0-1	L1

SEC WEEK 3 SCHEDULE

Saturday, Sept. 16

LSU at Mississippi State | 11 a.m. | ESPN

Kansas State at Missouri | 11 a.m. | SEC Network

South Carolina at Georgia | 2:30 p.m. | CBS

Alabama at South Florida | 2:30 p.m. | ABC

ULM at Texas A&M | 3 p.m. | SEC Network

Tennessee at Florida | 6 p.m. | ESPN

Samford at Auburn | 6 p.m. | SEC Network+/ESPN+

Vanderbilt at UNLV | 6 p.m. | CBS Sports Network

Georgia Tech at Ole Miss | 6:30 p.m. | SEC Network

BYU at Arkansas | 6:30 p.m. | ESPN2

Akron at Kentucky | 6:30 p.m. | ESPNU

All times Central

HOGS IN THE POLLS

	~ ш		
	AP	Coaches	CFP
Preseason	RV	RV	-
Sept. 5	RV	RV	-
Sept. 10	RV	RV	-
Sept. 17			
Sept. 24			
Oct. 1			
Oct. 8			
Oct. 15			
Oct. 22			
Oct. 29			
Nov. 5			
Nov. 12			
Nov. 19			
Nov. 26			
Final			

RAZORBACK NOTEBOOK

ANDREW ARMSTRONG • R-SR. • WR

Reese's Senior Bowl Watch List

HUDSON CLARK • R-SR. • DB

Reese's Senior Bowl Watch List

TY'KIEAST CRAWFORD • SR. • OL

Reese's Senior Bowl Watch List

ERIC GREGORY • R-SR. • DL

Reese's Senior Bowl Watch List

LUKE HASZ • FR. • TE

Shaun Alexander Freshman of the Year Award Watch List

TRAJAN JEFFCOAT • *R-SR. • DL

Preseason Fourth-Team All-SEC

· Phil Steele

Reese's Senior Bowl Watch List

SEC Defensive Lineman of the Week (Sept. 11)

KJ JEFFERSON • R-SR. • QB

Preseason First-Team All-SEC

Athlon

Preseason Second-Team All-SEC

- Coaches
- Media
- Phil Steele

Davey O'Brien National Quarterback Award Watch List Johnny Unitas Golden Arm Award Preseason Watch List Manning Award Watch List

Maxwell Award Watch List

Reese's Senior Bowl Watch List

LORANDO JOHNSON • R-JR. • DB

Reese's Senior Bowl Watch List

BRADY LATHAM • R-SR. • OL

Preseason Second-Team All-SEC

- Coaches
- Media

Reese's Senior Bowl Watch List

BEAUX LIMMER • R-SR. • OL

Preseason Third-Team All-American

- Athlon
- Phil Steele

Preseason First-Team All-SEC

Athlon

Preseason Second-Team All-SEC

- Coaches
- Phil Steele

Outland Trophy Watch List

Reese's Senior Bowl Watch List

Rimington Trophy Watch List

CAM LITTLE • JR. • K

Preseason Third-Team All-SEC

Coaches

Preseason Fourth-Team All-SEC

- Athlon
- Phil Steele

Wuerffel Trophy Watch List

DWIGHT MCGLOTHERN • SR. • DB

Preseason First-Team All-SEC

- Athlon
- Coaches

Preseason Second-Team All-SEC

- Media
- · Phil Steele

Bronko Nagurski Trophy Watch List Reese's Senior Bowl Watch List

JOHN MORGAN III • *R-SR. • DL

Reese's Senior Bowl Watch List

CHRIS PAUL JR. • R-SO. • LB

Preseason Second-Team All-SEC

· Phil Steele

Butkus Award Watch List

RAHEIM SANDERS • JR. • RB

Preseason Second-Team All-American

- AP
- Phil Steele

Preseason First-Team All-SEC

- Athlon
- Coaches
- Media

Phil Steele

Doak Walker Award Watch List

Maxwell Award Watch List

Walter Camp Player of the Year Award Watch List

ELI STEIN • SO. • LS

Patrick Mannelly Award Watch List

ISAAC TESLAA • SR. • WR

Reese's Senior Bowl Watch List

ALFAHIYM WALCOTT • *SR. • DB

Reese's Senior Bowl Watch List



EXTRA! EXTRA! READ ALL ABOUT IT!

- Media and fans are encouraged to follow <u>@RazorbackComms</u>, the official Twitter account of Razorback Communications. The account is operated by members of the school's communications staff.
- In-game stats, notes and other information will be shared in addition to a traditional postgame notes package, which is disseminated via email and archived at ArkansasRazorbacks.com.

RAZORBACK NOTEBOOK



				MISC	ELLAN	NEOUS
GAMES WITH A RECEPT	ION					
Player	2019	2020	2021	2022	2023	Career
Andrew Armstrong	0	0	7	11	2	20
Nathan Bax	0	0	0	3	0	3
Tyrone Broden	0	4	9	12	1	26
Davion Dozier					1	1
Rashod Dubinion				7	1	8
AJ Green Luke Hasz			5 	2	1	8 2
KJ Jefferson	1	0	0	0	0	1
Dominique Johnson		0	5	0	0	5
Raheim Sanders			6	11	1	18
Isaiah Sategna				2	1	3
Bryce Stephens			1	6		7
Isaac TeSlaa		3	11	11	2	27
Ty Washington				1	0	1
Jaedon Wilson				2	2	4
5+ RECEPTIONS						
Player	2019	2020	2021	2022	2023	Career
Andrew Armstrong	0	0	0	7	1	8
Raheim Sanders			0	1	0	1
Isaac TeSlaa		0	4	10	0	14
20+ YARD RECEPTION						
Player	2019	2020	2021	2022	2023	Career
Andrew Armstrong					1	1
Rashod Dubinion				1	0	1
AJ Green			1	1	0	2
Dominique Johnson Raheim Sanders		0	2	3	0	1 5
Bryce Stephens				ა 1	0	1
Isaac TeSlaa				'	3	3
Jaedon Wilson				0	2	2
40+ YARD RECEPTION						
Player	2019	2020	2021	2022	2023	Career
AJ Green				1	0	1
Dominique Johnson			0	1	0	1
Raheim Sanders			0	1	0	1
Bryce Stephens				1	0	1
Jaedon Wilson				0	1	1
100 YARDS RECEIVING						
Player	2019	2020	2021	2022	2023	Career
Andrew Armstrong	0	0	0	6	0	6
Tyrone Broden	0	0	2	0	0	2
Isaac TeSlaa	0	0	2	7	0	9
GAMES WITH MULTIPLE	RECEIVIN	G TDS				
Player	2019	2020	2021	2022	2023	Career
Andrew Armstrong	0	0	0	4	1	5
Tyrone Broden	0	0	0	1	0	1
Isaac TeSlaa	0	0	1	5	0	6
GAMES WITH A RECEIVE	ING TD					
Player	2019	2020	2021	2022	2023	Career
Andrew Armstrong	0	0	2	7	2	2
Tyrone Broden	0	0	0	6	0	6
Davion Dozier					1	1
Rashod Dubinion				1	0	1
AJ Green			1	0	0	1
Dominique Johnson Raheim Sanders		0	1	0 2	0	1
Bryce Stephens				1	0	3 1
Isaac TeSlaa		0	5	7	1	1
Ty Washington				1	0	1
Jaedon Wilson				0	1	1

OFFENSE STA	ATS					
10+ YARD RUNS						
Player	2019	2020	2021	2022	2023	Career
Rashod Dubinion				13	0	13
Cade Fortin				1	0	1
AJ Green			6	10	1	17
KJ Jefferson	3	3	34	24	2	67
Dominique Johnson		0	20	1	0	21
Raheim Sanders			18	43	1	61
Bryce Stephens				1	0	1
20+ YARD RUNS						
Player	2019	2020	2021	2022	2023	Career
Rashod Dubinion				1	0	1
AJ Green			2	2	1	5
KJ Jefferson	1	0	4	6	0	11
Dominique Johnson		0	6	0	0	6
Raheim Sanders			3	15	0	18
Bryce Stephens				1	0	1
100 YARDS RUSHING						
Player	2019	2020	2021	2022	2023	Career
Rashod Dubinion				1	0	1
KJ Jefferson	0	0	1	2	0	3
Dominique Johnson		0	1	0	0	1
Raheim Sanders			1	7	0	8
200 YARDS RUSHING						
Player	2019	2020	2021	2022	2023	Career
Raheim Sanders			0	1	0	1
GAMES WITH A RUSHI	ING TD					
Player	2019	2020	2021	2022	2023	Career
Rashod Dubinion				3	1	4
AJ Green			1	3	0	4
KJ Jefferson	1	2	3	7	1	13
Dominique Johnson		0	6	0	0	6
Raheim Sanders			3	6	1	9
GAMES WITH MULTIPL	E RUSHING	TDS				
Player	2019	2020	2021	2022	2023	Career
Rashod Dubinion				2	0	2
KJ Jefferson	0	0	2	2	0	4
Dominique Johnson		0	1	0	0	1
Raheim Sanders			2	3	1	6
:						

MISC. OFFENSE STATS

CAREER 100-YARD RUSHING GAMES Raheim Sanders • Jr. • RB (8)

232 - Ole Miss, 2022 175 - BYU, 2022 171 - Auburn, 2022

167 - Missouri State, 2022 156 - South Carolina, 2022 139 - Ole Miss, 2021

117 - Cincinnati, 2022 101 - Alabama, 2022

KJ Jefferson • R-Sr. • QB (3)

130 - Kansas, 2022 110 - Penn State, 2022 105 - Texas A&M, 2022

Rashod Dubinion • So. • RB (1)

112 - Kansas, 2022

Dominique Johnson • Jr. • RB (1)

107 - Mississippi State, 2021

CAREER 100-YARD RECEIVING GAMES

Isaac TeSlaa • R-Sr. • WR (9) 193 - Findlay, 2021 189 - Walsh, 2022 177 - Missouri A&T, 2022 166 - Indianapolis, 2021

157 - Lake Erie, 2022

148 - Ohio Dominican, 2022 146 - Michigan Tech, 2022 116 - Ashland, 2022 107 - Findlay, 2022

Andrew Armstrong • R-Sr. • WR (6) 153 - Southeastern La., 2022 134 - Lincoln (CA), 2022 119 - North American, 2022 113 - McNeese, 2022 104 - Sam Houston, 2022

102 - HCU, 2022

Tyrone Broden • R-Sr. • WR (2)

111 - Akron, 2021 110 - Buffalo, 2021

MISC. DEFENSE STATS

DOUBLE-DIGIT TACKLES

Player	2019	2020	2021	2022	2023	Career
Hudson Clark		1	0	1	0	2
D. McGlothern				1	0	1
Chris Paul Jr.				1	0	1
Jaheim Thoma	s	0	0	0	1	1

TEAM LEADER IN TACKLES (Ties included)

		011220 (1103 1110	iuucu/		
Player	2019	2020	2021	2022	2023	Career
Hudson Clark		1	0	1	0	2
D. McGlothern				1	0	1
Chris Paul Jr.				2	0	2
Jaheim Thoma	as				2	2

GAMES WITH A SACK (Half sacks included)

Player	2019	2020	2021	2022	2023	Career
Cam Ball				1	0	1
Anthony Booke	er O	0	0	2	0	2
Taurean Carter	- 0	0	1	0	1	2
Eric Gregory		3	1	2	0	6
Antonio Grier	3	3	3	0	0	9
Landon Jackso	n		0	4	1	5
Trajan Jeffcoa	t 6*	4	1	1	1	13
Jayden Johnso	on		0	2	0	2
Quincey McAdo	00			1		1
John Morgan I	II 2	4	5	2	1	14
Chris Paul Jr.				3	1	4
Keivie Rose	0	1	1	2	2	6
Jashaud Stewa	art	0	0	2	0	2
Jaheim Thoma	IS				1	1
Zach Williams	0	1	4	5	0	10

MULTIPLE SACKS (1.5 sacks or more)

2019	2020	2021	2022	2023	Career
1	0	0	0	0	1
0 0	0	0	0	1	1
0	0	1	1	0	2
			2	0	2
3				1	1
0	0	0	1	0	1
	1 0 0	1 0 0 0 0 0 0 0 0	1 0 0 0 0 0 0 0 0 1 	1 0 0 0 0 0 0 0 0 0 0 1 1 2	1 0 0 0 0 0 0 0 0 0 1 0 0 1 1 0 2 0

ARKANSAS 20+ YARD PLAYS

-	Yards	Туре	Player(s)	Opponent	
	85*	INT	Brad Spence	WCU	
	65*	Pass	Jaedon Wilson from KJ Jefferson	WCU	
	39	PR	Isaiah Sategna	WCU	
	36	Pass	Isaac TeSlaa from KJ Jefferson	KENT	
	31	Pass	Jaedon Wilson from KJ Jefferson	KENT	
	31*	Pass	Isaac TeSlaa from KJ Jefferson	WCU	
	29	Pass	Andrew Armstrong from KJ Jefferson	WCU	
	28	KR	Isaiah Sategna	wcu	
	25	Pass	Isaac TeSlaa from KJ Jefferson	WCU	
	25*	INT	Antonio Grier	KENT	
	23	Rush	AJ Green	KENT	

^{*} touchdown scored on play

HEAD COACH SAM PITTMA

- One of only four Arkansas head coaches, along with Lou Holtz, Ken Hatfield and Houston Nutt, to lead the Razorbacks to bowl eligibility in each of their first three seasons at the helm.
- First Arkansas head coach since Houston Nutt (1998-2000) to lead Arkansas to 2-0 or better starts in three consecutive seasons.
- Guided Arkansas to eight regular-season wins in 2021, the team's most victories in a regular season since the 2011 campaign.

Sam Pittman is in his fourth season as the head coach of the Arkansas Razorbacks after taking over as the school's 34th head coach prior to the 2020 season and restoring pride in the state's flagship football program. Pittman is among an elite group of Arkansas coaches. including Lou Holtz, Ken Hatfield and Houston Nutt, to have led the Razorbacks to bowl eligibility in each of their first three seasons.

In 2020, Pittman's Razorbacks were headed to the Texas Bowl before the game was canceled due to COVID-19 issues within TCU's program. In year two under Pittman, the Hogs capped a 9-4 campaign with a win over Penn State in the Outback Bowl, the program's first bowl win since a Liberty Bowl victory in 2016 as well as the program's first January bowl win since 2012.

The Hogs went 9-4 and won four trophies for the first time in school history in 2021, capturing the Southwest Classic (Texas A&M), the Battle of the Golden Boot (LSU), the Battle Line Rivalry COACHING HISTORY (Missouri) and the Outback Bowl (Penn State).

The 2022 season ended in Memphis, Tenn., with a thrilling triple overtime 55-53 win over Kansas in the Liberty Bowl to clinch Pittman's second bowl game victory and give the Razorbacks seven wins. The Liberty Bowl victory was emblematic of the Razorbacks' entire season, which saw numerous key players miss time with injuries as six starters were unavailable for the bowl game for various reasons.

The Oklahoma native has coached at seven different Power 5 schools during his 33 years of coaching, including Georgia, Oklahoma, Missouri, Kansas, North Carolina and Tennessee. With a wealth of experience, Pittman is widely regarded as one of the nation's best offensive line coaches and recruiters. He has coached 16 offensive linemen that have been selected in the NFL Draft since 2013, including first round picks Andrew Thomas (4th in 2020), Isaiah Wilson (29th in 2020), Frank Ragnow (20th in 2018), Isaiah Wynn (23rd overall in 2018), Ja'Wuan James (19th overall in 2014) and Jonathan Cooper (7th overall in 2013). Overall, Pittman has coached seven offensive linemen that were selected in the first round of the NFL Draft, including Stockar McDougle (20th overall in 2000). Travis Swanson also became the highest drafted Razorback center in school history when he was picked 76th overall in 2014.

An original member of Bret Bielema's staff at Arkansas in 2013, Pittman helped build the Razorbacks' offensive line into one of the best in the league. He guickly made an impact, helping Swanson earn first-team All-America honors and be a Rimington Trophy finalist in 2013. His first two offensive lines at Arkansas led the SEC in sacks allowed per game and his offensive line in 2014 paved the way for two 1,000-yard rushers in Jonathan Williams and Alex Collins. That offensive line also averaged 328.4 pounds per player as the largest offensive line in both the FBS and NFL that season.

Pittman's coaching career began in 1987 as the head coach at Princeton (Mo.) High School. He coached at Hutchinson (Kan.) Community College for three seasons, including the final two as the head coach, before getting his first FBS coaching opportunity at Northern Illinois in 1994. He later returned to NIU to help the Huskies to a pair of division championships and two bowl games. Pittman got his first experience in the SEC in 2012 when he joined the coaching staff at Tennessee.

Pittman played defensive end at Pittsburg State, where he was a first-team NAIA All-American and twice earned all-conference recognition. He graduated with a bachelor's degree in 1986 and was inducted into the PSU Athletics Hall of Fame in 1998. He is married to his wife, Jamie.



2020-pres.	Arkansas
	Head Coach
2019	Georgia
	Associate Head Coach/OL
2016-18	Georgia
	Offensive Line
2013-15	Arkansas
	Asst. HC/OL/Recruiting Coord.
2012	Tennessee
	Offensive Line
2011	North Carolina
	Associate Head Coach/OL
2007-10	North Carolina
	Offensive Line
2004-06	Northern Illinois
	Assistant Head Coach/OL
2003	Northern Illinois
	Offensive Line
2001	Kansas
	Offensive Line
2000	Missouri
	Offensive Line
1999	Western Michigan
	Assistant Coach
1997-98	Oklahoma
	Offensive Line
1996	Cincinnati
	Offensive Tackles/Tight Ends
1994-95	Northern Illinois
	Offensive Line
1992-93	Hutchinson (Kan.) CC
	Head Coach
1991	Hutchinson (Kan.) CC
4000.00	Offensive Line
1989-90	Trenton (Mo.) HS
	Head Coach

Princeton (Mo.) HS

Head Coach

1987-88

								20	23	G A	ME	-BY	-G	AME	BRE	AK	DOV	VN					
	FINAL	SCO	RE BY	QUA	RTER		F	FIRST	DOWN	S	R	USHIN	G	PA	SSING		0FF	ENSE	PUNTING	FUMBLES	PENALTY	THIRD	TOTAL
GAME	SCORE	1	2	3	4	0T	RU	PA	PN	TOT	ATT	YDS	TD	C-A-I	YDS	TD	ATT	YDS	NO-NET AV	G NO-LOST	NO-YDS	DOWNS	TOP
WCU	13	3	0	7	3		3	10	5	18	30	64	1	25-40-4	227	0	70	291	5-222-34.2	1-1	3-30	4/15	30:43
Arkansas	56	21	14	7	14		8	12	1	21	36	105	3	20-25-0	274	4	61	379	5-245-49.0	2-0	7-86	6/13	29:17
Kent State	6	3	3	0	0		4	8	2	14	36	26	0	11-17-1	174	0	53	200	5-182-36.4	0-0	5-39	4/12	27:44
Arkansas	28	7	7	7	7		11	6	2	19	45	172	1	13-19-0	136	2	64	308	3-134-44.7	1-0	4-34	9/14	32:16
BYU																							
Arkansas																							
LSU																							
Arkansas																							
Texas A&M																							
Arkansas																							
Ole Miss																							
Arkansas																							
Alabama																							
Arkansas																							
Miss. State																							
Arkansas																							
Florida																							
Arkansas																							
FIU																							
Arkansas																							
Missouri																							
Arkansas													_										

As of Sept. 10, 2023

AP POLL

USA TODAY COACHES POLL

As of Sept. 10, 2023

Team	Record	Points	Previous
Georgia (55)	2-0	1,540	1
Michigan (2-0)	2-0	1,458	2
			4
Texas (2)	2-0	1,338	11
			6
			6 5 7
			7
			10
Alabama			3 9
Tennessee			
Utah			12
Oregon			13
			14
			15
			16
			20
			22
			18
			17
			21
			22
			23
			24
lowa	2-0	106	25
	Georgia (55) Michigan (2-0) Florida State (3) Fexas (2) USC Ohio State Penn State Washington Notre Dame Alabama Tennessee Utah Oregon LSU Kansas State Oregon State Ole Miss Colorado Oklahoma North Carolina Duke Miami (FL) Washington State	Georgia (55) 2-0 Michigan (2-0) 2-0 Florida State (3) 2-0 Texas (2) 2-0 USC 3-0 Ohio State 2-0 Penn State 2-0 Washington 2-0 Notre Dame 3-0 Alabama 1-1 Tennessee 2-0 Utah 2-0 Oregon 2-0 LSU 1-1 Kansas State 2-0 Oregon State 2-0 Ole Miss 2-0 Colorado 2-0 Oklahoma 2-0 North Carolina 2-0 Duke 2-0 Washington State 2-0 UCLA 2-0	Georgia (55) 2-0 1,540 Michigan (2-0) 2-0 1,458 Florida State (3) 2-0 1,413 Texas (2) 2-0 1,338 USC 3-0 1,269 Ohio State 2-0 1,265 Penn State 2-0 1,204 Washington 2-0 1,102 Notre Dame 3-0 1,015 Alabama 1-1 953 Tennessee 2-0 929 Utah 2-0 827 USU 1-1 667 Kansas State 2-0 636 Oregon State 2-0 605 Ole Miss 2-0 505 Colorado 2-0 481 Oklahoma 2-0 453 North Carolina 2-0 421 Mushington State 2-0 129 UCLA 2-0 107

Rank	Team	Record	Points	Previous
1	Georgia (64)	2-0	1,624	1
2	Michigan (1)	2-0	1,533	2 5
3	Florida State	2-0	1,441	5
4	Ohio State	2-0	1,401	4
5	USC	3-0	1,319	6
6	Texas	2-0	1,318	10
7	Penn State	2-0	1,229	7
8	Washington	2-0	1,129	8 9 3 11
9	Tennessee	2-0	1,039	9
10	Alabama	1-1	1,016	3
11	Notre Dame	3-0	1,004	
12	Utah	2-0	893	12
13	Oregon	2-0	870	13
14	LSU	1-1	714	14
15	Kansas State	2-0	675	15
16	Oklahoma	2-0	584	17
17	Oregon State	2-0	562	18
18	North Carolina	2-0	506	16
19	Ole Miss	2-0	503	20
20	Duke	2-0	363	24
21	Colorado	2-0	357	25
22	Clemson	1-1	207	21
23	Miami	2-0	195	NR
24	lowa	2-0	166	NR
25	UCLA	2-0	101	NR

Other receiving votes: Clemson 86, Arkansas 33, TCU 19, Kansas 19, Tulane 17, Wisconsin 10, Kentucky 5, Mississippi State 4, Minnesota 3, Cincinnati 3, Fresno State 2, Wyoming 1, Oklahoma State 1, Maryland 1, James Madison 1.

Others receiving votes: Washington State 80, Kentucky 38, TCU 26, Auburn 23, Texas A&M 21, Fresno State 21, Kansas 17, Tulane 16, Missouri 14, Maryland 14, Wake Forest 13, Oklahoma State 12, UCF 11, Arkansas 10, Syracuse 9, Cincinnati 8, Wisconsin 7, Mississippi State 7, Wyoming 6, Minnesota 6, Air Force 5.

		GA	ME-BY-GAI	ME LEADER	S		
Opponent	Rushes	Rush Yards	Catches	Receiving Yards	Tackles	Tackles For Loss	Sacks
Western Carolina	15, Raheim Sanders	42, Raheim Sanders	5, Andrew Armstrong	83, Jaedon Wilson	8, Jaheim Thomas	1.5, Three Tied	1.0, Two Tied
Kent State	15, AJ Green	82, AJ Green	4, Andrew Armstrong	51, Isaac TeSlaa	12, Jaheim Thomas	2, Jaheim Thomas	1.5, Two Tied
BYU							
at LSU							
vs. Texas A&M							
at Ole Miss							
at Alabama							
Mississippi State							
at Florida							
Auburn							
FIU							
Missouri							

DEPTH CHART

		OFFENS	Ε			DEFENS	E
WR	2	Andrew Armstrong	R-Sr. // 6-4 // 201	DE	40	Landon Jackson	Jr. // 6-7 // 281
	17	Tyrone Broden	R-Sr. // 6-7 // 195		6	John Morgan III	R-Sr. // 6-2 // 270
WR	13	Jaedon Wilson	R-So. // 6-3 // 179		58	Jashaud Stewart	Sr. // 6-2 // 257
	16	Isaiah Sategna	R-Fr. // 5-11 // 180	DT	9	Taurean Carter	R-Sr. // 6-3 // 303
	14	Bryce Stephens	R-So. // 6-0 // 181		93	Keivie Rose	R-Sr. // 6-3 // 303
LT	72	Andrew Chamblee	R-Fr. // 6-6 // 304	DT	50	Eric Gregory	R-Sr. // 6-4 // 318
-OR-	51	Devon Manuel	R-So. // 6-9 // 310		5	Cam Ball	R-So. // 6-5 // 319
LG	62	Brady Latham	R-Sr. // 6-5 // 312		10	Anthony Booker Jr.	R-Sr. // 6-4 // 351
	67	Josh Street	R-So. // 6-6 // 311	DE	7	Trajan Jeffcoat	*R-Sr. // 6-4 // 281
C	55	Beaux Limmer	R-Sr. // 6-5 // 307		56	Zach Williams	*Sr. // 6-4 // 250
	56	Amaury Wiggins	R-So. // 6-3 // 310	LB	27	Chris Paul Jr.	R-So. // 6-1 // 233
RG	78	Joshua Braun	R-Jr. // 6-6 // 348		3	Antonio Grier	*R-Sr. // 6-1 // 230
	53	Ty'Kieast Crawford	Sr. // 6-5 // 326	-0R-	22	Brad Spence	Fr. // 6-2 // 237
RT	75	Patrick Kutas	So. // 6-5 // 313	LB	28	Jaheim Thomas	R-Jr. // 6-4 // 240
	76	E'Marion Harris	R-Fr. // 6-7 // 292		36	Jordan Crook	So. // 6-0 // 220
QB	1	KJ Jefferson	R-Sr. // 6-3 // 247	CB	2	Dwight McGlothern	Sr. // 6-2 // 188
	6	Jacolby Criswell	R-Jr. // 6-1 // 230		25	Kee'yon Stewart	R-Sr. // 6-0 // 185
RB	5	Raheim Sanders	Jr. // 6-2 // 242		24	LaDarrius Bishop	*R-Sr. // 6-0 // 183
	0	AJ Green	Jr. // 5-11 // 205	S	13	Alfahiym Walcott	*Sr. // 6-2 // 210
	7	Rashod Dubinion	So. // 5-10 // 216		4	Malik Chavis	R-Sr. // 6-2 // 194
	20	Dominique Johnson	R-Jr. // 6-1 // 252	S	8	Jayden Johnson	Jr. // 6-2 // 206
TE	9	Luke Hasz	Fr. // 6-3 // 242		17	Hudson Clark	R-Sr. // 6-2 // 188
	44	Francis Sherman	Sr. // 6-3 // 247	CB	15	Jaheim Singletary	R-Fr. // 6-2 // 187
	89	Nathan Bax	*R-Sr. // 6-4 // 250		11	Jaylon Braxton	Fr. // 6-0 // 185
-0R-	30	Var'keyes Gumms	R-So. // 6-3 // 242		24	LaDarrius Bishop	*R-Sr. // 6-0 // 183
-0R-	8	Ty Washington	R-Fr. // 6-4 // 247	NB	1	Lorando Johnson	R-Jr. // 6-0 // 193
WR	4	Isaac TeSlaa	Sr. // 6-4 // 216		18	TJ Metcalf	Fr. // 6-1 // 206
	88	Davion Dozier	Fr. // 6-4 // 205		21	Jaylen Lewis	R-Fr. // 6-0 // 182
	83	Dazmin James	Fr. // 6-2 // 186				
			SPECIAL	. TE	AM	S	
K/KO	29	Cam Little	Jr. // 6-2 // 179	Н	31	Max Fletcher	So. // 6-5 // 174
	28	Blake Ford	R-Fr. // 6-1 // 225		37	Devin Bale	Jr. // 6-3 // 211
P	31	Max Fletcher	So. // 6-5 // 174	KR	16	Isaiah Sategna	R-Fr. // 5-11 // 180
	37	Devin Bale	Jr. // 6-3 // 211		0	AJ Green	Jr. // 5-11 // 205
LS	48	Eli Stein	So. // 6-3 // 231	PR	16	Isaiah Sategna	R-Fr. // 5-11 // 180
	30	Ashton Ngo	Jr. // 5-11 // 233		14	Bryce Stephens	R-So. // 6-0 // 181
		•				. ,	

			G	AME-BY-G	AME OF	FENSIVE S	TARTERS				
Opponent	LT	LG	С	RG	RT	TE	TE/WR/RB	QB	RB	WR	WR
Western Carolina	Chamblee	Braun	Limmer	Crawford	Kutas	L. Hasz	Armstrong	Jefferson	R. Sanders	J. Wilson	TeSlaa
Kent State	Chamblee	Latham	Limmer	Braun	Kutas	L. Hasz	Armstrong	Jefferson	Green	J. Wilson	TeSlaa
BYU											
at LSU											
vs. Texas A&M											
at Ole Miss											
at Alabama											
Mississippi State											
at Florida											
Auburn											
FIU											
Missouri											

	GAME-BY-GAME DEFENSIVE STARTERS											
Opponent	DE	DT	DT	DE	LB	LB	СВ	S	s	СВ	NB	DIME
Western Carolina	L. Jackson	Carter	Gregory	Jeffcoat	J. Thomas	Crook	McGlothern	Walcott	J. Johnson	Singletary	L. Johnson	
Kent State	L. Jackson	Carter	Gregory	Jeffcoat	J. Thomas	Spence	McGlothern	Walcott	J. Johnson	Singletary	L. Johnson	
BYU												
at LSU												
vs. Texas A&M												
at Ole Miss												
at Alabama												
Mississippi State												
at Florida												
Auburn												
FIU												
Missouri												

							CAF	REER	STARTS
OFFENSE	2023	2022	2021	2020	2019	2018	TOT	CONS	DEFENSE
Brady Latham, OL, R-Sr.	1	13	13	10	0	-	37	1	Keivie Rose, DL,
Beaux Limmer, OL, R-Sr.	2	13	11	5	0	-	31	26	Trajan Jeffcoat,
KJ Jefferson, QB, R-Sr.	2	11	13	1	1	-	28	5	Antonio Grier, L
Isaac TeSlaa, WR, Sr.	2	11	11	2	-	-	26	2	Eric Gregory, Dl
Tyrone Broden, WR, R-Sr.	0	7	9	5	0	-	21	-	Alfahiym Walco
Andrew Armstrong, WR, R-Sr.	2	10	3	-	-	-	15	2	Hudson Clark, D
Raheim Sanders, RB, Jr.	1	13	0	-	-	-	14	-	Dwight McGloth
Joshua Braun, OL, R-Jr.	2	0	7	0	-	-	9	2	Lorando Johnso
Dominique Johnson, RB, R-Jr.	0	0	6	0	-	-	6	-	LaDarrius Bisho
Ty'Kieast Crawford, OL, Sr.	1	2	0	3	-	-	6	-	Jayden Johnso
Cade Fortin, QB, *R-Sr.	0	1	2	0	0	2	5	-	Zach Williams, [
Andrew Chamblee, OL, R-Fr.	2	-	-	-	-	-	2	2	Landon Jackson
Luke Hasz, TE, Fr.	2	-	-	-	-	-	2	2	Malik Chavis, DI
Patrick Kutas, OL, So.	2	0	-	-	-	-	2	2	John Morgan III
Jaedon Wilson, WR, R-So.	2	0	-	-	-	-	2	2	Jashaud Stewa
Nathan Bax, TE, *R-Sr.	0	1	0	0	0	1	1	-	Quincey McAdo
Rashod Dubinion, RB, So.	0	1	-	-	-	-	1	-	Taurean Carter,
AJ Green, RB, Jr.	1	0	0	-	-	-	1	1	Jaheim Singleta
									1.1.

DEFENSE	2023	2022	2021	2020	2019	2018	TOT	CONS
Keivie Rose, DL, R-Sr.	0	12	12	8	0	1	32	-
Trajan Jeffcoat, DL, *R-Sr.	2	11	13	6	-	0	32	2
Antonio Grier, LB, *R-Sr.	0	2	12	7	6	0	27	-
Eric Gregory, DL, R-Sr.	2	10	3	7	-	-	22	2
Alfahiym Walcott, DB, *Sr.	2	12	8	0	0	-	22	2
Hudson Clark, DB, R-Sr.	0	10	4	7	-	-	21	-
Dwight McGlothern, DB, Sr.	2	13	6	0	-	-	21	15
Lorando Johnson, DB, R-Jr.	2	12	1	-	-	-	15	2
LaDarrius Bishop, DB, *R-Sr.	0	0	9	1	3	-	13	-
Jayden Johnson, DB, Jr.	2	7	3	-	-	-	12	4
Zach Williams, DL, *Sr.	0	6	0	4	0	-	10	-
Landon Jackson, DL, Jr.	2	7	0	-	-	-	9	3
Malik Chavis, DB, R-Sr.	-	5	2	0	-	-	8	-
John Morgan III, DL, *R-Sr.	0	5	3	0	0	0	8	
Jashaud Stewart, DL, Sr.	0	5	1	0	-	-	6	
Quincey McAdoo, DB, So.	-	4	-	-	-	-	4	-
Taurean Carter, DL, R-Sr.	2	0	0	1	0	-	3	2
Jaheim Singletary, DB, R-Fr.	2	0	-	-	-	-	2	2
Jaheim Thomas, LB, R-Jr.	2	0	1	0	-	-	3	2
Anthony Booker Jr., DL, R-Sr.	0	2	0	0	0	-	2	
Jordan Crook, LB, So.	1	1	-	-	-	-	2	-
Chris Paul Jr., LB, R-So.	0	2	-	-	-	-	2	
Kee'yon Stewart, DB, R-Sr.	0	0	1	1	0	-	2	-
Cam Ball, DL, R-So.	0	1	-	-	-	-	1	-
Brad Spence, LB, Fr.	1	-	-	-	-	-	1	1

EXPERIENCE ANALYSIS

The chart to the right shows Arkansas' offensive and defensive starting lineups since 2008 with numbers representing total starts by classes and percentages of total starts for the entire season.

Season	G	SR	JR	S0	FR	UpperCI%
2023	2 (2-0)	20 (45.5%)	12 (27.3%)	5 (11.4%)	5 (11.4%)	32 (72.7%)
2022	13 (7-6)	122 (42.7%)	117 (40.9%)	38 (13.3%)	9 (3.1%)	239 (83.6%)
2021	13 (9-4)	159 (55.6%)	58 (20.3%)	66 (23.1%)	3 (0.1%)	217 (75.9%)
2020	10 (3-7)	70 (31.8%)	50 (22.7%)	45 (20.5%)	55 (25.0%)	120 (54.6%)
2019	12 (2-10)	77 (29.2%)	55 (20.8%)	73 (27.7%)	59 (22.4%)	132 (50.0%)
2018	12 (2-10)	103 (39.2%)	86 (32.7%)	44 (16.7%)	30 (11.4%)	189 (71.2%)
2017	12 (4-8)	66 (25.0%)	108 (40.1%)	65 (24.6%)	25 (9.5%)	174 (65.9%)
2016	13 (7-6)	114 (39.9%)	82 (28.7%)	70 (24.5%)	20 (6.9%)	196 (68.5%)
2015	13 (8-5)	67 (23.4%)	143 (50.0%)	58 (20.3%)	18 (6.3%)	210 (73.4%)
2014	13 (7-6)	92 (32.2%)	72 (25.2%)	89 (31.1%)	33 (11.5%)	164 (57.3%)
2013	12 (3-9)	107 (40.5%)	59 (22.3%)	57 (21.6%)	41 (15.5%)	166 (66.7%)
2012	12 (4-8)	99 (37.5%)	87 (33.0%)	31 (11.7%)	46 (17.4%)	186 (70.5%)
2011	13 (11-2)	110 (38.5%)	97 (33.9%)	65 (22.7%)	14 (4.9%)	207 (72.4%)
2010	13 (10-3)	102 (35.7%)	107 (37.4%)	44 (15.4%)	33 (11.5%)	209 (73.1%)
2009	13 (8-5)	74 (25.9%)	83 (29.0%)	115 (40.2%)	14 (4.9%)	157 (54.9%)
2008	12 (5-7)	58 (22.0%)	64 (24.2%)	65 (24.6%)	77 (29.2%)	112 (46.2%)

ARKANSAS INDIVIDUAL SEASON-HIGHS

15 (2x)	AJ Green vs. Kent State, 9/9
82	AJ Green vs. Kent State, 9/9
2	Raheim Sanders vs. Western Carolina, 9/2
23	AJ Green vs. Kent State, 9/9
23	KJ Jefferson vs. Western Carolina, 9/2
18	KJ Jeffersonvs. Western Carolina, 9/2
246	KJ Jefferson vs. Western Carolina, 9/2
3	KJ Jefferson vs. Western Carolina, 9/2
65	KJ Jefferson vs. Western Carolina, 9/2
5	Andrew Armstrong vs. Western Carolina, 9/2
83	Jaedon Wilson vs. Western Carolina, 9/2
2	Andrew Armstrong vs. Kent State, 9/9
65	Jaedon Wilson vs. Western Carolina, 9/2
	=
5	Max Fletcher vs. Western Carolina, 9/2
49.0	Max Fletcher vs. Western Carolina, 9/2
52	Max Fletcher vs. Western Carolina, 9/2
2	Max Fletcher vs. Western Carolina, 9/2
39	Isaiah Sategna vs. Western Carolina, 9/2
28	Isaiah Sategna vs. Western Carolina, 9/2
12	Jaheim Thomas vs. Kent State, 9/9
1.5 (2x)	Thomas, Jeffcoat vs. Kent State, 9/9
2.0 (2x) Thomas, Jeffcoat vs. Kent State, 9/9
1 (5x)	Antonio Grier vs. Kent State, 9/9
	82 22 23 18 246 3 65 5 83 2 65 5 49.0 52 2 39 28 12 1.5 (2x) 2.0 (2x)

ARKANSAS TEAM GAME-HIGHS

Rushes	45	vs. Kent State, 9/9
Yards Rushing	172	vs. Kent State, 9/9
Yards Per Rush	3.8	vs. Kent State, 9/9
TD Rushes	3	vs. Western Carolina, 9/2
Pass Attempts	25	vs. Western Carolina, 9/2
Pass Completions	20	vs. Western Carolina, 9/2
Yards Passing	274	vs. Western Carolina, 9/2
Yards Per Pass Att.	11.0	vs. Western Carolina, 9/2
TD Passes	4	vs. Western Carolina, 9/2
Total Plays	64	vs. Kent State, 9/9
Total Offense	379	vs. Western Carolina, 9/2
Yards Per Play	6.2	vs. Western Carolina, 9/2
Points	56	vs. Western Carolina, 9/2
Sacks By	7	vs. Kent State, 9/9
First Downs	21	vs. Western Carolina, 9/2
Penalties	7	vs. Western Carolina, 9/2
Penalty Yards	86	vs. Western Carolina, 9/2
Turnovers		
Interceptions By	4	vs. Western Carolina, 9/2
Punts	5	vs. Western Carolina, 9/2
Punting Avg	49.0	vs. Western Carolina, 9/2
Long Punt	52	vs. Western Carolina, 9/2
Punts inside 20	2	vs. Western Carolina, 9/2

ARKANSAS' LONGEST PLAYS

23	AJ Green vs. Kent State, 9/9
65	Jefferson to Wilson vs. Western Carolina, 9/2
52	Max Fletcher vs. Western Carolina, 9/2
39	Isaiah Sategna vs. Western Carolina, 9/2
28	Isaiah Sategna vs. Western Carolina, 9/2
85	Brad Spence vs. Western Carolina, 9/2
0	TJ Metcalf vs. Western Carolina, 9/2
	65 52 39 28 85

OPPONENT INDIVIDUAL SEASON-HIGHS

OF FOREIGN INDIVIDUALS	LASON	IIIOIIO
Rush Attempts	18	Gavin Garcia vs. Kent State, 9/9
Yards Rushing	68	Gavin Garcia vs. Kent State, 9/9
TD Rushes	1	Desmond Reid vs. Western Carolina, 9/2
Long Rush	22	Branson Adams vs. Western Carolina, 9/2
Pass Attempts	23	Charlie Dean vs. Western Carolina, 9/2
Pass Completions	15	Charlie Dean vs. Western Carolina, 9/2
Yards Passing	174	Michael Alaimo vs. Kent State, 9/9
TD Passes		
Long Pass	40	Cole Gonzales vs. Western Carolina, 9/2
Receptions	4 (3x)	T. Harris, J. Holmes vs. Kent State, 9/9
Yards Receiving	78	Trell Harris vs. Kent State, 9/9
TD Receptions		-
Long Reception	40	Censere Lee vs. Western Carolina, 9/2
Field Goals	2 (2x)	Andrew Glass vs. Kent State, 9/9
Long Field Goal	48	Andrew Glass vs. Kent State, 9/9
Punts	5 (2x)	Josh Smith vs. Kent State, 9/9
Punting Avg.	44.4	Stephen Brantley vs. Western Carolina, 9/2
Long Punt	52	Stephen Brantley vs. Western Carolina, 9/2
Punts Inside 20	2 (2x)	Josh Smith vs. Kent State, 9/9
Long Punt Return	1	AJ Colombo vs. Western Carolina, 9/2
Long Kickoff Return	20	Calvin Jones vs. Western Carolina, 9/2
Tackles	10	Bryce Sheppert vs. Kent State, 9/9
Sacks	1.0 (2x)	Matt Harmon vs. Kent State, 9/9
Tackles For Loss	1.5	Matt Harmon vs. Kent State, 9/9
Interceptions		

OPPONENT TEAM GAME-HIGHS

Rushes	36	vs. Kent State, 9/9
Yards Rushing	64	vs. Western Carolina, 9/2
Yards Per Rush	2.1	vs. Western Carolina, 9/2
TD Rushes	1	vs. Western Carolina, 9/2
Pass Attempts	40	vs. Western Carolina, 9/2
Pass Completions	25	vs. Western Carolina, 9/2
Yards Passing	227	vs. Western Carolina, 9/2
Yards Per Pass Att.	10.2	vs. Kent State, 9/9
TD Passes		
Total Plays	70	vs. Western Carolina, 9/2
Total Offense	291	vs. Western Carolina, 9/2
Yards Per Play	4.2	vs. Western Carolina, 9/2
Points	13	vs. Western Carolina, 9/2
Sacks By	2	vs. Kent State, 9/9
First Downs	18	vs. Western Carolina, 9/2
Penalties	5	vs. Kent State, 9/9
Penalty Yards	39	vs. Kent State, 9/9
Turnovers	5	vs. Western Carolina, 9/2
Interceptions By		
Punts	5 (2x)	vs. Kent State, 9/9
Punting Avg	44.4	vs. Western Carolina, 9/2
Long Punt	52	vs. Western Carolina, 9/2
Punts inside 20	2 (2x)	vs. Kent State, 9/9

OPPONENT'S LONGEST PLAYS

Rush	22	Branson Adams vs. Western Carolina, 9/2
Pass	40	Cole Gonzales vs. Western Carolina, 9/2
Field Goal	48	Andrew Glass vs. Kent State, 9/9
Punt	52	Stephen Brantley vs. Western Carolina, 9/2
Punt Return	1	AJ Colombo vs. Western Carolina, 9/2
Kickoff Return	20	Calvin Jones vs. Western Carolina, 9/2
Interception Return		
Fumble Return		<u>-</u>

THE LAST TIME ARKANSAS . . .

RUSHING	
Had 500+ yards rushingvs. South Carolina, 2007 (542)	
Had 400+ yards rushing:	
Had 400+ yards rushing in consecutive games	
Had 300+ yards rushing:	
Had 300+ yards rushing in consecutive games	
vs. Nicholls, 2014 (495)	
Had 300+ yards rushing in three consecutive games	
vs. Kentucky, 2007 (338) vs. North Texas, 2007 (446)	
Had 300+ yards rushing in four consecutive games vs. Troy, 2007 (350)	
at Alabama, 2007 (301)	
vs. Kentucky, 2007 (338)	
Had 200+ yards rushing: vs. Kansas, 2022 (394)	
Had 200+ yards in consecutive games at Mississippi State (241), at BYU (277), at Auburn (286) 2022	
Had 70+ rushing attempts: at Kentucky, 2003 (71)	
Had 60+ rushing attempts: at Texas Tech, 2014 (68)	
Had 50+ rushing attempts: vs. Kansas, 2022 (52) Had 7+ rushing TDs: at Texas Tech, 2014 (7)	
Had 6+ rushing TDs:vs. UT Martin, 2015 (6)	
Had 6+ rushing TDs in consecutive games vs. Nicholls, 2014 (6)	
at Texas Tech, 2014 (7)	
Had 5+ rushing TDs:	
at Texas Tech, 2014 (7)	
Had 4+ rushing TDs:)
Had 4+ rushing TDs in consecutive games vs. Rice, 2021 (4) and vs. Texas, 2021 (4)	
Had 3+ rushing TDs:	
Had 3+ rushing TDs in three straight gamesvs. kalisas 2022 (3), vs. western carolina, 2023 (3) Had 3+ rushing TDs in three straight gamesvs. kalisas 2022 (3), vs. western carolina, 2023 (3)	
vs. Texas, 2021 (4)	
.vs. Georgia Southern, 2021 (3)	
Had 2+ players with 100 yards rushing:vs. Kansas, 2022 (Jefferson - 130, Dubinion - 112)	
Had 3+ players with 100 yards rushing: vs. North Texas, 2007 (McFadden - 138, Jones - 132, Barnett - 105))
PASSING	
Had 500+ yards passing:)
Had 400+ yards passing:	
Had 300+ yards passing: at BYU, 2022 (367)	
Had 200+ yards passing: vs. Western Carolina, 2023 (274) Had 50+ pass attempts vs. San Jose State, 2019 (50)	
Had 40+ pass attempts:	
Had 30+ pass attempts:vs. Liberty, 2022 (37)	
Had 30+ pass completions: vs. Mississippi State, 2015 (30)	
Had 25+ pass completions:	
Had 20+ pass completions: vs. Western Carolina, 2023 (20) Had fewer than 10 pass completions vs. Texas A&M, 2021 (9)	
Had 7+ passing TDs:vs. Mississippi State, 2015 (7)	
Had 6+ passing TDs:vs. Mississippi State, 2015 (7)	
Had 5+ passing TDs: at BYU, 2022 (5) Had 4+ passing TDs: vs. Western Carolina, 2023 (4)	
Had 3+ passing TDs: vs. Western Carolina, 2023 (4)	
Had 5+ passes interceptedvs. San Jose State, 2019 (5)	
Had 4+ passes intercepted:	
Had 3+ passes intercepted: vs. Georgia, 2020 (3)	i
RECEIVING	
Had two players with 100 yards receiving:	1
Had 10+ different receivers catch a passvs. Kansas, 2022 (10)	
Had 9+ different receivers catch a passvs. Western Carolina, 2023 (9)	
Had 8+ different receivers catch a pass	
Had multiple players catch 7+ passes in a game	
(morgan 1 whenly 1)	
COMBINATION OFFENSE	
Had one 300-yard passer and one 100-yard rusher in a game:)
(KJ Jefferson - 367 pass & Raheim Sanders - 175 rush)	
Had one 300-yard passer and one 200-yard rusher in a game:	
(Allen - 303 pass & Williams III - 205 rush) Had one 100-yard receiver and one 100-yard rusher in a game:	
(Matt Landers - 115 receiving & Raheim Sanders - 171 rush)	
Had one 100-yard receiver and one 100-yard rushers in a game:	
Had one 100-yard receiver and one 100-yard rusher in consecutive games:	
(Hatcher - 106 receiving & Williams III - 117 rush) Had one 200-yard rusher and one 100-yard receiver in a game:	
(McFadden - 219 rushing & Monk - 192 receiving)	
Had one 150-yard rusher and one 150-yard receiver in a game: at Missouri, 2020)
(Trelon Smith - 172 rushing & Treylon Burks - 206 receiving)	
Had four different receivers catch a touchdown pass:	
(opinitic o, non y 2, morgan i, cornellas i)	

: ARNANSAS	
Had two 100-vard rushers:	vs. Kansas. 2022
Had two 100-yard rushers in consecutive games:	(KJ Jefferson - 130 & Rashod Dubinion - 112) at Texas Tech, 2014 (Collins - 145 & Williams - 212)
Had a 200-yard rusher and a 100-yard rusher in a game: .	vs. Nicholls, 2014 (Collins - 143 & Williams - 131)
	(Williams III - 205 & Whaley - 112)
Had two 150-yard rushers in a game:	vs. South Carolina, 2007
Had three 100-yard rushers in a game:	vs. North Texas , 2007 (McFadden - 138, Jones - 132 & Barnett - 105)
Had two 100-yard receivers in a game:	(Morgan - 122 & Reed - 105)
TOTAL OFFENSE Had 700+ yards total offense	vs. North Texas, 2007 (713)
Had 600+ yards total offense Had 550+ yards total offense	
Had 500+ yards total offense	
Had 400+ yards total offense	
Had 500+ yards total offense in consecutive games	
Had 85+ plays total offense	vs. Alabama, 2022 (85)
Had 80+ plays total offense Had 75+ plays total offense	
SCORING	
Scored 70+ points	
Scored 60+ points	
Scored 40+ points	vs. Western Carolina, 2023 (56)
Scored 30+ points	
Scored 40° points in time consecutive games	
Scored 30+ points in five consecutive games	
	at Ole Miss, 2015 (53)
Scored 40+ points in a half	vs. UAPB, 2021 (1st half - 45)
Scored 30+ points in a half	
Scored 35+ points in a quarter. Scored 28+ points in a quarter.	vs. UAPB, 2021 (2nd - 28)
Scored 50+ points in consecutive games	
Scored 50+ points in three consecutive games	vs. Auburn, 2015 (54)
Scored 50+ points in consecutive SEC games	vs. Auburn, 2015 (54)
Path tages combined for 100, points	
Both teams combined for 100+ points	
Allowed 50+ points	at Ole Miss, 2021 (52)
Allowed 40+ points	at RYLL 2022 (40)at Mississippi State, 2022 (40)at RYLL 2022 (35)
Was held scoreless	at Georgia, 2021 (37-0)
Was held scoreless at Donald W. Reynolds Razorback Stad	
Was held scoreless on the road	
Won a game without a rushing TD	at LSU, 202
Won a game without a passing TD Won a game in the last 25 seconds of regulation with a TI	
Won a game in the last 25 seconds of regulation with a fi	eld goal at Ole Miss, 2017
Held opponent scoreless	
Held opponent scoreless on the road	at South Carolina, 2002 (23-0)at
Held opponent without a touchdown	vs. Kent State, 2023 (28-6)
Held opponent without an offensive touchdown Held two opponents scoreless in one season	
Held three opponents scoreless in one season	
Held an opponent scoreless in consecutive games	vs. LSU, 2014 (17-0)
Held an SEC opponent scoreless	
Held an SEC opponent scoreless in consecutive games	
Hold two SEC apparents considers in one consen	
Held two SEC opponents scoreless in one season	
Scored on the first offensive play of the game	vs. Nicholls, 2014 (Hatcher - 82-yard rush)
Scored a two-point conversion passing	vs. Kansas, 2022 (KJ Jefferson to Rashod Dubinion)
Scored a two-point conversion rushing	
·	



DEFENSE

Held opponent to 0 or fewer yards rushing:	vs. Florida A&M, 2017 (9) vs. Wisconsin, 2007 (-5) vs. New Mexico State, 2017 (11) vs. Kent State, 2023 (26) vs. Vanderbilt, 2010 (36) vs. Kent State, 2023 (26)
	vs. Kent State, 2023 (200
	vs. Kent State, 2023 (200
	vs. Ole Miss, 2020 (6)
	vs. Ole Miss, 2020 (6)
Intercepted 4+ passes:	vs. Western Carolina, 2023 (4)
Intercepted 3+ passes:	vs. Western Carolina, 2023 (4)
Forced 7+ turnovers:	vs. Ole Miss (7 - 6 INTs, 1 FUM)
	vs. Ole Miss (7 - 6 INTs, 1 FUM)
Forced 5+ turnovers:	vs. Western Carolina (5 - 4 INTs, 1 FUM)
Forced 4+ turnovers:	vs. Western Carolina (5 - 4 INTs, 1 FUM)
	vs. Liberty, 2022
	vs. Kent State, 2023 (Antonio Grier-INT)
	rs. Ole Miss, 2020 (Jalen Catalon-INT, Grant Morgan-INT)
	vs. Missouri State, 2022 (8)
	vs. Kent State, 2023 (7)
	vs. Missouri, 2021
	Bumper Pool (13), Grant Morgan (10), Hayden Henry (10)
	vs. Tennessee, 2020
	Bumper Pool (14), Grant Morgan (12), Jalen Catalon (12)
	vs. LSU, 2020
	.Grant Morgan (19), Jalen Catalon (16), Bumper Pool (11)
	vs. Missouri State, 2022
Jordan	Domineck (2.5), Drew Sanders (2.0), Zach Williams (2.0)

SPECIAL TEAMS

Returned a punt for a TD:	vs. Missouri State, 2022 (Stephens - 82 yards)
Returned two punts for TDs:	vs. Missouri State, 2011 (Adams - 61 yards, 69 yards)
Returned a blocked punt for a TD:	vs. Eastern Michigan, 2009 (Armbrust - 1 yard)
Returned a kickoff for a TD:	vs. Auburn, 2017 (Warren - 100)
Returned a game-opening kickoff for a TD:	vs. Northern Illinois, 2014 (Marshall - 97)
Returned a season-opening kickoff for a TD:	vs. Missouri State, 2009 (D. Johnson - 91 yards)
Returned a blocked FG for a TD:	at Mississippi State, 2004 (Brown - 76 yards)
Blocked one punt:	vs. Liberty, 2022 (Quincey McAdoo)
Punted 10+ times:	at Auburn, 2016 (10)
Did not punt:	vs. Alcorn State, 2016
Blocked a field goal	at Auburn, 2022 (Landon Jackson)
Had a punt blocked:	at Missouri, 2022 (Dameon Wilson)
Scored on a fake punt	vs. Texas A&M, 2014 (Sam Irwin-Hill - 51 yard rush)
	at Alabama, 2021 (Reid Bauer 32-yard pass to Blake Kern)
Had a field goal blocked:	vs. LSU, 2020 (Jay Ward)
Blocked a PAT kick:	vs. Eastern Illinois, 2018 (Bumper Pool)
	at Missouri, 2020 (A.J. Reed)
Had a kicking PAT blocked:	at Missouri, 2020 (Chris Turner)
Recovered an onside kick	

MISCELLANEOUS	
Had 35+ first downs:	at Ole Miss, 2021 (39)
Had 30+ first downs:	at BYU, 2022 (34)
Had 25+ first downs:	vs. Kansas, 2022 (29)
Had 20+ first downs:	vs. Western Carolina, 2023 (21)
Had 20+ passing first downs	vs. Mississippi State, 2015 (21)
Had 20+ rushing first downs	vs. South Carolina, 2022 (20)
Had 15+ penalties:	vs. Air Force, 1975 (17)
Had 10+ penalties:	at Auburn, 2022 (10)
Had no penalties:	at Alabama, 2019
Had 100+ yards in penalties:	vs. South Carolina, 2022 (122)
Had 35 minutes+ of possession time:	at Penn State, 2022 (36:13)
Was involved in an overtime game:	vs. Kansas, 2022 (W, 55-53 30T)
Defeated a ranked opponent	vs. No. 14 Ole Miss, 2022 (42-27)
Defeated a ranked opponent on the road	at No. 16 Mississippi State, 2020 (21-14)
Defeated ranked opponents in consecutive games	at No. 18 Ole Miss, 2015 (53-52, OT)
	at No. 9 LSU, 2015 (31-14)
Won game on final offensive play:	at LSU, 2021 (Cam Little 37-yard field goal)
Zero sacks allowed in a game:	vs. Kansas, 2022
Zero sacks allowed in consecutive games:	vs. Toledo, 2015
	vs. Texas Tech, 2015
Zero sacks allowed in three consecutive games:	vs. UTEP, 2015
	vs. Toledo, 2015
	vs. Texas Tech, 2015
Came back from 15+ points down to win:	vs. Missouri State, 2022 (down 17 - won 38-27)
Recorded more points than plays:	vs. UT Martin, 2015 (63 points, 56 plays)

THE LAST TIME AN ARKANSAS PLAYER

NSE Ital offense: Tyler Wilson vs. Texas A&M, 2011 (48 btal offense: KJ Jefferson vs. Kansas, 2022 (417 btal offense: KJ Jefferson vs. Kansas, 2022 (417 btal offense: KJ Jefferson vs. Kansas, 2022 (417 h passing and rushing: KJ Jefferson vs. Kansas, 2022 (287 passing, 130 rushing)
otal offense: Tyler Wilson vs. Texas A&M, 2011 (48 otal offense: KJ Jefferson vs. Kansas, 2022 (417 stal offense: KJ Jefferson vs. Kansas, 2022 (417 otal offense: KJ Jefferson vs. Kansas, 2022 (417 th passing and rushing: KJ Jefferson vs. Kansas, 2022 (287 passing, 130 rushing
otal offense: KJ Jefferson vs. Kansas, 2022 (417 stal offense: KJ Jefferson vs. Kansas, 2022 (417 otal offense: KJ Jefferson vs. Kansas, 2022 (417 th passing and rushing:KJ Jefferson vs. Kansas, 2022 (287 passing, 130 rushing
otal offense: KJ Jefferson vs. Kansas, 2022 (417 otal offense: KJ Jefferson vs. Kansas, 2022 (287 passing, 130 rushing th passing and rushing: KJ Jefferson vs. Kansas, 2022 (287 passing, 130 rushing)
otal offense:
th passing and rushing:
NI left
Pauchdoune VI I-tf
touchdowns
touchdowns
touchdowns:KJ Jefferson vs. Western Carolina, 2023 (4
touchdowns:KJ Jefferson vs. Western Carolina, 2023 (4
owns:
owns: Raheim Sanders vs. Ole Miss, 2022 (3
owns:
core 2+ touchdowns: KJ Jefferson (2), Rashod Dubinion (2) vs. Kansas, 202
sses:
sses:
s in consecutive games:
bles:
S:
s:
s:
s:
es for loss: Jermaine Brooks vs. Auburn, 2001 (5-16
es for loss Drew Sanders vs. Liberty, 2022 (3.5-5
kles: Bumper Pool at Mississippi State, 2020 (20
tles:
tles in back-to-back games: Drew Sanders, vs. LSU, vs. Ole Miss 2022 (12, 10
tles in three straight games:
at Alabama, 2021 (1'
vs. Missouri, 2021 (13
les in back-to-back games:Grant Morgan (2020) at Florida (15
les two+ times in one season:
vs. Ole Miss (19
at Florida (15
ception for a touchdown:
e for a touchdown:
, for a touchdown.
MS
f for a TD
or a TDBryce Stephens vs. Missouri State, 2022 (82 yards
kicking:
ls:
ls:
als of 50+ yards:
al of 50+ yards:
O+ yards:
60+ yards:
return vards: DeCori Birmingham vs. Alabama, 2002 (197
return yards:
return yards:
return yards:
return yards: Bryce Stephens vs. Missouri State, 2022 (105

THE LAST TIME AN OPPONENT...

	HITE	LASI II	
RUSHING			
Had 500+ yards rushing:		at Auburn, 2016	(543)
Had 400+ yards rushing:		Ole Miss, 2022	(463)
Had 300+ yards rushing:			
Had 200+ yards rushing:			
Had 70+ rushing attempts:			
Had 50+ rushing attempts:			
Had 7+ rushing TDs:			
Had 6+ rushing TDs:			
Had 5+ rushing TDs:			
Had 4+ rushing TDs:		Alabama, 20	22 (5)
PASSING			
Had 500+ yards passing:		vs. Kansas, 2022	(544)
Had 400+ yards passing:			
Had 300+ yards passing:			
Had 200+ yards passing: Had 60+ pass attempts:			
Had 50+ pass attempts:			
Had 40+ pass attempts:			
Had 30+ pass attempts:	vs. We	stern Carolina, 202	3 (40)
Had 40+ pass completions:			
Had 30+ pass completions:			
Had 25+ pass completions: Had 20+ pass completions:			
Had 6+ passing TDs:			
Had 5+ passing TDs:		vs. Kansas, 20	22 (5)
Had 4+ passing TDs:			
Had 3+ passing TDs:		vs. Kansas, 20	22 (5)
RECEIVING			
Had two players with 100-yards receiving in a game:		vs. Kansas	2022
(Luke 0			
Had 4+ players catch 5+ passes:			
(Keke Chism - 6, B. Banister 6, Dan Had 3+ players catch 5+ passes:			
(Luke Grimm - 10, Lawrence			
Had 10+ players catch a pass	vs. We	estern Carolina, 202	23 (12)
Had 8+ players catch a pass	vs. We	estern Carolina, 202	23 (12)
TOTAL OFFENSE			
Had 700+ yards total offense:		Ole Miss. 2022	(703)
Had 650+ yards total offense:			
Had 600+ yards total offense:			
Had 550+ yards total offense:			
Had 500+ yards total offense:			
Had 100+ plays total offense:			
Had 90+ plays total offense:			
Had 80+ plays total offense:			
Had 75+ plays total offense:		vs. Kansas, 202	2 (90)
SCORING			
Scored 70+ points:	at South	ern California. 200	5 (70)
Scored 60+ points:			
Scored 50+ points:		vs. Kansas, 202	2 (53)
Scored 40+ points:			
Scored 30+ points:			
			2021
Scored a two-point conversion rushing:		vs Kansas	
Scored a two-point conversion rusning: Scored a two-point conversion passing: Failed on a two-point conversion attempt.			2022
Scored a two-point conversion passing: Failed on a two-point conversion attempt.			2022
Scored a two-point conversion passing: Failed on a two-point conversion attempt. TURNOVERS		vs. Kansas	2022
Scored a two-point conversion passing: Failed on a two-point conversion attempt. TURNOVERS Had 5+ fumbles:		vs. Kansas rn Illinois, 2018 (6, I	2022 2022 ost 5)
Scored a two-point conversion passing: Failed on a two-point conversion attempt. TURNOVERS Had 5+ fumbles:	Easter	vs. Kansas n Illinois, 2018 (6, 1 Eastern Illinois, 20	2022 2022 ost 5) 18 (5)
Scored a two-point conversion passing: Failed on a two-point conversion attempt. TURNOVERS Had 5+ fumbles: Had 4+ fumbles lost:. Had 3+ fumbles lost:.	Easter	rn Illinois, 2018 (6, I Eastern Illinois, 20 Eastern Illinois, 20	2022 2022 ost 5) 18 (5) 18 (5)
Scored a two-point conversion passing: Failed on a two-point conversion attempt. TURNOVERS Had 5+ fumbles: Had 4+ fumbles lost:. Had 3+ fumbles lost:. Committed 7+ turnovers: Committed 6+ turnovers:	Easter	rn Illinois, 2018 (6, I Eastern Illinois, 20 Eastern Illinois, 20 Ole Miss, 20 Ole Miss, 20	2022 2022 ost 5) 18 (5) 18 (5) 20 (7) 20 (7)
Scored a two-point conversion passing: Failed on a two-point conversion attempt. TURNOVERS Had 5+ fumbles: Had 4+ fumbles lost: Had 3+ fumbles lost: Committed 7+ turnovers: Committed 6+ turnovers: Committed 5+ turnovers:	Easter	rn Illinois, 2018 (6, I Eastern Illinois, 2C Eastern Illinois, 2C Ole Miss, 2O Ole Miss, 2O estern Carolina, 2O	2022 2022 ost 5) 18 (5) 18 (5) 20 (7) 20 (7) 23 (5)
Scored a two-point conversion passing: Failed on a two-point conversion attempt. TURNOVERS Had 5+ fumbles: Had 4+ fumbles lost: Had 3+ fumbles lost: Committed 7+ turnovers: Committed 6+ turnovers: Committed 5+ turnovers: Intercepted 8+ Arkansas passes:	Easter	rn Illinois, 2018 (6, I Eastern Illinois, 20 Eastern Illinois, 20 Ole Miss, 20 Ole Miss, 20 estern Carolina, 20 at SMU, 15	2022 2022 ost 5) 18 (5) 18 (5) 20 (7) 20 (7) 23 (5) 151 (8)
Scored a two-point conversion passing: Failed on a two-point conversion attempt. TURNOVERS Had 5+ fumbles: Had 4+ fumbles lost: Had 3+ fumbles lost: Committed 7+ turnovers: Committed 6+ turnovers: Committed 5+ turnovers: Intercepted 8+ Arkansas passes: Intercepted 7+ Arkansas passes:	Easter	vs. Kansas In Illinois, 2018 (6, I Eastern Illinois, 20 Eastern Illinois, 20 Ole Miss, 20 Ole Miss, 20 estern Carolina, 20 at SMU, 19 at SMU, 19	2022 2022 0st 5) 18 (5) 18 (5) 20 (7) 20 (7) 23 (5) 151 (8)
Scored a two-point conversion passing: Failed on a two-point conversion attempt. TURNOVERS Had 5+ fumbles: Had 4+ fumbles lost: Had 3+ fumbles lost: Committed 7+ turnovers: Committed 6+ turnovers: Committed 5+ turnovers: Intercepted 8+ Arkansas passes:	Easter	vs. Kansas In Illinois, 2018 (6, I Eastern Illinois, 20 Eastern Illinois, 20	2022 2022 0st 5) 18 (5) 18 (5) 20 (7) 20 (7) 23 (5) 151 (8) 151 (8)
Scored a two-point conversion passing: Failed on a two-point conversion attempt. TURNOVERS Had 5+ fumbles: Had 4+ fumbles lost: Had 3+ fumbles lost: Committed 7+ turnovers: Committed 6+ turnovers: Intercepted 8+ Arkansas passes: Intercepted 6+ Arkansas passes: Intercepted 6+ Arkansas passes: Intercepted 6+ Arkansas passes:	Easter	vs. Kansas In Illinois, 2018 (6, 1 Eastern Illinois, 20 Eastern Illinois, 20	2022 2022 0st 5) 18 (5) 18 (5) 20 (7) 20 (7) 23 (5) 151 (8) 151 (8) 18 (6) 19 (5)
Scored a two-point conversion passing: Failed on a two-point conversion attempt. TURNOVERS Had 5+ fumbles: Had 4+ fumbles lost: Had 3+ fumbles lost: Committed 7+ turnovers: Committed 6+ turnovers: Committed 5+ turnovers: Intercepted 8+ Arkansas passes: Intercepted 7+ Arkansas passes: Intercepted 6+ Arkansas passes: Intercepted 5+ Arkansas passes: Intercepted 4+ Arkansas passes: Intercepted 3+ Arkansas passes:	Easter	rn Illinois, 2018 (6, I Eastern Illinois, 20 Eastern Illinois, 20	ost 5) 18 (5) 18 (5) 18 (5) 20 (7) 20 (7) 23 (5) 151 (8) 18 (6) 19 (5) 19 (5) 20 (3)
Scored a two-point conversion passing: Failed on a two-point conversion attempt. TURNOVERS Had 5+ fumbles: Had 4+ fumbles lost: Had 3+ fumbles lost: Committed 7+ turnovers: Committed 6+ turnovers: Committed 6+ turnovers: Intercepted 8+ Arkansas passes: Intercepted 6+ Arkansas passes: Intercepted 6+ Arkansas passes: Intercepted 5+ Arkansas passes: Intercepted 6+ Arkansas passes:	Easter	rn Illinois, 2018 (6, I Eastern Illinois, 20 Eastern Illinois, 20	2022 2022 2022 2032 3 (5) 18 (5) 18 (5) 18 (5) 20 (7) 20 (7) 23 (5) 51 (8) 15 (8) 18 (6) 19 (5) 19 (5) 20 (3) 2020

DEFENSE

Held Arkansas to 10 or fewer first downs:	at Georgia, 2021 (9)
Recorded 9+ sacks:	vs. Oklahoma, 2001 (9.0-55)
Recorded 8+ sacks:	Alabama, 2020 (8.0-49)
Recorded 7+ sacks:	Missouri, 2022 (7.0-36)
Recorded 6+ sacks:	Missouri, 2022 (7.0-36)
Recorded 5+ sacks:	Missouri, 2022 (7.0-36)
Scored a safety	Georgia, 2020
Held Arkansas to 50 or fewer yards rushing:	LSU, 2018 (16)
Held Arkansas to 25 or fewer yards rushing:	LSU, 2018 (16)
Held Arkansas to 100 or fewer yards passing:	vs. Penn State, 2022 (98)
Held Arkansas to 50 or fewer yards passing:	South Carolina, 2013 (30)
Held Arkansas to 300 or less yards total offense:	LSU, 2022 (249)
Held Arkansas to 200 or less yards total offense:	Georgia, 2021 (162)
Held Arkansas to 100 or fewer yards both rushing & passing: $\ldots \ldots$.Georgia, 2021 (Rush - 75, Pass - 87)

SPECIAL TEAMS

SPECIAL ILAMS	
Returned a punt for a TD:	Alabama, 2020
Returned a kickoff for a TD:	vs. Texas A&M, 2018
Punted 10+ times	Georgia Southern, 2021 (10)
Punted 10+ times in consecutive games	North Texas, 2007 (10)
	Chattanooga, 2007 (12)
Did not punt:	Alabama, 2018
Missed a kicking PAT:	at BYU, 2022
Missed two kicking PATs:	at LSU, 2017
Blocked a field goal:	LSU, 2020
Blocked a punt:	at Missouri, 2022

Missed two kicking PATs:	
Blocked a punt:	
MISCELLANEOUS	
Had 30+ first downs:	vs. Kansas, 2022 (31)
Had 10+ penalties:	Missouri, 2022 (10)
Had 100+ yards in penalties:	
Had 35+ minutes of possession time:	
Had 40+ minutes of possession time:	LSU, 2020 (41:43)
Had two 100-yard rushers and one 100-yard receiver:	Ole Miss, 2022
(Quinshon Judkins - 214 rushing, Zach Evans -	207 rushing & Malik Heath - 140 receiving)
Had one 100-yard rusher and one 100-yard receiver:	at Missouri, 2021
(Brady Cook - 138	3 rushing & Dominic Lovett - 130 receiving)
Had one 100-yard rusher and two 100-yard receivers:	



LAST TIME AN INDIVIDUAL OPPONENT . . .

EAST TIME ARTINE	STAID ONE OF FOREIGN
INDIVIDUAL RUSHING	
Rushed 40+ times:	Tyler Badie (41), Missouri (202
	Tyler Badie (41), Missouri (202
Rushed 30+ times:	Tyler Badie (41), Missouri (202
	Quinshon Judkins (214), Zach Evans (207), Ole Miss (202
· · · · · · · · · · · · · · · · · · ·	Quinshon Judkins (214), Zach Evans (207), Ole Miss (2022
•	Quinshon Judkins (214), Zach Evans (207), Ole Miss (202
•	Brady Cook (138), at Missouri (202
	Brady Cook (138), at Missouri (202
	Nick Fitzgerald (4), Mississippi State (201
	Snoop Conner (3), at Ole Miss (202
	Justin Tomlin (76), Georgia Southern (202
	Jahmyr Gibbs (76, 72), Jalen Milroe (77), Alabama (202
	Quinshon Judkins (60), Ole Miss (202
,	Quinshon Judkins (60), Ole Miss (202
,	
INDIVIDUAL PASSING	
	Jalon Daniels (544), vs. Kansas (202
	Jalon Daniels (544), vs. Kansas (202
,	Jalon Daniels (544), vs. Kansas (202
	Jalon Daniels (544), vs. Kansas (202
	Kolton Browning (67), Louisiana-Monroe (201
	Jalon Daniels (55), vs. Kansas (202
Attempted 40+ passes:	Jalon Daniels (55), vs. Kansas (202
Completed 40+ passes:	K.J. Costello (43), at Mississippi State (202
Completed 30+ passes:	Jalon Daniels (37), vs. Kansas (202
Completed 20+ passes:	Jalon Daniels (37), vs. Kansas (202
Threw 6+ touchdown passes:	Kyle Trask (6), at Florida (202
Threw 5+ touchdown passes:	Jalon Daniels (5), vs. Kansas (202
Threw 4+ touchdown passes:	Jalon Daniels (5), vs. Kansas (202
Threw 3+ touchdown passes:	Jalon Daniels (5), vs. Kansas (202
Completed a pass for 90+ yards:	Trevor Knight (92), Texas A&M (201
Completed a pass for 80+ yards:	Kellen Mond (81), Texas A&M (201
Completed a pass for 70+ yards:	Bryce Young (79), at Alabama (202
Completed a pass for 60+ yards:	Spencer Rattler (64), South Carolina (202
INDIVIDUAL RECEIVING	
	Luke Grimm (10), vs. Kansas (202
	Lawrence Arnold (8), vs. Kansas (202
	Luke Grimm (167), vs. Kansas (202
	Lawrence Arnold (119), vs. Kansas (202
Laught 2+ TD passes:	
INDIVIDUAL TOTAL OFFENSE	
Had 500+ yards total offense:	.Jalon Daniels (565; Pass - 544, Rush - 21), vs. Kansas (202
Had 400+ yards total offense:	.Jalon Daniels (565; Pass - 544, Rush - 21), vs. Kansas (202
Had 300+ yards total offense:	.Jalon Daniels (565; Pass - 544, Rush - 21), vs. Kansas (202
Had 100 yards both passing and rushing:	Brady Cook (380; Pass - 242, Rush - 138), at Auburn (202
INDIVIDUAL SCORING	
	Jalon Daniels vs. Kansas, 2022 (
	Jalon Daniels vs. Kansas, 2022 (
	Jalon Daniels vs. Kansas, 2022 (
	Peyton Barber, Auburn, 2015 (Puka Nacua, at BYU, 2021 (
scored 3* todendowns.	und Hucuu, at DTO, Zozi (
INDIVIDUAL DEFENSE	
	Minkah Fitzpatrick (3), Alabama (201
	Richard LeCounte (2), Georgia (2020
Recorded 3+ sacks:	Harold Perkins (3.0), vs. LSU (202
Recorded 2+ sacks:	Isaiah McGuire (2.0), Martez Manuel (2.0), at Missouri (202
SDECIAL TEAMS	
SPECIAL TEAMS	Harrison Mevis (5-5), at Missouri (2020
NICKEU 4+ TIEID GODIS:	
RETURNED A KICK FOR A ID	Jashaun Corbin, vs. Texas A&M (201

ARKANSAS big plays from scrimmage											
	Rushing						Passing				
Opponent	10-19	20-29	30-39	40-49	50+	15-19	20-29	30-39	40-49	50+	
Western Carolina	2	0	0	0	0	2	2	1	0	1	
Kent State	1	1	0	0	0	0	0	2	0	0	
BYU											
at LSU											
vs. Texas A&M											
at Ole Miss											
at Alabama											
Mississippi State											
at Florida											
Auburn											
FIU											
Missouri											
Totals	3	1	0	0	0	2	2	3	0	1	

	OPPONENT BIG PLAYS FROM SCRIMMAGE										
	Rushi	ng				Pass	ing				
Opponent Western Carolina	10-19 1	20-29 1	30-39 0	40-49 0	50+ 0	15-19 2	20-29 3	30-39 0	40-49 1	50+ 0	
Kent State	2	0	0	0	0	1	1	2	0	0	
BYU											
at LSU											
vs. Texas A&M											
at Ole Miss											
at Alabama											
Mississippi State											
at Florida											
Auburn											
FIU											
Missouri											
Totals	3	1	0	0	0	3	4	2	1	0	

	Arkansas							
						Opponents		
Rush 8	Pass 13	Penalty 1	Total 22	Opponent Western Carolina	Rush 3	Pass 10	Penalty 5	Total 18
II	0	2	19	BYU	4	δ	2	14
				vs. Texas A&M at Ole Miss				
				at Alabama Mississippi State				
				Auburn				
10	10	2	<i>A</i> 1	Missouri	7	19	7	32
	19	11 6	11 6 2	11 6 2 19	11 6 2 19 Kent State BYU at LSU vs. Texas A&M at Ole Miss at Alabama Mississippi State at Florida Auburn FIU Missouri	11 6 2 19 Kent State 4 BYU at LSU vs. Texas A&M at Ole Miss at Alabama Mississippi State at Florida Auburn FIU Missouri	11 6 2 19 Kent State 4 8 BYU at LSU vs. Texas A&M at Ole Miss at Alabama Mississippi State at Florida Auburn FIU Missouri	11 6 2 19 Kent State 4 8 2 BYU at LSU vs. Texas A&M at Ole Miss at Alabama Mississippi State at Florida Auburn FIU Missouri

TURNOVER CHART												
Takeaways Giveaways												
Opponent	Fumbles	Interceptions	Total	Pts Off	Fumbles	Interceptions	Total	Points Off	Margin			
Western Carolina	1	4	5	28	0	0	0	0	+5			
Kent State	0	1	1	7	0	0	0	0	+1			
BYU												
at LSU												
vs. Texas A&M												
at Ole Miss												
at Alabama												
Mississippi State												
at Florida												
Auburn												
FIU												
Missouri												
TOTAL	1	5	6	35	0	0	0	0	+6			

DRIVE **SUPERLATIVES**

Longest Drive By No. of Plays By No. of Yards By Time of Possession

15, (73 yards, 7:54) vs. Kent State, TD 91 (12 plays, 6:28) vs. Kent State, TD 7:54 (15 plays, 73 yards) vs. Kent State, TD

Shortest Drive

Scoring Drive Breakdown ARKANSAS

FG

TD

2

2

3

1

3

12

Yardage

No drive

30-39 40-49

50-59 60-69

70-79

80-89 90-99 **TOTALS**

Neg. Yards 0-9 10-19 20-29

By No. of Plays 1 (31 yards, 0:07) vs. Western Carolina, TD By No. of Yards -12 (3 plays, 2:04) vs. Kent State, punt 0:07 (1 play, 31 yards) vs. Western Carolina, TD By Time of Possession

Opponents

13 plays (60 yards, 4:19) vs. Western Carolina, FG 70 yards (10 plays, 4:11) vs. Kent State, downs 6:52 (11 plays, 51 yards) vs. Kent State, FG

Opponents

12x last (0 yards, 0:08) vs. Kent State, interception -16 (3 plays, 0:49) vs. Kent State, punt 0:08 (1 play, 0 yards) vs. Kent State, interception

	0.07 (
own OPPOI		
TD	FG	
-	-	
-	-	
-	-	
-	-	
-	-	
-	-	
-	-	
1	2	
-	1	
-	-	
-	-	
-	-	

3

	Gam	e-Ope	ening	Drives			
	AF	RKANS	AS	OPPONENTS			
<u>OPP</u>	PTS	1STS	YDS	PTS	1STS	YDS	
W. Carolina	7	0	79	0	0	6	
Kent State	0	0	6	0	1	13	
BYU							
at LSU							
vs. Texas A&M							
at Ole Miss							
at Alabama							
Miss. State							
at Florida							
Auburn							
FIU							
Missouri							
TOTALS	7	0	85	0	- 1	19	

Second Half-Opening Drives								
ARKANSAS OPPONENTS								
OPP	PTS	1STS	YDS	P	TS	1STS	YDS	
W. Carolina	0	0	-7		7	2	53	
Kent State	0	0	7		0	0	-16	
BYU								
at LSU								
vs. Texas A&M								
at Ole Miss								
at Alabama								
Miss. State								
at Florida								
Auburn								
FIU								
Missouri								
TOTALS	0	0	0		7	2	37	

Three & Out Drives

	ARKANSAS	OPPONENT
	THREE-&-OUTS/DRIVES	THREE-&-OUTS/DRIVES
Western Carolina	2/12 (16.7%)	3/13 (23.1%)
Kent State	2/9 (22.2%)	2/9 (22.2%)
BYU	- (%)	- (%)
at LSU	- (%)	- (%)
vs. Texas A&M	- (%)	- (%)
at Ole Miss	- (%)	- (%)
at Alabama	- (%)	- (%)
Mississippi State	- (%)	- (%)
at Florida	- (%)	- (%)
Auburn	- (%)	- (%)
FIU	- (%)	- (%)
Missouri	- (%)	- (%)
TOTALS	4/21 (19.1%)	5/22 (22.7%)

NEED TO KNOW INFO									
Opponent	Captains	Length	Coin Toss	Kick/Receive	Helmet/Jersey/Pants	Attendance	1st Poss.	Opp. 1st Poss.	Result
Western Carolina	Jackson, Jeffcoat, Jefferson, Sanders	3:22	ARK	KICK	Cardinal/Cardinal/White	44,397	TD	PUNT	W, 56-13
Kent State	Jackson, Jeffcoat, Jefferson, Latham	2:45	ARK	KICK	Cardinal/Cardinal/White	73,173	PUNT	PUNT	W, 28-6
BYU									
at LSU									
vs. Texas A&M									
at Ole Miss									
at Alabama									
Mississippi State									
at Florida									
Auburn									
FIU									
Missouri									

punt

end of half

*TOUCHDOWN

end of game

*TOUCHDOWN

downs

*TOUCHDOWN

punt

					_				
	F	ARKANSAS	DRIVE	CHART	S				
Western Carolina									
Qtr.	Time	Start	PI-Yds	TOP	Result				
1st	13:39	ARK21	2-79	00:36	*TOUCHDOWN				
1st	12:06	WCU47	7-47	03:26	*TOUCHDOWN				
1st	06:49	ARK18	4-9	02:28	punt				
1st	03:10	WCU31	1-31	00:07	*TOUCHDOWN				
1st	00:15	ARK25	6-14	03:16	punt				
2nd	07:30	ARK06	3-4	01:30	punt				
2nd	05:14	WCU32	5-32	02:18	*TOUCHDOWN				
2nd	02:44	WCU47	8-47	02:44	*TOUCHDOWN				
3rd	14:50	ARK09	3-(-7)	01:39	punt				
3rd	10:52	ARK31	9-69	04:39	*TOUCHDOWN				
3rd	01:34	ARK25	6-16	02:36	punt				
4th	11:46	WCU48	7-48	03:51	*TOUCHDOWN				
Kent S	State								
Qtr.	Time	Start	PI-Yds	TOP	Result				
1st	11:37	ARK29	3-6	01:21	punt				

6-15

8-75

2-12

4-7

12-91

15-73

11-61

3-(-12)

01:55

02:04

04:09

00:18

01:53

06:28

07:54

06:05

		OPPONENT	DRIVE	CHARTS	
Weste	rn Carolina				
Qtr.	Time	Start	PI-Yds	TOP	Result
1st	15:00	WCU25	3-6	01:21	punt
1st	13:03	WCU25	3-(-4)	00:57	punt
1st	08:40	WCU25	3-6	01:51	punt
1st	04:21	WCU22	3-(-2)	01:11	interception
1st	02:56	WCU24	8-59	02:41	*FIELD GOAL
2nd	11:59	WCU15	8-46	04:29	punt
2nd	06:00	WCU38	2-(-7)	00:46	interception
2nd	02:56	WCU25	1-22	00:12	fumble
3rd	13:11	WCU47	6-53	02:12	*TOUCHDOWN
3rd	06:04	WCU10	9-44	04:30	interception
4th	14:08	WCU15	4-20	02:22	punt
4th	07:55	WCU25	9-55	03:36	interception
4th	04:19	WCU25	13-60	04:19	*FIELD GOAL
Kent S	itate				
Qtr.	Time	Start	PI-Yds	TOP	Result
1st	15:00	KSU25	5-13	03:23	punt
1st	10:16	KSU19	11-51	06:52	*FIELD GOAL
1st	01:20	KSU27	1-0	00:08	interception
1st	01:12	KSU25	3-3	01:51	punt
2nd	12:17	KSU28	10-52	05:48	*FIELD GOAL
2nd	02:20	KSU25	6-27	02:02	punt
3rd	13:07	ARK32	3-(-16)	00:49	punt
3rd	05:50	KSU25	6-20	02:40	punt
4th	10:16	KSU25	10-70	04:11	downs

1st

2nd

2nd

2nd

3rd

3rd

3rd

4th

03:15

14:21

06:29

00:18

15:00

12:18

03:10

06:05

ARK17

ARK37

ARK25

ARK14

ARK25

ARK09

ARK27

ARK05



No.	Name	Ht.	Wt.	CI.	Hometown (Previous School)
QB	(5)				
1	KJ Jefferson	6-3	247	R-Sr.	Sardis, Miss. (North Panola HS)
3	Malachi Singleton	6-1	228	Fr.	Kennesaw, Ga. (North Cobb HS)
6	Jacolby Criswell	6-1	230	R-Jr.	Morrilton, Ark. (UNC)
10	Cade Fortin	6-3	220	*R-Sr.	Suwanee, Ga. (USF)
19	Rykar Acebo	6-4	197	R-Fr.	Jonesboro, Ark. (Jonesboro HS)
RB (
0	AJ Green	5-11	205	Jr.	Tulsa, Okla. (Union HS)
5	Raheim Sanders	6-2	242	Jr.	Rockledge, Fla. (Rockledge HS)
7	Rashod Dubinion	5-10	216	So.	Ellenwood, Ga. (Cedar Grove HS)
20	Dominique Johnson	6-1	252	R-Jr.	Crowley, Texas (Crowley HS)
21 22	Emmanuel Crawford Jezreel Bachert	5-10	168	Fr.	Grove, Okla. (Grove HS)
23		6-1 6-2	209 208	R-Fr. Fr.	Big Sandy, Texas (Big Sandy HS)
	Isaiah Augustave	0-2	200	г.	Naples, Fla. (Naples HS)
2	Andrew Armstrong	6-4	201	R-Sr.	Dallas, Texas (Texas A&M-Commerce)
4	Isaac TeSlaa	6-4	216	Sr.	Hudsonville, Mich. (Hillsdale College)
11	Sam Mbake	6-3	205	So.	Kennesaw, Ga. (North Cobb HS)
13	Jaedon Wilson	6-3	179	R-So.	DeSoto, Texas (DeSoto HS)
14	Bryce Stephens	6-0	181	R-So.	Oklahoma City, Okla. (John Marshall HS)
15	Chris Harris	5-10	186	R-Jr.	Dumas, Ark. (Dumas HS)
16	Isaiah Sategna	5-11	180	R-Fr.	Fayetteville, Ark. (Fayetteville HS)
17	Tyrone Broden	6-7	195	R-Sr.	Detroit, Mich. (Bowling Green)
18	Chris Rhodes	6-0	179	R-So.	Independence, Mo. (Butler CC)
82	Kaylon Morris	6-2	187	Fr.	Fayetteville, Ark. (Fayetteville HS)
83	Dazmin James	6-2	186	Fr.	Clayton, N.C. (Clayton HS)
84	Marlon Crockett	6-4	211	R-So.	Searcy, Ark. (Memphis)
85	Jace Petty	5-8	170	R-Fr.	Frisco, Texas (Frisco Independence HS)
86	Kalil Girault	6-0	187	R-So.	Haslet, Texas (Eaton HS)
87	Kamron Bibby	6-2	183	R-Fr.	El Dorado, Ark. (El Dorado HS)
88	Davion Dozier	6-4	205	Fr.	Moody, Ala. (Moody HS)
TE (•		2.47	D. F	Landburg Ca (Lan Caumba HC)
8	Ty Washington	6-4	247	R-Fr.	Leesburg, Ga. (Lee County HS)
9 30	Luke Hasz	6-3 6-3	242 242	Fr. R-So.	Bixby, Okla. (Bixby HS)
34	Var'keyes Gumms Hunter Talley	6-4	251	R-Fr.	Houston, Texas (North Texas) Siloam Springs, Ark. (Siloam Springs HS)
3 4 44	Francis Sherman	6-3	247	Sr.	Bay Village, Ohio (Louisville)
47	Maddox Lassiter	6-3	238	Fr.	Warren, Ark. (Warren HS)
80	Shamar Easter	6-5	223	Fr.	Ashdown, Ark. (Ashdown HS)
89	Nathan Bax	6-4	250	*R-Sr.	
	(22)				,
50	Cole Carson	6-5	302	R-So.	Bogata, Texas (Rivercrest HS)
51	Devon Manuel	6-9	310	R-So.	Sunset, La. (Beau Chene HS)
53	Ty'Kieast Crawford	6-5	326	Sr.	Carthage, Texas (Charlotte)
54	Joey Su'a	6-4	346	Fr.	Bentonville, Ark. (Bentonville HS)
55	Beaux Limmer	6-5	307	R-Sr.	Tyler, Texas (Tyler Lee HS)
56	Amaury Wiggins	6-3	310	R-So.	Pensacola, Fla. (Coffeyville CC)
59	Eli Henderson	6-4	290	R-Fr.	Duncan, S.C. (Byrnes HS)
60	Luke Johnston	6-5	231	Fr.	Addison, Texas (Trinity Christian Academy)
62	Brady Latham	6-5	312	R-Sr.	Jenks, Okla. (Jenks HS)
63	Terry Wells	6-5	310	R-So.	Parkin, Ark. (Wynne HS)
65	Aaron Smith	6-6	289	Fr.	Conway, Ark. (Conway HS)
66	Kai Hamilton	6-4	299	R-Fr.	Hope, Ark. (Hope HS)
67	Josh Street	6-6	311	R-So.	Bentonville, Ark. (Bentonville HS)
70 71	Paris Patterson	6-6 6-4	350	Fr.	East St. Louis, III. (East St. Louis HS)
71 72	Brock Burns Andrew Chamblee	6-4 6-6	272 304	R-Fr. R-Fr	Ozark, Ark. (Ozark HS) Maumelle, Ark. (Maumelle HS)
73	Brooks Edmonson	6-6 6-4	304 315	R-Fr. R-Fr.	Bryant, Ark. (Bryant HS)
74	Luke Brown	6-4 6-6	313	Fr.	Paris, Tenn. (Paris HS)
75	Patrick Kutas	6-5	313	So.	Memphis, Tenn. (Christian Brothers HS)
76	E'Marion Harris	6-7	292	R-Fr.	Little Rock, Ark. (Joe T. Robinson HS)
78	Joshua Braun	6-6	348	R-Jr.	Live Oak, Fla. (Florida)
79	Tommy Varhall	6-8	345	R-So.	Overland Park, Kan. (Maryland)
	,	2 3	3.0	50.	

RAZORBACKS BY POSITION

	RAZO	RB.	ACI	KS B	Y POSITION
No.	Name (25)	Ht.	Wt.	CI.	Hometown (Previous School)
1	Lorando Johnson	6-0	193	R-Jr.	Lancaster, Texas (Baylor)
2	Dwight McGlothern	6-2	188	Sr.	Houston, Texas (LSU)
4	Malik Chavis	6-2	194	R-Sr.	Rison, Ark. (Rison HS)
8 11	Jayden Johnson Jaylon Braxton	6-2 6-0	206 185	Jr. Fr.	Cedartown, Ga. (Cedartown HS) Frisco, Texas (Lone Star HS)
13	Alfahiym Walcott	6-2	210	*Sr.	Wilmington, N.C. (Baylor)
14	RJ Johnson	6-2	180	Fr.	Locust Grove, Ga. (Eagles Landing Christian)
15	Jaheim Singletary	6-2	187	R-Fr.	Jacksonville, Fla. (Georgia)
17	Hudson Clark	6-2	188	R-Sr.	Dallas, Texas (Highland Park HS)
18	TJ Metcalf	6-1	206	Fr.	Birmingham, Ala. (Pinson Valley HS)
19 21	Dallas Young Jaylen Lewis	6-0 6-0	194 182	Fr. R-Fr.	Gardendale, Ala. (Gardendale HS) Brownsville, Tenn. (Haywood HS)
24	LaDarrius Bishop	6-0	183	*R-Sr.	
24	Quincey McAdoo	6-2	187	So.	Clarendon, Ark. (Clarendon HS)
25	Kee'yon Stewart	6-0	185	R-Sr.	Houston, Texas (TCU)
26	Christian Ford	6-0	181	Fr.	McKinney, Texas (McKinney HS)
30	Ethan Joseph	6-2	205	R-Fr.	Alpharetta, Ga. (King's Ridge Christian)
31 32	Courtney Snelling Landon Phipps	5-11 6-0	167 191	R-Sr. R-Fr.	Little Rock, Ark. (Joe T. Robinson HS) Springdale, Ark. (Springdale HS)
33	Dylan Hasz	5-11	193	Fr.	Bixby, Okla. (Bixby HS)
34	Jabrae Shaw	5-10	196	Fr.	Pine Bluff, Ark. (Mills HS)
38	Anton Pierce	6-2	218	Fr.	Little Rock, Ark. (Mills HS)
39	Aidan McCowan	5-10	160	R-Fr.	Frisco, Texas (Frisco Independence HS)
47	Braylon Watson	6-2	201	R-Fr.	Malvern, Ark. (Malvern HS)
49 LB (John Paul Pickens	6-0	183	R-Fr.	Jonesboro, Ark. (Jonesboro HS)
3	Antonio Grier	6-1	230	*R-Sr.	Atlanta, Ga. (USF)
20	Alex Sanford	6-1	227	Fr.	Oxford, Miss. (Oxford HS)
22	Brad Spence	6-2	237	Fr.	Houston, Texas (Klein Forest HS)
23 27	Carson Dean Chris Paul Jr.	6-4 6-1	234 233	Fr. R-So.	Frisco, Texas (Hebron HS) Cordele, Ga. (Crisp County HS)
28	Jaheim Thomas	6-4	240	R-Jr.	Cincinnati, Ohio (Cincinnati)
35	Mani Powell	6-3	231	So.	Fayetteville, Ark. (Fayetteville HS)
36	Jordan Crook	6-0	220	So.	Duncanville, Texas (Duncanville HS)
43	Brooks Both	6-0	230	R-Jr.	Harrison, Ark. (Harrison HS)
44	Kaden Henley Donovan Whitten	6-2	230	R-Fr.	Springdale, Ark. (Shiloh Christian Academy)
52 57	Mason Schueck	6-3 6-2	242 225	Fr. R-Fr.	Arkadelphia, Ark. (Arkadelphia HS) Little Rock, Ark. (Pulaski Academy)
DL (0 _			zatio noon, and a dada noodomy,
0	Nico Davillier	6-4	268	So.	Maumelle, Ark. (Maumelle HS)
5	Cameron Ball	6-5 6-2	319	R-So.	Atlanta, Ga. (Tri-Cities HS)
6 7	John Morgan III Trajan Jeffcoat	6-4	270 281	*R-Sr. *R-Sr.	
9	Taurean Carter	6-3	303	R-Sr.	Mansfield, Texas (Mansfield Legacy HS)
10	Anthony Booker Jr.	6-4	351	R-Sr.	Cincinnati, Ohio (Maryland)
40	Landon Jackson	6-7	281	Jr.	Texarkana, Texas (LSU)
41	Kyle Thompson	6-3	284	R-Fr.	Aledo, Texas (Aledo HS)
50 55	Eric Gregory JJ Hollingsworth	6-4 6-3	318 273	R-Sr. R-Fr.	Memphis, Tenn. (IMG Academy) Greenland, Ark. (Greenland HS)
56	Zach Williams	6-4	250	*Sr.	Little Rock, Ark. (Joe T. Robinson HS)
58	Jashaud Stewart	6-2	257	Sr.	Jonesboro, Ark. (Jonesboro HS)
90	Marcus Miller	6-5	296	R-Sr.	Warren, Ark. (Warren HS)
93	Keivie Rose	6-3	303	R-Sr.	Henderson, Texas (Louisiana Tech)
94	Jon Hill	6-5	248	R-So.	Dumas, Ark. (Dumas HS) Mahleton, Ca. (Whitefield Academy)
95 97	lan Geffrard Quincy Rhodes Jr.	6-5 6-6	394 289	Fr. Fr.	Mableton, Ga. (Whitefield Academy) N. Little Rock, Ark. (N. Little Rock HS)
99	Kaleb James	6-4	276	Fr.	Mansfield, Texas (Mansfield HS)
Spe	cialists (10)				
28	Blake Ford (K)	6-1	225	R-Fr.	Arlington, Texas (Lamar HS)
29 30	Cam Little (K/P) Ashton Ngo (LS)	6-2 5-11	179 233	Jr. Jr.	Moore, Okla. (Southmoore HS) Andover, Kan. (Hutchinson CC)
30 31	Max Fletcher (P)	5-11 6-5	233 174	So.	Melbourne, Australia (ProKick Australia)
37	Devin Bale (P)	6-3	211	Jr.	La Jolla, Calif. (Northern Colorado)
39	Tyler Larco (K/P)	5-9	178	R-Jr.	Miami, Fla. (UT Martin)
46	Owen Lawson (P)	6-3	185	R-Jr.	Kansas City, Mo. (Coffeyville CC)
48	Eli Stein (LS)	6-3	231	So.	Cambridge, Wisc. (Cambridge HS)
52 90	Max Schmidly (LS) Vito Calvaruso (K)	6-3 6-3	207 200	Fr. Sr.	Charlotte, N.C. (Myers Park HS) Jefferson City, Mo. (Wisconsin)
70	vito Caivai USO (N)	υJ	200	JI.	ocherson city, Mo. (WISCONSIII)

ALPHABETICAL ROSTER

No. Name Rykar Acebo.......QB 19 2 Andrew Armstrong.....WR 23 Isaiah Augustave.....RB Jezreel Bachert.....RB 22 37 Devin BaleP 5 Cameron Ball......DL 89 Nathan BaxTE 87 Kamron BibbyWR 24 LaDarrius BishopDB Anthony Booker Jr.....DL 10 Brooks Both.....LB 43 78 Joshua Braun.....OL Jaylon Braxton.....DB 11 Tyrone Broden.....WR 17 Luke Brown.......OL 74 71 Brock Burns......OL Vito Calvaruso......K 90 50 Cole CarsonOL 9 Taurean Carter......DL 72 Andrew ChambleeOL Malik ChavisDB 4 17 Hudson Clark......DB Emmanuel Crawford.....RB 21 53 Ty'Kieast Crawford......OL Jacolby Criswell......QB 6 Marlon CrockettWR 84 Jordan Crook.....LB 36 Nico Davillier......DL 0 Carson Dean.....LB 23 88 Davion DozierWR Rashod Dubinion.....RB 80 Shamar Easter.....TE Brooks EdmonsonOL Max FletcherP 73 31 28 Blake Ford......K 26 Christian Ford......DB Cade Fortin......QB lan Geffrard......DL 10 95 86 Kalil Girault.....WR AJ Green.....RB 0 3 50 Var'Keyes Gumms.....TE 30 66 Kai Hamilton......OL 15 Chris HarrisWR E'Marion Harris......OL 76 33 Dylan Hasz.....DB Luke Hasz.....TE 9 59 Eli HendersonOL 44 Kaden Henley.....LB 94 Jon Hill......DL 55 JJ Hollingsworth......DL 40 Landon Jackson.....DL 83 Dazmin JamesWR 99 Kaleb James.....DL Trajan Jeffcoat......DL KJ Jefferson......QB Dominique Johnson.....RB 20 Jayden JohnsonDB Lorando JohnsonDB RJ Johnson......DB 14 60 Luke Johnston......OL 30 Ethan Joseph......DB 75 Patrick Kutas.....OL Owen Lawson.....P 46 Tyler LarcoK/P 39 47 Maddox Lassiter.....TE Brady LathamOL Jaylen LewisDB 62 21 55 Beaux Limmer......OL 29 Cam Little.....K/P

NUMERICAL ROSTER

			NU	MER	ICA	– K
No.	Name	Pos.	Ht.	Wt.	CI.	Ехр
0	Nico Davillier	DL	6-4	268	So.	1L
0	AJ Green	RB	5-11	205	Jr.	2L
1	KJ Jefferson Lorando Johnson	QB DB	6-3 6-0	247 193	R-Sr. R-Jr.	3L TR
2	Andrew Armstrong	WR	6-4	201	R-Sr.	TR
2	Dwight McGlothern	DB	6-2	188	Sr.	1L
3	Antonio Grier	LB	6-1	230	*R-Sr.	TR
3	Malachi Singleton	QB	6-1	228	Fr.	HS
4	Malik Chavis	DB	6-2	194	R-Sr.	3L
4 5	Isaac TeSlaa Cameron Ball	WR DL	6-4 6-5	216 319	Sr. R-So.	TR 1L
5	Raheim Sanders	RB	6-2	242	Jr.	2L
6	Jacolby Criswell	QB	6-1	230	R-Jr.	TR
6	John Morgan III	DL	6-2	270	*R-Sr.	TR
7	Rashod Dubinion	RB	5-10	216	So.	1L
7	Trajan Jeffcoat	DL	6-4	281	*R-Sr.	TR
8	Jayden Johnson Ty Washington	DB TE	6-2 6-4	206 247	Jr. R-Fr.	2L RS
9	Taurean Carter	DL	6-3	303	R-Sr.	2L
9	Luke Hasz	TE	6-3	242	Fr.	HS
10	Anthony Booker Jr.	DL	6-4	351	R-Sr.	TR
10	Cade Fortin	QB	6-3	220	*R-Sr.	1L
11	Jaylon Braxton	DB	6-0	185	Fr.	HS
11 13	Sam Mbake Alfahiym Walcott	WR DB	6-3 6-2	205 210	So. *Sr.	1L TR
13	Jaedon Wilson	WR	6-3	179	R-So.	1L
14	RJ Johnson	DB	6-2	180	Fr.	HS
14	Bryce Stephens	WR	6-0	181	R-So.	1L
15	Chris Harris	WR	5-10	186	R-Jr.	SQ
15	Jaheim Singletary	DB	6-2	187	R-Fr.	TR
16 17	Isaiah Sategna	WR WR	5-11 6-7	180 195	R-Fr. R-Sr.	RS TR
17	Tyrone Broden Hudson Clark	WK DB	6-2	188	R-Sr.	3L
18	TJ Metcalf	DB	6-1	206	Fr.	HS
18	Chris Rhodes	WR	6-0	179	R-So.	TR
19	Rykar Acebo	QB	6-4	197	R-Fr.	RS
19	Dallas Young	DB	6-0	194	Fr.	HS
20 20	Dominique Johnson Alex Sanford	RB LB	6-1 6-1	252 227	R-Jr. Fr.	2L HS
21	Emmanuel Crawford	RB	5-10	168	Fr.	НS
21	Jaylen Lewis	DB	6-0	182	R-Fr.	RS
22	Jezreel Bachert	RB	6-1	209	R-Fr.	HS
22	Brad Spence	LB	6-2	237	Fr.	HS
23	Isaiah Augustave	RB	6-2	208	Fr.	HS
23 24	Carson Dean LaDarrius Bishop	LB DB	6-4 6-0	234 183	Fr. *R-Sr.	HS 4L
24	Quincey McAdoo	DB	6-2	187	So.	4L 1L
25	Kee'yon Stewart	DB	6-0	185	R-Sr.	TR
26	Christian Ford	DB	6-0	181	Fr.	HS
27	Chris Paul Jr.	LB	6-1	233	R-So.	1L
28	Blake Ford	K	6-1	225	R-Fr.	RS
28 29	Jaheim Thomas Cam Little	LB K/P	6-4 6-2	240 179	R-Jr. Jr.	TR 2L
30	Var'keyes Gumms	TE	6-3	242	R-So.	TR
30	Ethan Joseph	DB	6-2	205	R-Fr.	RS
30	Ashton Ngo	LS	5-11	233	Jr.	TR
31	Max Fletcher	Р	6-5	174	So.	1L
31 32	Courtney Snelling	DB	5-11 6-0	167	R-Sr. R-Fr.	SQ
33	Landon Phipps Dylan Hasz	DB DB	5-11	191 193	Fr.	RS HS
34	Jabrae Shaw	DB	5-10	196	Fr.	HS
34	Hunter Talley	TE	6-4	251	R-Fr.	RS
35	Mani Powell	LB	6-3	231	So.	1L
36	Jordan Crook	LB	6-0	220	So.	1L
37	Devin Bale	Р	6-3	211	Jr.	TR
38 39	Anton Pierce Tyler Larco	DB K/P	6-2 5-9	218 178	Fr. R-Jr.	HS TR
39	Aidan McCowan	DB	5-10	160	R-Fr.	HS
40	Landon Jackson	DL	6-7	281	Jr.	1L
41	Kyle Thompson	DL	6-3	284	R-Fr.	RS
43	Brooks Both	LB	6-0	230	R-Jr.	1L
44	Kaden Henley	LB	6-2	230	R-Fr.	RS
44 46	Francis Sherman Owen Lawson	TE P	6-3 6-3	247 185	Sr. R-Jr.	TR TR
70	OMCII FOM2011	1	0 3	103	ιν JI.	iΝ

Hometown (High School/Previous School)
Maumelle, Ark. (Maumelle HS)
Tulsa, Okla. (Union HS)
Sardis, Miss. (North Panola HS)
Lancaster, Texas (Lancaster HS/Baylor)
Dallas, Texas (Bishop Dunne HS/TAMUC)
Houston, Texas (Klein Oak HS/LSU)
Atlanta, Ga. (Mays HS/USF)
Kennesaw, Ga. (North Cobb HS)
Rison, Ark. (Rison HS)
Hudsonville, Mich. (Unity Christian/Hillsdale)
Atlanta, Ga. (Tri-Cities HS)
Rockledge, Fla. (Rockledge HS)
Morrilton, Ark. (Morrilton HS/UNC)
Upper Marlboro, Md. (DeMatha Catholic HS/Pitt)
Ellenwood, Ga. (Cedar Grove HS)
Columbia, S.C. (Irmo HS/Missouri)
Cedartown, Ga. (Cedartown HS)
Leesburg, Ga. (Lee County HS)
Mansfield, Texas (Mansfield Legacy HS)
Bixby, Okla. (Bixby HS)
Cincinnati, Ohio (Winton Woods HS/Maryland)
Suwanee, Ga. (North Gwinnett HS/USF)
Frisco, Texas (Lone Star HS)
Kennesaw, Ga. (North Cobb HS)
Wilmington, N.C. (Laney HS/Baylor)
DeSoto, Texas (DeSoto HS)
Locust Grove, Ga. (Eagles Landing Christian)
Oklahoma City, Okla. (John Marshall HS)
Dumas, Ark. (Dumas HS)
Jacksonville, Fla. (Riverside HS/Georgia)
Fayetteville, Ark. (Fayetteville HS)
Detroit, Mich. (West Bloomfield HS/BGSU)
Dallas, Texas (Highland Park HS)
Birmingham, Ala. (Pinson Valley HS)
Independence, Mo. (Truman HS/Butler CC)
Jonesboro, Ark. (Jonesboro HS)
Gardendale, Ala. (Gardendale HS)
Crowley, Texas (Crowley HS)
Oxford, Miss. (Oxford HS)
Grove, Okla. (Grove HS)
Brownsville, Tenn. (Haywood HS)
Big Sandy, Texas (Big Sandy HS)
Houston, Texas (Klein Forest HS)
Naples, Fla. (Naples HS)
Frisco, Texas (Hebron HS)
Ashdown, Ark. (Ashdown HS)
Clarendon, Ark. (Clarendon HS)
Houston, Texas (North Shore HS/TCU)
McKinney, Texas (McKinney HS)
Cordele, Ga. (Crisp County HS)
Arlington, Texas (Lamar HS)
Cincinnati, Ohio (Princeton HS/Cincinnati)
Moore, Okla. (Southmoore HS)
Houston, Texas (Dekaney HS/North Texas)
Alpharetta, Ga. (King's Ridge Christian)
Andover, Kan. (Andover HS/Hutchinson CC)
Melbourne, Australia (ProKick Australia)
Little Rock, Ark. (Joe T. Robinson HS)
Springdale, Ark. (Springdale HS)
Bixby, Okla. (Bixby HS)
Pine Bluff, Ark. (Mills HS)
Siloam Springs, Ark. (Siloam Springs HS)
Fayetteville, Ark. (Fayetteville HS)
Duncanville, Texas (Duncanville HS)
La Jolla, Calif. (La Jolla HS/Northern Colorado)
Little Rock, Ark. (Mills HS)
Miami, Fla. (Miami Palmetto HS/UT Martin)
Frisco, Texas (Frisco Independence HS)
Texarkana, Texas (Pleasant Grove HS/LSU)
Aledo, Texas (Aledo HS)
Harrison, Ark. (Harrison HS)
Springdale, Ark. (Shiloh Christian Academy)
Springuale, Ark. (Shilon Unristian Academy)

Bay Village, Ohio (Bay HS/Louisville)

Kansas City, Mo. (Rockhurst HS/Coffeyvile CC)

51

11

Devon ManuelOL

Sam MbakeWR

Quincey McAdooDB

NUMERICAL ROSTER

No.	Name	Pos.	Ht.	Wt.	CI.	Ехр	. Hometown (High School/Previous School)
47	Maddox Lassiter	TE	6-3	238	Fr.	HS	Warren, Ark. (Warren HS)
47	Braylon Watson	DB	6-2	201	R-Fr.	RS	Malvern, Ark. (Malvern HS)
48	Eli Stein	LS	6-3	231	So.	1L	Cambridge, Wisc. (Cambridge HS)
49	John Paul Pickens	DB	6-0	183	R-Fr.	RS	Jonesboro, Ark. (Jonesboro HS)
50	Cole Carson	0L	6-5	302	R-So.	SQ	Bogata, Texas (Rivercrest HS)
50	Eric Gregory	DL	6-4	318	R-Sr.	3L	Memphis, Tenn. (IMG Academy)
51	Devon Manuel	0L	6-9	310	R-So.	1L	Sunset, La. (Beau Chene HS)
52	Max Schmidly	LS	6-3	207	Fr.	HS	Charlotte, N.C. (Myers Park HS)
52	Donovan Whitten	LB	6-3	242	Fr.	HS	Arkadelphia, Ark. (Arkadelphia HS)
53	Ty'Kieast Crawford	0L	6-5	326	Sr.	2L	Carthage, Texas (Carthage HS/Charlotte)
54	Joey Su'a	0L	6-4	346	Fr.	HS	Bentonville, Ark. (Bentonville HS)
55	JJ Hollingsworth	DL	6-3	273	R-Fr.	RS	Greenland, Ark. (Greenland HS)
55	Beaux Limmer	0L	6-5	307	R-Sr.	3L	Tyler, Texas (Tyler Lee HS)
56	Amaury Wiggins	0L	6-3	310	R-So.	TR	Pensacola, Fla. (Pine Forrest HS/Coffeyville CC)
56	Zach Williams	DL	6-4	250	*Sr.	4L	Little Rock, Ark. (Joe T. Robinson HS)
57	Mason Schueck	LB	6-2	225	R-Fr.	RS	Little Rock, Ark. (Pulaski Academy)
58	Jashaud Stewart	DL	6-2	257	Sr.	3L	Jonesboro, Ark. (Jonesboro HS)
59	Eli Henderson	0L	6-4	290	R-Fr.	RS	Duncan, S.C. (Byrnes HS)
60	Luke Johnston	0L	6-5	231	Fr.	HS	Addison, Texas (Trinity Christian Academy)
62	Brady Latham	0L	6-5	312	R-Sr.	3L	Jenks, Okla. (Jenks HS)
63	Terry Wells	0L	6-5	310	R-So.	SQ	Parkin, Ark. (Wynne HS)
65	Aaron Smith	0L	6-6	289	Fr.	HS	Conway, Ark. (Conway HS)
66	Kai Hamilton	0L	6-4	299	R-Fr.	RS	Hope, Ark. (Hope HS)
67	Josh Street	0L	6-6	311	R-So.	1L	Bentonville, Ark. (Bentonville HS)
70	Paris Patterson	0L	6-6	350	Fr.	HS	East St. Louis, III. (East St. Louis HS)
71	Brock Burns	0L	6-4	272	R-Fr.	RS	Ozark, Ark. (Ozark HS)
72	Andrew Chamblee	0L	6-6	304	R-Fr.	RS	Maumelle, Ark. (Maumelle HS)
73	Brooks Edmonson	0L	6-4	315	R-Fr.	RS	Bryant, Ark. (Bryant HS)
74	Luke Brown	0L	6-6	313	Fr.	HS	Paris, Tenn. (Paris HS)
75	Patrick Kutas	0L	6-5	313	So.	1L	Memphis, Tenn. (Christian Brothers HS)
76	E'Marion Harris	0L	6-7	292	R-Fr.	RS	Little Rock, Ark. (Joe T. Robinson HS)
78	Joshua Braun	0L	6-6	348	R-Jr.	TR	Live Oak, Fla. (Suwanee HS/Florida)
79	Tommy Varhall	0L	6-8	345	R-So.	TR	Overland Park, Kan. (IMG Academy/Maryland)
80	Shamar Easter	TE	6-5	223	Fr.	HS	Ashdown, Ark. (Ashdown HS)
82	Kaylon Morris	WR	6-2	187	Fr.	HS	Fayetteville, Ark. (Fayetteville HS)
83	Dazmin James	WR	6-2	186	Fr.	HS	Clayton, N.C. (Clayton HS)
84	Marlon Crockett	WR	6-4	211	R-So.	TR	Searcy, Ark. (Cabot HS/Memphis)
85	Jace Petty	WR	5-8	170	R-Fr.	HS	Frisco, Texas (Frisco Independence HS)
86	Kalil Girault	WR	6-0	187	R-So.	SQ	Haslet, Texas (Eaton HS)
87	Kamron Bibby	WR	6-2	183	R-Fr.	RS	El Dorado, Ark. (El Dorado HS)
88	Davion Dozier	WR	6-4	205	Fr.	HS	Moody, Ala. (Moody HS)
89	Nathan Bax	TE	6-4	250	*R-Sr.	3L	Jefferson City, Mo. (Helias Catholic HS/III. St.)
90	Vito Calvaruso	K	6-3	200	Sr.	2L	Jefferson City, Mo. (Helias Catholic HS/Wisconsin)
90	Marcus Miller	DL	6-5	296	R-Sr.	3L	Warren, Ark. (Warren HS)
93	Keivie Rose	DL	6-3	303	R-Sr.	TR	Henderson, Texas (Henderson HS/La. Tech)
94	Jon Hill	DL	6-5	248	R-So.	SQ	Dumas, Ark. (Dumas HS)
95	lan Geffrard	DL	6-5	394	Fr.	HS	Mableton, Ga. (Whitefield Academy)
97	Quincy Rhodes Jr.	DL	6-6	289	Fr.	HS	North Little Rock, Ark. (N. Little Rock HS)
99	Kaleb James	DL	6-4	276	Fr.	HS	Mansfield, Texas (Mansfield HS)

Roster by Class: Senior - 28 | Junior - 16 | Sophomore - 24 | Freshman - 55

FOOTBALL STAFF

Quality Control/Analyst

Jacob Tepp | Video.....

Coaching Staff
Sam Pittman Head Coach4th Season
Jimmy Smith Associate HC/Running Backs4th Season
Scott Fountain Asst. HC/Special Teams Coord4th Season
Dan Enos Offensive Coordinator/QBs1st Season
Travis Williams Defensive Coordinator1st Season
Marcus Woodson Co-Defensive Coordinator 1st Season
Deke Adams Defensive Line2nd Season
Kenny Guiton Wide Receivers3rd Season
Cody Kennedy Offensive Line3rd Season
Morgan Turner Tight Ends1st Season
Deron Wilson Secondary1st Season
Graduate Assistants
Branson Davis Defense1st Season
Trey Fitch Operations1st Season
HT Fountain Special Teams1st Season
Tyrone Hopper Defense1st Season
Will Kennedy Offense2nd Season

Sean Fogarty Offense	2nd Season
Kelvin Green Defense	
Dan Sabock Special Teams	1st Season
Derek Kief Offense	
Nick Mathews Defense	
Jake Trump Defense	
De'Vion Warren Offense	2nd Season
·	
Support Staff	
Support Staff Patrick Doherty Football Chief of Staff	4th Season
Patrick Doherty Football Chief of Staff	4th Season
Patrick Doherty Football Chief of Staff Amanda Gilpin Football Operations	4th Season 1st Season
Patrick Doherty Football Chief of Staff Amanda Gilpin Football Operations Ben Sowders Strength & Conditioning	4th Season 1st Season 6th Season
Patrick Doherty Football Chief of Staff Amanda Gilpin Football Operations Ben Sowders Strength & Conditioning Dave Polanski Athletic Training	4th Season 6th Season 3rd Season

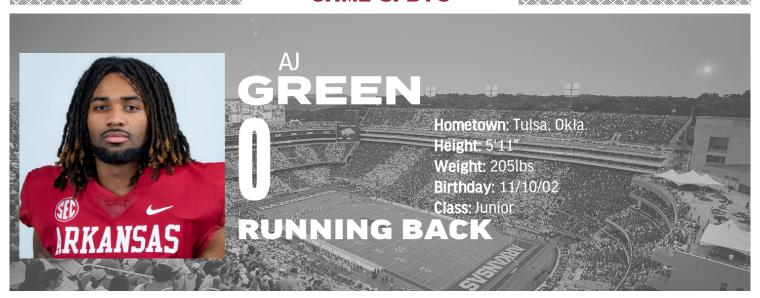
.....3rd Season

ALPHABETICAL ROSTER

No.	Name	Pos.
39	Aidan McCowan	DB
2	Dwight McGlothern	
18	TJ Metcalf	DB
90	Marcus Miller	DL
6	John Morgan III	DL
82	Kaylon Morris	
30	Ashton Ngo	LS
70	Paris Patterson	0L
27	Chris Paul Jr	
85	Jace Petty	
32	Landon Phipps	
49	John Paul Pickens	
38	Anton Pierce	
35	Mani Powell	
18	Chris Rhodes	
97	Quincy Rhodes Jr.	
93	Keivie Rose	
5	Raheim Sanders	
20	Alex Sanford	
16 57	Isaiah Sategna	
51 52	Mason Schueck	
52 34	Max Schmidly	
34 44	Jabrae Shaw Francis Sherman	
15	Jaheim Singletary	
3	Malachi Singleton	
5 65	Aaron Smith	
31	Courtney Snelling	
22	Brad Spence	I R
48	Eli Stein	
14	Bryce Stephens	
58	Jashaud Stewart	
25	Kee'yon Stewart	
67	Josh Street	
54	Joey Su'a	
34	Hunter Talley	TE
4	Isaac TeSlaa	WR
28	Jaheim Thomas	LB
41	Kyle Thompson	DL
79	Tommy Varhall	0L
13	Alfahiym Walcott	DB
8	Ty Washington	
47	Braylon Watson	DB
63	Terry Wells	
52	Donovan Whitten	
56	Amaury Wiggins	
56	Zach Williams	
13	Jaedon Wilson	
19	Dallas Young	DB

PRONUNCIATIONS

Isaiah Augustave	
Jezreel Bachert	jez-reel back-ert
Taurean Carter	tore-ee-an
Andrew Chamblee	cham-blee
Malik Chavis	ma-leek chav-iss
Ty'Kieast Crawford	ty-KEAST
Nico Davillier	
E'Marion Harris	eh-mary-0N
lan Geffrard	jeff-rard
Kalil Girault	juh-rault
Dylan Hasz	
Luke Hasz	
Trajan Jeffcoat	tray-JON
Lorando Johnson	
Patrick Kutas	koo-tas
Sam Mbake	bah-KAY
Ashton Ngo	no
Mani Powell	
Keivie Rose	
Isaiah Sategna	
Jashaud Stewart	
Isaac TeSlaa	teh-SLAW
Alfahiym Walcott	al-fuh-heem



2023 (JUNIOR): Rushed four times for 22 yards (5.5 yards per carry) in season opening win vs. Western Carolina ... Made first career start in game two vs. Kent State, rushing 15 times for a team-leading 82 yards (5.5 yards per carry) on the ground.

2022 (SOPHOMORE): Played in all 13 games, rushing for a career-best 414 yards on 87 carries with three touchdowns while adding six catches for 75 yards and eight kick returns for 127 yards ... Ran for 18 yards and one kick return for 16 yards in season-opening win over Cincinnati (Sept. 3) ... Carried nine times for 43 yards and his first touchdown of the season in win over South Carolina (Sept. 10) ... Returned a kick 34 yards, his longest of the season, in victory vs. Missouri State (Sept. 17) ... Gained 36 yards on nine carries against Texas A&M (Sept. 24) ... Scored his second TD of the year as part of an 18-yard, five carry game vs. Alabama (Oct. 1) ... Ran for 14 yards on six carries at Mississippi State (Oct. 8) ... Produced 51 rushing yards on 11 carries and 45 yards on a pair of receptions in win at BYU (Oct. 15) ... Carried the ball 10 times for 25 yards in victory at Auburn (Oct. 29) ... Gained 56 yards on six carries and 41 yards on three kick returns vs. Liberty (Nov. 5) ... Ran for 31 yards on seven carries vs. LSU (Nov. 12) ... Had 16 yards on five carries in win over Ole Miss (Nov. 19) ... Notched his first career 100-yard game in AutoZone Liberty Bowl win over Kansas (Dec. 28), running for 101 yards and a touchdown – a 20-yard run - on 13 carries to go with four catches for 30 yards.

2021 (FRESHMAN): Appeared in 12 games ... Totaled 227 yards and one touchdown on 47 rushing attempts, averaging 4.8 yards per carry ... Hauled in seven passes for 84 yards and a touchdown, averaging 12.0 yards per catch ... Recorded at least one reception in five games ... Accumulated 458 all-purpose yards during his freshman campaign ... Made his collegiate debut against Texas (Sept. 11), rushing for a career-high 67 yards and a touchdown on seven attempts ... Logged 37 yards on seven carries and caught two passes for 18 yards against Georgia Southern (Sept. 18) Had a career-long 48-yard reception, which resulted in his first collegiate receiving touchdown, against Texas A&M (Sept. 25) ... Averaged 4.7 yards per carry on six attempts at Georgia (Oct. 2) ... Rushed three times for 16 yards against Ole Miss (Oct. 9) ... Totaled 12 yards on four rushing attempts against Auburn (Oct. 16) ... Recorded a career-high nine rushing attempts for 36 yards, including a 29-yard scamper, against UAPB (Oct. 23) ... Tied career high in receptions with two at Alabama (Nov. 20) ... Totaled 26 yards on the ground, including a 17-yard run, on four attempts against Penn State (Jan. 1) in the Outback Bowl.

HIGH SCHOOL: Rated a four-star prospect by 247Sports and ESPN and a three-star prospect by Rivals ... Rated the No. 2 player in Oklahoma by 247Sports and No. 3 player in the state by ESPN ... Listed as an athlete by recruiting services ... Slotted in ESPN's Top 300 at No. 188 ... Played running back and cornerback for head coach Kirk Fridrich at Oklahoma power Union High School ... Named 6Al-2's co-MVP ... MaxPreps Preseason Oklahoma all-state ... His senior year rushed for 1,325 yards (7.8 ypc) and 19 touchdowns, leading Union to a state semifinal appearance ... During his senior season, ran for 808 yards and averaged 12.1 yards per carry over a five-game winning streak ... Scored five first half touchdowns (3 rushing, 2 receiving) in a win over Enid High School ... As a junior, rushed for 939 yards and nine touchdowns despite battling injuries ... Also competed in track and field, recording a wind-aided 10.38 time in the 100m dash at the Class 6A state meet as a freshman ... CHOSE ARKANSAS OVER: Oklahoma, Oklahoma State, LSU, Baylor, South Carolina, Texas Tech and others.

PERSONAL: Born Oct. 23, 2002.

Regular Season Comparison: Receiving - BYU											
date	орр	w/l	gp/gs	rec	yds.	avg.	td	lg	tgts	yac	
10/15/ 22	Razorbacks @ Cougars	W	Р	2	45	22.5	0	30	0	33	
Totals		1/0	1/0	2	45	22.5	0	30	0	33	

	Regular Season Rushing/Receiving Statistics												
	RUSHING RECEIVING												
DATE	Team	GP	GS	no.	yds.	avg.	lg	td	no.	yds.	avg.	lg	td
2021	Arkansas	12	0	47	227	4.8	30	1	7	84	12.0	48	1
2022	Arkansas	13	0	87	414	4.8	35	3	6	75	12.5	30	0
2023	Arkansas	2	1	19	104	5.5	23	0	1	7	7.0	7	0
Totals		27	1	153	745	4.9	35	4	14	166	11.9	48	1

	Regular Season Return Statistics											
	KICKOFF RETURNS PUNT RETURNS											
DATE	Team	ret.	yds.	avg.	lg	td	no.	fc	yds.	avg.	lg	td
2021	Arkansas	0	147	0.0	31	0	0	0	0	0.0	0	0
2022	Arkansas	0	127	0.0	34	0	0	0	0	0.0	0	0
2023	Arkansas	0	0	0.0	0	0	0	0	0	0.0	0	0
Totals		0	274	0.0	34	0	0	0	0	0.0	0	0

SINGLE-GAME HIGHS: RUSHING/RECEIVING

Rush Attempts 11 at BYU, Oct 15, 2022 Receiving 10 at Auburn, Oct 29, 2022

9 at Texas A&M, Sep 24, 20229 vs. South Carolina, Sep 10, 20229 vs. Ark.-Pine Bluff, Oct 23, 2021

Rushing Yards 67 vs. Texas, Sep 11, 2021

56 vs. Liberty, Nov 05, 2022 51 at BYU, Oct 15, 2022

43 vs. South Carolina, Sep 10, 2022 37 vs. Ga. Southern, Sep 18, 2021

Rushing Average 9.6 vs. Texas, Sep 11, 2021

5.3 vs. Ga. Southern, Sep 18, 2021 4.8 vs. South Carolina, Sep 10, 2022

4.6 at BYU, Oct 15, 2022 4.4 vs. LSU, Nov 12, 2022

Rushing TDs 1 vs. Alabama, Oct 01, 2022

Receptions

1 vs. South Carolina, Sep 10, 2022

1 vs. Texas, Sep 11, 2021 2 at BYU, Oct 15, 2022

2 at Alabama, Nov 20, 2021 2 vs. Ga. Southern, Sep 18, 2021

1 at Georgia, Oct 02, 2021

...2 more at 1.

Receiving Yards 48 vs. Texas A&M, Sep 25, 2021

45 at BYU, Oct 15, 2022

20 vs. Ga. Southern, Sep 18, 2021 10 at Alabama, Nov 20, 2021 9 vs. Texas, Sep 11, 2021

Receiving TDs 1 vs. Texas A&M, Sep 25, 2021 All-Purpose Yards 97 vs. Liberty, Nov 05, 2022

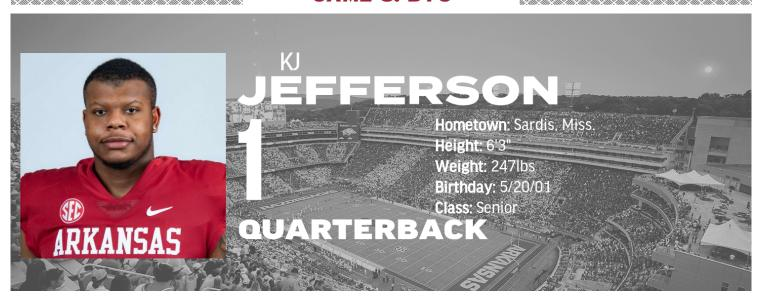
> 96 at BYU, Oct 15, 2022 76 at Ole Miss, Oct 09, 2021 76 vs. Texas, Sep 11, 2021

57 vs. Ga. Southern, Sep 18, 2021

Kickoff Return Yards 60 at Ole Miss, Oct 09, 2021

44 at LSU, Nov 13, 2021 41 vs. Liberty, Nov 05, 2022 38 vs. Kansas, Dec 28, 2022 34 vs. Missouri St., Sep 17, 2022

	2023 Game-By-Game Regular Season STATISTICS (Arkansas) RUSHING RECEIVING												
date	Opponent	p/s	no.	yds.	avg.	lg	td	no.	yds.	avg.	lg	td w/l	score
09/02	Western Caro.	Р	4	22	5.5	9	0	0	0	0.0	0	0 W	56-13
09/09	Kent St.	S	15	82	5.5	23	0	1	7	7.0	7	0 W	28-6
2023 to	otals	2-1	19	104	5.5	23	0	1	7	7.0	7	0 2-0	



2023 Manning Award Watch List

2023 Davey O'Brien Award Watch List

2023 Maxwell Award Watch List

2023 Preseason First-Team All-SEC (Athlon)

2023 Preseason Second-Team All-SEC (Media, Phil Steele)

2022 AutoZone Liberty Bowl MVP

2022 Outback Bowl MVP

Davey O'Brien Award Great 8 (Sept. 27 & Oct. 11, 2021)

2020 Fall SEC Academic Honor Roll

2023 (REDSHIRT SENIOR): Finished 18-for-23 with 246 yards and three passing touchdowns along with one rushing score in season opening win vs. Western Carolina ... He has now thrown and rushed for a touchdown in the same game 11 times in his career ... Completed his first 12 passes vs. Western Carolina, making him the first Razorback quarterback to complete their first 12 passes of a game since QB Brandon Allen went 14-for-14 to start against Texas A&M in 2015 ... Following Kent State, he has thrown for at least two touchdowns in each of his last six games under center ... He finished by completing 13-of-19 passes for 136 yards and two scores vs. the Golden Flashes ... After accounting for two touchdowns vs. Kent State, he is now responsible for 73 career touchdowns (53 passing and 20 rushing) ... He is four shy of the Arkansas career touchdown responsibility mark currently held by Matt Jones with 77 (53 passing and 24 rushing).

2022 (REDSHIRT JUNIOR): Posted another career year despite missing a pair of games due to injury as he continues his ascent up numerous all-time lists at Arkansas, starting 11 of the team's 13 games to enter the season with 26 career starts ... Passed for 2,648 yards and 24 touchdowns with five interceptions, completing 204-of-300 passes to go with 640 yards rushing and nine touchdowns on 158 carries ... Completed 68.0% of his passes, surpassing his 2021 percentage (67.3%) for second all-time at Arkansas ... Passed for at least one touchdown in each of his 11 starts, including multiple TDs in eight games with a career-high five at BYU (Oct. 16) ... Ran for a touchdown in each of the first games of the season and added a pair of two TD games on the ground against Auburn (Oct. 29) and Kansas (Dec. 28) ... Sits inside Arkansas' all-time Top 10 in completions (436 - 7th), yards (5,816 - 7th), touchdown passes (48 - 6th), 300-yard passing games (5 - 3rd), total plays (1,028 - 6th), total yards (7,245 -5th) and touchdown responsibility (67 - 4th) ... Led team to season-opening win over Cincinnati (Sept. 3) going 18-for-26 for 223 yards and three scores to go with 62 yards rushing and another score ... Went an efficient 18-for-21 for 162 yards and a score through the air in victory vs. South Carolina (Sept. 10) with an additional score on the ground with 67 yards rushing ... Passed for a career-high 385 yards on 19-of-31 passing in win over Missouri State (Sept. 17) with a touchdown pass and one rushing TD with 40 yards on nine carries ... Topped 100 yards rushing for the first time with 105 on 18 carries vs. Texas A&M (Sept. 24), passing for two touchdowns and 171 yards on 12-of-19 ... Tossed one TD on 13-of-24 for 155 yards vs. Alabama (Oct. 1) ... Set career-bests with five touchdown passes, 29 completions and 40 attempts with his fifth career 300-yard game going for 367 vards ... Five TD passes equaled third-most in a single game in school history and most since Brandon Allen's school record seven in 2015 ... Ran for a pair of scores and passed for a third in victory at Auburn going 16-for-24 with 234 yards passing and 45 yards rushing on 10 carries ... Played hurt vs. Liberty (Nov. 5) going 23-for-37 for 234 yards with one touchdown and a career-

high two interceptions ... Threw three touchdown passes in win over Ole Miss (Nov. 19) and ran for 47 yards, passed for 168 yards on 17-of-22 ... Recorded his third straight game with 2+ touchdown passes with two at Missouri (Nov. 25), going 20-for-27 for 212 yards with 38 yards rushing and a touchdown ... Named AutoZone Liberty Bowl MVP after accounting for four total touchdowns (two rushing, two passing) and 417 total yards, including a career-high 130 yards rushing ... Passed for 287 yards on 19-of-29 on his way to earning his second straight bowl game MVP and leading Arkansas to their second consecutive bowl victory.

2021 (REDSHIRT SOPHOMORE): Started all 13 games at quarterback, completing 198-of-294 (67.3%) passes for 2,676 yards and 21 touchdowns ... Rushed for a team-leading 664 yards on 146 carries (4.5 ypc) with six scores on the ground ... His 2,676 passing yards rank ninth most in a single season in program history ... Wrote his name in the Arkansas record book in numerous places: season completions (198 - 8th), game completion percentage minimum 20 passes (.826 - 3rd), season completion percentage (.673 – 2nd), season passing yards (2,676 – 7th), game touchdown passes (4 – T8th), season TD passes (21 – 7th) ... Finished the year third in the SEC in average yards per completion (13.5) and in yards per pass attempt (9.1), ranking fourth in the league and 10th among all FBS quarterbacks in passing efficiency (164.7) ... Also ranked fourth in the league in completion percentage (67.3%), the second-best mark in a single season in Arkansas history ... Owns the highest single-season completion percentage in school history when attempting at least 250 passes ... Finished sixth in the SEC in total offense, generating 256.9 total yards of offense per game ... Finished the season as one of five FBS quarterbacks to total 20 or more touchdown passes with four or fewer interceptions ... One of eight FBS quarterbacks with 2,500+ passing yards, 20+ passing touchdowns. 500+ rushing yards and 5+ rushing scores on the season ... Totaled three games with 300+ passing yards and at least three touchdown passes, becoming the first Arkansas signal-caller to do so since Brandon Allen in 2015 ... His three 300+ yard passing games were the most for an Arkansas QB since Austin Allen produced four in 2016 ... First Razorback quarterback to have multiple games with at least two rushing touchdowns in the same season since 1997 ... Threw only four interceptions on the year and completed 171 consecutive passes without an interception, the second-longest streak in program history ... Totaled 89 yards on the ground with two rushing touchdowns in the season opener against Rice (Sept. 4), also threw for 128 yards and a touchdown on 12-of-21 (57.1%) passing ... First Arkansas player to run for at least two touchdowns and throw for a touchdown in a game since Rawleigh Williams did so against Mississippi State in 2014 ... Broke out for a career-high 366 passing yards and three touchdowns on 13 completions against Georgia Southern (Sept. 18), becoming only the fifth FBS quarterback since 2000 to throw for over 365 yards on 13 or fewer completions ... Hooked up with WR Treylon Burks for a 91-yard touchdown against Georgia Southern, the second longest touchdown pass in school history ... Completed 25-of-35 (71.4%) passes for 336 yards and three touchdowns while rushing for 85 yards and three scores in an epic performance at Ole Miss (Oct. 9) accounting for six touchdowns (3 passing, 3 rushing), the second most in program history ... Became one of only six SEC signal-callers since 2000 to have thrown for 3+ touchdowns and rushed for 3+ scores in a game, joining Texas A&M QB Johnny Manziel, Mississippi State QB Dak Prescott, Ole Miss QB Chad Kelly, LSU QB Joe Burrow and Ole Miss QB Matt Corral ... Threw for a career-best four touchdowns against UAPB (Oct. 23), completing a career-high 82.6% of his passes (19-of-23), the third-highest single-game completion percentage in school history (minimum of 20 attempts), for 191 yards and a touchdown against Mississippi State (Nov. 6) ... Connected on 14-of-19 (73.7%) passes for 98 yards against Penn State (Jan. 1) in the Outback Bowl with a careerbest 110 yards rushing and a touchdown on 20 carries, becoming the first Arkansa's quarterback to rush for over 100 yards in a game since Matt Jones totaled 126 yards on the ground against Ole Miss in 2004 ... Earned Outback Bowl MVP honors for his performance, leading Arkansas to its first bowl game win since the 2016 Liberty Bowl and its first New Year's Day bowl game win since the 2000 Cotton Bowl ... Helped power the Razorbacks to a nine-win season, their most wins in a year since 2011 (10 wins).

2020 (REDSHIRT FRESHMAN): Played in five games, making one start ... Completed 20-of-41 (48.8%) passes for 295 yards and three touchdowns ... Rushed 28 times for 67 yards (2.4 ypc) and scored two touchdowns ... Saw first action of the season in the second half of the season opener against Georgia (Sept. 26), playing nine snaps and completing 1-of-2 passes for three yards and rushing for 16 yards ... Played two snaps at Mississippi State (Oct. 3) rushing twice ... Scored first rushing touchdown of the season on a 12-yard run in the fourth quarter at Florida (Nov. 14), seeing action in nine snaps ... Made his first start of the year and set multiple career marks, completing 18-of-33 passes for 274 yards with three touchdowns and also ran 13 times for 32 yards and a touchdown at Missouri (Dec. 5) ... Completed his first career touchdown pass in the first quarter, a 2-yard completion to tight end Blake Kern ... Hooked up with wide receiver Treylon Burks for a 68-yard touchdown pass, the longest throw of his career ... Registered the most passing yards by a Razorback freshman quarterback since 2008 ... Became the first Arkansas quarterback since 2010 to throw for at least 270 yards and three touchdowns while also rushing for a score ... First Razorback quarterback to throw for two or more touchdowns and rush for a score in SEC play since 2017 ... Engineered an offense that posted 566 total yards, Arkansas' highest total since 2016 ... Played a career-high 87 snaps ... Played 21 snaps

ARKANSASRAZORBACKS.COM

coming off the bench in the season finale against Alabama (Dec. 12), completing 1-of-6 passes for 18 yards and rushing six times for 11 yards ... According to Pro Football Focus, played 128 snaps and received a 57.1 passing grade.

2019 (FRESHMAN): Played in three games, starting one, as a true freshman for the Razorbacks in 2019 ... Appeared in games against Mississippi State (Nov. 2) and Western Kentucky (Nov. 9), before making his first collegiate start at LSU on Nov. 23 ... Made his debut against the Bulldogs and immediately made his presence known, rushing for 21 yards on his first snap ... After a 32-yard pass to Treylon Burks, Jefferson completed his first collegiate drive (four plays, 75 yards) with a five-yard touchdown run ... Saw 40 snaps against WKU, throwing for 60 yards on 6-of-15 passing, while rushing for 32 yards on 16 carries, scoring on a two-yard run ... Started against the top-ranked Tigers, going 7-of-14 for 105 yards passing in Baton Rouge ... First 100-yard passing game by an Arkansas QB since Oct. 19 against Auburn.

HIGH SCHOOL: Four-star prospect by Rivals, 247Sports and ESPN ... Rated as the fourth-ranked dual-threat quarterback in the country by 247Sports ... Slotted as the 12th overall player in the state of Mississippi by Rivals ... Placed in the Rivals Top 250 at No. 248 ... Four-year varsity letterwinner in football and basketball at North Panola High School in Sardis, Mississippi ... Helped the Cougars to the Mississippi state 3A semifinals, finishing the 2018 campaign with a 12-2 overall record ... Racked up 3,180 yards through the air on 166 of 275 passing in 14 games for a .604 completion percentage ... Averaged 227.1 yards per game, 19.2 per reception, with 37 passing touchdowns ... Second on the team in rushing by 40 yards, carrying the ball 115 times for 916 yards and seven touchdowns ... Played in the 2018 Alabama vs. Mississippi All-Star Game on Dec. 17 and set to play for USA Football in the 2019 International Bowl ... Back-to-back years throwing for 3,000+ yards, also doing so in 2017 ... Totaled 3,028 yards on 150 of 236 passing as the starting QB for the Cougars as a junior ... Tossed 36 touchdowns and three interceptions for a .636 completion percentage, averaging 216.3 yards per game ... Had a career year on the ground, rushing for 1,325 yards on 139 carries, scoring eight times with six games over 100 yards rushing ... Dropped the state semifinal game, completing 2017 with a 13-1 mark ... Completed his high school career with 40 wins, 9,582 passing yards, 2,922 rushing yards and 143 total touchdowns, including 119 passing ... CHOSE ARKANSAS OVER: Georgia, Kentucky, Mississippi State, Missouri, Ole Miss, Texas A&M, Vanderbilt, Baylor and others.

PERSONAL: Kenneth Dewayne Jefferson Jr. ... Has two dogs: Apollo and GiGi ... Enjoys shopping, shoes and cars ... Born May 20, 2001 ... Son of Katorie and James Moore ... Has one sibling, Jakaelyn.

				Reg	ular Sea	son Comp	arison: Pa	ssing - B	YU				
date	opp	w/l	gp/gs	С	att	yds.	avg.	td	lg	int	sk	skyd	rtg
10/15/ 22	Razorbacks @ Cougars	W	S	29	40	367	9.2	5	39	0	0	0	140.3
Totals		1/0	1/1	29	40	367	9.2	5	39	0	0	0	

					Regular	Season P	assing St	atistics						
DATE	Team	gp	gs	att.	cmp.	pct.	yds	avg.	td	int.	lg	sk	lst	rate
2019	Arkansas	0	0	31	14	45.2	197	6.4	0	1	38	5	45	52.8
2020	Arkansas	0	0	41	20	48.8	295	7.2	3	0	68	4	31	97.1
2021	Arkansas	13	13	294	198	67.3	2,676	9.1	21	4	91	27	161	114.3
2022	Arkansas	11	11	300	204	68.0	2,648	8.8	24	5	73	23	159	115.3
2023	Arkansas	2	2	42	31	73.8	382	9.1	5	0	65	3	28	141.1
Totals		26	26	708	467	66.0	6,198	8.8	53	10	91	62	424	112.6

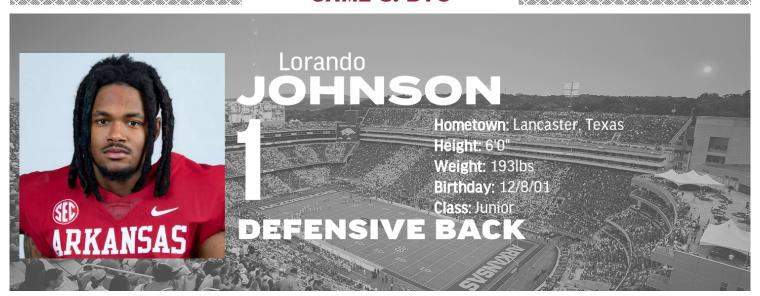
				Regular Seaso	n Rushing Statistics			
DATE	Team	gp	gs	no.	yds.	avg.	lg	td
2019	Arkansas	0	0	30	58	1.9	21	2
2020	Arkansas	0	0	28	67	2.4	19	2
2021	Arkansas	13	13	146	664	4.5	49	6
2022	Arkansas	11	11	158	640	4.1	32	9
2023	Arkansas	2	2	18	59	3.3	18	1
Totals		26	26	380	1,488	3.9	49	20

					Regula	ır Seas	on Pas	sing/F	Rush	ing S	tatis	tics							
								PASS	ING							RUS	HING		
DATE	Team	gp	gs	att.	cmp.	pct.	yds	avg.	td	int.	lg	sk	lst	rate	NO.	YDS.	AVG.	LG	TD
2019	Arkansas	0	0	31	14	45.2	197	6.4	0	1	38	5	45	52.8	30	58	1.9	21	2
2020	Arkansas	0	0	41	20	48.8	295	7.2	3	0	68	4	31	97.1	28	67	2.4	19	2
2021	Arkansas	13	13	294	198	67.3	2,676	9.1	21	4	91	27	161	114.3	146	664	4.5	49	6
2022	Arkansas	11	11	300	204	68.0	2,648	8.8	24	5	73	23	159	115.3	158	640	4.1	32	9
2023	Arkansas	2	2	42	31	73.8	382	9.1	5	0	65	3	28	141.1	18	59	3.3	18	1
Totals		26	26	708	467	66.0	6,198	8.8	53	10	91	62	424	112.6	380	1,488	3.9	49	20

	SINGLE-GAME HIG	GHS: QUARTERBACK	
Pass Completions	29 at BYU, Oct 15, 2022	Rush Attempts	20 vs. Penn St., Jan 01, 2022
	25 at Ole Miss, Oct 09, 2021		20 at Ole Miss, Oct 09, 2021
	23 vs. Liberty, Nov 05, 2022		19 vs. South Carolina, Sep 10, 2022
	22 at Alabama, Nov 20, 2021		18 at Texas A&M, Sep 24, 2022
	21 vs. Auburn, Oct 16, 2021		18 vs. Cincinnati, Sep 03, 2022
Yards Passing	385 vs. Missouri St., Sep 17, 2022		1 more at 18.
	367 at BYU, Oct 15, 2022	Rushing Yards	110 vs. Penn St., Jan 01, 2022
	366 vs. Ga. Southern, Sep 18, 2021		105 at Texas A&M, Sep 24, 2022
	326 at Alabama, Nov 20, 2021		89 vs. Rice, Sep 04, 2021
	326 at Ole Miss, Oct 09, 2021		85 at Ole Miss, Oct 09, 2021
TD Passes	5 at BYU, Oct 15, 2022		73 vs. Texas, Sep 11, 2021
	4 vs. ArkPine Bluff, Oct 23, 2021	Rushing Average	9.9 vs. Rice, Sep 04, 2021
	3 vs. Western Caro., Sep 02, 2023		7.3 vs. Texas, Sep 11, 2021
	3 vs. Ole Miss, Nov 19, 2022		6.3 vs. Texas A&M, Sep 25, 2021
	3 vs. Cincinnati, Sep 03, 2022		5.9 vs. Ole Miss, Nov 19, 2022
	3 more at 3.		5.8 at Texas A&M, Sep 24, 2022
Completion Percenta	ge 85.7 vs. South Carolina, Sep 10, 2022	Rushing TDs	3 at Ole Miss, Oct 09, 2021
	82.6 vs. Mississippi St., Nov 06, 2021		2 at Auburn, Oct 29, 2022
	78.9 vs. Missouri, Nov 26, 2021		2 vs. Rice, Sep 04, 2021
	78.3 vs. Western Caro., Sep 02, 2023		1 vs. Western Caro., Sep 02, 2023
	77.3 vs. Ole Miss, Nov 19, 2022		1 at Texas A&M, Sep 24, 2022
			4 more at 1.

		300-Yard Pa	ssing Games (5): Reg	ular Season		
date	team	no.	yds. `´	avg.	lg	td
09/18/21	GA. SOUTHERN	13	366	28.2	91	3
10/09/21	at Ole Miss	25	326	13.0	46	3
11/20/21	at Alabama	22	326	14.8	66	3
09/17/22	MISSOURI ST.	19	385	20.3	73	2
10/15/22	at BYU	29	367	12.7	39	5

				2023 (Game-	By-Gar		jular S ASSIN		on ST	ATIS	STICS (Ar	kansas)		RUSH	ING			
date	Opponent	p/s	att	cmp	yds	pct	y/a	y/c	td	int	lg	SK/YD	rate	att	yds	lg	td	w/l	score
09/02	Western Caro.	S	23	18	246	78.3	10.7	13.7	3	0	65	1/13	150.8	5	11	17	1	W	56-13
09/09	Kent St.	S	19	13	136	68.4	7.2	10.5	2	0	36	2/15	39.6	13	48	18	0	W	28-6
2023 to	otals	2-2	42	31	382	73.8	9.1	12.3	5	0	65	3/28	141.1	18	59	18	1	2-0	



2023 (REDSHIRT JUNIOR): Made first start as a Razorback and finished with two solo stops, including a tackle for a loss of seven yards, in season opening win vs. Western Carolina ... Recorded a tackle and PBU vs. Western Carolina.

At Baylor

2022 (REDSHIRT SOPHOMORE): Played and started in 12 games, only missing the Armed Forces Bowl vs. Air Force ... Totaled 16 tackles, including 1.5 tackles for a loss with one forced fumble and five pass breakups ... Had two tackles at No. 21 BYU (9/10) ... Forced a fumble at lowa State (9/24) ... Had two tackles, including half a tackle for loss, and two pass breakups vs. No. 7 Oklahoma State (10/1) ... Had a pass breakup and a tackle at West Virginia (10/13) ... Broke up a pass vs. Kansas (10/22) ... Had three tackles in a win at Oklahoma (11/5) ... Had four tackles and a pass breakup at No. 23 Texas (11/25) ... Transferred to Arkansas following the season and went through spring practice with the Razorbacks.

2021 (REDSHIRT FRESHMAN): Played in eight games with one start in the Sugar Bowl against Ole Miss ... Missed six games due to injury after appearing in the first two games and returned for the TCU game (11/6) making four tackles with 0.5 sacks ... Recorded his first career tackle at TCU (11/6) ... Collected a solo tackle at Kansas State (11/20) ... Was credited with the half sack of his career against Texas Tech ... Notched a solo tackle against Ole Miss in the Sugar Bowl (1/1).

2020 (FRESHMAN): Redshirted during his first season at Baylor.

HIGH SCHOOL: Prepped at Lancaster High School for coach Chris Gilbert ... Led team to a 11-3 record in 2019 ... Top-ranked cornerback in the DFW area ... 2019 SportsDayHS First Team All-Area selection in 2019 after finishing his senior season with two interceptions and seven pass breakups ... Four-star prospect according to ESPN ... No. 252 nationally ... No. 41 in Texas ... No. 21 corner in the country ... 247 Sports rates as a four-star prospect ... No. 55 in Texas ... No. 28 corner nationally ... Rivals calls him a three-star recruit ... No. 52 in Texas ... Received a three-star ranking from Dave Campbell's Texas Football ... No. 58 in Texas ... Selected to DCTF 2019 Whataburger Super Team ... Dallas Morning-News ranked as No. 10 player overall in Metroplex ... Top ranked defensive back in Dallas-Forth Worth area ... Was named to the 2019 Preseason Texas All-State football team ... Named to the 2017 MaxPreps Sophomore All-America Second Team Defense ... Also competed in track & field ... Picked Baylor over 24 different schools, including Alabama, LSU, Texas A&M, TCU and Texas Tech.

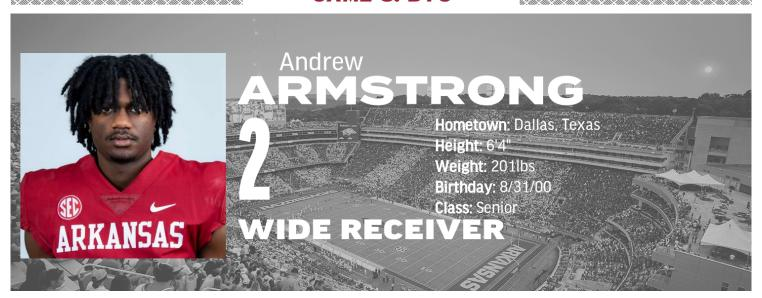
PERSONAL: Son of Stacy Johnson ... Has one sister, Raina Delee ... Nickname is Snaxx.

				~	son Com	parison: [efensive)	- BYU						
				tackles								r	nisc	
date opp	w/l	gp/gs	tot	solo	asst	sack	yds.	int	tfl	pd	qbh	td	ff	fr
9/10/2 Bears @ 2 Cougars	L	S	2	2	0	0.0	0.0	0	0	0	0	0	0	0
Totals	0/1	1/1	2	2	0	0.0	0.0	0	0	0	0	0	0	0

						R	egu	ılar S	easc	n De	fensi	∕e St	atisti	cs													
							TA	CKL	ES			IN	ΓERC	EPT	ION	S	(). F	UM	B		S	Т			MIS	SC
DATE	Team	GP	GS	TK	s	а	tfl	yds	sk	yds	qbh	no	yds	lg	td	pd	ff	fr	td	yds	TK	s	а	ff	fr	s	а
2021	Baylor	7	0	4	3	1	0	0	0.5	3.0	0	0	0	0	0	0	0	0	0	0	0	0	0	0	0	0	0
2022	Baylor	12	12	16	12	4	1	1	0.0	0.0	0	0	0	0	0	5	1	0	0	0	0	0	0	0	0	0	0
2023	Arkansas	2	2	3	2	1	1	1	0.0	0.0	0	0	0	0	0	1	0	0	0	0	0	0	0	0	0	0	0
Totals		21	14	23	17	6	2	3	0.5	3.0	0	0	0	0	0	6	1	0	0	0	0	0	0	0	0	0	0

	SINGLE-G	AME HIGHS: DEFENSIVE	
Total Tackles	3 at Oklahoma, Nov 05, 2022	Passes Defensed	2 vs. Oklahoma St., Oct 01, 2022
	2 vs. Western Caro., Sep 02, 2023		1 vs. Kansas, Oct 22, 2022
	2 vs. Oklahoma St., Oct 01, 2022		1 at West Virginia, Oct 13, 2022
	2 at Iowa St., Sep 24, 2022	Forced Fumbles	1 at Iowa St., Sep 24, 2022
	1 more at 2.	Tackles For Loss	1 vs. Western Caro., Sep 02, 2023
Solo Tackles	2 vs. Western Caro., Sep 02, 2023		1 at Iowa St., Sep 24, 2022
	2 at Oklahoma, Nov 05, 2022		
	2 at Iowa St., Sep 24, 2022		
	1 more at 2.		
Sacks	0.5 vs. Texas Tech, Nov 26, 2021		

				20	23	Game	Ву-	Game	e Regi	ılar S	Seasc	n S	ATa	TIST	ICS	S (A	۱rka	insa	s)							
						TACK	LES			INT	ERCI	ΕPΤ	101	IS	0	. Fl	UM	В		ST	٠.		MIS	SC		
date	Opponent	p/s	TK	s	a :	sk yds	tfl	yds	QBH	NO	yds	lg	td	pd	ff	fr	td :	yds	TK	s a	ff	fr	s	а	w/l	score
09/02	Western Caro.	S	2	2	0 0	.0 0.0	1	1	0	0	0	0	0	0	0	0	0	0	0	0 0	0	0	0	0	W	56-13
09/09	Kent St.	S	1	0	1 0	.0 0.0	0	0	0	0	0	0	0	1	0	0	0	0	0	0 0	0	0	0	0	W	28-6
2023 to	otals	2-2	3	2	1 0	.0 0.0	1	1	0	0	0	0	0	1	0	0	0	0	0	0 0	0	0	0	0	2-0	



2023 (REDSHIRT SENIOR): Caught a team-high five passes for 78 yards and a touchdown in Arkansas' season opening win vs. Western Carolina ... Has at least one reception in his last 18 games ... Hauled in a team-high four receptions for 21 yards and two touchdowns against Kent State ... Has caught multiple touchdown receptions in a game six times in his career.

At Texas A&M-Commerce

2022 (REDSHIRT JUNIOR): Played in 11 games and caught a team-leading 62 passes for a team-high 1,020 yards (16.5 ypc) and a team-best 13 touchdowns ...Averaged 92.7 receiving yards per game ... Finished the season as TAMUC's first 1,000-yard receiver since 2014 ... Eclipsed the 100-yard receiving mark in six of the Lions' 11 games ... Caught a touchdown in seven of 11 games, recording multiple touchdown receptions in four games ... Recorded at least three receptions in all 11 games ... Had three catches for 134 yards and a career-best three touchdowns against Lincoln (Calif.) (Sept. 1) ... Logged six receptions for 95 yards and a score at Tennessee Tech (Sept. 10) ... Posted seven catches for 104 yards at Sam Houston (Sept. 17) ... Matched his career best with three touchdowns on four receptions for 119 yards against North American (Sept. 24) ... Hauled in eight passes for a career-high 153 yards and a pair of touchdowns at No. 20/19 Southeastern Louisiana (Oct. 8) ... Turned in his third straight game with multiple receiving touchdowns at McNeese (Oct. 15), catching a career-best nine balls for 113 yards and two scores ... Had 102 receiving yards and a touchdown on six catches against Houston Christian (Oct. 22) ... Six catches for 42 yards against No. 9/8 UIW (Oct. 29) ... Posted four receptions for 83 yards and a touchdown against Northwestern State (Nov. 5) ... Tallied five catches for 38 yards at Nicholls (Nov. 12) ... Caught four passes for 37 yards in the season finale against Tennessee State (Nov. 19) ... Transferred to Arkansas following the season and participated in spring practice.

2021 (REDSHIRT SOPHOMORE): Played in 10 games ... Recorded 15 receptions for 297 yards (19.8 ypc) and three touchdowns ... First career reception came at No. 12 CSU Pueblo (Sept. 2) ... Caught one pass for a 74-yard touchdown against Western New Mexico (Oct. 16) ... Grabbed a season-high four catches for 36 yards at West Texas A&M (Oct. 23) ... Logged his first career multi-score game against UT-Permian Basin (Oct. 30), matching his season high with four catches for a season-best 81 yards and a pair of touchdowns.

2020 (REDSHIRT FRESHMAN): No season due to the COVID-19 pandemic.

2019 (FRESHMAN): Redshirt season ... Did not appear in any games.

HIGH SCHOOL: Two-year letter winner in football at Bishop Dunne High School ... Recorded 30 catches for 450 yards and seven touchdowns in his career... Was named Honorable Mention All-District ... National Honor Society member.

PERSONAL: Son of Kaprisha and Arthur Armstrong ... Has four siblings, Adonis Armstrong, Mark'll Walker, Arthur Armstrong Jr. and Ariel Peterson ... Birthdate: Oct. 31, 2000.

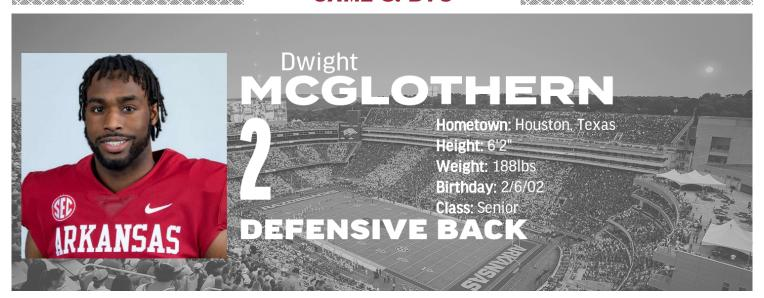
				Regul	ar Season R	tushing/Re	ceiving	Statistic	S						
					RECE	IVING				RUS	HING				
DATE	, 3 3														
2021	Tex. A&M- Commerce	9	3	15	297	19.8	74	3	0	0	0.0	0	0		
2022	Tex. A&M- Commerce	9	9	62	1,020	16.5	96	13	0	0	0.0	0	0		
2023	Arkansas	2	2	9	99	11.0	29	3	0	0	0.0	0	0		
Totals		20	14	86	1,416	16.5	96	19	0	0	0.0	0	0		

				Regular	Season F	Return Sta	atistics						
	KICKOFF RETURNS PUNT RETURNS												
DATE	Team	ret.	yds.	avg.	lg	td	no.	fc	yds.	avg.	lg	td	
2021	Tex. A&M- Commerce	0	0	0.0	0	0	0	0	0	0.0	0	0	
2022	Tex. A&M- Commerce	0	18	0.0	18	0	0	0	0	0.0	0	0	
2023	Arkansas	0	0	0.0	0	0	0	0	0	0.0	0	0	
Totals		0	18	0.0	18	0	0	0	0	0.0	0	0	

	SINGLE-GAME F	HIGHS: RECEIVING	
Receptions	9 at McNeese, Oct 15, 2022	Receiving TDs	3 vs. North American, Sep 24, 2022
	8 at Southeastern La., Oct 08, 2022		3 vs. Lincoln (CA), Sep 01, 2022
	7 at Sam Houston, Sep 17, 2022		2 at McNeese, Oct 15, 2022
	6 vs. UIW, Oct 29, 2022		2 at Southeastern La., Oct 08, 2022
	6 vs. Houston Christian, Oct 22, 2022		1 more at 2.
	1 more at 6.	All-Purpose Yards	153 at Southeastern La., Oct 08, 2022
Receiving Yards	153 at Southeastern La., Oct 08, 2022		134 vs. Lincoln (CA), Sep 01, 2022
	134 vs. Lincoln (CA), Sep 01, 2022		119 vs. North American, Sep 24, 2022
	119 vs. North American, Sep 24, 2022		113 at McNeese, Oct 15, 2022
	113 at McNeese, Oct 15, 2022		113 at Tennessee Tech, Sep 10, 2022
	104 at Sam Houston, Sep 17, 2022		
Receiving Average	e 44.7 vs. Lincoln (CA), Sep 01, 2022		
	29.8 vs. North American, Sep 24, 2022		
	20.8 vs. Northwestern St., Nov 05, 2022		
	20.3 vs. Tex. Permian Basin, Oct 30, 2021		
	19.1 at Southeastern La., Oct 08, 2022		

		100-Yard Reco	eiving Games (6): Reg	jular Season		
date	team	no.	yds.	avg.	lg	td
09/01/22	LINCOLN (CA)	3	134	44.7	96	3
09/17/22	at Sam Houston	7	104	14.9	31	0
09/24/22	NORTH AMERICAN	4	119	29.8	49	3
10/08/22	at Southeast ern La.	8	153	19.1	77	2
10/15/22	at McNeese	9	113	12.6	48	2
10/22/22	HOUSTON CHRISTIAN	6	102	17.0	45	1

			2023		-Game Re EIVING	gular Sea	ason ST	ATISTIC		as) HING			
date	Opponent	p/s	no.	yds.	avg.	lg	td	no.	yds.	avg.	lg	td w/l	score
09/02	Western Caro.	S	5	78	15.6	29	1	0	0	0.0	0	0 W	56-13
09/09	Kent St.	S	4	21	5.3	9	2	0	0	0.0	0	0 W	28-6
2023 to	otals	2-2	9	99	11.0	29	3	0	0	0.0	0	0 2-0	



2023 Bronko Nagurski Watch List

2023 Preseason First-Team All-SEC (Athlon)

2023 Preseason Second-Team All-SEC (Media, Phil Steele)

2022 Second-Team All-SEC (Coaches)

2022 Third-Team All-SEC (PFF)

2023 (SENIOR): Recorded a tackle for a loss of four yards and an interception in season opening win against Western Carolina ... Dating back to 2022 Liberty Bowl, he has recorded an interception in back-to-back games ... Part of a Razorback defense that picked off four passes vs. the Catamounts.

2022 (JUNIOR): Made an immediate impact in his first season at Arkansas, earning Second-Team All-SEC honors from the league's coaches and third-team recognition from Pro Football Focus after leading the team and ranking second in the league with four interceptions ... Posted a career year with highs in tackles (52), interceptions (4), forced fumbles (2), fumbles recovered (1) and passes defended (10) ... Started all 13 games in the Arkansas secondary at cornerback ... Started his Razorback career with a bang, picking off a pass to go with four tackles in the season-opening win over Cincinnati (Sept. 3) ... Made it two in a row with an interception vs. South Carolina (Sept. 10), recording four tackles in the win ... Logged one stop vs. Missouri State (Sept. 17) and two vs. Texas A&M (Sept. 24) ... Intercepted his third pass in the team's first five games, picking off Alabama QB Bryce Young in the red zone vs. Crimson Tide (Oct. 1) ... Recorded three tackles and broke one pass at Mississippi State (Oct. 8) ... Forced a fumble and made five stops in win at BYU (Oct. 15) ... Broke up a pass and made seven tackles at Auburn (Oct. 29) ... Posted three tackles vs. Liberty (Nov. 5) and a pair of stops vs. his former team LSU (Nov. 12) ... Made eight stops in win over Ole Miss (Nov. 19) to go with a forced fumble and fumble recovery ... Broke up a pair of passes and recorded two tackles at Missouri (Nov. 25) ... Set a career-high with 10 tackles in AutoZone Liberty Bowl victory over Kansas (Dec. 28), picking off his fourth pass of the season in the win.

At LSU

2021 (SOPHOMORE): Played in 10 games with six starts, registering 32 tackles, six pass breakups, one forced fumble, one interception and a touchdown ... Made first collegiate start and finished with two solo tackles, including one tackle for loss against Central Michigan (Sept. 18) ... Accumulated five tackles against Mississippi State (Sept. 25) ... Finished with five unassisted stops, including one for loss, against Auburn (Oct. 2) ... Contributed one tackle and broke up a pass against Kentucky (Oct. 9) ... Picked off one pass and returned it 37 yards for a touchdown while also registering four solo tackles and three pass breakups against Florida (Oct. 16) ... Charted two tackles against Ole Miss (Oct. 23) ... Led the Tigers with a career-high eight tackles, including two for loss against Alabama (Nov. 6) ... Logged three tackles and broke up a pass against Arkansas (Nov. 13) ... Carded two tackles against Texas A&M (Nov. 27).

2020 (FRESHMAN): Played in seven games with no starts ... Came on strong at the end of the year, seeing significant action in wins over Florida and Ole Miss ... Had career-best four tackles and a pass breakup in win over Florida ... Followed that with a pair of tackles and a pass breakup in win over Ole Miss ... Had three tackles in win over Arkansas.

HIGH SCHOOL: One of the nation's top prep prospects for the Class of 2020 ... Ranked No. 19 in the 247Sports Composite Rankings and listed as a Top 300 overall prospect ... As a senior at Klein Oak, was a two-way standout ... Recorded four

interceptions on the defensive side of the ball and caught 66 passes for 1,307 yards and 18 touchdowns on offense ... Totaled 15 interceptions during his prep career ... On offense, capped his career with 2,593 receiving yards and 34 touchdowns ... Competed in the 2020 All-American Bowl in San Antonio, where he recorded two interceptions.

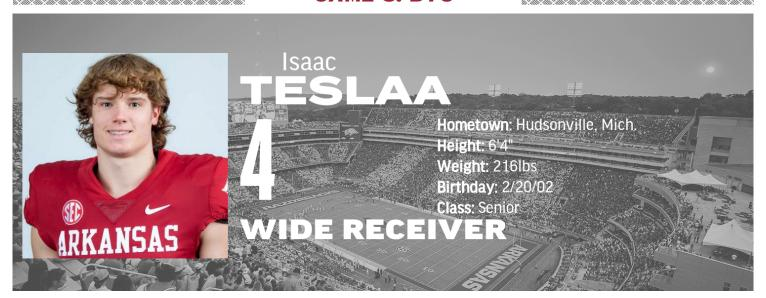
PERSONAL: Born Feb. 6, 2002.

					~	son Com	parison: [)efensive	- BYU						
				į	tackles								ı	nisc	
date	opp	w/l	gp/gs	tot	solo	asst	sack	yds.	int	tfl	pd	qbh	td	ff	fr
10/15/ 22	Razorbacks @ Cougars	W	S	5	5	0	0.0	0.0	0	0	0	0	0	0	0
Totals		1/0	1/1	5	5	0	0.0	0.0	0	0	0	0	0	0	0

	Regular Season Defensive Statistics																										
							TA	CKLE	S			IN	TERC	EPT	ION	S	(). F	UM	В		S	T			MIS	SC
DATE	Team	GP	GS	TK	S	а	tfl	yds	sk	yds	qbh	no	yds	lg	td	pd	ff	fr	td	yds	TK	s	а	ff	fr	S	а
2020	LSU	0	0	9	8	1	0	0	0.0	0.0	0	0	0	0	0	2	0	0	0	0	0	0	0	0	0	0	0
2021	LSU	9	6	32	26	6	2	2	0.0	0.0	0	1	37	37	1	5	1	0	0	0	0	0	0	0	0	0	0
2022	Arkansas	13	13	52	43	9	1	1	0.0	0.0	0	4	48	51	0	10	2	1	0	0	0	0	0	0	0	0	0
2023	Arkansas	2	2	1	1	0	1	1	0.0	0.0	0	1	16	16	0	0	0	0	0	0	0	0	0	0	0	0	0
Totals		24	21	94	78	16	4	4	0.0	0.0	0	6	101	51	1	17	3	1	0	0	0	0	0	0	0	0	0

	SINGLE-GA	ME HIGHS: DEFENSIVE	
Total Tackles	8 vs. Ole Miss, Nov 19, 2022	Fumble Recoveries	1 vs. Ole Miss, Nov 19, 2022
	8 at Alabama, Nov 06, 2021	Tackles For Loss	1 vs. Auburn, Oct 02, 2021
	7 at Auburn, Oct 29, 2022		1 vs. Central Mich., Sep 18, 2021
	5 at BYU, Oct 15, 2022	Interceptions	1 vs. Alabama, Oct 01, 2022
	5 vs. Auburn, Oct 02, 2021		1 vs. South Carolina, Sep 10, 2022
	1 more at 5.		1 vs. Cincinnati, Sep 03, 2022
Solo Tackles	7 at Auburn, Oct 29, 2022		1 more at 1.
	7 at Alabama, Nov 06, 2021	Interception Return Ya	rds 51 vs. Cincinnati, Sep 03, 2022
	6 vs. Ole Miss, Nov 19, 2022		37 vs. Florida, Oct 16, 2021
	5 at BYU, Oct 15, 2022		
	5 vs. Auburn, Oct 02, 2021		
Passes Defensed	2 vs. Florida, Oct 16, 2021		
	1 vs. Ole Miss, Nov 19, 2022		
	1 vs. Liberty, Nov 05, 2022		
	1 at Auburn, Oct 29, 2022		
	7 more at 1.		
Forced Fumbles	1 vs. Ole Miss, Nov 19, 2022		
	1 at BYU, Oct 15, 2022		
	1 at Alabama, Nov 06, 2021		

				2	02		ime-l CKL	-		e Regu		Seaso F ERC								s)	S	Г			MIS	C		
date	Opponent	p/s	TK	s	a	sk	yds	tfl	yds	QBH	NO	yds	lg	td	pd	ff	fr	td	yds	ΤK	S	a i	ff f	fr	s	a	w/l	score
09/02	Western Caro.	S	1	1	0	0.0	0.0	1	1	0	1	16	16	0	0	0	0	0	0	0	0 (0	0	0	0	0	W	56-13
09/09	Kent St.	S	0	0	0	0.0	0.0	0	0	0	0	0	0	0	0	0	0	0	0	0	0 (0	0	0	0	0	W	28-6
2023 to	otals	2-2	1	1	0	0.0	0.0	1	1	0	1	16	16	0	0	0	0	0	0	0	0 (0	0	0	0	0	2-0	



2023 (SENIOR): Hauled in three receptions for 66 yards and a touchdown in season opener vs. Western Carolina ... Totaled three receptions for a team-leading 51 yards against Kent State.

At Hillsdale College

2022 (JUNIOR): Named the Great Midwest American Conference Offensive Player of the Year and team MVP after hauling in 68 passes for 1,325 yards and 13 touchdowns ... Earned All-American Honorable Mention recognition from Don Hansen Football Committee ... Caught at least one pass in all 11 games for Hillsdale while recording seven 100-yard receiving games and averaging 120.5 yards per game ... Opened the season with seven catches for 157 yards and a pair of scores in win at Lake Erie (9/3) ... Followed up with a career game in win over Walsh (9/10), posting career-bests in receptions (8), yards (189) and touchdowns (3) ... Caught five passes for 49 yards and a score in a loss to Truman (9/17) ... Matched his career-best with eight receptions at Missouri S&T (9/24), catching a TD pass for the fourth straight game with two scores and 177 yards ... Racked up 85 yards on six catches at Kentucky Wesleyan (10/1) but was held out of the end zone for the first time during the 2022 season ... Had only one reception for 55 yards against Tiffin (10/8) ... Caught seven passes for 96 yards and a TD at Northwood (10/15) ... Posted his first of four straight 100-yard games with six receptions for 107 yards and two touchdowns against Findlay (10/22) ... Tallied six catches for 116 in win over Ashland (10/29) ... Snagged a pair of scores on six catches for 146 yards against Michigan Tech (11/5) ... Matched his career-best for the third time during the season with eight receptions for 148 yards at Ohio Dominican in season finale ... Transferred to Arkansas following the season in order to participate in spring practice.

2021 (SOPHOMORE): Had a breakout season for the Chargers, seizing a starting job in the second week of the season and finishing the year as Hillsdale's leader in receptions (45), receiving yards (698) and receiving touchdowns (7) to earn second-team all-conference ... Finished fourth in the Great Midwest American Conference in receiving yards and third in touchdown catches with fewer catches than any other player in the top eight of either category (45) ... Recorded his first career 100-yard game with 166 yards and a score on nine catches against Indianapolis (9/11) ... Earned G-MAC Offensive Player of the Week honors after hauling in three touchdown passes and recording the eighth-most receiving yards in school history with 193 yards against Findlay (10/23) ... Named the team's Outstanding Offensive Back following the 2021 season.

2020-21 (FRESHMAN): Saw action on special teams before earning a spot in the starting lineup midseason as a true freshman ... Finished second on the team in total receiving yardage (93) and led the Chargers in yards per catch (18.6) in just three games ... His 51-yard reception against Ohio Dominican (4/24) was Hillsdale's longest offensive play from scrimmage in the Spring 2021 season, and his 69 yards against the Panthers were a team best during the season.

HIGH SCHOOL: Led Unity Christian to a MHSAA Division 5 state title in 2018 and a Division 4 semifinal appearance in 2019 as the team's QB ... Also starred on the hardwood for the Crusaders, winning the 2018-19 Division 2 state championship ... Earned OK Green All-Conference honors in both 2018 and 2019, and was named first-team All-State in Division 4 in 2019 ... As a senior, ran for 1,139 yards and 14 touchdowns with 448 yards passing and 10 more touchdowns ... Won a Division 2 regional championship in the long jump in 2019, setting the Unity Christian school record with a distance of 22' 3.75" ... Graduated Summa Cum Laude from Unity Christian with a 4.0 GPA.

PERSONAL: Son of Mark and Stephanie TeSlaa ... Has three sisters - Maddie, Ellie and Josie ... Father played wide receiver at Hillsdale (1992-96), earning team MVP honors in 1996 ... The Athletic named him one of the top available transfers out of

Hillsdale College ... TRANSFERRED TO ARKANSAS OVER: Arizona, Baylor, Colorado, Houston, Iowa, Iowa State, Miami, Oklahoma State, Ole Miss, Nebraska, Purdue, Texas A&M, Wisconsin, among others.

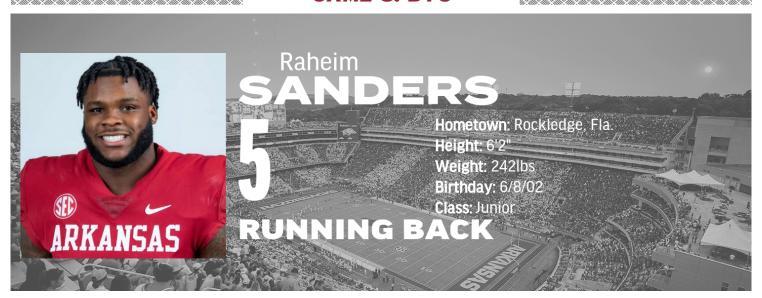
				Regula	ar Season Ri	ushing/Re	ceiving §	statistics	S				
					RECE	EIVING				RUS	SHING		
DATE	Team	GP	GS	no.	yds.	avg.	lg	td	no.	yds.	avg.	lg	td
2020	Hillsdale	0	0	5	93	18.6	51	0	0	0	0.0	0	0
2021	Hillsdale	10	9	45	698	15.5	81	6	0	0	0.0	0	0
2022	Hillsdale	11	11	68	1,325	19.5	76	13	0	0	0.0	0	0
2023	Arkansas	2	2	6	117	19.5	36	1	0	0	0.0	0	0
Totals		23	22	124	2,233	18.0	81	20	0	0	0.0	0	0

				Regular	Season F	Return Sta	atistics						
	KICKOFF RETURNS PUNT RETURNS												
DATE	Team	ret.	yds.	avg.	lg	td	no.	fc	yds.	avg.	lg	td	
2020	Hillsdale	0	0	0.0	0	0	0	0	0	0.0	0	0	
2021	Hillsdale	0	20	0.0	20	0	0	0	0	0.0	0	0	
2022	Hillsdale	0	0	0.0	0	0	2	0	1	0.5	1	0	
2023	Arkansas	0	0	0.0	0	0	0	0	0	0.0	0	0	
Totals		0	20	0.0	20	0	2	0	1	0.5	1	0	

	SINGLE-GAME	HIGHS: RECEIVING	
Receptions	10 at Truman St., Sep 18, 2021	Receiving TDs	3 vs. Walsh, Sep 10, 2022
	9 at Findlay, Oct 23, 2021		2 vs. Michigan Tech, Nov 05, 2022
	8 at Missouri S&T, Sep 24, 2022		2 vs. Findlay, Oct 22, 2022
	8 vs. Walsh, Sep 10, 2022		2 at Missouri S&T, Sep 24, 2022
	7 at Northwood, Oct 15, 2022		2 more at 2.
	1 more at 7.	All-Purpose Yards	193 at Findlay, Oct 23, 2021
Receiving Yards	193 at Findlay, Oct 23, 2021		189 vs. Walsh, Sep 10, 2022
	189 vs. Walsh, Sep 10, 2022		177 at Missouri S&T, Sep 24, 2022
	177 at Missouri S&T, Sep 24, 2022		166 vs. Ulndy, Sep 11, 2021
	166 vs. Ulndy, Sep 11, 2021		157 at Lake Erie, Sep 03, 2022
	157 at Lake Erie, Sep 03, 2022		
Receiving Average	e 27.7 vs. Ulndy, Sep 11, 2021		
	24.3 vs. Michigan Tech, Nov 05, 2022		
	23.6 vs. Walsh, Sep 10, 2022		
	22.4 at Lake Erie, Sep 03, 2022		
	22.1 at Missouri S&T, Sep 24, 2022		

	100-Yard Receiving Games (9): Regular Season													
date	team	no.	yds.	avg.	lg	td								
09/11/21	UINDY	6	166	27.7	63	1								
10/23/21	at Findlay	9	193	21.4	81	2								
09/03/22	at Lake Erie	7	157	22.4	70	2								
09/10/22	WALSH	8	189	23.6	53	3								
09/24/22	at Missouri S&T	8	177	22.1	76	2								
10/22/22	FINDLAY	6	107	17.8	46	2								
10/29/22	ASHLAND	6	116	19.3	41	0								
11/05/22	MICHIGAN TECH	6	146	24.3	42	2								
11/12/22	at Ohio Dominican	8	148	18.5	42	0								

		2023		-Game Reg EIVING	gular Sea	ason ST	ATISTIC		as) HING			
date Opponen	t p/s	no.	yds.	avg.	lg	td	no.	yds.	avg.	lg	td w/l	score
09/02 Western Caro.	S	3	66	22.0	31	1	0	0	0.0	0	0 W	56-13
09/09 Kent St.	S	3	51	17.0	36	0	0	0	0.0	0	0 W	28-6
2023 totals	2-2	6	117	19.5	36	1	0	0	0.0	0	0 2-0	



2023 Walter Camp Award Watch List

2023 Doak Walker Award Watch List

2023 Maxwell Award Watch List

2023 Preseason First-Team All-SEC (Athlon, Phil Steele, Media)

2023 Preseason Second-Team All-American (Phil Steele)

2022 First-Team All-SEC (AP, USA Today)

2022 Second-Team All-SEC (Coaches, PFF)

2022 Fall SEC Academic Honor Roll

2021 SEC All-Freshman (Coaches)

2021 First-Year SEC Academic Honor Roll

2023 (JUNIOR): Recorded his sixth career game with multiple rushing touchdowns after finishing with 15 carries for 42 yards and two scores in season opener vs. Western Carolina ... Did not play vs. Kent State due to injury.

2022 (SOPHOMORE): Started all 13 games, emerging as one of the nation's premiere running backs with 1,443 yards rushing and 10 touchdowns to go with 28 receptions for 271 yards and two scores ... His 1,443 rushing yards are the fourth-most by a Razorback all time and ranked second in the SEC and 13th nationally ... One of just 20 players at the FBS level to average of 100 yards rushing per game, averaging 111.0 yards per game ... His 6.50 yards per carry ranks fifth in school history and is the best since Felix Jones set the school record in 2007 ... 222 carries ranks 10th all time at Arkansas for a single season ... His seven 100-yard games are tied for the third-most in a season in school history and his eight 100-yard games in his career already put him 11th all time at Arkansas in just 26 career games ... Proved to be versatile out of the backfield, catching at least one pass in 11 of 13 games (is the team's leading returning receiver in receptions, yards and touchdowns) ... Ran for 117 yards on 20 carries with three catches for 12 yards in season-opening win over Cincinnati (Sept. 3) ... Scored twice and rolled to 156 yards on 24 carries to go with three more receptions and 30 yards in victory vs. South Carolina (Sept. 10) ... Found the end zone twice in win over Missouri State (Sept. 17), taking a shovel pass 73 yards for a score and rushing for 167 yards on 22 carries with another touchdown for a total of 242 yards, making him one of just two SEC players (Florida's Percy Harvin) in history since 2000 to record 150+ rushing yards with a rushing TD and 70+ receiving yards with a receiving TD ... Held under 100 yards for the first time during the season with 68 yards on 17 carries vs. Texas A&M (Sept. 24) ... Became just the sixth Razorback – first since Rakeem Boyd in 2018 - to rush for 100+ yards against Alabama (Oct. 1), gaining 101 yards on 22 carries with a touchdown ... Ran for 86 yards and a score on 20 carries with four receptions for 49 yards at Mississippi State (Oct. 8) ... Posted back-to-back games with 170+ yards rushing, going for 175 yards and two TDs on 15 carries in win at BYU (Oct. 15) and followed up with 171 yards on 16 carries in win at Auburn (Oct. 29) ... Performance at Auburn garnered him his first SEC Offensive Player of the Week accolade ... Gained 60 yards on 17 carries vs. Liberty (Nov. 5) ... Rushed for 46 yards on 12 carries vs. LSU (Nov. 5) ... Recorded a career-best 232 yards - fifth-most in Arkansas history - with a career-high three touchdowns on 24 carries in bowl-clinching win over Ole Miss (Nov. 19) to earn his second SEC Offensive Player of the Week honor of the season ... Caught three passes for 22 yards and a score to go with 47 yards rushing on 10 carries at Missouri (Nov. 25) ... Injured early in AutoZone Liberty Bowl victory vs. Kansas (Dec. 28), rushing for just 17 yards on three carries.

2021 (FRESHMAN): Earned SEC All-Freshman honors from the league's coaches after playing in all 13 games finishing with 578 rushing yards (5.2 ypc) and five touchdowns on the ground while also contributing 11 receptions for 109 yards and a score ... Part of a Razorback rushing attack that saw four different Hogs gain over 500 yards for the first time since 1975 ... Tallied 706 all-purpose yards on the year ... Ranked second on the team in rushing yards ... Registered one 100-yard rushing game (at Ole Miss), logging three runs of 20+ yards on the season ... Had two games with multiple rushing touchdowns on the year ... In his collegiate debut, ran the ball seven times for 44 yards against Rice (Sept. 4) ... Rushed eight times for 50 yards while scoring his first collegiate touchdown against Texas (Sept. 11) ... Carried the ball 10 times for 43 yards against Georgia Southern (Sept. 18) ... Rushed the ball six times for 27 yards against Texas A&M (Sept. 25) ... Registered 21 rushing yards on six attempts and recorded his first collegiate reception for 22 yards at Georgia (Oct. 2) ... Went for a career-high 139 yards on 17 rushing attempts (8.2 ypc) with a long of 42 yards and added a career-best three receptions for 26 yards at Ole Miss (Oct. 9) ... His 139 rushing yards were the most by an Arkansas rusher during the season ... Racked up 64 yards on 16 carries and hauled in one reception for seven yards against Auburn (Oct. 16) ... Rushed for 46 yards on nine attempts against UAPB (Oct. 23) ... Tallied 26 yards on eight carries while tying his career high in receptions with three for 41 yards, including a long of 24 yards, against Mississippi State (Nov. 6) ... Had one reception at LSU (Nov. 13) ... Rushed the ball six times for 18 yards and carded two receptions for 16 yards and a score at Alabama (Nov. 20) ... Carried the ball eight times for 21 yards and a season high two touchdowns in victory against Missouri (Nov. 26) ... Charted 79 yards on 13 carries in bowl win over Penn State (Jan. 1).

HIGH SCHOOL: Rated a four-star prospect by 247Sports and Rivals and a three-star prospect by ESPN ... Rated the No. 19 player in Florida by 247Sports and No. 8 athlete in the country ... Slotted at No. 160 in the Top247 list ... Ranked No. 250 in Rivals250 ... Played running back, wide receiver and linebacker for head coach Wayne Younger at Rockledge High School ... As a senior, rushed for 317 yards (15.9 ypc) and four touchdowns while making 24 catches for 391 yards (16.3 ypc) with four touchdowns ... Also totaled 237 kick return yards with a touchdown ... As a junior rushed for 33 yards (6.6 ypc) and a touchdown, made 15 catches for 368 yards (24.5 ypc) with two scores and registered 225 kickoff return yards ... Defensively, made 24 tackles in his high school career, totaling 8.0 tackles for loss and 6.0 sacks as a junior ... Made a career-high six catches for 165 yards and two touchdowns in a win over Bayside High School ... Appeared in the state playoffs each of the last two seasons, finishing with a 7-2 record as a senior and an 8-2 record as a junior ... Also, played basketball and competed in track and field at Rockledge ... Averaged 9.5 points and 5.7 rebounds as a junior ... CHOSE ARKANSAS OVER: Oklahoma, Auburn, Miami (Fla.), Florida State, UCF and others.

PERSONAL: Born June 8, 2002 ... Has a son, Raheim Jr. ... Impressed in the weight room during the offseason, bench pressing 365 pounds and squatting 515 pounds to be among the team's best.

				Regular Sea	ason Comparis	son: Receiving	- BYU			
date	opp	w/l	gp/gs	rec	yds.	avg.	td	lg	tgts	yac
10/15/ 22	Razorbacks @ Cougars	W	S	1	4	4.0	0	4	0	6
Totals		1/0	1/1	1	4	4.0	0	4	0	6

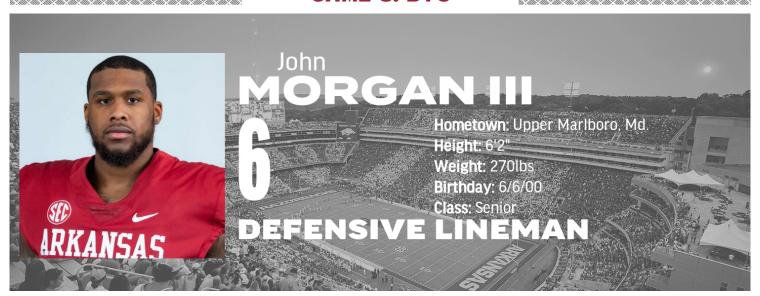
				Regula	ar Season R	ushing/Re	eceiving	Statistic	S				
					RUS	HING				REC	EIVING		
DATE	Team	GP	GS	no.	yds.	avg.	lg	td	no.	yds.	avg.	lg	td
2021	Arkansas	13	0	114	578	5.1	42	5	11	109	9.9	24	1
2022	Arkansas	13	13	222	1,443	6.5	76	10	28	271	9.7	73	2
2023	Arkansas	1	0	15	42	2.8	14	2	2	-4	-2.0	0	0
Totals		27	13	351	2,063	5.9	76	17	41	376	9.2	73	3

				Regular	Season F	Return Sta	atistics					
			KICKOFF	RETURNS				F	UNT RETU	IRNS		
DATE	Team	ret.	yds.	avg.	lg	td	no.	fc	yds.	avg.	lg	td
2021	Arkansas	0	19	0.0	19	0	0	0	0	0.0	0	0
2022	Arkansas	0	0	0.0	0	0	0	0	0	0.0	0	0
2023	Arkansas	0	0	0.0	0	0	0	0	0	0.0	0	0
Totals		0	19	0.0	19	0	0	0	0	0.0	0	0

	SINGLE-GAME HIGHS:	RUSHING/RECEIVING	
Rush Attempts	24 vs. Ole Miss, Nov 19, 2022 24 vs. South Carolina, Sep 10, 2022 22 vs. Alabama, Oct 01, 2022 22 vs. Missouri St., Sep 17, 2022 20 at Mississippi St., Oct 08, 2022	Receiving Yards	75 vs. Missouri St., Sep 17, 2022 49 at Mississippi St., Oct 08, 2022 41 vs. Mississippi St., Nov 06, 2021 30 vs. South Carolina, Sep 10, 2022 29 vs. Ole Miss, Nov 19, 2022
Rushing Yards	1 more at 20. 232 vs. Ole Miss, Nov 19, 2022 175 at BYU, Oct 15, 2022 171 at Auburn, Oct 29, 2022 167 vs. Missouri St., Sep 17, 2022	Receiving Average	13.7 vs. Mississippi St., Nov 06, 2021 12.3 at Mississippi St., Oct 08, 2022 10.0 vs. South Carolina, Sep 10, 2022 8.7 at Ole Miss, Oct 09, 2021 5.8 vs. Ole Miss, Nov 19, 2022
Rushing Average	156 vs. South Carolina, Sep 10, 2022 11.7 at BYU, Oct 15, 2022 10.7 at Auburn, Oct 29, 2022 9.7 vs. Ole Miss, Nov 19, 2022 8.2 at Ole Miss, Oct 09, 2021 7.6 vs. Missouri St., Sep 17, 2022	Receiving TDs All-Purpose Yards	1 vs. Missouri St., Sep 17, 2022 1 at Alabama, Nov 20, 2021 261 vs. Ole Miss, Nov 19, 2022 242 vs. Missouri St., Sep 17, 2022 186 vs. South Carolina, Sep 10, 2022 179 at BYU, Oct 15, 2022
Rushing TDs	3 vs. Ole Miss, Nov 19, 2022 2 at BYU, Oct 15, 2022 2 vs. South Carolina, Sep 10, 2022 2 vs. Penn St., Jan 01, 2022 1 more at 2.	Kickoff Return Yards	177 at Auburn, Oct 29, 2022 19 vs. Texas, Sep 11, 2021
Receptions	5 vs. Ole Miss, Nov 19, 2022 4 at Mississippi St., Oct 08, 2022 3 vs. South Carolina, Sep 10, 2022 3 vs. Cincinnati, Sep 03, 2022 3 vs. Mississippi St., Nov 06, 2021 1 more at 3.		

		100-Yard Rus	hing Games (8): Regu	ılar Season		
date	team	att.	yds.	avg.	lg	td
10/09/21	at Ole Miss	17	139	8.2	42	0
09/03/22	CINCINNATI	20	117	5.9	37	0
09/10/22	SOUTH	24	156	6.5	47	2
	CAROLINA					
09/17/22	MISSOURI	22	167	7.6	43	1
	ST.					
10/01/22	ALABAMA	22	101	4.6	26	1
10/15/22	at BYU	15	175	11.7	64	2
10/29/22	at Auburn	16	171	10.7	76	0
11/19/22	OLE MISS	24	232	9.7	68	3

			2023	Game-By- RU :	Game Re SHING	gular Sea	ason ST	ATISTIC		as) IVING			
date	Opponent	p/s	no.	yds.	avg.	lg	td	no.	yds.	avg.	lg	td w/l	score
09/02	Western Caro.	Р	15	42	2.8	14	2	2	-4	-2.0	0	0 W	56-13
09/09	Kent St.					DID NO	T PLAY	(INJURY)			W	28-6
2023 to	otals	1-0	15	42	2.8	14	2	2	-4	-2.0	0	0 2-0	



2023 (REDSHIRT SENIOR): Compiled two tackles, including a sack for a loss of six yards, vs. Kent State.

At Pit

2022 (REDSHIRT SENIOR): Played in 12 games with five starts ... Racked up 19 total tackles with 5.5 tackles for loss and 2.5 sacks ... Credited with six quarterback hurries ... Logged two forced fumbles ... Matched his career-high with four stops, including a career-best three tackles for loss, against West Virginia (Sept. 1) ... Recorded a sack and a forced fumble against the Mountaineers ... Also credited with three quarterback hurries ... Had two tackles with one tackle for loss against Rhode Island (Sept. 24) ... Made two tackles and forced a fumble against Virginia Tech (Oct. 8) ... Carded a pair of tackles with 1.5 tackles for loss at Virginia (Nov. 12), matching his career high with 1.5 sacks against the Cavaliers ... Transferred to Arkansas following the season and participated in spring practice.

2021 (REDSHIRT JUNIOR): Played in all 14 games, starting three at defensive end ... Starting assignments came against Massachusetts (Sept. 4), at Tennessee (Sept. 11) and vs. Michigan State (Dec. 30) in the Chick-fil-A Peach Bowl ... Totaled 27 tackles, 6.5 tackles for loss, 5.5 sacks and a forced fumble ... Two tackles for loss at Georgia Tech (Oct. 2) ... Logged a careerhigh four stops against Miami (Oct. 30) ... Had a career-high 1.5 sacks against Virginia (Nov. 20) ... Forced a Michigan State fumble that was returned for a 26-yard touchdown by teammate Cam Bright in the Chick-fil-A Peach Bowl.

2020 (REDSHIRT SOPHOMORE): Played in all 11 games as a reserve defensive end ... Collected 13 tackles, seven tackles for loss and four sacks on the year ... Had a season-high three tackles on two occasions: Austin Peay (Sept. 12) and at Miami (Oct. 17) ... Two tackles for loss, including a sack, at Miami ... Also logged sacks against Syracuse (Sept. 19), at Florida State (Nov. 7) and at Georgia Tech (Dec. 10).

2019 (REDSHIRT FRESHMAN): Played in all 13 games as a reserve defensive end ... Totaled 14 tackles, four tackles for loss and two sacks ... Had a season-best two tackles for loss against UCF (Sept. 19) ... Had a season-high three total stops on two occasions: at Duke (Oct. 5) and at Syracuse (Oct. 18) ... Had sacks at Georgia Tech (Nov. 2) and at Syracuse.

2018 (FRESHMAN): Played in three games as a true freshman, preserving a redshirt ... Made appearances at defensive end against Virginia Tech (Nov. 10), vs. Clemson (Dec. 1) in the ACC Championship and vs. Stanford (Dec. 31) in the Sun Bowl ... Had one tackle against the Hokies.

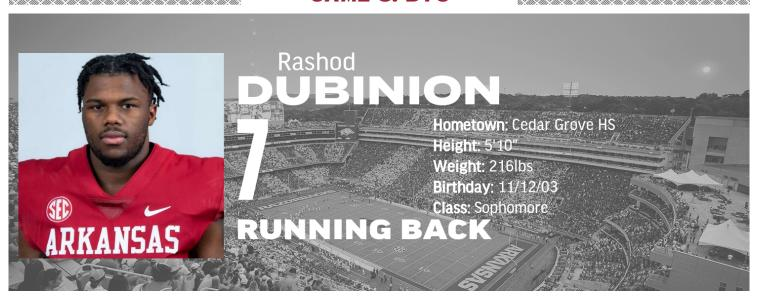
HIGH SCHOOL: Considered one of the top defensive linemen in Maryland ... Rated the No. 1 strong-side defensive end in the state by Rivals ... Rated the No. 11 overall prospect in Maryland by ESPN, No. 12 by Rivals and No. 14 by 247Sports ... Played on both sides of the ball for head coach Elijah Brooks at DeMatha Catholic High School in Hyattsville, Md. ... Excelled as a pass rusher, compiling eight sacks as a senior ... Also was a starter at tight end ... Earned All-Washington Catholic Athletic Conference honors ... Helped DeMatha to a combined 18-5 record (.783) over his final two varsity seasons ... As a junior, DeMatha finished 12-0, capturing the WCAC title and finishing No. 4 in the USA TODAY Super 25 high school rankings ... Selected to play in the Maryland Crab Bowl All-Star Game (Washington D.C. vs. Baltimore).

PERSONAL: Son of John and Tisa Morgan Jr. ... Has one brother and one sister... Father, John, played football at Bowie State ... Grandfather played basketball and ran track at Alabama A&M ... Birthdate: June 6, 2000.

						R	egul	lar Se	eason	Defen	sive S	Stati	stics														
							T.	ACKI	LES			IN	ΓERC	EPT	101	IS	(). F	UMB			S	T			MIS	C
DATE	Team	GP	GS	ΤK	S	a	tfl	yds	sk	yds	qbh	no	yds	lg	td	pd	ff	fr	td y	st	ΤK	s	а	ff	fr	s	а
2018	Pittsburgh	0	0	1	1	0	0	0	0.0	0.0	0	0	0	0	0	0	0	0	0	0	0	0	0	0	0	0	0
2019	Pittsburgh	0	0	14	8	6	4	4	2.0	7.0	0	0	0	0	0	1	0	0	0	0	0	0	0	0	0	0	0
2020	Pittsburgh	0	0	14	9	5	7	8	5.0	33.0	0	0	0	0	0	0	0	0	0	0	0	0	0	0	0	0	0
2021	Pittsburgh	13	2	27	17	10	6	6	5.5	34.0	0	0	0	0	0	1	1	0	0	0	0	0	0	0	0	0	0
2022	Pittsburgh	12	5	19	11	8	5	5	2.5	20.0	0	0	0	0	0	0	2	0	0	0	0	0	0	0	0	0	0
2023	Arkansas	2	0	3	1	2	1	1	1.0	6.0	0	0	0	0	0	0	0	0	0	0	0	0	0	0	0	0	0
Totals		27	7	78	47	31	23	25	16.0	100.0	0	0	0	0	0	2	3	0	0	0	0	0	0	0	0	0	0

	SINGLE-GAM	E HIGHS: DEFENSIVE	
Total Tackles	4 vs. West Virginia, Sep 01, 2022	Passes Defensed	1 vs. New Hampshire, Sep 25, 2021
	4 vs. Miami (FL), Oct 30, 2021		1 vs. Miami (FL), Oct 26, 2019
	3 vs. North Carolina, Nov 11, 2021	Forced Fumbles	1 vs. Virginia Tech, Oct 08, 2022
	3 at Duke, Nov 06, 2021		1 vs. West Virginia, Sep 01, 2022
	5 more at 3.		1 at Michigan St., Dec 30, 2021
Solo Tackles	3 vs. West Virginia, Sep 01, 2022	Tackles For Loss	3 vs. West Virginia, Sep 01, 2022
	3 vs. Miami (FL), Oct 30, 2021		2 at Georgia Tech, Oct 02, 2021
	2 vs. Virginia Tech, Oct 08, 2022		2 vs. UCF, Sep 21, 2019
	2 at Wake Forest, Dec 04, 2021		1 at Virginia, Nov 12, 2022
	6 more at 2.		1 vs. Rhode Island, Sep 24, 2022
Sacks	1.5 at Virginia, Nov 12, 2022		12 more at 1.
	1.5 vs. Virginia, Nov 20, 2021		
	1.0 vs. West Virginia, Sep 01, 2022		
	1.0 vs. North Carolina, Nov 11, 2021		
	9 more at 1.0.		

				2	02		me- CKL	-		e Regu		Seaso ERC I								s)	S	т		ı	MIS	SC.		
date	Opponent	p/s	TK	s	а	sk	yds	tfl	yds	QBH	NO	yds	lg	td	pd	ff	fr	td	yds	ΤK	s	a '	ff	fr	s	a	w/l	score
09/02	Western Caro.	Р	1	0	1	0.0	0.0	0	0	0	0	0	0	0	0	0	0	0	0	0	0	0	0	0	0	0	W	56-13
09/09	Kent St.	Р	2	1	1	1.0	6.0	1	1	0	0	0	0	0	0	0	0	0	0	0	0	0	0	0	0	0	W	28-6
2023 to	otals	2-0	3	1	2	1.0	6.0	1	1	0	0	0	0	0	0	0	0	0	0	0	0	0	0	0	0	0	2-0	



2023 (SOPHOMORE): Carded 10 carries for 34 yards (3.4 yards per touch) and a score vs. Kent State.

2022 (FRESHMAN): Played in all 13 games as a true freshman, starting the AutoZone Liberty Bowl victory over Kansas (Dec. 28) ... Ran for 293 yards (fourth on the team) and five touchdowns (third-most on team) on 71 carries ... Added 12 catches for 108 yards and a score ... Made his collegiate debut in win over Cincinnati (Sept. 3) with two carries for 16 yards and a reception for 29 yards ... Carried the ball eight times for 15 yards and his first career touchdown, a one-yard run in win vs. South Carolina (Sept. 10) ... Ran for five yards on two carries in victory vs. Missouri State (Sept. 17) ... Ran for 17 yards on two carries vs. Texas A&M (Sept. 24) ... Gained 10 yards on four carries and hauled in one pass for 14 yards vs. Alabama (Oct. 1) ... Ran for a then career-best 28 yards on seven carries at Mississippi State (Oct. 8) ... Caught a career-best four passes for 40 yards and his first career receiving touchdown in win at BYU (Oct. 15), adding 16 yards rushing on four carries ... Scored twice on just five carries and 11 yards in win at Auburn (Oct. 29) ... Ran for 40 yards on six carries in win vs. Ole Miss (Nov. 19) ... Gained 26 yards on six carries at Missouri (Nov. 25) ... Produced his best game of the season in win over Kansas, running for 112 yards and two touchdowns on 20 carries to go with three receptions for 19 yards.

HIGH SCHOOL: Enrolled early at Arkansas and participated in spring practices ... Rated a four-star prospect by Rivals and a three-star prospect by 247Sports and ESPN ... The No. 37 player in Georgia and No. 21 athlete in the nation according to 247Sports ... Played for head coach John Adams at Cedar Grove High School ... Won a state championship, helping the team to a 12-3 record as a senior ... Ran 180 times for 1,565 yards (8.7 ypc) and 22 touchdowns and added 10 catches for 149 yards (14.9 ypc) with a touchdown ... Contributed three kick-off returns for 205 yards (68.3 ypr) and a touchdown ... As a junior rushed 72 times for 536 yards (7.4 ypc) and nine touchdowns and caught eight passes for 129 yards (16.1 ypc) and three touchdowns ... As a freshman, played for head coach Jimmy Smith at Cedar Grove, who is now Arkansas' running backs coach ... Totaled 61 rushes for 501 yards (8.2 ypc) and seven touchdowns and returned two punts for touchdowns on a 14-1 team that won the state championship ... CHOSE ARKANSAS OVER: Georgia, Baylor, Florida, Auburn, Ole Miss and others.

PERSONAL: Son of Byron Scott and Lawanda Dubinion ... Has two brothers, Jaquez and Armond, and two sisters, Arkeyviondra and Neeoriyah ... Born November 12, 2003.

				Regular Se	ason Compari	son: Receiving	- BYU			
date	орр	w/l	gp/gs	rec	yds.	avg.	td	lg	tgts	yac
10/15/ 22	Razorbacks @ Cougars	W	Р	4	40	10.0	1	17	0	27
Totals		1/0	1/0	4	40	10.0	1	17	0	27

				Regula	ar Season	Rushing/R	leceiving	Statisti	cs				
					RUS	HING				REC	EIVING		
DATE	Team	GP	GS	no.	yds.	avg.	lg	td	no.	yds.	avg.	lg	td
2022	Arkansas	13	1	71	293	4.1	26	5	12	108	9.0	29	1
2023	Arkansas	2	0	13	49	3.8	9	1	1	1	1.0	1	0
Totals		15	1	84	342	4.1	26	6	13	109	8.4	29	1

				Regular	Season F	Return Sta	atistics					
			KICKOFF	RETURNS				F	PUNT RETU	IRNS		
DATE	Team	ret.	yds.	avg.	lg	td	no.	fc	yds.	avg.	lg	td
2022	Arkansas	0	0	0.0	0	0	1	0	3	3.0	3	0
2023	Arkansas	0	0	0.0	0	0	0	0	0	0.0	0	0
Totals		0	0	0.0	0	0	1	0	3	3.0	3	0

	SINGLE-GAME H	IGHS: RUSHING/RECEIVING	G
Rush Attempts	8 vs. South Carolina, Sep 10, 2022	Receiving Average	10.0 at BYU, Oct 15, 2022
	7 at Mississippi St., Oct 08, 2022	Receiving TDs	1 at BYU, Oct 15, 2022
	6 vs. Ole Miss, Nov 19, 2022	All-Purpose Yards	56 at BYU, Oct 15, 2022
	5 at Auburn, Oct 29, 2022		45 vs. Cincinnati, Sep 03, 2022
	4 at BYU, Oct 15, 2022		39 vs. Ole Miss, Nov 19, 2022
	1 more at 4.		28 at Mississippi St., Oct 08, 2022
Rushing Yards	40 vs. Ole Miss, Nov 19, 2022		24 vs. Alabama, Oct 01, 2022
	28 at Mississippi St., Oct 08, 2022	Punt Return Yards	3 vs. Kansas, Dec 28, 2022
	17 at Texas A&M, Sep 24, 2022	Punt Returns	1 vs. Kansas, Dec 28, 2022
	16 at BYU, Oct 15, 2022		
	16 vs. Cincinnati, Sep 03, 2022		
Rushing Average	4.0 at Mississippi St., Oct 08, 2022		
	1.9 vs. South Carolina, Sep 10, 2022		
Rushing TDs	2 at Auburn, Oct 29, 2022		
	1 vs. South Carolina, Sep 10, 2022		
Receptions	4 at BYU, Oct 15, 2022		
	1 vs. Ole Miss, Nov 19, 2022		
	1 vs. LSU, Nov 12, 2022		

		100-Y	ard Rushing Games (1): Regular Season		
date	team	att.	yds.	avg.	lg	td
12/28/22	at Arkansas	20	112	5.6	26	2

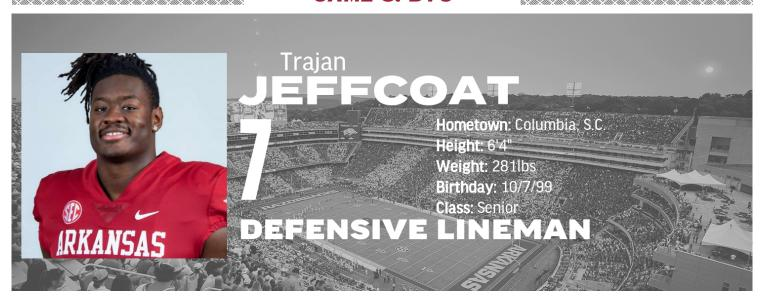
1 vs. Alabama, Oct 01, 2022

29 vs. Cincinnati, Sep 03, 2022 14 vs. Alabama, Oct 01, 2022 1 vs. LSU, Nov 12, 2022

...1 more at 1.

Receiving Yards 40 at BYU, Oct 15, 2022

			2023	Game-By- RUS	Game Req HING	gular Se	eason S	TATISTIC		sas) E IVING			
date	Opponent	p/s	no.	yds.	avg.	lg	td	no.	yds.	avg.	lg	td w/l	score
09/02	Western Caro.	Р	3	15	5.0	7	0	1	1	1.0	1	0 W	56-13
09/09	Kent St.	Р	10	34	3.4	9	1	0	0	0.0	0	0 W	28-6
2023 to	otals	2-0	13	49	3.8	9	1	1	1	1.0	1	0 2-0	



2023 Preseason Fourth-Team All-SEC (Phil Steele) 2020 First-Team All-SEC (AP, Coaches) 2020, 2021 SEC Academic Honor Roll

2023 (REDSHIRT SENIOR): Carded three tackles with 2.0 tackles for loss (-11), including 1.5 sacks for a loss of nine yards, in win against Kent State ... Recorded a career high 1.5 sacks in the win ... Named SEC Defensive Lineman of the Week (Sept. 11).

At Missouri

2022 (REDSHIRT SENIOR): Saw action in all 13 games, making 11 starts, to run his total to 47 games in his career for the Tigers ... Finished the regular season with 21 total tackles, 2.5 TFLs and a sack ... Made three tackles and 0.5 tackles for loss at Auburn (Sept. 24) ... Had three tackles, 1.5 tackles for loss and a sack against Georgia (Oct. 1) ... Recorded three tackles against Kentucky (Nov. 5) ... Transferred to Arkansas following the season and participated in spring practice.

2021 (REDSHIRT JUNIOR): Started all 13 games on the defensive line with 34 tackles, 23 of which were solo stops ... Racked up 10 tackles for loss for 56 yards ... Had 3.5 sacks and tied for the team lead with four QB hurries ... Forced a fumble in the season opener against Central Michigan (Sept. 4) and recovered a fumble against South Carolina (Nov. 13) ... Recorded 3.5 TFL against Florida (Nov. 20) to earn SEC Defensive Lineman of the Week honors.

2020 (REDSHIRT SOPHOMORE): First-team All-SEC selection by the Associated Press and the league's coaches ... Recorded 23 tackles, 6.0 TFL, 6.0 sacks, seven quarterback hurries and a forced fumble ... His 6.0 sacks led the team and 6.0 TFL ranked third on the squad ... Recorded sacks in six of 10 games ... Made three tackles and notched a sack in first action vs. No. 2 Alabama (Sept. 26) ... Made three tackles and had 1.0 sack at No. 20 Tennessee (Oct. 3) ... Registered 1.0 sack, three tackles and four quarterback hurries vs. No. 17/16 LSU (Oct. 10) ... Recorded four tackles and 1.0 sack against No. 12/10 Georgia (Dec. 12) ... Had a career-high five tackles and 1.0 sack vs. Arkansas (Dec. 5).

2019 (SOPHOMORE): Redshirted during his second season at Missouri.

2018 (FRESHMAN): Saw action in all 13 games ... Totaled seven tackles, including one quarterback sack, which came in the regular-season finale against Arkansas (Nov. 23) as the Tigers pitched their first conference shutout (38-0) since 2010 ... Made two tackles in Mizzou's Homecoming win over Memphis (Oct. 20).

HIGH SCHOOL: Rivals.com rated him as a three-star prospect at DE and the No. 19 prospect in the state of South Carolina ... 247Sports.com rated him a two-star prospect ... Participated in the South Carolina Shrine Bowl ... Guided Irmo to its first six-win season since 2013 as a senior in 2017 ... Led the team with 13.0 sacks and 23 additional quarterback hurries ... Finished third on the team with 72 tackles from his defensive end spot ... Forced three fumbles as a senior.

PERSONAL: Son of Tawanna Jeffcoat and Chatric Darby ... Has two siblings, Raniyah Williams and Fa'Quon Jeffcoat.

						Re	egul	ar Sea	son	Defen	sive S	Stati	stics													
							T	ACKLE	S			IN	ΓERC	EPT	101	IS	C). F	UMB			ST			MIS	SC
DATE	Team	GP	GS	TK	s	а	tfl	yds	sk	yds	qbh	no	yds	lg	td	pd	ff	fr	td yd	s TI	(:	s a	ff	fr	s	а
2018	Missouri	0	0	7	6	1	1	1	1.0	2.0	0	0	0	0	0	0	0	0	0) () (0 (0	0	0	0
2020	Missouri	0	0	23	18	5	6	6	6.0	32.0	0	0	0	0	0	0	1	0	0	0 () (0 (0	0	0	0
2021	Missouri	12	12	34	23	11	9	10	3.5	37.0	0	0	0	0	0	1	1	1	2	0 () (0 (0	0	0	0
2022	Missouri	13	11	21	14	7	1	2	1.0	5.0	0	0	0	0	0	0	0	0	0	0 () (0 (0	0	0	0
2023	Arkansas	2	2	3	1	2	1	2	1.5	9.0	0	0	0	0	0	0	0	0	0	0 () (0 (0	0	0	0
Totals		27	25	88	62	26	18	21.5	13.0	85.0	0	0	0	0	0	1	2	1	2) () (0 (0	0	0	0

	ONO! F OA	AE LUQUIO DEFENOIVE	
		1E HIGHS: DEFENSIVE	
Total Tackles	5 at Arkansas, Nov 26, 2021	Forced Fumbles	1 vs. Central Mich., Sep 04, 2021
	4 vs. Florida, Nov 20, 2021	Fumble Recoveries	1 vs. South Carolina, Nov 13, 2021
	3 vs. Kentucky, Nov 05, 2022	Tackles For Loss	3 vs. Florida, Nov 20, 2021
	3 vs. Georgia, Oct 01, 2022		1 vs. Georgia, Oct 01, 2022
	3 at Auburn, Sep 24, 2022		1 vs. South Carolina, Nov 13, 2021
	6 more at 3.		1 at Georgia, Nov 06, 2021
Solo Tackles	3 vs. Florida, Nov 20, 2021		7 more at 1.
	3 at Boston College, Sep 25, 2021		
	3 vs. LSU, Oct 10, 2020		
	2 vs. Kentucky, Nov 05, 2022		
	12 more at 2.		
Sacks	1.0 vs. Georgia, Oct 01, 2022		
	1.0 vs. Florida, Nov 20, 2021		
	1.0 vs. North Texas, Oct 09, 2021		
	4 more at 1.0.		
Passes Defensed	1 vs. North Texas, Oct 09, 2021		

				2	02	.3 Ga	ime-	By-(Gam	e Regu	ular 🛭	Seaso	n Ş	3TA	TIST	IC'	S (/	Ark	ansa	is)								
						TA	ACKL	ES			INT	ΓERCE	₽Ţ	ION	IS	Q	J. F	UM	ИB		S	T			MIS	C		
date	Opponent	p/s	TK	S	а	sk	yds	tfl	yds	QBH	NO	yds	lg	td	pd	ff	fr	td	yds	TK	S	a	ff	fr	S	а	w/l	score
•	Western Caro.	S	0	0	0	0.0	0.0	0	0	0	0	0	0	0	0	0	0	0	0	0	0	0	0	0	0	0	W	56-13
09/09	Kent St.	S	3	1	2	1.5	9.0	1	2	0	0	0	0	0	0	0	0	0	0	0	0	0	0	0	0	0	W	28-6
2023 to	otals	2-2	3	1	2	1.5	9.0	1	2	0	0	0	0	0	0	0	0	0	0	0	0	0	0	0	0	0	2-0	



2023 (JUNIOR): Totaled five tackles (four solo), one forced fumble and one interception in season opener vs. Western Carolina ... Part of a Razorback defense that picked off four passes vs. the Catamounts ... Had eight tackles (three solo) and 0.5 tackle for loss vs. Kent State.

2022 (SOPHOMORE): Played in 12 games with seven starts, making a career-best 35 tackles with 2.5 tackles for loss and a forced fumble ... Recorded a pair of tackles in season-opening win over Cincinnati (Sept. 3) ... Earned his first start of the season vs. South Carolina (Sept. 10), making three tackles, including a sack, to go with a forced fumble in the victory ... Tallied a career-best 1.5 tackles for loss as part of five-tackle game vs. Missouri State (Sept. 17) ... Recorded six stops vs. Texas A&M (Sept. 24) ... Made three tackles vs. Alabama (Oct. 1) ... Logged a pair of tackles at Mississippi State (Oct. 8) ... Posted a career-high eight tackles vs. LSU (Nov. 12) ... Finished the season with three tackles at Missouri (Nov. 25) and one stop in victory over Kansas in the AutoZone Liberty Bowl (Dec. 28).

2021 (FRESHMAN): Appeared in 11 games with three starts as a true freshman ... Finished with 24 tackles with nine being solo and 15 being assisted stops ... Totaled two tackles for loss ... According to Pro Football Focus, saw action in 337 snaps with 269 coming on defense and 68 on special teams ... Registered six games with multiple tackles ... Recorded first career tackle in season opening win over Rice (Sept. 4) ... Finished with two stops including a tackle for loss against Georgia Southern (Sept. 18) ... Compiled four tackles, including a tackle for a loss at Georgia (Oct. 2) ... Made one solo stop against Ole Miss (Oct. 9) ... Filed one assisted tackle versus Auburn (Oct. 16) ... Made first career start, tallying two assisted stops in win over UAPB (Oct. 23) ... Logged second straight start and totaled three tackles in win over Mississippi State (Nov. 6) ... Recorded third consecutive start, finishing with a career high six tackles in road win at LSU (Nov. 13) ... Charted three stops at Alabama (Nov. 20) ... Totaled one solo stop in Outback Bowl win over Penn State (Jan. 1).

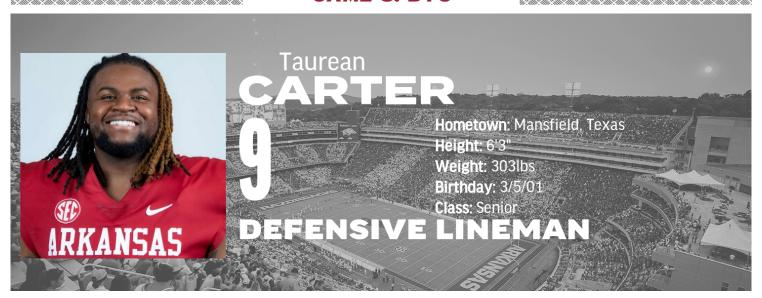
HIGH SCHOOL: Consensus three-star prospect by 247Sports, Rivals and ESPN ... Rated the No. 44 safety in the country by ESPN ... Played on both sides of the ball, seeing time at quarterback, wide receiver, running back, cornerback and safety for head coach Jamie Abrams at Cedartown High School ... Named the No. 26 player in Georgia by 247Sports ... As a senior, rushed 48 times for 347 yards (7.2 ypc) and five touchdowns, made 17 receptions for 336 yards (19.8 ypc) and three touchdowns, while also adding 17 tackles, three interceptions, a pass deflection, a forced fumble and a fumble recovery ... As a senior, won a Region 7A-4 Conference championship ... CHOSE ARKANSAS OVER: South Carolina, Georgia Tech, Oklahoma, Kansas State, Virginia and others.

PERSONAL: Born July 22, 2003

						Re	gul	ar Se	asor	n Def	ensiv	e Sta	atistic	cs													
							TA	CKLE	S			IN	ΓERC	EPT	ION	S	(). F	UM	В		S	T			MIS	C
DATE	Team	GP	GS	ΤK	S	a	tfl	yds	sk	yds	qbh	no	yds	lg	td	pd	ff	fr	td	yds	TK	s	а	ff	fr	S	а
2021	Arkansas	11	3	24	9	15	2	2	0.0	0.0	0	0	0	0	0	0	0	0	0	0	0	0	0	0	0	0	0
2022	Arkansas	12	7	35	18	17	2	2	1.5	8.0	0	0	0	0	0	0	1	0	0	0	0	0	0	0	0	0	0
2023	Arkansas	2	2	13	7	6	0	0	0.0	0.0	0	1	0	0	0	0	1	0	0	0	0	0	0	0	0	0	0
Totals		25	12	72	34	38	4	5	1.5	8.0	0	1	0	0	0	0	2	0	0	0	0	0	0	0	0	0	0

	SINGLE-GAME	HIGHS: DEFENSIVE	
Total Tackles	8 vs. LSU, Nov 12, 2022	Forced Fumbles	1 vs. Western Caro., Sep 02, 2023
	6 at Texas A&M, Sep 24, 2022		1 vs. South Carolina, Sep 10, 2022
	6 at LSU, Nov 13, 2021	Tackles For Loss	1 vs. Missouri St., Sep 17, 2022
	5 vs. Western Caro., Sep 02, 2023		1 vs. South Carolina, Sep 10, 2022
	5 vs. Missouri St., Sep 17, 2022		1 at Georgia, Oct 02, 2021
Solo Tackles	4 vs. Western Caro., Sep 02, 2023		1 more at 1.
	3 vs. LSU, Nov 12, 2022	Interceptions	1 vs. Western Caro., Sep 02, 2023
	3 at Texas A&M, Sep 24, 2022		
	3 vs. South Carolina, Sep 10, 2022		
	2 vs. Alabama, Oct 01, 2022		
	2 more at 2.		
Sacks	1.0 vs. South Carolina, Sep 10, 2022		
	0.5 vs. Missouri St., Sep 17, 2022		

				2	02	3 Ga	ıme-	By-(Game	e Regi	ılar S	Seasc	n S	AT6	TIST	TIC	S (٩rk	ansa	s)								
						TA	CKL	ES			INT	ERCI	ΕPΤ	101	1S	(). F	UN	1B		S			N	ΛIS	C		
date	Opponent	p/s	TK	s	а	sk	yds	tfl	yds	QBH	NO	yds	lg	td	pd	ff	fr	td	yds	ΤK	s a	a f	f f	r	s	а	w/l	score
09/02	Western Caro.	S	5	4	1	0.0	0.0	0	0	0	1	0	0	0	0	1	0	0	0	0	0 () (0 ()	0	0	W	56-13
09/09	Kent St.	S	8	3	5	0.0	0.0	0	0	0	0	0	0	0	0	0	0	0	0	0	0 () (0 ()	0	0	W	28-6
2023 to	otals	2-2	13	7	6	0.0	0.0	0	0	0	1	0	0	0	0	1	0	0	0	0	0 () (0 ()	0	0	2-0	



2020, 2021, 2022 Fall SEC Academic Honor Roll

2023 (REDSHIRT SENIOR): Made three tackles, including a sack for a loss of four yards, and had a QB hurry in season opener vs. Western Carolina ... Had four tackles and a 0.5 tackle for a loss of a yard against Kent State.

2022 (REDSHIRT JUNIOR): Missed the entire season after enduring a knee injury near the end of spring practice.

2021 (REDSHIRT SOPHOMORE): Appeared in all 13 games totaling 24 tackles, three tackles for loss, one sack and one pass break-up ... Registered five games with multiple tackles ... According to Pro Football Focus, played in 262 snaps with 244 at defensive line and 18 on special teams ... Made a career high six tackles and 0.5 tackles for loss in season opening win over Rice (Sept. 4) ... Made one assisted stop and broke up one pass in win against Texas (Sept. 11) ... Collected four tackles in victory versus Georgia Southern (Sept. 18) ... Recorded one stop in win over Texas A&M (Sept. 25) ... Made two stops against Georgia (Oct. 2) ... Filed one assisted stop at Ole Miss (Oct. 09) ... Logged one solo stop against Auburn (Oct. 16) ... Finished with three tackles in win over UAPB (Oct. 23) ... Made first career sack in road victory over LSU (Nov. 13) ... Totaled one tackle for loss at Alabama (Nov. 20) ... Posted three assisted stops in win against Missouri (Nov. 26).

strong>REDSHIRT FRESHMAN (2020): Played in eight games and made one start against LSU (Nov. 21) ... Totaled 11 tackles (four solo) and one pass broken up ... Made two stops in the season opener and broke up a pass against Georgia (Sept. 26) ... Had one tackle at Texas A&M (Oct. 31) ... Totaled a career-high three tackles in the win against Tennessee (Nov. 7) ... Wrapped up one tackle at Florida (Nov. 14) ... Tied career-high with three stops against LSU (Nov. 21) ... Registered one tackle in the season finale against Alabama (Dec. 12) ... According to Pro Football Focus, played in 155 defensive and 10 special teams snaps ... Posted a season-best defensive game grade of 71.1 against Georgia ... Recorded three games with a tackling grade over 70.

FRESHMAN (2019): Did not play during the 2019 season.

HIGH SCHOOL: Three-star prospect by Rivals, 247Sports and ESPN ... Rated as the No. 30 defensive tackle in the country by Rivals ... Ranked No. 51 overall in the state of Texas by 247Sports ... Four-year varsity letterwinner at Mansfield Legacy High School in Mansfield, Texas ... Tallied 28 total tackles, eight for loss with four sacks, 15 quarterback hurries and a forced fumble in 2018 ... Invited to play in the Offense-Defense All-American Bowl on Dec. 31 ... Racked up 63 total tackles, 38 solo, with 14 for loss as a junior in 2017 ... Posted seven sacks with a forced fumble, helping the Broncos to a 10-3 overall record and a berth in the Texas High School Football 5A-II semifinals ... Had 66 tackles, 39 solo, with six for loss, all sacks, and seven QBH as a sophomore on the 11-3 state quarterfinal Mansfield Legacy squad ... CHOSE ARKANSAS OVER: Florida, Michigan State, Oklahoma State, Purdue, TCU, Texas, Texas Tech, Wisconsin and others.

PERSONAL: Taurean Carter (tour-ee-an) ... Born March 5, 2001 ... Son of Chantal Brown and Taurean Carter Sr. ... Has four siblings, Z'Kharyah, Anthony, Don and Natilya.

						Re	egul	ar Se	asoı	n Def	ensiv	e Sta	atistic	es													
							TA	CKLE	S			IN	ΓERC	EPT	ION	S	(). F	UM	В		5	T			MIS	C
DATE	Team	GP	GS	TK	s	a	tfl	yds	sk	yds	qbh	no	yds	lg	td	pd	ff	fr	td	yds	TK	s	а	ff	fr	S	а
2020	Arkansas	0	0	11	4	7	0	0	0.0	0.0	0	0	0	0	0	1	0	0	0	0	0	0	0	0	0	0	0
2021	Arkansas	13	0	24	6	18	2	3	1.0	2.0	0	0	0	0	0	1	0	0	0	0	0	0	0	0	0	0	0
2022	Arkansas	0	0	0	0	0	0	0	0.0	0.0	0	0	0	0	0	0	0	0	0	0	0	0	0	0	0	0	0
2023	Arkansas	2	2	7	2	5	1	1	1.0	4.0	0	0	0	0	0	0	0	0	0	0	0	0	0	0	0	0	0
Totals		15	2	42	12	30	3	4.5	2.0	6.0	0	0	0	0	0	2	0	0	0	0	0	0	0	0	0	0	0

SINGLE-GAME HIGHS: DEFENSIVE

Total Tackles 6 vs. Rice, Sep 04, 2021

4 vs. Ga. Southern, Sep 18, 2021 3 vs. Western Caro., Sep 02, 2023 3 vs. Missouri, Nov 26, 2021 3 vs. Ark.-Pine Bluff, Oct 23, 2021

Solo Tackles 2 vs. Western Caro., Sep 02, 2023

1 at LSU, Nov 13, 2021

1 vs. Ark.-Pine Bluff, Oct 23, 2021 1 vs. Auburn, Oct 16, 2021

...3 more at 1.

Sacks 1.0 vs. Western Caro., Sep 02, 2023

1.0 at LSU, Nov 13, 2021

Passes Defensed 1 vs. Texas, Sep 11, 2021

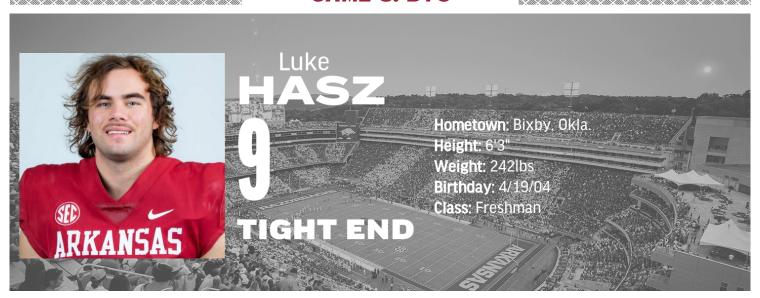
1 vs. Georgia, Sep 26, 2020

Tackles For Loss 1 vs. Western Caro., Sep 02, 2023

1 at LSU, Nov 13, 2021

1 vs. Ark.-Pine Bluff, Oct 23, 2021

				20	23 (ame-	Ву-(Game	e Regi	ılar S	Seasc	n S	STA	ΓIST	TICS	S (<i>F</i>	۱rk	ansa	s)							
					1	ACKL	ES			INT	ERCI	₽Ţ	101	IS	0). F	UM	IB		S	Г		MIS	SC		
date	Opponent	p/s	TK	s a	a s	k yds	tfl	yds	QBH	NO	yds	lg	td	pd	ff	fr	td	yds	ΤK	s a	a ff	fr	s	а	w/l	score
09/02	Western	S	3	2 1	1.	3 4.0	1	1	0	0	0	0	0	0	0	0	0	0	0	0 (0 (0	0	0	W	56-13
	Caro.																									
09/09	Kent St.	S	4	0 4	1 0.	0.0	0	0	0	0	0	0	0	0	0	0	0	0	0	0 (0 (0	0	0	W	28-6
2023 to	otals	2-2	7	2 !	5 1.	4.0	1	1	0	0	0	0	0	0	0	0	0	0	0	0 (0 (0	0	0	2-0	



2023 Shaun Alexander Freshman of the Year Preseason Watch List

2023 (FRESHMAN): Started in season opener vs. Western Carolina ... Had two receptions for 19 yards against the Catamounts ... Caught three passes for 26 yards vs. Kent State.

High School: Enrolled early at Arkansas in order to go through spring practice ... A consensus four-star prospect according to 247Sports, Rivals, ESPN and On3 ... No. 87 prospect in ESPN 300 rankings ... No. 182 prospect in Top247 rankings ... Rated the No. 2 player in Oklahoma and the No. 3 tight end in the country by ESPN ... No. 4 player in Oklahoma and the No. 9 tight end nationally according to 247Sports Composite ... Played for head coach Loren Montgomery at Bixby High School in Bixby, Okla. ... As a sophomore on varsity, recorded 32 catches for 703 yards (22.0 ypc) and nine touchdowns ... Also rushed for a pair of two-point conversions ... As a junior, hauled in 33 passes for 436 yards (13.2 ypc) and two touchdowns ... As a senior, tallied 35 receptions for 597 yards (17.1 ypc) and nine touchdowns ... Also rushed for a 17-yard touchdown and caught three two-point conversions ... CHOSE ARKANSAS OVER: Alabama, Baylor, Colorado, Florida State, Iowa State, Kansas, Kansas State, LSU, Miami (FL), Michigan, Michigan State, Missouri, Nebraska, Ohio State, Oklahoma, Oklahoma State, Ole Miss, Oregon, Penn State, South Carolina, TCU, Tennessee, Texas, Texas A&M, Texas Tech, USC, Utah and others.

Personal: Son of Darren and Stacy Hasz ... Has two siblings, Dylan and Jenna ... Twin brother, Dylan, is also a member of the Razorbacks' 2023 signing class ... Birthdate: April 19, 2004.

			Regula	ar Season	Rushing/R	eceiving	Statistic	cs				
				REC	EIVING				RUS	HING		
DATE Team	GP	GS	no.	yds.	avg.	lg	td	no.	yds.	avg.	lg	td
2023 Arkansas	2	2	5	45	9.0	14	0	0	0	0.0	0	0
Totals	2	2	5	45	9.0	14	0	0	0	0.0	0	0

				Regular	Season F	Return Sta	atistics					
			KICKOFF	RETURNS				P	UNT RETU	IRNS		
DATE	Team	ret.	yds.	avg.	lg	td	no.	fc	yds.	avg.	lg	td
2023	Arkansas	0	0	0.0	0	0	0	0	0	0.0	0	0
Totals		0	0	0.0	0	0	0	0	0	0.0	0	0

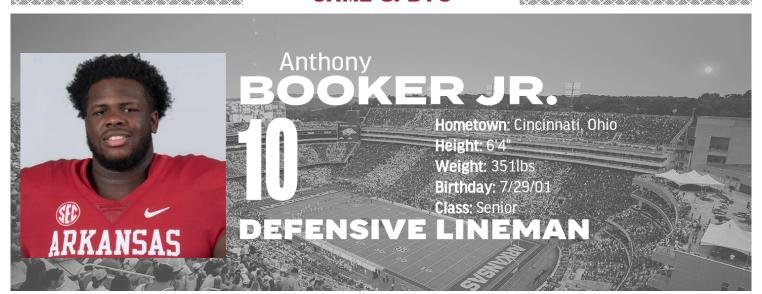
SINGLE-GAME HIGHS: RECEIVING

Receptions 2 vs. Western Caro., Sep 02, 2023

All-Purpose Yards 19 vs. Western Caro., Sep 02, 2023

Receiving Yards 19 vs. Western Caro., Sep 02, 2023

			2023	_	-Game Re EIVING	gular Se	ason ST	ATISTIC		as) HING			
date	Opponent	p/s	no.	yds.	avg.	lg	td	no.	yds.	avg.	lg	td w/l	score
09/02	Western Caro.	S	2	19	9.5	14	0	0	0	0.0	0	0 W	56-13
09/09	Kent St.	S	3	26	8.7	10	0	0	0	0.0	0	0 W	28-6
2023 to	otals	2-2	5	45	9.0	14	0	0	0	0.0	0	0 2-0	



At Maryland

2022 (REDSHIRT JUNIOR): Tallied a career-best two tackles for loss including an eight-yard sack vs. Rutgers (11/26)... Earned first start of his career at Wisconsin (11/5), matching career high with six tackles (two solo)... Notched first sack of career for a 15-yard loss and forced two fumbles at #4 Michigan (9/24)... Recorded a career-best six tackles (four solo) and a tackle for loss vs. SMU (9/17)... Tallied first career pass breakup in season opening win over Buffalo (9/3)

2021 (REDSHIRT SOPHOMORE): Appeared in 10 of 13 games ... Totaled nine tackles (seven solo) and one tackle for loss for two yards ... Secured tackle for loss in New Era Pinstripe Bowl vs. Virginia Tech (12/29) ... Posted two solo tackles vs. #8 Michigan (11/20) and Indiana (10/30) ... Tallied three tackles (two solo) vs. Kent State (9/25)

2020 (REDSHIRT FRESHMAN): Appeared in four of five games ... Totaled seven tackles (four solo) and 1.5 tackles for loss ... Posted one tackle in each of the Rutgers (12/12), Indiana (11/28) and Minnesota (10/30) games ... Had career day in season opener at Northwestern (10/24), tallying four tackles (two solo) and a team-best 1.5 tackles for loss.

2019 (FRESHMAN): Appeared in three games (Howard, 8/31; at #17 Minnesota, 10/26; #14 Michigan, 11/2) ... Tallied three tackles (two solo) and one tackle for loss ... Had an assisted tackle at #17 Minnesota (10/26) ... In career debut vs. Howard (8/31), recorded two tackles including one for loss.

HIGH SCHOOL: Consensus three-star recruit across all recruiting outlets ... Second-team all-state selection ... Cincinnati Enquirer Division II Defensive Player of the Year as a senior ... As a sophomore racked up 40 tackles and 3.5 sacks ... Chose Maryland over Rutgers, Pitt, Kentucky and Indiana.

PERSONAL: Son of Anthony and Marsha Booker ... Has three siblings: Aubrey, Ashley and Andrew ... Dad, Anthony, played football at Indiana State ('91) ... Was an Eagle Scout.

						Re	egul	ar Sea	ason	Defer	nsive	Stat	istics	S													
							TA	CKLE	S			IN	ΓERC	EPT	101	IS	(). F	UM	В		\$	T			MIS	SC
DATE	Team	GP	GS	TK	s	а	tfl	yds	sk	yds	qbh	no	yds	lg	td	pd	ff	fr	td	yds	TK	s	a	ff	fr	S	а
2019	Maryland	0	0	3	2	1	1	1	0.0	0.0	0	0	0	0	0	0	0	0	0	0	0	0	0	0	0	0	0
2020	Maryland	0	0	14	9	5	2	3	0.0	0.0	0	0	0	0	0	0	0	0	0	0	0	0	0	0	0	0	0
2021	Maryland	10	0	9	7	2	1	1	0.0	0.0	0	0	0	0	0	0	0	0	0	0	0	0	0	0	0	0	0
2022	Maryland	13	2	27	17	10	5	5	2.0	23.0	0	0	0	0	0	1	2	0	0	0	0	0	0	0	0	0	0
2023	Arkansas	2	0	2	1	1	1	1	0.5	0.0	0	0	0	0	0	0	0	0	0	0	0	0	0	0	0	0	0
Totals		25	2	55	36	19	10	11.5	2.5	23.0	0	0	0	0	0	1	2	0	0	0	0	0	0	0	0	0	0

SINGLE-GAME HIGHS: DEFENSIVE

Total Tackles 6 at Wisconsin, Nov 05, 2022

6 vs. SMU, Sep 17, 2022 3 at Penn St., Nov 12, 2022 3 vs. Kent St., Sep 25, 2021 2 vs. Ohio St., Nov 19, 2022

...5 more at 2.

Solo Tackles 5 vs. SMU, Sep 17, 2022

2 at Wisconsin, Nov 05, 20222 at Michigan, Sep 24, 20222 vs. Michigan, Nov 20, 2021

...3 more at 2.

Sacks 1.0 at Michigan, Sep 24, 2022

Passes Defensed Forced Fumbles Tackles For Loss

1 vs. Buffalo, Sep 03, 2022 2 at Michigan, Sep 24, 2022

1 vs. Western Caro., Sep 02, 20231 at Michigan, Sep 24, 20221 vs. SMU, Sep 17, 2022

...2 more at 1.

				2	02		me-l	1	Same	e Regu		Seaso ERC E								s)	S	ſ		MI	sc		
date	Opponent	p/s	TK	s	а	sk	yds	tfl	yds	QBH	NO	yds	lg	td	pd	ff	fr	td	yds	ΤK	s a	a f	fr	s	а	w/l	score
09/02	Western Caro.	Р	1	1	0	0.0	0.0	1	1	0	0	0	0	0	0	0	0	0	0	0	0 () (0	0	0	W	56-13
09/09	Kent St.	Р	1	0	1	0.5	0.0	0	0	0	0	0	0	0	0	0	0	0	0	0	0 () (0	0	0	W	28-6
2023 to	otals	2-0	2	1	1	0.5	0.0	1	1	0	0	0	0	0	0	0	0	0	0	0	0 () (0	0	0	2-0	



2023 (REDSHIRT SENIOR): Totaled two tackles and a PBU vs. Kent State.

At Baylor

2022 (REDSHIRT SENIOR): Earned Second-Team All-Big 12 honors from the Associated Press and Pro Football Network ... Also named Fourth-Team All-Big 12 by Phil Steele and earned honorable mention all-league honors from the league's coaches ... Played in all 13 games with 12 starts at the STAR position ... Played several early season games with a hard cast on his hand ... Finished the year ranked second on the team with 82 tackles, including 10 tackles for a loss and two sacks to go with three forced fumbles, one interception and four pass breakups ... Had two games with 10-plus tackles ... Opened the year with four stops and a breakup vs. Albany (9/3) ... Had four tackles and half a tackle for a loss at No. 21 BYU (9/10), also breaking up a pass ... Had nine tackles and forced a fumble in a win over Texas State (9/17) ... Went for seven stops and a tackle for a loss in a win at lowa State (9/24) ... Had seven tackles and 1.5 for a loss vs. No. 7 Oklahoma State (10/1) ... Finished with five tackles at West Virginia (10/13) ... Had four stops, including a sack and a pass breakup, in a win over Kansas (10/22) ... Had eight tackles, a tackle for a loss and an interception in a win at Texas Tech (10/29) ... Had seven tackles and a breakup in a win at Oklahoma (11/5) ... Totaled a season-best 11 tackles with two for a loss vs. No. 19 Kansas State (11/12) ... Had four tackles vs. No. 4 TCU (11/19) ... Recorded a 17-yard sack and forced two fumbles to go with 10 tackles at No. 23 Texas (11/25) ... Had two stops vs. Air Force in the Armed Forces Bowl (12/22) ... Was named preseason Fourth-Team All-Big 12 selection by Athlon.

2021 (REDSHIRT JUNIOR): Played 12 games starting the final eight games in 2021 ... Finished seventh on the team with 30 tackles ... Set a Sugar Bowl Record with a 96-yard interception return for a touchdown against Ole Miss ... Had one tackle in his season debut at Kansas (9/18) ... Notched six solo tackles including a tackle for loss and a pass breakup against lowa State (9/25) ... Recorded four solo tackles in his career-first start at Oklahoma State (10/2) ... Tallied five tackles against West Virginia (10/9) ... Had a pass breakup against BYU (10/16) ... Notched six tackles and a pass breakup against Texas (10/30) ... Recorded a pass breakup at TCU (11/6) ... Collected his first interception along with two tackles in an upset win over Oklahoma (11/13) ... Grabbed his second interception of the season and had one tackle at Kansas State (11/20) ... Made one tackle against Texas Tech (11/27) ... Contributed four tackles in a Big 12 Championship Game victory over Oklahoma State (12/4) ... Scored his career-first touchdown on the second-longest interception return in Baylor history (96 yards) against Ole Miss in the Sugar Bowl (1/1).

2020 (REDSHIRT SOPHOMORE): Played eight games, primarily on special teams ... Totaled three tackles on the year ... Made the first tackle of his Baylor career at Oklahoma (12/5) ... Tallied two tackles in the season finale vs. Oklahoma State (12/12).

At Butler CC

2019 (REDSHIRT FRESHMAN): Played one season at Butler (Kan.) Community College for coach Tim Schaffner ... Appeared in 13 games ... Helped team to 10-3 record and win over Trinity Valley CC in the Midwest Classic Bowl ... Tallied 70 tackles (52 solo) with three interceptions ... Added 3.0 tackles for loss and two forced fumbles ... Finished with 14 pass breakups ... Honorable Mention All-Jayhawk Conference ... Top game came on Aug. 31 against Snow College where he finished with eight tackles, an interception and a forced fumble ... Against Dodge City, totaled nine tackles with six solo stops, an interception and two pass breakups.

2018 (FRESHMAN): Redshirted 2018 season.

HIGH SCHOOL: Prepped at Laney High School in Wilmington, N.C. for coach Ashaad Yeoman ... Had 20 carries for 146 yards and two touchdowns as a senior ... Added 21 receptions for 349 yards and two touchdowns ... Three-star prospect ... No. 14 Junior College defensive back prospect according to 247Sports ... No. 123 on 247Sports' JUCO list ... No. 28 player in North Carolina ... ESPN's No. 15 junior college corner nationally ... Selected Baylor over Auburn.

PERSONAL: Son of Jocelyn Crawford.

					gular Sea tackles	son Com	parison: [Defensive	- BYU				r	nisc	
date	орр	w/l	gp/gs	tot	solo	asst	sack	yds.	int	tfl	pd	qbh	td	ff	fr
10/16/ 21	Bears vs. Cougars	W	Р	0	0	0	0.0	0.0	0	0	1	0	0	0	0
9/10/2 2	Bears @ Cougars	L	S	4	1	3	0.0	0.0	0	0	1	0	0	0	0
Totals		1/1	2/1	4	1	3	0.0	0.0	0	0	2	0	0	0	0

						Re	gula	r Sea	ason	Defe	nsive	Sta	tistic	S													
							TAC	CKLE	S			IN	TERC	EPT	101	IS	(). F	UM	В		S	T			MIS	SC
DATE	Team	GP	GS	TK	s	а	tfl	yds	sk	yds	qbh	no	yds	lg	td	pd	ff	fr	td	yds	ΤK	s	а	ff	fr	S	а
2020	Baylor	0	0	3	2	1	0	0	0.0	0.0	0	0	0	0	0	0	0	0	0	0	0	0	0	0	0	0	0
2021	Baylor	11	7	30	27	3	1	1	0.0	0.0	0	3	101	96	1	5	0	0	0	0	0	0	0	0	0	0	0
2022	Baylor	13	12	82	43	39	8	10	2.0	20.0	0	1	4	4	0	4	3	0	0	0	0	0	0	0	0	0	0
2023	Arkansas	2	2	5	3	2	0	0	0.0	0.0	0	0	0	0	0	1	0	0	0	0	0	0	0	0	0	0	0
Totals		26	21	120	75	45	9	11	2.0	20.0	0	4	105	96	1	10	3	0	0	0	0	0	0	0	0	0	0

	SINGLE-GAME H	IGHS: DEFENSIVE	
Total Tackles	11 vs. Kansas St., Nov 12, 2022	Forced Fumbles	1 vs. Texas St., Sep 17, 2022
	9 vs. Texas St., Sep 17, 2022	Tackles For Loss	2 vs. Kansas St., Nov 12, 2022
	8 at Texas Tech, Oct 29, 2022		1 at Texas Tech, Oct 29, 2022
	7 at Oklahoma, Nov 05, 2022		1 vs. Kansas, Oct 22, 2022
	7 vs. Oklahoma St., Oct 01, 2022		1 vs. Oklahoma St., Oct 01, 2022
	1 more at 7.		3 more at 1.
Solo Tackles	7 vs. Kansas St., Nov 12, 2022	Interceptions	1 at Texas Tech, Oct 29, 2022
	6 vs. lowa St., Sep 25, 2021		1 at Ole Miss, Jan 01, 2022
	5 at Texas Tech, Oct 29, 2022		1 at Kansas St., Nov 20, 2021
	5 vs. Texas, Oct 30, 2021		1 more at 1.
	4 vs. Oklahoma St., Oct 01, 2022		
	3 more at 4.		
Sacks	1.0 vs. Kansas, Oct 22, 2022		
Passes Defensed	1 at Oklahoma, Nov 05, 2022		
	1 vs. Kansas, Oct 22, 2022		
	1 at BYU, Sep 10, 2022		
	6 more at 1.		

				20)2		me-l	-		e Regu		Seaso ERC E								s)	S	T			MIS	SC		
date	Opponent	p/s	TK	s	a	sk	yds	tfl	yds	QBH	NO	yds	lg	td	pd	ff	fr	td	yds	TK	s	a	ff	fr	s	а	w/l	score
09/02	Western Caro.	S	3	2	1	0.0	0.0	0	0	0	0	0	0	0	0	0	0	0	0	0	0	0	0	0	0	0	W	56-13
09/09	Kent St.	S	2	1	1	0.0	0.0	0	0	0	0	0	0	0	1	0	0	0	0	0	0	0	0	0	0	0	W	28-6
2023 to	otals	2-2	5	3	2	0.0	0.0	0	0	0	0	0	0	0	1	0	0	0	0	0	0	0	0	0	0	0	2-0	



2023 (REDSHIRT SOPHOMORE): Reeled in four receptions for a team-high 83 yards and a touchdown in season opener vs. Western Carolina ... Caught first career touchdown pass - a 65-yard reception - on Arkansas' opening drive vs. the Catamounts ... Recorded two receptions for 31 yards vs. Kent State.

2022 (REDSHIRT FRESHMAN): Played in eight games, catching three passes for 49 yards ... Caught his first collegiate pass at BYU (Oct. 15), hauling in a two-yard reception ... Made his biggest impact to date as a Razorback in victory over Kansas (Dec. 28) in AutoZone Liberty Bowl, catching two passes for 47 yards, including a 30-yard pass ... Also added a two-point reception in second overtime of win vs. Jayhawks ... Contributed on special teams.

2021 (FRESHMAN): Redshirt during his first season ... Appeared in one game, making his collegiate debut against Georgia Southern (Sept. 18) and playing in seven offensive snaps ... Did not record any statistics.

HIGH SCHOOL: Rated a consensus three-star prospect by 247Sports, Rivals and ESPN ... Rated the No. 96 wide receiver in his class and the No. 96 overall player in Texas by 247Sports ... Played wide receiver and was a senior captain for head coach Claude Mathis at DeSoto High School ... As a senior, made 25 catches for 488 yards (19.5 ypc) and eight touchdowns ... Totaled three two-touchdown games against Lake Ridge, Midway and Waco ... As a junior, hauled in 28 receptions for 520 yards (18.6 ypc) and seven touchdowns ... Made three grabs for a career-high 137 yards and two touchdowns against Mansfield ... In his sophomore year, made 29 grabs for 276 yards (9.5 ypc) ... CHOSE ARKANSAS OVER: Illinois, Louisville, Northwestern, Oregon State, Houston and others.

				Regular Sea	son Comparis	son: Receiving	- BYU			
date	орр	w/l	gp/gs	rec	yds.	avg.	td	lg	tgts	yac
10/15/ 22	Razorbacks @ Cougars	W	Р	1	2	2.0	0	2	0	0
Totals		1/0	1/0	1	2	2.0	0	2	0	0

				Regula	ar Season	Rushing/R	eceiving	Statistic	s				
					REC	EIVING				RUS	HING		
DATE	Team	GP	GS	no.	yds.	avg.	lg	td	no.	yds.	avg.	lg	td
2021	Arkansas	1	0	0	0	0.0	0	0	0	0	0.0	0	0
2022	Arkansas	8	0	3	49	16.3	30	0	0	0	0.0	0	0
2023	Arkansas	2	2	5	114	22.8	65	1	0	0	0.0	0	0
Totals		11	2	8	163	20.4	65	1	0	0	0.0	0	0

ARKANSASRAZORBACKS.COM

				Regular	Season F	Return Sta	atistics					
			KICKOFF	RETURNS				F	UNT RETU	IRNS		
DATE	Team	ret.	yds.	avg.	lg	td	no.	fc	yds.	avg.	lg	td
2021	Arkansas	0	0	0.0	0	0	0	0	0	0.0	0	0
2022	Arkansas	0	0	0.0	0	0	0	0	0	0.0	0	0
2023	Arkansas	0	0	0.0	0	0	0	0	0	0.0	0	0
Totals		0	0	0.0	0	0	0	0	0	0.0	0	0

SINGLE-GAME HIGHS: RECEIVING

Receptions 3 vs. Western Caro., Sep 02, 2023

1 at BYU, Oct 15, 2022

Receiving Yards 83 vs. Western Caro., Sep 02, 2023

2 at BYU, Oct 15, 2022

Receiving Average 27.7 vs. Western Caro., Sep 02, 2023

Receiving TDs 1 vs. Western Caro., Sep 02, 2023 All-Purpose Yards 83 vs. Western Caro., Sep 02, 2023

2 at BYU, Oct 15, 2022

			2023		-Game Req EIVING	gular Sea	ason ST	ATISTIC		as) HING			
date	Opponent	p/s	no.	yds.	avg.	lg	td	no.	yds.	avg.	lg	td w/l	score
09/02	Western Caro.	S	3	83	27.7	65	1	0	0	0.0	0	0 W	56-13
09/09	Kent St.	S	2	31	15.5	31	0	0	0	0.0	0	0 W	28-6
2023 to	otals	2-2	5	114	22.8	65	1	0	0	0.0	0	0 2-0	



2023 (SOPHOMORE): Made first start as a Razorback in season opener vs. Western Carolina, carding six stops (four solo), including 0.5 tackle for a loss of one yard ... Had a tackle vs. Kent State.

At Georgia

2022 (FRESHMAN): Redshirt season ... Played in three games as a true freshman but did not record any stats ... Made his collegiate debut against Samford (Sept. 10).

HIGH SCHOOL: Played for head coach O.J. Small at Riverside High School in Jacksonville, Fla. ... Selected to play in 2022 Under Armour All-American Game ... 247Sports.com four-star prospect ... Ranked as the No. 8 cornerback prospect nationally, the No. 8 prospect in Florida and the No. 66 prospect nationally ... PrepStar Magazine five-star prospect, No. 5 CB prospect, No. 3 prospect in Florida and No. 18 prospect nationally ... ESPN.com four-star prospect, No. 3 CB prospect, No. 5 prospect in Florida and No. 20 prospect nationally ... Rivals.com five-star prospect, No. 2 CB prospect, No. 2 prospect in Florida and No. 10 prospect nationally ... Helped lead Riverside HS to a 10-2 record and FHSAA Class 6A regional semifinals in his 2021 senior season ... Finished his senior season with Generals with 28 total tackles, 21 solo tackles, with seven passes defended and four interceptions ... Registered 18 tackles, 15 solo stops, with six passes defended and three interceptions in 2020 junior season ... Notched 47 total tackles, 37 solo and 11 assists in 2019 sophomore season ... Posted 27 tackles, 24 solo, with six passes defended and seven interceptions in 2018 freshman season.

							Reg	ular (Seas	on De	efensi	ive S	tatist	ics													
							T/	ACKL	ES.			IN	TERC	EPT	ION	S	(). F	UM	В		5	ST			MIS	C
DATE	Team	GP	GS	TK	s	а	tfl	yds	sk	yds	qbh	no	yds	lg	td	pd	ff	fr	td	yds	TK	s	а	ff	fr	S	а
2022	Georgia	2	0	0	0	0	0	0	0.0	0.0	0	0	0	0	0	0	0	0	0	0	0	0	0	0	0	0	0
2023	Arkansas	2	2	7	4	3	0	0	0.0	0.0	0	0	0	0	0	0	0	0	0	0	0	0	0	0	0	0	0
Totals		4	2	7	4	3	0	0.5	0.0	0.0	0	0	0	0	0	0	0	0	0	0	0	0	0	0	0	0	0

SINGLE-GAME HIGHS: DEFENSIVE

Total Tackles 6 vs. Western Caro., Sep 02, 2023 Solo Tackles 4 vs. Western Caro., Sep 02, 2023

				20)2:		me-l CKL			e Regi		Seaso ERCE								s)	S	T			MIS	C		
date	Opponent	p/s	TK	s	a	sk	yds	tfl	yds	QBH	NO	yds	lg	td	pd	ff	fr	td	yds	ΤK	s	a	ff	fr	s	а	w/l	score
09/02	Western Caro.	S	6	4	2	0.0	0.0	0	0	0	0	0	0	0	0	0	0	0	0	0	0	0	0	0	0	0	W	56-13
09/09	Kent St.	S	1	0	1	0.0	0.0	0	0	0	0	0	0	0	0	0	0	0	0	0	0	0	0	0	0	0	W	28-6
2023 to	otals	2-2	7	4	3	0.0	0.0	0	0	0	0	0	0	0	0	0	0	0	0	0	0	0	0	0	0	0	2-0	



2023 (REDSHIRT FRESHMAN): Caught two passes for 15 yards in season opener vs. Western Carolina ... Was Arkansas' primary punt and kickoff returner ... Returned two punts for 51 yards, including a 39-yard long return ... Totaled 46 yards after returning two kickoffs ... Tallied a team-best 111 all-purpose yards in Week 1.

2022 (FRESHMAN): Redshirted in first season.

HIGH SCHOOL: Consensus four-star prospect by 247Sports, Rivals and ESPN ... Member of Rivals250, coming in as the No. 159 overall prospect in the nation ... Top-rated prospect in the state of Arkansas and No. 29 wide receiver according to 247Sports ... No. 1 overall prospect in Arkansas and No. 24 wide receiver in the country by Rivals ... Played wide receiver for head coach and former Arkansas QB Casey Dick at Fayetteville High School ... 172 receptions for 3,261 yards and 25 touchdowns during his high school career, including 100 catches for a nation-leading 1,908 yards and 17 touchdowns as a senior for state runner-up Bulldogs ... Totaled six rushing attempts for 157 yards and three touchdowns on the ground in his career ... Also returned kickoffs, accumulating 484 total return yards (24.2 avg.) with one kickoff return touchdown during his high school career ... Competed in track & field at Fayetteville, checking in as the No. 4 prospect in the nation for the 2022 class by MileSplit ... Named 2021-22 Gatorade Arkansas Boys Track & Field Player of the Year ... CHOSE ARKANSAS OVER: Auburn, Baylor, Cincinnati, Colorado, Florida State, Oregon and others.

PERSONAL: Son of Mario and Dahlia Sategna ... Has one sister, Isabella ... Born July 11, 2003.

				Regula	ar Season	Rushing/R	eceiving	Statistic	cs				
					REC	EIVING				RUS	HING		
DATE	Team	GP	GS	no.	yds.	avg.	lg	td	no.	yds.	avg.	lg	td
2022	Arkansas	4	0	2	12	6.0	10	0	0	0	0.0	0	0
2023	Arkansas	2	0	2	14	7.0	13	0	0	0	0.0	0	0
Totals		6	0	4	26	6.5	13	0	0	0	0.0	0	0

				ricgulai	Seasonii	teturii ot	atiotics					
			KICKOFF	RETURNS					PUNT RET	JRNS		
DATE	Team	ret.	yds.	avg.	lg	td	no.	fc	yds.	avg.	lg	td
2022	Arkansas	0	0	0.0	0	0	0	0	0	0.0	0	0
2023	Arkansas	0	63	0.0	28	0	3	0	59	19.7	39	0
Totals		0	63	0.0	28	0	3	0	59	19.7	39	0

Regular Season Return Statistics

SINGLE-GAME HIGHS: RUSHING/RECEIVING

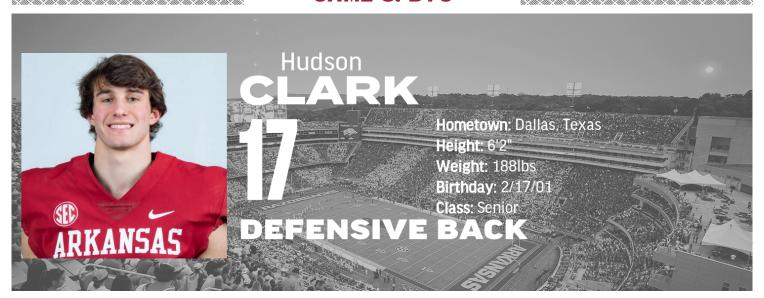
Receptions Receiving Yards All-Purpose Yards 1 at Auburn, Oct 29, 2022 10 at Auburn, Oct 29, 2022 111 vs. Western Caro., Sep 02, 2023

10 at Auburn, Oct 29, 2022

Kickoff Return Yards 46 vs. Western Caro., Sep 02, 2023
Punt Return Yards 51 vs. Western Caro., Sep 02, 2023
Punt Returns 2 vs. Western Caro., Sep 02, 2023

			2023		Game Re EIVING	gular Se	ason ST	ATISTIC		as) HING			
date	Opponent	p/s	no.	yds.	avg.	lg	td	no.	yds.	avg.	lg	td w/l	score
09/02	Western Caro.	Р	2	14	7.0	13	0	0	0	0.0	0	0 W	56-13
09/09	Kent St.	Р	0	0	0.0	0	0	0	0	0.0	0	0 W	28-6
2023 to	otals	2-0	2	14	7.0	13	0	0	0	0.0	0	0 2-0	

					y-Game F RETUR		Seasor	n STAT		(Arkans UNT RE				
date	Opponent	p/s	ret	yds	avg	lg	td	no	fc	yds	avg	lg	td w/l	score
09/02	Western Caro.	Р	0	46	0.0	28	0	2	0	51	25.5	39	0 W	56-13
09/09	Kent St.	Р	0	17	0.0	17	0	1	0	8	8.0	8	0 W	28-6
2023 to	otals	2-0	0	63	0.0	28	0	3	0	59	19.7	39	0 2-0	



2023 NFF Hampshire Honor Society Member

2022 First-Team All-SEC (USA Today)

2022 Burlsworth Trophy Nominee

2022 Jim Thorpe Award Player of the Week

2022 Fall Dean's List - Walton College of Business

2020 SEC Freshman of the Week

2020 Jim Thorpe Award Player of the Week

2020, 2021, 2022 Fall SEC Academic Honor Roll

2023 (REDSHIRT SENIOR): Compiled two solo stops, including one tackle for a loss of five yards, and intercepted a pass in season opening win vs. Western Carolina ...Part of a Razorback defense that picked off four passes vs. the Catamounts.

2022 (REDSHIRT JUNIOR): Posted career bests in games (13), starts (10) and tackles (67) while seeing playing time and starting in multiple positions in the secondary while earning first-team All-SEC honors from USA Today ... Former walk-on nominated for Burlsworth Trophy ... His 67 tackles ranked fourth on the team with his 11 pass breakups leading the team ... His two forced fumbles and two fumble recoveries were tied for the team lead ... Made three tackles, forced a fumble and broke up a pass in season-opening win over Cincinnati (Sept. 3) ... Recovered a fumble and made three tackles with pass breakup in win over South Carolina (Sept. 10) ... Broke up a pass and made one tackle vs. Texas A&M (Sept. 24) ... Recorded his first tackle for loss of the season against Alabama (Oct. 1) to go with three stops and a forced fumble ... Saw his first significant action at safety at Mississippi State (Oct. 18), making eight tackles and break up three passes ... Enjoyed a monster performance in win at BYU (Oct. 15), earning SEC Defensive Player of the Week and Paycom Jim Thorpe Award Player of the Week honors after recording a career-best 11 tackles, recovering a fumble and picking off a pass to set up a touchdown before halftime ... Made four tackles, including one for loss, in win at Auburn (Oct. 29) ... Recorded seven tackles vs. Liberty (Nov. 5) ... Broke up a pair of passes and made nine tackles vs. LSU (Nov. 12) ... Notched eight stops in win over Ole Miss (Nov. 19) ... Logged a career-best two tackles for loss as part of his four stops at Missouri (Nov. 25) ... Made four tackles in AutoZone Liberty Bowl victory vs. Kansas (Dec. 28).

2021 (REDSHIRT SOPHOMORE): Played in 12 games with four starts ... Finished with 22 tackles, one tackle for loss and one pass breakup ... According to Pro Football Focus, played in 545 snaps with 392 on defense and 153 on special teams ... Recorded nine games with at least one tackleTotaled five games with multiple tackles ... Recorded one assisted stop in win over Texas (Sept. 11) ... Logged one solo tackle in win against Texas A&M (Sept. 25) ... Registered two stops at Georgia (Oct. 2) ... Made one solo tackle at Ole Miss (Oct. 9) ... Logged first start of the season against Auburn, filing three tackles against the Tigers (Oct. 16) ... Carded his second game of the season with three tackles in win over Mississippi State (Nov. 6) ... Recorded one solo stop in road victory at LSU (Nov. 13) ... Tied his career high in tackles with seven and a tackle for loss in win over Missouri (Nov. 26) ... Finished with three tackles and a pass breakup in Outback Bowl win against Penn State (Jan. 1).

2020 (REDSHIRT FRESHMAN): Played in eight games and made seven starts at cornerback as a walk-on ... Team's fifth-leading tackler, posting 47 stops (32 solo) and tied for the team lead making three interceptions ... Tied for fifth on the team breaking up three passes ... Saw his first collegiate action in the win at Mississippi State (Oct. 3), playing 49 snaps and making two

tackles ... Earned his first career start the following week at Auburn (Oct. 10), making seven tackles, all solo, with a pass broken up ... Turned in a career performance against Ole Miss (Oct. 17), registering five tackles and three interceptions in the win ... He tied the school record for second-most picks in a single-game and tied for third in the SEC record book ... First freshman in Arkansas history to intercept three passes in the same game and first SEC freshman since Mississippi State's Darren Williams in 2003 against Troy ... Earned SEC co-Freshman of the Week, Jim Thorpe Award Player of the Week and PFF College MVP for his performance against the Rebels ... Registered nine tackles at Texas A&M (Oct. 31), wrapping up seven solo stops ... Broke up his second pass of the year and made three tackles in the win over Tennessee (Nov. 7) ... Logged seven tackles at Florida (Nov. 14) ... Totaled first double-digit tackle game, making a career-high 10 stops with his first career tackle for loss at Missouri (Dec. 5) ... Did not play in the season finale against Alabama (Dec. 12) ... During the season, head coach Sam Pittman announced on SEC Network that Clark will receive a scholarship in January ... According to Pro Football Focus, saw action in 592 defensive and 53 special teams snaps ... Recorded a season-high defensive grade of 81.7 against Ole Miss.

2019 (FRESHMAN): Did not play during the 2019 season.

HIGH SCHOOL: Four-year letterwinner at Highland Park High School in Dallas, Texas, winning three 5A state championships ... First team all-state selection as a senior and first team all-district all-district as a senior and junior ... 31-1 as a varsity starter for his career, losing only his first start ... Tabbed academic all-state in 2015 and 2016 ... Team captain as a senior for the Scots, helping the team to a spotless 16-0 record and the program's third consecutive 5A State Championship ... Finished the year with 40 tackles, 31 solo, three for loss and nine interceptions ... Earned Dave Campbell's Texas Football Player to Watch and Dallas Morning News Player of the Week in senior season ... Posted 55 total stops as a junior in 2017, with 46 unassisted, along with 14 passes defended, two interceptions, two fumbles recovered and a fumble forced, pushing Highland Park to a 15-1 overall mark ... A three-sport athlete, also lettering in basketball and track and field as a junior and senior.

PERSONAL: Born Feb. 17, 2001 ... Son of Travis and Jennifer Clark, both graduates of the University of Arkansas ... Dad, Travis, works for the Dallas Cowboys as Senior Director of Suites & Events ... Grandfather, Ronnie Clark, is in the Arkansas High School Coaches Association Hall of Fame after a 27-year tenure as head football coach of Berryville ... Graduated Magna Cum Laude in the Fall of 2022 with a degree in finance and a minor in marketing ... Pursuing his MBA in finance at the Walton College of Business.

			Re	gular Sea	son Com	parison: [)efensive	- BYU						
				tackles								1	nisc	
date opp	w/l	gp/gs	tot	solo	asst	sack	yds.	int	tfl	pd	qbh	td	ff	fr
10/15/ Razorbacks 22 @ Cougars		S	11	4	7	0.0	0.0	1	0	0	0	0	0	0
Totals	1/0	1/1	11	4	7	0.0	0.0	1	0	0	0	0	0	0

						Reg	gula	r Sea	son	Defe	ensive	e Sta	itistic	s													
						•	TAC	KLE	S			IN	TERC	EPT	ION	IS	(). F	UM	В		S	Т			MIS	SC
DATE	Team	GP	GS	TK	s	а	tfl	yds	sk	yds	qbh	no	yds	lg	td	pd	ff	fr	td	yds	TK	s	а	ff	fr	S	а
2020	Arkansas	0	0	47	32	15	1	1	0.0	0.0	0	3	18	18	0	3	0	0	0	0	0	0	0	0	0	0	0
2021	Arkansas	12	4	22	9	13	1	1	0.0	0.0	0	0	0	0	0	1	0	0	0	0	0	0	0	0	0	0	0
2022	Arkansas	13	10	67	33	34	4	4	0.0	0.0	0	1	0	0	0	11	2	2	0	-5	0	0	0	0	0	0	0
2023	Arkansas	2	0	3	2	1	1	1	0.0	0.0	0	1	0	0	0	0	0	0	0	0	0	0	0	0	0	0	0
Totals		27	14	139	76	63	7	7	0.0	0.0	0	5	18	18	0	15	2	2	0	-5	0	0	0	0	0	0	0

	SINGLE-GAME F	IIGHS: DEFENSIVE	
Total Tackles	11 at BYU, Oct 15, 2022	Fumble Recoveries	1 at BYU, Oct 15, 2022
	9 vs. LSU, Nov 12, 2022		1 vs. South Carolina, Sep 10, 2022
	8 vs. Ole Miss, Nov 19, 2022	Tackles For Loss	1 vs. Western Caro., Sep 02, 2023
	8 at Mississippi St., Oct 08, 2022		1 at Auburn, Oct 29, 2022
	7 vs. Liberty, Nov 05, 2022		1 vs. Alabama, Oct 01, 2022
	2 more at 7.		1 more at 1.
Solo Tackles	7 at Auburn, Oct 10, 2020	Interceptions	3 vs. Ole Miss, Oct 17, 2020
	4 at Auburn, Oct 29, 2022		1 vs. Western Caro., Sep 02, 2023
	4 at BYU, Oct 15, 2022		1 at BYU, Oct 15, 2022
	3 vs. Ole Miss, Nov 19, 2022	Interception Return Yard	s 18 vs. Ole Miss, Oct 17, 2020
	3 vs. LSU, Nov 12, 2022		
	2 more at 3.		
Passes Defensed	3 at Mississippi St., Oct 08, 2022		
	2 vs. LSU, Nov 12, 2022		
	1 at Auburn, Oct 29, 2022		
	1 at Texas A&M, Sep 24, 2022		
	1 vs. Missouri St., Sep 17, 2022		
	4 more at 1.		
Forced Fumbles	1 vs. Alabama, Oct 01, 2022		

				2	02		ıme-l CKL	- 1		e Regu		Seaso ERC I								s)	S	Γ		М	ISC		
date	Opponent	p/s	TK	s	a	sk	yds	tfl	yds	QBH	NO	yds	lg	td	pd	ff	fr	td	yds	TK	s	a f	f fi		6	w/l	score
09/02	Western Caro.	Р	2	2	0	0.0	0.0	1	1	0	1	0	0	0	0	0	0	0	0	0	0	0) (() (W	56-13
09/09	Kent St.	Р	1	0	1	0.0	0.0	0	0	0	0	0	0	0	0	0	0	0	0	0	0	0) (() (W	28-6
2023 to	otals	2-0	3	2	1	0.0	0.0	1	1	0	1	0	0	0	0	0	0	0	0	0	0	0) (() (2-0	

1 vs. Cincinnati, Sep 03, 2022



2023 (REDSHIRT SOPHOMORE): Made five stops in season opener vs. Western Carolina ... Posted five tackles, including a sack for a loss of six yards, against Kent State.

2022 (REDSHIRT FRESHMAN): Produced an outstanding season, earning Second-Team Freshman All-American from College Football News and The Athletic and Freshman All-SEC honors from the league's coaches ... Played in all 13 games, starting the final two games of the season, making 62 tackles along with eight tackles for loss, four sacks, one forced fumble and one fumble recovery... His eight tackles for loss ranked third on the team with his four sacks ranking fourth on the squad ... Made five tackles in season-opening win over Cincinnati (Sept. 3) ... Followed up with a career-best two tackles for loss, including a sack, as part of a five-tackle performance with a forced fumble and fumble recovery in South Carolina (Sept. 10) victory ... Picked up two more tackles in win over Missouri State (Sept. 17) ... Made one stop vs. Texas A&M (Sept. 24) and added two more vs. Alabama (Oct. 1) ... Recorded five stops at Mississippi State (Oct. 8) ... Logged three tackles, including a tackle for loss, at BYU (Oct. 15) ... Notched his second sack of the season in win at Auburn (Oct. 29) as part of a five-tackle game ... Made two tackles vs. Liberty (Nov. 5) ... Matched his career-best with two tackles for loss and set a career-high with a pair of sacks vs. LSU (Nov. 12) ... Recorded a TFL for the second straight game, making seven stops in win over Ole Miss (Nov. 19) ... Earned his first career start and made it three straight games with a tackle for loss at Missouri (Nov. 25), led the team with nine tackles ... Collected a career-high 12 tackles in AutoZone Liberty Bowl victory over Kansas (Dec. 28).

2021 (FRESHMAN): Redshirted during his first season ... Appeared in four games, seeing time against Georgia Southern (Sept. 18), against UAPB (Oct. 23), against Missouri (Nov. 26) and against Penn State (Jan. 1) in the Outback Bowl win ... Made first collegiate appearance against Georgia Southern ... Credited with his first career tackle and tackle for loss against UAPB.

HIGH SCHOOL: Rated a consensus three-star prospect by 247Sports, Rivals and ESPN ... Rated the No. 22 inside linebacker in his class ... Ranked the No. 61 player in Georgia by Rivals ... Played linebacker and running back for head coach Brad Barber at Crisp County High School ... As a senior, made 91 total tackles in 11 games and added 20.0 tackles for loss and 2.5 sacks ... Also forced one fumble and blocked one punt ... Offensively, rushed eight times for 67 yards (8.4 ypc) and a touchdown and made four grabs for 57 yards (14.3 ypc) and a touchdown ... As a junior, made 157 tackles with 10.0 tackles for loss and 4.5 sacks, leading Crisp County to an 11-4 record ... He also rushed 13 times for 113 yards (8.7 ypc) and three touchdowns and also made 10 catches for 112 yards (11.2 ypc) and two touchdowns ... As a sophomore, recorded 92 tackles, 12.0 tackles for loss and 6.5 sacks, while reaching the state championship game ... CHOSE ARKANSAS OVER: Nebraska, Cincinnati, Louisville, Tennessee and others.

PERSONAL: Born Nov. 4, 2002 ... Son of Velieka and Chris Paul Sr. ... Father is a United States Navy veteran ... Has six older sisters and one younger brother.

					~	son Com	parison: [Defensive	- BYU						
					tackles								1	nisc	
date	орр	w/l	gp/gs	tot	solo	asst	sack	yds.	int	tfl	pd	qbh	td	ff	fr
10/15/ 22	Razorbacks @ Cougars	W	Р	3	2	1	0.0	0.0	0	1	0	0	0	0	0
Totals		1/0	1/0	3	2	1	0.0	0.0	0	1	0	0	0	0	0

						Re	egul	ar Se	easo	n Defe	ensive	Sta	tistic	S													
							TA	CKL	ES			IN ⁻	TERC	EPT	ION	IS	(). F	UM	В		\$	T			MIS	SC
DATE	Team	GP	GS	ΤK	s	а	tfl	yds	sk	yds	qbh	no	yds	lg	td	pd	ff	fr	td	yds	TK	s	а	ff	fr	s	а
2021	Arkansas	4	0	1	0	1	0	0	0.0	0.0	0	0	0	0	0	0	0	0	0	0	0	0	0	0	0	0	0
2022	Arkansas	13	2	62	38	24	8	8	4.0	31.0	0	0	0	0	0	0	1	1	0	0	0	0	0	0	0	0	0
2023	Arkansas	2	0	10	4	6	0	1	1.0	6.0	0	0	0	0	0	0	0	0	0	0	0	0	0	0	0	0	0
Totals		19	2	73	42	31	8	9.5	5.0	37.0	0	0	0	0	0	0	1	1	0	0	0	0	0	0	0	0	0

SINGLE-GAME HIGHS: DEFENSIVE

Total Tackles 7 vs. Ole Miss, Nov 19, 2022

5 vs. Western Caro., Sep 02, 2023

5 at Auburn, Oct 29, 2022

5 at Mississippi St., Oct 08, 2022

...2 more at 5.

Solo Tackles 5 vs. Ole Miss, Nov 19, 2022

5 vs. South Carolina, Sep 10, 2022

4 at Auburn, Oct 29, 2022 3 vs. LSU, Nov 12, 2022

3 at Mississippi St., Oct 08, 2022

Sacks 2.0 vs. LSU, Nov 12, 2022

1.0 at Auburn, Oct 29, 2022

1.0 vs. South Carolina, Sep 10, 2022

Forced Fumbles
Fumble Recoveries
Tackles For Loss

1 vs. South Carolina, Sep 10, 2022

Fumble Recoveries 1 vs. South Carolina, Sep 10, 2022

2 vs. LSU, Nov 12, 2022

2 vs. South Carolina, Sep 10, 20221 vs. Ole Miss, Nov 19, 2022

1 at Auburn, Oct 29, 2022

...1 more at 1.

				20)2:		me-l CKL	- 1		Regu		Seaso ERC E								s)	S1			MI	sc		
date	Opponent	p/s	TK	s	a	sk	yds	tfl	yds	QBH	NO	yds	lg	td	pd	ff	fr	td	yds	ΤK	s a	ı fi	fr	S	a	w/l	score
09/02	Western Caro.	Р	5	1	4	0.0	0.0	0	0	0	0	0	0	0	0	0	0	0	0	0	0 () (0	0	0	W	56-13
09/09	Kent St.	Р	5	3	2	1.0	6.0	0	1	0	0	0	0	0	0	0	0	0	0	0	0 () (0	0	0	W	28-6
2023 to	otals	2-0	10	4	6	1.0	6.0	0	1	0	0	0	0	0	0	0	0	0	0	0	0 () (0	0	0	2-0	



2023 (REDSHIRT JUNIOR): Started in season opening win vs. Western Carolina, totaling a team-high eight stops (four solo), including 1.5 tackles for a loss of eight yards, and broke up a pass ... Led all Razorbacks and tallied a career high 12 tackles with 2.0 tackles for a loss of eight yards and a sack vs. Kent State.

At Cincinnati

2022 (REDSHIRT SOPHOMORE): Breakout redshirt season for the Bearcats ... Third on the team with 70 total tackles and second with 6.5 tackles for loss to go along with two sacks... Appeared in all 13 games, rotating with the first team at linebacker ... Filed a half-tackle for loss in each of first three games ... Opened the season with seven stops (five solo) and a half-tackle for loss at Arkansas (Sept. 3) ... Recorded nine tackles, a half-tackle for a loss of one yard and a quarterback hurry vs. Kennesaw State (Sept. 10) ... Made three stops and a half-tackle for loss vs. Indiana (Sept. 24) ... Had seven tackles (three solo) and two sacks for a loss of 17 yards at SMU (Oct. 22) Tallied five tackles against Navy (Nov. 5) and six stops against ECU (Nov. 11) ... Made six tackles, including two tackles for a loss of two yards, at Temple (Nov. 19) ... Notched a career high 11 tackles against Tulane (Nov. 25) ... Capped season with eight tackles and one tackle for a loss of a yard against Louisville (Dec. 17) in the Wasabi Fenway Bowl.

2021 (REDSHIRT FRESHMAN): Appeared in 12 games with one start ... Tallied 23 tackles (nine solo), a half-sack and a quarterback hurry on the year ... Compiled two tackles in back-to-back games against Miami (Sept. 4) and Murray State (Sept. 11) to open the season ... Made a solo stop vs. Indiana (Sept. 18) ... Had career-high seven stops against UCF (Oct. 16) ... In first career career start against Tulane (Oct. 30), had four tackles and a half-sack ... Finished with three stops against Houston (Dec. 4) in the AAC Championship... Appeared in College Football Playoff Semifinals against No. 1 Alabama (Dec. 31) at the 86th Goodyear Cotton Bowl Classic.

2020 (FRESHMAN): Redshirt season ... Saw action in four games as a true freshman ... Made his collegiate debut against Austin Peay (Sept. 19) ... Totaled two tackles, with one stop apiece against Austin Peay and USF (Oct. 3).

HIGH SCHOOL: Four-star recruit out of Cincinnati's Princeton High School ... Ranked as the No. 5 recruit in Ohio by 247sports.com and the No. 22 outside linebacker nationally ... Had 73 tackles, including 46 solo, as a senior ... Finished with 6.5 sacks, one forced fumble, one fumble recovery and one interception during 2019 season ... Chose Cincinnati over Michigan State, Tennessee, Kentucky, LSU, Maryland and Louisville.

						Re	gula	ar Sea	son	Defer	sive	Stati	istics														
							TA	CKLE	S			IN ⁻	ΓERC	EP1	101	IS	C). F	UM	В		S	T			MIS	SC
DATE	Team	GP	GS	TK	S	a	tfl	yds	sk	yds	qbh	no	yds	lg	td	pd	ff	fr	td	yds	ΤK	s	а	ff	fr	S	a
2020	Cincinnati	0	0	2	0	2	0	0	0.0	0.0	0	0	0	0	0	0	0	0	0	0	0	0	0	0	0	0	0
2021	Cincinnati	9	0	23	9	14	0	0	0.5	3.0	0	0	0	0	0	0	0	0	0	0	0	0	0	0	0	0	0
2022	Cincinnati	13	0	70	25	45	4	6	2.0	17.0	0	0	0	0	0	0	0	0	0	0	0	0	0	0	0	0	0
2023	Arkansas	2	2	20	7	13	2	3	1.5	8.0	0	0	0	0	0	1	0	0	0	0	0	0	0	0	0	0	0
Totals		24	2	115	41	74	6	10.5	4.0	28.0	0	0	0	0	0	1	0	0	0	0	0	0	0	0	0	0	0

SINGLE-GAME HIGHS: DEFENSIVE

Total Tackles 9 vs. Kennesaw St., Sep 10, 2022

8 vs. Western Caro., Sep 02, 2023

7 at SMU, Oct 22, 2022

7 at Arkansas, Sep 03, 2022

7 vs. UCF, Oct 16, 2021

Solo Tackles 5 at Arkansas, Sep 03, 2022

4 vs. Western Caro., Sep 02, 2023

3 at Temple, Nov 19, 2022 3 at SMU, Oct 22, 2022

3 at Tulane, Oct 30, 2021

...1 more at 3.

Sacks 2.0 at SMU, Oct 22, 2022

0.5 at Tulane, Oct 30, 2021

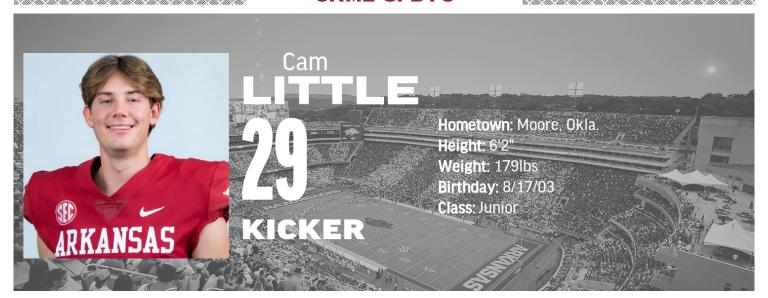
Passes Defensed 1 vs. Western Caro., Sep 02, 2023

Tackles For Loss 2 at SMU, Oct 22, 2022

1 vs. Western Caro., Sep 02, 2023

1 at Temple, Nov 19, 2022

				2	023	Gai	ne-B	y-G	ame	Regul	ar S	easoi	n S	TAT	IST	ICS	S (A	۱rka	ansa	s)							
						TA	CKLI	ES			INT	ERC	₽Ţ	101	IS	(). F	UN	1B		S	T		M	SC		
date	Opponent	p/s	TK	s	a	sk	yds	tfl	yds	QBH	NO	yds	lg	td	pd	ff	fr	td	yds	TK	s	a f	f fr	s	a	w/l	score
09/02	Western Caro.	S	8	4	4	0.0	0.0	1	1	0	0	0	0	0	1	0	0	0	0	0	0	0 (0 (0	0	W	56-13
09/09	Kent St.	S	12	3	9	1.5	8.0	1	2	0	0	0	0	0	0	0	0	0	0	0	0	0 (0 (0	0	W	28-6
2023 to	otals	2-2	20	7	13	1.5	8.0	2	3	0	0	0	0	0	1	0	0	0	0	0	0	0 (0 (0	0	2-0	



2023 Wuerffel Trophy Watch List

2023 Preseason Fourth-Team All-SEC (Athlon)

2023 Preseason Fourth-Team All-SEC (Phil Steele)

2022 Preseason Third-Team All-SEC (Phil Steele)

2022 SEC Community Service Team

2022 Fall SEC Academic Honor Roll

2021 Freshman All-American (PFF, FWAA, The Athletic)

2021 SEC All-Freshman Team (Coaches)

2021 First-Year SEC Academic Honor Roll

2023 (JUNIOR): Went 8-for-8 on PATs vs. Western Carolina ... Assumed primary kickoff duties vs. the Catamounts ... 4-for-4 on PATs vs. Kent State.

2022 (**SOPHOMORE**): Backed up a Freshman-All-America campaign with another outstanding season, scoring a team-high 89 points on 50-of-50 PATs and 13-of-16 field goals ... Named to the SEC Community Service Team for his work with Down Syndrome Connection of Northwest Arkansas, donating money for all of his made field goals ... He was featured on Good Morning America for his work with the organization ... His 50 PAT attempts rank seventh in a single season in school history with his 50 made PATs matching Bill McClard for sixth on the single season all-time list ... His 89 points cracked the single season Top 10, ranking 10th in school history ... He has already moved into the career Top 10 in PAT attempts (96 – 8th), PATs made (96 – 8th) and points (195 – T-10th) ... Connected on a 32-yard field goal in the third quarter of season-opening win over Cincinnati (Sept. 3) ... Capped a 14-play drive a field goal in third quarter of win over Missouri State (Sept. 17) ... Made a pair of field goals for the first time of 2022 season, booting kicks of 22 and 34 yards vs. Alabama (Oct. 1) ... Matched his career-best with a 51-yard field goal at Mississippi State (Oct. 8) ... Made his fourth straight field goal with a 34-yarder in win at BYU (Oct. 15) ... Matched his season-best with a pair of field goals in victory at Auburn (Oct. 29), connecting from 27 and 37 yards ... Kicked his second 50-yard field goal of the season with a 50-yarder vs. Liberty (Nov. 5) ... Extended his streak to eight straight made field goals with a 28-yard boot vs. LSU (Nov. 12) ... Made two field goals in a game for the third time during the season, connecting from 46 yards and 20 yards at Missouri (Nov. 25) ... Nailed his final field goal attempt of the season with a 37-yarder in AutoZone Liberty Bowl win over Kansas (Dec. 28).

2021 (FRESHMAN): Enjoyed a stellar freshman campaign, earning Freshman All-America honors from the FWAA, Pro Football Focus and The Athletic while also being named to the SEC All-Freshman Team ... Filed Lou Groza Award Star of the Week after making four field goals against Mississippi State ... Collected two SEC Freshman of the Week honors, one for his performance against Texas and the other for his outing against Mississippi State ... Earned SEC Special Teams Player of the Week for his game-winning field goal in overtime at LSU ... Logged five games with multiple field goals ... Appeared in all 13 games connecting on 20 of his 24 field goal attempts, the third-most makes in a single season by a Razorback kicker ... Drilled all 46 of his point after attempts to match the seventh-most in a single-season in program history and most since 2015 Charted the fifth-best single season field goal percentage (83.3 percent) in school history and the best by an Arkansas kicker since 2013 ... Hit his first career collegiate field goal in the season opener against Rice (Sept. 4) ... Earned SEC Freshman of the Week after

nailing a career-best four field goals (4-for-4) against Texas (Sept. 11) ... Totaled nine points after hitting a 25-yard field goal and going 4-for-4 on PATs against Georgia Southern (Sept. 18) ... Made both field goals, including a 46-yarder, while adding two made PATs against Texas A&M (Sept. 25) ... Converted on all six PATs and connected on a 31-yard field goal against Ole Miss (Oct. 9) ... Contributed five points against Auburn (Oct. 16) thanks to a pair of PATs and a 44-yard field goal ... Secured second SEC Freshman of the Week honor after being responsible for 11 of the Hogs' 31 points against Mississippi State (Nov. 6), hitting field goals from 46, 48 and a career-long 51 yards away ... Named SEC Special Teams Player of the Week after kicking a 37-yard game-winning field goal in overtime at LSU (Nov. 13) and finishing the game with 10 points thanks to three made field goals from 48, 27 and 37 yards and a made PAT ... Made all five PATs vs. Alabama (Nov. 20) ... Registered 10 points against Missouri (Nov. 26) after notching two made field goals and all four PATs ... Called on for one field goal from 36 yards to go with three made PATs against Penn State (Jan. 1) in Outback Bowl win.

HIGH SCHOOL: According to Kohl's Kicking, rated a five-star punter and kicker and is the No. 2 kicker and No. 5 punter in his class ... Consensus three-star prospect by 247Sports, Rivals and ESPN ... Ranked as the No. 1 kicker in his class by 247Sports ... Handled place kicking, kickoff and punting duties for head coach Josh Norman at Southmoore High School ... As a senior was named Central Oklahoma Athletic Conference Special Teams Player of the Year ... Selected an Adidas All-American and named to the Under Armour All-American Game roster ... USA Today Preseason Second Team All-American ... As a junior was named to the Tulsa World All-State Second Team and Oklahoman Big All-City Second Team ... Was also named Central Oklahoma Athletic Conference Special Teams Player of the Year and Oklahoman All-State Honorable Mention ... As a senior, made 6-of-10 field goals with a long of 49 yards and made 24-of-24 point after tries ... Punted 41 times, placing nine inside the 20-yard line ... CHOSE ARKANSAS OVER: Colorado, Oklahoma State, Nevada, Air Force, Navy, Army and others.

PERSONAL: Born August 17, 2003 ... Son of Ronda and Todd Little.

					Regu	lar Seas	on Con	npariso	n: Kicl	king -	BYU						
date	орр	w/l	gp/gs	fgm	fga	pct	long	xpm	хра	pts	1-19	20-29	30-39	40-49	50+	ko	tb
10/15/	['] Razorbacks	W	Р	1	1	100%	34	7	7	10	0-0	0-0	1-1	0-0	0-0	0	0
22	@ Cougars																
Totals		1/0	1/0	1	1	100%	34	7	7	10	0-0	0-0	1-1	0-0	0-0	0	0

				Regula	ar Season K	icking Sta	tistics				
DATE	Team	GP	fgm	fga	pct.	lg	хр	хра	pct.	blk	pts
2021	Arkansas	13	20	24	83.3	51	46	46	100.0	0	106
2022	Arkansas	13	13	16	81.3	51	50	50	100.0	0	89
2023	Arkansas	2	0	0	0.0	0	12	12	100.0	0	12
Totals		28	33	40	82.5	51	108	108	100.0	0	207

			Regi	ular Season	FIELD-GOA	L ACCURAC	CY Statistics				
DATE	Team	1-19	pct.	20-29	pct.	30-39	pct.	40-49	pct.	50+	pct.
2021	Arkansas	0-0	0.0	7-7	100.0	6-7	85.7	6-7	85.7	1-3	33.3
2022	Arkansas	0-0	0.0	5-5	100.0	5-5	100.0	1-3	33.3	2-3	66.7
2023	Arkansas	0-0	0.0	0-0	0.0	0-0	0.0	0-0	0.0	0-0	0.0
Totals		0-0	0.0	12-12	100.0	11-12	91.7	7-10	70.0	3-6	50.0

	SINGLE-CAME	HIGHS: KICKER	911 - 500 - 911 - 500 - 911 - 500 - 911 - 500 - 911 - 500 - 911 - 500 - 911 - 500 - 911 - 500 - 911 - 500 - 911
Fillo I M I			16 7 0 11 0001
Field Goals Made	4 vs. Texas, Sep 11, 2021	Points	16 vs. Texas, Sep 11, 2021
	3 at LSU, Nov 13, 2021		11 at Auburn, Oct 29, 2022
	3 vs. Mississippi St., Nov 06, 2021 2 at Auburn, Oct 29, 2022		11 vs. Mississippi St., Nov 06, 2021
	2 vs. Alabama, Oct 01, 2022		10 at BYU, Oct 15, 2022
	2 more at 2.		10 vs. Missouri, Nov 26, 2021
Field Goal Attempts	4 vs. Mississippi St., Nov 06, 2021		1 more at 10.
'	4 vs. Texas, Sep 11, 2021	Kickoff Average	65.0 vs. Penn St., Jan 01, 2022
	3 at LSU, Nov 13, 2021 2 at Auburn, Oct 29, 2022		63.8 vs. Western Caro., Sep 02, 2023
	2 vs. Alabama, Oct 01, 2022 4 more at 2.	Extra Point Attempt Percentage	100.0 vs. Western Caro., Sep 02, 2023
Longest Field Goals Ma	ade 51 at Mississippi St., Oct 08, 2022		100.0 vs. Ole Miss, Nov 19, 2022
	51 vs. Mississippi St., Nov 06, 2021		100.0 at Auburn, Oct 29, 2022
	50 vs. Liberty, Nov 05, 2022		8 more at 100.0.
	48 at LSU, Nov 13, 2021	Field Goal Percentage	100.0 vs. Texas, Sep 11, 2021
PATs Made	46 vs. Texas A&M, Sep 25, 2021 8 vs. Western Caro., Sep 02, 2023	, and the second	75.0 vs. Mississippi St., Nov 06, 2021
	7 at BYU, Oct 15, 2022	Touchbacks	5 vs. Penn St., Jan 01, 2022
	6 vs. Ole Miss, Nov 19, 2022		4 vs. Western Caro., Sep 02,
	6 vs. South Carolina, Sep 10, 2022		2023
	6 vs. ArkPine Bluff, Oct 23, 2021 2 more at 6.		
PAT Attempts	8 vs. Western Caro., Sep 02, 2023		
	7 at BYU, Oct 15, 2022		
	6 vs. Ole Miss, Nov 19, 2022		
	6 vs. South Carolina, Sep 10, 2022		
	6 vs. ArkPine Bluff, Oct 23, 20212 more at 6.		

				ame-By-G IELD GOA		ılar Sea	son STA ⁻		Arkansas) RA POINTS			
date	Opponent		fgm	fga	pct	lg	хр	хра	pct	blk	pts w/l	score
09/02	Western Caro.	Р	0	0	0.0	0	8	8	100.0	0	8 W	56-13
09/09	Kent St.	Р	0	0	0.0	0	4	4	100.0	0	4 W	28-6
2023 to	otals	2	0	0	0.0	0	12	12	100.0	0	12 2-0	



2023 (JUNIOR): Registered four tackles (two solo), including 1.5 tackles for a loss of 12 yards in season opener vs. Western Carolina ... Had two stops, including 1.5 sacks for a loss of 17 yards vs. Kent State.

2022 (SOPHOMORE): Played in all 13 games, starting seven, while collecting 23 total tackles with three sacks, 3.5 tackles for loss and one forced fumble ... Three sacks ranked fifth on the team and ranks third among returners ... Made his Arkansas debut with a five-tackle game with a half sack in win over Cincinnati (Sept. 3) ... Recorded a sack as part of three-tackle performance in win vs. Missouri State (Sept. 17) ... Made it two games in a row with a sack with one vs. Texas A&M (Sept. 24), made three total tackles and forced a fumble ... Logged a pair of stops vs. Alabama (Oct. 1) ... Made three tackles at Mississippi State (Oct. 8) ... Blocked a field goal attempt at Auburn (Oct. 29) ... Chipped in three tackles vs. Liberty (Nov. 5) ... Made one stop vs. LSU (Nov. 12), including a half sack ... Made two tackles, including a half tackle for loss, in AutoZone Liberty Bowl victory over Kansas (Dec. 28).

At LSU

2021 (FRESHMAN): Played in five games, seeing all his action on special teams ... Did not record any statistics ... Joined the program as an early enrollee, graduating from high school in December and enrolling at LSU in January 2021.

HIGH SCHOOL: Consensus four-star prospect by 247Sports, Rivals and ESPN ... Rated the No. 7 defensive lineman nationally and the No. 19 prospect in the state of Texas by 247Sports ... Ranked the nation's No. 76 prospect in the class of 2021 by ESPN ... Played on the defensive line for head coach Josh Gibson at Pleasant Grove High School ... Racked up over 45 sacks in his high school career, including 17.0 in 2019 as a junior... As a junior, named the Texas Sports Writers Association 4A Defensive Player of the Year, MaxPreps First-Team All-American as he helped Pleasant Grove to a Texas 4A D-II state championship ... As a sophomore, unanimous first team all-district selection ... As a freshman, was named Texas District 7-4A-II Defensive Newcomer of the Year and helped Pleasant Grove to a state championship ... Sports Illustrated All-American candidate ... CHOSE LSU OVER: Alabama, Arizona, Arkansas, Baylor, Florida State, Tennessee and others.

PERSONAL: Son of Katie Peek and Larry Jackson ... Has two brothers, Lance Jackson and Bronx Peek, and one sister, Kensington Peek ... Born January 2, 2003.

						Re	gul	ar Se	easo	n Defe	ensive	Sta	tistic	s													
							TA	CKL	ES			IN	ΓERC	EPT	ION	S	(). F	UM	В		S	Т			MIS	C
DATE	Team	GP	GS	ΤK	s	а	tfl	yds	sk	yds	qbh	no	yds	lg	td	pd	ff	fr	td	yds	TK	s	а	ff	fr	S	а
2021	LSU	5	0	0	0	0	0	0	0.0	0.0	0	0	0	0	0	0	0	0	0	0	0	0	0	0	0	0	0
2022	Arkansas	13	7	23	9	14	1	3	3.0	23.0	0	0	0	0	0	1	1	0	0	0	0	0	0	0	0	0	0
2023	Arkansas	2	2	6	3	3	2	3	1.0	15.0	0	0	0	0	0	0	0	0	0	0	0	0	0	0	0	0	0
Totals		20	9	29	12	17	3	6.5	4.0	38.0	0	0	0	0	0	1	1	0	0	0	0	0	0	0	0	0	0

ARKANSASRAZORBACKS.COM

SINGLE-GAME HIGHS: DEFENSIVE

Total Tackles 5 vs. Cincinnati, Sep 03, 2022

4 vs. Western Caro., Sep 02, 2023 4 vs. Missouri St., Sep 17, 2022

3 vs. Liberty, Nov 05, 2022

3 at Mississippi St., Oct 08, 2022

...1 more at 3.

Solo Tackles 2 vs. Western Caro., Sep 02, 2023

2 at Texas A&M, Sep 24, 2022 2 vs. Missouri St., Sep 17, 2022

...1 more at 2.

Sacks 1.0 at Texas A&M, Sep 24, 2022

1.0 vs. Missouri St., Sep 17, 2022

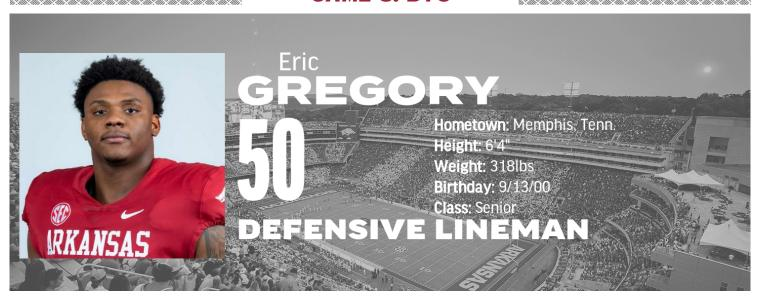
0.5 vs. LSU, Nov 12, 2022

0.5 vs. Cincinnati, Sep 03, 2022

Passes Defensed 1 at Mississippi St., Oct 08, 2022 Forced Fumbles 1 at Texas A&M, Sep 24, 2022 **Tackles For Loss**

1 vs. Western Caro., Sep 02, 2023 1 at Texas A&M, Sep 24, 2022

					20)2		ime-B	•		Regu		easo ERC E								s)	S			MI	sc		
date	Opponent	p/s	T	K	s	a	sk	yds	tfl	yds	QBH	NO	yds	lg	td	pd	ff	fr	td	yds	TK	s a	a fi	fr	s	а	w/l	score
09/02	Western Caro.	S		4	2	2	0.0	0.0	1	1	0	0	0	0	0	0	0	0	0	0	0	0 () (0	0	0	W	56-13
09/09	Kent St.	S		2	1	1	1.0	15.0	1	1	0	0	0	0	0	0	0	0	0	0	0	0 () (0	0	0	W	28-6
2023 to	otals	2-2		6	3	3	1.0	15.0	2	3	0	0	0	0	0	0	0	0	0	0	0	0 () (0	0	0	2-0	



2021, 2022 Fall SEC Academic Honor Roll

2022 (REDSHIRT JUNIOR): Started a career-best nine games, playing in all 13 and recording 19 tackles, including four tackles for loss and two sacks ... Earned the start in the season opening win vs. Cincinnati (Sept. 3), recording two quarterback hurries ... Made one tackle in win over South Carolina (Sept. 10) ... Picked up his first sack and two tackles for loss of the season as part of a three-tackle performance vs. Texas A&M (Sept. 24) ... Made three stops vs. Alabama (Oct. 1) ... Registered two tackles and a QB hurry in win at BYU (Oct. 15) ... Had a half tackle for loss as part of a three-tackle game vs. Liberty (Nov. 5) ... Logged his second sack of the season against LSU (Nov. 12) ... Made three tackles, including a half tackle for loss, in win over Ole Miss (Nov. 19) ... Recorded three solo stops at Missouri (Nov. 25).

2021 (REDSHIRT SOPHOMORE): Played in all 13 games with three starts ... Recorded 27 tackles with 4.0 tackles for loss ... Posted one sack and three QB hurries ... Carded one pass breakup on the year ... Notched three assisted tackles, including 0.5 tackles for loss, in season opener against Rice (Sept. 4) ... Made two tackles against Texas (Sept. 11) ... Charted a solo stop against Georgia Southern (Sept. 18) ... Turned in a three-tackle effort at Georgia (Oct. 2) ... Totaled three tackles for the second straight week at Ole Miss (Oct. 9) ... Made first start of the season against Auburn (Oct. 16), carding three total tackles for the third consecutive week along with a pass breakup ... Finished with two assisted stops in the win over UAPB (Oct. 23) ... Registered one tackle against Mississippi State (Nov. 6) ... Made second start of the season at LSU (Nov. 13) and recorded a season-high four total tackles ... Accounted for two tackles for loss at Alabama (Nov. 20) ... Accumulated three tackles, including 1.5 tackles for loss, against Penn State (Jan. 1) in Outback Bowl win.

2020 (REDSHIRT FRESHMAN): Played in nine games and made seven starts at defensive end ... Totaled 27 tackles and 3.0 tackles for loss ... Led the team with 2.5 sacks and also had one quarterback hurry and one interception ... Made three tackles with his first career quarterback hurry in the season opener against Georgia (Sept. 26) ... Recorded three tackles for the second straight week and tallied first sack of the year in his first career start in the win at Mississippi State (Oct. 3) ... Tallied a career-high six tackles with half-a-sack, recording a stop behind the line for the second week in a row, at Auburn (Oct. 10) ... Registered one tackle against Ole Miss (Oct. 17) and did not record any statistics at Texas A&M (Oct. 31) ... Totaled five tackles and 0.5 tackles for loss in the win over Tennessee (Nov. 7) and recorded his first career interception, picking off QB Harrison Bailey in the fourth quarter ... First interception by an Arkansas defensive lineman since JaMichael Winston in 2013 against Louisiana ... Logged four stops at Florida (Nov. 14) and sacked QB Kyle Trask for a 10-yard loss in the third quarter ... Did not play against LSU (Nov. 21) ... Started the final two games of the year, logging two tackles at Missouri (Dec. 5) and three against Alabama (Dec. 12) ... According to Pro Football Focus, saw action in 396 defensive and 42 special teams plays ... Posted highest defensive game grade of 70.8 against Tennessee ... Totaled five games with tackle grades of 70-plus, with a season-high of 77.1 against Tennessee.

2019 (FRESHMAN): Played in two games as a freshman in 2019, appearing against Auburn (Oct. 19) and Mississippi State (Nov. 2) ... Totaled 27 snaps, 25 on the defensive line, according to Pro Football Focus ... Recorded four tackles, with two coming against Auburn and two against Mississippi State.

HIGH SCHOOL: Four-star prospect by Rivals and ESPN ... Rated as the No. 32 strongside defensive end in the country and 38th overall player in the state of Florida by Rivals ... Three-year varsity letterwinner, playing his final high school season at IMG

ARKANSASRAZORBACKS.COM

Academy in Bradenton, Florida ... Totaled 17 tackles, 10 solo, along with 3.5 tackles for loss, including 1.5 sacks as a senior ... Helped IMG Academy to a 7-1 record in 2018 ... Racked up 56 tackles, 16 for loss, with 12 sacks as a junior at Memphis Central High School in 2017 ... CHOSE ARKANSAS OVER: Auburn, LSU, Mississippi State, Ole Miss, South Carolina, Tennessee, Memphis and others.

PERSONAL: Born Sept. 13, 2000 ... Son of Aneesah Wallace ... Has one sibling, Aariona.

					~	son Com	parison: [Defensive	- BYU						
				1	tackles								r	nisc	
date	opp	w/l	gp/gs	tot	solo	asst	sack	yds.	int	tfl	pd	qbh	td	ff	fr
10/15/ 22	Razorbacks @ Cougars	W	S	2	1	1	0.0	0.0	0	0	0	0	0	0	0
Totals		1/0	1/1	2	1	1	0.0	0.0	0	0	0	0	0	0	0

						Re	egul	ar Se	ason	Defe	nsive	Stat	tistic	S													
							TA	CKLE	S			IN	TERC	EPT	101	IS	(). F	UMB			S	T			MIS	C
DATE	Team	GP	GS	ΤK	s	а	tfl	yds	sk	yds	qbh	no	yds	lg	td	pd	ff	fr	td yd	s	TK	s	а	ff	fr	S	а
2019	Arkansas	0	0	4	1	3	0	0	0.0	0.0	0	0	0	0	0	0	0	0	0	0	0	0	0	0	0	0	0
2020	Arkansas	0	0	27	12	15	2	3	2.5	21.0	0	1	0	0	0	0	0	0	0	0	0	0	0	0	0	0	0
2021	Arkansas	13	3	27	7	20	3	4	1.0	9.0	0	0	0	0	0	1	0	0	0	0	0	0	0	0	0	0	0
2022	Arkansas	13	10	19	8	11	3	4	2.0	11.0	0	0	0	0	0	0	0	0	0	0	0	0	0	0	0	0	0
2023	Arkansas	2	2	4	2	2	0	0	0.0	0.0	0	0	0	0	0	0	0	0	0	0	0	0	0	0	0	0	0
Totals		28	15	81	30	51	8	11.5	5.5	41.0	0	1	0	0	0	1	0	0	0	0	0	0	0	0	0	0	0

SINGLE-GAME HIGHS: DEFENSIVE

Total Tackles 6 at Auburn, Oct 10, 2020

4 at LSU, Nov 13, 2021

3 vs. Ole Miss, Nov 19, 2022

3 vs. Liberty, Nov 05, 2022

3 vs. Alabama, Oct 01, 2022

...8 more at 3.

Solo Tackles 4 at Auburn, Oct 10, 2020

2 at Texas A&M, Sep 24, 2022

2 vs. Penn St., Jan 01, 2022

2 at Alabama, Nov 20, 2021

1 vs. Western Caro., Sep 02, 2023

...8 more at 1.

Sacks 1.0 vs. LSU, Nov 12, 2022

1.0 at Texas A&M, Sep 24, 2022

1.0 at Alabama, Nov 20, 2021

...1 more at 1.0.

Passes Defensed Tackles For Loss 1 vs. Auburn, Oct 16, 2021

2 at Texas A&M, Sep 24, 2022

2 at Alabama, Nov 20, 2021

1 vs. LSU, Nov 12, 2022

1 vs. Penn St., Jan 01, 2022

...1 more at 1.

				2	02		ime-l			e Regu		Seaso ERCE								s)	S	Т			MIS	SC.		
date	Opponent	p/s	TK	s	а	sk	yds	tfl	yds	QBH	NO	yds	lg	td	pd	ff	fr	td	yds	ΤK	s	a	ff	fr	s	а	w/l	score
09/02	Western Caro.	S	1	1	0	0.0	0.0	0	0	0	0	0	0	0	0	0	0	0	0	0	0	0	0	0	0	0	W	56-13
09/09	Kent St.	S	3	1	2	0.0	0.0	0	0	0	0	0	0	0	0	0	0	0	0	0	0	0	0	0	0	0	W	28-6
2023 to	otals	2-2	4	2	2	0.0	0.0	0	0	0	0	0	0	0	0	0	0	0	0	0	0	0	0	0	0	0	2-0	



2022 Fall SEC Academic Honor Roll

2022 (SENIOR): Played in all 13 games for the second straight season, starting six, setting career-bests in tackles (34), tackles for loss (6.5) and sacks (4.5) ... Recorded 1.5 tackles for loss, including a half sack, as part of a two-tackle performance in win over Cincinnati (Sept. 3) in season-opener ... Made one tackle and logged a quarterback hurry in win vs. South Carolina (Sept. 10) ... Posted a season-best in tackles with five to go with and matched his career-bests with two tackles for loss and two sacks in Missouri State (Sept. 17) win ... Recorded a half sack vs. Texas A&M (Sept. 24) ... Made four stops and had one quarterback hurry vs. Alabama (Oct. 1) ... Logged three tackles at Mississippi State (Oct. 8) ... Added three stops in victory at BYU (Oct. 15) ... Picked up one tackle for loss as part of three-tackle performance vs. Liberty (Nov. 5) ... Split a sack vs. LSU (Nov. 12) in three-tackle game ... Matched his season-best with five stops in win over Ole Miss (Nov. 19), including his fourth sack of the season ... Made two tackles in AutoZone Liberty Bowl victory over Kansas (Dec. 28).

2021 (JUNIOR): Played in all 13 games recording 23 tackles, including 5.5 tackles for loss with 2.5 sacks, and one forced fumble on the year ... According to Pro Football Focus, played in 276 defensive snaps and 151 special teams snaps ... Recorded four tackles, including 0.5 sacks for a loss of two yards, in season opener against Rice (Sept. 4) ... Recorded 0.5 tackles for loss and finished two total tackles and a forced fumble against Texas (Sept. 11) ... Made three assisted stops against Georgia Southern (Sept. 18) ... Totaled two tackles in win over Texas A&M (Sept. 25) ... Finished with two tackles with one being a tackle for loss at Georgia (Oct. 2) ... Made a season-high five tackles, including 1.5 tackles for a loss, in win over UAPB (Oct. 23) ... Finished with 0.5 tackles for loss in road win at LSU (Nov. 13) ... Totaled three tackles, including 1.5 tackles for loss, at Alabama (Nov. 20) ... Tallied one solo stop in win over Missouri (Nov. 26).

2020 (SOPHOMORE): Played in nine games and made four starts on the defensive line ... Registered 22 tackles (9 solo) with 1.5 tackles for loss, 1.0 sack and one quarterback hurry ... Made a career-high seven tackles while also recording a career-best 1.5 tackles for loss and 1.0 sack in the season opener against Georgia (Sept. 26) ... Wrapped up Georgia QB D'Wan Mathis for an eight-yard loss on his first career sack ... Later in the game, combined with Bumper Pool for a half tackle for loss ... Registered six tackles and made his first career start the following week in the win over Mississippi State (Oct. 3) ... Logged four tackles at Auburn (Oct. 10), totaling 17 of his 22 tackles on the year in the season's first three weeks ... Recorded two tackles in the win over Ole Miss (Oct. 17) ... Did not record any statistics at Texas A&M (Oct. 31) ... Made one tackle in each game against Tennessee (Nov. 7) and at Florida (Nov. 14) and tallied his first career quarterback hurry against the Gators ... Did not play against LSU (Nov. 21) ... Registered one tackle at Missouri (Dec. 5) ... Did not record any statistics in the season finale against Alabama (Dec. 12) ... According to Pro Football Focus, saw action in 305 defensive and 40 special teams snaps ... Posted five games with a tackle grade over 70, with a season-best 78.8 mark against Georgia.

2019 (FRESHMAN): Played in nine games as a freshman for the Razorbacks in 2019, primarily on the defensive line (130 snaps), while seeing a limited number of plays (14) on Arkansas' special teams units ... Totaled 12 tackles, six solo, registering a season-high four in his first SEC game at Ole Miss on Sept. 7 ... Added two more stops against Colorado State (Sept. 14) and Kentucky (Oct. 12) ... Posted a tackle against both Auburn (Oct. 19) and Alabama (Oct. 26), before tallying two more against Mississippi State on Nov. 2 ... Notched tackling grades over 71.0 from PFF in every game with a mark, including a season-best 75.9 against Ole Miss to finish the year at 81.0 overall in the category.

ARKANSASRAZORBACKS.COM

HIGH SCHOOL: Four-star prospect by 247Sports and ESPN ... Rated as the No. 15 weakside defensive end in the country by 247Sports ... Ranked fourth overall player in the state of Arkansas by 247Sports and ESPN ... Three-year varsity letterwinner at Joe T. Robinson High School in Little Rock, Arkansas ... Racked up 97 tackles, 56 solo, with a team-best 31 for loss as a senior for the Senators ... Also paced the squad in sacks with 17.0, totaling 165 yards lost on the plays ... Caused five fumbles and recovered three, helping Robinson HS to a 12-3 overall record, falling in the 2018 Centennial Bank Arkansas state 4A football championship game on Dec. 8 ... Invited to play in the Pro Football Hall of Fame World All-Star Bowl on Dec. 22 ... Totaled 65 tackles as a junior, 34 solo and 28 for loss, with 11 sacks in 2017 ... Forced two fumbles and recovered three, pushing the Senators to a 13-1 mark, as the only loss of the season came in the Arkansas state 4A semifinal game ... CHOSE ARKANSAS OVER: Alabama, Florida, Georgia, Tennessee, Vanderbilt, California, Purdue, Texas, Texas Tech and others.

PERSONAL: Zach Williams ... Born Jan. 5, 2001 ... Son of Keli and Rickey Williams, former Arkansas linebacker (1984-87) ... Has two siblings, Sydni and Shelbi ... Posted a broad jump of 10'2" during the offseason, one of just seven on the roster to jump 10+ feet.

					~	son Com	parison: [Defensive	- BYU					misc	
date	ODD	w/l	gp/gs	tot	tackles solo	asst	sack	vds.	int	tfl	pd	gbh	td	ff	fr
10/15/	Razorbacks	W	Р	3	1	2	0.0	0.0	0	0	0	0	0	0	0
22 Totals	@ Cougars	1/0	1/0	3	1	2	0.0	0.0	0	0	0	0	0	0	0

						Re	egul	lar Se	asor	ı Defe	nsive	Stat	tistic	S													
							T/	CKLE	S			IN ⁻	TERC	EPT	101	IS	(). F	UM	B		5	ST			MIS	sc
DATE	Team	GP	GS	TK	s	а	tfl	yds	sk	yds	qbh	no	yds	lg	td	pd	ff	fr	td	yds	TK	s	а	ff	fr	s	а
2019	Arkansas	0	0	12	6	6	0	0	0.0	0.0	0	0	0	0	0	0	0	0	0	0	0	0	0	0	0	0	0
2020	Arkansas	0	0	22	9	13	1	1	1.0	8.0	0	0	0	0	0	0	0	0	0	0	0	0	0	0	0	0	0
2021	Arkansas	13	0	23	7	16	3	5	2.5	13.0	0	0	0	0	0	0	1	0	0	0	0	0	0	0	0	0	0
2022	Arkansas	13	6	34	11	23	5	6	4.5	32.0	0	0	0	0	0	0	0	0	0	0	0	0	0	0	0	0	0
2023	Arkansas	2	0	2	0	2	0	0	0.0	0.0	0	0	0	0	0	0	0	0	0	0	0	0	0	0	0	0	0
Totals		28	6	93	33	60	9	13.5	8.0	53.0	0	0	0	0	0	0	1	0	0	0	0	0	0	0	0	0	0

SINGLE-GAME HIGHS: DEFENSIVE

Total Tackles 7 vs. Georgia, Sep 26, 2020

6 at Mississippi St., Oct 03, 2020

5 vs. Ole Miss, Nov 19, 2022 5 vs. Missouri St., Sep 17, 2022

5 vs. Ark.-Pine Bluff, Oct 23, 2021

Solo Tackles 3 vs. Ole Miss, Nov 19, 2022

3 vs. Georgia, Sep 26, 2020 3 at Ole Miss, Sep 07, 2019 2 vs. Missouri St., Sep 17, 2022

...3 more at 2.

Sacks 2.0 vs. Missouri St., Sep 17, 2022

> 1.0 vs. Ole Miss, Nov 19, 2022 1.0 at Alabama, Nov 20, 2021

1.0 vs. Ark.-Pine Bluff, Oct 23, 2021

...1 more at 1.0.

Forced Fumbles

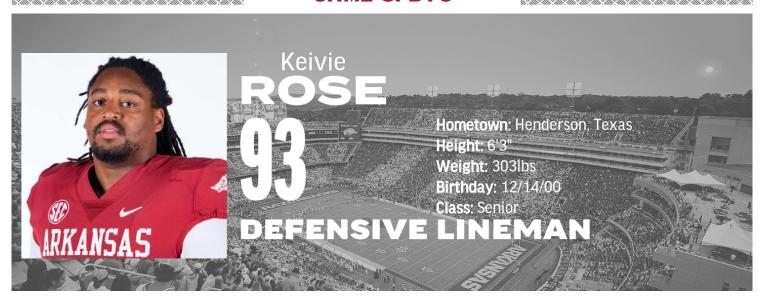
1 vs. Texas, Sep 11, 2021 **Tackles For Loss**

2 vs. Missouri St., Sep 17, 2022

1 vs. Ole Miss, Nov 19, 2022 1 vs. Liberty, Nov 05, 2022 1 vs. Cincinnati, Sep 03, 2022

...4 more at 1.

				2	02			-		e Regu										s)	_	_				20		
						I A	CKL	ES			IIN I	ERCE	P I	IUI	12	'	J. F	UN	IB		3	ч			MIS	S U		
date	Opponent	p/s	TK	s	а	sk	yds	tfl	yds	QBH	NO	yds	lg	td	pd	ff	fr	td	yds	TK	S	a	ff	fr	S	a	w/l	score
09/02	Western Caro.	Р	0	0	0	0.0	0.0	0	0	0	0	0	0	0	0	0	0	0	0	0	0	0	0	0	0	0	W	56-13
09/09	Kent St.	Р	2	0	2	0.0	0.0	0	0	0	0	0	0	0	0	0	0	0	0	0	0	0	0	0	0	0	W	28-6
2023 to	otals	2-0	2	0	2	0.0	0.0	0	0	0	0	0	0	0	0	0	0	0	0	0	0	0	0	0	0	0	2-0	



2022 First-Team All-Conference USA 2021 Honorable Mention All-Conference USA 2020 C-USA Commissioner's Honor Roll

2023 (REDSHIRT SENIOR): Made two stops, including 1.5 tackles for a loss of eight yards in season opener vs. Western Carolina ... Had sack for a loss of seven yards vs. the Catamounts ... Had three tackles with 0.5 tackle for a loss of six yards vs. Kent State.

At Louisiana Tech

2022 (REDSHIRT JUNIOR): Started in all 12 games at defensive tackle ... Picked up First-Team All-Conference USA honors ... Posted 24 total tackles, including 18 solo stops, with 4.0 tackles for loss and two sacks ... Forced two fumbles ... Registered three quarterback hurries ... Tallied a quarterback hurry in back-to-back games against SFA (Sept. 10) and Clemson (Sept. 17) ... Recorded first career forced fumble vs. Rice (Oct. 22) ... Had a dominant outing vs. Middle Tennessee (Nov. 5), compiling two tackles, include one sack for a loss of seven yards, while forcing a fumble ... Made a season high four tackles and one sack vs. Charlotte (Nov. 19) ... Notched at least one tackle in 11 of 12 games ... Registered five games with multiple stops.

2021 (REDSHIRT SOPHOMORE): Started in all 12 games at defensive tackle ... Filed 25 total tackles, including 11 solo stops with 4.0 tackles for loss and a sack ... Recorded four quarterback hurries and two pass breakups ... Had a tackle in nine of 12 games ... Registered four tackles in four games ... Posted four tackles, including two tackles for loss, and a sack vs. Rice (Nov. 27).

2020 (REDSHIRT FRESHMAN): Saw action in all 10 games and made eight starts at defensive tackle ... Recorded 23 total tackles, including eight solo stops, 1.5 tackles for loss and one pass breakup ... Totaled a season high five tackles in back-to-back games at UTSA (Oct. 24) and UAB (Oct. 31) ... Registered at least one tackle in eight of 10 games.

2019 (FRESHMAN): Redshirted in his first season, playing in just one game ... Made his collegiate debut at Texas (Aug. 31).

HIGH SCHOOL: Rated a three-star prospect by 247Sports out of Henderson High School in Henderson, Texas ... Helped lead Henderson to a 9-5 record and a quarterfinal appearance in state playoffs as a senior ... Named all-district as a senior in 2018.

PERSONAL: Del'Keiveon Ke'Unta Rose ... Nickname is "Keivie" ... Son of Lakeyshia Medford ... Has two siblings, Missy and Jay ... Birthdate: Dec. 14, 2000.

				gular Sea tackles	son Com	parison: [Defensive	- BYU				r	nisc	
date opp	w/l	gp/gs	tot	solo	asst	sack	yds.	int	tfl	pd	qbh	td	ff	fr
10/1/2 Bulldogs @ 0 Cougars	L	X	1	0	1	0.0	0.0	0	0	0	0	0	0	0
10/2/2 Bulldogs @ 0 Cougars	L	S	1	0	1	0.0	0.0	0	0	0	0	0	0	0
Totals	0/2	2/2	2	0	2	0.0	0.0	0	0	0	0	0	0	0

						Re	egula	ar Se	easo	n Defe	ensive	Sta	tistic	s													
							TA	CKL	ES			IN ⁻	TERC	EPT	ION	S	(D. F	UMB			S	T			MIS	SC
DATE	Team	GP	GS	TK	s	а	tfl	yds	sk	yds	qbh	no	yds	lg	td	pd	ff	fr	td y	ds	TK	s	а	ff	fr	s	а
2019	Louisiana Tech	0	0	0	0	0	0	0	0.0	0.0	0	0	0	0	0	0	0	0	0	0	0	0	0	0	0	0	0
2020	Louisiana Tech	1	1	22	6	16	0	1	0.5	1.0	0	0	0	0	0	1	0	0	0	0	0	0	0	0	0	0	0
2021	Louisiana Tech	11	11	26	11	15	3	4	1.0	1.0	0	0	0	0	0	2	0	0	0	0	0	0	0	0	0	0	0
2022	Louisiana Tech	12	12	24	18	6	4	4	2.0	11.0	0	0	0	0	0	0	2	0	0	0	0	0	0	0	0	0	0
2023	Arkansas	2	0	5	3	2	1	2	1.5	13.0	0	0	0	0	0	0	0	0	0	0	0	0	0	0	0	0	0
Totals		26	24	77	38	39	8	12	5.0	26.0	0	0	0	0	0	3	2	0	0	0	0	0	0	0	0	0	0

	SINGLE-GAME HI	GHS: DEFENSIVE	
Total Tackles	5 at Old Dominion, Oct 30, 2021	Passes Defensed	1 at Old Dominion, Oct 30, 2021
	5 vs. UAB, Oct 31, 2020		1 at NC State, Oct 02, 2021
	5 at UTSA, Oct 24, 2020		1 vs. Houston Christian, Sep 26, 2020
	4 vs. Charlotte, Nov 13, 2021	Forced Fumbles	1 vs. Middle Tenn., Nov 05, 2022
	1 more at 4.		1 vs. Rice, Oct 22, 2022
Solo Tackles	3 at UTSA, Oct 24, 2020	Tackles For Loss	1 vs. Western Caro., Sep 02, 2023
	2 at UTSA, Nov 12, 2022		1 at UTSA, Nov 12, 2022
	2 at FIU, Oct 28, 2022		1 vs. Middle Tenn., Nov 05, 2022
	2 vs. Rice, Oct 22, 2022		1 more at 1.
	1 more at 2.		
Sacks	1.0 vs. Western Caro., Sep 02, 2023		
	1.0 vs. Middle Tenn., Nov 05, 2022		

				2	02	3 G a	ıme-B	y-G	ame	Regu	lar S	easo	n S	TAT	IST	ICS	S (A	rka	ansa	s)								
						TA	CKLE	S			INT	ERCI	PΊ	101	IS	0). F	UM	IB		S	Γ			MIS	C		
date	Opponent	p/s	ΤK	s	а	sk	yds	tfl	yds	QBH	NO	yds	lg	td	pd	ff	fr	td	yds	ΤK	S	a 1	ff f	fr	s	а	w/l	score
09/02	Western Caro.	Р	2	1	1	1.0	7.0	1	1	0	0	0	0	0	0	0	0	0	0	0	0	0	0	0	0	0	W	56-13
09/09	Kent St.	Р	3	2	1	0.5	6.0	0	0	0	0	0	0	0	0	0	0	0	0	0	0	0	0	0	0	0	W	28-6
2023 to	otals	2-0	5	3	2	1.5	13.0	1	2	0	0	0	0	0	0	0	0	0	0	0	0	0	0	0	0	0	2-0	

GAME 1 ||| WESTERN CAROLINA

RV/RV Arkansas (1-0)

SCORING SUMMARY Final 1st 2nd 3rd 4th Western Carolina 3 0 7 3 13 Arkansas 21 14 14 56 QTR. TEAM SCORING PLAY ARK J.Wilson 65 yd pass from K.Jefferson (C.Little kick), 2-79, 00:36 ARK R.Sanders 3 yd rush (C.Little kick), 7-47, 03:26 ARK I.TeSlaa 31 yd pass from K.Jefferson (C.Little kick), 1-31, 00:07 WCU R.McCollum 34 yd FG, 8-59, 02:41 ARK K.Jefferson 17 yd rush (C.Little kick), 5-32, 02:18 2nd ARK R.Sanders 1 yd rush (C.Little kick), 8-47, 02:44 3rd WCU D.Reid 2 yd rush (R.McCollum kick), 6-53, 02:12 ARK A.Armstrong 16 yd pass from K.Jefferson (C.Little kick), 9-69, 04:39 4th D.Dozier 14 yd pass from J.Criswell (C.Little kick), 7-48, 03:51 ARK ARK B.Spence 85 yd interception return (C.Little kick), 03:36

WCU R.McCollum 33 yd FG, 13-60, 04:19

	W. CAROLINA	ARKANSAS
FIRST DOWNS		
RUSHES-YARDS (NET)	30-64	36-105
PASSING YDS (NET)	227	274
Passes Comp-Att-Int	25-40-4	20-25-0
TOTAL OFFENSE PLAYS-YARDS	70-291	61-379
Fumble Returns-Yards	0-0	1-0
Punt Returns-Yards	2-1	2-51
Kickoff Returns-Yards	2-37	2-46
Interception Returns-Yards	0-0	4-101
Punts (Number-Ava)	5-44 4	5-49 0
Fumbles-LostPenalties-Yards	1-11-1	2-0
Penalties-Yards	3-30	7-86
Possession Time	30:43	29:17
Third-Down Conversions		
Fourth-Down Conversions	1-2	2-2
Red-Zone Scores-Chances		
Sacks By: Number-Yards	1-13	2-11



QB KJ JEFFERSON accounted for four scores in the season-opening win over Western Carolina, throwing for three and running for one to move into second all-time on the school touchdown responsibility list with 71.

September 2, 2023 | Little Rock, Ark. War Memorial Stadium | Time: Noon | Attendance: 44,397 TV: SECN+ > Eric Frede (PBP), Jordan Reid (Analyst)

Tyrone Broden Rashod Dubinion Totals: PUNTING Max Fletcher	1 20 No. 5	1 274 Yds 245	5 118 Avg. 49.0	0 4 Long 52	1 65 I20 2	TB 0	
Rashod Dubinion	1			-			
RECEIVING Andrew Armstrong Jaedon Wilson Isaac TeSlaa Luke Hasz Isaiah Sategna Raheim Sanders Davion Dozier	No. 5 3 3 2 2 2 1 1 1	Yds 78 83 66 19 14 -4 14 3	YAC 12 75 10 2 5 4 0 5	TD 1 1 1 0 0 1 0 0 0 0	29 65 31 14 13 0 14		
PASSING KJ Jefferson Jacolby Criswell Totals:	Comp. 18 2 20	23 2 25	Int 0 0 0	Yds 246 28 274	TDs 3 1 4	Long 65 14 65	Sack 1 0 1
ARKANSAS RUSHING Raheim Sanders AJ Green Isaiah Augustave Rashod Dubinion Dominique Johnson KJ Jefferson Jacolby Criswell TEAM Totals:	Att. 15 4 4 3 3 5 1 1 36	Gain 53 22 20 15 14 24 0 0 148	Lost 11 0 0 0 0 13 0 19 43	Net 42 22 20 15 14 11 0 -19	TD 2 0 0 0 0 1 1 0 0 3	Long 14 9 8 7 7 17 0 0 17	Avg. 2.8 5.5 5.0 5.0 4.7 2.2 0.0 -19.0 2.9
Stephen Brantley FIELD GOALS Richard McCollum	5 Made 2	222 Att. 2	44.4 Long 34	52 Kicks 34,33	2	0	
RECEIVING Calvin Jones Censere Lee Corey Washington Desmond Reid Branson Adams David White Ajay Belanger De'Andre Tamarez Zion Booker Markel Townsend Camury Reid Marlin Cochran Totals: PUNTING	No. 4 3 3 3 3 2 2 1 1 1 1 25 No.	Yds 32 41 39 35 -4 18 15 21 13 11 6 0 227	YAC 17 4 4 31 6 9 5 3 0 14 8 6 107	TD 0 0 0 0 0 0 0 0 0 0 0 0 0 0 0 0 0 0 0	Long 15 40 24 23 7 15 9 21 13 11 6 0 40	TB	
PASSING Charlie Dean Cole Gonzales Brody Palhegyi Totals:	Comp. 15 9 1 25	23 14 3 40	Int 3 1 0 4	Yds 98 118 11 227	TDs 0 0 0 0	24 40 11 40	Sack 0 2 0 2
Camury Reid Marlin Cochran TEAM Cole Gonzales Totals:	11 1 1 1 3 30	14 21 3 3 0 0 99	0 10 0 0 12 13 35	14 11 3 3 -12 -13 64	0 1 0 0 0 0	10 8 3 3 0 0 22	4.7 1.0 3.0 3.0 -12.0 -4.3 2.1
WESTERN CARC RUSHING Branson Adams Markel Townsend Brody Palhegyi Desmond Reid	OLINA Att. 4 6 3	Gain 38 20	Lost 0 0	Net 38 20	TD 0 0	Long 22 7	Avg. 9.5 3.3

GAME 2 ||| KENT STATE

Kent State (0-2) RV/RV Arkansas (2-0).....

		1st	2nd	3rd	4th	Fina
Kent	State	3	3	0	0	6
Arkar	ısas	7	7	7	7	28
QTR.	TEAM	SCORING PLAY				
lst	KSU	A.Glass 48 yd FG, 11-51	, 06:52			
	ARK	A.Grier 25 yd intercep	tion return (C	C.Little kick),	80:00	
2nd	KSU	A.Glass 38 yd FG, 10-52	2, 05:48			
	ARK	A.Armstrong 5 yd pas	s from K.Jeffe	erson (C.Littl	e kick), 8-75,	04:09
3rd	ARK	R.Dubinion 1 yd rush (C.Little kick),	12-91, 06:28		
4th	ARK	A.Armstrong 9 vd pas	s from K Jeffe	erson (C Littl	e kick) 15-73	07:54

	WENT CTATE	ADVANCAC
FIRST DOWNS	KENT STATE	ARKANSAS
RUSHES-YARDS (NET)		
PASSING YDS (NET)	174	136
Passes Comp-Att-Int	11-17-1	13-19-
TOTAL OFFENSE PLAYS-YARDS	200	308
Fumble Returns-Yards	0-0	0-C
Punt Returns-Yards	0-0	1-8
Kickoff Returns-Yards	0-0	1-17
Interception Returns-Yards	0-0	1-25
Punts (Number-Avg)	5-36.4	3-44.7
Fumbles-Lost	0-0	1-0
Penalties-Yards	5-39	4-34
Possession Time	27:44	32:16
Third-Down Conversions	4-12	9-14
Fourth-Down Conversions	0-1	1-2
Red-Zone Scores-Chances		
Sacks By: Number-Yards	2-15	7-50



LB JAHEIM THOMAS stuffed the stat sheet in the home opener with a career-high 12 tackles and 1.5 sacks as part of the Razorbacks' seven sacks in the win.

September 9, 2023 | Fayetteville, Ark.

Donald W. Reynolds Razorback Stadium | Time: 3 p.m. | Attendance: 73,173 TV: SECN > Dave Neal (PBP), Derek Mason (Analyst), Taylor Davis (Sideline)

KENT STATE

RENTSTATE							
RUSHING	Att.	Gain	Lost	Net	TD	Long	Avg.
Gavin Garcia	18	73	5	68	0	15	3.8
Xavier Williams	2	3	0	3	0	3	1.5
Jaylen Thomas	5	5	4	1	0	4	0.2
Michael Alaimo	11	4	50	-46	0	2	-4.2
Totals:	36	85	59	26	0	15	0.7
PASSING	Comp.	Att.	Int	Yds	TDs	Long	Sack
Michael Alaimo	11	17	1	174	0	36	7
RECEIVING	No.	Yds	YAC	TD	Long		
Trell Harris	4	78	28	0	36		
Justin Holmes	4	49	39	0	13		
Luke Floriea	2	14	4	0	8		
Chrishon McCray	1	33	28	0	33		
Totals:	11	174	99	0	36		
PUNTING	No.	Yds	Avg.	Long	120	ТВ	
Josh Smith	5	182	36.4	41	2	0	
FIELD GOALS	Made	Att.	Long	Kicks			
Andrew Glass	2	2	48	48,38			
ARKANSAS							
RUSHING	Att.	Gain	Lost	Net	TD	Long	Avg.
AJ Green	15	84	2	82	0	23	5.5
KJ Jefferson	13	63	15	48	0	18	3.7
Rashod Dubinion	10	36	2	34	1	9	3.4
Dominique Johnson	7	15	7	8	0	4	1.1
Totals:	45	198	26	172	1	23	3.8
PASSING	Comp.	Att.	Int	Yds	TDs	Long	Sack
KJ Jefferson	13	19	0	136	2	36	2
RECEIVING	No.	Yds	YAC	TD	Long		
Andrew Armstrong	4	21	13	2	9		
Isaac TeSlaa	3	51	10	0	36		
Luke Hasz	3	26	7	0	10		
Jaedon Wilson	2	31	9	0	31		
AJ Green	1	7	13	0	7		
Totals:	13	136	52	2	36		
PUNTING	No.	Yds	Avg.	Long	120	ТВ	
Max Fletcher	3	134	44.7	47	1	0	
FIELD GOALS	Made	Att.	Long	Kicks			

TEAM **STATISTICS**

	ARK	OPF
Scoring	84	19
Points per game	42.0	9.5
Points Off Turnovers	35	O
First Downs	40	32
Rushing	19	7
Passing	18	18
Penalty	3	7
Rushing Yardage	277	90
Yards gained rushing	346	184
Yards lost rushing	69	94
Rushing attempts	81	66
Average per rush	3.4	1.4
Average per game	138.5	45.0
TDs Rushing	4	1
Passing Yardage	410	401
Comp-Att-Int	33-44-0	36-57-5
Average per pass	9.3	7.0
Average per catch	12.4	11.1
Average per game	205.0	200.5
TDs Passing	6	200.5
Total offense	687	491
Total plays	125	123
Average per play	5.5	4.0
Average per game	343.5	245.5
Kick returns: #-Yards	3-63	2-37
Punt returns: #-Yards	3-59	2-37
Int returns: #-Yards	5-126	0-0
Kick return average	21.0	18.5
Punt return average	19.7	0.5
Int return average	25.2	0.0
Fumbles-Lost	3-0	1-1
Penalties-Yards	11-120	8-69
Average per game	60.0	34.5
Punts-Yards	8-379	10-404
Average per punt	47.4	40.4
Net punt average	47.3	34.5
Kickoffs-Yards	13-838	6-387
Average per kick	64.5	64.5
Net kick average	41.2	43.0
Time of possession / game	30:47	29:14
3rd-down conversion	15/27	8/27
3rd-down pct	56%	30%
4rd-down conversion	3/4	1/3
4rd-down pct	75%	33%
Sacks by-Yards	9-61	3-28
Misc Yards	0	(
Touchdowns scored	12	1
Field goals - attempts	0-0	4-4
On-Side kicks	0-0	0-0
Red-zone scores	(8-8) 100%	(4-6) 67%
Red-zone touchdowns	(8-8) 100%	(1-6) 17%
PAT-attempts	(12-12) 100%	(1-1) 100%
2-point conversion-attempts		
	(0-0) 0%	(0-0) 0%
Attendance	117570	0.00
	2/58785	0/0
Games / Avg per game Neutral site games	2/58785	

Score by Periods

Team	1st	2nd	3rd	4th	ОТ	ТОТ
Arkansas	28	21	14	21	0	84
Opponents	6	3	7	3	0	19

ARKANSAS GAME-BY-GAME STATISTICS

			Rushi	ing		R	eceiv	/in	g	Pass	ing			Kic	k Re	etu	rns	Pur	t Re	turns	tot
Date	Opponent	no.	yds	td	lg	no.	yds	td	lg	cmp-att-int	yds	td	lg	no.	yds	td	lg	no.	yds t	d Ig	off
09/02/2023	Western Caro.	36	105	3	17	20	274	4	65	20-25-0	274	4	65	2	46	0	28	2	51	0 39	379
09/09/2023	Kent St.	45	172	1	23	13	136	2	36	13-19-0	136	2	36	1	17	0	17	1	8	8 0	308
Arkansas		81	277	4	23	33	410	6	65	33-44-0	410	6	65	3	63	0	28	3	59	0 39	687
Opponents	5	66	90	1	22	36	401	0	40	36-57-5	401	0	40	2	37	0	20	2	1 (0 1	491

Arkansas Averages

Games	Avg/ rush	Avg/ catch	Pass effic	KR avg	PR avg	All purpose avg/game	Total offense avg/game
2	3.4	12.4	198.3	21.0	19.7	467.5	343.5

				Tackl	es	Sacks	Fu	mble	Pass I	Defe	nse	blkd	PAT a	ttemp	ts		off	
Date	Opponent	ua	а	total	tfl-yds	no-yds	ff	fr-yds	int-yds	qbh	brup	kick	kick	rush	rcv	saf	t/o	pts
09/02/2023	Western Caro.	36	36	72	10.0-50	2-11	1	1-0	4-101	1	2	0	8-8	0	0	0	28	56
09/09/2023	Kent St.	21	44	65	11.0-59	7-50	0	0-0	1-25	1	2	0	4-4	0	0	0	7	28
Arkansas		57	80	137	21.0-109	9-61	1	1-0	5-126	2	4	0	12-12	0	0	0	35	84
Opponents		58	90	148	10.0-54	3-28	1	0-0	0-0	1	2	0	1-1	0	0	0	0	19

			Punting								Field	Kickoffs						
Date	Opponent	no.	yds	avg	long	blkd	tb	fc	50+	i20	md-att	long	blkd	no.	yds	avg	tb	ob
09/02/2023	Western Caro.	5	245	49.0	52	0	0	2	3	2	0-0	0	0	8	513	64.1	6	0
09/09/2023	Kent St.	3	134	44.7	47	0	0	3	0	1	0-0	0	0	5	325	65.0	5	0
Arkansas		8	379	47.4	52	0	0	5	3	3	0-0	0	0	13	838	64.5	11	0
Opponents		10	404	40.4	52	0	0	5	2	4	4-4	48	0	6	387	64.5	3	0

OPPONENT GAME-BY-GAME STATISTICS

		l	Rushi	ing		R	eceiv	/in	g	Pass	ing			Kic	k Retu	rns	Pur	nt Retu	rns	tot
Date	Opponent	no.	yds	td	lg	no.	yds	td	lg	cmp-att-int	yds	td	lg	no.	yds td	lg	no.	yds td	lg	off
09/02/2023	Western Caro.	30	64	1	22	25	227	0	40	25-40-4	227	0	40	2	37 0	20	2	1 0	1	291
09/09/2023	Kent St.	36	26	0	15	11	174	0	36	11-17-1	174	0	36	0	0 0	0	0	0 0	0	200
Opponents	j	66	90	1	22	36	401	0	40	36-57-5	401	0	40	2	37 0	20	2	1 0	1	491
Arkansas		81	277	4	23	33	410	6	65	33-44-0	410	6	65	3	63 0	28	3	59 0	39	687

Opponents Averages

Games	Avg/ rush	Avg/ catch	Pass effic	KR avg	PR avg	All purpose avg/game	Total offense avg/game
2	1.4	11.1	104.7	18.5	0.5	264.5	245.5

						Sacks	Fu	ımble	Pass	Defense	blko	PAT a	PAT attempts			f
Date	Opponent	ua	a	total	tfl-yds	no-yds	ff	fr-yds	int-yds	qbh bru	p kicl	kick	rush ro	vs	af t/	o pts
09/02/2023	Western Caro.	31	40	71	4.0-28	1-13	1	0-0	0-0	1	1 0	1-1	0	0	0 (13
09/09/2023	Kent St.	27	50	77	6.0-26	2-15	0	0-0	0-0	0	1 0	0-0	0	0	0 (6 (
Opponents	5	58	90	148	10.0-54	3-28	1	0-0	0-0	1 :	2 0	1-1	0	0	0 (19
Arkansas		57	80	137	21.0-109	9-61	1	1-0	5-126	2 4	1 0	12-12	0	0	0 3	84

			Punting							Field Goals			Kickoffs					
Date	Opponent	no.	yds	avg	long	blkd	tb	fc	50+	i20	md-att	long	blkd	no.	yds	avg	tb	ob
09/02/2023	Western Caro.	5	222	44.4	52	0	0	2	2	2	2-2	34	0	3	192	64.0	1	0
09/09/2023	Kent St.	5	182	36.4	41	0	0	3	0	2	2-2	48	0	3	195	65.0	2	0
Opponents	}	10	404	40.4	52	0	0	5	2	4	4-4	48	0	6	387	64.5	3	0
Arkansas		8	379	47.4	52	0	0	5	3	3	0-0	0	0	13	838	64.5	11	0

TEAM COMPARISON GAME-BY-GAME STATISTICS

	First Downs				Rushing	Passing		Return	Turn-		
Opponent	Score	Total	Rush	Pass	Pen	Number-Yards	Comp-AttInt	Yards	Plays-Yards	Yards	Overs
Western Caro.	56-13	21 / 18	8/3	12 / 10	1/5	36-105 / 30-64	20-25-0 / 25-40-4	274 / 227	61-379 / 70-291	198 / 38	0/5
Kent St.	28-6	19 / 14	11 / 4	6/8	2/2	45-172 / 36-26	13-19-0 / 11-17-1	136 / 174	64-308 / 53-200	50 / 0	0/1
Totals	84-19	40 / 32	19 / 7	18 / 18	3 / 7	81-277 / 66-90	33-44-0 / 36-57-5	410 / 401	125-687 / 123-491	248 / 38	0/6

	3rd Down	4th Down	Time of	TOP	Avg	Avg	Avg	Punting	Penalties	
Opponents	Conversion	Conversion	Possession	Margin	Yds/Rush	Yds/Pass	Yds/Play	Number-Avg	Number-Yards	Sacks
Western Caro.	6-13 / 4-15	2-2 / 1-2	29:17 / 30:43	-01:26	2.9 / 2.1	11.0 / 5.7	6.2 / 4.2	5-49.0 / 5-44.4	7-86.0 / 3-30.0	2/1
Kent St.	9-14 / 4-12	1-2 / 0-1	32:16 / 27:44	04:32	3.8 / 0.7	7.2 / 10.2	4.8 / 3.8	3-44.7 / 5-36.4	4-34.0 / 5-39.0	7/2
Totals	15-27 / 8-27	3-4 / 1-3	61:33 / 58:27	03:06	3.4 / 1.4	9.3 / 7.0	5.5 / 4.0	8-47.4 / 10-40.4	11-120.0 / 8-69.0	9/3

Note: Game totals are displayed in the format TEAM/OPPONENT for each category

ARKANSAS INDIVIDUAL STATISTICS

Receiving

Rushing Player gp att gain loss avg td lg avg/g net AJ Green 19 106 104 5.5 0 23 52.0 3.3 1 KJ Jefferson 2 18 87 28 59 18 29.5 Rashod Dubinion 2 13 51 49 3.8 1 9 24.5 2 Raheim Sanders 1 15 53 11 42 2.8 2 14 42.0 Dominique Johnson 10 22 2 29 7 2.2 0 7 11.0 2 Isaiah Augustave 20 20 5.0 0 10.0 Team 1 0 19 -19 -19.0 0 -9.5 0 Total 2 4 23 138.5 81 346 69 277 3.4 94 22 45.0 Opponents 66 184 90 1.4 1

Passing								
Player	gp	effic	comp-att-int	pct	yds	td	lg	avg/g
KJ Jefferson	2	189.5	31-42-0	73.8	382	5	65	191.0
Jacolby Criswell	1	382.6	2-2-0	100.0	28	1	14	28.0
Total	2	198.3	33-44-0	75.0	410	6	65	205.0
Opponents	2	104.7	36-57-5	63.2	401	0	40	200.5

Player	gp	no.	yds	avg	td	lg	avg/g
Andrew Armstrong	2	9	99	11.0	3	29	49.5
Isaac TeSlaa	2	6	117	19.5	1	36	58.5
Jaedon Wilson	2	5	114	22.8	1	65	57.0
Luke Hasz	2	5	45	9.0	0	14	22.5
Raheim Sanders	1	2	-4	-2.0	0	0	-4.0
Isaiah Sategna	2	2	14	7.0	0	13	7.0
Tyrone Broden	2	1	3	3.0	0	3	1.5
AJ Green	2	1	7	7.0	0	7	3.5
Rashod Dubinion	2	1	1	1.0	0	1	0.5
Davion Dozier	1	1	14	14.0	1	14	14.0
Total	2	33	410	12.4	6	65	205.0
Opponents	2	36	401	11.1	0	40	200.5

ARKANSAS INDIVIDUAL STATISTICS

Scoring

				PAT	•				
Player	td	fg	kick	rush	rcv	pass	dxp	saf	pts
Andrew Armstrong	3	-	-	-	-	-	-	-	18
Raheim Sanders	2	-	-	-	-	-	-	-	12
Cam Little	-	-	12-12	-	-	-	-	-	12
KJ Jefferson	1	-	-	-	-	-	-	-	6
Antonio Grier	1	-	-	-	-	-	-	-	6
Isaac TeSlaa	1	-	-	-	-	-	-	-	6
Jaedon Wilson	1	-	-	-	-	-	-	-	6
Rashod Dubinion	1	-	-	-	-	-	-	-	6
Davion Dozier	1	-	-	-	-	-	-	-	6
Brad Spence	1	-	-	-	-	-	-	-	6
Total	12	0-0	12-12	0	0	0	0	0	84
Opponents	1	4-4	1-1	0	0	0	0	0	19

Field Goals

Player	fg	pct.	01-19	20-29	30-39	40-49	50-99	lg blk
Opponents	4-4	100.0	0-0	0-0	3-3	1-1	0-0	48 0

FG Sequence

Team Name	Arkansas	Opponents
Western Caro.		(34),(33)
Kent St.		(48),(38)

Numbers in (parentheses) indicate field goal was made

Total Offense

Player	g	plays	rush	pass	total	avg/g
KJ Jefferson	2	60	59	382	441	220.5
AJ Green	2	19	104	0	104	52.0
Rashod Dubinion	2	13	49	0	49	24.5
Raheim Sanders	1	15	42	0	42	42.0
Jacolby Criswell	1	3	0	28	28	28.0
Dominique Johnson	2	10	22	0	22	11.0
Isaiah Augustave	2	4	20	0	20	10.0
Team	2	0	-19	0	-19	-9.5
Total	2	125	277	410	687	343.5
Opponents	2	123	90	401	491	245.5

Punting

Player	no.	yds	avg	lg	tb	fc	i20	50+	blk
Max Fletcher	8	379	47.4	52	0	5	3	3	0
Total	8	379	47.4	52	0	5	3	3	0
Opponents	10	404	40.4	52	0	5	4	2	0

Kickoffs

Player	no.	yds	avg	tb	ob	retn	net	ydln
			64.4		0			
Blake Ford	2	130	65.0	2	0			
Total	13	838	64.5	11	0	2	41.2	23
Opponents	6	387	64.5	3	0	3	43	22

	GAME-BY-GAME OFFENSIVE LINE SNAPS												
Player	Total	WCU	KENT	BYU	LSU	TAMU	MISS	ALA	MSU	FLA	AUB	FIU	MIZ
Patrick Kutas	120	55	65										
Beaux Limmer	120	55	65										
Josh Braun	101	55	46										
Andrew Chamblee	80	49	42										
Ty'Kieast Crawford	75	55	20										
Brady Latham	65	-	65										
Devon Manuel	54	31	23										
Amaury Wiggins	8	8	-										
E'Marion Harris	7	7	-										
Josh Street	7	7	-										

ARKANSAS INDIVIDUAL STATISTICS

All Purpose

Player	g	rush	rcv	pr	kr	ir	total	avg/g
Isaiah Sategna	2	0	14	59	63	0	136	68.0
Isaac TeSlaa	2	0	117	0	0	0	117	58.5
Jaedon Wilson	2	0	114	0	0	0	114	57.0
AJ Green	2	104	7	0	0	0	111	55.5
Andrew Armstrong	2	0	99	0	0	0	99	49.5
Brad Spence	2	0	0	0	0	85	85	42.5
KJ Jefferson	2	59	0	0	0	0	59	29.5
Rashod Dubinion	2	49	1	0	0	0	50	25.0
Luke Hasz	2	0	45	0	0	0	45	22.5
Raheim Sanders	1	42	-4	0	0	0	38	38.0
Antonio Grier	1	0	0	0	0	25	25	25.0
Dominique Johnson	2	22	0	0	0	0	22	11.0
Isaiah Augustave	2	20	0	0	0	0	20	10.0
Dwight McGlothern	2	0	0	0	0	16	16	8.0
Davion Dozier	1	0	14	0	0	0	14	14.0
Tyrone Broden	2	0	3	0	0	0	3	1.5
Team	2	-19	0	0	0	0	-19	-9.5
Total	2	277	410	59	63	126	935	467.5
Opponents	2	90	401	1	37	0	529	264.5

Punt Returns

Player	no.	yds	avg	td	lg
Isaiah Sategna	3	59	19.7	0	39
Total	3	59	19.7	0	39
Opponents	2	1	0.5	0	1

Interceptions

Player	no.	yds	avg	td	lg
Hudson Clark	1	0	0.0	0	0
Antonio Grier	1	25	25.0	1	25
Dwight McGlothern	1	16	16.0	0	16
Jayden Johnson	1	0	0.0	0	0
Brad Spence	1	85	85.0	1	85
Total	5	126	25.2	2	85
Opponents	0	0	0.0	0	0

Kick Returns

Player	no.	yds	avg	td	lg
Isaiah Sategna	3	63	21.0	0	28
Total	3	63	21.0	0	28
Opponents	2	37	18.5	0	20

Fumble Returns

Player	no.	yds	avg	td	lg
TJ Metcalf	1	0	0.0	0	0
Total	1	0	0.0	0	0
Opponents	0	0	0.0	0	0

ARKANSAS DEFENSIVE STATISTICS

				Т	ackles	5	Sacks	Pass	defens	se	Fumbl	es	blk	d
##	Player	gp	ua	а	tot	tfl/yds	no-yds	int-yds	brup	qbh	fr-yds	ff	kick	saf
28	Jaheim Thomas	2	7	13	20	3.5-16	1.5-8		1					
8	Jayden Johnson	2	7	6	13	0.5-0		1-0				1		
27	Chris Paul Jr.	2	4	6	10	1-6	1-6							
9	Taurean Carter	2	2	5	7	1.5-5	1-4			1				
15	Jaheim Singletary	2	4	3	7	0.5-1								
40	Landon Jackson	2	3	3	6	3-29	1-15							
5	Cameron Ball	2	1	5	6									
22	Brad Spence	2	1	4	5	•		1-85						
93	Keivie Rose	2	3	2	5	2-14	1.5-13							
13	Alfahiym Walcott	2	3	2	5				1					
50	Eric Gregory	2	2	2	4	0.5-1				1				
18	TJ Metcalf	2	4		4						1-0			
94	Jon Hill	1		4	4									
11	Jaylon Braxton	2	2	1	3				1					
36	Jordan Crook	2	1	2	3									
3	Antonio Grier	1	1	2	3			1-25						
7	Trajan Jeffcoat	1	1	2	3	2-11	1.5-9							
17	Hudson Clark	2	2	1	3	1-5		1-0						
6	John Morgan III	2	1	2	3	1-6	1-6							
1	Lorando Johnson	2	2	1	3	1-7			1					
21	Jaylen Lewis	1		2	2									
56	Zach Williams	2		2	2									
41	Kyle Thompson	1		2	2									
0	Nico Davillier	2		2	2									
58	Jashaud Stewart	1	1	1	2	1-3								
95	Ian Geffrard	1		2	2									
10	Anthony Booker Jr.	2	1	1	2	1.5-1	0.5-0							
24	LaDarrius Bishop	2		1	1									
33	Dylan Hasz	2		1	1									
25	Kee'yon Stewart	1	1		1									
97	Quincy Rhodes Jr.	1	1		1									
2	Dwight McGlothern	2	1		1	1-4		1-16						
17	Tyrone Broden	2	1		1									
	Totals	2	57	80	137	21-109	9-61	5-126	4	2	1-0	1	0	0
	Opponents	2	58	90	148	10-54	3-28	0-0	2	1	0-0	1	0	0

ARKANSAS INDIVIDUAL GAME HIGHS							
RUSHES	15	AJ Green vs Kent St. (09/09/2023)					
	15	Raheim Sanders vs Western Caro. (09/02/2023)					
YARDS RUSHING	82	AJ Green vs Kent St. (09/09/2023)					
TD RUSHES	2	Raheim Sanders vs Western Caro. (09/02/2023)					
LONG RUSH	23	AJ Green vs Kent St. (09/09/2023)					
PASS ATTEMPTS	23	KJ Jefferson vs Western Caro. (09/02/2023)					
PASS COMPLETIONS	18	KJ Jefferson vs Western Caro. (09/02/2023)					
YARDS PASSING	246	KJ Jefferson vs Western Caro. (09/02/2023)					
TD PASSES	3	KJ Jefferson vs Western Caro. (09/02/2023)					
LONG PASS	65	KJ Jefferson vs Western Caro. (09/02/2023)					
RECEPTIONS	5	Andrew Armstrong vs Western Caro. (09/02/2023)					
YARDS RECEIVING	83	Jaedon Wilson vs Western Caro. (09/02/2023)					
TD RECEPTIONS	2	Andrew Armstrong vs Kent St. (09/09/2023)					
LONG RECEPTION	65	Jaedon Wilson vs Western Caro. (09/02/2023)					
PUNTS	5	Max Fletcher vs Western Caro. (09/02/2023)					
PUNTING AVG	49.0	Max Fletcher vs Western Caro. (09/02/2023)					
LONG PUNT	52	Max Fletcher vs Western Caro. (09/02/2023)					
PUNTS INSIDE 20	2	Max Fletcher vs Western Caro. (09/02/2023)					
LONG PUNT RETURN	39	Isaiah Sategna vs Western Caro. (09/02/2023)					
LONG KICKOFF RETURN	28	Isaiah Sategna vs Western Caro. (09/02/2023)					
TACKLES	12	Jaheim Thomas vs Kent St. (09/09/2023)					
SACKS	1.5	Jaheim Thomas vs Kent St. (09/09/2023)					
	1.5	Trajan Jeffcoat vs Kent St. (09/09/2023)					
TACKLES FOR LOSS	2	Jaheim Thomas vs Kent St. (09/09/2023)					
	2	Trajan Jeffcoat vs Kent St. (09/09/2023)					

ARKANSAS TEAM GAME HIGHS								
RUSHES	45	Kent St. (09/09/2023)						
YARDS RUSHING	172	Kent St. (09/09/2023)						
YARDS PER RUSH	3.8	Kent St. (09/09/2023)						
TD RUSHES	3	Western Caro. (09/02/2023)						
PASS ATTEMPTS	25	Western Caro. (09/02/2023)						
PASS COMPLETIONS	20	Western Caro. (09/02/2023)						
YARDS PASSING	274	Western Caro. (09/02/2023)						
YARDS PER PASS	11.0	Western Caro. (09/02/2023)						
TD PASSES	4	Western Caro. (09/02/2023)						
TOTAL PLAYS	64	Kent St. (09/09/2023)						
TOTAL OFFENSE	379	Western Caro. (09/02/2023)						
YARDS PER PLAY	6.2	Western Caro. (09/02/2023)						
POINTS	56	Western Caro. (09/02/2023)						
SACKS BY	7	Kent St. (09/09/2023)						
FIRST DOWNS	21	Western Caro. (09/02/2023)						
PENALTIES	7	Western Caro. (09/02/2023)						
PENALTY YARDS	86	Western Caro. (09/02/2023)						
TURNOVERS	0	Kent St. (09/09/2023)						
	0	Western Caro. (09/02/2023)						
PUNTS	5	Western Caro. (09/02/2023)						
PUNTING AVG	49.0	Western Caro. (09/02/2023)						
LONG PUNT	52	Western Caro. (09/02/2023)						
PUNTS INSIDE 20	2	Western Caro. (09/02/2023)						
LONG PUNT RETURN	39	Western Caro. (09/02/2023)						

OPPONENT INDIVIDUAL GAME HIGHS

RUSHES	36	Western Caro. (09/02/2023)
YARDS RUSHING	105	Western Caro. (09/02/2023)
YARDS PER RUSH	2.9	Western Caro. (09/02/2023)
TD RUSHES	1	Kent St. (09/09/2023)
PASS ATTEMPTS	19	Kent St. (09/09/2023)
PASS COMPLETIONS	13	Kent St. (09/09/2023)
YARDS PASSING	136	Kent St. (09/09/2023)
YARDS PER PASS	7.2	Kent St. (09/09/2023)
TD PASSES	2	Kent St. (09/09/2023)
TOTAL PLAYS	61	Western Caro. (09/02/2023)
TOTAL OFFENSE	308	Kent St. (09/09/2023)
YARDS PER PLAY	4.8	Kent St. (09/09/2023)
POINTS	28	Kent St. (09/09/2023)
SACKS BY	2	Western Caro. (09/02/2023)
FIRST DOWNS	19	Kent St. (09/09/2023)
PENALTIES	4	Kent St. (09/09/2023)
PENALTY YARDS	34	Kent St. (09/09/2023)
INTERCEPTIONS BY	1	Kent St. (09/09/2023)
PUNTS	3	Kent St. (09/09/2023)
PUNTING AVG	44.7	Kent St. (09/09/2023)
LONG PUNT	47	Kent St. (09/09/2023)
PUNTS INSIDE 20	1	Kent St. (09/09/2023)
LONG PUNT RETURN	8	Kent St. (09/09/2023)

OPPONENT TEAM GAME HIGHS

RUSHES	18	Gavin Garcia vs Kent St. (09/09/2023)
YARDS RUSHING	68	Gavin Garcia vs Kent St. (09/09/2023)
TD RUSHES	1	Desmond Reid vs Western Caro. (09/02/2023)
LONG RUSH	22	Branson Adams vs Western Caro. (09/02/2023)
PASS ATTEMPTS	23	Charlie Dean vs Western Caro. (09/02/2023)
PASS COMPLETIONS	15	Charlie Dean vs Western Caro. (09/02/2023)
YARDS PASSING	174	Michael Alaimo vs Kent St. (09/09/2023)
TD PASSES	none	
LONG PASS	40	Cole Gonzales vs Western Caro. (09/02/2023)
RECEPTIONS	4	Trell Harris vs Kent St. (09/09/2023)
	4	Justin Holmes vs Kent St. (09/09/2023)
	4	Calvin Jones vs Western Caro. (09/02/2023)
YARDS RECEIVING	78	Trell Harris vs Kent St. (09/09/2023)
TD RECEPTIONS	none	
LONG RECEPTION	40	Censere Lee vs Western Caro. (09/02/2023)
FIELD GOALS	2	Andrew Glass vs Kent St. (09/09/2023)
	2	Richard McCollum vs Western Caro. (09/02/2023)
LONG FIELD GOALS	48	Andrew Glass vs Kent St. (09/09/2023)
PUNTS	5	Josh Smith vs Kent St. (09/09/2023)
	5	Stephen Brantley vs Western Caro. (09/02/2023)
PUNTING AVG	44.4	Stephen Brantley vs Western Caro. (09/02/2023)
LONG PUNT	52	Stephen Brantley vs Western Caro. (09/02/2023)
PUNTS INSIDE 20	2	Josh Smith vs Kent St. (09/09/2023)
	2	Stephen Brantley vs Western Caro. (09/02/2023)
LONG PUNT RETURN	1	AJ Colombo vs Western Caro. (09/02/2023)
LONG KICKOFF RETURN	20	Calvin Jones vs Western Caro. (09/02/2023)
TACKLES	10	Bryce Sheppert vs Kent St. (09/09/2023)
SACKS	1	Matt Harmon vs Kent St. (09/09/2023)
	1	Ed Jones IV vs Western Caro. (09/02/2023)
TACKLES FOR LOSS	1.5	Matt Harmon vs Kent St. (09/09/2023)
INTERCEPTIONS	none	

ARKANSAS 3RD-DOWN CONVERSIONS

Date	Opponent		Score	Ove	rall	1st	Qtr	2nc	l Qtr	3rd	Qtr	4th	Qtr	Over	time
09/02/2023	Western Caro.	W	56-13	6-13	46.2	2-3	66.7	1-5	20.0	2-3	66.7	1-2	50.0	0-0	0.0
09/09/2023	Kent St.	W	28-6	9-14	64.3	1-3	33.3	2-3	66.7	4-5	80.0	2-3	66.7	0-0	0.0
	Arkansas			15-27	55.6	3-6	50.0	3-8	37.5	6-8	75.0	3-5	60.0	0-0	0.0
	Opponents			8-27	29.6	1-8	12.5	1-5	20.0	1-5	20.0	5-9	55.6	0-0	0.0

	ARKANSAS 4TH-DOWN CONVERSIONS														
Date	Opponent		Score	Ov	erall	1st	Qtr	2n	d Qtr	3rd	Qtr	4tl	h Qtr	Over	time
09/02/2023	Western Caro.	W	56-13	2-2	100.0	0-0	0.0	2-2	100.0	0-0	0.0	0-0	0.0	0-0	0.0
09/09/2023	Kent St.	W	28-6	1-2	50.0	0-0	0.0	0-0	0.0	0-1	0.0	1-1	100.0	0-0	0.0
	Arkansas			3-4	75.0	0-0	0.0	2-2	100.0	0-1	0.0	1-1	100.0	0-0	0.0
	Opponents			1-3	33.3	0-0	0.0	0-0	0.0	1-2	50.0	0-1	0.0	0-0	0.0

	ARKANSAS TIME OF POSSESSION											
Date	Opponent		Score	Overall	1st Qtr	2nd Qtr	3rd Qtr	4th Qtr	Overtime			
09/02/2023	Western Caro.	W	56-13	29:17	06:37	09:48	06:35	06:17	00:00			
09/09/2023	Kent St.	W	28-6	32:16	03:25	06:31	08:21	13:59	00:00			
	Arkansas		Total	61:33	10:02	16:19	14:56	20:16	00:00			
			Avg.	30:47	05:01	08:10	07:28	10:08	00:00			
	Opponents		Total	58:27	18:31	15:08	10:20	14:28	00:00			
			Avg.	29:14	09:15	07:34	05:10	07:14	00:00			

ARKANSAS PASSING GAME-BY-GAME STATISTICS

#1 KJ Jefferson	Comp	Att	Int	Pct	Yards	TD	Long	Sacked	Effic.
Western Caro.	18	23	0	78.3	246	3	65	1-13	211.1
Kent St.	13	19	0	68.4	136	2	36	2-15	163.3
Totals	31	42	0	73.8	382	5	65	3-28	189.5

#6 Jacolby Criswell	Comp	Att	Int	Pct	Yards	TD	Long	Sacked	Effic.
Western Caro.	2	2	0	100.0	28	1	14	0-0	382.6
Totals	2	2	0	100.0	28	1	14	0-0	382.6

ARKANSAS RUSHING/RECEIVING GAME-BY-GAME STATISTICS

Rushing

Player	No-Yds/TD	WCU	KentSt
AJ Green	19-104/0	4-22/0	15-82/0
KJ Jefferson	18-59/1	5-11/1	13-48/0
Raheim Sanders	15-42/2	15-42/2	DNP
Rashod Dubinion	13-49/1	3-15/0	10-34/1
Dominique Johnson	10-22/0	3-14/0	7-8/0
Isaiah Augustave	4-20/0	4-20/0	-
Jacolby Criswell	1-0/0	1-0/0	DNP

Receiving

Player	No-Yds/TD	WCU	KentSt
Andrew Armstrong	9-99/3	5-78/1	4-21/2
Isaac TeSlaa	6-117/1	3-66/1	3-51/0
Jaedon Wilson	5-114/1	3-83/1	2-31/0
Luke Hasz	5-45/0	2-19/0	3-26/0
Isaiah Sategna	2-14/0	2-14/0	-
Raheim Sanders	24/0	24/0	DNP
Davion Dozier	1-14/1	1-14/1	DNP
AJ Green	1-7/0	-	1-7/0
Tyrone Broden	1-3/0	1-3/0	-
Rashod Dubinion	1-1/0	1-1/0	-

ARKANSAS RETURNS GAME-BY-GAME STATISTICS

Punt Returns

Player	No-Yds	wcu	KentSt
Isaiah Sategna	3-59	2-51	1-8

Kick Returns

Player	No-Yds	WCU	KentSt
Isaiah Sategna	3-63	2-46	1-17

Interceptions Returns

Player	No-Yds	wcu	KentSt
Brad Spence	1-85	1-85	-
Antonio Grier	1-25	DNP	1-25
Dwight McGlothern	1-16	1-16	-
Jayden Johnson	1-0	1-0	-
Hudson Clark	1-0	1-0	-

Fumble Returns

Player	No-Yds	wcu	KentSt		
TJ Metcalf	1-0	1-0	-		

ARKANSAS TACKLES FOR LOSS GAME-BY-GAME STATISTICS

Player	UA-A	Total	WCU	KentSt
Jaheim Thomas	2-3	3.5	1.5-8	2.0-8
Landon Jackson	2-2	3.0	1.5-12	1.5-17
Trajan Jeffcoat	1-2	2.0	DNP	2.0-11
Keivie Rose	1-2	2.0	1.5-8	0.5-6
Taurean Carter	1-1	1.5	1.0-4	0.5-1
Anthony Booker Jr.	1-1	1.5	1.0-1	0.5-0
Lorando Johnson	1-0	1.0	1.0-7	-
Dwight McGlothern	1-0	1.0	1.0-4	-
John Morgan III	1-0	1.0	-	1.0-6
Hudson Clark	1-0	1.0	1.0-5	-
Jashaud Stewart	1-0	1.0	DNP	1.0-3
Chris Paul Jr.	0-2	1.0	-	1.0-6
Jayden Johnson	0-1	0.5	-	0.5-0
Jaheim Singletary	0-1	0.5	0.5-1	-
Eric Gregory	0-1	0.5	-	0.5-1

ARKANSAS SACKS GAME-BY-GAME STATISTICS

Player	UA-A	Total	WCU	KentSt
Trajan Jeffcoat	1-1	1.5	DNP	1.5-9
Jaheim Thomas	1-1	1.5	-	1.5-8
Keivie Rose	1-1	1.5	1-7	0.5-6
John Morgan III	1-0	1	-	1-6
Taurean Carter	1-0	1	1-4	-
Landon Jackson	1-0	1	-	1-15
Chris Paul Jr.	0-2	1	-	1-6
Anthony Booker Jr.	0-1	0.5	-	0.5-0

ARKANSAS TOTAL TACKLES GAME-BY-GAME STATISTICS

			OAG	
Player	S-A	Total	wcu	KentSt
Jaheim Thomas	7-13	20	4-4	3-9
Jayden Johnson	7-6	13	4-1	3-5
Chris Paul Jr.	4-6	10	1-4	3-2
Jaheim Singletary	4-3	7	4-2	0-1
Taurean Carter	2-5	7	2-1	0-4
Landon Jackson	3-3	6	2-2	1-1
Cameron Ball	1-5	6	0-2	1-3
Alfahiym Walcott	3-2	5	2-1	1-1
Keivie Rose	3-2	5	1-1	2-1
Brad Spence	1-4	5	0-2	1-2
TJ Metcalf	4-0	4	4-0	-
Eric Gregory	2-2	4	1-0	1-2
Jon Hill	0-4	4	0-4	DNP
Lorando Johnson	2-1	3	2-0	0-1
Jaylon Braxton	2-1	3	2-1	-
Hudson Clark	2-1	3	2-0	0-1
Antonio Grier	1-2	3	DNP	1-2
John Morgan III	1-2	3	0-1	1-1
Trajan Jeffcoat	1-2	3	DNP	1-2
Jordan Crook	1-2	3	1-1	0-1
Anthony Booker Jr.	1-1	2	1-0	0-1
Jashaud Stewart	1-1	2	DNP	1-1
Nico Davillier	0-2	2	0-1	0-1
Jaylen Lewis	0-2	2	0-2	DNP
Kyle Thompson	0-2	2	0-2	DNP
Zach Williams	0-2	2	-	0-2
Ian Geffrard	0-2	2	0-2	DNP
Dwight McGlothern	1-0	1	1-0	-
Tyrone Broden	1-0	1	1-0	-
Kee'yon Stewart	1-0	1	DNP	1-0
Quincy Rhodes Jr.	1-0	1	1-0	DNP
LaDarrius Bishop	0-1	1	0-1	-
Dylan Hasz	0-1	1	0-1	-

ARKANSAS FUMBLES GAME-BY-GAME STATISTICS

Fumbles

Player	No-Lost	WCU	KentSt
KJ Jefferson	1-0	1-0	-

Fumbles Forced

Player	Number	wcu	KentSt
Jayden Johnson	1	1	-

Fumbles Recovered

Player	Number	WCU	KentSt
TJ Metcalf	1	1	-

WEEKLY MEDIA SCHEDULE: BYU

No media availability

Presser: Coach Pittman

5:10 p.m. Practice Viewing

4:30 p.m. Practice Viewing

6:25 p.m. Zoom: Student-Athletes

SEC Teleconference: Coach Pittman

2 p.m. Zoom: Coach Pittman

Sam Pittman Live

No media availability

No media availability

BYU Kickoff - 6:30 p.m. TV - ESPN2

Postgame Presser Coach Pittman & Student-Athletes

ARKANSAS COMMUNICATIONS



KYLE PARKINSON Associate AD/Communications

Cell(479) 387-4753 Email.....kparkin@uark.edu Twitter.....@TheOtherKP



OLIVER GRIGG Assistant Director/Communications Cell (479) 502-6577

Email.....ogrigg@uark.edu Twitter.....@Oliver_Grigg



GRACE TAFOLLA Assistant Director/Communications

Cell(319) 310-4576 Email.....gtafolla@uark.edu Twitter.....@GraceTafolla

Office: (479) 575-2751 Fax: (479) 575-7481

Fayetteville Press Box: (479) 575-6622 Little Rock Press Box: (501) 663-0514

Mailing Address:

Arkansas Communications P.O. Box 7777 Fayetteville, AR 72701

Overnight/Physical Address:

University of Arkansas Arkansas Communications 350 N Razorback Road Fayetteville, AR 72701

GAME CREDENTIAL REQUESTS

All requests for media and/or photo credentials must be made online at SportsSystems.com/Arkansas. Requests should be made at least 10 days in advance. Credentials must be requested and will be granted on a game-by-game basis only. No multi-game or full season credentials will be issued.

Credentials will not be mailed. They may be picked up beginning three hours prior to kickoff at the media will call station at the base of the elevator at both Donald W. Reynolds Razorback Stadium in Fayetteville and War Memorial Stadium in Little Rock. Photo identification is required when picking up credentials

ARKANSAS FTP SITE

An FTP site is available for members of the media. For more information concerning the FTP site, contact Michelle Glover (mlglover@uark.edu).

SEC COACHES TELECONFERENCE

In conjunction with the Southeastern Conference, head coach Sam Pittman will participate each week in the league's teleconference of football coaches. The teleconferences will be conducted each Wednesday from Aug. 30 to Nov. 15 from 10 a.m. CT to 12:10 p.m. CT.

Accredited media members only may access the broadcast-quality teleconference. Callers may participate in the question-and-answer session with an individual coach or all SEC coaches. For more information and the teleconference number, contact the SEC Media Relations Office at (205) 458-3000.

10:00 a.m	Brian Kelly, LSU
10:10 a.m	Kirby Smart, Georgia
10:20 a.m	Billy Napier, Florida
10:30 a.m	OPEN
10:40 a.m	Sam Pittman, Arkansas
10:50 a.m	Josh Heupel, Tennessee
11:00 a.m	Nick Saban, Alabama
11:10 a.m	Shane Beamer, South Carolina
11:20 a.m	Eliah Drinkwitz, Missouri
11:30 a.m	Jimbo Fisher, Texas A&M
11:40 a.m	Mark Stoops, Kentucky
11:50 a.m	Zach Arnett, Mississippi State
Noon	Lane Kiffin, Ole Miss
12:10 p.m	Hugh Freeze, Auburn
12:20 p.m	Clark Lea. Vanderbilt

SAM PITTMAN LIVE

"Sam Pittman Live," Coach Pittman's weekly radio show presented by Lindsey and Westrock Coffee Company airs on Wednesday nights starting at 7 p.m. For the 14th straight year, the one-hour radio show will be broadcast live from the Catfish Hole.

The show will be carried throughout the state of Arkansas on the Razorback Sports Network and locally in Fayetteville on 105.3 FM, 99.5, 92.1 FM and 1290 AM.

RAZORBACK FOOTBALL WITH SAM PITTMAN

"Razorback Football with Sam Pittman" is the official television coach's show of Razorback football. The one-hour show will air statewide and throughout the region on numerous television affiliates. A total of 12 shows will air throughout the season on the following stations: KATV (Sunday at 10:30 p.m.), KFSM (Sunday at 10:30 p.m.) and KNXW (Sunday at 9:30 p.m.).

The show will also be available regionally on Cox Sports Television on Wednesdays at 6 p.m. and Fox Sports Southwest on Tuesdays at 4 p.m.

RADIO AFFILIATES

Batesville	KWOZ-FM	103.3
Camden	KCXY-FM	95.3
Camden	KAMD-FM	97.1
Crossett	KAGH-FM	104.9
Crossett	KAGH-AM	800
DeQueen	KDQN-FM	92.1
DeWitt	KDEW-FM	97.3
El Dorado	KMRX-FM	96.1
Fayetteville	KQSM-FM	92.1
Fayetteville	KAKS-FM	99.5
Fayetteville	K237GR	95.3
Forrest City	KBFC-FM	93.5
Fort Smith	KERX-FM	95.3
Glenwood	KHGZ-FM	98.9
Glenwood	KHGZ-AM	670
Hot Springs/Mena	KTTG-FM	96.3
Jonesboro	KEGI-FM	100.5
Joplin, Mo	KHST-FM	101.7
Little Rock	KABZ-FM	103.7
Magnolia	KZHE-FM	100.5
Marshall	KBCN-FM	104.3
Mena	KENA-FM	104.1
Monett, Mo	KKBL-FM	95.9
Monticello	KGPQ-FM	99.9
Morrilton	KCON-FM	99.3
Mountain Home	KOMT-FM	93.5
Ozark	KDYN-FM	96.7
Ozark	KDYN-AM	1540
Searcy	KRZS-FM	99.1
Texarkana	KKTK-AM	1400
Tulsa, Okla	KYAL-FM	99.9
Tulsa, Okla	KYAL-AM	1550
Wynne	KWYN-FM	92.5