

Southwest Classic • Saturday, Sept. 30, 2023 • 11 a.m. • SEC Network • AT&T Stadium (80,000) • Arlington, Texas

SEC NETWORK

Dave Neal (play-by-play) Matt Stinchcomb (analyst) Alyssa Lang (reporter)

ESPN RADIO

Mike Couzens (play-by-play) Max Starks (analyst) Mike Peasley (reporter)

RAZORBACK/LEARFIELD RADIO NETWORK

Chuck Barrett (play-by-play) Quinn Grovey (analyst) Geno Bell (reporter)

SIRIUS XM RADIO

Channel 80 (national broadcast) or 135 or 191 App 80 (national broadcast) or 962

COACHING STAFF

ON THE FIELD (Year at Arkansas) Sam Pittman – Head Coach (4th) Jimmy Smith – Associate Head Coach/Running Backs (4th) Scott Fountain - Assistant Head Coach/Special Teams (4th) Marcus Woodson - Co-Defensive Coordinator (1st) Deke Adams - Defensive Line (2nd) Kenny Guiton - Wide Receivers (3rd) Cody Kennedy - Offensive Line (3rd) Deron Wilson - Secondary (1st)

IN THE BOOTH

Dan Enos - Offensive Coordinator/QBs (1st) Travis Williams - Defensive Coordinator (1st) Morgan Turner – Tight Ends (1st)

FOUR DOWNS

>>>>>>>

Under head coach Sam Pittman, the Hogs are a perfect 14-0 when winning the turnover battle. Arkansas boasts a 9-0 record when generating three or more takeways in the Pittman era.



Since the start of the 2020 campaign, Sam Pittman's first season as head coach, the Arkansas defense has totaled 41 interceptions in 40 games - thirdmost among SEC teams during that span.



QB KJ Jefferson has thrown for at least one touchdown in 15 consecutive games under center. His 57 career passing touchdowns are tied for third-most in the Razorbacks' record book.

>>>>>>>

QB KJ Jefferson is first on the Hogs' career touchdown responsibility list with 77 (57 passing, 20 rushing). He matched QB Matt Jones' program record of 77 (53 passing, 24 rushing) in 10 fewer games.





TEXAS A&M AGGIES (3-1, 1-0 SEC) AP/Coaches: RV/RV Head Coach: Jimbo Fisher (Salem, '90) Career Record: 125-45 (14th season) Record at Texas A&M: 42-22 (6th season)



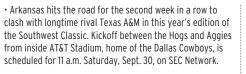


ARKANSAS RAZORBACKS (2-2, 0-1 SEC) AP/Coaches: NR/NR Head Coach: Sam Pittman (Pittsburg State, '86) Career Record: 21-19 (4th season) Record at Arkansas: Same

JEFFERSON

HOD DUBINION

THE RUNDOWN



• The Razorbacks' trip to Arlington, Texas, is their second of four consecutive SEC games away from the friendly confines of Donald W. Reynolds Razorback Stadium. This season marks the first time since 1925 that Arkansas plays each of its first four conference games away from home.

• Arkansas boasts a 42-34-3 record against Texas A&M. The Razorbacks, however, have dropped 10 of their last 11 meetings with the Aggies, most recently securing a win in 2021 to snap a nine-game losing streak in the series.

• QB KJ Jefferson has completed 77-of-108 (70.4%) passes for 918 yards and nine touchdowns while also rushing for 128 yards and a touchdown through four games this season. Jefferson, who has thrown for at least one touchdown in each of his last 15 games under center, ranks first on Arkansas' career touchdown responsibility list with 77 (57 passing touchdowns, 20 rushing touchdowns) after his three-touchdown performance at LSU.

· RB Rashod Dubinion has rushed for 174 yards and a touchdown on a team-high 41 carries (4.2 ypc) through the Hogs' first four games of the 2023 season. Filling in for injured star RB Raheim "Rocket" Sanders, Dubinion logged a career-high 15 rushing attempts for 78 yards (5.2 ypc) and recorded three receptions for 35 yards at LSU.

• WR Andrew Armstrong has quickly emerged as QB KJ Jefferson's go-to receiver, leading the Razorbacks with 24 receptions for 273 vards and three touchdowns through four games this season. The Texas A&M-Commerce transfer, who is in his first year at Arkansas, has recorded at least one catch in 20 consecutive games dating back to 2021.

· DB Dwight McGlothern, the Hogs' active career leader in interceptions, is responsible for a team-leading three takeaways this season. The transfer from LSU has picked off two passes and forced a fumble through Arkansas' first four games. For his career, McGlothern has totaled seven interceptions - six of which have come as a Razorback.

\$£ ====





| RECEIVING |
|-----------|
| 24 REC |
| 24 REC |
| 273 YDS |
| 3 TD |

PASSING

77/108 (70.4%)

918 YDS

9 TD/3 INT

RUSHING

41 ATT

174 YDS

1 T D

NDREW ARMSTRONG







INSIDE THE SERIES

All-Time Record: Arkansas leads, 42-34-3 In Favetteville: Arkansas leads, 12-7-2 In College Station: Arkansas leads, 17-15-1 In Little Rock: Arkansas leads, 9-3 In Arlington: Texas A&M leads, 8-4 In Dallas: Texas A&M leads, 1-0 Most points scored by Arkansas: 47 (2009) Most points scored by Texas A&M: 58 (2012) Largest margin of victory by Arkansas: 39 (1970) Largest margin of victory by Texas A&M: 48 (2012) Largest win streak by Arkansas: 9 (1958-66) Largest win streak by Texas A&M: 9 (2012-20)

SERIES HISTORY

| Previous 18 meet | tings | | |
|------------------|-------------|------------------------|---------------|
| Date | UA/Opp Rank | Site | Result |
| Nov. 12, 1988 | 11/NR | Fayetteville, Ark. | W, 25-20 |
| Nov. 24, 1989 | 9/14 | College Station, Texas | W, 23-22 |
| Nov. 17, 1990 | | Fayetteville, Ark. | L, 20-16 |
| Nov. 16, 1991 | NR/13 | College Station, Texas | L, 13-3 |
| Oct. 3, 2009 | | Arlington, Texas | W, 47-19 |
| Oct. 9, 2010 | 11/NR | Arlington, Texas | W, 24-17 |
| Oct. 1, 2011 | 18/14 | Arlington, Texas | W, 42-38 |
| Sept. 29, 2012 | | College Station, Texas | L, 58-10 |
| Sept. 28, 2013 | NR/10 | Fayetteville, Ark. | L, 45-33 |
| Sept. 27, 2014 | NR/6 | Arlington, Texas | L, 35-28 (OT) |
| Sept. 26, 2015 | NR/14 | Arlington, Texas | L, 28-21 (OT) |
| Sept. 24, 2016 | 17/10 | Arlington, Texas | L, 45-24 |
| Sept. 23, 2017 | | Arlington, Texas | L, 50-43 (0T) |
| Sept. 29, 2018 | | Arlington, Texas | L, 24-17 |
| Sept. 28. 2019 | NR/23 | Arlington, Texas | L, 31-27 |
| 0ct. 31, 2020 | NR/8 | College Station, Texas | L, 42-31 |
| Sept. 25, 2021 | 16/7 | Arlington, Texas | W, 20-10 |
| Sept. 24, 2022 | 10/23 | Arlington, Texas | L, 23-21 |
| | | | |

100-YARD RUSHING GAMES (14)

| Player | Date | Rushes | Yards | TDs |
|---------------|----------|--------|-------|-----|
| KJ Jefferson | 9/24/22 | 18 | 105 | |
| Rakeem Boyd | 10/31/20 | 18 | 100 | 1 |
| Alex Collins | 9/26/15 | 26 | 151 | 1 |
| Alex Collins | 9/27/14 | 21 | 131 | 1 |
| Alex Collins | 9/28/13 | 14 | 116 | 1 |
| James Tolbert | 11/15/80 | 29 | 125 | 2 |
| Darryl Bowles | 11/17/79 | 16 | 169 | 2 |
| Ben Cowins | 11/12/77 | 30 | 111 | 2 |
| Dickey Morton | 11/3/73 | 27 | 147 | 0 |
| Bobby Burnett | 10/30/65 | 25 | 111 | 2 |
| Jim Mooty | 10/31/59 | 19 | 112 | 2 |
| Henry Moore | 10/30/54 | 26 | 134 | 1 |
| Lamar McHan | 11/3/51 | 26 | 189 | 2 |
| Clyde Scott | 11/1/47 | 22 | 115 | 1 |
| | | | | |

300-YARD PASSING GAMES (5)

| Player | Date | C-A | Yards | TDs |
|--------------|----------|-------|-------|-----|
| Austin Allen | 9/24/16 | 28-42 | 371 | 2 |
| Tyler Wilson | 9/29/12 | 29-59 | 373 | 1 |
| Tyler Wilson | 10/1/11 | 30-51 | 510 | 3 |
| Ryan Mallett | 10/9/10 | 27-38 | 310 | 3 |
| Joe Ferguson | 10/30/71 | 31-51 | 345 | 0 |

100-YARD RECEIVING GAMES (11)

| Player | Date | Rec. | Yards | TDs |
|-----------------|----------|------|-------|-----|
| Treylon Burks | 9/25/21 | 6 | 167 | 1 |
| Treylon Burks | 10/31/20 | 7 | 117 | 2 |
| Jonathan Nance | 9/23/17 | 3 | 100 | 1 |
| Jared Cornelius | 9/24/16 | 7 | 126 | 1 |
| Drew Morgan | 9/26/15 | 8 | 155 | 1 |
| Hunter Henry | 9/28/13 | 4 | 109 | 0 |
| Cobi Hamilton | 9/29/12 | 11 | 162 | 0 |
| Jarius Wright | 10/1/11 | 13 | 281 | 2 |
| Joe Adams | 10/3/09 | 3 | 110 | 0 |
| Bobby Nichols | 10/30/71 | 9 | 102 | 0 |
| Bobby Crockett | 10/30/65 | 5 | 120 | 1 |

TOTALS

100-Yard Rushing Games (Players): 14 (12) 300-Yard Passing Games (Players): 5 (4) 100-Yard Receiving Games (Players): 11 (10)

STATISTICAL BREAKDOWN: ARKANSAS vs. TEXAS A&M

| | | | Rank: SEC (FBS) |
|-------------------|--|---|---|
| | | | 4 (17) |
| | | | 7 (30) |
| | | | 5 (30) |
| | | | 2 (14) |
| | | | 8 (72) |
| 5 (21) | Rushing Defense | | 7 (38) |
| 11 (70) | Passing Offense | | 5 (18) |
| 10 (75) | | 164.0 | 2 (16) |
| 9 (67) | Kickoff Return Avg. | 20.9 | 8 (51) |
| 1 (3) | Punt Return Avg. | 8.7 | 11 (54) |
| 2 (14) | Time of Possession | 30:01 | 7 (65) |
| 6 (34) | 3rd Down Conv. Pct. | .490 | 3 (24) |
| 6 (44) | 3rd Down Conv. Pct. Defense | .204 | 1 (2) |
| 2 (9) | Net Punting | 41.8 | 6 (27) |
| 1 (16) | Turnover Margin | -0.5 | 12 (95) |
| 5 (58) | Fumbles Recovered | 1 | 8 (87) |
| | Fumbles Lost | 2 | 6 (43) |
| 3 (12) | Passes Intercepted | 1 | 13 (110) |
| 1 (20) | Turnovers Gained | 2 | 13 (118) |
| 5 (30) | Turnovers Lost | 4 | 5 (30) |
| 5 (23) | Passing Efficiency | 157.1 | 8 (33) |
| 12 (90) | Pass Efficiency Defense | 124.1 | 8 (57) |
| 14 (124) | Fewest Penalties Per Game | 7.8 | 12 (114) |
| 14 (123) F | ewest Yards Penalized Per Gam | e 60.8 | 12 (95) |
| 2 (11) | Sacks | 3.3 | 4 (18) |
| 10 (103) | Sacks Allowed | 1.4 | 4 (43) |
| 4 (14) | Tackles for Loss | 8.5 | 2 (10) |
| 6 (62) | Tackles for Loss Allowed | 4.5 | 5 (35) |
| 6 (55) | First Downs | 97 | 4 (30) |
| 10 (62) | First Downs Allowed | 56 | 2 (7) |
| 2 (14) | Red Zone Offense | .952 | 1 (10) |
| 9 (78) | Red Zone Defense | .857 | 9 (78) |
| | $\begin{array}{c} 6 (32) \\ 10 (58) \\ 12 (76) \\ 8 (41) \\ 9 (75) \\ 5 (21) \\ 11 (70) \\ 10 (75) \\ 9 (67) \\ 1 (3) \\ 2 (14) \\ 6 (34) \\ 6 (34) \\ 6 (44) \\ 2 (9) \\ 1 (16) \\ 5 (58) \\ 1 (17) \\ 3 (12) \\ 1 (20) \\ 5 (58) \\ 1 (17) \\ 3 (12) \\ 1 (20) \\ 5 (30) \\ 5 (23) \\ 12 (90) \\ 14 (124) \\ 14 (123) \\ F(2) \\ (11) \\ 10 (103) \\ 4 (14) \\ 6 (62) \\ 6 (55) \\ 10 (62) \\ 2 (14) \\ \end{array}$ | 6 (32)Scoring Offense10 (58)Scoring Defense12 (76)Total Offense8 (41)Total Defense9 (75)Rushing Offense5 (21)Rushing Defense11 (70)Passing Offense10 (75)Passing Defense9 (67)Kickoff Return Avg.1 (3)Punt Return Avg.2 (14)Time of Possession6 (34)3rd Down Conv. Pct.6 (44)3rd Down Conv. Pct.6 (44)3rd Down Conv. Pct.9 (58)Fumbles Recovered1 (16)Turnover Margin5 (58)Fumbles Recovered1 (17)Fumbles Lost3 (12)Passes Intercepted1 (20)Turnovers Gained5 (30)Turnovers Lost5 (23)Passing Efficiency12 (90)Pass Efficiency Defense14 (124)Fewest Penalized Per Game14 (123)Fewest Yards Penalized Per Game14 (14)Tackles for Loss6 (62)Tackles for Loss Allowed4 (14)Tackles for Loss10 (62)First Downs Allowed2 (14)Red Zone Offense | 6 (32) Scoring Offense 39.8 10 (58) Scoring Defense 17.8 12 (76) Total Offense 450.8 8 (41) Total Defense 273.8 9 (75) Rushing Offense 149.5 5 (21) Rushing Defense 109.8 11 (70) Passing Offense 301.2 10 (75) Passing Defense 164.0 9 (67) Kickoff Return Avg. 8.7 2 (14) Time of Possession 30:01 6 (34) 3rd Down Conv. Pct. 490 6 (44) 3rd Down Conv. Pct. 490 6 (44) 3rd Down Conv. Pct. 204 2 (9) Net Punting 41.8 1 (16) Turnover Margin -0.5 5 (58) Fumbles Recovered 1 1 (17) Fumbles Lost 2 3 (12) Passes Intercepted 1 1 (17) Fumbles Recovered 1 1 (120) Turnovers Gained 2 5 (30) Turnovers Gained < |

INDIVIDUAL STATS

| ARKANSAS | | | | | TEXAS A&M |
|------------------|-------|------|--------|---------------|----------------------|
| Rushing | Att. | Yds. | Avg. | TD | Rushing |
| AJ Green | 31 | 190 | 6.1 | 2 | Amari Daniels |
| Rashod Dubinion | 41 | 174 | 4.2 | 1 | Le'Veon Moss |
| KJ Jefferson | 47 | 128 | 2.7 | 1 | Rueben Owens |
| Raheim Sanders | 15 | 42 | 2.8 | 2 | Conner Weigm |
| Passing | Comp. | Att. | Yds. | TD/INT | Passing |
| KJ Jefferson | 76 | 108 | 918 | 9/3 | Conner Weigm |
| | | | | | Max Johnson |
| Receiving | Rec. | Yds. | Avq. | TD | |
| Andrew Armstrong | 24 | 273 | 11.4 | 3 | Receiving |
| Luke Hasz | 15 | 239 | 15.9 | 3 | Evan Stewart |
| Isaac TeSlaa | 13 | 174 | 13.4 | 1 | Ainias Smith |
| Jaedon Wilson | 7 | 130 | 18.6 | 1 | Jake Johnson |
| | | | | | Noah Thomas |
| Punting | No. | Yds. | Avg. | Long | |
| Max Fletcher | 15 | 671 | 44.7 | 54 | Punting |
| | | | | | Nik Constantin |
| Punt Returns | No. | Yds. | Avg. | TD Long | |
| Isaiah Sategna | 6 | 154 | 25.7 | 1 88 | Punt Returns |
| | | | | | Ainias Smith |
| Kickoff Returns | No. | Yds. | Avg. | TD Long | |
| Isaiah Sategna | 7 | 156 | 22.3 | 0 29 | Kickoff Retur |
| | | | | | Rueben Owens |
| Scoring | TD | FG | PAT | Total | |
| Cam Little | - | 4-5 | 18-18 | 30 | Scoring |
| Luke Hasz | 3 | - | - | 20 | Randy Bond |
| | | | | | Noah Thomas |
| Tackles | UT-AT | TT | TFL | Other | |
| Jaheim Thomas | 17-26 | 43 | 5.0-20 | 3.0 SK. 1 PBU | Tackles |
| Chris Paul Jr. | 10-15 | 25 | 2.5-12 | 1.0 SK | Edgerrin Coop |
| Jayden Johnson | 9-8 | 17 | 0.5-0 | 1 INT, 1 FF | Taurean York |
| Alfahiym Walcott | 10-6 | 16 | - | 1 PBU | Josh DeBerry |
| | | | | | 2 2011 2 0 2 0 1 1 1 |

| | | 234 | 0.0 | | - |
|---|--|---|---|---------------------|--|
| Le'Veon Moss | 29 | 169 | 5.8 | | 2 |
| Rueben Owens | 27 | 103 | 3.8 | | 1 |
| Conner Weigman | 12 | 63 | 5.3 | | 2 |
| | | | | | |
| Passing | Comp. | Att. | Yds. | T | D/INT |
| Conner Weigman | 82 | 119 | 979 | | 8/2 |
| Max Johnson | 20 | 31 | 226 | | 4/0 |
| | | | | | |
| Receiving | Rec. | Yds. | Avg. | | TD |
| Evan Stewart | 22 | 307 | 14.0 | | 3 |
| Ainias Smith | 18 | 272 | 15.1 | | 0 |
| Jake Johnson | 11 | 90 | 8.2 | | 1 |
| Noah Thomas | 10 | 112 | 11.2 | | 4 |
| | | | | | |
| Punting | No. | Yds. | Avg. | | Long |
| | 10 | 400 | 42.2 | | |
| Nik Constantinou | 10 | 433 | 43.3 | | 51 |
| NIK Constantinou | 10 | 433 | 43.3 | | 51 |
| Nik Constantinou Punt Returns | 10 No. | 433 Yds. | 43.3 Avg. | TD | Long |
| | | | | TD 0 | |
| Punt Returns | No. | Yds. | Avg. | | Long |
| Punt Returns | No. | Yds. | Avg. | | Long |
| Punt Returns Ainias Smith | No. 9 | Yds. 86 | Avg. 9.6 | 0 | Long 44 |
| Punt Returns Ainias Smith Kickoff Returns | No. 9 No. | Yds. 86 Yds. | Avg. 9.6 Avg. | 0 TD | Long 44 Long |
| Punt Returns Ainias Smith Kickoff Returns | No. 9 No. | Yds. 86 Yds. | Avg. 9.6 Avg. | 0 TD 0 | Long 44 Long |
| Punt Returns Ainias Smith Kickoff Returns Rueben Owens | No. 9 No. 5 | Yds. 86 Yds. 114 | Avg. 9.6 Avg. 22.8 | 0 TD 0 | Long 44 Long 29 |
| Punt Returns Ainias Smith Kickoff Returns Rueben Owens Scoring | No. 9 No. 5 TD | Yds. 86 Yds. 114 FG | Avg. 9.6 Avg. 22.8 PAT | 0 TD 0 | Long 44 Long 29 Points |
| Punt Returns Ainias Smith Kickoff Returns Rueben Owens Scoring Randy Bond | No. 9 No. 5 TD | Yds. 86 Yds. 114 FG | Avg. 9.6 Avg. 22.8 PAT | 0 TD 0 | Long 44 Long 29 Points 44 |
| Punt Returns Ainias Smith Kickoff Returns Rueben Owens Scoring Randy Bond | No. 9 No. 5 TD | Yds. 86 Yds. 114 FG | Avg. 9.6 Avg. 22.8 PAT | 0 TD 0 | Long 44 Long 29 Points 44 |
| Punt Returns Ainias Smith Kickoff Returns Rueben Owens Scoring Randy Bond Noah Thomas Tackles Edgerrin Cooper | No. 9 No. 5 TD 4 | Yds. 86 Yds. 114 FG 9-11 | Avg. 9.6 Avg. 22.8 PAT 17-17 - TFL 7.0-17 | 0 TD 0 | Long 44 Long 29 Points 44 24 Other SK, 1FR |
| Punt Returns Ainias Smith Kickoff Returns Rueben Owens Scoring Randy Bond Noah Thomas Tackles | No. 9 No. 5 TD 4 UT-AT | Yds. 86 Yds. 114 FG 9-11 | Avg. 9.6 Avg. 22.8 PAT 17-17 TFL 7.0-17 2.0-4 | 0 TD 0 | Long 44 Long 29 Points 44 24 Other |

Att.

39

Yds.

234

Avg.

6.0

TD 2

LAST MEETING: TEXAS A&M 23, ARKANSAS 21

Scoring Summary report Arkansas vs Texas A&M (Sep 24, 2022) Arkansas (3-1, 1-1) vs Texas A&M (3-1, 1-0) Date: Sep 24, 2022 Site: Arlington, Texas Stadium: AT&T Stadium Attendance: 63580 SCORE BY QUARTERS Team Arkansas 1st 2nd 3rd 4th Total 21 Texas A&M 23 0 13 10 0 SCORING SUMMARY **V-H** 7-0 14-0 14-0 14-7 14-13 14-20 14-23 4th 10:05 ARK - #1 K.Jefferson 6 yd rush (#29 C.Little kick), 13-74, 04:49 21-23

TIME DETAILS

Kickoff time: 04:05 PM End of Game: 07:27 PM Total elapsed: 03:21

OFFICIALS

Referee: Ken Williamson Umpire: Michael Moten Linesman: Chad Green Line judge: Michael Watson Back judge: Michael Watson Field judge: Zoniel Gautreaux Side judge: Rob Skelton Center judge: Joel Moenkhoff Replay Official: Mitchell Wilkens

WEATHER

Indoor

| | Individual Statistics report Arkansas vs Texas A&M (Sep 24, 2022) |
|--|--|
|--|--|

| FULL GAME |
|-----------|
| ARKANSAS |

| ARKANSAS | | | | | | | | | | | | |
|--------------------|------|------|-----|----------|-----|------|----------------|------|----|------|-----|------|
| RUSHING | | | No. | G | ain | Loss | N | let | Т | L | g | Avg |
| K.J. Jefferson | | | 18 | 1 | 12 | 7 | 1 | 05 | 1 | 2 | 6 | 5.8 |
| Raheim Sanders | | | 17 | 7 | 70 | 2 | 1 | 68 | 0 | 1 | 2 | 4.0 |
| AJ Green | | | 9 | 4 | 10 | 4 | : | 36 | 0 | ę | 9 | 4.0 |
| Dominique Johnson | | | 5 | 3 | 32 | 0 | : | 32 | 0 | 1 | 2 | 6.4 |
| Rashod Dubinion | | | 2 | 1 | 17 | 0 | ŀ | 17 | 0 | 1 | 4 | 8.5 |
| Malik Hornsby | | | 1 | | 0 | 0 | | 0 | 0 | (|) | 0.0 |
| Jadon Haselwood | | | 1 | | 0 | 5 | | -5 | 0 | 0 |) | -5.0 |
| TEAM | | | 1 | | 0 | 9 | | -9 | 0 | (|) | -9.0 |
| | Tota | ls: | 54 | 2 | 71 | 27 | 2 | 44 | 1 | 2 | 6 | 4.5 |
| PASSING | | | C | -A- | 4 | Yds | 1 | D | L | ong | S | ack |
| K.J. Jefferson | | | 12 | -19 | -0 | 171 | | 2 | 1 | 56 | | 1 |
| Jadon Haselwood | | | 0 | -0-1 | D | 0 | | 0 | | 0 | | 1 |
| | Tot | als: | 12 | -19 | -0 | 171 | | 2 | 1 | 56 | | 2 |
| RECEIVING | | | TA | R | No. | Yard | İs | YA | C | TD | L | ong |
| Jadon Haselwood | | | 6 | | 5 | 56 | | 2 | 1 | 0 | Ι | 16 |
| Warren Thompson | | | 5 | | 2 | 57 | | ş | 9 | 1 | | 56 |
| Ketron Jackson Jr. | | | 2 | | 1 | 32 | | 3 | 5 | 1 | | 32 |
| Matt Landers | | | 1 | | 1 | 19 | | 1 | | 0 | | 19 |
| Trey Knox | | | 2 | | 1 | 8 | | 3 | 3 | 0 | | 8 |
| Nathan Bax | | | 1 | | 1 | 0 | | 4 | 1 | 0 | | 0 |
| Malik Hornsby | | | 2 | | 1 | -1 | | 6 | 5 | 0 | | 0 |
| | Tot | als: | 19 |) | 12 | 171 | I | 7 | 9 | 2 | | 56 |
| PUNTING | | | No | | Yds | Avg | | Loi | ng | In2 | 0 | тв |
| Max Fletcher | | | 6 | | 218 | 36.3 | 3 | 4 | 7 | 2 | | 0 |
| | Tot | als: | 6 | | 218 | 36.3 | 3 | 4 | 7 | 2 | | 0 |
| RETURNS | | Pu | nt | t Kickof | | | koff Intercept | | | | pt | |
| | No | Yd | s L | g | No | Yds | | -g | No | o Ye | ds | Lg |
| Bryce Stephens | 2 | -1 | (|) | 0 | 0 | | 0 | 0 | . (|) | 0 |
| Totals: | 2 | 4 | - | 2 | 0 | 0 | | 0 | 0 | - (| ו | 0 |
| FIELD GOALS | | | Q | tr | Т | ime | I | Dist | | Re | su | lt |
| Cam Little | | | 4t | h | 0 | 1:30 | | 42 | ļ | MIS | SSE | ED |
| KICKOFFS | | | No |). | Ya | ards | | Avg | | тв | | ов |
| Jake Bates | | | 4 | | 2 | 260 | 1 | 65.0 | | 4 | | 0 |
| ALL-PURPOSE | | | Ru | sh | R | ≳v K | R | Ы | R | IR | Т | otal |
| K.J. Jefferson | | | 1(|)5 | (|) (|) | 0 | ١T | 0 | 1 | 105 |
| Raheim Sanders | | | 6 | 8 | 0 |) (|) | 0 | | 0 | | 68 |
| Warren Thompson | | | (|) | 5 | 7 (|) | 0 | | 0 | | 57 |
| Jadon Haselwood | | | 4 | 5 | 5 | 6 (|) | 0 | | 0 | | 51 |
| FUMBLES | | | | | | | | | | | | |

| RUSHING | | | | | | | | | | | |
|------------------------------|--------|-------|------|---------|---------|------|------|-----------|------|-------|--|
| | | No. | G | ain | Loss | Ne | tТ | D | Lg | Avg | |
| Devon Achane | | 19 | 1 | 63 | 4 | 15 | 9 | 1 | 63 | 8.4 | |
| Max Johnson | | 13 | e | 62 | 23 | 39 | | 0 | 18 | 3.0 | |
| TEAM | | 2 | | 0 | 6 | -6 | | 0 | 0 | -3.0 | |
| | Totals | 34 | 2 | 25 | 33 | 19 | 2 | 1 | 63 | 5.6 | |
| PASSING | | (| C-A- | 4 | Yds | т |) [| ong | 1 | Sack | |
| Max Johnson | | 1 | 1-21 | -0 | 151 | 1 | Т | 32 | 1 | 3 | |
| | Total | s: 1 | 1-21 | -0 | 151 | 1 | T | 32 | I | 3 | |
| RECEIVING | | TA | R | No. | Yard | ls ' | YAC | Т | D | Long | |
| Donovan Green | | 3 | 3 | 3 | 50 | Т | 19 | (|) | 26 | |
| Evan Stewart | | 7 | 7 | 3 | 36 | | 4 | 1 | | 18 | |
| Devon Achane | | 4 | L I | 3 | 15 | | 12 | 0 |) | 7 | |
| Ainias Smith | | 2 | 2 | 1 | 32 | | 28 | 0 | | 32 | |
| Yulkeith Brown | | 1 | | 1 | 18 | | 16 | 0 |) | 18 | |
| Moose Muhammad III | | 2 | 2 | 0 | 0 | | 0 | 0 | | 0 | |
| Chris Marshall | | 1 | | 0 | 0 | | 0 | 0 |) | 0 | |
| | Total | s: 2 | 0 | 11 | 151 | 1 | 79 | 1 | L | 32 | |
| PUNTING | | No |). | Yds | Avg | L L | ong | Ir | 120 | тв | |
| Nik Constantinou | | 5 | | 218 | 43.6 47 | | 47 | 1 | | 0 | |
| | Total | s: 5 | ; | 218 | 43.6 47 | | 47 | 1 | | 0 | |
| RETURNS | Р | unt | ľ | Kickoff | | ff | | Intercept | | ept | |
| | No Y | 'ds L | .g | No | Yds I | | Lg N | | Yds | is Lg | |
| Totals: | 0 | 0 | 0 | 0 | 0 | 0 | | 0 | 0 | 0 | |
| FIELD GOALS | | G | tr | Ti | me | Di | st | 1 | Res | ult | |
| Randy Bond | | 3 | rd | 03 | 3:48 | 3 | 1 | | GO | DD | |
| Randy Bond | | | th | 06 | 5:30 | 5 | 3 | N | 1155 | ED | |
| KICKOFFS | | | o. | Ya | rds | A | /g | Т | в | ов | |
| Caden Davis | | 4 | 5 | 3 | 25 | 65 | 5.0 | 5 | i | 0 | |
| ALL-PURPOSE | | Ru | Jsh | Ro | v Kl | R | PR | IF | 1 | Total | |
| Devon Achane | | 1 | 59 | 1 | 5 0 | ١T | 0 | 0 | Τ | 174 | |
| | | | 0 | 5 | 0 0 | | 0 | 0 | | 50 | |
| Donovan Green | | | | | | | | | | | |
| Donovan Green Max Johnson | | : | 39 | C | 0 | | 0 | 0 | | 39 | |

TEXAS A&M

| Arkansas vs Texas A&M (Sep 24, 2022) | | Date: Sep 24, 2 Site: Arlington, Te Stadium: AT&T Stad Attendance: 63 |
|--------------------------------------|---------|--|
| FULL GAME | ARK | TAMU |
| FIRST DOWNS | 24 | 15 |
| Rushing | 17 | 7 |
| Passing | 7 | 6 |
| Penalty | 0 | 2 |
| NET YARDS RUSHING | 244 | 192 |
| Rushing Attempts | 54 | 34 |
| Average Per Rush | 4.5 | 5.6 |
| Rushing Touchdowns | 1 | 1 |
| Yards Gained Rushing | 271 | 225 |
| Yards Lost Rushing | 27 | 33 |
| NET YARDS PASSING | 171 | 151 |
| Completions-Attempts-Int | 12-19-0 | 11-21-0 |
| Average Per Attempt | 9.0 | 7.2 |
| Average Per Completion | 14.2 | 13.7 |
| Passing Touchdowns | 2 | 1 |
| TOTAL OFFENSE YARDS | 415 | 343 |
| Total offense plays | 73 | 55 |
| Average Gain Per Play | 5.7 | 6.2 |
| Fumbles: Number-Lost | 5-1 | 3-0 |
| Penalties: Number-Yards | 3-30 | 9-65 |
| PUNTS-YARDS | 6-218 | 5-218 |
| Average Yards Per Punt | 36.3 | 43.6 |
| Net Yards Per Punt | 36.3 | 43.8 |
| Inside 20 | 2 | 1 |
| 50+ Yards | 0 | 0 |
| Touchbacks | 0 | 0 |
| Fair catch | 2 | 2 |
| KICKOFF-YARDS | 4-260 | 5-325 |
| Average Yards Per Kickoff | 65.0 | 65.0 |
| Net Yards Per Kickoff | 40 | 40 |
| Touchbacks | 4 | 5 |
| Fair Catch Yards | 0 | 0 |
| Punt returns: Number-Yards-TD | 2-1-0 | 0-0-0 |
| Average Per Return | -0.5 | 0.0 |
| Kickoff returns: Number-Yds-TD | 0-0-0 | 0-0-0 |
| Average Per Return | 0.0 | 0.0 |
| Interceptions: Number-Yds-TD | 0-0-0 | 0-0-0 |
| Fumble Returns: Number-Yds-TD | 0-0-0 | 2-97-1 |
| Miscellaneous Yards | 0 | 0 |
| Possession Time | 30:34 | 29:26 |
| 1st Quarter | 07:33 | 07:27 |
| 2nd Quarter | 09:52 | 05:08 |
| 3rd Quarter | 03:20 | 11:40 |
| 4th Quarter | 09:49 | 05:11 |
| Third-Down Conversions | 6-15 | 4-12 |
| Fourth-Down Conversions | 2-2 | 0-0 |
| Red-Zone Scores-Chances | 1-3 | 3-3 |
| Touchdowns | 2-3 | 2-3 |
| Field goals | 0-3 | 1-3 |
| Sacks By: Number-Yards | 3-21 | 2-12 |
| PAT Kicks | 3-3 | 2-2 |
| 2Pts Conversions | 0-0 | 0-1 |
| Field Goals | 0-1 | 1-2 |
| Points off Turnover | 0 | 6 |

Defensive Statistics report Arkansas vs Texas A&M (Sep 24, 2022)

Date: Sep 24, 2022 Site: Arlington, Texas Stadium: AT&T Stadium Attendance: 63580

FULL GAME

Date: Sep 24, 2022 Site: Arlington, Texas Stadium: AT&T Stadium Attendance: 63580

| AR | RKANSAS | | | | | | | | | | | |
|--|---|---|--|--|--|---|--|--|--|--|---|-------------------|
| # | Name | Solo | Ast | Total | Sacks-Yds | TFL-Yds | FF | FR-Yds | Int-Yds | BrUp | Blks | QBH |
| 10 | Bumper Pool | 5 | 2 | 7 | 0.0-0 | 0.0-0 | 0 | 0-0 | 0-0 | 1 | 0 | 1 |
| 2 | Myles Slusher | 4 | 2 | 6 | 0.0-0 | 1.0-4 | 0 | 0-0 | 0-0 | 1 | 0 | 1 |
| 8 | Jayden Johnson | 3 | 3 | 6 | 0.0-0 | 0.0-0 | 0 | 0-0 | 0-0 | 0 | 0 | 0 |
| 7 | Latavious Brini | 1 | 3 | 4 | 0.0-0 | 0.0-0 | 0 | 0-0 | 0-0 | 0 | 0 | 0 |
| 42 | Drew Sanders | 0 | 4 | 4 | 0.5-4 | 0.5-4 | 0 | 0-0 | 0-0 | 0 | 0 | 1 |
| 40 | Landon Jackson | 2 | 1 | 3 | 1.0-10 | 1.0-10 | 1 | 0-0 | 0-0 | 0 | 0 | 0 |
| 50 | Eric Gregory | 2 | 1 | 3 | 1.0-3 | 2.0-5 | 0 | 0-0 | 0-0 | 0 | 0 | 0 |
| 14 | Jordan Domineck | 2 | 1 | 3 | 0.0-0 | 0.0-0 | 0 | 0-0 | 0-0 | 0 | 0 | 0 |
| 15 | Simeon Blair | 1 | 2 | 3 | 0.0-0 | 0.0-0 | 0 | 0-0 | 0-0 | 0 | 0 | 0 |
| з | Dwight McGlothern | 2 | 0 | 2 | 0.0-0 | 0.0-0 | 0 | 0-0 | 0-0 | 0 | 0 | 0 |
| 33 | Isaiah Nichols | 0 | 2 | 2 | 0.0-0 | 0.0-0 | 0 | 0-0 | 0-0 | 0 | 0 | 0 |
| 99 | Terry Hampton | 1 | 0 | 1 | 0.0-0 | 0.0-0 | 0 | 0-0 | 0-0 | 0 | 0 | 0 |
| 17 | Hudson Clark | 1 | 0 | 1 | 0.0-0 | 0.0-0 | 0 | 0-0 | 0-0 | 1 | 0 | 0 |
| 19 | Khari Johnson | 1 | 0 | 1 | 0.0-0 | 0.0-0 | 0 | 0-0 | 0-0 | 0 | 0 | 0 |
| 56 | Zach Williams | 0 | 1 | 1 | 0.5-4 | 0.5-4 | 0 | 0-0 | 0-0 | 0 | 0 | 1 |
| 4 | Malik Chavis | 0 | 1 | 1 | 0.0-0 | 0.0-0 | 0 | 0-0 | 0-0 | 0 | 0 | 0 |
| 27 | Chris Paul Jr. | 0 | 1 | 1 | 0.0-0 | 0.0-0 | 0 | 0-0 | 0-0 | 0 | 0 | 0 |
| | Totals | 25 | 24 | 49 | 3.0-21 | 5.0-27 | 1 | 0-0 | 0-0 | 3 | 0 | 4 |
| TEXAS A&M | | | | | | | | | | | | |
| TE) | (AS A&M | | | | | | | | | | | |
| TE) # | (AS A&M Name | Solo | Ast | Total | Sacks-Yds | TFL-Yds | FF | FR-Yds | Int-Yds | BrUp | Blks | QBH |
| | | Solo 5 | Ast 8 | Total 13 | Sacks-Yds 0.0-0 | TFL-Yds 0.0-0 | FF 0 | FR-Yds 0-0 | Int-Yds 0-0 | BrUp 0 | Biks 0 | QBH 0 |
| # | Name | | | | | | | | | | | |
| # 27 | Name Antonio Johnson | 5 | 8 | 13 | 0.0-0 | 0.0-0 | 0 | 0-0 | 0-0 | 0 | 0 | 0 |
| # 27 24 | Name Antonio Johnson Chris Russell Jr. | 5 6 | 8 4 | 13 10 | 0.0-0 1.0-7 | 0.0-0 2.0-11 | 0 1 | 0-0 0-0 | 0-0 | 0 | 0 | 0 |
| # 27 24 20 | Name Antonio Johnson Chris Russell Jr. Jardin Gilbert | 5 6 6 | 8 4 3 | 13 10 9 | 0.0-0 1.0-7 0.0-0 | 0.0-0 2.0-11 0.0-0 | 0 1 0 | 0-0 0-0 0-0 | 0-0 0-0 0-0 | 0 1 0 | 0 0 0 | 0 0 0 |
| # 27 24 20 10 | Name Antonio Johnson Chris Russell Jr. Jardin Gilbert Fadil Diggs | 5 6 6 4 | 8 4 3 2 | 13 10 9 6 | 0.0-0 1.0-7 0.0-0 0.0-0 | 0.0-0 2.0-11 0.0-0 0.0-0 | 0 1 0 | 0-0 0-0 0-0 0-0 | 0-0 0-0 0-0 0-0 | 0 1 0 0 | 0 0 0 0 0 | 0 0 0 0 0 |
| # 27 24 20 10 26 | Name Antonio Johnson Chris Russell Jr. Jardin Gilbert Fadil Diggs Demani Richardson | 5 6 6 4 | 8 4 3 2 5 | 13 10 9 6 6 | 0.0-0 1.0-7 0.0-0 0.0-0 0.0-0 | 0.0-0 2.0-11 0.0-0 0.0-0 0.0-0 | 0 1 0 0 | 0-0 0-0 0-0 0-0 0-82 | 0-0 0-0 0-0 0-0 0-0 0-0 | 0 1 0 0 1 | 0 0 0 0 0 0 0 0 | 0 0 0 0 0 0 0 0 0 |
| # 27 24 20 10 26 45 | Name Antonio Johnson Chris Russell Jr. Jardin Gilbert Fadil Diggs Demari Richardson Edgerrin Cooper | 5 6 4 1 3 | 8 4 3 2 5 2 | 13 10 9 6 6 5 | 0.0-0 1.0-7 0.0-0 0.0-0 0.0-0 0.0-0 0.0-0 | 0.0-0 2.0-11 0.0-0 0.0-0 0.0-0 1.0-1 | 0 1 0 0 0 | 0-0 0-0 0-0 0-0 0-82 0-0 | 0-0 0-0 0-0 0-0 0-0 0-0 0-0 | 0 1 0 0 1 | 0 | |
| # 27 24 20 10 26 45 18 | Name Antonio Johnson Chris Russell Jr. Jardin Gilbert Fadil Diggs Demani Richardson Edgernin Cooper LT Overton | 5 6 4 1 3 1 | 8 4 3 2 5 2 4 | 13 10 9 6 6 5 5 | 0.0-0 1.0-7 0.0-0 0.0-0 0.0-0 0.0-0 0.0-0 0.0-0 | 0.0-0 2.0-11 0.0-0 0.0-0 0.0-0 1.0-1 0.0-0 | 0 1 0 0 0 0 0 | 0-0 0-0 0-0 0-0 0-82 0-0 0-0 | 0-0 0-0 0-0 0-0 0-0 0-0 0-0 0-0 | 0 1 0 0 1 1 1 0 | 0 0 0 0 0 0 0 | |
| # 27 24 20 10 26 45 18 4 | Name Antonio Johnson Chris Russell Jr. Jardin Gilbert Fadil Diggs Demani Richardson Edgerin Cooper LT Overton Shemar Stewart | 5 6 4 1 3 1 2 | 8 4 3 2 5 2 4 2 | 13 10 9 6 6 5 5 5 4 | 0.0-0 1.0-7 0.0-0 0.0-0 0.0-0 0.0-0 0.0-0 1.0-5 | 0.0-0 2.0-11 0.0-0 0.0-0 1.0-0 1.0-1 0.0-0 1.0-5 | 0 1 0 0 0 0 0 0 | 0-0 0-0 0-0 0-0 0-82 0-0 0-0 0-0 0-0 | 0-0 0-0 0-0 0-0 0-0 0-0 0-0 0-0 0-0 | 0 1 0 1 1 1 0 0 | | |
| # 27 24 20 10 26 45 18 4 88 | Name Antorio Johnson Chris Russell Jr. Jardin Gilbert Fadil Diggs Demani Richardson Edgerrin Cooper LT Overton Shemar Stewart Walter Nolen | 5 6 4 1 3 1 2 2 | 8 4 3 2 5 2 4 2 2 | 13 10 9 6 5 5 4 4 | 0.0-0 1.0-7 0.0-0 0.0-0 0.0-0 0.0-0 0.0-0 1.0-5 0.0-0 | 0.0-0 2.0-11 0.0-0 0.0-0 1.0-1 0.0-0 1.0-5 0.0-0 | 0 1 0 0 0 0 0 0 0 | 0-0 0-0 0-0 0-82 0-0 0-82 0-0 0-0 0-0 0-0 0-0 | 0-0 0-0 0-0 0-0 0-0 0-0 0-0 0-0 0-0 0-0 | 0 1 0 1 1 1 0 0 0 0 | | |
| # 27 24 20 10 26 45 18 4 88 5 | Name Antonio Johnson Chris Russell Jr. Jardin Cilibert Fadil Diggs Deman Richardson Edgerrin Cooper Lid Toverton Shemar Stewart Walter Nolen Shemar Tumer | 5 6 4 1 3 1 2 2 1 | 8 4 3 2 5 2 4 2 2 4 2 2 3 | 13 10 9 6 5 5 5 4 4 4 4 | 0.0-0 1.0-7 0.0-0 0.0-0 0.0-0 0.0-0 0.0-0 1.0-5 0.0-0 0.0-0 | 0.0-0 2.0-11 0.0-0 0.0-0 1.0-1 0.0-0 1.0-5 0.0-0 1.0-2 | 0 1 0 0 0 0 0 0 0 0 0 0 | 0-0 0-0 0-0 0-82 0-0 0-82 0-0 0-0 0-0 0-0 0-0 0-0 0-0 | 0-0 0-0 0-0 0-0 0-0 0-0 0-0 0-0 0-0 0-0 | 0 1 0 1 1 1 0 0 0 0 0 | | |
| # 27 24 20 10 26 45 18 4 88 5 1 | Name Antonio Johnson Chris Russell Jr. Jardin Gilbert Fadil Diggs Demari Richardson Edgerrin Cooper LT Overton Shemar Stewart Walter Nolen Shemar Turner Bryce Anderson | 5 6 4 1 3 1 2 2 1 3 | 8 4 3 2 5 2 4 2 2 3 0 | 13 10 9 6 5 5 4 4 4 4 3 | 0.0-0 1.0-7 0.0-0 0.0-0 0.0-0 0.0-0 1.0-5 0.0-0 0.0-0 0.0-0 0.0-0 | 0.0-0 2.0-11 0.0-0 0.0-0 1.0-1 0.0-0 1.0-5 0.0-0 1.0-2 0.0-0 | 0 1 0 0 0 0 0 0 0 0 0 0 0 0 | 0-0 0-0 0-0 0-0 0-82 0-0 0-0 0-0 0-0 0-0 0-0 0-0 | 0-0 0-0 0-0 0-0 0-0 0-0 0-0 0-0 0-0 0-0 | 0 1 0 1 1 0 1 1 0 0 0 0 0 0 0 | | |
| # 27 24 20 10 26 45 18 4 5 18 4 88 5 1 17 | Name Antonio Johnson Chris Russell Jr. Jardin Gilbert Fadil Diggs Domari Richardson Edgerrin Cooper Li Toverton Shemar Stewart Watter Nolon Shemar Turner Bryce Anderson Jayfon Jones | 5 6 4 1 3 1 2 2 1 3 1 | 8 4 3 2 5 2 4 2 2 3 0 2 | 13 10 9 6 6 5 5 5 4 4 4 4 3 3 | 0.0-0 1.0-7 0.0-0 0.0-0 0.0-0 0.0-0 1.0-5 0.0-0 0.0-0 0.0-0 0.0-0 0.0-0 | 0.00 2.0-11 0.00 0.00 1.0-1 0.00 1.0-5 0.00 1.0-2 0.00 0.00 0.00 | 0 1 0 0 0 0 0 0 0 0 0 0 0 0 0 | 0-0 0-0 0-0 0-82 0-0 0-0 0-0 0-0 0-0 0-0 0-0 0-0 0-0 | 0-0 0-0 0-0 0-0 0-0 0-0 0-0 0-0 0-0 0-0 | 0 1 0 0 1 1 0 0 0 0 0 0 0 0 0 0 | | |
| # 27 24 20 10 26 45 18 4 88 5 1 17 2 | Name Antonio Johnson Chris Russell Jr. Jaarlin Gilbert Fadil Diggs Demari Richardson Edgerin Cooper LT Overton Shemar Stewart Walter Nolen Shemar Tumer Bryce Anderson Jaylon Jones Denver Harris | 5 6 4 1 3 1 2 2 1 3 1 2 2 1 3 1 2 | 8 4 3 2 5 2 4 2 2 3 0 2 0 2 0 | 13 10 9 6 6 5 5 5 4 4 4 4 3 3 2 | 0.0-0 1.0-7 0.0-0 0.0-0 0.0-0 0.0-0 1.0-5 0.0-0 0.0-0 0.0-0 0.0-0 0.0-0 | 0.0-0 2.0-11 0.0-0 0.0-0 1.0-1 0.0-0 1.0-5 0.0-0 1.0-2 0.0-0 0.0-0 0.0-0 | 0 1 0 0 0 0 0 0 0 0 0 0 0 0 0 0 0 0 0 | 0-0 0-0 0-0 0-82 0-0 0-0 0-0 0-0 0-0 0-0 0-0 0-0 0-0 0- | 0-0 0-0 0-0 0-0 0-0 0-0 0-0 0-0 0-0 0-0 | | | |
| # 27 24 20 10 26 45 18 4 5 18 4 88 5 1 17 2 7 | Name Antonio Johnson Chris Russell Jr. Jardin Gilbert Fadil Diggs Demari Richardson Edgerrin Cooper Li Toverton Shemar Stewart Watter Nolon Shemar Turner Bryce Anderson Jaylon Jones Denver Harris Tyreek Chappell | 5 6 4 1 3 1 2 2 1 3 1 2 1 2 1 | 8 4 3 2 5 2 4 2 2 3 0 2 0 2 0 1 | 13 10 9 6 6 5 5 5 4 4 4 4 3 3 2 2 | 0.0-0 1.0-7 0.0-0 0.0-0 0.0-0 0.0-0 1.0-5 0.0-0 0.0-0 0.0-0 0.0-0 0.0-0 0.0-0 0.0-0 | 0.0-0 2.0-11 0.0-0 0.0-0 1.0-1 0.0-0 1.0-5 0.0-0 1.0-2 0.0-0 0.0-0 0.0-0 0.0-0 | 0 1 0 0 0 0 0 0 0 0 0 0 0 0 0 0 0 0 0 | 0-0 0-0 0-0 0-82 0-0 0-0 0-0 0-0 0-0 0-0 0-0 0-0 0-0 0- | 0-0 0-0 0-0 0-0 0-0 0-0 0-0 0-0 0-0 0-0 | | | |
| # 27 24 20 10 26 45 18 4 88 5 1 1 17 2 7 16 | Name Antonio Johnson Chris Pussell Jr. Jardin Gilbert Fadil Diggs Demari Richardson Edgerrin Cooper LT Overton Shemar Stewart Watter Nolen Shemar Stewart Bryce Anderson Jaylon Jones Denver Harris Tyreek Chappell Faina George | 5 6 4 1 3 1 2 2 1 3 1 2 1 2 1 1 2 1 1 | 8 4 3 2 5 2 4 2 2 3 0 2 0 1 1 | 13 10 9 6 6 5 5 4 4 4 4 3 3 2 2 2 | 0.0-0 1.0-7 0.0-0 0.0-0 0.0-0 1.0-5 0.0-0 0. | 0.00 2.0-11 0.0-0 0.0-0 1.0-1 0.0-0 1.0-5 0.0-0 1.0-2 0.0-0 0.0-0 0.0-0 0.0-0 0.0-0 0.0-0 | 0 1 0 0 0 0 0 0 0 0 0 0 0 0 0 0 0 0 0 0 | 0-0 0-0 0-0 0-82 0-0 0-0 0-0 0-0 0-0 0-0 0-0 0-0 0-0 0- | 00 00 00 00 00 00 00 00 00 00 00 00 00 | | | |

Arkansas - Bryce Stephens 1-0, TEAM 3-0, K.J. Jefferson 1-1 Texas A&M - TEAM 2-0, Max Johnson 1-0

2023 ARKANSAS FOOTBALL 37

IN DEPTH CHART: OFFENSE

| WR | | 2 Andrew Amrstrong 6-4, 201, R-Sr. 9 catches vs. BYU most by ARK receiver since Treylon Burks (2021) Transfer from D2 Texas A&M Commerce, played 2 seasons (20 games/13 starts) Jumped onto scene with 62 catches for 1,020 yards and 13 scores in 2022. | 2023 2022 TAMC 2021 TAMC Totals | REC 24 62 15 101 | YDS 273 1020 297 1590 | TD 3 13 3 19 |
|----|-----|---|--|---|---|--|
| | | 17 Tyrone Broden 6-7, 195, R-Sr. Caught his first TD pass at ARK at LSU Transfer from BGSU, where he played in 32 games (21 starts) over 4 seasons Arrived in ARK in time to participate in spring drills Detroit native was a 3-star prospect from W. Bloomfield HS. | 2023 2022 BG 2021 BG 2020 BG 2019 BG Totals | REC 5 32 36 6 0 79 REC | YDS 46 506 596 97 0 1245 YDS | TD 1 7 5 0 0 13 TD |
| WR | | 13 Jaedon Wilson 6-3, 179, R-So. Scored first TD of the season with first career TD, 65-yd catch vs. WCU Caught 3 passes for 49 yards last season in 8 games Snagged a 2-point conversion pass in Liberty Bowl win Former 3-star recruit out of DeSoto HS (Texas). 16 Isaiah Sategna 5-11, 180, R-Fr. | 2023 2022 2021 Totals | 7 3 0 10 REC | 130 49 0 179 YDS | 1 0 0 1 TD |
| | | Scored his first career TD on 88-yd punt return vs. BYU Consensus four-star prospect by 247Sports, Rivals and ESPN Named 2021-22 Gatorade Arkansas Boys Track & Field Athlete of the Year. 72 Andrew Chamblee 6-6, 304, R-Fr. | 2023 2022 Totals | 3 2 5 GP | 19 12 31 | 0 0 0 GS |
| LT | | Earned first career start vs. Western Carolina Former 4-star prospect Rated No. 2 player in Arkansas High school tearmates with ARK DL Nico Davillier at Maumelle (Ark.) HS. | 2023 Totals | 4 4 | 4 | 4 4 |
| | | -OR- 51 Devon Manuel 6-9, 310, R-So. Saw his most action of the season at LT at LSU (54 snaps) Played in 1 game last season, seeing action in win at Auburn Consensus 3-star recruit out of Sunset, La., where he also played basketball. | 2023 2022 Totals | GP 3 1 4 | (| GS 0 0 0 |
| LG | | 2nd team All-SEC (Coaches, Media) Earned 3rd team All-SEC from PFF last season Pronounced lay-them. | 2023 2022 2021 2020 2019 Totals | GP 3 13 13 10 3 42 | 0 1 1 1 0 3 | GS 3 13 13 10 0 39 |
| | | 67 Josh Street 6-6, 311, R-So. Former walk-on from Bentonville, Ark. earned scholarship this preseason Played in all 13 games last season, primarily on special teams Can also play center. | 2022 Totals | GP 16 16 | | GS 0 0 |
| С | | 55 Beaux Limmer 6-5, 307, R-Sr. 28 straight starts (23 at RG) Preseason 3rd Team All-American (Athlon, Phil Steele), Preseason 1st Team All-SEC (Athlon), 2nd Team (Coaches, Phil Steele) Earned 3rd Team All-America from PFF in 2022, 2nd team All-SEC (AP, PFF). | 2023 2022 2021 2020 2019 Totals | GP 4 13 13 6 4 40 | | GS 4 13 11 5 0 33 |
| | | 56 Amaury Wiggins 6-3, 310, R-So. Transfer from Coffeyville CC, where he played in four games last year at center Earned first-team honors in the Kansas Jayhawk Community College Conference Can also play guard. | 2023 2022 COF Totals | GP 1 4 5 | (| GS 0 0 0 |
| RG | 000 | 78 Joshua Braun 6-6, 348, R-Jr. Started at LG in opener Transfer from Florida, where he played in 26 games Saw time at both guard spots for Gators Originally committed to play at Georgia when Coach Pittman was OL coach at UGA Married to Azucena. | 2023 2022 FLA 2021 FLA 2020 FLA Totals | GP 4 13 11 30 | | GS 4 0 7 0 11 |
| | | 53 Ty'Kieast Crawford 6-5, 326, Sr. Earned start in opener vs. WCU Started his first game at ARK vs. LSU Played 2020 season at Charlotte, playing in 6 games and starting 3 Originally committed to Arkansas out of high school. | 2023 2022 2021 2020 Totals | GP 4 12 13 6 35 | | GS 1 2 0 3 6 |
| RT | A | 75 Patrick Kutas 6-5, 313, So. Earned first career start vs. WCU Played in all 13 games as a true freshman, primarily on special teams 4-star recruit out of Christian Brothers HS in Memphis, Tenn. playing both offensive line and defensive line. | 2023 2022 Totals | GP 4 13 17 | | GS 4 0 4 |
| | | 76 E'Marion Harris 6-7, 292, R-Fr. Played in 2 games during his freshman season, including the majority of the Liberty Bowl win over Kansas Son of former Razorback Elliott Harris Pronounced eh-Marion. | 2023 2022 Totals | GP 2 2 4 | | GS D D D |
| QB | | 1 KJ Jefferson 6-3, 247, R-Sr. Matched Matt Jones' school record for TD responsibility with 77 at LSU Needs 8 TD passes to set school record, 114 total yards to set school record Preseason 1st team All-SEC (Athlon), 2nd team All-SEC (Coaches, Media, Phil Steele). | 2023 2022 2021 2020 2019 Totals | C-A-I 76-108-3 204-300-5 198-294-4 20-41-0 14-31-1 512-774-13 | YDS 918 2636 2676 295 197 6722 | TD 9 24 21 3 0 57 |
| | | 6 Jacolby Criswell 6-1, 230, R-Jr. Transfer from North Carolina, where he played three seasons as the Tar Heels' back-up QB Arkansas native is from Morrilton, Ark., where he was a 4-star prospect and No. 2 player in Arkansas Arkansas Gatorade POY in 2019. | 2023 2022 UNC 2021 UNC 2020 UNC Totals | C-A-1 2-2-0 2-6-0 13-21-1 3-4-1 20-33-2 | YDS 28 9 179 16 232 | TD 1 0 1 0 2 |
| RB | | 5 Raheim Sanders 6-2, 242, Jr. Missed last 3 games Voted a team captain Only returning player in the nation with 1400+ yards rushing/250+ yards receiving First Razorback to rush for 1400+ yards and return to school since Darren McFadden. | 2023 2022 2021 Totals | ATT 15 222 114 351 | YDS 42 1443 578 2063 | TD 2 10 5 17 |
| | | O AJ Green 5-11, 205, Jr. Started last 3 games Recorded his first career 2 score game vs. BYU Earned first career start vs. Kent State Ran for career-best 414 yards as a sophomore Former 4 star prospect and No. 2 player in Oklahoma. | 2023 2022 2021 Totals | ATT 31 87 47 165 | YDS 190 414 227 831 | TD 2 3 1 6 |
| ΤE | | 9 Luke Hasz 6-3, 242, Fr. 6 rec, 116 yds, 2 TD at LSU - 1st ARK TE with 100+ yards since Hunter Henry in 2015 Highest rated recruit in class (ESPN) 4-star TE and No. 3 TE in the nation according to ESPN Twin brother Dylan is a DB for the Hogs Pronounced HAZ. | 2023 Totals | REC 15 15 | YDS 239 239 | TD 3 3 |
| | | 44 Francis Sherman 6-3, 247, Sr. Earned first start at ARK vs. BYU Transfer from Louisville where he played three seasons Played in all 13 games during 2022 season, making a pair of starts Played TE and DE at Bay HS in Bay Village, Ohio. | 2023 2022 LOU 2021 LOU 2020 LOU Totals | REC 0 1 0 3 4 | YDS 0 13 0 19 32 | TD 0 0 1 1 |
| WR | | 4 Isaac TeSiaa 6-4, 216, Sr. Transfer from D2 Hillsdale College in Michigan Named the 2022 GMAC Offensive Player of the Year Named to Bruce Feldman's Freaks List during preseason (10-5 broad jump, 38" vertical) Pronounced teh-SLAW. | 2023 2022 HIL 2021 HIL 2020 HIL Totals | REC 13 68 45 5 131 | YDS 174 1325 698 93 2290 | TD 13 7 0 21 |
| | | 88 Davion Dozier 6-4, 205, Fr. First career catch was a TD vs. WCU A 4-star prospect according to Rivals and On3 Rated the No. 22 player in Alabama and the No. 43 wide receiver in the country by Rivals. | 2023 Totals | REC 1 1 | YDS 14 14 | TD 1 |

IN DEPTH CHART: DEFENSE

| 2023 | U-A-T 7-4-11 | TFL 6.0 | SACK 2.0 | 40 Landon Jackson 6-7, 281, Jr. | | |
|--|--|--|---|--|---|----|
| 2022 2021 LSU | 9-14-23 0-0-0 | 3.5 0.0 | 3.0 0.0 | Career-best 3 TFLs vs. BYU Voted a team captain by his teammates Transfer from LSU, played in 5 games as a true | | |
| Totals | 16-18-34 | 9.5 | 5.0 | freshman in 2021 4-star prospect out of Texarkana, Texas where he was the No. 7 DE in the nation. | | |
| 2023 2022 PIT | U-A-T 2-2-4 11-8-19 17-9-26 | 2.0 5.5 | SACK 2.0 2.5 5.5 4.0 2.0 16.0 | 6 John Morgan III 6-2, 270, R-Sr. | | |
| 2021 PIT 2020 PIT 2019 PIT | 17-9-26 8-5-13 8-6-14 | 2.0 5.5 6.5 7.0 4.0 25.0 | 5.5 4.0 2.0 | Transfer from Pitt, where he played in 53 games (8 starts) over 5 seasons for the Panthers Practiced with the Hogs | | |
| Totals | 47-30-77 U-A-T | 25.0 TFL | 16.0 SACK | during spring drills after transferring His 14.0 career sacks are most on ARK roster. | | |
| 2023 2022 2021 | 3-9-12 DNP - Injured | 2.0 | 1.0 | 9 Taurean Carter 6-3, 303, R-Sr. | | |
| 2020 | 6-18-24 4-7-11 | 3.0 0.0 | 1.0 0.0 | Logged his 2nd career sack in opener Missed the 2022 season while recovering from knee surgery, injured knee during 2022 spring game Appeared in all 13 games in 2021 with 24 tackles Pronounced tour-ee-an. | 122 | |
| Totals | 13-34-47 U-A-T | 5.0 TFL | 2.0 SACK | 93 Keivie Rose 6-3, 303, R-Sr. | | |
| 2023 2022 LT 2021 LT | 18-6-24 11-14-25 | 3.0 4.0 1.5 0.0 12.0 | SACK 2.5 2.0 1.0 0.5 0.0 5.5 | At least 0.5 sacks in 3 of 4 games Transfer from Louisiana Tech Played 4 seasons for the Bulldogs, appearing | | |
| 2020 LT 2019 LT Totals | 8-15-23 0-0-0 41-38-79 | 0.0 12.0 | | in 35 games Did not participate in spring practices at Arkansas, arriving in the summer Pronounced KEE-vee. | | |
| 2023 | U-A-T 2-5-7 | TFL 0.5 | SACK 0.0 2.0 1.0 2.5 0.0 5.5 | 50 Eric Gregory 6-4, 318, R-Sr. | | |
| 2023 2022 2021 2020 2019 Totals | 8-11-19 7-20-27 12-15-27 | TFL 0.5 4.0 4.0 3.0 0.0 11.5 | 2.0 1.0 2.5 | Played in all 13 games with a career-high 10 starts in 2022, making 19 tackles and matching his career-high with 4.0 | 63 | |
| 2019 Totals | 1-3-4 30-54-84 | | | TFLs Has played in every game each of last 2 years (26) Has played both DT and DE in his career. | | |
| 2023 | U-A-T 2-11-13 | TFL 0.5 2.5 | SACK 0.5 | 5 Cam Ball 6-5, 319, R-So. | | |
| 2022 2021 | 9-22-31 0-1-1 | 0.0 | 1.0 0.0 | Career-best 6 tackles at LSU Saw action in all 13 games during redshirt freshman season, making 31 stops, 2.5 TFLs | | |
| Totals | 11-34-45 u-а-т | 3.0 tfl | 1.5 sack | Earned start in Liberty Bowl win over Kansas, recording first career sack Played in 2 games true freshman in 2021. 7 Trajan Jeffcoat 6-4, 281, *R-Sr. | | |
| 2023 2022 MIZ 2021 MIZ | 3-2-5 15-5-20 23-11-34 | 4.0 3.0 2.0 | 1.5 1.0 3.5 6.0 | SEC DL of the Week (Wk 2) Voted a team captain Transfer from Missouri, played in 48 games (30 starts) Earned | | |
| 2020 MIZ 2019 MIZ Totals | 18-5-23 DNP - redshirt 65-24-89 | 10.0 23.0 | 6.0 13.0 | 1st Team All-SEC honors (AP, Coaches) in 2020 Preseason 4th team All-SEC (Phil Steele). | 1250 | ノー |
| 2023 | U-A-T 0-2-2 | TFL | | 56 Zach Williams 6-4, 250, *Sr. | | |
| 2023 2022 2021 2020 2019 Totals | 11-23-34 7-16-23 9-13-22 | 0.0 6.5 5.5 1.5 0.0 13.5 | SACK 0.0 4.5 2.5 1.0 0.0 8.0 | Made a career-best 34 tackles last season to go with career-bests in TFLs (6.5) and sacks (4.5) Son of former Arkan- | | |
| 2019 Totals | 6-6-12 33-60-93 | | | sas linebacker Rickey Williams (1984-87) 1 of 7 Hogs to broad jump 10+ feet this offseason. | | |
| 2023 2022 | U-A-T 10-15-25 | TFL 2.5 | SACK 1.0 | 27 Chris Paul Jr. 6-1, 233, R-So. | 11-11-11-11-11-11-11-11-11-11-11-11-11- | |
| 2021 | 38-24-62 0-1-1 | 8.0 0.0 | 4.0 0.0 | Made 62 tackles with 8.0 TFLs in 13 games as a redshirt freshman Earned 2nd team Freshman All-America status | a-R | 51 |
| Totals | 48-40-88 | 10.5 | 5.0 | (The Athletic, PFN) and Freshman All-SEC Saw action in four games as a true freshman in 2021, making one tackle . | P | |
| Spence 2023 | U-A-T 2-4-6 | TFL 0.0 | SACK 0.0 | 3 Antonio Grier 6-1, 230, *R-SrOR- 22 Brad Spence 6-2, 237, Fr. Grier played in 48 games (27 starts) over 5 seasons at USF Pick-6 on his first snap at ARK Spence logged team's | E. | |
| Totals | 2-4-6 | 0.0 | 0.0 | first pick-6 of the season - first since 2020 - vs. WCU returning it 85 yards 3-star recruit from Klein Forest HS (Texas). | | |
| 2023 | U-A-T 16-27-43 | TFL 5.0 | SACK | 28 Jaheim Thomas 6-4, 240, R-Jr. | | |
| 2022 CIN 2021 CIN | 25-45-70 9-14-23 | 6.5 0.5 0.0 | SACK 3.0 2.0 0.5 0.0 | 3 straight games 10+ tackles, first ARK player since 2021 (Pool) Transfer from CIN played in 29 games (1 start) | | |
| 2020 CIN Totals | 0-2-2 50-88-138 | 12.0 | 5.5 | Posted career year in 2022 (70 tackles, 6.5 TFLs, 2 sacks) Former 4-star recruit and No. 5 recruit out of Ohio in 2019. | | |
| 2023 | U-A-T 1-2-3 | TFL 0.0 | SACK 0.0 | 36 Jordan Crook 6-0, 220, So. | | |
| 2022 | 8-4-12 | 0.5 | 0.0 | Played in all 13 games as a true freshman, earning start in Liberty Bowl victory Made 12 stops in first campaign, | | |
| Totals | 9-6-15 U-A-T | 0.5 TFL | 0.0 INT | including 7 in Liberty Bowl win over Kansas No. 9 player in Dallas Metro according to Dallas Morning News. 2 Dwight McGlothern 6-2, 188, Sr. | | |
| 2023 2022 | 7-0-7 43-9-52 | 1.0 1.0 | 2 | 3 forced turnovers (2 INT, FF) 1st team preseason All-SEC (Coaches, Athlon) Forced 6 turnovers (4 INTs, 2 FFs) with a | (Press) | |
| 2021 LSU 2020 LSU Totals | 26-6-32 8-1-9 84-16-100 | 2.0 0.0 3.0 | 0 | career-best 52 tackles in 2022 Transfer from LSU, where he played in 17 games with 6 starts in 2 seasons. | | |
| 2023 | U-A-T 1-1-2 | TFL | INT | 25 Kee'yon Stewart 6-0, 185, R-Sr. | | |
| 2022 TCU 2021 TCU 2020 TCU 2019 TCU | 13-1-14 5-0-5 6-3-9 14-4-18 | 0.0 0.0 0.0 1.5 | 0 1 0 | Started 8 games and played in 30 games over 4 seasons at TCU Made 14 stops and played in 13 games for Horned | | |
| 2019 TCU Totals | 39-9-48 | 1.5 0.0 1.5 | 0 | Frogs, finishing as national runner-up Former 3-star recruit won Texas HS stat championship as a senior. | | |
| 2023 2022 BAY | U-A-T 10-6-16 41-39-80 | TFL 0.0 10.0 | INT 0 1 | 13 Alfahiym Walcott 6-2, 210, *Sr. | | |
| 2022 BAY 2021 BAY 2020 BAY 2019 BUT | 29-4-33 2-1-3 52-18-70 134-68-202 | TFL 0.0 10.0 2.0 0.0 3.0 15.0 | 3 0 3 | Transfer from Baylor, where he was a 2nd team Big 12 performer for the Bears in 2022, making a career-best 80 tackles. Beagap bic career at Butter CC, spending 2 careers there playing in 1/70 tackles and 2 INTs in 12 armsc) | | |
| Totals | U-A-T | 15.0 TFL | 7 INT | tackles Began his career at Butler CC, spending 2 seasons there, playing in 1 (70 tackles and 3 INTs in 13 games). 4 Malik Chavis 6-2, 194, R-Sr. | SA. | |
| 2023 2022 2021 2020 2019 Totals | 0-0-0 7-8-15 8-6-14 | TFL 0.0 0.0 0.0 0.0 0.0 0.0 0.0 | 0 0 1 | Out with hand injury Started 6 games and played in 12 as a junior in 2022, primarily at safety Intercepted his first | | |
| 2020 2019 Totals | 1-0-1 1-1-2 17-15-32 | 0.0 0.0 0.0 | 0 0 1 | career pass in his first career start vs. UAPB in 2021 Pronounced chav-is (rhymes with have). | | |
| | U-A-T 9-9-18 | TFL | INT 1 | 8 Jayden Johnson 6-2, 206, Jr. | | |
| 2023 2022 2021 | 18-17-35 9-15-24 | 0.5 2.5 2.0 | 0 | Picked a pass and forced a fumble in opener Made 7 starts and played in 12 games as a sophomore in 2022, making | REZA | |
| Totals | 36-41-77 | 5.0 | 0 | a career-best 35 stops Three-star prospect out of Cedartown, Ga Played QB, WR, RB, CB and safety in high school. | 40 200 | |
| 2023 | U-A-T 9-4-13 33-34-67 | TFL 1.0 4.0 | INT 1 | 17 Hudson Clark 6-2, 188, R-Sr. | | |
| 2022 2021 2020 | 9-13-22 32-15-47 | 4.0 1.0 1.0 | 03 | Earned 1st team All-SEC honors from USA Today last season after recording career marks in games (13), starts (10) and tackles (67) Former walk-on burst onto scene in 2020 with 3 INTs vs. Ole Miss Both parents are U of A grads. | | |
| Totals | 83-66-149 | 7.0 | 5 | 15 Jaheim Singletary 6-2, 187, R-Fr. | | |
| 2023 | U-A-T 6-4-10 | TFL 0.5 | INT 0 | Former 5-star recruit transferred from Georgia following spring practice Played in 3 games at UGA during freshman | | |
| Totals | 6-4-10 | 0.5 | 0 | season to preserve redshirt No. 3 CB and No. 5 prospect in Florida according to ESPN. | | |
| | U-A-T | TFL | INT | 11 Jaylon Braxton 6-0, 185, Fr. | | |
| 2023 | 3-2-5 | 0.0 | 0 | Earned first start vs. BYU Saw first action in opener vs. WCU Braxton is highest rated recruit in ARK class accord- | | |
| Totals | 3-2-5 | 0.0 | 0 | ing to 247Sports No. 141 in Top247 rankings and No. 217 in ESPN 300, No. 8 CB nationally and No. 9 player in Texas. | | |
| 2023 | U-A-T 3-4-7 | TFL 10 | INT 0 | 1 Lorando Johnson 6-0, 193, R-Jr. | | |
| 2022 BAY 2021 BAY | 12-4-16 2-2-4 | 1.5 0.5 | 0 | Transfer from Baylor, where he played in 19 games with 13 starts in 2 seasons Participated in spring practice at | | |
| Totals | 17-10-27 | 3.0 | 0 | Arkansas following transfer Former 4-star prospect out of Lancaster HS (Texas) Nickname is Snaxx. | | |
| 2023 | U-A-T 5-0-5 | TFL 0.0 | INT 0 | 18 TJ Metcalf 6-1, 206, Fr. Recovered a fumble in win over WCU 4-start recruit out of Pinson Valley HS (Alabama), where he was ranked the No. | ASA | |
| Totals | 5-0-5 | 0.0 | 0 | 33 safety in the nation and 23rd best prospect in Alabama. | | |
| | | | | · · · · · · · · · · · · · · · · · · · | | |

RAZORBACK TRENDS

| RAZORDAG | | LIND | ` |
|--|------------|----------|--------------|
| | 2023 | Streak | Pittman |
| Overall | 2-2 | L2 | 21-19 |
| At Home On the Road | 2-1 0-1 | L1 L2 | 14-8 |
| Neutral | 0-0 | W1 | 3-1 |
| neutrai | 00 | | 51 |
| September | 2-2 | L2 | 9-4 |
| October | 0-0 | W2 | 5-7 |
| November | 0-0 | L1 | 5-6 |
| December/January | 0-0 | W2 | 2-2 |
| vs. SEC | 0-1 | L2 | 10-17 |
| vs. Non-Conference | 2-1 | L1 | 11-2 |
| vs. Ranked Opponents | 0-1 | L1 | 5-14 |
| Record in Games | | | |
| Decided by 7 pts or less | 0-2 | L2 | 4-11 |
| Decided by 3 pts or less | 0-1 | L1 | 3-9 |
| During the day | 2-0 | W3 | 15-13 |
| At night | 0-2 | L2 | 6-6 |
| Record When Scoring | | | |
| Less than 21 points | 0-0 | L3 | 2-6 |
| 21+ points | 2-2 | L2 | 19-13 |
| 30+ points | 1-2 | L2 | 13-7 |
| 40+ points | 1-0 | W7 | 9-2 |
| 50+ points | 1-0 | W3 | 3-1 |
| Record When Allowing | | | |
| Less than 14 points | 2-0 | W2 | 8-1 |
| Less than 21 points | 2-0 | W2 | 11-1 |
| 21+ points | 0-2 | L2 | 10-18 |
| Decord When | | | |
| Record When Scoring first | 1-2 | L2 | 16-7 |
| Opponents score first | 1-0 | W1 | 5-12 |
| Leading after the 1Q | 2-1 | L1 | 16-6 |
| Trailing after the 1Q | 0-0 | L2 | 3-11 |
| Tied after the 1Q | 0-1 | L1 | 2-2 |
| Leading at halftime | 2-2 | L2 | 16-6 |
| Trailing at halftime Tied at halftime | 0-0 | L4 L2 | 5-13 0-0 |
| Leading after the 3Q | 2-0 | W16 | 19-2 |
| Trailing after the 3Q | 0-1 | L7 | 1-15 |
| Tied after the 3Q | 0-1 | L2 | 1-2 |
| In overtime games | 0-0 | W2 | 2-0 |
| Record With | | | |
| Less than 400 yards total offense | 2-0 | W2 | 7-6 |
| 400+ yards total offense | 0-2 | L2 | 14-13 |
| 500+ yards total offense | 0-0 | W6 | 7-2 |
| 600+ yards total offense | 0-0 | W2 | 3-1 |
| Less than 100 yards rushing | 0-0 | L2 | 1-3 20-16 |
| 100+ yards rushing 200+ yards rushing | 2-2 | L2 W4 | 13-7 |
| 300+ yards rushing | 0-0 | W3 | 4-1 |
| Less than 200 yards passing | 1-0 | W2 | 8-5 |
| 200+ yards passing | 1-2 | L2 | 13-14 |
| 300+ yards passing | 0-0 | W2 | 3-4 |
| 400+ yards passing | 0-0 | L2 | 0-0 3-4 |
| A 300-yard passer A 100-yard rusher | 0-0 | W2 W4 | 10-7 |
| | 00 | 117 | 10 1 |
| Record When Allowing | | | |
| Less than 200 total yards | 0-0 | W6 | 0-0 |
| 200+ total yards | 2-2 | L2 | 21-19 |
| 300+ total yards 400+ total yards | 0-1 | L1 L1 | 14-17 |
| Less than 100 rush yards | 2-1 | L1 | 8-2 |
| 100+ rush yards | 0-1 | L2 | 13-17 |
| 200+ rush yards | 0-0 | L1 | 3-8 |
| Less than 200 pass yards | 1-0 | W1 | 8-4 |
| 200+ pass yards | 1-2 | L2 | 13-15 |
| 300+ pass yards 400+ pass yards | 0-1 0-0 | L1 W1 | 7-5 2-2 |
| A 300-yard passer | 0-1 | L1 | 7-5 |
| A 100-yard rusher | 0-0 | L1 | 4-9 |
| | | | |
| Record When Having | 2-0 | W6 | 9-4 |
| No turnovers Less than 3 turnovers | 2-0 | L2 | 20-17 |
| 3 or more turnovers | 0-0 | W1 | 1-2 |
| No takeaways | 0-0 | L1 | 3-8 |
| Less than 3 takeaways | 1-2 | L2 | 12-19 |
| 3 or more takeaways | 1-0 | W11 | 9-0 |
| Win turnover battle | 2-0 | W14 | 14-0 |

RAZORBACK NOTEBOOK

HEAD HOG

QB1

• Fourth-year head coach Sam Pittman leads Arkansas in 2023 on the heels of its second straight bowl appearance.

• Pittman has led the Razorbacks to seven-plus wins in two consecutive seasons as well as bowl eligibility in each of the last three seasons

• Pittman is the fourth Arkansas head coach in history to lead the Razorbacks to bowl eligibility in each of their first three seasons on the job, joining Lou Holtz (1977-79), Ken Hatfield (1984-86) and Houston Nutt (1998-2000).

• Saturday's game against Texas A&M marks Pittman's 41st game as the head coach at Arkansas. Of those 41 games, 35 have been against an opponent from the SEC, a Power 5 foe and/or an opponent ranked in the AP Top 25 poll.

• Arkansas has beat five ranked FBS teams under Pittman. Since his first season, 27 of Arkansas' 38 FBS foes have either been ranked or received votes in the national polls.



Sam Pittman is the fourth Arkansas head coach in history to lead the Razorbacks to bowl eligiblity in each of their first three seasons, joining Lou Holtz, Ken Hatfield and Houston Nutt.

 QB KJ Jefferson, the unquestioned leader of the Arkansas offense, is the Razorbacks' full-time starting quarterback for a third consecutive season and makes his 31st career start under center on Saturday against Texas A&M at AT&T Stadium. • Arkansas has a 18-10 record - including two bowl victories - in games that Jefferson has started over the past two seasons.

D-18 Voted a captain by his teammates for the third consecutive season, Jefferson is just the second three-time team captain

in school history. He follows Herbert Fishback, a three-time team captain from 1895-97 at Arkansas – the second, third and fourth years of the program's existence.

• Jefferson has led the Hogs to a bowl game in back-to-back seasons, highlighted by a nine-win season in 2021 - their most wins in a year since 2011. He led the Razorbacks to their first bowl game win since the 2016 Liberty Bowl and their first New Year's Day bowl game win since the 2000 Cotton Bowl. In 2022, Jefferson passed for 2,648 yards and 24 scores with just five interceptions, completing 68% of his passes and surpassing his 2021 percentage (67.3%) for the second-

best all-time single-season mark at Arkansas.

 Jefferson also totaled 640 rushing yards and nine scores on the ground. He is the first Arkansas quarterback to rush for 500-plus yards in back-to-back seasons since QB Matt Jones, who rushed for 500-plus yards from 2001-04.

- Jefferson's name is all over the program's all-time
- records, having already cracked the career top 10 lists for: » Pass attempts: 774 - No. 7
 - » Pass completions: 512 No. 4
 - » Passing yards: 6,722 No. 5
 - » Touchdown passes: 57 No. 3
 - » Total plays: 1,183 No. 3
 - » Total yards: 8,279 No. 2
- » Touchdown responsibility: 77 No. 1

 The closest school record in Jefferson's sights is touchdown responsibility. Jefferson has accounted for 77 touchdowns - 57 passing, 20 rushing - from 2019-23 and has matched QB Matt Jones' program record of 77 total touchdowns - 53 passing, 24 rushing - from 2001-04.

• Jefferson's 57 career touchdown passes rank third behind

QB Brandon Allen's record of 64 by seven. Jefferson's 6,722 passing yards are exactly 1,043 yards shy of QB Tyler Wilson's program record of 7,765, and he is one of only five quarterbacks in Arkansas history to throw for 6,000-plus yards:

| Rank | Player | Career Passing Yards | Years at Arkansas |
|------|----------------|----------------------|-------------------|
| 1. | Tyler Wilson | 7,765 | 2008-12 |
| 2. | Ryan Mallett | 7,493 | 2009-10 |
| 3. | Brandon Allen | 7,463 | 2012-15 |
| 4. | Clint Stoerner | 7,422 | 1996-99 |
| 5. | KJ Jefferson | 6,722 | 2019-pres. |



KJ Jefferson is one of only five quarterbacks in Arkansas history to throw for 6,000-plus yards in their career.

Win turnover battle

Lost turnover battle

Less than 30:00 TOP

Turnovers even More than 30:00 TOP W14

L4

L2

W2

2-0

0-2

0-0

1-2

1-0

14-0

2-9

5-10

8-6

13-13

RAZORBACK NOTEBOOK

RUNNIN' RAZORBACKS

• Led by the four-headed monster of **RB Raheim Sanders**, **QB KJ Jefferson**, **RB AJ Green** and **RB Rashod Dubinion**, Arkansas rushing attack was one of the nation's most explosive in 2022.

• No rushing attack in the SEC brings back more production from last year than the Razorbacks.

• The quartet of Sanders (1,443 yards, 10 touchdowns), Jefferson (640 yards, nine touchdowns), Green (414 yards, three touchdowns) and Dubinion (293 yards, five touchdowns) accounted for 90.7% (2,788 yards) of the Razorbacks' 3,075 total rushing yards and 100% (27 touchdowns) of the Hogs' 27 total rushing touchdowns from a year ago.

• Arkansas finished the year ranked second in the SEC and seventh nationally in rushing, averaging 236.7 yards per game for a total of 3,075 rushing yards on the year.

• Arkansas totaled 200 or more rushing yards in nine of its 13 games in 2022, led by a 100-yard rusher in 10 of 13 games. Sanders recorded a team-leading seven 100-yard rushing games.

The Hogs' nine 200-yard rushing games led the SEC and tied for third-most nationally in 2022.

ROCKET MAN

• RB Raheim "Rocket" Sanders is one of the country's top running backs.

Sanders started all 13 games in 2022, emerging as one of the nation's premier running backs with 1,443 yards rushing and 10 touchdowns to go with 28 receptions for 271 yards and two scores.
 Sanders proved to be versatile out of the backfield, hauling in at least one pass in 11 of 13 games.

Entering 2023, he is the team's leading returning receiver in receptions, yards and touchdowns.

• Sanders' 1,443 rushing yards in 2022 were the fourth-most by a Razorback all-time and ranked second in the SEC and 13th nationally. Sanders finished the season as one of just 20 players at the FBS level to average of 100 yards rushing per game, averaging 111.0 yards per game.

• His 6.50 yards per carry in 2022 were good for fifth-best in school history and represented the best yards per carry mark since RB Felix Jones set the school record (8.74 ypc) in 2007.

• Sanders has rushed for 100 yards eight times in his career, doing so seven times in 2022. He eclipsed the 100-yard mark in each of the first three games of 2022, becoming the first Arkansas rusher to run for 100 yards in each of the first three games of a season since 2013.

• Sanders' seven 100-yard games in 2022 tied for the third-most in a season in school history. His eight career 100-yard games put him 11th all-time at Arkansas in just 27 career games.

 In 2022, Sanders was one of only two SEC rushers to eclipse the 1,000-yard mark on the ground and total double-digit rushing touchdowns. Ole Miss RB Quinshon Judkins, who finished as the SEC's leading rusher, also accomplished the feat.

• Sanders led the SEC in both total yards from scrimmage (1,714) and total yards from scrimmage per game (131.8). Nationally, he ranked ninth and 12th, respectively, in total yards from scrimmage and total yards from scrimmage per game.

• Sanders was the only SEC player and one of just six FBS players with 1,400 or more rushing yards and 250 or more receiving yards in 2022:

| Player | School | Rushing Yards | Receiving Yards |
|--------------------------|---------------|---------------|-----------------|
| RB Chase Brown | Illinois | 1,643 | 240 |
| RB Tyjae Spears | Tulane | 1,581 | 256 |
| RB Bijan Robinson | Texas | 1,580 | 314 |
| RB Deuce Vaughn | Kansas State | 1,558 | 378 |
| RB Keaton Mitchell | East Carolina | 1,452 | 252 |
| RB Raheim Sanders | Arkansas | 1,443 | 271 |
| | | | |

• Sanders ran wild in the last year's win over Missouri State, totaling 167 rushing yards and a score on 22 carries (7.6 avg). He also hauled in two passes for 75 yards and a touchdown, becoming one of only two SEC players (Florida WR Percy Harvin) since 2000 to record 150+ rushing yards with a rushing score and 70+ receiving yards with a receiving score in a game.

• Sanders posted back-to-back games with 170+ yards rushing, going for 175 yards and two scores on 15 carries in win at BYU and followed up with 171 yards on 16 carries in win at Auburn. The performance at Auburn garnered him his first SEC Offensive Player of the Week award.

Sanders became the second Arkansas player in the past 25 seasons to have 200 rushing yards and three rushing touchdowns against a ranked opponent after exploding for 232 yards – fifth-most in Arkansas history – and three scores against No. 14 Ole Miss to earn his second SEC Offensive Player of the Week honor of the season. RB Darren McFadden also accomplished the feat in a 50-48 win over No. 1 LSU during the 2007 campaign.

• For his career, Sanders has totaled 2,063 rushing yards and 17 rushing touchdowns on 351 carries (5.9 ypc) over 27 games.

• Sanders is just 344 yards shy of matching RB Madre Hill's mark of 2,407 for 10th on Arkansas' career rushing yards list.



Rashod Dubinion led the Razorbacks with his career-high 15 carries for 78 yards at LSU. He also chipped in three catches for 35 yards, finishing the game with 113 total scrimmage yards on 18 touches.



Raheim Sanders has six career games with multiple rushing touchdowns. He recorded his fifth career game with two rushing scores in the Hogs' season-opening win against Western Carolina.

#PREHOGS



| As of Sept. 24, 2023 | |
|----------------------|------|
| Name | Pos. |
| Hjalte Froholdt | 0L |
| Feleipe Franks * | TE |
| Drew Sanders | LB |
| Jerry Jacobs | DB |
| Frank Ragnow | 0L |
| Dan Skipper | 0L |
| McTelvin Agim ^ | DL |
| Montaric Brown | DB |
| Jeremiah Ledbetter | DL |
| Dalton Wagner * | 0L |
| Trey Flowers * | DL |
| Hunter Henry | TE |
| Deatrich Wise Jr. | DL |
| Jonathan Marshall ^ | DL |
| Armon Watts | DL |
| Jason Peters ^ | 0L |
| Brandon Allen | QB |
| Dre Greenlaw | LB |
| Treylon Burks | WR |
| Kamren Curl | DB |
| De'Jon Harris * | LB |
| John Ridgeway | DL |
| Ricky Stromberg | 0L |

* Reserve/Injured // ^ Practice Squad

one of the country's most elite 1-2 punches. Sanders narrowly missed on winning the SEC rushing title as a sophomore, finishing with 1,443 rushing yards – second to only Ole Miss RB Quinshon Judkins (1,567 rushing yards).

NFL Team Arizona Cardinals Atlanta Falcons Denver Broncos Detroit Lions Detroit Lions

Detroit Lions Indianapolis Colts

Jacksonville Jaguars

Jacksonville Jaguars

San Francisco 49ers

Washington Commanders

Washington Commanders Washington Commanders

Tennessee Titans Washington Commanders

Las Vegas Raiders New England Patriots New England Patriots New England Patriots Pittsburgh Steelers Pittsburgh Steelers Seattle Seahawks San Francisco 49ers

- Sanders' 6.5 yards per carry tied for the league's best.
- His 10 rushing touchdowns led the Razorbacks, one ahead of Jefferson's nine rushing touchdowns.

their respective positions a year ago, combined for 5,001 all-purpose yards and 45 total touchdowns in 2022.

• Jefferson, meanwhile, has been responsible for 77 touchdowns - 57 passing and 20 rushing - and has passed for more than 2,600 yards and rushed for more than 600 yards each season since taking over as the full-time starter in 2021.

RAZORBACK NOTEBOOK

• The best backfield in the SEC resides in Arkansas. QB KJ Jefferson and RB Raheim Sanders, among the league's best at

The duo tallied 2,083 total rushing yards while also combining for 5.5 yards per carry and 19 rushing touchdowns to form

WANTED: PASS CATCHERS

DYNAMIC DUO

 Arkansas is tasked with replacing five of the team's top six pass catchers from last season. WR Jadon Haselwood led the Razorbacks in receptions with 59, while WR Matt Landers led the squad in both receiving yards (901) and touchdowns (8).

• In total, the Hogs will need to replace 2,399 yards (78.6%), 167 receptions (72.3%) and 21 receiving touchdowns (80.8%).

• **RB Raheim Sanders** returns as the Razorbacks' leading receiver after posting 28 catches for 271 receiving yards with a pair of touchdowns in 2022. Sanders, who caught at least one pass in 11 of Arkansas' 13 games last season, has tallied 41 receptions for 376 yards and three touchdowns over 27 career games as a Hog.

• WR Bryce Stephens showed flashes last season with 9 catches for 109 yards and a touchdown, while WR Jaedon Wilson emerged late in the 2022 campaign, highlighted by a pair of catches for 47 yards against Kansas in the Liberty Bowl.

Arkansas' top-five returning pass catchers, led by Sanders, are listed below in order of career receptions:

| Rank | Player | Receptions | Receiving Yards | Receiving Touchdowns |
|------|---------------------------|------------|-----------------|----------------------|
| 1. | RB Raheim Sanders | 41 | 376 | 3 |
| 2. | RB Rashod Dubinion | 17 | 151 | 1 |
| 3. | RB AJ Green | 15 | 173 | 1 |
| 4. | WR Bryce Stephens | 12 | 114 | 1 |
| 5. | WR Jaedon Wilson | 10 | 179 | 1 |

• In addition to the returners, transfers WR Andrew Armstrong (Texas A&M-Commerce), WR Tyrone Broden (Bowling

Green) and **WR Isaac TeSlaa** (Hillsdale College) have provided veteran experience to the Hogs' wideout room.

• The Razorbacks' trio of wide receiver transfers, who have combined for 311 career receptions for 5,125 receiving yards and 52 receiving touchdowns, are listed below in order of career receptions:

| Rank | Player | Receptions | Receiving Yards | Receiving Touchdowns |
|------|----------------------------------|------------|-----------------|----------------------|
| 1. | WR Isaac TeSlaa (Hillsdale) | 131 | 2,290 | 20 |
| 2. | WR Andrew Armstrong (TAMUC) | 101 | 1,590 | 19 |
| 3. | WR Tyrone Broden (Bowling Green) | 79 | 1,245 | 13 |

• TeSlaa was named the Great Midwest American Conference Offensive Player of the Year after hauling in 68 passes for 1,325 yards and 13 scores in 2022. He recorded seven 100-yard receiving games while averaging 120.5 receiving yards per game.

HE HASZ HANDS

- True freshman **TE Luke Hasz** has quickly emerged as a important contributor in the Razorbacks' passing game.
- Through the first four games of the season, Hasz is second on the team in receptions (15) and receiving yards (239).
- He is tied for the team lead in receiving touchdowns (3)

and ranks second in both yards per catch (15.9) and receiving yards per game (59.8) through four games.

• Hasz ranks first among all FBS freshmen tight ends in receiving yards and ranks fifth nationally among all FBS tight ends in receiving yards this season.

He has the second-most receiving yards by an SEC freshman and the second-most receiving yards by an SEC tight end this season (Georgia TE Brock Bowers – 256 yards).
Hasz caught a team-leading six passes for a team-high 116 yards and two touchdowns at LSU (Sept. 23) to become the first Arkansas freshman to record multiple receiving touchdowns in a game since TE Hunter Henry at LSU in 2013.
Hasz is the first Razorback freshman since 2012 to total 100+ receiving yards with two or more touchdowns in a game.



Luke Hasz is the first Arkansas freshman since 2012 to log 100+ receiving yards with multiple touchdowns in a game.

GAME 5: TEXAS A&M

THE HOG POD WITH BO MATTINGLY

HOG 💷 POD

冨BO MATTINGLY

Check out the Hog Pod with Bo Mattingly for great stories

and insight about Razorback football, including episodes

offensive coordinator Dan Enos, co-defensive coordinator

Marcus Woodson, QB KJ Jefferson and RB Raheim Sanders

and many others. Find The Hog Pod anywhere you get your

podcasts, or visit ArkansasRazorbacks.com/TheHogPod.

with AD Hunter Yurachek, head coach Sam Pittman,



O-LINE BY THE NUMBERS

Arkansas offensive line coach Cody Kennedy is replacing multiple starters for the first time in his tenure at Arkansas following the departures of multiple-year starters OL Ricky
 Stromberg at center and OL Dalton Wagner at right tackle. Stromberg started 44 games in his career, including the final 25, and Wagner started 40 total games across five seasons as a Hog.
 In 2022, the Razorback offensive line helped pave the way for one of the most dynamic offenses in school history, gaining 6,128 total yards – second-most in school history – and rushing for 3,077 yards – 10th-most in school history. The offensive line allowed **RB Raheim Sanders** to rush for 1,443 yards – fourth-most in program history and the most since 2015.

- The Razorbacks return three players that all started games last season in OL Brady Latham (team-high 39 career starts), OL Beaux Limmer (33 career starts) and OL Ty'Kieast
- Crawford (6 career starts). Limmer moved over to center from his right guard position, while Latham one of six team captains is entrenched at left guard.

• A list of Arkansas' returning offensive linemen is below in order by career games played:

| Player | Career Games Played | Career Starts (Consecutive Starts) |
|-----------------------|---------------------|------------------------------------|
| OL Brady Latham | 40 | 39 (3) |
| OL Beaux Limmer | 40 | 33 (28) |
| OL Ty'Kieast Crawford | 32 | 6 (0) |
| Total | 112 | 78 |

• Last season, Limmer produced a stellar campaign as the team's starting right guard in the first 12 games before getting the nod at center in the AutoZone Liberty Bowl victory over Kansas (Dec. 28). The Tyler, Texas, native, who earned third-team All-America honors from Pro Football Focus, second-team All-SEC recognition from the Associated Press and PFF and fourth-team All-SEC praise from Phil Steele, has started 24 straight games - the longest streak of consecutive starts on the team - with 31 total starts in his career.

• During the summer, Limmer became a viral sensation after a video of him squatting 700 pounds made the rounds on Twitter. As of Aug. 27, 2023, the video has garnered more than

300,000 impressions and was shared by Bleacher Report and Barstool Sports.

• Latham started all 13 games for the second straight season to run his consecutive starts to a then team-longest 36 games, starting all 13 games at left guard. The Jenks, Okla., native earned third-team All-SEC honors from Pro Football Focus after committing only two penalties and allowing only two sacks all season long.

• Arkansas will also have plenty of options with the additions of transfer OL Joshua Braun (Florida) as well as the continued emergence of a talented trio of young studs in redshirt freshman OL Andrew Chamblee, redshirt freshman OL E'Marion Harris, sophomore OL Patrick Kutas and redshirt sophomore OL Devon Manuel.

• A transfer from Florida, Braun started in seven of the 13 games he appeared in at left and right guard during the 2021 season, helping the Gator offense stay in the top 16 in total offense all year. The Live Oak, Fla., native was a key piece of an offensive line that only allowed 14 sacks/1.08 per game, tied for the seventh lowest in FBS and second in the SEC.

• Braun blocked for Florida's 717 total yards of offense against Samford (Nov. 13), which ranked second all-time in program history and third-most by a team that season. He anchored a line that led Florida to rank No. 23 nationally in rushing yards per game (208.7) that season as the Gators averaged 5.5 yards per carry to rank first in the SEC and fourth in the country

NUDIE

DB Dwight 'Nudie' McGlothern made an immediate impact in his first season as a Hog.
 In 2022, the LSU transfer earned second-team All-SEC honors from the league's coaches and third-team recognition from Pro Football Focus after leading the Razorbacks and ranking second in the league with four interceptions last season.

• The Houston, Texas, native turned in a career year, starting all 13 games in the Arkansas secondary at cornerback and racking up career highs in total tackles (52), interceptions (4), forced fumbles (2), fumbles recovered (1) and passes defended (10).

HUD ISLAND

• DB Hudson Clark, a former walk-on, has developed into one of the Razorbacks' most dependable defensive backs year in and year out.

• In 2022, the Dallas, Texas, product earned first-team All-SEC honors from USA Today after posting career bests in games (13), starts (10) and tackles (67) while seeing playing time and starting in multiple positions in the Arkansas secondary.

- His 67 tackles ranked fourth on the Razorbacks, and his 11 pass breakups led the team.
- Clark's two forced fumbles and two fumble recoveries were also tied for the team lead.
- The former walk-on was nominated for Burlsworth Trophy in 2022.

NO-FLY ZONE

• Since the start of the 2020 season (Sam Pittman's first as head coach), the Razorbacks have totaled 41 interceptions in 40 games. Arkansas tallied 13 interceptions in 10 games in 2020, 13 interceptions in 13 games in 2021, and had nine picks in 13 games in 2022.

• Arkansas has six interceptions through the first four games of 2023. The Hogs began the 2023 campaign with a four-interception effort in the win against Western Carolina (Sept. 3), the team's most in a game since picking off six against Ole Miss in 2020.

• In 17 games as a Razorback, **DB Dwight McGlothern** has totaled six interceptions. The LSU transfer, who has seven career interceptions, led Arkansas with four interceptions in 2022 and picked off a pass against Western Carolina (Sept. 3) in the 2023 season opener.

• **DB Hudson Clark** boasts five career interceptions, including one against Western Carolina (Sept. 3) in the 2023 season opener. Clark's first three career interceptions came during his redshirt freshman campaign in 2020 when he turned in a career performance against Ole Miss, registering three interceptions to tie the school record for second-most picks in a single game and tie for third in the SEC record book.



Dwight McGlothern, an LSU transfer, has picked off six passes in his Razorback career and seven overall. Through four games this season, he is responsible for three of Arkansas' eight total takeaways.

ACTIVE CAREER LEADERS

TACKLES

| Rank | Player, Position, Class | Tackles |
|------|----------------------------|---------|
| 1. | Antonio Grier, LB, *R-Sr. | 241 |
| 2. | Hudson Clark, DB, R-Sr. | 148 |
| 3. | Jaheim Thomas, LB, R-Jr. | 137 |
| 4. | Alfahiym Walcott, DB, *Sr. | 131 |
| 5. | Dwight McGlothern, DB, Sr. | 100 |

TACKLES FOR LOSS

| Rank | Player, Position, Class | TFL |
|------|-----------------------------|------|
| 1. | John Morgan III, DL, *R-Sr. | 25.0 |
| 2. | Antonio Grier, LB, *R-Sr. | 23.5 |
| | Trajan Jeffcoat, DL, *R-Sr. | 23.5 |
| 4. | Zach Williams, DL, *Sr. | 13.5 |
| 5. | Keivie Rose, DL, R-Sr. | 13.0 |

SACKS

| Rank | Player, Position, Class | Sacks |
|------|-----------------------------|-------|
| 1. | John Morgan III, DL, *R-Sr. | 16.0 |
| 2. | Trajan Jeffcoat, DL, *R-Sr. | 13.0 |
| 3. | Antonio Grier, LB, *R-Sr. | 10.0 |
| 4. | Zach Wiliams, DL, Sr. | 8.0 |
| 5. | Eric Gregory, DL, R-Jr. | 5.5 |
| | Landon Jackson, DL, Jr. | 5.5 |

INTERCEPTIONS

| Rank | Player, Position, Class | INT |
|------|----------------------------|-----|
| 1. | Dwight McGlothern, DB, Sr. | 7 |
| 2. | Hudson Clark, DB, R-Jr. | 5 |
| 3. | Alfahiym Walcott, DB, *Sr. | 4 |
| 4. | Antonio Grier, LB, *R-Sr. | 3 |
| 5. | Quincey McAdoo, DB, So. | 2 |

RUSHING

| Rank | Player, Position, Class | Yards |
|------|------------------------------|-------|
| 1. | Raheim Sanders, RB, Jr. | 2,063 |
| 2. | KJ Jefferson, QB, R-Sr. | 1,557 |
| 3. | AJ Green, RB, Jr. | 829 |
| 4. | Dominique Johnson, RB, R-Jr. | 657 |
| 5. | Rashod Dubinion, RB | 467 |

RECEPTIONS

| Rank | Player, Position, Class | Receptions/Yards |
|------|-----------------------------|-------------------------|
| 1. | Isaac TeSlaa, WR, Sr. | 131/2,290 |
| 2. | Andrew Armstrong, WR, R-Sr. | 101/1,590 |
| 3. | Tyrone Broden, WR, R-Sr. | 79/1,245 |
| 4. | Raheim Sanders, RB, Jr. | 41/376 |
| 5. | Var'keyes Gumms, TE | 34/458 |



THE RAZORBACK DAILY

The Razorback Daily is the official daily podcast of the Arkansas Razorbacks. Hosted by Quinn Grovey and Matt Zimmerman, it's the one-stop shop for everything fans need to know about the Hogs: the biggest stories, exclusive interviews and opinions on the most important news of the day. Find The Razorback Daily anywhere you get your podcasts, or visit linktr.ee/razorbackdaily.

RAZORBACK NOTEBOOK

APPLYING PRESSURE

• Arkansas set a single-season program record for sacks in 2022 with 42 - the most since logging 40 sacks as a team in 1998.

• The Razorbacks ranked first in the SEC and tied for seventh nationally with their impressive sack numbers in 2022.

• LB Chris 'Pooh' Paul Jr. was responsible for four of the Hogs' 42 sacks in 2022. The Cordele, Ga., native produced an outstanding season, earning Freshman All-America honors from College Football News and The Athletic as well as Freshman All-SEC honors from the league's coaches.

 Paul played in all 13 games, starting the final two games of the season, making 62 tackles along with eight tackles for loss, four sacks, one forced fumble and one fumble recovery. His eight tackles for loss ranked third on the team with his four sacks ranking fourth on the squad.

• DL Zach Williams tallied 4.5 sacks in 2022, doing his part to help Arkansas set a new single-season sack total. The Little Rock, Ark., native played in all 13 games for the second straight season, starting six games, and set career-bests in tackles (34), tackles for loss (6.5) and sacks (4.5) on the year.

• DL Landon Jackson carded three sacks in 2022. The LSU transfer flashed his potential in his first season as a Razorback, playing in all 13 games with seven starts, while collecting 23 total tackles with three sacks, 3.5 tackles for loss and one forced fumble. Jackson's three sacks ranked fifth on the team and ranks third among returners.

• DL Eric Gregory had two of the Hogs' 42 sacks in 2022. Gregory started a career-best nine games last season, playing in all 13 and recording 19 tackles, including four tackles for loss and two sacks on the year.

FIELD GOAL FUNDRAISER

CAM KICKS FOR A CAUSE • For every field goal hit, K Cam Little has pledged to donate \$50 Game Opponent Made-Att. Money Raised to Down Syndrome Connection of Northwest Arkansas. Rice 1-1 \$10 1 In 30 career games over two-plus seasons as the Razorbacks' 2 Texas 4-4 \$40 full-time kicker, he has totaled \$660 in made field goals- donating all the money for all of his made field goals to the DSCNWA. 3 Georgia Southern 1-1 \$10 • As a sophomore in 2022, Little was named to the SEC 4 Texas A&M 2-2 \$20 Community Service Team for his continued charitable efforts with 5 Georgia 0-1 \$0 the organization. He was featured on Good Morning America for his work with the organization. 6 Ole Miss 1-2 \$10 • In 2021, Little donated \$10 per made field goal to DSCNWA in 7 Auburn 1-2 \$10 the midst of turning in one of the best freshman campaigns in 8 UAPB 1-1 \$10 program history, earning Freshman All-America praise from the Football Writers Association of America. 9 \$30 Mississippi State 3-4 In his first year on campus, Little connected on 20-of-24 10 3-3 \$30 LSU (83.3%) field goal attempts, was a perfect 46-for-46 on point after 11 0-0 N/A attempts and led the Razorbacks with 106 points - just the sixth Alabama 100-point season by an Arkansas kicker in history. 12 \$20 Missouri 2-2 • Little's stellar freshman campaign etched his name into the 13 \$10 Penn State 1-1 Arkansas record books as his 20 made field goals tied K Todd Wright (20 field goals in 1989) for third most in a single season. 14 Cincinnati \$20 1-1 • Nationally, Little's 20 made field goals were second most among 15 \$0 South Carolina 0-1 all FBS freshman kickers last season, and his field goal percentage 16 Missouri State 1-1 \$20 (83.3%) was the best among all FBS freshman kickers with a minimum of 20 field goal attempts. 17 \$0 Texas A&M 0-1 In 2022, Little increased his contribution by \$10 per made field 18 Alabama 2-2 \$40 goal, donating \$20 to DSCNWA with every made field goal try. 19 Mississippi State \$20 • Little drilled 13-of-16 field goal tries and was a perfect for 50-1-1 for-50 on point after attempts in 2022. 20 BYU 1-1 \$20 • For his career, Little is 37-of-45 (82.2%) on field goal attempts, 21 Auburn 2-2 \$40 including a 27-of-28 (96.4%) mark on field goals from inside 40 22 \$20 yards, with a pair of career-long makes from 51 yards. Liberty 1-1 • His career field goal percentage (82.2%) currently ranks first 23 LSU 1-1 \$20 all-time in Arkansas history (minimum 20 made field goals). 24 Ole Miss 0-1 \$0 • Below is a chart of Little's career numbers from inside 20 yards, inside 30 yards, inside 40 yards, inside 50 yards and over 50 yards: 25 Missouri 2-2 \$40 » Inside 20: 1-for-1 (100%) 26 1-1 \$20 Kansas » Inside 30: 15-for-15 (100%) 27 Western Carolina 0-0 N/A » Inside 40: 27-for-28 (96.4%) » Inside 50: 35-for-42 (83.3%) 28 Kent State 0-0 N/A » Over 50: 2-for-3 (66.7%) 29 BYU 1-2 \$50 • Little is a perfect 114-for-114 on point after attempts in his 3-3 \$150 30 LSU career. He ranks fifth in program history in point after attempts made (112) and eighth in point after attempts (112). 37-45 \$660

• Little owns the Arkansas record for consecutive PATs made.

RAZORBACK NOTEBOOK

POWER TO THE PORTAL

Arkansas added 39 scholarship newcomers during the offseason, including a handful of players from the transfer portal:

| Player | yer Previous School | | Previous School |
|-----------------------|---------------------|----------------------|-------------------|
| WR Andrew Armstrong | Texas A&M-Commerce | K/P Tyler Larco | UT Martin |
| P Devin Bale | Northern Colorado | DL John Morgan III | Pitt |
| DL Anthony Booker Jr. | Maryland | DL Keivie Rose | Louisiana Tech |
| OL Joshua Braun | Florida | TE Francis Sherman | Louisville |
| WR Tyrone Broden | Bowling Green | DB Jaheim Singletary | Georgia |
| QB Jacolby Criswell | North Carolina | DB Kee'yon Stewart | TCU |
| WR Marlon Crockett | Memphis | WR Isaac TeSlaa | Hillsdale College |
| LB Antonio Grier | South Florida | LB Jaheim Thomas | Cincinnati |
| TE Var'keyes Gumms | North Texas | OL Tommy Varhall | Maryland |
| DL Trajan Jeffcoat | Missouri | DB Alfahiym Walcott | Baylor |
| DB Lorando Johnson | Baylor | | |

THE NEW GUYS & THE OLD GUYS

 Two coaches from head coach Sam Pittman's original staff remain with assistant head coach/special teams coordinator Scott Fountain and associate head coach/running backs Jimmy Smith preparing for their fourth seasons at Arkansas.
 Smith was promoted to associate head coach during the offseason, while Fountain remains the Razorbacks' assistant head coach. Wide receivers coach Kenny Guiton and offensive line coach Cody Kennedy will be in their third season under Pittman with defensive line coach Deke Adams entering his second season after a successful first campaign in 2022.

• Arkansas touts five new coaches entering the 2023 season:

| » Offensive coordinator Dan Enos |
|---|
| » Defensive coordinator Travis Williams |
| » Co-defensive coordinator Marcus Woodson |

» Tight ends coach Morgan Turner » Defensive backs coach Deron Wilson.

• Williams was hired as the Razorbacks' new defensive coordinator after leading the UCF defense. Woodson came from Florida State, where his secondary helped the Seminoles rank fourth nationally in pass defense in 2022.

• Wilson was added to coach the secondary after serving as an analyst last season at Florida. The New Orleans, La., native brings defensive coordinator experience from McNeese with him to Fayetteville.

• On the offensive side of the ball, Enos returns to call the plays. Enos and Pittman worked together at Arkansas in 2015 when Enos was the offensive coordinator and Pittman was the team's offensive line coach for then head coach Brett Bielema. That season, the Razorbacks' offense gained 6,051 yards –a figure that is good for third-most in school history.

• Turner was named the Hogs' tight ends coach after running a tight end factory at Stanford for a decade. He has produced numerous NFL tight ends including Dalton Schultz, Austin Hooper, Zach Ertz and, most recently, Colby Parkinson.

• For the first time in school history, Arkansas has an all African-American coaching staff on one side of the ball. All four coaches on the defensive side are African-American: Williams, Woodson, Adams and Wilson.

• Currently, Arkansas is one of just two SEC schools (along with South Carolina) to have one side of the ball coached by an all African-American staff.

STRONG STARTS UNDER PITTMAN

• Head coach Sam Pittman has guided the Razorbacks to a 2-0 or better start in three consecutive seasons.

• Before Pittman, Arkansas had not started 2-0 or better in three straight seasons since 1998-2000 under Houston Nutt.

2021: 4-0 start Week 1: W, 38-17 against Rice Week 2: W, 40-21 against #15 Texas Week 3: W, 45-10 against Georgia Southern Week 4: W, 20-10 vs. #7 Texas A&M (Arlington, Texas)

2022: 3-0 start

Week 1: W, 31-24 against #23 Cincinnati Week 2: W, 44-30 against South Carolina Week 3: W, 38-27 against Missouri State

2023: 2-0 start Week 1: W, 56-13 against Western Carolina Week 2: W, 28-6 against Kent State



Sam Pittman has led the Hogs to a 2-0 or better start in three consecutive seasons – a feat not done at Arkansas since 1998-2000.

HOG TRACKER

• Since the start of the 2020 season, the Razorback defense has totaled 41 interceptions in 40 games.

• Under head coach Sam Pittman, Arkansas has gained 400 or more total yards of offense in 27 of 40 games and rushed for 200 or more yards in 20 of 40 games. The Hogs are 14-13 when gaining 400 or more yards of total offense in a game and are 13-7 when rushing for 200 or more yards in a game.

• Of **QB KJ Jefferson**'s 30 career starts under center, 12 have come against top-25 teams in the AP Poll.

 Arkansas has scored 30+ points in 19 of QB KJ
 Jefferson's 30 career starts: 48 at Missouri (2020), 38 vs. Rice (2021), 40 vs. Texas (2021), 45 vs. Georgia
 Southern (2021), 51 at Ole Miss (2021), 45 vs. UAPB (2021), 31 vs. Mississippi State (2021), 35 at Alabama (2021), 34 vs. Missouri (2021), 31 vs. Cincinnati (2022), 44 vs. South
 Carolina (2022), 38 vs. Missouri State (2022), 52 at BYU (2022), 41 at Auburn (2022), 42 vs. Ole Miss (2022), 55 vs.
 Kansas (2022), 56 vs. Western Carolina (2023), 31 vs. BYU (2023), 31 at LSU (2023).

• Arkansas' offense is 16-for-17 (94.1%) in the red zone this season with 12 touchdowns and four field goals.

• Since 2021, Arkansas is 11-1 when **QB KJ Jefferson** has 10 or fewer carries. The Razorbacks are 7-9 when Jefferson has 11 or more carries during that span.

• QB KJ Jefferson has thrown and rushed for a touchdown in a game 11 times in his career. He did so once as a redshirt freshman in 2020, twice as a redshirt sophomore during the 2021 campaign, seven times as a redshirt junior in 2022 and has done so once in 2023.

• **QB KJ Jefferson** has thrown for a touchdown in 15 consecutive games dating back to 2022. He has thrown for multiple scores in 18 career games and logged 10 career games with at least three passing touchdowns.

• **RB Raheim Sanders** is the first Arkansas running back to rush for 1,400+ yards and return to school since RB Darren McFadden in 2007. McFadden, the two-time Doak Walker Award winner produced the two greatest seasons by a running back in school history, doing it in back-to-back seasons in 2006-07. McFadden ran for a then-school record 1,647 yards in 2006 before breaking his own record with 1,830 yards in 2007 as an encore.

• **RB Raheim Sanders** is one of only two SEC players (Florida WR Percy Harvin) since 2000 to record 150+ rushing yards with a rushing score and 70+ receiving yards with a receiving score in the same game.

• **TE Luke Hasz** is the first Arkansas freshman to record multiple touchdown receptions in a game since TE Hunter Henry at LSU in 2013, and the first freshman to log 100+ receiving yards and 2+ touchdowns in a game since RB Jonathan Williams vs. Kentucky in 2012.

• LB Jaheim Thomas has tallied double-digit tackles in three of his first four games as a Razorback. For his career, Thomas has four double-digit tackle games.

• K Cam Little has connected on 37-of-45 field goals and all 114 of his point-after attempts in his career. His career field goal percentage (82.2%) ranks first all-time in Arkansas history (min. 20 made field goals).

• K Cam Little owns the Arkansas record for consecutive successful point after attempts with 114.

SEC STANDINGS

EASTERN DIVISION

| EASTERN DI | 11010 | | | | |
|----------------|-------|-----|------|------|------|
| Team | OVR | SEC | Home | Road | Strk |
| Florida | 3-1 | 1-0 | 3-0 | 0-1 | W3 |
| Georgia | 4-0 | 1-0 | 4-0 | 0-0 | W4 |
| Kentucky | 4-0 | 1-0 | 3-0 | 1-0 | W4 |
| Missouri | 4-0 | 0-0 | 3-0 | 0-0 | W4 |
| South Carolina | 2-2 | 1-1 | 2-0 | 0-1 | W1 |
| Tennessee | 3-1 | 0-1 | 2-0 | 0-1 | W1 |
| Vanderbilt | 2-3 | 0-1 | 2-1 | 0-2 | L3 |
| | | | | | |

WESTERN DIVISION

| Team | OVR | SEC | Home | Road | Strk |
|-----------------|-----|-----|------|------|------|
| LSU | 3-1 | 2-0 | 2-0 | 1-0 | W3 |
| Alabama | 3-1 | 1-0 | 2-1 | 1-0 | W2 |
| Texas A&M | 3-1 | 1-0 | 3-0 | 0-1 | W2 |
| Arkansas | 2-2 | 0-1 | 2-1 | 0-1 | L2 |
| Auburn | 3-1 | 0-1 | 2-0 | 1-1 | L1 |
| Ole Miss | 3-1 | 0-1 | 2-0 | 1-1 | L1 |
| Mississippi St. | 2-2 | 0-2 | 2-1 | 0-1 | L2 |
| C | FA | 001 | | - | |

SEC SCHEDULE

Saturday, Sept. 30

#22 Florida at Kentucky | 11 a.m. | ESPN **Texas A&M vs. Arkansas | 11 a.m. | SEC Network** #1 Georgia at Auburn | 2:30 p.m. | CBS #23 Missouri at Vanderbilt | 3 p.m. | SEC Network #13 LSU at #20 Ole Miss | 5 p.m. | ESPN South Carolina at #21 Tennessee | 6:30 p.m. | SEC Network #12 Alabama at Mississippi State | 8 p.m. | ESPN

All times Central

HOGS IN THE POLLS

| | AP | Coaches | CFP |
|-----------|----|---------|-----|
| Preseason | RV | RV | - |
| Sept. 5 | RV | RV | - |
| Sept. 10 | RV | RV | - |
| Sept. 17 | NR | RV | - |
| Sept. 24 | NR | NR | - |
| 0ct. 1 | | | |
| 0ct. 8 | | | |
| 0ct. 15 | | | |
| 0ct. 22 | | | |
| 0ct. 29 | | | |
| Nov. 5 | | | |
| Nov. 12 | | | |
| Nov. 19 | | | |
| Nov. 26 | | | |
| Final | | | |

RAZORBA ANDREW ARMSTRONG • R-SR. • WR

Reese's Senior Bowl Watch List

HUDSON CLARK • R-SR. • DB

Reese's Senior Bowl Watch List

TY'KIEAST CRAWFORD • SR. • OL Reese's Senior Bowl Watch List

ERIC GREGORY • R-SR. • DL

Reese's Senior Bowl Watch List

LUKE HASZ • FR. • TE Mackey Tight End of the Week - Week 4 Shaun Alexander Freshman of the Year Award Watch List

TRAJAN JEFFCOAT • *R-SR. • DL

Preseason Fourth-Team All-SEC • Phil Steele Reese's Senior Bowl Watch List SEC Defensive Lineman of the Week (Sept. 11)

KJ JEFFERSON • R-SR. • QB

Preseason First-Team All-SEC • Athlon Preseason Second-Team All-SEC • Coaches • Media • Phil Steele Davey O'Brien National Quarterback Award Watch List Johnny Unitas Golden Arm Award Preseason Watch List Manning Award Watch List

Maxwell Award Watch List Reese's Senior Bowl Watch List

LORANDO JOHNSON • R-JR. • DB

Reese's Senior Bowl Watch List

BRADY LATHAM • R-SR. • OL

- Preseason Second-Team All-SEC
 - Coaches
 - Media
- Reese's Senior Bowl Watch List

BEAUX LIMMER • R-SR. • OL

Preseason Third-Team All-American

- Athlon
- Phil Steele
- Preseason First-Team All-SEC
 - Athlon
- Preseason Second-Team All-SEC
 - Coaches
 - Phil Steele
- Outland Trophy Watch List
- Reese's Senior Bowl Watch List Rimington Trophy Watch List



RAZORBACK NOTEBOOK

CAM LITTLE • JR. • K

Preseason Third-Team All-SEC • Coaches Preseason Fourth-Team All-SEC • Athlon • Phil Steele Wuerffel Trophy Watch List

DWIGHT MCGLOTHERN • SR. • DB

Preseason First-Team All-SEC • Athlon • Coaches Preseason Second-Team All-SEC • Media • Phil Steele Bronko Nagurski Trophy Watch List Reese's Senior Bowl Watch List

JOHN MORGAN III • *R-SR. • DL

Reese's Senior Bowl Watch List

CHRIS PAUL JR. • R-SO. • LB

Preseason Second-Team All-SEC • Phil Steele Butkus Award Watch List

RAHEIM SANDERS • JR. • RB

Preseason Second-Team All-American
• AP
• Phil Steele

- Preseason First-Team All-SEC
 - Athlon
 - Coaches
 - Media
 - Phil Steele

Doak Walker Award Watch List Maxwell Award Watch List Walter Camp Player of the Year Award Watch List

ELI STEIN • SO. • LS

Patrick Mannelly Award Watch List

ISAAC TESLAA • SR. • WR Reese's Senior Bowl Watch List

ALFAHIYM WALCOTT • *SR. • DB

Reese's Senior Bowl Watch List

EXTRA! EXTRA! READ ALL ABOUT IT!

 Media and fans are encouraged to follow <u>@RazorbackComms</u>, the official Twitter account of Razorback Communications. The account is operated by members of the school's communications staff.
 In-game stats, notes and other information will be shared in addition to a traditional postgame notes package, which is disseminated via email and archived at ArkansasRazorbacks.com.

RAZORBACK NOTEBOOK

PASS ATTEMPTS

- 1. CLINT STOERNER, 1,023
- 2. BRANDON ALLEN, 1,016 3. TYLER WILSON, 948
- 4. BARRY LUNNEY JR., 856
- 5. CASEY DICK, 850
- 6. RYAN MALLETT, 814
- 7. KJ JEFFERSON, 774
- 8. MATT JONES, 755
- 9. BRAD TAYLOR, 644
- 10. JOE FERGUSON, 611

PASS COMPLETIONS

- 1. TYLER WILSON, 593 2. BRANDON ALLEN, 583
- 3. CLINT STOERNER, 528
- 5. RYAN MALLETT, 491
- 6. BARRY LUNNEY JR., 476
- 7: CASEY DICK, 473
- 8 MATT JONES, 417 9: AUSTIN ALLEN, 359
- 10. BILL MONTGOMERY, 337

TOTAL PLAYS

- 1. CLINT STOERNER, 1,200 2. BARRY LUNNEY JR., 1,192
- 3. KJ JEFFERSON, 1,183
- 4. BRANDON ALLEN, 1,151 5. MATT JONES, 1,137
- 6. TYLER WILSON, 1,058 7. QUINN GROVEY, 978 8. BRAD TAYLOR, 973 9. CASEY DICK, 959
- 10. RYAN MALLETT, 916
- TOTAL YARDS MATT JONES, 8,392 2. KJ JEFFERSON, 8,279 3. TYLER WILSON, 7,721 4. BRANDON ALLEN, 7,596 5. RYAN MALLETT, 7,390

KJ JEFFERSON

PASSING YARDS

- 1. TYLER WILSON, 7,765 2.. RYAN MALLETT, 7,493
- 3. BRANDON ALLEN, 7,463
- 4. CLINT STOERNER, 7,422

5. KJ JEFFERSON, 6,722 6. MATT JONES, 5,857

- 7. CASEY DICK, 5,856
- 8. BARRY LUNNEY JR., 5,782 9. AUSTIN ALLEN, 5,045 10. BRAD TAYLOR, 4,802

1. BRANDON ALLEN, 64

TOUCHDOWN PASSES

- 2. RYAN MALLETT, 62 3. KJ JEFFERSON, 57
- **CLINT STOERNER, 57**
- 5. MATT JONES, 53 6. TYLER WILSON, 52
- 7. CASEY DICK, 47
- 8. AUSTIN ALLEN, 36
- 9. BARRY LUNNEY JR., 33
- 10. OUINN GROVEY, 29 BILL MONTGOMERY, 29

TOUCHDOWN RESPONSIBILITY 1. KJ JEFFERSON, 77 MATT JONES, 77

ARKANSAS

- 3. BRANDON ALLEN, 68
- RYAN MALLETT, 68
- 5. CLINT STOERNER, 62

ALL-TIME ARKANSAS SCHOOL RECORDS

2023 ARKANSAS FOOTBALL 13/

- 4. KJ JEFFERSON, 512

MISCELLANEOUS OFFENSE STATS

| GAMES WITH A RECEP | TION | | | | | | GAMES WITH A RECEIV | VING TD | | | | | |
|---------------------------|------|-------|------|------|------|--------|-------------------------------------|---------------|------|--------|--------|--------|--------|
| Player | 2019 | 2020 | 2021 | 2022 | 2023 | Career | Player | 2019 | 2020 | 2021 | 2022 | 2023 | Career |
| Andrew Armstrong | 0 | 0 | 7 | 11 | 4 | 22 | Andrew Armstrong | 0 | 0 | 2 | 7 | 2 | 2 |
| Nathan Bax | 0 | 0 | 0 | 3 | 0 | 3 | Tyrone Broden | 0 | 0 | 0 | 6 | 1 | 7 |
| Tyrone Broden | 0 | 4 | 9 | 12 | 3 | 28 | Davion Dozier | | | | | 1 | 1 |
| Davion Dozier | | | | | 1 | 1 | Rashod Dubinion | | | | 1 | 0 | 1 |
| Rashod Dubinion | | | | 7 | 3 | 10 | AJ Green | | | 1 | 0 | 0 | 1 |
| AJ Green | | | 5 | 2 | 2 | 9 | Luke Hasz | | | | | 2 | 2 |
| Luke Hasz | | | | | 4 | 4 | Dominique Johnson | | 0 | 1 | 0 | 0 | 1 |
| KJ Jefferson | 1 | 0 | 0 | 0 | 0 | 1 | Raheim Sanders | | | 1 | 2 | 0 | 3 |
| Dominique Johnson | | 0 | 5 | 0 | 1 | 6 | Bryce Stephens | | | | 1 | 0 | 1 |
| Raheim Sanders | | | 6 | 11 | 1 | 18 | Isaac TeSlaa | | 0 | 5 | 7 | 1 | 1 |
| Isaiah Sategna | | | | 2 | 2 | 4 | Ty Washington | | | | 1 | 0 | 1 |
| Bryce Stephens | | | 1 | 6 | 0 | 7 | Jaedon Wilson | | | | 0 | 1 | 1 |
| Isaac TeSlaa | | 3 | 11 | 11 | 4 | 29 | | | | | | | |
| Ty Washington | | | | 1 | 0 | 1 | 10+ YARD RUNS | | | | | | |
| Jaedon Wilson | | | | 2 | 3 | 5 | Player | 2019 | 2020 | 2021 | 2022 | 2023 | Career |
| | | | | | | | Rashod Dubinion | | | | 13 | 5 | 18 |
| 5+ RECEPTIONS | | | | | | | Cade Fortin | | | | 1 | 0 | 1 |
| Player | 2019 | 2020 | 2021 | 2022 | 2023 | Career | AJ Green | | | 6 | 10 | 3 | 19 |
| Andrew Armstrong | 0 | 0 | 0 | 7 | 3 | 10 | KJ Jefferson | 3 | 3 | 34 | 24 | 4 | 69 |
| Luke Hasz | | | | | 1 | 1 | Dominique Johnson | | 0 | 20 | 1 | 1 | 22 |
| Raheim Sanders | | | 0 | 1 | 0 | 1 | Raheim Sanders | | | 18 | 43 | 1 | 61 |
| Isaac TeSlaa | | 0 | 4 | 10 | 0 | 14 | Bryce Stephens | | | | 1 | 0 | 1 |
| 20+ YARD RECEPTION | I | | | | | | 20+ YARD RUNS | | | | | | |
| Player | 2019 | 2020 | 2021 | 2022 | 2023 | Career | Player | 2019 | 2020 | 2021 | 2022 | 2023 | Career |
| Andrew Armstrong | | | | | 4 | 4 | Rashod Dubinion | | | | 1 | 0 | 1 |
| Rashod Dubinion | | | | 1 | 1 | 2 | AJ Green | | | 2 | 2 | 2 | 6 |
| AJ Green | | | 1 | 1 | 0 | 2 | KJ Jefferson | 1 | 0 | 4 | 6 | 1 | 12 |
| Luke Hasz | | | | | 4 | 4 | Dominique Johnson | | 0 | 6 | 0 | 0 | 6 |
| Dominique Johnson | | 0 | 1 | 0 | 0 | 1 | Raheim Sanders | | | 3 | 15 | 0 | 18 |
| Raheim Sanders | | | 2 | 3 | 0 | 5 | Bryce Stephens | | | | 1 | 0 | 1 |
| Bryce Stephens | | | | 1 | 0 | 1 | | | | | | | |
| Isaac TeSlaa | | | | | 3 | 3 | 100 YARDS RUSHING | | | | | | |
| Jaedon Wilson | | | | 0 | 2 | 2 | Player | 2019 | 2020 | 2021 | 2022 | 2023 | Career |
| | | | | | | | Rashod Dubinion | | | | 1 | 0 | 1 |
| 40+ YARD RECEPTION | I | | | | | | KJ Jefferson | 0 | 0 | 1 | 2 | 0 | 3 |
| Player | 2019 | 2020 | 2021 | 2022 | 2023 | Career | Dominique Johnson | | 0 | 1 | 0 | 0 | 1 |
| AJ Green | | | | 1 | 0 | 1 | Raheim Sanders | | | 1 | 7 | 0 | 8 |
| Luke Hasz | | | | | 1 | 1 | | | | | | | |
| Dominique Johnson | | | 0 | 1 | 0 | 1 | 200 YARDS RUSHING | | | | | | |
| Raheim Sanders | | | 0 | 1 | 0 | 1 | Player | 2019 | 2020 | 2021 | 2022 | 2023 | Career |
| Bryce Stephens | | | | 1 | 0 | 1 | Raheim Sanders | | | 0 | 1 | 0 | 1 |
| Jaedon Wilson | | | | 0 | 1 | 1 | | | | | | | |
| 100 YARDS RECEIVING | 2 | | | | | | GAMES WITH A RUSHI Player | NG TD 2019 | 2020 | 2021 | 2022 | 2023 | Career |
| Player | 2019 | 2020 | 2021 | 2022 | 2023 | Career | Rashod Dubinion | | | | 3 | 1 | 4 |
| Andrew Armstrong | 0 | 0 | 0 | 6 | 0 | 6 | AJ Green | | | 1 | 3 | 1 | 5 |
| Tyrone Broden | 0 | 0 | 2 | 0 | 0 | 2 | KJ Jefferson | 1 | 2 | 3 | 3 7 | 1 | 13 |
| Luke Hasz | | | | | 1 | 1 | Dominique Johnson | | 0 | 6 | 0 | 0 | 6 |
| Isaac TeSlaa | 0 | 0 | 2 | 7 | 0 | 9 | Raheim Sanders | | | 3 | 6 | 1 | 9 |
| | | C TDS | | | | | CAMES WITH MULTIPL | | TDC | | | | |
| GAMES WITH MULTIPL | | | 2021 | 2022 | 2023 | Carear | GAMES WITH MULTIPL | | | 2021 | 2022 | 2023 | Career |
| Player | 2019 | 2020 | | | | Career | Player Bashad Dubinian | 2019 | 2020 | 2021 | 2022 | | Career |
| Andrew Armstrong | 0 | 0 | 0 | 4 | 1 | 5 | Rashod Dubinion | | | | 2 | 0 | 2 |
| Tyrone Broden | 0 | 0 | 0 | | 0 | 1 | AJ Green | | | 0 | 0 | 1 | 1 |
| Luke Hasz | | | | | 1 | 1 | KJ Jefferson | 0 | 0 | 2 | 2 | 0 | 4 |
| Isaac TeSlaa | 0 | 0 | 1 | 5 | 0 | 6 | Dominique Johnson Raheim Sanders | | 0 | 1 2 | 0 3 | 0 1 | 1 |
| | | | | | | | National Salinging | | | ۷ | J | I | 0 |

MISC. OFFENSE STATS

| CAREER 100-YARD RUSHING GAMES Raheim Sanders • Jr. • RB (8) 232 - Ole Miss, 2022 175 - BYU, 2022 171 - Auburn, 2022 176 - Missouri State, 2022 156 - South Carolina, 2022 139 - Ole Miss, 2021 117 - Cincinnati, 2022 101 - Alabama, 2022 |
|--|
| KJ Jefferson • R-Sr. • QB (3) 130 - Kansas, 2022 110 - Penn State, 2022 105 - Texas A&M, 2022 |
| Rashod Dubinion • So. • RB (1) 112 - Kansas, 2022 |
| Dominique Johnson • Jr. • RB (1) 107 - Mississippi State, 2021 |
| CAREER 100-YARD RECEIVING GAMES Isaac TeSlaa • R-Sr. • WR (9) 193 - Findlay, 2021 189 - Walsh, 2022 177 - Missouri A&T, 2022 166 - Indianapolis, 2021 157 - Lake Erie, 2022 148 - Ohio Dominican, 2022 146 - Michigan Tech, 2022 116 - Ashland, 2022 107 - Findlay, 2022 |
| Andrew Armstrong • R-Sr. • WR (6) 153 - Southeastern La., 2022 134 - Lincoln (CA), 2022 119 - North American, 2022 113 - McNeese, 2022 104 - Sam Houston, 2022 102 - HCU, 2022 |
| Tyrone Broden • R-Sr. • WR (2) 111 - Akron, 2021 110 - Buffalo, 2021 |
| Luke Hasz • Fr. • TE (1) 116 - LSU, 2023 |
| MISC. DEFENSE STATS |
| DOUBLE-DIGIT TACKLES Player 2019 2020 2021 2022 2023 Career Hudson Clark 1 0 1 0 2 D. McGlothern 1 0 1 0 1 |

| | 119 | 2020 | 2021 | 2022 | 2023 | Career |
|------------------|-------|------|------|-------------|------|----------|
| Hudson Clark | | 1 | 0 | 1 | 0 | 2 |
| D. McGlothern | | | | 1 | 0 | 1 |
| Chris Paul Jr. | | | | 1 | 0 | 1 |
| Jaheim Thomas | | 0 | 0 | 0 | 2 | 2 |
| | | | | | | |
| TEAM LEADER | | | | | | • |
| |)19 | 2020 | 2021 | 2022 | | Career |
| Hudson Clark | | 1 | 0 | 1 | 0 | 2 |
| D. McGlothern | | | | 1 | 0 | 1 |
| Chris Paul Jr. | | | | 2 | 0 | 2 |
| Jaheim Thomas | | | | | 4 | 4 |
| | ~ • • | | | 46 | | |
| GAMES WITH A | | | | | 2022 | C |
| |)19 | 2020 | 2021 | 2022 | 2023 | Career |
| Cam Ball | | | | 1 | 1 | 2 |
| Anthony Booker | 0 | 0 | 0 | 2 | 0 | 2 2 |
| Taurean Carter | 0 | 0 | 1 | 0 | 1 | 2 |
| Eric Gregory | | 3 | 1 | 2 | 0 | 6 |
| Antonio Grier | 3 | 3 | 3 | 0 | 0 | 9 |
| Landon Jackson | | | 0 | 4 | 2 | 6 |
| Trajan Jeffcoat | 6* | 4 | 1 | 1 | 1 | 13 |
| Jayden Johnson | | | 0 | 2 | 0 | 2 |
| Quincey McAdoo | | | | 1 | | 1 |
| John Morgan III | 2 | 4 | 5 | 2 | 2 | 15 |
| Chris Paul Jr. | | | | 2 3 2 | 1 | 4 |
| Keivie Rose | 0 | 1 | 1 | 2 | 3 | 7 |
| J. Singletary | | | | | 1 | 1 |
| Jashaud Stewart | | 0 | 0 | 2 | 0 | 2 2 |
| Jaheim Thomas | | | | | 2 | 2 |
| Zach Williams | 0 | 1 | 4 | 5 | 0 | 10 |
| | | | | | | |
| MULTIPLE SACK | | | | | | |
| |)19 | 2020 | 2021 | 2022 | 2023 | Career |
| Antonio Grier | 1 | 0 | 0 | 0 | 0 | 1 |
| Landon Jackson | | | 0 | 0 | 1 | 1 |
| Trajan Jeffcoat0 | 0 | 0 | 0 | 0 | 1 | 1 |
| John Morgan III | 0 | 0 | 1 | 1 | 0 | 2 |
| Chris Paul | | | | 2 | 0 | 2 |
| Jaheim Thomas | | | | | 1 | 1 |
| Zach Williams | 0 | 0 | 0 | 1 | 0 | 1 |
| | | | | | | |

GAME 5: TEXAS A&M

ARKANSAS 20+ YARD PLAYS

| Yards | Туре | Player(s) | Opponent |
|-------|------|------------------------------------|----------|
| *88 | PR | Isaiah Sategna | BYU |
| 85* | INT | Brad Spence | WCU |
| 65* | Pass | Jaedon Wilson from KJ Jefferson | WCU |
| *59 | Pass | Luke Hasz from KJ Jefferson | LSU |
| *55 | Run | AJ Green | BYU |
| 39 | PR | Isaiah Sategna | WCU |
| 37 | Pass | Andrew Armstrong from KJ Jefferson | LSU |
| 36 | Pass | Isaac TeSlaa from KJ Jefferson | KENT |
| 33 | Pass | Luke Hasz from KJ Jefferson | LSU |
| 31 | Pass | Jaedon Wilson from KJ Jefferson | KENT |
| 31* | Pass | Isaac TeSlaa from KJ Jefferson | WCU |
| 30 | Pass | Luke Hasz from KJ Jefferson | BYU |
| 29 | Pass | Andrew Armstrong from KJ Jefferson | WCU |
| 28 | KR | Isaiah Sategna | WCU |
| 26 | Pass | Rashod Dubinion from KJ Jefferson | LSU |
| 25 | Rush | KJ Jefferson | LSU |
| 25 | Pass | Isaac TeSlaa from KJ Jefferson | WCU |
| 25* | INT | Antonio Grier | KENT |
| 23 | Rush | AJ Green | KENT |
| 21 | Pass | Andrew Armstrong from KJ Jefferson | BYU |
| 21 | Pass | Luke Hasz from KJ Jefferson | BYU |

* touchdown scored on play

GAME 5: TEXAS A&M HEAD COACH SAM PIT

 One of only four Arkansas head coaches, along with Lou Holtz, Ken Hatfield and Houston Nutt, to lead the Razorbacks to bowl eligibility in each of their first three seasons at the helm.

• First Arkansas head coach since Houston Nutt (1998-2000) to lead the Razorbacks to 2-0 starts in three consecutive seasons.

Guided Arkansas to eight regular-season wins in 2021, the team's most victories in a regular season since the 2011 campaign.

Sam Pittman is in his fourth season as the head coach of the Arkansas Razorbacks after taking over as the school's 34th head coach prior to the 2020 season and restoring pride in the state's flagship football program. Pittman is among an elite group of Arkansas coaches. including Lou Holtz, Ken Hatfield and Houston Nutt, to have led the Razorbacks to bowl eligibility in each of their first three seasons.

In 2020, Pittman's Razorbacks were headed to the Texas Bowl before the game was canceled due to COVID-19 issues within TCU's program. In year two under Pittman, the Hogs capped a 9-4 campaign with a win over Penn State in the Outback Bowl, the program's first bowl win since a Liberty Bowl victory in 2016 as well as the program's first January bowl win since 2012.

The Hogs went 9-4 and won four trophies for the first time in school history in 2021, capturing the Southwest Classic (Texas A&M), the Battle of the Golden Boot (LSU), the Battle Line Rivalry COACHING HISTORY (Missouri) and the Outback Bowl (Penn State).

The 2022 season ended in Memphis, Tenn., with a thrilling triple overtime 55-53 win over Kansas in the Liberty Bowl to clinch Pittman's second bowl game victory and give the Razorbacks seven wins. The Liberty Bowl victory was emblematic of the Razorbacks' entire season, which saw numerous key players miss time with injuries as six starters were unavailable for the bowl game for various reasons.

The Oklahoma native has coached at seven different Power 5 schools during his 33 years of coaching, including Georgia, Oklahoma, Missouri, Kansas, North Carolina and Tennessee. With a wealth of experience, Pittman is widely regarded as one of the nation's best offensive line 2 coaches and recruiters. He has coached 16 offensive linemen that have been selected in the NFL Draft since 2013, including first round picks Andrew Thomas (4th in 2020), Isaiah Wilson (29th in 2020), Frank Ragnow (20th in 2018), Isaiah Wynn (23rd overall in 2018), Ja'Wuan James (19th overall in 2014) and Jonathan Cooper (7th overall in 2013). Overall, Pittman has coached seven offensive linemen that were selected in the first round of the NFL Draft, including Stockar McDougle (20th overall in 2000). Travis Swanson also became the highest drafted Razorback center in school history when he was picked 76th overall in 2014.

An original member of Bret Bielema's staff at Arkansas in 2013, Pittman helped build the Razorbacks' offensive line into one of the best in the league. He guickly made an impact, helping Swanson earn first-team All-America honors and be a Rimington Trophy finalist in 1 2013. His first two offensive lines at Arkansas led the SEC in sacks allowed per game and his offensive line in 2014 paved the way for two 1,000-yard rushers in Jonathan Williams and Alex Collins. That offensive line also averaged 328.4 pounds per player as the largest offensive line in both the FBS and NFL that season.

Pittman's coaching career began in 1987 as the head coach at Princeton (Mo.) High School. He coached at Hutchinson (Kan.) Community College for three seasons, including the final two as the head coach, before getting his first FBS coaching opportunity at Northern Illinois in 1994. He later returned to NIU to help the Huskies to a pair of division championships and two bowl games. Pittman got his first experience in the SEC in 2012 when he joined the coaching staff 1 at Tennessee.

Pittman played defensive end at Pittsburg State, where he was a first-team NAIA All-American and twice earned all-conference recognition. He graduated with a bachelor's degree in 1986 and was inducted into the PSU Athletics Hall of Fame in 1998. He is married to his wife, Jamie.



| 2020-pres. | Arkansas |
|------------|-------------------------------------|
| | Head Coach |
| 2019 | Georgia |
| | Associate Head Coach/OL |
| 2016-18 | Georgia |
| | Offensive Line |
| 2013-15 | Arkansas |
| | Asst. HC/OL/Recruiting Coord. |
| 2012 | Tennessee |
| | Offensive Line |
| 2011 | North Carolina |
| | Associate Head Coach/OL |
| 2007-10 | North Carolina |
| | Offensive Line |
| 2004-06 | Northern Illinois |
| | Assistant Head Coach/OL |
| 2003 | Northern Illinois |
| | Offensive Line |
| 2001 | Kansas |
| 2000 | Offensive Line |
| 2000 | Missouri |
| 1000 | Offensive Line |
| 1999 | Western Michigan Assistant Coach |
| 1997-98 | Oklahoma |
| 1997-90 | Offensive Line |
| 1996 | Cincinnati |
| 1990 | Offensive Tackles/Tight Ends |
| 1994-95 | Northern Illinois |
| 1774 75 | Offensive Line |
| 1992-93 | Hutchinson (Kan.) CC |
| 1772 75 | Head Coach |
| 1991 | Hutchinson (Kan.) CC |
| | Offensive Line |
| 1989-90 | Trenton (Mo.) HS |
| 1707 70 | Head Coach |
| 1987-88 | Princeton (Mo.) HS |
| | Head Coach |
| | |

2023 GAME-BY-GAME BREAKDOWN

| | FINAL | AL SCORE BY QUARTER | | | | FIRST DOWNS | | | R | RUSHING PASSIN | | | SSING | IG OFFENSE | | | PUNTING | FUMBLES | PENALTY | THIRD | TOTAL | | |
|-------------|-------|---------------------|----|----|----|-------------|----|----|----|----------------|-----|-----|-------|------------|-----|----|---------|---------|------------|-----------|--------|-------|-------|
| GAME | SCORE | 1 | 2 | 3 | 4 | 0Т | RU | PA | PN | TOT | ATT | YDS | TD | C-A-I | YDS | TD | ATT | YDS | NO-NET AV | G NO-LOST | NO-YDS | DOWNS | TOP |
| WCU | 13 | 3 | 0 | 7 | 3 | | 3 | 10 | 5 | 18 | 30 | 64 | 1 | 25-40-4 | 227 | 0 | 70 | 291 | 5-222-34.2 | 1-1 | 3-30 | 4/15 | 30:43 |
| Arkansas | 56 | 21 | 14 | 7 | 14 | | 8 | 12 | 1 | 21 | 36 | 105 | 3 | 20-25-0 | 274 | 4 | 61 | 379 | 5-245-49.0 | 2-0 | 7-86 | 6/13 | 29:17 |
| Kent State | 6 | 3 | 3 | 0 | 0 | | 4 | 8 | 2 | 14 | 36 | 26 | 0 | 11-17-1 | 174 | 0 | 53 | 200 | 5-182-36.4 | 0-0 | 5-39 | 4/12 | 27:44 |
| Arkansas | 28 | 7 | 7 | 7 | 7 | | 11 | 6 | 2 | 19 | 45 | 172 | 1 | 13-19-0 | 136 | 2 | 64 | 308 | 3-134-44.7 | 1-0 | 4-34 | 9/14 | 32:16 |
| BYU | 38 | 14 | 7 | 10 | 7 | | 4 | 10 | 3 | 17 | 31 | 77 | 2 | 14-26-0 | 204 | 3 | 57 | 281 | 7-318-45.4 | 2-1 | 7-45 | 4/13 | 24:50 |
| Arkansas | 31 | 14 | 10 | 7 | 0 | | 9 | 11 | 1 | 21 | 39 | 177 | 2 | 24-35-1 | 247 | 1 | 74 | 424 | 6-239-39.8 | 2-1 | 14-125 | 2/13 | 35:10 |
| LSU | 34 | 0 | 10 | 14 | 10 | | 9 | 14 | 3 | 26 | 29 | 189 | 0 | 20-29-1 | 320 | 4 | 58 | 509 | 2-76-38.0 | 0-0 | 5-51 | 6/10 | 25:38 |
| Arkansas | 31 | 3 | 10 | 3 | 15 | | 9 | 13 | 3 | 25 | 37 | 137 | 0 | 21-31-2 | 289 | 3 | 68 | 426 | 1-53-53.0 | 2-0 | 11-69 | 8/13 | 34:22 |
| Texas A&M | | | | | | | | | | | | | | | | | | | | | | | |
| Arkansas | | | | | | | | | | | | | | | | | | | | | | | |
| Ole Miss | | | | | | | | | | | | | | | | | | | | | | | |
| Arkansas | | | | | | | | | | | | | | | | | | | | | | | |
| Alabama | | | | | | | | | | | | | | | | | | | | | | | |
| Arkansas | | | | | | | | | | | | | | | | | | | | | | | |
| Miss. State | | | | | | | | | | | | | | | | | | | | | | | |
| Arkansas | | | | | | | | | | | | | | | | | | | | | | | |
| Florida | | | | | | | | | | | | | | | | | | | | | | | |
| Arkansas | | | | | | | | | | | | | | | | | | | | | | | |
| FIU | | | | | | | | | | | | | | | | | | | | | | | |
| Arkansas | | | | | | | | | | | | | | | | | | | | | | | |
| Manager | | | | | | | | | | | | | | | | | | | | | | | |

Missouri Arkansas

AP POLL

| Rank | Team | Record | Points | Previous |
|------|-------------------|--------|--------|----------|
| 1 | Georgia (55) | 4-0 | 1,562 | 1 |
| 2 | Michigan (1) | 4-0 | 1,445 | 2 |
| 3 | Texas (2) | 4-0 | 1,401 | 3 |
| 4 | Ohio State (1) | 4-0 | 1,370 | 6 |
| 5 | Florida State (3) | 4-0 | 1,366 | 4 |
| 6 | Penn State | 4-0 | 1,244 | 7 |
| 7 | Washington (1) | 4-0 | 1,228 | 8 |
| 8 | USC | 4-0 | 1,169 | 5 |
| 9 | Oregon | 4-0 | 1,076 | 10 |
| 10 | Utah | 4-0 | 981 | 11 |
| 11 | Notre Dame | 4-1 | 904 | 9 |
| 12 | Alabama | 3-1 | 862 | 13 |
| 13 | LSU | 3-1 | 813 | 12 |
| 14 | Oklahoma | 4-0 | 716 | 16 |
| 15 | North Carolina | 4-0 | 659 | 17 |
| 16 | Washington State | 4-0 | 652 | 21 |
| 17 | Duke | 4-0 | 648 | 18 |
| 18 | Miami (FL) | 4-0 | 523 | 24 |
| 19 | Oregon State | 3-1 | 366 | 14 |
| 20 | Ole Miss | 3-1 | 349 | 15 |
| 21 | Tennessee | 3-1 | 260 | 23 |
| 22 | Florida | 3-1 | 220 | 25 |
| 23 | Missouri | 4-0 | 197 | NR |
| 24 | Kansas | 4-0 | 132 | NR NR |
| 25 | Fresno State | 4-0 | 64 | |
| | | | | |

USA TODAY COACHES POLL

| As of Sep | t. 24, 2023 | | | |
|-----------|------------------|--------|--------|-----------------------|
| Rank | Team | Record | Points | Previous |
| 1 | Georgia (61) | 4-0 | 1,592 | 1 |
| 2 | Michigan | 4-0 | 1,495 | 2 |
| 3 | Ohio Štate (2) | 4-0 | 1,414 | 4 3 6 5 7 |
| 4 | Florida State | 4-0 | 1,390 | 3 |
| 5 | Texas | 4-0 | 1,336 | 6 |
| 6 | USC | 4-0 | 1,288 | 5 |
| 7 | Penn State | 4-0 | 1,225 | 7 |
| 8 | Washington | 4-0 | 1,194 | 8 |
| 9 | Oregon | 4-0 | 1,071 | 11 |
| 10 | Utaĥ | 4-0 | 1,010 | 10 |
| 11 | Alabama | 3-1 | 930 | 12 |
| 12 | LSU | 3-1 | 844 | 13 |
| 13 | Notre Dame | 4-1 | 837 | 9 |
| 14 | Oklahoma | 4-0 | 784 | 14 |
| 15 | North Carolina | 4-0 | 698 | 17 |
| 16 | Duke | 4-0 | 605 | 18 |
| 17 | Washington State | 4-0 | 555 | 24 |
| 18 | Miami | 4-0 | 485 | 21 |
| 19 | Tennessee | 3-1 | 404 | 20 |
| 20 | Ole Miss | 3-1 | 305 | 16 |
| 21 | Oregon State | 3-1 | 293 | 15 |
| 22 | Missouri | 4-0 | 140 | NR |
| 23 | Florida | 3-1 | 134 | NR |
| 24 | Kansas | 4-0 | 120 | NR |
| 25 | Kansas State | 3-1 | 109 | NR |

Others receiving votes: Kansas State, 57, Kentucky 41, Colorado 32, Louisville 32, UCLA 28, Maryland 20, TCU 17, Tulane 11, Syracuse 8, Wisconsin 6, Air Force 6, Clemson 5, Texas A&M 5.

Others receiving votes: Fresno State 93, Kentucky 87, TCU 54, Maryland 39, UCLA 36, Texas A&M 36, Louisville 36, Clemson 35, Syracuse 32, Colorado 29, Air Force 24, Iowa 16, Tulane 11, Wyoming 8, Marshall 2, JMU 2, Liberty 1, Georgia State 1.

GAME-BY-GAME LEADERS

| Opponent | Rushes | Rush Yards | Catches | Receiving Yards | Tackles | Tackles For Loss | Sacks | | | | | | | |
|-------------------|--------------------|---------------------|---------------------|----------------------|-------------------|---------------------|---------------------|--|--|--|--|--|--|--|
| Western Carolina | 15, Raheim Sanders | 42, Raheim Sanders | 5, Andrew Armstrong | 83, Jaedon Wilson | 8, Jaheim Thomas | 1.5, Three Tied | 1.0, Two Tied | | | | | | | |
| Kent State | 15, AJ Green | 82, AJ Green | 4, Andrew Armstrong | 51, Isaac TeSlaa | 12, Jaheim Thomas | 2, Jaheim Thomas | 1.5, Two Tied | | | | | | | |
| BYU | 13, Two Tied | 86, AJ Green | 9, Andrew Armstrong | 98, Andrew Armstrong | 9, Jaheim Thomas | 3.5, Landon Jackson | 1.5, Landon Jackson | | | | | | | |
| at LSU | 16, KJ Jefferson | 78, Rashod Dubinion | 6, Two Tied | 116, Luke Hasz | 13, Jaheim Thomas | 1.0, Keivie Rose | 1.0, Keivie Rose | | | | | | | |
| vs. Texas A&M | | | | | | | | | | | | | | |
| at Ole Miss | | | | | | | | | | | | | | |
| at Alabama | | | | | | | | | | | | | | |
| Mississippi State | | | | | | | | | | | | | | |
| at Florida | | | | | | | | | | | | | | |
| Auburn | | | | | | | | | | | | | | |
| FIU | | | | | | | | | | | | | | |
| Missouri | | | | | | | | | | | | | | |
| | | | | | | | | | | | | | | |

DEPTH CHART

OFFENSE

DEFENSE

| WR | 2 | Andrew Armstrong | R-Sr. // 6-4 // 201 | DE | 40 | Landon Jackson | Jr. // 6-7 // 281 |
|-------|----|--------------------|----------------------|------|---------|--------------------|----------------------|
| WIX . | 17 | Tyrone Broden | R-Sr. // 6-7 // 195 | | 6 | John Morgan III | R-Sr. // 6-2 // 270 |
| WR | 13 | Jaedon Wilson | R-So. // 6-3 // 179 | | 58 | Jashaud Stewart | Sr. // 6-2 // 257 |
| | 16 | Isaiah Sategna | R-Fr. // 5-11 // 180 | DT | 9 | Taurean Carter | R-Sr. // 6-3 // 303 |
| | 14 | Bryce Stephens | R-So. // 6-0 // 181 | | 93 | Keivie Rose | R-Sr. // 6-3 // 303 |
| LT | 72 | Andrew Chamblee | R-Fr. // 6-6 // 304 | DT | 50 | Eric Gregory | R-Sr. // 6-4 // 318 |
| -0R- | 51 | Devon Manuel | R-So. // 6-9 // 310 | | 5 | Cam Ball | R-So. // 6-5 // 319 |
| LG | 62 | Brady Latham | R-Sr. // 6-5 // 312 | | 10 | Anthony Booker Jr. | R-Sr. // 6-4 // 351 |
| | 67 | Josh Street | R-So. // 6-6 // 311 | DE | 7 | Trajan Jeffcoat | *R-Sr. // 6-4 // 281 |
| С | 55 | Beaux Limmer | R-Sr. // 6-5 // 307 | | - 56 | Zach Williams | *Sr. // 6-4 // 250 |
| - | 56 | Amaury Wiggins | R-So. // 6-3 // 310 | LB | 27 | Chris Paul Jr. | R-So. // 6-1 // 233 |
| RG | 78 | Joshua Braun | R-Jr. // 6-6 // 348 | | 3 | Antonio Grier | *R-Sr. // 6-1 // 230 |
| | 53 | Ty'Kieast Crawford | Sr. // 6-5 // 326 | -OR- | 22 | Brad Spence | Fr. // 6-2 // 237 |
| RT | 75 | Patrick Kutas | So. // 6-5 // 313 | LB | 28 | Jaheim Thomas | R-Jr. // 6-4 // 240 |
| | 76 | E'Marion Harris | R-Fr. // 6-7 // 292 | | 36 | Jordan Crook | So. // 6-0 // 220 |
| QB | 1 | KJ Jefferson | R-Sr. // 6-3 // 247 | CB | 2 | Dwight McGlothern | Sr. // 6-2 // 188 |
| | 6 | Jacolby Criswell | R-Jr. // 6-1 // 230 | | 25 | Kee'yon Stewart | R-Sr. // 6-0 // 185 |
| RB | 5 | Raheim Sanders | Jr. // 6-2 // 242 | | 24 | LaDarrius Bishop | *R-Sr. // 6-0 // 183 |
| | 0 | AJ Green | Jr. // 5-11 // 205 | S | 13 | Alfahiym Walcott | *Sr. // 6-2 // 210 |
| | 7 | Rashod Dubinion | So. // 5-10 // 216 | | 4 | Malik Chavis | R-Sr. // 6-2 // 194 |
| | 20 | Dominique Johnson | R-Jr. // 6-1 // 252 | S | 8 | Jayden Johnson | Jr. // 6-2 // 206 |
| TE | 9 | Luke Hasz | Fr. // 6-3 // 242 | | 17 | Hudson Clark | R-Sr. // 6-2 // 188 |
| | 44 | Francis Sherman | Sr. // 6-3 // 247 | CB | 15 | Jaheim Singletary | R-Fr. // 6-2 // 187 |
| | 89 | Nathan Bax | *R-Sr. // 6-4 // 250 | | 11 | Jaylon Braxton | Fr. // 6-0 // 185 |
| -OR- | 30 | Var'keyes Gumms | R-So. // 6-3 // 242 | | 24 | LaDarrius Bishop | *R-Sr. // 6-0 // 183 |
| -0R- | 8 | Ty Washington | R-Fr. // 6-4 // 247 | NB | 1 | Lorando Johnson | R-Jr. // 6-0 // 193 |
| WR | 4 | Isaac TeSlaa | Sr. // 6-4 // 216 | | 18 | TJ Metcalf | Fr. // 6-1 // 206 |
| | 88 | Davion Dozier | Fr. // 6-4 // 205 | | 21 | Jaylen Lewis | R-Fr. // 6-0 // 182 |
| | 83 | Dazmin James | Fr. // 6-2 // 186 | | | | |
| | | | | | | | |

SPECIAL TEAMS

| K/KO | 29 | Cam Little | Jr. // 6-2 // 179 | Н | 31 | Max Fletcher | So. // 6-5 // 174 |
|------|----|--------------|---------------------|----|----|----------------|----------------------|
| | 28 | Blake Ford | R-Fr. // 6-1 // 225 | | 37 | Devin Bale | Jr. // 6-3 // 211 |
| Ρ | 31 | Max Fletcher | So. // 6-5 // 174 | KR | 16 | Isaiah Sategna | R-Fr. // 5-11 // 180 |
| | 37 | Devin Bale | Jr. // 6-3 // 211 | | 0 | AJ Green | Jr. // 5-11 // 205 |
| LS | 48 | Eli Stein | So. // 6-3 // 231 | PR | 16 | Isaiah Sategna | R-Fr. // 5-11 // 180 |
| | 30 | Ashton Ngo | Jr. // 5-11 // 233 | | 14 | Bryce Stephens | R-So. // 6-0 // 181 |

GAME-BY-GAME OFFENSIVE STARTERS

| Opponent | LT | LG | С | RG | RT | TE | TE/WR/RB | QB | RB | WR | WR |
|------------------|----------|--------|--------|----------|-------|---------|--------------|-----------|------------|-----------|--------|
| Western Carolina | Chamblee | Braun | Limmer | Crawford | Kutas | L. Hasz | J. Wilson | Jefferson | R. Sanders | Armstrong | TeSlaa |
| Kent State | Chamblee | Latham | Limmer | Braun | Kutas | L. Hasz | J. Wilson | Jefferson | Green | Armstrong | TeSlaa |
| BYU | Chamblee | Latham | Limmer | Braun | Kutas | L. Hasz | Sherman (TE) | Jefferson | Green | Armstrong | TeSlaa |
| at LSU | Chamblee | Latham | Limmer | Braun | Kutas | L. Hasz | Broden | Jefferson | Green | Armstrong | TeSlaa |

vs. Texas A&M at Ole Miss

at Alabama

Mississippi State

at Florida

Auburn

FIU

Missouri

| | GAME-BY-GAME DEFENSIVE STARTERS | | | | | | | | | | | | | | |
|------------------|---------------------------------|--------|---------|----------|-----------|--------|------------|---------|------------|------------|------------|------|--|--|--|
| Opponent | DE | DT | DT | DE | LB | LB | CB | S | S | СВ | NB | DIME | | | |
| Western Carolina | L. Jackson | Carter | Gregory | Jeffcoat | J. Thomas | Crook | McGlothern | Walcott | J. Johnson | Singletary | L. Johnson | | | | |
| Kent State | L. Jackson | Carter | Gregory | Jeffcoat | J. Thomas | Spence | McGlothern | Walcott | J. Johnson | Singletary | L. Johnson | | | | |
| BYU | L. Jackson | Carter | Gregory | Jeffcoat | J. Thomas | Paul | Braxton | Walcott | J. Johnson | L. Johnson | Clark | | | | |
| at LSU | L. Jackson | Carter | Gregory | Jeffcoat | J. Thomas | Paul | McGlothern | Clark | J. Johnson | Singletary | L. Johnson | | | | |
| vs. Texas A&M | | | | | | | | | | | | | | | |
| at Ole Miss | | | | | | | | | | | | | | | |

at Alabama

Mississippi State

at Florida

Auburn

FIU Missouri

| CAREER STARTS | | | | | | | | | | | | | | | | | |
|------------------------------|------|------|------|------|------|------|-----|------|---|------|------|--------|------|------|------|--------|------|
| OFFENSE | 2023 | 2022 | 2021 | 2020 | 2019 | 2018 | тот | CONS | DEFENSE | 2023 | 2022 | 2021 | 2020 | 2019 | 2018 | тот | CONS |
| Brady Latham, OL, R-Sr. | 3 | 13 | 13 | 10 | 0 | - | 39 | 3 | Keivie Rose, DL, R-Sr. | 0 | 12 | 12 | 8 | 0 | 1 | 32 | - |
| Beaux Limmer, OL, R-Sr. | 4 | 13 | 11 | 5 | 0 | - | 33 | 28 | Trajan Jeffcoat, DL, *R-Sr. | 4 | 11 | 13 | 6 | - | 0 | 34 | 4 |
| KJ Jefferson, QB, R-Sr. | 4 | 11 | 13 | 1 | 1 | - | 30 | 7 | Antonio Grier, LB, *R-Sr. | 0 | 2 | 12 | 7 | 6 | 0 | 27 | - |
| Isaac TeSlaa, WR, Sr. | 4 | 11 | 11 | 2 | - | - | 28 | 4 | Eric Gregory, DL, R-Sr. | 4 | 10 | 3 | 7 | - | - | 24 | 4 |
| Tyrone Broden, WR, R-Sr. | 1 | 7 | 9 | 5 | 0 | - | 22 | 1 | Alfahiym Walcott, DB, *Sr. | 3 | 12 | 8 | 0 | 0 | - | 23 | - |
| Andrew Armstrong, WR, R-Sr. | 4 | 10 | 3 | - | - | - | 17 | 4 | Hudson Clark, DB, R-Sr. | 2 | 10 | 4 | 7 | - | - | 23 | 2 |
| Raheim Sanders, RB, Jr. | 1 | 13 | 0 | - | - | - | 14 | - | Dwight McGlothern, DB, Sr. | 3 | 13 | 6 | 0 | - | - | 21 | 1 |
| Joshua Braun, OL, R-Jr. | 4 | 0 | 7 | 0 | - | - | 11 | 4 | Lorando Johnson, DB, R-Jr. | 4 | 12 | 1 | - | - | - | 17 | 4 |
| Dominique Johnson, RB, R-Jr. | 0 | 0 | 6 | 0 | - | - | 6 | - | LaDarrius Bishop, DB, *R-Sr. | 0 | 0 | 9 | 1 | 3 | - | 13 | - |
| Ty'Kieast Crawford, OL, Sr. | 1 | 2 | 0 | 3 | - | - | 6 | - | Jayden Johnson, DB, Jr. | 4 | 1 | 3 | - | - | - | 14 | 6 |
| Francis Sherman, TE, Sr. | 1 | 2 | 1 | 1 | | - | 5 | | Zach Williams, DL, *Sr. | 0 | 6 | 0 | 4 | 0 | - | 10 | - |
| Cade Fortin, QB, *R-Sr. | 0 | 1 | 2 | 0 | 0 | 2 | 5 | - | Landon Jackson, DL, Jr. | 4 | 1 | 2 | - | - | - | 11 | 5 |
| Andrew Chamblee, OL, R-Fr. | 4 | - | | - | - | - | 4 | 4 | Malik Chavis, DB, R-Sr. | - | 5 | 2 | 0 | - | - | 8 | - |
| Luke Hasz, TE, Fr. | 4 | - | - | - | - | - | 4 | 4 | John Morgan III, DL, *R-Sr. Jashaud Stewart, DL, Sr. | 0 | 5 | 3 1 | 0 | 0 | 0 | 8 6 | - |
| Patrick Kutas, OL, So. | 4 | 0 | | - | - | - | 4 | 4 | Quincey McAdoo, DB, So. | - | 4 | - | 0 | - | | 4 | |
| AJ Green, RB, Jr. | 3 | 0 | 0 | - | - | - | 3 | 3 | Taurean Carter, DL, R-Sr. | 4 | 4 | 0 | 1 | 0 | | 5 | 1 |
| Jaedon Wilson, WR, R-So. | 2 | 0 | | - | | - | 2 | | Jaheim Thomas, LB, R-Jr. | 4 | 0 | 1 | 0 | - | - | 5 | 4 |
| Nathan Bax, TE, *R-Sr. | 0 | 1 | 0 | 0 | 0 | 1 | 1 | - | Chris Paul Jr., LB, R-So. | 2 | 2 | - | - | | | 4 | - 2 |
| Rashod Dubinion, RB, So. | 0 | 1 | - | - | - | - | 1 | | Anthony Booker Jr., DL, R-Sr. | 0 | 2 | 0 | 0 | 0 | | 2 | - |
| Rashoa Dabinion, RD, 66. | 0 | | | | | | | | Jordan Crook, LB, So. | 1 | 1 | - | - | - | | 2 | |
| | | | | | | | | | Jaheim Singletary, DB, R-Fr. | 3 | 0 | - | - | - | - | 3 | 1 |
| | | | | | | | | | Kee'yon Stewart, DB, R-Sr. | 0 | 0 | 1 | 1 | 0 | - | 2 | |
| | | | | | | | | | Cam Ball, DL, R-So. | 0 | 1 | - | - | - | - | 1 | |
| | | | | | | | | | | | | | | | | | |

EXPERIENCE ANALYSIS

Brad Spence, LB, Fr. Jaylon Braxton, DB, Fr.

The chart to the right shows Arkansas' offensive and defensive starting lineups since 2008 with numbers representing total starts by classes and percentages of total starts for the entire season.

| Season | G | SR | JR | S 0 | FR | UpperCl% |
|--------|-----------|-------------|-------------|-------------|------------|-------------|
| 2023 | 4 (2-2) | 42 (47.7%) | 24 (27.3%) | 9 (10.2%) | 11 (12.5%) | 66 (75.0%) |
| 2022 | 13 (7-6) | 122 (42.7%) | 117 (40.9%) | 38 (13.3%) | 9 (3.1%) | 239 (83.6%) |
| 2021 | 13 (9-4) | 159 (55.6%) | 58 (20.3%) | 66 (23.1%) | 3 (0.1%) | 217 (75.9%) |
| 2020 | 10 (3-7) | 70 (31.8%) | 50 (22.7%) | 45 (20.5%) | 55 (25.0%) | 120 (54.6%) |
| 2019 | 12 (2-10) | 77 (29.2%) | 55 (20.8%) | 73 (27.7%) | 59 (22.4%) | 132 (50.0%) |
| 2018 | 12 (2-10) | 103 (39.2%) | 86 (32.7%) | 44 (16.7%) | 30 (11.4%) | 189 (71.2%) |
| 2017 | 12 (4-8) | 66 (25.0%) | 108 (40.1%) | 65 (24.6%) | 25 (9.5%) | 174 (65.9%) |
| 2016 | 13 (7-6) | 114 (39.9%) | 82 (28.7%) | 70 (24.5%) | 20 (6.9%) | 196 (68.5%) |
| 2015 | 13 (8-5) | 67 (23.4%) | 143 (50.0%) | 58 (20.3%) | 18 (6.3%) | 210 (73.4%) |
| 2014 | 13 (7-6) | 92 (32.2%) | 72 (25.2%) | 89 (31.1%) | 33 (11.5%) | 164 (57.3%) |
| 2013 | 12 (3-9) | 107 (40.5%) | 59 (22.3%) | 57 (21.6%) | 41 (15.5%) | 166 (66.7%) |
| 2012 | 12 (4-8) | 99 (37.5%) | 87 (33.0%) | 31 (11.7%) | 46 (17.4%) | 186 (70.5%) |
| 2011 | 13 (11-2) | 110 (38.5%) | 97 (33.9%) | 65 (22.7%) | 14 (4.9%) | 207 (72.4%) |
| 2010 | 13 (10-3) | 102 (35.7%) | 107 (37.4%) | 44 (15.4%) | 33 (11.5%) | 209 (73.1%) |
| 2009 | 13 (8-5) | 74 (25.9%) | 83 (29.0%) | 115 (40.2%) | 14 (4.9%) | 157 (54.9%) |
| 2008 | 12 (5-7) | 58 (22.0%) | 64 (24.2%) | 65 (24.6%) | 77 (29.2%) | 112 (46.2%) |

ARKANSAS INDIVIDUAL SEASON-HIGHS

GAME 5: TEXAS A&M

| 1 | OPPONENT | INDIVIDUAL | SEASON-HIGHS |
|---|-----------------|------------|--------------|

| Rush Attempts | 16 | KJ Jefferson at LSU, 9/23 |
|---------------------|----------|--|
| Yards Rushing | 86 | AJ Green vs. BYU, 9/16 |
| TD Rushes | 2 (2x) | AJ Green vs. BYU, 9/16 |
| Long Rush | 55 | AJ Green vs. BYU, 9/16 |
| Pass Attempts | 35 | KJ Jefferson vs. BYU, 9/16 |
| Pass Completions | 24 | KJ Jefferson vs. BYU, 9/16 |
| Yards Passing | 289 | KJ Jefferson at LSU, 9/23 |
| TD Passes | 3 (2x) | KJ Jefferson at LSU, 9/23 |
| Long Pass | 65 | KJ Jefferson vs. Western Carolina, 9/2 |
| Receptions | 9 | Andrew Armstrong vs. BYU, 9/16 |
| Yards Receiving | 116 | Luke Hasz at LSU, 9/23 |
| TD Receptions | 2 (2x) | Luke Hasz at LSU, 9/23 |
| Long Reception | 65 | Jaedon Wilson vs. Western Carolina, 9/2 |
| Field Goals | 3 | Cam Little at LSU, 9/23 |
| Long Field Goal | 40 | Cam Little at LSU, 9/23 |
| Punts | 6 | Max Fletcher vs. BYU, 9/16 |
| Punting Avg. | 53.0 | Max Fletcher at LSU, 9/23 |
| Long Punt | 54 | Max Fletcher vs. BYU, 9/16 |
| Punts Inside 20 | 2 | Max Fletcher vs. Western Carolina, 9/2 |
| Long Punt Return | 88 | Isaiah Sategna vs. BYU, 9/16 |
| Long Kickoff Return | 29 | Isaiah Sategna vs. BYU, 9/16 |
| Tackles | 13 | Jaheim Thomas at LSU, 9/23 |
| Sacks | 1.5 (2x) | J. Thomas, T. Jeffcoat vs. Kent State, 9/9 |
| Tackles For Loss | 3.5 | Landon Jackson vs. BYU, 9/16 |
| Interceptions | 1 (6x) | Dwight McGlothern at LSU, 9/23 |

ARKANSAS TEAM GAME-HIGHS

| Rushes | 45 | vs. Kent State, 9/9 |
|---------------------|--------|---------------------------|
| Yards Rushing | 177 | vs. BYU, 9/16 |
| Yards Per Rush | 4.5 | vs. BYU, 9/16 |
| TD Rushes | 3 | vs. Western Carolina, 9/2 |
| Pass Attempts | 35 | vs. BYU, 9/16 |
| Pass Completions | 20 | vs. BYU, 9/16 |
| Yards Passing | 289 | at LSU, 9/23 |
| Yards Per Pass Att. | 11.0 | vs. Western Carolina, 9/2 |
| TD Passes | 4 | vs. Western Carolina, 9/2 |
| Total Plays | 74 | vs. BYU, 9/16 |
| Total Offense | 426 | at LSU, 9/23 |
| Yards Per Play | 6.3 | at LSU, 9/23 |
| Points | 56 | vs. Western Carolina, 9/2 |
| Sacks By | 7 | vs. Kent State, 9/9 |
| First Downs | 25 | at LSU, 9/23 |
| Penalties | 14 | vs. BYU, 9/16 |
| Penalty Yards | 125 | vs. BYU, 9/16 |
| Turnovers | 2 (2x) | at LSU, 9/23 |
| Interceptions By | 4 | vs. Western Carolina, 9/2 |
| Punts | 6 | vs. BYU, 9/16 |
| Punting Avg | 53.0 | at LSU, 9/23 |
| Long Punt | 54 | vs. BYU, 9/16 |
| Punts inside 20 | 2 | vs. Western Carolina, 9/2 |

ARKANSAS' LONGEST PLAYS

| Rush | 55 | AJ Green vs. BYU, 9/16 |
|---------------------|----|---|
| Pass | 65 | Jefferson to Wilson vs. Western Carolina, 9/2 |
| Field Goal | 40 | Cam Little at LSU, 9/23 |
| Punt | 54 | Max Fletcher vs. BYU, 9/16 |
| Punt Return | 88 | Isaiah Sategna vs. BYU, 9/16 |
| Kickoff Return | 29 | Isaiah Sategna vs. BYU, 9/16 |
| Interception Return | 85 | Brad Spence vs. Western Carolina, 9/2 |
| Fumble Return | 1 | Hudson Clark vs. BYU, 9/16 |

| Rush Attempts | 23 | LJ Martin vs. BYU, 9/16 |
|---------------------|---------|---------------------------------------|
| Yards Rushing | 97 | Logan Diggs at LSU, 9/23 |
| TD Rushes | 2 | LJ Martin vs. BYU, 9/16 |
| Long Rush | 45 | LJ Martin vs. BYU, 9/16 |
| Pass Attempts | 29 | Jayden Daniels at LSU, 9/23 |
| Pass Completions | 20 | Jayden Daniels at LSU, 9/23 |
| Yards Passing | 320 | Jayden Daniels at LSU, 9/23 |
| TD Passes | 4 | Jayden Daniels at LSU, 9/23 |
| Long Pass | 49 | Jayden Daniels at LSU, 9/23 |
| Receptions | 8 | Malik Nabers at LSU, 9/23 |
| Yards Receiving | 133 | Brian Thomas Jr. at LSU, 9/23 |
| TD Receptions | 2 (2x) | B. Thomas Jr., M. Nabers at LSU, 9/23 |
| Long Reception | 49 | Brian Thomas Jr. at LSU, 9/23 |
| Field Goals | 2 (3x) | Damian Ramos at LSU, 9/23 |
| Long Field Goal | 48 | Andrew Glass vs. Kent State, 9/9 |
| Punts | 7 | Ryan Rehkow vs. BYU, 9/16 |
| Punting Avg. | 45.4 | Ryan Rehkow vs. BYU, 9/16 |
| Long Punt | 54 | Ryan Rehkow vs. BYU, 9/16 |
| Punts Inside 20 | 2 (2x) | Josh Smith vs. Kent State, 9/9 |
| Long Punt Return | 7 | Hobbs Nyberg vs. BYU, 9/16 |
| Long Kickoff Return | 46 | Parker Kingston vs. BYU, 9/16 |
| Tackles | 12 (2x) | G. Penn III, M. Burns at LSU, 9/23 |
| Sacks | 1.5 | Tyler Batty vs. BYU, 9/16 |
| Tackles For Loss | 2.0 | Eddie Heckard vs. BYU, 9/16 |
| Interceptions | 1 (3x) | Z. Alexander, A. Sam at LSU, 9/23 |

OPPONENT TEAM GAME-HIGHS

| | mono | |
|---------------------|--------|---------------------------|
| Rushes | 36 | vs. Kent State, 9/9 |
| Yards Rushing | 189 | at LSU, 9/23 |
| Yards Per Rush | 6.5 | at LSU, 9/23 |
| TD Rushes | 2 | vs. BYU, 9/16 |
| Pass Attempts | 40 | vs. Western Carolina, 9/2 |
| Pass Completions | 25 | vs. Western Carolina, 9/2 |
| Yards Passing | 320 | at LSU, 9/23 |
| Yards Per Pass Att. | 11.0 | at LSU, 9/23 |
| TD Passes | 4 | at LSU, 9/23 |
| Total Plays | 70 | vs. Western Carolina, 9/2 |
| Total Offense | 509 | at LSU, 9/23 |
| Yards Per Play | 8.8 | at LSU, 9/23 |
| Points | 38 | vs. BYU, 9/16 |
| Sacks By | 4 (2x) | at LSU, 9/23 |
| First Downs | 26 | at LSU, 9/23 |
| Penalties | 7 | vs. BYU, 9/16 |
| Penalty Yards | 51 | at LSU, 9/23 |
| Turnovers | 5 | vs. Western Carolina, 9/2 |
| Interceptions By | 1 | vs. BYU, 9/16 |
| Punts | 7 | vs. BYU, 9/16 |
| Punting Avg | 45.4 | vs. BYU, 9/16 |
| Long Punt | 54 | vs. BYU, 9/16 |
| Punts inside 20 | 2 (2x) | vs. Kent State, 9/9 |
| | | |

OPPONENT'S LONGEST PLAYS

| Rush | 45 | LJ Martin vs. BYU, 9/16 |
|---------------------|----|---|
| Pass | 40 | Jayden Daniels to Brian Thomas Jr. at LSU, 9/23 |
| Field Goal | 48 | Andrew Glass vs. Kent State, 9/9 |
| Punt | 54 | Ryan Rehkow vs. BYU, 9/16 |
| Punt Return | 7 | Hobbs Nyberg vs. BYU, 9/16 |
| Kickoff Return | 46 | Parker Kingston vs. BYU, 9/16 |
| Interception Return | 24 | Max Tooley vs. BYU, 9/16 |
| Fumble Return | | - |
| | | |

THE LAST TIME ARKANSAS ...

RUSHING

| Had 500+ yards rushing | vs. South Carolina, 2007 (542) |
|---|------------------------------------|
| Had 400+ yards rushing: | at Texas Tech, 2014 (438) |
| Had 400+ yards rushing in consecutive games | at Texas Tech, 2014 (438) |
| | vs. Nicholls, 2014 (495) |
| Had 300+ yards rushing: | vs. Kansas, 2022 (394) |
| Had 300+ yards rushing in consecutive games | at Texas Tech, 2014 (438) |
| | vs. Nicholls, 2014 (495) |
| Had 300+ yards rushing in three consecutive games | at Alabama, 2007 (301) |
| | vs. Kentucky, 2007 (338) |
| | |
| Had 300+ yards rushing in four consecutive games | vs. Troy, 2007 (350) |
| | |
| | vs. Kentucky, 2007 (338) |
| | |
| Had 250+ yards rushing: | |
| Had 200+ yards rushing: | |
| Had 200+ yards in consecutive games at Mississippi State (241), | |
| Had 70+ rushing attempts: | |
| Had 60+ rushing attempts: | |
| Had 50+ rushing attempts: | |
| Had 7+ rushing TDs: | |
| Had 6+ rushing TDs: | |
| Had 6+ rushing TDs in consecutive games | |
| | |
| Had 5+ rushing TDs: | |
| Had 5+ rushing TDs in consecutive games | |
| | |
| Had 4+ rushing TDs: | |
| Had 4+ rushing TDs in consecutive gamesvs. F | |
| Had 3+ rushing TDs: | |
| Had 3+ rushing TDs in consecutive gamesvs. Kansas 202 Had 3+ rushing TDs in three straight games | |
| Had 3+ Iushing TDS in three straight games | |
| | |
| Had 2+ players with 100 yards rushing:vs. Kansas, 2 | |
| Had 2+ players with 100 yards rushing: vs. North Texas, 2007 (McFade | |
| 1100 3. piayers with 100 yarus rushing vs. North 18XdS, 2007 (McFdul | ien 150, Junes 152, Dannett - 105) |

PASSING

| Had 500+ yards passing: | vs. Texas A&M, 2011 (510) |
|------------------------------------|----------------------------------|
| Had 400+ yards passing: | vs. Alabama, 2016 (400) |
| Had 300+ yards passing: | |
| Had 200+ yards passing: | at LSU, 2023 (289) |
| Had 50+ pass attempts | vs. San Jose State, 2019 (50) |
| Had 40+ pass attempts: | at BYU, 2022 (40) |
| Had 30+ pass attempts: | at LSU, 2023 (31) |
| Had 30+ pass completions: | vs. Mississippi State, 2015 (30) |
| Had 25+ pass completions: | at BYU, 2022 (29) |
| Had 20+ pass completions: | at LSU, 2023 (21) |
| Had fewer than 10 pass completions | vs. Texas A&M, 2021 (9) |
| Had 7+ passing TDs: | vs. Mississippi State, 2015 (7) |
| Had 6+ passing TDs: | vs. Mississippi State, 2015 (7) |
| Had 5+ passing TDs: | at BYU, 2022 (5) |
| Had 4+ passing TDs: | vs. Western Carolina, 2023 (4) |
| Had 3+ passing TDs: | at LSU, 2023 (3) |
| Had 5+ passes intercepted | |
| Had 4+ passes intercepted: | vs. San Jose State, 2019 (5) |
| Had 3+ passes intercepted: | |
| | |

RECEIVING

| Had two players with 100 yards receiving: | at Ole Miss, 2015 (Morgan - 122, Reed - 105) |
|--|--|
| Had 10+ different receivers catch a pass | vs. Kansas, 2022 (10) |
| Had 9+ different receivers catch a pass | vs. BYU, 2023 (9) |
| Had 8+ different receivers catch a pass | vs. BYU, 2023 (9) |
| Had multiple players catch 7+ passes in a game | vs. Mississippi State, 2015 (2) |
| | (Morgan - 7 & Henry - 7) |

COMBINATION OFFENSE

Had one 200-yard rusher and one 100-yard receiver in a game:vs. South Carolina, 2006 (McFadden - 219 rushing & Monk - 192 receiving)

Had one 150-yard rusher and one 150-yard receiver in a game:.....at Missouri, 2020 (Trelon Smith - 172 rushing & Treylon Burks - 206 receiving)

| Had two 100-yard rushers: | vs. Kansas, 2022 |
|--|--|
| | (KJ Jefferson - 130 & Rashod Dubinion - 112) |
| Had two 100-yard rushers in consecutive games: | at Texas Tech, 2014 (Collins - 145 & Williams - 212) |
| | vs. Nicholls, 2014 (Collins - 143 & Williams - 131) |
| Had a 200-yard rusher and a 100-yard rusher in a game: . | at Mississippi State, 2015 |
| | (Williams III - 205 & Whaley - 112) |
| Had two 150-yard rushers in a game: | vs. South Carolina, 2007 |
| | (McFadden - 321 & Jones - 166) |
| Had three 100-yard rushers in a game: | vs. North Texas , 2007 |
| | (McFadden - 138, Jones - 132 & Barnett - 105) |
| Had two 100-yard receivers in a game: | at Ole Miss, 2015 |
| | (Morgan - 122 & Reed - 105) |

TOTAL OFFENSE

| Had 700+ yards total offense | vs. North Texas, 2007 (713) |
|---|-----------------------------|
| Had 600+ yards total offense | vs. Kansas, 2022 (681) |
| Had 550+ yards total offense | vs. Kansas, 2022 (681) |
| Had 500+ yards total offense | vs. Kansas, 2022 (681) |
| Had 400+ yards total offense | at LSU, 2023 (426) |
| Had 500+ yards total offense in consecutive games | at Auburn, 2022 (520) |
| | at BYU, 2022 (644) |
| Had 85+ plays total offense | vs. Alabama, 2022 (85) |
| Had 80+ plays total offense | vs. Kansas, 2022 (81) |
| Had 75+ plays total offense | vs. Kansas, 2022 (81) |

SCORING

| SCORING | |
|--|--|
| Scored 70+ points | vs. Nicholls, 2014 (73) |
| Scored 60+ points | |
| Scored 50+ points | |
| Scored 40+ points | |
| Scored 30+ points | |
| Scored 40+ points in three consecutive games | |
| | |
| | |
| Scored 30+ points in five consecutive games | |
| | |
| | |
| | |
| | |
| Scored 40+ points in a half | |
| Scored 30+ points in a halfvs. | Western Carolina, 2023 (1st half - 35) |
| Scored 35+ points in a quarter | vs. Nicholls, 2014 (1st - 35) |
| Scored 28+ points in a quarter | vs. UAPB, 2021 (2nd - 28) |
| Scored 50+ points in consecutive games | |
| | vs Western Carolina, 2023 (56) |
| Scored 50+ points in three consecutive games | vs. Auburn, 2015 (54) |
| | at Ole Miss, 2015 (53) |
| | vs. UT Martin, 2015 (63) |
| Scored 50+ points in consecutive SEC games | vs. Auburn, 2015 (54) |
| | at Ole Miss, 2015 (53) |
| Both teams combined for 100+ points | at Ole Miss, 2021 (L, 52-51) |
| Allowed 60+ points | |
| Allowed 50+ points | at Ole Miss, 2021 (52) |
| Allowed 40+ points | at Mississippi State, 2022 (40) |
| Allowed 30+ points | |
| Was held scoreless | |
| Was held scoreless at Donald W. Reynolds Razorback Stadium | |
| Was held scoreless on the road | |
| Was held scoreless at a neutral site | |
| Won a game without a rushing TD. | |
| Won a game without a passing TD. | |
| Won a game in the last 25 seconds of regulation with a TD Won a game in the last 25 seconds of regulation with a field goal | |
| | |
| Held opponent scoreless. | |
| Held opponent scoreless at Donald W. Reynolds Razorback Stadium Held opponent scoreless on the road | |
| Held opponent without a touchdown | |
| Held opponent without a fournation offensive touchdown | |
| Held two opponents scoreless in one season | |
| | |
| Held three opponents scoreless in one season | |
| | |
| | |
| Held an opponent scoreless in consecutive games | |
| | |
| Held an SEC opponent scoreless | |
| Held an SEC opponent scoreless in consecutive games | |
| | |
| Held two SEC opponents scoreless in one season | |
| neu two SLC opponents scoreiess in one season | vc. Olo Miss. 2014 (17.0) |
| Scored on the first offensive play of the gamevs. N | |
| Scored on the first offensive series of the gamevs. N | |
| Scored a two-point conversion passingat L | |
| Scored a two-point conversion rushing | |
| Had three players with 2 TDs in a game vs. Eastern Michigan, 20 | |
| וומע נוויכב פומצבי איונוי ב ישט ווי מ עמוופ אט. במטנפווו אווכווועמוו, בנ | JUT (UICEII Z, DAVIS Z & AUDIIIS Z) |

THE LAST TIME ARKANSAS . . .

DEFENSE

| Held opponent to 10 or fewer first downs: | vs. Florida A&M, 2017 (9) |
|--|--|
| Held opponent to 0 or fewer vards rushing: | vs. Wisconsin, 2007 (-5) |
| Held opponent to 25 or fewer yards rushing: | vs. New Mexico State, 2017 (11) |
| Held opponent to 50 or fewer yards rushing: | vs. Kent State, 2023 (26) |
| | vs. Vanderbilt, 2010 (36) |
| Held opponent to 100 or fewer vards rushing: | vs. BYU, 2023 (77) |
| | vs. LSU, 2022 (86) |
| | vs. Kent State, 2023 (200) |
| Held opponent to 250 or fewer yards total offense: | vs. Kent State, 2023 (200) |
| | vs. BYU, 2023 (281) |
| Intercepted 6+ passes: | vs. Ole Miss, 2020 (6) |
| Intercepted 5+ passes: | vs. Ole Miss, 2020 (6) |
| Intercepted 4+ passes: | vs. Western Carolina, 2023 (4) |
| Intercepted 3+ passes: | vs. Western Carolina, 2023 (4) |
| Forced 7+ turnovers: | vs. Ole Miss (7 - 6 INTs, 1 FUM) |
| Forced 6+ turnovers: | vs. Ole Miss (7 - 6 INTs, 1 FUM) |
| Forced 5+ turnovers: | vs. Western Carolina (5 - 4 INTs, 1 FUM) |
| Forced 4+ turnovers: | vs. Western Carolina (5 - 4 INTs, 1 FUM) |
| | vs. Liberty, 2022 |
| | vs. Kent State, 2023 (Antonio Grier-INT) |
| Scored two touchdowns: | . vs. Ole Miss, 2020 (Jalen Catalon-INT, Grant Morgan-INT) |
| Recorded 8+ sacks: | vs. Missouri State, 2022 (8) |
| Recorded 7+ sacks: | vs. Kent State, 2023 (7) |
| Recorded 6+ sacks: | vs. Kent State, 2023 (7) |
| | vs. Kent State, 2023 (7) |
| | vs. Kent State, 2023 (7) |
| | vs. Missouri, 2021 |
| | Bumper Pool (13), Grant Morgan (10), Hayden Henry (10) |
| | svs. Tennessee, 2020 |
| | Bumper Pool (14), Grant Morgan (12), Jalen Catalon (12) |
| | vs. LSU, 2020 |
| | Grant Morgan (19), Jalen Catalon (16), Bumper Pool (11) |
| | vs. Missouri State, 2022 |
| Jorda | an Domineck (2.5), Drew Sanders (2.0), Zach Williams (2.0) |

SPECIAL TEAMS

| Returned a punt for a TD: | vs. BYU, 2023 (Sategna - 88 yards) |
|---|---|
| Returned two punts for TDs: | vs. Missouri State, 2011 (Adams - 61 yards, 69 yards) |
| Returned a blocked punt for a TD: | vs. Eastern Michigan, 2009 (Armbrust - 1 yard) |
| Returned a kickoff for a TD: | vs. Auburn, 2017 (Warren - 100) |
| Returned a game-opening kickoff for a TD: | vs. Northern Illinois, 2014 (Marshall - 97) |
| Returned a season-opening kickoff for a TD: | vs. Missouri State, 2009 (D. Johnson - 91 yards) |
| Returned a blocked FG for a TD: | at Mississippi State, 2004 (Brown - 76 yards) |
| Blocked one punt: | vs. Liberty, 2022 (Quincey McAdoo) |
| Punted 10+ times: | |
| Did not punt: | vs. Alcorn State, 2016 |
| Blocked a field goal | at Auburn, 2022 (Landon Jackson) |
| Had a punt blocked: | at Missouri, 2022 (Dameon Wilson) |
| Scored on a fake punt | vs. Texas A&M, 2014 (Sam Irwin-Hill - 51 yard rush) |
| Scored on a fake field goalat | |
| Had a field goal blocked: | vs. LSU, 2020 (Jay Ward) |
| Blocked a PAT kick: | vs. Eastern Illinois, 2018 (Bumper Pool) |
| Missed a kicking PAT: | at Missouri, 2020 (A.J. Reed) |
| Had a kicking PAT blocked: | at Missouri, 2020 (Chris Turner) |
| Recovered an onside kick | Alabama, 2022 (Jake Bates) |

MISCELLANEOUS

| at Ole Miss, 2021 (39) |
|--|
| at BYU, 2022 (34) |
| at LSU, 2023 (25) |
| at LSu, 2023 (25) |
| vs. Mississippi State, 2015 (21) |
| vs. South Carolina, 2022 (20) |
| vs. Air Force, 1975 (17) |
| at LSU, 2023 (11) |
| at Alabama, 2019 |
| vs. BYU, 2023 (125) |
| vs. BYU, 2023 (35:10) |
| vs. Kansas, 2022 (W, 55-53 30T) |
| vs. No. 14 Ole Miss, 2022 (42-27) |
| at No. 16 Mississippi State, 2020 (21-14) |
| at No. 18 Ole Miss, 2015 (53-52, OT) |
| at No. 9 LSU, 2015 (31-14) |
| at LSU, 2021 (Cam Little 37-yard field goal) |
| vs. Kansas, 2022 |
| vs. Toledo, 2015 |
| vs. Texas Tech, 2015 |
| vs. UTEP, 2015 |
| vs. Toledo, 2015 |
| vs. Texas Tech, 2015 |
| vs. Missouri State, 2022 (down 17 - won 38-27) |
| vs. UT Martin, 2015 (63 points, 56 plays) |
| |

THE LAST TIME AN ARKANSAS PLAYER ...

RUSHING

| Rushed 40+ times: | DeCori Birmingham at Kentucky, 2003 (40) |
|---|--|
| Rushed 35+ times: | |
| Rushed 30+ times: | Alex Collins vs. Missouri, 2015 (30) |
| Rushed 25+ times: | |
| Rushed for 300+ yards | Darren McFadden vs. South Carolina, 2007 (321) |
| Rushed for 250+ yards: | Darren McFadden vs. South Carolina, 2007 (321) |
| Rushed for 200+ yards: | Raheim Sanders vs. Ole Miss, 2022 (232) |
| Rushed for 175+ yards: | Raheim Sanders vs. Ole Miss, 2022 (232) |
| Rushed for 150+ yards: | Raheim Sanders vs. Ole Miss, 2022 (232) |
| Rushed for 125+ yards: | KJ Jefferson vs. Kansas, 2022 (130) |
| Rushed for 100+ yards: | |
| Rushed for 100+ yards as a true freshman in his first caree | r game:Chase Hayden vs. Florida A&M, 2017 (120) |
| Rushed for 100+ yards (quarterback): | |
| Rushed for 150+ yards in consecutive games: | Raheim Sanders at BYU, 2022 (175) |
| · · · · · · · · · · · · · · · · · · · | at Auburn, 2022 (171) |
| Rushed for 100+ yards in consecutive games: | Raheim Sanders at BYU, 2022 (175) |
| | |
| Rushed for 5+ touchdowns: | Alex Collins vs. UT Martin, 2015 (5) |
| Rushed for 4+ touchdowns: | . Rawleigh Williams III at Mississippi State, 2016 (4) |
| Rushed for 3+ touchdowns: | |
| Rushed for 3+ touchdowns (quarterback): | KJ Jefferson at Ole Miss, 2021 (3) |
| Rushed for 2+ touchdowns: | AJ Green vs. BYU, 2023 (2) |
| Had three players rush for touchdownsKJ Jefferson (2), | Rashod Dubinion (2), AJ Green (1) vs. Kansas, 2022 |
| Had four players rush for touchdownsSanders (2), Jeffe | rson (1), Green (1), Dubinion (1) vs. S. Carolina, 2022 |
| Had a run of 80+ yards | Trelon Smith at Florida, 2020 (83) |
| Had a run of 70+ yards | Raheim Sanders at Auburn, 2022 (76) |
| Had a run of 60+ yards | Raheim Sanders vs. Ole Miss, 2022 (68) |
| Had a run of 50+ yards: | AJ Green vs. BYU, 2023 (55) |
| Had 2 TD runs of 50+ yards | . Rakeem Boyd vs. Western Kentucky, 2019 (86, 76) |
| Had multiple players with a run of 50+ yards: Rawleigh Williams | III (72) & Devwah Whaley (50) at Mississippi State, 2016 |
| | |

PASSING

| Passed for 500+ yards: | |
|---|--|
| Passed for 450+ yards: | |
| Passed for 400+ yards: | Austin Allen vs. Alabama, 2016 (400) |
| Passed for 350+ yards | |
| Passed for 300+ yards: | |
| Passed for 250+ yards | |
| Passed for 200+ yards: | |
| Attempted 50+ passes: | Nick Starkel vs. San Jose State, 2019 (50) |
| Attempted 45+ passes: | Nick Starkel vs. San Jose State, 2019 (50) |
| Attempted 35+ passes: | KJ Jefferson vs. BYU, 2023 (35) |
| Attempted 30+ passes | KJ Jefferson at LSU, 2023 (31) |
| Completed 25+ passes | |
| Completed 20+ passes: | |
| Threw 5+ touchdown passes: | |
| Threw 4+ touchdown passes: | |
| Threw 3+ touchdown passes: | KJ Jefferson at LSU, 2023 (3) |
| Threw 2+ touchdown passes: | KJ Jefferson at LSU, 2023 (3) |
| Threw 2+ touchdown passes in consecutive games: | |
| | at Missouri, 2022 (2) |
| | |
| | vs. Western Carolina, 2023 (3) |
| | |
| Threw 5+ interceptions: | |
| Threw 4+ interceptions: | |
| Threw 3+ interceptions: | |
| Completed pass for 90+ yards: | |
| Completed pass for 80+ yards: | |
| Completed pass for 70+ yards: | |
| Completed pass for 60+ yards: | |
| Completed pass for 50+ yards: | KJ Jefferson at LSU, 2023 (59) |

RECEIVING

| Caught 10+ passes: | Treylon Burks at Missouri, 2020 (10) |
|--|---|
| Caught 9+ passes: | Andrew Armstrong vs. BYU, 2023 (9) |
| Caught 8+ passes: | Andrew Armstrong vs. BYU, 2023 (9) |
| Caught 7+ passes: | Andrew Armstrong vs. BYU, 2023 (9) |
| Caught 10+ passes in consecutive games: | Cobi Hamilton vs. Tulsa, 2012 (11) |
| | vs. Ole Miss, 2012 (12) |
| Had 300+ yards receiving: | Cobi Hamilton vs. Rutgers, 2012 (303) |
| Had 200+ yards receiving: | Treylon Burks at Missouri, 2020 (206) |
| Had 175+ yards receiving: | Treylon Burks at Alabama, 2021 (179) |
| Had 150+ yards receiving: | Treylon Burks at Alabama, 2021 (179) |
| Had 100+ yards receiving: | Luke Hasz vs. LSU, 2023 (116) |
| Had 100+ yards receiving in consecutive games: | Treylon Burks at Alabama, 2021 (179) |
| | vs. Missouri, 2021 (129) |
| Had 100+ yards receiving (tight end): | Luke Hasz at LSU, 2023 (116) |
| Caught 3+ TD passes: | Matt Landers at BYU, 2022 (3) |
| Caught 2+ TD passes: | Luke Hasz at LSU, 2023 (2) |
| Caught 2+ TD passes (tight end): | Luke Hasz at LSU, 2023 (2) |
| 2+ tight ends caught TD passes: Hunter Her | nry (2) & Jeremy Sprinkle (3) vs. Mississippi State, 2015 |

TOTAL OFFENSE

| Had 450+ yards total offense: | Tyler Wilson vs. Texas A&M, 2011 (481) |
|---|---|
| Had 400+ yards total offense: | KJ Jefferson vs. Kansas, 2022 (417) |
| Had 350+ yards total offense: | KJ Jefferson vs. Kansas, 2022 (417) |
| Had 300+ yards total offense: | |
| Had 100 yards both passing and rushing:KJ Jefferson vs. | . Kansas, 2022 (287 passing, 130 rushing) |
| | |

SCORING

| Accounted for 6+ touchdowns | KJ Jefferson at Ole Miss, 2021 (6) |
|---------------------------------------|--|
| Accounted for 5+ touchdowns | |
| Accounted for 4+ touchdowns: | KJ Jefferson vs. Western Carolina, 2023 (4) |
| Accounted for 3+ touchdowns: | KJ Jefferson at LSU, 2023 (3) |
| Scored 4+ touchdowns: | Rawleigh Williams III at Mississippi State, 2016 (5) |
| Scored 3+ touchdowns: | Raheim Sanders vs. Ole Miss, 2022 (3) |
| Scored 2+ touchdowns: | Luke Hasz at LSU, 2023 (2) |
| Multiple players score 2+ touchdowns: | KJ Jefferson (2), Rashod Dubinion (2) vs. Kansas, 2022 |

DEFENSE

| Intercepted 3+ passes: | Hudson Clark vs. Ole Miss, 2020 (3) |
|--|---|
| Intercepted 2+ passes: | Jalen Catalon vs. Rice, 2021 (2) |
| Intercepted passes in consecutive games: | Dwight McGlothern vs. Kansas, 2022 (1) |
| | |
| Recovered 2+ fumbles: | |
| Forced 2+ fumbles: | Drew Sanders vs. South Carolina, 2022 (2) |
| Recorded 5+ sacks: | Wayne Martin vs. Ole Miss, 1988 (5.0) |
| Recorded 3+ sacks: | Chris Smith vs. Southern Miss, 2013 (3.0-22) |
| Recorded 2+ sacks: | Chris Paul Jr., vs. LSU, 2022 (2.0) |
| Recorded 5+ tackles for loss: | |
| Recorded 3+ tackles for loss | Landon Jackson vs. BYU, 2023 (3.0-13) |
| Recorded 20+ tackles: | Bumper Pool at Mississippi State, 2020 (20) |
| Recorded 10+ tackles: | Jaheim Thomas at LSU, 2023 (13) |
| Recorded 10+ tackles in back-to-back games:Jahei | m Thomas, vs. Kent St., vs. BYU, at LSU 2023 (12,10,13) |
| Recorded 10+ tackles in three straight games: | Jaheim Thomas vs. Kent State, 2023 (12) |
| | vs. BYU, 2023 (10) |
| | at LSU, 2023 (13) |
| Recorded 15+ tackles in back-to-back games: | Grant Morgan (2020) at Florida (15) |
| | vs. LSU (19) |
| Recorded 15+ tackles two+ times in one season: | |
| | vs. Ole Miss (19) |
| | at Florida (15) |
| Returned an interception for a touchdown: | Antonio Grier (25) vs. Kent State, 2023 |
| Returned a fumble for a touchdown: | |
| | |

SPECIAL TEAMS

| Returned a Kickoff for a TD | De'Vion Warren vs. Auburn, 2017 (100 yards) |
|------------------------------------|---|
| Returned a Punt for a TD. | Isaiah Sategna vs. BYU, 2023 (88 yards) |
| Scored 10+ points kicking: | Cam Little at LSU, 2023 (11) |
| Made 5+ field goals: | |
| Made 4+ field goals: | Cam Little vs. Texas, 2021 (4) |
| Made two field goals of 50+ yards: | Steve Little vs. Oklahoma State, 1976 (53 & 57) |
| Made one field goal of 50+ yards: | Cam Little vs. Liberty, 2022 (50) |
| Kicked a punt of 70+ yards: | |
| Kicked a punt of 60+ yards: | |
| Punted 10+ times | |
| Totaled 175+ kick return yards: | DeCori Birmingham vs. Alabama, 2002 (197) |
| Totaled 150+ kick return yards: | Dennis Johnson at Texas, 2008 (150) |
| Totaled 100+ kick return yards: | Treylon Burks vs. Mississippi State, 2019 (134) |
| Totaled 100+ punt return yards: | Bryce Stephens vs. Missouri State, 2022 (105) |
| Totaled 50+ punt return yards: | Isaiah Sategna vs. BYU, 2023 (95) |
| | |

THE LAST TIME AN OPPONENT

RUSHING

| Had 500+ yards rushing: | at Auburn, 2016 (543) |
|---------------------------|---------------------------------|
| Had 400+ yards rushing: | Ole Miss, 2022 (463) |
| Had 300+ yards rushing: | Ole Miss, 2022 (463) |
| Had 200+ yards rushing: | at Missouri, 2022 (226) |
| Had 70+ rushing attempts: | at Mississippi State, 2010 (70) |
| Had 60+ rushing attempts: | Missouri, 2017 (60) |
| Had 50+ rushing attempts: | 0le Miss, 2022 (53) |
| Had 7+ rushing TDs: | at Auburn, 2016 (7) |
| Had 6+ rushing TDs: | Alabama, 2020 (6) |
| Had 5+ rushing TDs: | Alabama, 2022 (5) |
| Had 4+ rushing TDs: | Alabama, 2022 (5) |

PASSING

| Had 500+ yards passing: | vs. Kansas, 2022 (544) |
|---------------------------|---------------------------------|
| Had 400+ yards passing: | vs. Kansas, 2022 (544) |
| Had 300+ yards passing: | at LSU, 2023 (320) |
| Had 200+ yards passing: | at LSU, 2023 (320) |
| Had 60+ pass attempts: | at Mississippi State, 2020 (60) |
| Had 50+ pass attempts: | vs. Kansas, 2022 (56) |
| Had 40+ pass attempts: | vs. Western Carolina, 2023 (40) |
| Had 30+ pass attempts: | vs. Western Carolina, 2023 (40) |
| Had 40+ pass completions: | at Mississippi State, 2020 (43) |
| Had 30+ pass completions: | vs. Kansas, 2022 (37) |
| Had 25+ pass completions: | vs. Western Carolina, 2023 (25) |
| Had 20+ pass completions: | at LSU, 2023 (20) |
| Had 6+ passing TDs: | |
| Had 5+ passing TDs: | |
| Had 4+ passing TDs: | at LSU, 2023 (4) |
| Had 3+ passing TDs: | at LSU, 2023 (4) |
| | |

RECEIVING

| Had two players with 100-yards receiving in a game: | at LSU, 2023 |
|---|--|
| | (Brian Thomas Jr 133, Malik Nabers - 130) |
| Had 4+ players catch 5+ passes: | at Missouri, 2020 |
| (Keke Chism - 6 | 5, B. Banister 6, Damon Hazelton - 5, Tauski Dove - 5) |
| Had 3+ players catch 5+ passes: | vs. Kansas, 2022 |
| (Luke (| Grimm - 10, Lawrence Arnold - 8, Mason Fairchild - 6) |
| Had 10+ players catch a pass | vs. Western Carolina, 2023 (12) |
| Had 8+ players catch a pass | vs. Western Carolina, 2023 (12) |
| | |

TOTAL OFFENSE

| Had 700+ yards total offense: | Ole Miss, 2022 (703) |
|-------------------------------|-------------------------|
| Had 650+ yards total offense: | Ole Miss, 2022 (703) |
| Had 600+ yards total offense: | vs. Kansas, 2022 (603) |
| Had 550+ yards total offense: | vs. Kansas, 2022 (603) |
| Had 500+ yards total offense: | at LSU, 2023 (509) |
| Had 400+ yards total offense: | at LSU, 2023 (509) |
| Had 100+ plays total offense: | at Missouri, 2017 (102) |
| Had 90+ plays total offense: | vs. Kansas, 2022 (90) |
| Had 80+ plays total offense: | vs. Kansas, 2022 (90) |
| Had 75+ plays total offense: | vs. Kansas, 2022 (90) |

SCORING

| Scored 70+ points: | at Southern California, 2005 (70) |
|--|-----------------------------------|
| Scored 60+ points: | at Florida, 2020 (63) |
| Scored 50+ points: | vs. Kansas, 2022 (53) |
| Scored 40+ points: | vs. Kansas, 2022 (53) |
| Scored 30+ points: | at LSU, 2023 (34) |
| Scored a two-point conversion rushing: | at Alabama, 2021 |
| Scored a two-point conversion passing: | vs. Kansas, 2022 |
| Failed on a two-point conversion attempt | vs. Kansas, 2022 |

TURNOVERS

| TORROTERO | |
|---|------------------------------------|
| Had 5+ fumbles: | Eastern Illinois, 2018 (6, lost 5) |
| Had 4+ fumbles lost: | Eastern Illinois, 2018 (5) |
| Had 3+ fumbles lost: | Eastern Illinois, 2018 (5) |
| Committed 7+ turnovers: | Ole Miss, 2020 (7) |
| Committed 6+ turnovers: | Ole Miss, 2020 (7) |
| Committed 5+ turnovers: | |
| Intercepted 8+ Arkansas passes: | at SMU, 1951 (8) |
| Intercepted 7+ Arkansas passes: | |
| Intercepted 6+ Arkansas passes: | North Texas, 2018 (6) |
| Intercepted 5+ Arkansas passes: | San Jose State, 2019 (5) |
| Intercepted 4+ Arkansas passes: | |
| Intercepted 3+ Arkansas passes: | Georgia, 2020 (3) |
| Returned an interception for a touchdown: | Georgia, 2020 |
| Returned a fumble for a touchdown: | vs. Texas A&M, 2022 |
| | |

DEFENSE

| Held Arkansas to 10 or fewer first downs: | at Georgia, 2021 (9) |
|---|--------------------------------------|
| Recorded 9+ sacks: | vs. Oklahoma, 2001 (9.0-55) |
| Recorded 8+ sacks: | Alabama, 2020 (8.0-49) |
| Recorded 7+ sacks: | Missouri, 2022 (7.0-36) |
| Recorded 6+ sacks: | Missouri, 2022 (7.0-36) |
| Recorded 5+ sacks: | Missouri, 2022 (7.0-36) |
| Scored a safety | Georgia, 2020 |
| Held Arkansas to 50 or fewer yards rushing: | LSU, 2018 (16) |
| Held Arkansas to 25 or fewer yards rushing: | LSU, 2018 (16) |
| Held Arkansas to 100 or fewer yards passing: | vs. Penn State, 2022 (98) |
| Held Arkansas to 50 or fewer yards passing: | South Carolina, 2013 (30) |
| Held Arkansas to 300 or less yards total offense: | LSU, 2022 (249) |
| Held Arkansas to 200 or less yards total offense: | Georgia, 2021 (162) |
| Held Arkansas to 100 or fewer yards both rushing & passing: | Georgia, 2021 (Rush - 75, Pass - 87) |
| | |

SPECIAL TEAMS

| Returned a punt for a TD: | Alabama, 2020 |
|---------------------------------------|-----------------------------|
| Returned a kickoff for a TD: | vs. Texas A&M, 2018 |
| Punted 10+ times | Georgia Southern, 2021 (10) |
| Punted 10+ times in consecutive games | North Texas, 2007 (10) |
| - | Chattanooga, 2007 (12) |
| Did not punt: | Alabama, 2018 |
| Missed a kicking PAT: | at BYU, 2022 |
| Missed two kicking PATs: | at LSU, 2017 |
| Blocked a field goal: | LSU, 2020 |
| Blocked a punt: | at Missouri, 2022 |
| | |

MISCELLANEOUS

| Had 30+ first downs: | | vs. Kansas, 2022 (31) |
|-----------------------------|---|---|
| Had 10+ penalties: | | Missouri, 2022 (10) |
| Had 100+ yards in penalties | | Ole Miss, 2022 (116) |
| Had 35+ minutes of possess | sion time: | at Mississippi State, 2022 (35:41) |
| Had 40+ minutes of possess | sion time: | LSU, 2020 (41:43) |
| Had two 100-yard rushers a | nd one 100-yard receiver: | Ole Miss, 2022 |
| (Quinst | non Judkins - 214 rushing, Zach Evans - | 207 rushing & Malik Heath - 140 receiving) |
| Had one 100-yard rusher an | d one 100-yard receiver: | at Missouri, 2021 |
| | (Brady Cook - 138 | 3 rushing & Dominic Lovett - 130 receiving) |
| Had one 100-yard rusher an | d two 100-yard receivers: | at Alabama, 2021 |
| (Brian Robinson | Jr 122 rushing, Jameson Williams - 190 | D receiving & John Metchie - 173 receiving) |
| | | |



LAST TIME AN INDIVIDUAL OPPONENT ...

INDIVIDUAL RUSHING

| Rushed 40+ times: | Tyler Badie (41), Missouri (2021) |
|---------------------------|---|
| Rushed 35+ times: | Tyler Badie (41), Missouri (2021) |
| Rushed 30+ times: | Tyler Badie (41), Missouri (2021) |
| Rushed for 200+ yards: | Quinshon Judkins (214), Zach Evans (207), Ole Miss (2022) |
| Rushed for 175+ yards: | Quinshon Judkins (214), Zach Evans (207), Ole Miss (2022) |
| Rushed for 150+ yards: | Quinshon Judkins (214), Zach Evans (207), Ole Miss (2022) |
| Rushed for 125+ yards: | Brady Cook (138), at Missouri (2022) |
| Rushed for 100+ yards: | Brady Cook (138), at Missouri (2022) |
| Rushed for 4+ touchdowns: | Nick Fitzgerald (4), Mississippi State (2016) |
| Rushed for 3+ touchdowns: | |
| Had a run of 80+ yards: | Justin Tomlin (76), Georgia Southern (2021) |
| Had a run of 70+ yards: | Jahmyr Gibbs (76, 72), Jalen Milroe (77), Alabama (2022) |
| Had a run of 60+ yards: | Quinshon Judkins (60), Ole Miss (2022) |
| Had a run of 50+ yards: | Quinshon Judkins (60), Ole Miss (2022) |
| | |

INDIVIDUAL PASSING

| Passed for 500+ yards: | Jalon Daniels (544), vs. Kansas (2022) |
|---------------------------------|---|
| Passed for 450+ yards: | Jalon Daniels (544), vs. Kansas (2022) |
| Passed for 400+ yards: | Jalon Daniels (544), vs. Kansas (2022) |
| Passed for 300+ yards: | Jayden Daniels (320), at LSU (2023) |
| Attempted 60+ passes: | Kolton Browning (67), Louisiana-Monroe (2012) |
| Attempted 50+ passes: | Jalon Daniels (55), vs. Kansas (2022) |
| Attempted 40+ passes: | Jalon Daniels (55), vs. Kansas (2022) |
| Completed 40+ passes: | |
| Completed 30+ passes: | Jalon Daniels (37), vs. Kansas (2022) |
| Completed 20+ passes: | Jayden Daniels (20), at LSU (2023) |
| Threw 6+ touchdown passes: | Kyle Trask (6), at Florida (2020) |
| Threw 5+ touchdown passes: | Jalon Daniels (5), vs. Kansas (2022) |
| Threw 4+ touchdown passes: | Jayden Daniels (4), at LSU (2023) |
| Threw 3+ touchdown passes: | Jayden Daniels (4), at LSU (2023) |
| Completed a pass for 90+ yards: | Trevor Knight (92), Texas A&M (2016) |
| Completed a pass for 80+ yards: | |
| Completed a pass for 70+ yards: | Bryce Young (79), at Alabama (2021) |
| Completed a pass for 60+ yards: | Spencer Rattler (64), South Carolina (2022) |
| | |

INDIVIDUAL RECEIVING

| Caught 15+ passes: | |
|---------------------------|---|
| Caught 10+ passes: | Luke Grimm (10), vs. Kansas (2022) |
| Caught 7+ passes: | |
| Had 200+ yards receiving: | Jamayel Smith (208), Mississippi State (2007) |
| Had 150+ yards receiving: | Luke Grimm (167), vs. Kansas (2022) |
| Had 100+ yards receiving: | Brian Thomas Jr. (133), Malik Nabers (130), at LSU (2023) |
| Caught 3+ TD passes: | Jameson Williams (3), at Alabama (2021) |
| Caught 2+ TD passes: | Brian Thomas Jr. (2), Malik Nabers (2), at LSU (2023) |
| | |

INDIVIDUAL TOTAL OFFENSE

| Had 500+ yards total offense: | .Jalon Daniels (565; Pass - 544, Rush - 21), vs. Kansas (2022) |
|---|--|
| Had 400+ yards total offense: | .Jalon Daniels (565; Pass - 544, Rush - 21), vs. Kansas (2022) |
| Had 300+ yards total offense: | Jayden Daniels (356; Pass - 320, Rush - 36), at LSU (2023) |
| Had 100 yards both passing and rushing: | Brady Cook (380; Pass - 242, Rush - 138), at Auburn (2022) |

INDIVIDUAL SCORING

| Accounted for 6+ touchdowns: | Jalon Daniels vs. Kansas, 2022 (6) |
|------------------------------|------------------------------------|
| Accounted for 5+ touchdowns: | Jalon Daniels vs. Kansas, 2022 (6) |
| Accounted for 4+ touchdowns: | Jayden Daniels at LSU, 2022 (4) |
| Scored 4+ touchdowns: | Peyton Barber, Auburn, 2015 (4) |
| Scored 3+ touchdowns: | Puka Nacua, at BYU, 2021 (3) |

INDIVIDUAL DEFENSE

| Intercepted 3+ passes: | Minkah Fitzpatrick (3), Alabama (2016) |
|--|--|
| Intercepted 2+ passes: | Richard LeCounte (2), Georgia (2020) |
| Recorded 3+ sacks: | Harold Perkins (3.0), vs. LSU (2022) |
| Recorded 2+ sacks: Isaiah McGuire (2.0 |), Martez Manuel (2.0), at Missouri (2022) |

SPECIAL TEAMS

| Kicked 5+ field goals: | Harrison Mevis (5-5), at Missouri (2020) |
|--------------------------|---|
| Kicked 4+ field goals: | Wyatt Bryan (4-4), at Colorado State (2018) |
| Returned a punt for a TD | DaVonta Smith, Alabama (2020) |
| Returned a kick for a TD | Jashaun Corbin, vs. Texas A&M (2018) |

ARKANSAS BIG PLAYS FROM SCRIMMAGE

| | Rushi | ng | | | | Passi | ng | | | |
|------------------|-------|-------|-------|-------|-----|-------|-------|-------|-------|-----|
| Opponent | 10-19 | 20-29 | 30-39 | 40-49 | 50+ | 15-19 | 20-29 | 30-39 | 40-49 | 50+ |
| Western Carolina | 2 | 0 | 0 | 0 | 0 | 2 | 2 | 1 | 0 | 1 |
| Kent State | 1 | 1 | 0 | 0 | 0 | 0 | 0 | 2 | 0 | 0 |
| 3YU | 5 | 0 | 0 | 0 | 1 | 3 | 2 | 1 | 0 | 0 |
| t LSU | 4 | 1 | 0 | 0 | 0 | 2 | 2 | 2 | 0 | 1 |
| s. Texas A&M | | | | | | | | | | |
| Ole Miss | | | | | | | | | | |
| Alabama | | | | | | | | | | |
| ssissippi State | | | | | | | | | | |
| Florida | | | | | | | | | | |
| uburn | | | | | | | | | | |
| U | | | | | | | | | | |
| issouri | | | | | | | | | | |
| otals | 12 | 2 | 0 | 0 | 1 | 7 | 6 | 6 | 0 | 2 |

OPPONENT BIG PLAYS FROM SCRIMMAGE

| | Rushi | ing | | | | Passi | ng | | | |
|-------------------|-------|-------|-------|-------|-----|-------|-------|-------|-------|-----|
| Opponent | 10-19 | 20-29 | 30-39 | 40-49 | 50+ | 15-19 | 20-29 | 30-39 | 40-49 | 50+ |
| Western Carolina | 1 | 1 | 0 | 0 | 0 | 2 | 3 | 0 | 1 | 0 |
| Kent State | 2 | 0 | 0 | 0 | 0 | 1 | 1 | 2 | 0 | 0 |
| BYU | 1 | 0 | 0 | 1 | 0 | 1 | 2 | 2 | 0 | 0 |
| at LSU | 4 | 1 | 0 | 1 | 0 | 1 | 4 | 1 | 2 | 0 |
| vs. Texas A&M | | | | | | | | | | |
| at Ole Miss | | | | | | | | | | |
| at Alabama | | | | | | | | | | |
| Mississippi State | | | | | | | | | | |
| at Florida | | | | | | | | | | |
| Auburn | | | | | | | | | | |
| FIU | | | | | | | | | | |
| Missouri | | | | | | | | | | |
| Totals | 4 | 1 | 0 | 1 | 0 | 5 | 10 | 5 | 3 | 0 |

FIRST DOWN GAME LOG

| | | Arkansas | | | | | Opponents | | |
|-------------------|------|----------|---------|-------|-------------------|------|-----------|---------|-------|
| Opponent | Rush | Pass | Penalty | Total | Opponent | Rush | Pass | Penalty | Total |
| Western Carolina | 8 | 13 | 1 | 22 | Western Carolina | 3 | 10 | 5 | 18 |
| Kent State | 11 | 6 | 2 | 19 | Kent State | 4 | 8 | 2 | 14 |
| BYU | 9 | 11 | 1 | 21 | BYU | 4 | 10 | 3 | 17 |
| at LSU | 9 | 13 | 3 | 25 | at LSU | 9 | 14 | 3 | 26 |
| vs. Texas A&M | | | | | vs. Texas A&M | | | | |
| at Ole Miss | | | | | at Ole Miss | | | | |
| at Alabama | | | | | at Alabama | | | | |
| Mississippi State | | | | | Mississippi State | | | | |
| at Florida | | | | | at Florida | | | | |
| Auburn | | | | | Auburn | | | | |
| FIU | | | | | FIU | | | | |
| Missouri | | | | | Missouri | | | | |
| TOTAL | 37 | 43 | 7 | 87 | TOTAL | 20 | 42 | 13 | 75 |

TURNOVER CHART

| | | Takeaways | | | 1 | Giveaways | | | |
|-------------------|---------|---------------|-------|---------|---------|---------------|-------|------------|--------|
| Opponent | Fumbles | Interceptions | Total | Pts Off | Fumbles | Interceptions | Total | Points Off | Margin |
| Western Carolina | 1 | 4 | 5 | 28 | 0 | 0 | 0 | 0 | +5 |
| Kent State | 0 | 1 | 1 | 7 | 0 | 0 | 0 | 0 | +1 |
| BYU | 1 | 0 | 1 | 3 | 1 | 1 | 2 | 7 | -1 |
| at LSU | 0 | 1 | 1 | 0 | 0 | 2 | 2 | 0 | -1 |
| vs. Texas A&M | | | | | | | | | |
| at Ole Miss | | | | | | | | | |
| at Alabama | | | | | | | | | |
| Mississippi State | | | | | | | | | |
| at Florida | | | | | | | | | |
| Auburn | | | | | | | | | |
| FIU | | | | | | | | | |
| Missouri | | | | | | | | | |
| TOTAL | 2 | 6 | 8 | 38 | 1 | 3 | 4 | 7 | +4 |
| | | | | | | | | | |

DRIVE SUPERLATIVES

Longest Drive By No. of Plays By No. of Yards By Time of Possession

Shortest Drive

By No. of Plays By No. of Yards By Time of Possession 8:16 (15 plays, 53 yards) at LSU, FG Arkansas 1 3x (0 yards, 0:04) at LSU, interception -12 (3 plays, 2:04) vs. Kent State, punt 0:04 (1 play, 0 yards) at LSU, interception

15 2x (53 yards, 8:16) at LSU, FG

Arkansas

91 (12 plays, 6:28) vs. Kent State, TD

75 yards 4x (10 plays, 4:28) at LSU, TD 6:52 (11 plays, 51 yards) vs. Kent State, FG

Opponents

Opponents

1 5x last (20 yards, 0:10) vs. BYU, TD -16 (3 plays, 0:49) vs. Kent State, punt 0:08 (1 play, 0 yards) vs. Kent State, interception

13 plays (60 yards, 4:19) vs. Western Carolina, FG

| Scoring Drive Breakdown | | | | | | |
|-------------------------|------|------|------|------|--|--|
| | ARKA | NSAS | 0PP0 | NENT | | |
| Yardage | TD | FG | TD | FG | | |
| No drive | 3 | - | - | - | | |
| Neg. Yards | - | - | - | - | | |
| 0-9 | - | - | - | - | | |
| 10-19 | - | - | - | - | | |
| 20-29 | - | - | 1 | 1 | | |
| 30-39 | 2 | 1 | - | - | | |
| 40-49 | 3 | - | 1 | - | | |
| 50-59 | 1 | 2 | 2 | 2 | | |
| 60-69 | 1 | - | 1 | 2 | | |
| 70-79 | 8 | 1 | 5 | 1 | | |
| 80-89 | | - | - | - | | |
| 90-99 | 1 | - | - | - | | |
| TOTALS | 19 | 4 | 10 | 6 | | |

| | Gam | e-Ope | ening | Drives | | | |
|---------------|-----|-------|-------|--------|---------|-----|--|
| | AF | KANS | AS | 0 | OPPONEN | | |
| OPP | PTS | 1STS | YDS | PTS | 1STS | YDS | |
| W. Carolina | 7 | 0 | 79 | 0 | 0 | 6 | |
| Kent State | 0 | 0 | 6 | 0 | 1 | 13 | |
| BYU | 7 | 2 | 75 | 0 | 0 | -1 | |
| at LSU | 0 | 0 | 8 | 0 | 0 | 6 | |
| vs. Texas A&M | | | | | | | |
| at Ole Miss | | | | | | | |
| at Alabama | | | | | | | |
| Miss. State | | | | | | | |
| at Florida | | | | | | | |
| Auburn | | | | | | | |
| FIU | | | | | | | |
| Missouri | | | | | | | |
| TOTALS | 14 | 2 | 168 | 0 | 1 | 24 | |

| See | Second Half-Opening Drives | | | | | |
|---------------|----------------------------|------|-----|--------------|--|--|
| | ARKANSAS | | | | | |
| OPP | PTS | 1STS | YDS | PTS 1STS YDS | | |
| W. Carolina | 0 | 0 | -7 | 7 2 53 | | |
| Kent State | 0 | 0 | 7 | 0 0 -16 | | |
| BYU | 7 | 3 | 53 | 0 0 -2 | | |
| at LSU | 3 | 5 | 53 | 7 3 75 | | |
| vs. Texas A&M | | | | | | |
| at Ole Miss | | | | | | |
| at Alabama | | | | | | |
| Miss. State | | | | | | |
| at Florida | | | | | | |
| Auburn | | | | | | |
| FIU | | | | | | |
| Missouri | | | | | | |
| TOTALS | 10 | 8 | 106 | 14 5 110 | | |

| | Three & Out Drives | |
|-------------------|---------------------|---------------------|
| | ARKANSAS | OPPONENT |
| | THREE-&-OUTS/DRIVES | THREE-&-OUTS/DRIVES |
| Western Carolina | 2/12 (16.7%) | 3/13 (23.1%) |
| Kent State | 2/9 (22.2%) | 2/9 (22.2%) |
| BYU | 4/15 (26.7%) | 5/15 (33.3%) |
| at LSU | 1/10 (10.0%) | 1/9 (11.1%) |
| vs. Texas A&M | - (%) | - (%) |
| at Ole Miss | - (%) | - (%) |
| at Alabama | - (%) | - (%) |
| Mississippi State | - (%) | - (%) |
| at Florida | - (%) | - (%) |
| Auburn | - (%) | - (%) |
| FIU | - (%) | - (%) |
| Missouri | - (%) | - (%) |
| TOTALS | 9/46 (19.6%) | 11/46 (23.9%) |

| NEE | | IZMOW | INFO |
|------|-----|-------|------|
| INCE | טוע | KNOW | |

| Opponent | Captains | Length | Coin Toss | Kick/Receive | Helmet/Jersey/Pants | Attendance | 1st Poss. | Opp. 1st Poss. | Result |
|-------------------|---------------------------------------|--------|-----------|--------------|----------------------------|------------|-----------|----------------|----------|
| Western Carolina | Jackson, Jeffcoat, Jefferson, Sanders | 3:22 | ARK | KICK | Cardinal/Cardinal/White | 44,397 | TD | PUNT | W, 56-13 |
| Kent State | Jackson, Jeffcoat, Jefferson, Latham | 2:45 | ARK | KICK | Cardinal/Cardinal/White | 73,173 | PUNT | PUNT | W, 28-6 |
| BYU | Jackson, Jeffcoat, Jefferson, Latham | 3:39 | BYU | RECEIVE | Cardinal/Cardinal/White | 74,821 | TD | PUNT | L, 38-31 |
| at LSU | Jackson, Jeffcoat, Jefferson, Little | 3:19 | LSU | RECEIVE | Cardinal/Cardinal/Cardinal | 99,648 | PUNT | PUNT | L, 34-31 |
| vs. Texas A&M | | | | | | | | | |
| at Ole Miss | | | | | | | | | |
| at Alabama | | | | | | | | | |
| Mississippi State | | | | | | | | | |
| at Florida | | | | | | | | | |
| Auburn | | | | | | | | | |
| FIU | | | | | | | | | |
| Missouri | | | | | | | | | |

ARKANSAS DRIVE CHARTS

| 000 | | | | |
|------|---------|-------|-------|------|
| 0660 |)NENT 🛛 | DRIVI | E CH/ | ARTS |

| | ARI | KANSAS I | DRIVE C | HARIS | |
|---|--|--|--|---|--|
| Western | Carolina | | | | |
| Qtr. | Time | Start | PI-Yds | тор | Result |
| 1st | 13:39 | ARK21 | 2-79 | 00:36 | *TOUCHDOWN |
| 1st | 12:06 | WCU47 | 7-47 | 03:26 | *TOUCHDOWN |
| 1st | 06:49 | ARK18 | 4-9 | 02:28 | punt |
| 1st | 03:10 | WCU31 | 1-31 | 00:07 | *TOUCHDOWN |
| 1st | 00:15 | ARK25 | 6-14 | 03:16 | punt |
| 2nd | 07:30 | ARK06 | 3-4 | 01:30 | punt |
| 2nd | 05:14 | WCU32 | 5-32 | 02:18 | *TOUCHDOWN |
| 2nd | 02:44 | WCU47 | 8-47 | 02:44 | *TOUCHDOWN |
| 3rd | 14:50 | ARK09 | 3-(-7) | 01:39 | punt |
| 3rd | 10:52 | ARK31 | 9-69 | 04:39 | *TOUCHDOWN |
| 3rd | 01:34 | ARK25 | 6-16 | 02:36 | punt |
| 4th | 11:46 | WCU48 | 7-48 | 03:51 | *TOUCHDOWN |
| | | | | | |
| Kent Sta | te | | | | |
| Qtr. | Time | Start | PI-Yds | ТОР | Result |
| 1st | 11:37 | ARK29 | 3-6 | 01:21 | punt |
| 1st | 03:15 | ARK17 | 6-15 | 01:55 | punt |
| 2nd | 14:21 | ARK37 | 3-(-12) | 02:04 | punt |
| 2nd | 06:29 | ARK25 | 8-75 | 04:09 | *TOUCHDOWN |
| 2nd | 00:18 | ARK14 | 2-12 | 00:18 | end of half |
| 3rd | 15:00 | ARK25 | 4-7 | 01:53 | downs |
| 3rd | 12:18 | ARK09 | 12-91 | 06:28 | *TOUCHDOWN |
| 3rd | 03:10 | ARK27 | 15-73 | 07:54 | *TOUCHDOWN |
| 4th | 06:05 | ARK05 | 11-61 | 06:05 | end of game |
| | | | | | |
| BYU | | | | | |
| Qtr. | Time | Start | DI-Vdc | TOD | Result |
| | | Start | PI-Yds | TOP | |
| 1st | 15:00 | ARK25 | 4-75 | 01:39 | *TOUCHDOWN |
| 1st 1st | 15:00 10:37 | ARK25 ARK03 | 4-75 4-3 | 01:39 01:17 | *TOUCHDOWN punt |
| 1st 1st 1st | 15:00 10:37 08:28 | ARK25 ARK03 ARK25 | 4-75 4-3 3-6 | 01:39 01:17 01:19 | *TOUCHDOWN punt punt |
| 1st 1st 1st 1st | 15:00 10:37 08:28 06:49 | ARK25 ARK03 ARK25 ARK26 | 4-75 4-3 3-6 6-9 | 01:39 01:17 01:19 04:15 | *TOUCHDOWN punt punt punt |
| 1st 1st 1st 1st 1st | 15:00 10:37 08:28 06:49 02:24 | ARK25 ARK03 ARK25 ARK26 ARK25 | 4-75 4-3 3-6 6-9 3-0 | 01:39 01:17 01:19 04:15 01:10 | *TOUCHDOWN punt punt punt punt |
| 1st 1st 1st 1st 1st 2nd | 15:00 10:37 08:28 06:49 02:24 12:49 | ARK25 ARK03 ARK25 ARK26 ARK25 ARK28 | 4-75 4-3 3-6 6-9 3-0 3-7 | 01:39 01:17 01:19 04:15 01:10 01:53 | *TOUCHDOWN punt punt punt punt punt |
| 1st 1st 1st 1st 2nd 2nd | 15:00 10:37 08:28 06:49 02:24 12:49 07:15 | ARK25 ARK03 ARK25 ARK26 ARK25 ARK28 ARK28 | 4-75 4-3 3-6 6-9 3-0 3-7 10-70 | 01:39 01:17 01:19 04:15 01:10 01:53 05:32 | *TOUCHDOWN punt punt punt punt punt *TOUCHDOWN |
| 1st 1st 1st 1st 2nd 2nd 2nd | 15:00 10:37 08:28 06:49 02:24 12:49 07:15 01:34 | ARK25 ARK03 ARK25 ARK26 ARK25 ARK28 ARK28 ARK30 BYU44 | 4-75 4-3 3-6 6-9 3-0 3-7 10-70 5-36 | 01:39 01:17 01:19 04:15 01:10 01:53 05:32 01:34 | *TOUCHDOWN punt punt punt punt *TOUCHDOWN *FIELD GOAL |
| 1st 1st 1st 1st 2nd 2nd 2nd 2nd 3rd | 15:00 10:37 08:28 06:49 02:24 12:49 07:15 01:34 13:38 | ARK25 ARK03 ARK25 ARK26 ARK26 ARK25 ARK28 ARK30 BYU44 ARK47 | 4-75 4-3 3-6 6-9 3-0 3-7 10-70 5-36 4-53 | 01:39 01:17 01:19 04:15 01:10 01:53 05:32 01:34 01:57 | *TOUCHDOWN punt punt punt punt *TOUCHDOWN *FIELD GOAL *TOUCHDOWN |
| 1st 1st 1st 1st 2nd 2nd 2nd 3rd 3rd | 15:00 10:37 08:28 06:49 02:24 12:49 07:15 01:34 13:38 10:40 | ARK25 ARK03 ARK25 ARK26 ARK25 ARK28 ARK30 BYU44 ARK47 ARK28 | 4-75 4-3 3-6 6-9 3-0 3-7 10-70 5-36 4-53 7-22 | 01:39 01:17 01:19 04:15 01:10 01:53 05:32 01:34 01:57 03:26 | *TOUCHDOWN punt punt punt *TOUCHDOWN *FIELD GOAL *TOUCHDOWN downs |
| 1st 1st 1st 1st 1st 2nd 2nd 2nd 3rd 3rd 3rd | 15:00 10:37 08:28 06:49 02:24 12:49 07:15 01:34 13:38 10:40 04:36 | ARK25 ARK03 ARK25 ARK26 ARK25 ARK28 ARK30 BYU44 ARK47 ARK47 ARK28 ARK20 | 4-75 4-3 3-6 6-9 3-0 3-7 10-70 5-36 4-53 7-22 6-12 | 01:39 01:17 01:19 04:15 01:10 01:53 05:32 01:34 01:57 03:26 02:34 | *TOUCHDOWN punt punt punt *TOUCHDOWN *FIELD GOAL *TOUCHDOWN downs interception |
| 1st 1st 1st 1st 2nd 2nd 3rd | 15:00 10:37 08:28 06:49 02:24 12:49 07:15 01:34 13:38 10:40 04:36 01:46 | ARK25 ARK03 ARK25 ARK26 ARK25 ARK28 ARK30 BYU44 ARK47 ARK47 ARK28 ARK20 ARK29 | 4-75 4-3 3-6 6-9 3-0 3-7 10-70 5-36 4-53 7-22 6-12 7-40 | 01:39 01:17 01:19 04:15 01:10 01:53 05:32 01:34 01:57 03:26 02:34 04:00 | *TOUCHDOWN punt punt punt *TOUCHDOWN *FIELD GOAL *TOUCHDOWN downs interception missed fg |
| 1st 1st 1st 1st 2nd 2nd 2nd 3rd 4th | 15:00 10:37 08:28 06:49 02:24 12:49 07:15 01:34 13:38 10:40 04:36 01:46 08:00 | ARK25 ARK03 ARK25 ARK26 ARK25 ARK28 ARK30 BYU44 ARK47 ARK47 ARK28 ARK20 ARK29 ARK25 | 4-75 4-3 3-6 6-9 3-0 3-7 10-70 5-36 4-53 7-22 6-12 7-40 3-5 | 01:39 01:17 01:19 04:15 01:10 01:53 05:32 01:34 01:57 03:26 02:34 04:00 01:39 | *TOUCHDOWN punt punt punt *TOUCHDOWN *FIELD GOAL *TOUCHDOWN downs interception missed fg punt |
| 1st 1st 1st 1st 2nd 2nd 2nd 3rd 3rd 3rd 3rd 3rd 4th 4th | 15:00 10:37 08:28 06:49 02:24 12:49 07:15 01:34 13:38 10:40 04:36 01:46 08:00 04:31 | ARK25 ARK03 ARK25 ARK26 ARK25 ARK28 ARK30 BYU44 ARK47 ARK47 ARK28 ARK20 ARK29 ARK25 ARK39 | 4-75 4-3 3-6 6-9 3-0 3-7 10-70 5-36 4-53 7-22 6-12 7-40 3-5 3-(-1) | 01:39 01:17 01:19 04:15 01:10 01:53 05:32 01:34 01:57 03:26 02:34 04:00 01:39 00:42 | *TOUCHDOWN punt punt punt *TOUCHDOWN *TOUCHDOWN *TOUCHDOWN downs interception missed fg punt fumble |
| 1st 1st 1st 1st 2nd 2nd 2nd 3rd 4th | 15:00 10:37 08:28 06:49 02:24 12:49 07:15 01:34 13:38 10:40 04:36 01:46 08:00 | ARK25 ARK03 ARK25 ARK26 ARK25 ARK28 ARK30 BYU44 ARK47 ARK47 ARK28 ARK20 ARK29 ARK25 | 4-75 4-3 3-6 6-9 3-0 3-7 10-70 5-36 4-53 7-22 6-12 7-40 3-5 | 01:39 01:17 01:19 04:15 01:10 01:53 05:32 01:34 01:57 03:26 02:34 04:00 01:39 | *TOUCHDOWN punt punt punt *TOUCHDOWN *FIELD GOAL *TOUCHDOWN downs interception missed fg punt |
| 1st 1st 1st 1st 2nd 2nd 3rd 3rd 3rd 3rd 4th 4th | 15:00 10:37 08:28 06:49 02:24 12:49 07:15 01:34 13:38 10:40 04:36 01:46 08:00 04:31 | ARK25 ARK03 ARK25 ARK26 ARK25 ARK28 ARK30 BYU44 ARK47 ARK47 ARK28 ARK20 ARK29 ARK25 ARK39 | 4-75 4-3 3-6 6-9 3-0 3-7 10-70 5-36 4-53 7-22 6-12 7-40 3-5 3-(-1) | 01:39 01:17 01:19 04:15 01:10 01:53 05:32 01:34 01:57 03:26 02:34 04:00 01:39 00:42 | *TOUCHDOWN punt punt punt *TOUCHDOWN *TOUCHDOWN *TOUCHDOWN downs interception missed fg punt fumble |
| 1st 1st 1st 1st 2nd 2nd 2nd 2nd 3rd 3rd 3rd 4th 4th 4th 4th | 15:00 10:37 08:28 06:49 02:24 12:49 07:15 01:34 13:38 10:40 04:36 01:46 08:00 04:31 01:55 | ARK25 ARK03 ARK25 ARK26 ARK25 ARK28 ARK30 BYU44 ARK47 ARK28 ARK20 ARK29 ARK25 ARK29 ARK25 ARK39 ARK32 | 4-75 4-3 3-6 6-9 3-0 3-7 10-70 5-36 4-53 7-22 6-12 7-40 3-5 3-5 3-(-1) 8-37 | 01:39 01:17 01:19 04:15 01:10 01:53 05:32 01:34 01:57 03:26 02:34 04:00 01:39 00:42 01:55 | *TOUCHDOWN punt punt punt punt *TOUCHDOWN *FIELD GOAL *TOUCHDOWN downs interception missed fg punt fumble end of game |
| 1st 1st 1st 1st 2nd 2nd 3rd 3rd 3rd 3rd 4th 4 | 15:00 10:37 08:28 06:49 02:24 12:49 07:15 01:34 13:38 10:40 04:36 01:46 08:00 04:31 01:55 Time | ARK25 ARK03 ARK25 ARK26 ARK25 ARK28 ARK30 BYU44 ARK47 ARK28 ARK20 ARK29 ARK29 ARK25 ARK29 ARK25 ARK39 ARK32 | 4-75 4-3 3-6 6-9 3-0 3-7 10-70 5-36 4-53 7-22 6-12 7-40 3-5 3-(-1) 8-37 PI-Yds | 01:39 01:17 01:19 04:15 01:10 01:53 05:32 01:34 01:57 03:26 02:34 04:00 01:39 00:42 01:55 TOP | *TOUCHDOWN punt punt punt punt *TOUCHDOWN *FIELD GOAL *TOUCHDOWN downs interception missed fg punt fumble end of game Result |
| 1st 1st 1st 1st 2nd 2nd 2nd 2nd 3rd 3rd 3rd 3rd 4th 4th 4th at LSU Qtr. 1st | 15:00 10:37 08:28 06:49 02:24 12:49 07:15 01:34 13:38 10:40 04:36 01:46 08:00 04:31 01:55 Time 15:00 | ARK25 ARK03 ARK25 ARK26 ARK25 ARK28 ARK28 ARK30 BYU44 ARK47 ARK28 ARK27 ARK28 ARK29 ARK25 ARK25 ARK39 ARK32 Start ARK25 | 4-75 4-3 3-6 6-9 3-0 3-7 10-70 5-36 4-53 7-22 6-12 7-40 3-5 3-(-1) 8-37 PI-Yds 3-8 | 01:39 01:17 01:19 04:15 01:10 01:53 05:32 01:34 01:57 03:26 02:34 04:00 01:39 00:42 01:55 TOP 01:20 | *TOUCHDOWN punt punt punt punt *TOUCHDOWN *FIELD GOAL *TOUCHDOWN downs interception missed fg punt fumble end of game Result punt |
| 1st 1st 1st 1st 2nd 2nd 2nd 2nd 3rd 3rd 3rd 3rd 4th 4th 4th at LSU Qtr. 1st 1st | 15:00 10:37 08:28 06:49 02:24 12:49 07:15 01:34 13:38 10:40 04:36 01:46 08:00 04:31 01:55 Time 15:00 12:49 | ARK25 ARK03 ARK25 ARK26 ARK25 ARK28 ARK28 ARK30 BYU44 ARK47 ARK28 ARK27 ARK28 ARK29 ARK25 ARK39 ARK32 Start ARK25 ARK44 | 4-75 4-3 3-6 6-9 3-0 3-7 10-70 5-36 4-53 7-22 6-12 7-40 3-5 3-(-1) 8-37 PI-Yds 3-8 12-51 | 01:39 01:17 01:19 04:15 01:10 01:53 05:32 01:34 01:57 03:26 02:34 04:00 01:39 00:42 01:35 TOP 01:20 06:53 | *TOUCHDOWN punt punt punt *TOUCHDOWN *TIOUCHDOWN *FIELD GOAL *TOUCHDOWN downs interception missed fg punt fumble end of game Result punt *FIELD GOAL |
| 1st 1st 1st 1st 2nd 2nd 3rd 3rd 3rd 4th 4th 4th 1st | 15:00 10:37 08:28 06:49 02:24 12:49 07:15 01:34 13:38 10:40 04:36 01:46 08:00 04:31 01:55 Time 15:00 12:49 03:06 | ARK25 ARK03 ARK25 ARK26 ARK25 ARK28 ARK28 ARK30 BYU44 ARK47 ARK47 ARK28 ARK27 ARK28 ARK29 ARK29 ARK29 ARK39 ARK39 ARK32 Start ARK32 ARK44 ARK45 | 4-75 4-3 3-6 6-9 3-0 3-7 10-70 5-36 4-53 7-22 6-12 7-40 3-5 3-(-1) 8-37 PI-Yds 3-8 12-51 1-0 | 01:39 01:17 01:19 04:15 01:10 01:53 05:32 01:34 01:57 03:26 02:34 04:00 01:39 00:42 01:35 TOP 01:20 06:53 00:07 | *TOUCHDOWN punt punt punt *TOUCHDOWN *TOUCHDOWN *TOUCHDOWN downs interception missed fg punt fumble end of game Result punt *FIELD GOAL interception |
| 1st 1st 1st 1st 2nd 2nd 3rd 3rd 3rd 4th 4th 4th 1st 1 | 15:00 10:37 08:28 06:49 02:24 12:49 07:15 01:34 13:38 10:40 04:36 01:46 08:00 04:31 01:55 Time 15:00 12:49 03:06 13:24 | ARK25 ARK03 ARK25 ARK26 ARK25 ARK28 ARK30 BYU44 ARK47 ARK28 ARK20 ARK29 ARK29 ARK25 ARK39 ARK32 Start ARK32 ARK32 ARK44 ARK45 ARK45 ARK20 | 4-75 4-3 3-6 6-9 3-0 3-7 10-70 5-36 4-53 7-22 6-12 7-40 3-5 3-(-1) 8-37 PI-Yds 3-8 12-51 1-0 12-75 | 01:39 01:17 01:19 04:15 01:10 01:53 05:32 01:34 01:57 03:26 02:34 04:00 01:39 00:42 01:35 TOP 01:20 06:53 00:07 06:51 | *TOUCHDOWN punt punt punt punt punt *TOUCHDOWN *TILLD GOAL *TOUCHDOWN downs interception missed fg punt fumble end of game *TIELD GOAL *TIELD GOAL *TIELD GOAL interception *TIELD GOAL interception *TIELD GOAL |
| 1st 1st 1st 1st 2nd 2nd 3rd 3rd 3rd 4th 4th 4th 1st 1st 1st 1st 1st 1st 1st 1st 1st 2nd 2nd | 15:00 10:37 08:28 06:49 02:24 12:49 07:15 01:34 13:38 10:40 04:36 01:46 08:00 04:31 01:55 Time 15:00 12:49 03:06 13:24 04:02 | ARK25 ARK03 ARK25 ARK26 ARK25 ARK28 ARK30 BYU44 ARK47 ARK28 ARK20 ARK29 ARK29 ARK25 ARK39 ARK32 Start ARK32 ARK32 ARK44 ARK45 ARK45 ARK25 | 4-75 4-3 3-6 6-9 3-0 3-7 10-70 5-36 4-53 7-22 6-12 7-40 3-5 3-(-1) 8-37 PI-Yds 3-8 12-51 1-0 12-75 8-75 | 01:39 01:17 01:19 04:15 01:10 01:53 05:32 01:34 01:57 03:26 02:34 04:00 01:39 00:42 01:39 00:42 01:55 TOP 01:20 06:53 00:07 06:51 03:14 | *TOUCHDOWN punt punt punt punt punt *TOUCHDOWN *TILLD GOAL *TOUCHDOWN downs interception missed fg punt fumble end of game *TIELD GOAL *TIGUCHDOWN |
| 1st 1st 1st 1st 2nd 2nd 2nd 3rd 3rd 3rd 4th 4th 4th 1st 1st 1st 2nd | 15:00 10:37 08:28 06:49 02:24 12:49 07:15 01:34 13:38 10:40 04:36 01:46 08:00 04:31 01:55 Time 15:00 12:49 03:06 13:24 04:02 00:23 | ARK25 ARK03 ARK25 ARK26 ARK25 ARK28 ARK30 BYU44 ARK47 ARK28 ARK47 ARK28 ARK20 ARK29 ARK25 ARK39 ARK32 Start ARK32 ARK44 ARK45 ARK45 ARK45 ARK25 ARK25 ARK41 | 4-75 4-3 3-6 6-9 3-0 3-7 10-70 5-36 4-53 7-22 6-12 7-40 3-5 3-(-1) 8-37 PI-Yds 3-8 12-51 1-0 12-75 8-75 3-6 | 01:39 01:17 01:19 04:15 01:10 01:53 05:32 01:34 01:57 03:26 02:34 04:00 01:39 00:42 01:39 00:42 01:55 TOP 01:20 06:53 00:07 06:51 03:14 00:23 | *TOUCHDOWN punt punt punt punt punt *TOUCHDOWN *TIUCHDOWN *TIELD GOAL *TOUCHDOWN downs interception missed fg punt fumble end of game *TIELD GOAL *TIELD GOAL interception *TIELD GOAL |
| 1st 1st 1st 1st 2nd 2nd 2nd 3rd 3rd 3rd 4th 4th 4th 1st 1st 1st 2nd 2nd 3rd 3rd 3rd 3rd 3rd 2nd 2nd 2nd 2nd 2nd 3rd | 15:00 10:37 08:28 06:49 02:24 12:49 07:15 01:34 13:38 10:40 04:36 01:46 08:00 04:31 01:55 Time 15:00 12:49 03:06 13:24 04:02 00:23 14:00 | ARK25 ARK03 ARK25 ARK26 ARK25 ARK28 ARK30 BYU44 ARK47 ARK47 ARK28 ARK20 ARK29 ARK29 ARK25 ARK39 ARK32 Start ARK32 ARK44 ARK45 ARK45 ARK45 ARK25 ARK25 ARK31 ARK25 | 4-75 4-3 3-6 6-9 3-0 3-7 10-70 5-36 4-53 7-22 6-12 7-40 3-5 3-(-1) 8-37 PI-Yds 3-8 12-51 1-0 12-75 8-75 3-6 15-53 | 01:39 01:17 01:19 04:15 01:10 01:53 05:32 01:34 01:57 03:26 02:34 04:00 01:39 00:42 01:55 TOP 01:20 06:53 00:07 06:51 03:14 00:23 08:16 | *TOUCHDOWN punt punt punt punt punt punt TOUCHDOWN *TOUCHDOWN odowns interception missed fg punt fumble end of game *FIELD GOAL *TILLD GOAL *TILLD GOAL interception *FIELD GOAL interception *FIELD GOAL *TOUCHDOWN end of half *FIELD GOAL |
| 1st 1st 1st 1st 2nd 2nd 2nd 3rd 3rd 3rd 4th 4th 4th 1st 1st 1st 2nd 2nd 3rd | 15:00 10:37 08:28 06:49 02:24 12:49 07:15 01:34 13:38 10:40 04:36 01:46 08:00 04:31 01:55 Time 15:00 12:49 03:06 13:24 04:02 00:23 14:00 01:40 | ARK25 ARK03 ARK25 ARK26 ARK25 ARK28 ARK30 BYU44 ARK47 ARK28 ARK47 ARK28 ARK20 ARK29 ARK25 ARK39 ARK32 Start ARK32 ARK44 ARK45 ARK45 ARK45 ARK45 ARK25 ARK31 ARK25 ARK31 ARK25 ARK25 | 4-75 4-3 3-6 6-9 3-0 3-7 10-70 5-36 4-53 7-22 6-12 7-40 3-5 3-(-1) 8-37 PI-Yds 3-8 12-51 1-0 12-75 8-75 3-6 15-53 6-75 | 01:39 01:17 01:19 04:15 01:10 01:53 05:32 01:34 01:57 03:26 02:34 04:00 01:39 00:42 01:55 TOP 01:20 06:53 00:07 06:51 03:14 00:23 08:16 02:29 | *TOUCHDOWN punt punt punt punt punt punt TOUCHDOWN *TOUCHDOWN odowns interception missed fg punt fumble end of game *FIELD GOAL *TIELD GOAL *TIELD GOAL interception *FIELD GOAL *TIELD GOAL |
| 1st 1st 1st 1st 2nd 2nd 2nd 3rd 3rd 3rd 4th 4th 4th 1st 1st 1st 2nd 2nd 3rd 3rd 3rd 3rd 3rd 2nd 2nd 2nd 2nd 2nd 3rd | 15:00 10:37 08:28 06:49 02:24 12:49 07:15 01:34 13:38 10:40 04:36 01:46 08:00 04:31 01:55 Time 15:00 12:49 03:06 13:24 04:02 00:23 14:00 | ARK25 ARK03 ARK25 ARK26 ARK25 ARK28 ARK30 BYU44 ARK47 ARK47 ARK28 ARK20 ARK29 ARK29 ARK25 ARK39 ARK32 Start ARK32 ARK44 ARK45 ARK45 ARK45 ARK25 ARK25 ARK31 ARK25 | 4-75 4-3 3-6 6-9 3-0 3-7 10-70 5-36 4-53 7-22 6-12 7-40 3-5 3-(-1) 8-37 PI-Yds 3-8 12-51 1-0 12-75 8-75 3-6 15-53 | 01:39 01:17 01:19 04:15 01:10 01:53 05:32 01:34 01:57 03:26 02:34 04:00 01:39 00:42 01:55 TOP 01:20 06:53 00:07 06:51 03:14 00:23 08:16 | *TOUCHDOWN punt punt punt punt punt punt TOUCHDOWN *TOUCHDOWN odowns interception missed fg punt fumble end of game *FIELD GOAL *TILLD GOAL *TILLD GOAL interception *FIELD GOAL interception *FIELD GOAL *TOUCHDOWN end of half *FIELD GOAL |

| Western | Carolina | | | | |
|---|---|--|---|--|--|
| Qtr. | Time | Start | PI-Yds | TOP | Result |
| 1st | 15:00 | WCU25 | 3-6 | 01:21 | punt |
| 1st | 13:03 | WCU25 | 3-(-4) | 00:57 | punt |
| 1st | 08:40 | WCU25 | 3-6 | 01:51 | punt |
| 1st | 04:21 | WCU22 | 3-(-2) | 01:11 | interception |
| 1st | 02:56 | WCU24 | 8-59 | 02:41 | *FIELD GOAL |
| 2nd | 11:59 | WCU15 | 8-46 | 04:29 | punt |
| 2nd | 06:00 | WCU38 | 2-(-7) | 00:46 | interception |
| 2nd | 02:56 | WCU25 | 1-22 | 00:12 | fumble |
| 3rd | 13:11 | WCU47 | 6-53 | 02:12 | *TOUCHDOWN |
| 3rd | 06:04 | WCU10 | 9-44 | 04:30 | interception |
| 4th | 14:08 | WCU15 | 4-20 | 02:22 | punt |
| 4th | 07:55 | WCU25 | 9-55 | 03:36 | interception |
| 4th | 04:19 | WCU25 | 13-60 | 04:19 | *FIELD GOAL |
| Kent Sta | ato | | | | |
| Qtr. | Time | Start | PI-Yds | ТОР | Result |
| 1st | 15:00 | KSU25 | 5-13 | 03:23 | punt |
| 1st | 10:16 | KSU19 | 11-51 | 06:52 | *FIELD GOAL |
| 1st | 01:20 | KSU27 | 1-0 | 00:02 | interception |
| 1st | 01:12 | KSU25 | 3-3 | 01:51 | punt |
| 2nd | 12:17 | KSU28 | 10-52 | 05:48 | *FIELD GOAL |
| 2nd 2nd | 02:20 | KSU25 | 6-27 | 02:02 | punt |
| 3rd | 13:07 | ARK32 | 3-(-16) | 00:49 | punt |
| 3rd | 05:50 | KSU25 | 6-20 | 02:40 | punt |
| 4th | 10:16 | KSU25 | 10-70 | 04:11 | downs |
| | | | | | |
| BYU | | | | | |
| | | | | | |
| Qtr. | Time | Start | PI-Yds | ТОР | Result |
| 1st | 13:17 | BYU20 | 3-14 | 01:48 | punt |
| 1st 1st | 13:17 11:21 | BYU20 BYU47 | 3-14 3-1 | 01:48 00:44 | punt punt |
| 1st 1st 1st | 13:17 11:21 09:20 | BYU20 BYU47 BYU47 | 3-14 3-1 2-53 | 01:48 00:44 00:52 | punt punt *TOUCHDOWN |
| 1st 1st 1st 1st | 13:17 11:21 09:20 07:09 | BYU20 BYU47 BYU47 BYU41 | 3-14 3-1 2-53 3-0 | 01:48 00:44 00:52 00:20 | punt punt *TOUCHDOWN punt |
| 1st 1st 1st 1st 1st | 13:17 11:21 09:20 07:09 02:34 | BYU20 BYU47 BYU47 BYU41 ARK45 | 3-14 3-1 2-53 3-0 1-45 | 01:48 00:44 00:52 00:20 00:10 | punt punt *TOUCHDOWN punt *TOUCHDOWN |
| 1st 1st 1st 1st 1st 1st | 13:17 11:21 09:20 07:09 02:34 01:14 | BYU20 BYU47 BYU47 BYU41 ARK45 BYU30 | 3-14 3-1 2-53 3-0 1-45 10-70 | 01:48 00:44 00:52 00:20 00:10 03:20 | punt punt *TOUCHDOWN punt *TOUCHDOWN *TOUCHDOWN |
| 1st 1st 1st 1st 1st 1st 2nd | 13:17 11:21 09:20 07:09 02:34 01:14 10:56 | BYU20 BYU47 BYU47 BYU41 ARK45 BYU30 BYU13 | 3-14 3-1 2-53 3-0 1-45 10-70 6-12 | 01:48 00:44 00:52 00:20 00:10 03:20 03:41 | punt punt *TOUCHDOWN punt *TOUCHDOWN *TOUCHDOWN punt |
| 1st 1st 1st 1st 1st 2nd 2nd | 13:17 11:21 09:20 07:09 02:34 01:14 10:56 01:43 | BYU20 BYU47 BYU47 BYU41 ARK45 BYU30 BYU13 BYU25 | 3-14 3-1 2-53 3-0 1-45 10-70 6-12 1-5 | 01:48 00:44 00:52 00:20 00:10 03:20 03:41 00:09 | punt punt *TOUCHDOWN punt *TOUCHDOWN *TOUCHDOWN punt fumble |
| 1st 1st 1st 1st 1st 2nd 2nd 3rd | 13:17 11:21 09:20 07:09 02:34 01:14 10:56 01:43 15:00 | BYU20 BYU47 BYU47 BYU41 ARK45 BYU30 BYU13 BYU25 BYU25 | 3-14 3-1 2-53 3-0 1-45 10-70 6-12 1-5 3-(-2) | 01:48 00:44 00:52 00:20 00:10 03:20 03:41 00:09 01:22 | punt punt *TOUCHDOWN punt *TOUCHDOWN *TOUCHDOWN punt fumble punt |
| 1st 1st 1st 1st 1st 2nd 2nd 3rd 3rd | 13:17 11:21 09:20 07:09 02:34 01:14 10:56 01:43 15:00 11:41 | BYU20 BYU47 BYU47 BYU41 ARK45 BYU30 BYU13 BYU25 BYU25 BYU25 BYU30 | 3-14 3-1 2-53 3-0 1-45 10-70 6-12 1-5 3-(-2) 3-2 | 01:48 00:44 00:52 00:20 00:10 03:20 03:41 00:09 01:22 01:01 | punt punt *TOUCHDOWN punt *TOUCHDOWN *TOUCHDOWN punt fumble punt punt |
| 1st 1st 1st 1st 1st 2nd 2nd 3rd 3rd 3rd | 13:17 11:21 09:20 07:09 02:34 01:14 10:56 01:43 15:00 11:41 07:14 | BYU20 BYU47 BYU47 BYU41 ARK45 BYU30 BYU13 BYU25 BYU25 BYU25 BYU30 ARK50 | 3-14 3-1 2-53 3-0 1-45 10-70 6-12 1-5 3-(-2) 3-2 6-24 | 01:48 00:44 00:52 00:20 00:10 03:20 03:41 00:09 01:22 01:01 02:31 | punt punt *TOUCHDOWN punt *TOUCHDOWN *TOUCHDOWN punt fumble punt punt *FIELD GOAL |
| 1st 1st 1st 1st 1st 2nd 2nd 3rd 3rd 3rd 3rd 3rd | 13:17 11:21 09:20 07:09 02:34 01:14 10:56 01:43 15:00 11:41 07:14 02:02 | BYU20 BYU47 BYU47 BYU41 ARK45 BYU30 BYU13 BYU25 BYU25 BYU25 BYU25 BYU30 ARK50 ARK20 | 3-14 3-1 2-53 3-0 1-45 10-70 6-12 1-5 3-(-2) 3-2 6-24 1-20 | 01:48 00:44 00:52 00:20 00:10 03:20 03:41 00:09 01:22 01:01 02:31 00:10 | punt punt *TOUCHDOWN punt *TOUCHDOWN *TOUCHDOWN punt fumble punt punt *FIELD GOAL *TOUCHDOWN |
| 1st 1st 1st 1st 1st 2nd 2nd 3rd 3rd 3rd 3rd 3rd 4th | 13:17 11:21 09:20 07:09 02:34 01:14 10:56 01:43 15:00 11:41 07:14 02:02 12:46 | BYU20 BYU47 BYU47 BYU41 ARK45 BYU30 BYU13 BYU25 BYU25 BYU25 BYU25 BYU30 ARK50 ARK20 BYU31 | 3-14 3-1 2-53 3-0 1-45 10-70 6-12 1-5 3-(-2) 3-2 6-24 1-20 9-69 | 01:48 00:44 00:52 00:20 00:10 03:20 03:41 00:09 01:22 01:01 02:31 00:10 04:46 | punt punt *TOUCHDOWN punt *TOUCHDOWN *TOUCHDOWN punt fumble punt punt *FIELD GOAL *TOUCHDOWN *TOUCHDOWN |
| 1st 1st 1st 1st 1st 2nd 2nd 3rd 3rd 3rd 3rd 3rd 4th 4th | 13:17 11:21 09:20 07:09 02:34 01:14 10:56 01:43 15:00 11:41 07:14 02:02 12:46 06:21 | BYU20 BYU47 BYU47 BYU41 ARK45 BYU30 BYU13 BYU25 BYU25 BYU25 BYU25 BYU30 ARK50 ARK20 BYU31 BYU24 | 3-14 3-1 2-53 3-0 1-45 10-70 6-12 1-5 3-(-2) 3-2 6-24 1-20 9-69 2-(-13) | 01:48 00:44 00:52 00:20 00:10 03:20 03:41 00:09 01:22 01:01 02:31 00:10 04:46 01:50 | punt punt *TOUCHDOWN punt *TOUCHDOWN *TOUCHDOWN punt fumble punt punt *FIELD GOAL *TOUCHDOWN *TOUCHDOWN punt |
| 1st 1st 1st 1st 1st 2nd 2nd 3rd 3rd 3rd 3rd 3rd 4th 4th | 13:17 11:21 09:20 07:09 02:34 01:14 10:56 01:43 15:00 11:41 07:14 02:02 12:46 | BYU20 BYU47 BYU47 BYU41 ARK45 BYU30 BYU13 BYU25 BYU25 BYU25 BYU25 BYU30 ARK50 ARK20 BYU31 | 3-14 3-1 2-53 3-0 1-45 10-70 6-12 1-5 3-(-2) 3-2 6-24 1-20 9-69 | 01:48 00:44 00:52 00:20 00:10 03:20 03:41 00:09 01:22 01:01 02:31 00:10 04:46 | punt punt *TOUCHDOWN punt *TOUCHDOWN *TOUCHDOWN punt fumble punt punt *FIELD GOAL *TOUCHDOWN *TOUCHDOWN |
| 1st 1st 1st 1st 1st 2nd 2nd 3rd 3rd 3rd 3rd 3rd 4th 4th | 13:17 11:21 09:20 07:09 02:34 01:14 10:56 01:43 15:00 11:41 07:14 02:02 12:46 06:21 | BYU20 BYU47 BYU47 BYU41 ARK45 BYU30 BYU13 BYU25 BYU25 BYU25 BYU25 BYU30 ARK50 ARK20 BYU31 BYU24 | 3-14 3-1 2-53 3-0 1-45 10-70 6-12 1-5 3-(-2) 3-2 6-24 1-20 9-69 2-(-13) | 01:48 00:44 00:52 00:20 00:10 03:20 03:41 00:09 01:22 01:01 02:31 00:10 04:46 01:50 | punt punt *TOUCHDOWN punt *TOUCHDOWN *TOUCHDOWN punt fumble punt punt *FIELD GOAL *TOUCHDOWN *TOUCHDOWN punt |
| 1st 1st 1st 1st 1st 2nd 2nd 3rd 3rd 3rd 3rd 3rd 4th 4th | 13:17 11:21 09:20 07:09 02:34 01:14 10:56 01:43 15:00 11:41 07:14 02:02 12:46 06:21 | BYU20 BYU47 BYU47 BYU41 ARK45 BYU30 BYU13 BYU25 BYU25 BYU25 BYU25 BYU30 ARK50 ARK20 BYU31 BYU24 | 3-14 3-1 2-53 3-0 1-45 10-70 6-12 1-5 3-(-2) 3-2 6-24 1-20 9-69 2-(-13) | 01:48 00:44 00:52 00:20 00:10 03:20 03:41 00:09 01:22 01:01 02:31 00:10 04:46 01:50 | punt punt *TOUCHDOWN punt *TOUCHDOWN *TOUCHDOWN punt fumble punt punt *FIELD GOAL *TOUCHDOWN *TOUCHDOWN punt |
| 1st 1st 1st 1st 1st 2nd 2nd 3rd 3rd 3rd 3rd 4th 4th 4th 4th | 13:17 11:21 09:20 07:09 02:34 01:14 10:56 01:43 15:00 11:41 07:14 02:02 12:46 06:21 03:49 | BYU20 BYU47 BYU47 BYU41 ARK45 BYU30 BYU13 BYU25 BYU25 BYU25 BYU30 ARK50 ARK20 BYU31 BYU24 ARK38 | 3-14 3-1 2-53 3-0 1-45 10-70 6-12 1-5 3-(-2) 3-2 6-24 1-20 9-69 2-(-13) 6-6 | 01:48 00:44 00:52 00:20 00:10 03:20 03:41 00:09 01:22 01:01 02:31 00:10 04:46 01:50 01:54 | punt punt *TOUCHDOWN punt *TOUCHDOWN punt fumble punt punt *FIELD GOAL *TOUCHDOWN *TOUCHDOWN punt missed fg |
| 1st 1st 1st 1st 1st 2nd 2nd 2nd 3rd 3rd 3rd 3rd 4th 4th 4th at LSU Qtr. | 13:17 11:21 09:20 07:09 02:34 01:14 10:56 01:43 15:00 11:41 07:14 02:02 12:46 06:21 03:49 Time | BYU20 BYU47 BYU47 BYU41 ARK45 BYU30 BYU33 BYU25 BYU25 BYU25 BYU25 BYU30 ARK50 ARK50 ARK50 BYU31 BYU24 ARK38 Start | 3-14 3-1 2-53 3-0 1-45 10-70 6-12 1-5 3-(-2) 3-2 6-24 1-20 9-69 2-(-13) 6-6 PI-Yds | 01:48 00:44 00:52 00:20 00:10 03:20 03:41 00:09 01:22 01:01 02:31 00:10 04:46 01:50 01:54 TOP 00:51 02:50 | punt punt *TOUCHDOWN punt *TOUCHDOWN punt fumble punt punt *FIELD GOAL *TOUCHDOWN *TOUCHDOWN missed fg Result |
| 1st 1st 1st 1st 1st 2nd 2nd 2nd 3rd 3rd 3rd 3rd 3rd 4th 4th 4th at LSU Qtr. 1st | 13:17 11:21 09:20 07:09 02:34 01:14 10:56 01:43 15:00 11:41 07:14 02:02 12:46 06:21 03:49 Time 13:40 | BYU20 BYU47 BYU47 BYU41 ARK45 BYU30 BYU33 BYU25 BYU25 BYU25 BYU25 BYU30 ARK50 ARK50 ARK50 BYU31 BYU24 ARK38 Start LSU14 | 3-14 3-1 2-53 3-0 1-45 10-70 6-12 1-5 3-(-2) 3-2 6-24 1-20 9-69 2-(-13) 6-6 PI-Yds 3-6 | 01:48 00:44 00:52 00:20 00:10 03:20 03:41 00:09 01:22 01:01 02:31 00:10 04:46 01:50 01:54 TOP 00:51 | punt punt *TOUCHDOWN punt *TOUCHDOWN punt fumble punt punt *FIELD GOAL *TOUCHDOWN punt missed fg Result punt interception punt |
| 1st 1st 1st 1st 1st 2nd 2nd 2nd 3rd 3rd 3rd 3rd 3rd 4th 4th 4th at LSU Qtr. 1st 1st | 13:17 11:21 09:20 07:09 02:34 01:14 10:56 01:43 15:00 11:41 07:14 02:02 12:46 06:21 03:49 Time 13:40 05:56 | BYU20 BYU47 BYU47 BYU41 ARK45 BYU30 BYU13 BYU25 BYU25 BYU25 BYU30 ARK50 ARK50 ARK50 BYU31 BYU24 ARK38 Start LSU14 LSU25 | 3-14 3-1 2-53 3-0 1-45 10-70 6-12 1-5 3-(-2) 3-2 6-24 1-20 9-69 2-(-13) 6-6 PI-Yds 3-6 6-39 | 01:48 00:44 00:52 00:20 00:10 03:20 03:41 00:09 01:22 01:01 02:31 00:10 04:46 01:50 01:54 TOP 00:51 02:50 | punt punt *TOUCHDOWN punt *TOUCHDOWN punt fumble punt punt *FIELD GOAL *TOUCHDOWN *TOUCHDOWN punt missed fg Result punt interception |
| 1st 1st 1st 1st 1st 2nd 2nd 2nd 3rd 3rd 3rd 3rd 3rd 4th 4th 4th at LSU Qtr. 1st 1st 1st 1st 1st 1st 1st 1st | 13:17 11:21 09:20 07:09 02:34 01:14 10:56 01:43 15:00 11:41 07:14 02:02 12:46 06:21 03:49 Time 13:40 05:56 02:59 | BYU20 BYU47 BYU47 BYU41 ARK45 BYU30 BYU13 BYU25 BYU25 BYU25 BYU25 BYU30 ARK50 ARK50 ARK20 BYU31 BYU24 ARK38 Start LSU14 LSU25 LSU31 | 3-14 3-1 2-53 3-0 1-45 10-70 6-12 1-5 3-(-2) 3-2 6-24 1-20 9-69 2-(-13) 6-6 PI-Yds 3-6 6-39 9-29 | 01:48 00:44 00:52 00:20 00:10 03:20 03:41 00:09 01:22 01:01 02:31 00:10 04:46 01:50 01:54 TOP 00:51 02:50 04:35 | punt punt *TOUCHDOWN punt *TOUCHDOWN punt fumble punt punt *FIELD GOAL *TOUCHDOWN punt missed fg Result punt interception punt |
| 1st 1st 1st 1st 1st 2nd 2nd 2nd 3rd 3rd 3rd 3rd 3rd 4th 4th 4th at LSU Qtr. 1st 1st 1st 2nd 3rd 3rd 3rd 3rd 4th 4th 4th | 13:17 11:21 09:20 07:09 02:34 01:14 10:56 01:43 15:00 11:41 07:14 02:02 12:46 06:21 03:49 Time 13:40 05:56 02:59 06:33 | BYU20 BYU47 BYU47 BYU41 ARK45 BYU30 BYU13 BYU25 BYU25 BYU25 BYU30 ARK50 ARK50 ARK20 BYU31 BYU24 ARK38 Start LSU14 LSU25 LSU31 LSU25 | 3-14 3-1 2-53 3-0 1-45 10-70 6-12 1-5 3-(-2) 3-2 6-24 1-20 9-69 2-(-13) 6-6 PI-Yds 3-6 6-39 9-29 8-68 | 01:48 00:44 00:52 00:20 00:10 03:20 03:41 00:09 01:22 01:01 02:31 00:10 04:46 01:50 01:54 TOP 00:51 02:50 04:35 02:31 | punt PUNT TOUCHDOWN PUNT TOUCHDOWN PUNT fumble PUNT PUNT PUNT FIELD GOAL TOUCHDOWN TOUCHDOWN PUNT missed fg PUNT PUN |
| 1st 1st 1st 1st 1st 2nd 2nd 3rd 3rd 3rd 3rd 4th 4th 4th 4th 5t 1st 1st 1st 1st 2nd 3rd 3rd 3rd 3rd 3rd 3rd 3rd 3r | 13:17 11:21 09:20 07:09 02:34 01:14 10:56 01:43 15:00 11:41 07:14 02:02 12:46 06:21 03:49 Time 13:40 05:56 02:59 06:33 00:48 | BYU20 BYU47 BYU47 BYU41 ARK45 BYU30 BYU13 BYU25 BYU25 BYU25 BYU30 ARK50 ARK20 BYU31 BYU24 ARK38 Start LSU14 LSU25 LSU31 LSU25 LSU25 | 3-14 3-1 2-53 3-0 1-45 10-70 6-12 1-5 3-(-2) 3-2 6-24 1-20 9-69 2-(-13) 6-6 PI-Yds 3-6 6-39 9-29 8-68 3-75 | 01:48 00:44 00:52 00:20 00:10 03:20 03:41 00:09 01:22 01:01 02:31 00:10 04:46 01:50 01:54 TOP 00:51 02:50 04:35 02:31 00:18 | punt PUNT TOUCHDOWN PUNT TOUCHDOWN PUNT fumble PUNT PUNT PUNT FIELD GOAL TOUCHDOWN PUNT missed fg PUNT PU |
| 1st 1st 1st 1st 1st 2nd 2nd 3rd 3rd 3rd 3rd 4th 4th 4th 4th tLSU Qtr. 1st 1st 1st 2nd 3rd 3rd 3rd 3rd 3rd 3rd 3rd 3r | 13:17 11:21 09:20 07:09 02:34 01:14 10:56 01:43 15:00 11:41 07:14 02:02 12:46 06:21 03:49 Time 13:40 05:56 02:59 06:33 00:48 15:00 | BYU20 BYU47 BYU47 BYU41 ARK45 BYU30 BYU13 BYU25 BYU25 BYU25 BYU30 ARK50 ARK20 BYU31 BYU24 ARK38 Start LSU14 LSU25 LSU25 LSU25 | 3-14 3-1 2-53 3-0 1-45 10-70 6-12 1-5 3-(-2) 3-2 6-24 1-20 9-69 2-(-13) 6-6 PI-Yds 3-6 6-39 9-29 8-68 3-75 3-75 | 01:48 00:44 00:52 00:20 00:10 03:20 03:41 00:09 01:22 01:01 02:31 00:10 04:46 01:50 01:54 TOP 00:51 02:50 04:35 02:31 00:18 01:00 | punt PUNT TOUCHDOWN PUNT TOUCHDOWN PUNT fumble PUNT PUNT PUNT FIELD GOAL *TOUCHDOWN PUNT missed fg PUNT PUNT PUNT FIELD GOAL *TOUCHDOWN *FIELD GOAL *TOUCHDOWN *TOUCHDOWN *TOUCHDOWN |
| 1st 1st 1st 1st 1st 2nd 2nd 3rd 3rd 3rd 3rd 4th 4th 4th 4th 5t 1st 1st 1st 1st 2nd 3rd 3rd 3rd 3rd 3rd 3rd 3rd 3r | 13:17 11:21 09:20 07:09 02:34 01:14 10:56 01:43 15:00 11:41 07:14 02:02 12:46 06:21 03:49 Time 13:40 05:56 02:59 06:33 00:48 15:00 05:44 | BYU20 BYU47 BYU47 BYU41 ARK45 BYU30 BYU13 BYU25 BYU25 BYU25 BYU30 ARK50 ARK20 BYU31 BYU24 ARK38 Start LSU14 LSU25 LSU14 LSU25 LSU25 LSU25 LSU25 | 3-14 3-1 2-53 3-0 1-45 10-70 6-12 1-5 3-(-2) 3-2 6-24 1-20 9-69 2-(-13) 6-6 PI-Yds 3-6 6-39 9-29 8-68 3-75 3-75 9-75 | 01:48 00:44 00:52 00:20 00:10 03:20 03:41 00:09 01:22 01:01 02:31 00:10 04:46 01:50 01:54 TOP 00:51 02:50 04:35 02:31 00:18 01:00 04:04 | punt PUDUCHDOWN PUDUCHDOWN *TOUCHDOWN PUDUCHDOWN punt fUMBIE PUDUCHDOWN *FIELD GOAL *TOUCHDOWN missed fg PUDUCHDOWN FIELD GOAL *TOUCHDOWN *TOUCHDOWN *TOUCHDOWN *TOUCHDOWN |

RAZORBACKS BY POSITION

| | RAZU | RB | ACI | V2 8 | PUSITIUN | | |
|----------------|-------------------------------|------------|------------|----------------|--|-------------|-----------------|
| No. | Name | Ht. | Wt. | CI. | Hometown (Previous School) | No. | |
| QB 1 | (5) KJ Jefferson | 6-3 | 247 | R-Sr. | Sardis, Miss. (North Panola HS) | 1 | (25) Loran |
| 3 | Malachi Singleton | 6-1 | 228 | Fr. | Kennesaw, Ga. (North Cobb HS) | 2 | Dwigh |
| 6 | Jacolby Criswell | 6-1 | 230 | R-Jr. | Morrilton, Ark. (UNC) | 4 | Malik |
| 10 | Cade Fortin | 6-3 | 220 | *R-Sr. | | 8 | Jayde |
| 19 | Rykar Acebo | 6-4 | 197 | R-Fr. | Jonesboro, Ark. (Jonesboro HS) | 11 | Jaylo |
| RB | , | | | | | 13 | Alfahi |
| 0 | AJ Green | 5-11 | 205 | Jr. | Tulsa, Okla. (Union HS) | 14 | RJ Jo |
| 5 | Raheim Sanders | 6-2 | 242 | Jr. | Rockledge, Fla. (Rockledge HS) | 15 | Jahei |
| 7 | Rashod Dubinion | 5-10 | 216 | So. | Ellenwood, Ga. (Cedar Grove HS) | 17 | Hudso |
| 20 | Dominique Johnson | 6-1 | 252 | R-Jr. | Crowley, Texas (Crowley HS) | 18 | TJ Me |
| 21 | Emmanuel Crawford | 5-10 | 168 | Fr. | Grove, Okla. (Grove HS) | 19 | Dallas |
| 22 | Jezreel Bachert | 6-1 | 209 | R-Fr. | Big Sandy, Texas (Big Sandy HS) | 21 | Jaylei |
| 23 | Isaiah Augustave | 6-2 | 208 | Fr. | Naples, Fla. (Naples HS) | 24 | LaDar |
| | (16) | | | | | 24 | Quinc |
| 2 | Andrew Armstrong | 6-4 | 201 | R-Sr. | Dallas, Texas (Texas A&M-Commerce) | 25 | Kee'y |
| 4 | Isaac TeSlaa | 6-4 | 216 | Sr. | Hudsonville, Mich. (Hillsdale College) | 26 | Christ |
| 11 | Sam Mbake | 6-3 | 205 | So. | Kennesaw, Ga. (North Cobb HS) | 30 | Ethan |
| 13 | Jaedon Wilson | 6-3 | 179 | R-So. | DeSoto, Texas (DeSoto HS) | 31 | Court |
| 14 | Bryce Stephens | 6-0 | 181 | R-So. | Oklahoma City, Okla. (John Marshall HS) | 32 33 | Lando Dylan |
| 15 | Chris Harris | 5-10 | 186 | R-Jr. | Dumas, Ark. (Dumas HS) | 34 | Jabra |
| 16 | Isaiah Sategna | 5-11 | 180 | R-Fr. | Fayetteville, Ark. (Fayetteville HS) | 38 | Anton |
| 17 | Tyrone Broden | 6-7 | 195 | R-Sr. | Detroit, Mich. (Bowling Green) | 39 | Aidan |
| 18 | Chris Rhodes | 6-0 | 179 | R-So. | Independence, Mo. (Butler CC) | 47 | Braylo |
| 82 83 | Kaylon Morris Dazmin James | 6-2 6-2 | 187 186 | Fr. Fr. | Fayetteville, Ark. (Fayetteville HS) | 49 | John |
| o5 84 | Marlon Crockett | 6-2 6-4 | 211 | R-So. | Clayton, N.C. (Clayton HS) Searcy, Ark. (Memphis) | LB | |
| 85 | Jace Petty | 5-8 | 170 | R-Fr. | Frisco, Texas (Frisco Independence HS) | 3 | Anton |
| 86 | Kalil Girault | 6-0 | 187 | R-So. | Haslet, Texas (Eaton HS) | 20 | Alex S |
| 87 | Kamron Bibby | 6-2 | 183 | R-Fr. | El Dorado, Ark. (El Dorado HS) | 22 | Brad S |
| 88 | Davion Dozier | 6-4 | 205 | Fr. | Moody, Ala. (Moody HS) | 23 | Carso |
| TE (| | • • | 200 | | | 27 | Chris |
| 8 | Ty Washington | 6-4 | 247 | R-Fr. | Leesburg, Ga. (Lee County HS) | 28 | Jahei |
| 9 | Luke Hasz | 6-3 | 242 | Fr. | Bixby, Okla. (Bixby HS) | 35 | Mani I |
| 30 | Var'keyes Gumms | 6-3 | 242 | R-So. | Houston, Texas (North Texas) | 36 | Jorda |
| 34 | Hunter Talley | 6-4 | 251 | R-Fr. | Siloam Springs, Ark. (Siloam Springs HS) | 43 | Brook |
| 44 | Francis Sherman | 6-3 | 247 | Sr. | Bay Village, Ohio (Louisville) | 44 | Kader |
| 47 | Maddox Lassiter | 6-3 | 238 | Fr. | Warren, Ark. (Warren HS) | 52 | Dono |
| 80 | Shamar Easter | 6-5 | 223 | Fr. | Ashdown, Ark. (Ashdown HS) | 57 | Masor |
| 89 | Nathan Bax | 6-4 | 250 | *R-Sr. | Jefferson City, Mo. (Illinois State) | DL 0 | (18) |
| 0L | (22) | | | | | 5 | Nico [|
| 50 | Cole Carson | 6-5 | 302 | R-So. | Bogata, Texas (Rivercrest HS) | 6 | Came John |
| 51 | | 6-9 | 310 | R-So. | Sunset, La. (Beau Chene HS) | 7 | Trajar |
| 53 | Ty'Kieast Crawford | 6-5 | 326 | Sr. | Carthage, Texas (Charlotte) | 9 | Taure |
| 54 | Joey Su'a | 6-4 | 346 | Fr. | Bentonville, Ark. (Bentonville HS) | 10 | Antho |
| 55 | Beaux Limmer | 6-5 | 307 | R-Sr. | Tyler, Texas (Tyler Lee HS) | 40 | Lando |
| 56 | Amaury Wiggins | 6-3 | 310 | R-So. | Pensacola, Fla. (Coffeyville CC) | 41 | Kyle T |
| 59 | Eli Henderson | 6-4 | 290 | R-Fr. | Duncan, S.C. (Byrnes HS) | 50 | Eric G |
| 60 | Luke Johnston | 6-5 | 231 | Fr. | Addison, Texas (Trinity Christian Academy) | 55 | JJ Ho |
| 62 | Brady Latham | 6-5 | 312 | R-Sr. | Jenks, Okla. (Jenks HS) | 56 | Zach |
| 63 | Terry Wells Aaron Smith | 6-5 | 310 | R-So. | Parkin, Ark. (Wynne HS) | 58 | Jasha |
| 65 66 | Kai Hamilton | 6-6 6-4 | 289 299 | Fr. D-Er | Conway, Ark. (Conway HS) | 90 | Marcu |
| 66 67 | Josh Street | 6-4 6-6 | 311 | R-Fr. R-So. | Hope, Ark. (Hope HS) Bentonville, Ark. (Bentonville HS) | 93 | Keivie |
| 70 | Paris Patterson | 6-6 | 350 | Fr. | East St. Louis, III. (East St. Louis HS) | 94 | Jon H |
| 71 | Brock Burns | 6-4 | 272 | R-Fr. | Ozark, Ark. (Ozark HS) | 95 | lan Ge |
| 72 | Andrew Chamblee | 6-6 | 304 | R-Fr. | Maumelle, Ark. (Maumelle HS) | 97 | Quinc |
| 73 | Brooks Edmonson | 6-4 | 315 | R-Fr. | Bryant, Ark. (Bryant HS) | 99 | Kaleb |
| 74 | Luke Brown | 6-6 | 313 | Fr. | Paris, Tenn. (Paris HS) | 1 C C | cialists |
| 75 | Patrick Kutas | 6-5 | 313 | So. | Memphis, Tenn. (Christian Brothers HS) | 28 | Blake |
| 76 | E'Marion Harris | 6-7 | 292 | R-Fr. | Little Rock, Ark. (Joe T. Robinson HS) | 29 | Cam l |
| 78 | Joshua Braun | 6-6 | 348 | R-Jr. | Live Oak, Fla. (Florida) | 30 | Ashto |
| 79 | Tommy Varhall | 6-8 | 345 | R-So. | Overland Park, Kan. (Maryland) | 31 | Max F |
| | , . | - | - | , | | 37 39 | Devin |
| | | | | | | 39 46 | Tyler |
| | | | | | | 40 48 | Owen Eli Ste |
| | | | | | | 40 | LII 3(t |

| | RAZC | RB | AC | (SB | Y POSITION |
|---|--|--|---|--|---|
| No. | Name | Ht. | Wt. | CI. | Hometown (Previous School) |
| DB (| - | 6-0 | 10.2 | D- Ir | Lancaster Texas (Pauler) |
| 1 2 | Lorando Johnson Dwight McGlothern | 6-0 6-2 | 193 188 | R-Jr. Sr. | Lancaster, Texas (Baylor) Houston, Texas (LSU) |
| 4 | Malik Chavis | 6-2 | 194 | R-Sr. | Rison, Ark. (Rison HS) |
| 8 | Jayden Johnson | 6-2 | 206 | Jr. | Cedartown, Ga. (Cedartown HS) |
| 11 | Jaylon Braxton | 6-0 | 185 | Fr. | Frisco, Texas (Lone Star HS) |
| 13 | Alfahiym Walcott | 6-2 | 210 | *Sr. | Wilmington, N.C. (Baylor) |
| 14 15 | RJ Johnson | 6-2 | 180 | Fr. | Locust Grove, Ga. (Eagles Landing Christian) Jacksonville, Fla. (Georgia) |
| 15 17 | Jaheim Singletary Hudson Clark | 6-2 6-2 | 187 188 | R-Fr. R-Sr. | Dallas, Texas (Highland Park HS) |
| 18 | TJ Metcalf | 6-1 | 206 | Fr. | Birmingham, Ala. (Pinson Valley HS) |
| 19 | Dallas Young | 6-0 | 194 | Fr. | Gardendale, Ala. (Gardendale HS) |
| 21 | Jaylen Lewis | 6-0 | 182 | R-Fr. | Brownsville, Tenn. (Haywood HS) |
| 24 | LaDarrius Bishop | 6-0 | 183 | *R-Sr. | |
| 24 | Quincey McAdoo | 6-2 | 187 | So. | Clarendon, Ark. (Clarendon HS) |
| 25 26 | Kee'yon Stewart Christian Ford | 6-0 6-0 | 185 181 | R-Sr. Fr. | Houston, Texas (TCU) McKinney, Texas (McKinney HS) |
| 30 | Ethan Joseph | 6-2 | 205 | R-Fr. | Alpharetta, Ga. (King's Ridge Christian |
| 31 | Courtney Snelling | 5-11 | 167 | R-Sr. | Little Rock, Ark. (Joe T. Robinson HS) |
| 32 | Landon Phipps | 6-0 | 191 | R-Fr. | Springdale, Ark. (Springdale HS) |
| 33 | Dylan Hasz | 5-11 | 193 | Fr. | Bixby, Okla. (Bixby HS) |
| 34 | Jabrae Shaw | 5-10 | 196 | Fr. | Pine Bluff, Ark. (Mills HS) |
| 38 | Anton Pierce | 6-2 | 218 | Fr. | Little Rock, Ark. (Mills HS) |
| 39 47 | Aidan McCowan Braylon Watson | 5-10 6-2 | 160 201 | R-Fr. R-Fr. | Frisco, Texas (Frisco Independence HS) Malvern, Ark. (Malvern HS) |
| 49 | John Paul Pickens | 6-0 | 183 | R-Fr. | Jonesboro, Ark. (Jonesboro HS) |
| LB (1 | | | | | |
| 3 | Antonio Grier | 6-1 | 230 | *R-Sr. | Atlanta, Ga. (USF) |
| 20 | Alex Sanford | 6-1 | 227 | Fr. | Oxford, Miss. (Oxford HS) |
| 22 | Brad Spence | 6-2 | 237 | Fr. | Houston, Texas (Klein Forest HS) |
| 23 27 | Carson Dean Chris Paul Jr. | 6-4 | 234 233 | Fr. | Frisco, Texas (Hebron HS) Cordele, Ga. (Crisp County HS) |
| 28 | Jaheim Thomas | 6-1 6-4 | 235 240 | R-So. R-Jr. | Cincinnati, Ohio (Cincinnati) |
| 35 | Mani Powell | 6-3 | 231 | So. | Fayetteville, Ark. (Fayetteville HS) |
| 36 | Jordan Crook | 6-0 | 220 | So. | Duncanville, Texas (Duncanville HS) |
| 43 | Brooks Both | 6-0 | 230 | R-Jr. | Harrison, Ark. (Harrison HS) |
| 44 | Kaden Henley | 6-2 | 230 | R-Fr. | Springdale, Ark. (Shiloh Christian Academy |
| 52 57 | Donovan Whitten | 6-3 | 242 | Fr. | Arkadelphia, Ark. (Arkadelphia HS) |
| 57 DL (1 | Mason Schueck | 6-2 | 225 | R-Fr. | Little Rock, Ark. (Pulaski Academy) |
| 0 | Nico Davillier | 6-4 | 268 | So. | Maumelle, Ark. (Maumelle HS) |
| 5 | Cameron Ball | 6-5 | 319 | R-So. | Atlanta, Ga. (Tri-Cities HS) |
| 6 | John Morgan III | 6-2 | 270 | *R-Sr. | |
| 7 | Trajan Jeffcoat | 6-4 | 281 | *R-Sr. | |
| 9 10 | Taurean Carter | 6-3 | 303 | R-Sr. | Mansfield, Texas (Mansfield Legacy HS) |
| 10 40 | Anthony Booker Jr. Landon Jackson | 6-4 6-7 | 351 281 | R-Sr. Jr. | Cincinnati, Ohio (Maryland) Texarkana, Texas (LSU) |
| 40 41 | Kyle Thompson | 6-3 | 284 | R-Fr. | Aledo, Texas (Aledo HS) |
| 50 | Eric Gregory | 6-4 | 318 | R-Sr. | Memphis, Tenn. (IMG Academy) |
| 55 | JJ Hollingsworth | 6-3 | 273 | R-Fr. | Greenland, Ark. (Greenland HS) |
| 56 | oo noningsitortii | | | | |
| | Zach Williams | 6-4 | 250 | *Sr. | |
| 58 | Zach Williams Jashaud Stewart | 6-2 | 257 | Sr. | Jonesboro, Ark. (Jonesboro HS) |
| 90 | Zach Williams Jashaud Stewart Marcus Miller | 6-2 6-5 | 257 296 | Sr. R-Sr. | Jonesboro, Ark. (Jonesboro HS) Warren, Ark. (Warren HS) |
| 90 93 | Zach Williams Jashaud Stewart Marcus Miller Keivie Rose | 6-2 6-5 6-3 | 257 296 303 | Sr. R-Sr. R-Sr. | Jonesboro, Ark. (Jonesboro HS) Warren, Ark. (Warren HS) Henderson, Texas (Louisiana Tech) |
| 90 93 94 | Zach Williams Jashaud Stewart Marcus Miller Keivie Rose Jon Hill | 6-2 6-5 6-3 6-5 | 257 296 303 248 | Sr. R-Sr. R-Sr. R-So. | Jonesboro, Ark. (Jonesboro HS) Warren, Ark. (Warren HS) Henderson, Texas (Louisiana Tech) Dumas, Ark. (Dumas HS) |
| 90 93 | Zach Williams Jashaud Stewart Marcus Miller Keivie Rose | 6-2 6-5 6-3 | 257 296 303 | Sr. R-Sr. R-Sr. | Jonesboro, Ark. (Jonesboro HS) Warren, Ark. (Warren HS) Henderson, Texas (Louisiana Tech) Dumas, Ark. (Dumas HS) Mableton, Ga. (Whitefield Academy) |
| 90 93 94 95 97 99 | Zach Williams Jashaud Stewart Marcus Miller Keivie Rose Jon Hill Ian Geffrard Quincy Rhodes Jr. Kaleb James | 6-2 6-5 6-3 6-5 6-5 | 257 296 303 248 394 | Sr. R-Sr. R-Sr. R-So. Fr. | Jonesboro, Ark. (Jonesboro HS) Warren, Ark. (Warren HS) Henderson, Texas (Louisiana Tech) Dumas, Ark. (Dumas HS) Mableton, Ga. (Whitefield Academy) |
| 90 93 94 95 97 99 Spec | Zach Williams Jashaud Stewart Marcus Miller Keivie Rose Jon Hill Ian Geffrard Quincy Rhodes Jr. Kaleb James iialists (10) | 6-2 6-5 6-3 6-5 6-5 6-6 6-4 | 257 296 303 248 394 289 276 | Sr. R-Sr. R-Sr. R-So. Fr. Fr. Fr. | Jonesboro, Ark. (Jonesboro HS) Warren, Ark. (Warren HS) Henderson, Texas (Louisiana Tech) Dumas, Ark. (Dumas HS) Mableton, Ga. (Whitefield Academy) N. Little Rock, Ark. (N. Little Rock HS Mansfield, Texas (Mansfield HS) |
| 90 93 94 95 97 99 Spec 28 | Zach Williams Jashaud Stewart Marcus Miller Keivie Rose Jon Hill Ian Geffrard Quincy Rhodes Jr. Kaleb James cialists (10) Blake Ford (K) | 6-2 6-5 6-3 6-5 6-5 6-6 6-4 6-1 | 257 296 303 248 394 289 276 225 | Sr. R-Sr. R-Sr. R-So. Fr. Fr. Fr. R-Fr. | Jonesboro, Ark. (Jonesboro HS) Warren, Ark. (Warren HS) Henderson, Texas (Louisiana Tech) Dumas, Ark. (Dumas HS) Mableton, Ga. (Whitefield Academy) N. Little Rock, Ark. (N. Little Rock HS Mansfield, Texas (Mansfield HS) Arlington, Texas (Lamar HS) |
| 90 93 94 95 97 99 Spec 28 29 | Zach Williams Jashaud Stewart Marcus Miller Keivie Rose Jon Hill Ian Geffrard Quincy Rhodes Jr. Kaleb James ialists (10) Blake Ford (K) Cam Little (K/P) | 6-2 6-5 6-3 6-5 6-5 6-6 6-4 6-1 6-2 | 257 296 303 248 394 289 276 225 179 | Sr. R-Sr. R-Sr. Fr. Fr. Fr. Fr. Jr. | Jonesboro, Ark. (Jonesboro HS) Warren, Ark. (Warren HS) Henderson, Texas (Louisiana Tech) Dumas, Ark. (Dumas HS) Mableton, Ga. (Whitefield Academy) N. Little Rock, Ark. (N. Little Rock HS Mansfield, Texas (Mansfield HS) Arlington, Texas (Lamar HS) Moore, Okla. (Southmoore HS) |
| 90 93 94 95 97 99 Spec 28 29 30 | Zach Williams Jashaud Stewart Marcus Miller Keivie Rose Jon Hill Ian Geffrard Quincy Rhodes Jr. Kaleb James ialists (10) Blake Ford (K) Cam Little (K/P) Ashton Ngo (LS) | 6-2 6-5 6-5 6-5 6-6 6-4 6-1 6-2 5-11 | 257 296 303 248 394 289 276 225 179 233 | Sr. R-Sr. R-Sr. R-So. Fr. Fr. Fr. Jr. Jr. Jr. | Jonesboro, Ark. (Jonesboro HS) Warren, Ark. (Warren HS) Henderson, Texas (Louisiana Tech) Dumas, Ark. (Dumas HS) Mableton, Ga. (Whitefield Academy) N. Little Rock, Ark. (N. Little Rock HS Mansfield, Texas (Mansfield HS) Arlington, Texas (Lamar HS) Moore, Okla. (Southmoore HS) Andover, Kan. (Hutchinson CC) |
| 90 93 94 95 97 99 Spec 28 29 30 31 | Zach Williams Jashaud Stewart Marcus Miller Keivie Rose Jon Hill Ian Geffrard Quincy Rhodes Jr. Kaleb James ialists (10) Blake Ford (K) Cam Little (K/P) Ashton Ngo (LS) Max Fletcher (P) | 6-2 6-5 6-5 6-5 6-6 6-4 6-1 6-2 5-11 6-5 | 257 296 303 248 394 289 276 225 179 233 174 | Sr. R-Sr. R-Sr. Fr. Fr. Fr. Jr. Jr. So. | Jonesboro, Ark. (Jonesboro HS) Warren, Ark. (Warren HS) Henderson, Texas (Louisiana Tech) Dumas, Ark. (Dumas HS) Mableton, Ga. (Whitefield Academy) N. Little Rock, Ark. (N. Little Rock HS Mansfield, Texas (Mansfield HS) Arlington, Texas (Lamar HS) Moore, Okla. (Southmoore HS) Andover, Kan. (Hutchinson CC) Melbourne, Australia (ProKick Australia) |
| 90 93 94 95 97 99 Spec 28 29 30 | Zach Williams Jashaud Stewart Marcus Miller Keivie Rose Jon Hill Ian Geffrard Quincy Rhodes Jr. Kaleb James ialists (10) Blake Ford (K) Cam Little (K/P) Ashton Ngo (LS) | 6-2 6-5 6-5 6-5 6-6 6-4 6-1 6-2 5-11 | 257 296 303 248 394 289 276 225 179 233 | Sr. R-Sr. R-Sr. R-So. Fr. Fr. Fr. Jr. Jr. Jr. | Jonesboro, Ark. (Jonesboro HS) Warren, Ark. (Warren HS) Henderson, Texas (Louisiana Tech) Dumas, Ark. (Dumas HS) Mableton, Ga. (Whitefield Academy) N. Little Rock, Ark. (N. Little Rock HS Mansfield, Texas (Mansfield HS) Arlington, Texas (Lamar HS) Moore, Okla. (Southmoore HS) Andover, Kan. (Hutchinson CC) |
| 90 93 94 95 97 99 Spec 28 29 30 31 37 | Zach Williams Jashaud Stewart Marcus Miller Keivie Rose Jon Hill Ian Geffrard Quincy Rhodes Jr. Kaleb James ialists (10) Blake Ford (K) Cam Little (K/P) Ashton Ngo (LS) Max Fletcher (P) Devin Bale (P) | 6-2 6-5 6-5 6-5 6-6 6-4 6-1 6-2 5-11 6-5 6-3 | 257 296 303 248 394 289 276 225 179 233 174 211 | Sr. R-Sr. R-Sr. Fr. Fr. Fr. Jr. Jr. So. Jr. | Jonesboro, Ark. (Jonesboro HS) Warren, Ark. (Warren HS) Henderson, Texas (Louisiana Tech) Dumas, Ark. (Dumas HS) Mableton, Ga. (Whitefield Academy) N. Little Rock, Ark. (N. Little Rock HS) Mansfield, Texas (Mansfield HS) Arlington, Texas (Lamar HS) Moore, Okla. (Southmoore HS) Andover, Kan. (Hutchinson CC) Melbourne, Australia (ProKick Australia) La Jolla, Calif. (Northern Colorado) |
| 90 93 94 95 97 99 Spec 28 29 30 31 37 39 46 48 | Zach Williams Jashaud Stewart Marcus Miller Keivie Rose Jon Hill Ian Geffrard Quincy Rhodes Jr. Kaleb James ialists (10) Blake Ford (K) Cam Little (K/P) Ashton Ngo (LS) Max Fletcher (P) Devin Bale (P) Tyler Larco (K/P) Owen Lawson (P) Eli Stein (LS) | 6-2 6-5 6-5 6-5 6-6 6-4 6-1 6-2 5-11 6-5 6-3 5-9 6-3 6-3 6-3 | 257 296 303 248 394 289 276 225 179 233 174 211 178 185 231 | Sr. R-Sr. R-Sr. Fr. Fr. Fr. Jr. Jr. Jr. So. Jr. R-Jr. R-Jr. So. | Jonesboro, Ark. (Jonesboro HS) Warren, Ark. (Warren HS) Henderson, Texas (Louisiana Tech) Dumas, Ark. (Dumas HS) Mableton, Ga. (Whitefield Academy) N. Little Rock, Ark. (N. Little Rock HS) Mansfield, Texas (Mansfield HS) Arlington, Texas (Lamar HS) Moore, Okla. (Southmoore HS) Andover, Kan. (Hutchinson CC) Melbourne, Australia (ProKick Australia) La Jolla, Calif. (Northern Colorado) Miami, Fla. (UT Martin) Kansas City, Mo. (Coffeyville CC) Cambridge, Wisc. (Cambridge HS) |
| 90 93 94 95 97 99 Spec 28 29 30 31 37 39 46 | Zach Williams Jashaud Stewart Marcus Miller Keivie Rose Jon Hill Ian Geffrard Quincy Rhodes Jr. Kaleb James ialists (10) Blake Ford (K) Cam Little (K/P) Ashton Ngo (LS) Max Fletcher (P) Devin Bale (P) Tyler Larco (K/P) Owen Lawson (P) | 6-2 6-5 6-5 6-5 6-6 6-4 6-1 6-2 5-11 6-5 6-3 5-9 6-3 | 257 296 303 248 394 289 276 225 179 233 174 211 178 185 | Sr. R-Sr. R-Sr. Fr. Fr. Fr. Jr. Jr. Jr. So. Jr. R-Jr. R-Jr. R-Jr. | Warren, Ark. (Warren HS) Henderson, Texas (Louisiana Tech) Dumas, Ark. (Dumas HS) Mableton, Ga. (Whitefield Academy) N. Little Rock, Ark. (N. Little Rock HS) Mansfield, Texas (Mansfield HS) Arlington, Texas (Lamar HS) Moore, Okla. (Southmoore HS) Andover, Kan. (Hutchinson CC) Melbourne, Australia (ProKick Australia) La Jolla, Calif. (Northern Colorado) Miami, Fla. (UT Martin) Kansas City, Mo. (Coffeyville CC) |

2023 ARKANSAS FOOTBALL 29/

No.

ALPHABETICAL ROSTER

| No. | Name | Pos. |
|----------|-----------------------------------|------|
| 19 | Rykar Acebo | |
| 2 | Andrew Armstrong | |
| 23 | Isaiah Augustave | RB |
| 22 | Jezreel Bachert | RB |
| 37 | Devin Bale | P |
| 5 | Cameron Ball | |
| 89 | Nathan Bax | |
| 87 | Kamron Bibby | |
| 24 | LaDarrius Bishop | |
| 10 | Anthony Booker Jr | |
| 43 | Brooks Both | |
| 78 | Joshua Braun | |
| 11 17 | Jaylon Braxton Tvrone Broden | |
| 1/ 74 | Luke Brown | |
| 71 | Brock Burns | |
| 90 | Vito Calvaruso | |
| 50 | Cole Carson | |
| 9 | Taurean Carter | |
| 72 | Andrew Chamblee | |
| 4 | Malik Chavis | |
| 17 | Hudson Clark | |
| 21 | Emmanuel Crawford | RB |
| 53 | Ty'Kieast Crawford | 0L |
| 6 | Jacolby Criswell | QB |
| 84 | Marlon Crockett | WR |
| 36 | Jordan Crook | |
| 0 | Nico Davillier | |
| 23 | Carson Dean | |
| 88 | Davion Dozier | |
| 7 | Rashod Dubinion | |
| 80 | Shamar Easter | |
| 73 | Brooks Edmonson | |
| 31 | Max Fletcher | |
| 28 26 | Blake Ford Christian Ford | |
| 20 10 | Cade Fortin | |
| 10 95 | lan Geffrard | |
| 86 | Kalil Girault | |
| 0 | AJ Green | |
| 3 | Antonio Grier | |
| 50 | Eric Gregory | |
| 30 | Var'Keyes Gumms | |
| 66 | Kai Hamilton | |
| 15 | Chris Harris | WR |
| 76 | E'Marion Harris | 0L |
| 33 | Dylan Hasz | |
| 9 | Luke Hasz | TE |
| 59 | Eli Henderson | 0L |
| 44 | Kaden Henley | LB |
| 94 | Jon Hill | |
| 55 | JJ Hollingsworth | |
| 40 | Landon Jackson | |
| 83 | Dazmin James | |
| 99 | Kaleb James | |
| 7 | Trajan Jeffcoat | |
| 1 20 | KJ Jefferson | |
| | Dominique Johnson | |
| 8 1 | Jayden Johnson Lorando Johnson | |
| ı 14 | RJ Johnson | |
| 14 60 | Luke Johnston | |
| 30 | Ethan Joseph | |
| 30 75 | Patrick Kutas | |
| 46 | Owen Lawson | |
| 39 | Tyler Larco | |
| 47 | Maddox Lassiter | |
| 62 | Brady Latham | |
| 21 | Jaylen Lewis | |
| 55 | Beaux Limmer | |
| 29 | Cam Little | |
| 51 | Devon Manuel | |
| 11 | Sam Mbake | WR |
| 11 | | DB |

NUMERICAL ROSTER

| | _ | | | | _ | |
|------------------------------|----------|-------------|-----|-------------|----------|---|
| Name | Pos. | Ht. | Wt. | CI. | Exp. | Hometown (High School/Previous School) |
| Nico Davillier | DL | 6-4 | 268 | So. | 1L | Maumelle, Ark. (Maumelle HS) |
| AJ Green | RB | 5-11 | 205 | Jr. | 2L | Tulsa, Okla. (Union HS) |
| KJ Jefferson | QB | 6-3 | 247 | R-Sr. | 3L | Sardis, Miss. (North Panola HS) |
| Lorando Johnson | DB | 6-0 | 193 | R-Jr. | TR | Lancaster, Texas (Lancaster HS/Baylor) |
| Andrew Armstrong | WR | 6-4 | 201 | R-Sr. | TR | Dallas, Texas (Bishop Dunne HS/TAMUC) |
| Dwight McGlothern | DB | 6-2 | 188 | Sr. | 1L | Houston, Texas (Klein Oak HS/LSU) |
| Antonio Grier | LB | 6-1 | 230 | *R-Sr. | TR | Atlanta, Ga. (Mays HS/USF) |
| Malachi Singleton | QB | 6-1 | 228 | Fr. | HS | Kennesaw, Ga. (North Cobb HS) |
| Malik Chavis | DB | 6-2 | 194 | R-Sr. | 3L | Rison, Ark. (Rison HS) |
| Isaac TeSlaa | WR | 6-4 | 216 | Sr. | TR | Hudsonville, Mich. (Unity Christian/Hillsdale) |
| Cameron Ball | DL | 6-5 | 319 | R-So. | 1L | Atlanta, Ga. (Tri-Cities HS) |
| Raheim Sanders | RB | 6-2 | 242 | Jr. | 2L | Rockledge, Fla. (Rockledge HS) |
| Jacolby Criswell | QB | 6-1 | 230 | R-Jr. | TR | Morrilton, Ark. (Morrilton HS/UNC) |
| John Morgan III | DL | 6-2 | 270 | *R-Sr. | TR | Upper Marlboro, Md. (DeMatha Catholic HS/Pitt) |
| Rashod Dubinion | RB | 5-10 | 216 | So. | 1L | Ellenwood, Ga. (Cedar Grove HS) |
| Trajan Jeffcoat | DL | 6-4 | 281 | *R-Sr. | TR | Columbia, S.C. (Irmo HS/Missouri) |
| Jayden Johnson | DB | 6-2 | 206 | Jr. | 2L | Cedartown, Ga. (Cedartown HS) |
| Ty Washington | TE | 6-4 | 247 | R-Fr. | RS | Leesburg, Ga. (Lee County HS) |
| Taurean Carter | DL | 6-3 | 303 | R-Sr. | 2L | Mansfield, Texas (Mansfield Legacy HS) |
| Luke Hasz | TE | 6-3 | 242 | Fr. | HS | Bixby, Okla. (Bixby HS) |
| Anthony Booker Jr. | DL | 6-4 | 351 | R-Sr. | TR | Cincinnati, Ohio (Winton Woods HS/Maryland) |
| Cade Fortin | QB | 6-3 | 220 | *R-Sr. | 1L | Suwanee, Ga. (North Gwinnett HS/USF) |
| Jaylon Braxton | DB | 6-0 | 185 | Fr. | HS | Frisco, Texas (Lone Star HS) |
| , | | | 205 | | | |
| Sam Mbake | WR | 6-3 | | So. *Cr | 1L TR | Kennesaw, Ga. (North Cobb HS) Wilmington, N.C. (Laney HS/Baylor) |
| Alfahiym Walcott | DB | 6-2 | 210 | *Sr. | | |
| Jaedon Wilson | WR | 6-3 | 179 | R-So. | 1L | DeSoto, Texas (DeSoto HS) |
| RJ Johnson | DB | 6-2 | 180 | Fr. | HS | Locust Grove, Ga. (Eagles Landing Christian) |
| Bryce Stephens | WR | 6-0 | 181 | R-So. | 1L | Oklahoma City, Okla. (John Marshall HS) |
| Chris Harris | WR | 5-10 | 186 | R-Jr. | SQ | Dumas, Ark. (Dumas HS) |
| Jaheim Singletary | DB | 6-2 | 187 | R-Fr. | TR | Jacksonville, Fla. (Riverside HS/Georgia) |
| Isaiah Sategna | WR | 5-11 | 180 | R-Fr. | RS | Fayetteville, Ark. (Fayetteville HS) |
| Tyrone Broden | WR | 6-7 | 195 | R-Sr. | TR | Detroit, Mich. (West Bloomfield HS/BGSU) |
| Hudson Clark | DB | 6-2 | 188 | R-Sr. | 3L | Dallas, Texas (Highland Park HS) |
| TJ Metcalf | DB | 6-1 | 206 | Fr. | HS | Birmingham, Ala. (Pinson Valley HS) |
| Chris Rhodes | WR | 6-0 | 179 | R-So. | TR | Independence, Mo. (Truman HS/Butler CC) |
| Rykar Acebo | QB | 6-4 | 197 | R-Fr. | RS | Jonesboro, Ark. (Jonesboro HS) |
| Dallas Young | DB | 6-0 | 194 | Fr. | HS | Gardendale, Ala. (Gardendale HS) |
| Dominique Johnson | RB | 6-1 | 252 | R-Jr. | 2L | Crowley, Texas (Crowley HS) |
| Alex Sanford | LB | 6-1 | 227 | Fr. | HS | Oxford, Miss. (Oxford HS) |
| Emmanuel Crawford | RB | 5-10 | 168 | Fr. | HS | Grove, Okla. (Grove HS) |
| Jaylen Lewis | DB | 6-0 | 182 | R-Fr. | RS | Brownsville, Tenn. (Haywood HS) |
| Jezreel Bachert | RB | 6-1 | 209 | R-Fr. | HS | Big Sandy, Texas (Big Sandy HS) |
| Brad Spence | LB | 6-2 | 237 | Fr. | HS | Houston, Texas (Klein Forest HS) |
| Isaiah Augustave | RB | 6-2 | 208 | Fr. | HS | Naples, Fla. (Naples HS) |
| Carson Dean | LB | 6-4 | 234 | Fr. | HS | Frisco, Texas (Hebron HS) |
| LaDarrius Bishop | DB | 6-0 | 183 | *R-Sr. | 4L | Ashdown, Ark. (Ashdown HS) |
| Quincey McAdoo | DB | 6-2 | 187 | So. | 1L | Clarendon, Ark. (Clarendon HS) |
| Kee'yon Stewart | DB | 6-0 | 185 | R-Sr. | TR | Houston, Texas (North Shore HS/TCU) |
| Christian Ford | DB | 6-0 | 181 | Fr. | HS | McKinney, Texas (McKinney HS) |
| Chris Paul Jr. | LB | 6-1 | 233 | R-So. | 1L | Cordele, Ga. (Crisp County HS) |
| Blake Ford | K | 6-1 | 225 | R-Fr. | RS | Arlington, Texas (Lamar HS) |
| Jaheim Thomas | LB | 6-4 | 240 | R-Jr. | TR | Cincinnati, Ohio (Princeton HS/Cincinnati) |
| Cam Little | K/P | 6-2 | 179 | Jr. | 2L | Moore, Okla. (Southmoore HS) |
| Var'keyes Gumms | TE | 6-3 | 242 | R-So. | TR | Houston, Texas (Dekaney HS/North Texas) |
| Ethan Joseph | DB | 6-2 | 205 | R-Fr. | RS | Alpharetta, Ga. (King's Ridge Christian) |
| Ashton Ngo | LS | 5-11 | 233 | Jr. | TR | Andover, Kan. (Andover HS/Hutchinson CC) |
| Max Fletcher | Р | 6-5 | 174 | So. | 1L | Melbourne, Australia (ProKick Australia) |
| Courtney Snelling | DB | 5-11 | 167 | R-Sr. | SQ | Little Rock, Ark. (Joe T. Robinson HS) |
| Landon Phipps | DB | 6-0 | 191 | R-Fr. | RS | Springdale, Ark. (Springdale HS) |
| Dylan Hasz | DB | 5-11 | 193 | Fr. | HS | Bixby, Okla. (Bixby HS) |
| Jabrae Shaw | DB | 5-10 | 196 | Fr. | HS | Pine Bluff, Ark. (Mills HS) |
| Hunter Talley | TE | 6-4 | 251 | R-Fr. | RS | Siloam Springs, Ark. (Siloam Springs HS) |
| Mani Powell | LB | 6-3 | 231 | So. | 1L | Fayetteville, Ark. (Fayetteville HS) |
| Jordan Crook | LB | 6-0 | 220 | So. | 1L | Duncanville, Texas (Duncanville HS) |
| Devin Bale | P | 6-3 | 211 | Jr. | TR | La Jolla, Calif. (La Jolla HS/Northern Colorado) |
| Anton Pierce | DB | 6-2 | 218 | Fr. | HS | Little Rock, Ark. (Mills HS) |
| Tyler Larco | K/P | 5-9 | 178 | R-Jr. | TR | Miami, Fla. (Miami Palmetto HS/UT Martin) |
| Aidan McCowan | | | 160 | R-Fr. | HS | Frisco, Texas (Frisco Independence HS) |
| | DB DI | 5-10 6-7 | | | | |
| Landon Jackson | DL | 6-7 6-2 | 281 | Jr. P-Er | 1L ps | Texarkana, Texas (Pleasant Grove HS/LSU) |
| Kyle Thompson Procks Both | DL | 6-3 6-0 | 284 | R-Fr. | RS 11 | Aledo, Texas (Aledo HS) |
| Brooks Both | LB | 6-0 | 230 | R-Jr. | 1L DS | Harrison, Ark. (Harrison HS) |
| Kaden Henley | LB | 6-2 | 230 | R-Fr. | RS | Springdale, Ark. (Shiloh Christian Academy) |
| Francis Sherman | TE | 6-3 | 247 | Sr. | TR | Bay Village, Ohio (Bay HS/Louisville) |
| Owen Lawson | Р | 6-3 | 185 | R-Jr. | TR | Kansas City, Mo. (Rockhurst HS/Coffeyvile CC) |

NUMERICAL ROSTER

| No. | Name | Pos. | Ht. | Wt. | CI. | Exp | |
|-----|--------------------|--------|-----|-----|----------|-----|--|
| 47 | Maddox Lassiter | TE | 6-3 | 238 | Fr. | HS | Warren, Ark. (Warren HS) |
| 47 | Braylon Watson | DB | 6-2 | 201 | R-Fr. | RS | Malvern, Ark. (Malvern HS) |
| 48 | Eli Stein | LS | 6-3 | 231 | So. | 1L | Cambridge, Wisc. (Cambridge HS) |
| 49 | John Paul Pickens | DB | 6-0 | 183 | R-Fr. | RS | Jonesboro, Ark. (Jonesboro HS) |
| 50 | Cole Carson | OL | 6-5 | 302 | R-So. | SQ | Bogata, Texas (Rivercrest HS) |
| 50 | Eric Gregory | DL | 6-4 | 318 | R-Sr. | 3L | Memphis, Tenn. (IMG Academy) |
| 51 | Devon Manuel | 0L | 6-9 | 310 | R-So. | 1L | Sunset, La. (Beau Chene HS) |
| 52 | Max Schmidly | LS | 6-3 | 207 | Fr. | HS | Charlotte, N.C. (Myers Park HS) |
| 52 | Donovan Whitten | LB | 6-3 | 242 | Fr. | HS | Arkadelphia, Ark. (Arkadelphia HS) |
| 53 | Ty'Kieast Crawford | OL | 6-5 | 326 | Sr. | 2L | Carthage, Texas (Carthage HS/Charlotte) |
| 54 | Joey Su'a | OL | 6-4 | 346 | Fr. | HS | Bentonville, Ark. (Bentonville HS) |
| 55 | JJ Hollingsworth | DL | 6-3 | 273 | R-Fr. | RS | Greenland, Ark. (Greenland HS) |
| 55 | Beaux Limmer | OL | 6-5 | 307 | R-Sr. | 3L | Tyler, Texas (Tyler Lee HS) |
| 56 | Amaury Wiggins | OL | 6-3 | 310 | R-So. | TR | Pensacola, Fla. (Pine Forrest HS/Coffeyville CC) |
| 56 | Zach Williams | DL | 6-4 | 250 | *Sr. | 4L | Little Rock, Ark. (Joe T. Robinson HS) |
| 57 | Mason Schueck | LB | 6-2 | 225 | R-Fr. | RS | Little Rock, Ark. (Pulaski Academy) |
| 58 | Jashaud Stewart | DL | 6-2 | 257 | Sr. | 3L | Jonesboro, Ark. (Jonesboro HS) |
| 59 | Eli Henderson | 0L | 6-4 | 290 | R-Fr. | RS | Duncan, S.C. (Byrnes HS) |
| 60 | Luke Johnston | 0L | 6-5 | 231 | Fr. | HS | Addison, Texas (Trinity Christian Academy) |
| 62 | Brady Latham | 0L | 6-5 | 312 | R-Sr. | 3L | Jenks, Okla. (Jenks HS) |
| 63 | Terry Wells | 0L | 6-5 | 310 | R-So. | SQ | Parkin, Ark. (Wynne HS) |
| 65 | Aaron Smith | 0L | 6-6 | 289 | Fr. | HS | Conway, Ark. (Conway HS) |
| 66 | Kai Hamilton | 0L | 6-4 | 299 | R-Fr. | RS | Hope, Ark. (Hope HS) |
| 67 | Josh Street | 0L | 6-6 | 311 | R-So. | 1L | Bentonville, Ark. (Bentonville HS) |
| 70 | Paris Patterson | 0L | 6-6 | 350 | Fr. | HS | East St. Louis, III. (East St. Louis HS) |
| 71 | Brock Burns | 0L | 6-4 | 272 | R-Fr. | RS | Ozark, Ark. (Ozark HS) |
| 72 | Andrew Chamblee | 0L | 6-6 | 304 | R-Fr. | RS | Maumelle, Ark. (Maumelle HS) |
| 73 | Brooks Edmonson | 0L | 6-4 | 315 | R-Fr. | RS | Bryant, Ark. (Bryant HS) |
| 74 | Luke Brown | 0L | 6-6 | 313 | Fr. | HS | Paris, Tenn. (Paris HS) |
| 75 | Patrick Kutas | 0L | 6-5 | 313 | So. | 1L | Memphis, Tenn. (Christian Brothers HS) |
| 76 | E'Marion Harris | 0L | 6-7 | 292 | R-Fr. | RS | Little Rock, Ark. (Joe T. Robinson HS) |
| 78 | Joshua Braun | 0L | 6-6 | 348 | R-Jr. | TR | Live Oak, Fla. (Suwanee HS/Florida) |
| 79 | Tommy Varhall | 0L | 6-8 | 345 | R-So. | TR | Overland Park, Kan. (IMG Academy/Maryland) |
| 80 | Shamar Easter | TE | 6-5 | 223 | Fr. | HS | Ashdown, Ark. (Ashdown HS) |
| 82 | Kaylon Morris | WR | 6-2 | 187 | Fr. | HS | Fayetteville, Ark. (Fayetteville HS) |
| 83 | Dazmin James | WR | 6-2 | 186 | Fr. | HS | Clayton, N.C. (Clayton HS) |
| 84 | Marlon Crockett | WR | 6-4 | 211 | R-So. | TR | Searcy, Ark. (Cabot HS/Memphis) |
| 85 | Jace Petty | WR | 5-8 | 170 | R-Fr. | HS | Frisco, Texas (Frisco Independence HS) |
| 86 | Kalil Girault | WR | 6-0 | 187 | R-So. | SQ | Haslet, Texas (Eaton HS) |
| 87 | Kamron Bibby | WR | 6-2 | 183 | R-Fr. | RS | El Dorado, Ark. (El Dorado HS) |
| 88 | Davion Dozier | WR | 6-4 | 205 | Fr. | HS | Moody, Ala. (Moody HS) |
| 89 | Nathan Bax | TE | 6-4 | 250 | *R-Sr. | 3L | Jefferson City, Mo. (Helias Catholic HS/III. St.) |
| 90 | Vito Calvaruso | ĸ | 6-3 | 200 | Sr. | 2L | Jefferson City, Mo. (Helias Catholic HS/Wisconsin) |
| 90 | Marcus Miller | DL | 6-5 | 296 | R-Sr. | 3L | Warren, Ark. (Warren HS) |
| 93 | Keivie Rose | DL | 6-3 | 303 | R-Sr. | TR | Henderson, Texas (Henderson HS/La. Tech) |
| 94 | Jon Hill | DL | 6-5 | 248 | R-So. | SQ | Dumas, Ark. (Dumas HS) |
| 95 | lan Geffrard | DL | 6-5 | 394 | Fr. | HS | Mableton, Ga. (Whitefield Academy) |
| 97 | Quincy Rhodes Jr. | DL | 6-6 | 289 | Fr. | HS | North Little Rock, Ark. (N. Little Rock HS) |
| 99 | Kaleb James | DL | 6-4 | 276 | Fr. | HS | Mansfield, Texas (Mansfield HS) |
| | Roster by Class: | Senior | | | ior - 16 | | Sophomore - 24 Freshman - 55 |

ALPHABETICAL ROSTER

| No. | Name | Pos. |
|----------|-----------------------------|------|
| 39 | Aidan McCowan | DB |
| 2 | Dwight McGlothern | |
| 18 | TJ Metcalf | |
| 90 | Marcus Miller | DL |
| 6 | John Morgan III | |
| 82 | Kaylon Morris | WR |
| 30 | Ashton Ngo | LS |
| 70 | Paris Patterson | 0L |
| 27 | Chris Paul Jr | |
| 85 | Jace Petty | |
| 32 | Landon Phipps | |
| 49 | John Paul Pickens | |
| 38 | Anton Pierce | |
| 35 | Mani Powell | |
| 18 | Chris Rhodes | |
| 97 | Quincy Rhodes Jr. | |
| 93 | Keivie Rose | |
| 5 | Raheim Sanders | |
| 20 | Alex Sanford | |
| 16 57 | Isaiah Sategna | |
| 57 52 | Mason Schueck | |
| 52 34 | Max Schmidly Jabrae Shaw | |
| 54 44 | Francis Sherman | |
| 44 15 | Jaheim Singletary | |
| 3 | Malachi Singleton | |
| 65 | Aaron Smith | |
| 31 | Courtney Snelling | |
| 22 | Brad Spence | |
| 48 | Eli Stein | |
| 14 | Bryce Stephens | |
| 58 | Jashaud Stewart | |
| 25 | Kee'yon Stewart | |
| 67 | Josh Street | |
| 54 | Joey Su'a | 0L |
| 34 | Hunter Talley | TE |
| 4 | Isaac TeSlaa | WR |
| 28 | Jaheim Thomas | LB |
| 41 | Kyle Thompson | |
| 79 | Tommy Varhall | 0L |
| 13 | Alfahiym Walcott | |
| 8 | Ty Washington | |
| 47 | Braylon Watson | |
| 63 | Terry Wells | |
| 52 | Donovan Whitten | |
| 56 | Amaury Wiggins | |
| 56 | Zach Williams | |
| 13 | Jaedon Wilson | |
| 19 | Dallas Young | DB |

FOOTBALL STAFF

| Coaching Staff |
|---|
| Sam Pittman Head Coach4th Season |
| Jimmy Smith Associate HC/Running Backs4th Season |
| Scott Fountain Asst. HC/Special Teams Coord4th Season |
| Dan Enos Offensive Coordinator/QBs 1st Season |
| Travis Williams Defensive Coordinator1st Season |
| Marcus Woodson Co-Defensive Coordinator 1st Season |
| Deke Adams Defensive Line2nd Season |
| Kenny Guiton Wide Receivers3rd Season |
| Cody Kennedy Offensive Line3rd Season |
| Morgan Turner Tight Ends1st Season |
| Deron Wilson Secondary 1st Season |
| |

| Graduate Assistants | |
|-----------------------------|------------|
| Branson Davis Defense | 1st Season |
| Trey Fitch Operations | |
| HT Fountain Special Teams | 1st Season |
| Tyrone Hopper Defense | 1st Season |
| Will Kennedy Offense | 2nd Season |
| | |

Quality Control/Analyst Sean Fogarty | Offense 2nd Season Kelvin Green | Defense 2nd Season Dan Sabock | Special Teams 1st Season Derek Kief | Offense 1st Season Nick Mathews | Defense 2nd Season Jake Trump | Defense 4th Season De'Vion Warren | Offense 2nd Season

Support Staff

| ouppoint orall | |
|---|------------|
| Patrick Doherty Football Chief of Staff | 4th Season |
| Amanda Gilpin Football Operations | 4th Season |
| Ben Sowders Strength & Conditioning | 1st Season |
| Dave Polanski Athletic Training | 6th Season |
| Dalton Withrow Equipment | 3rd Season |
| Brian Overton Player Personnel | 2nd Season |
| Danny Wheeler Player Development | 3rd Season |
| Jacob Tepp Video | 3rd Season |
| | |

PRONUNCIATIONS

| Isaiah Augustave | ab-gub-stov |
|---------------------|-------------|
| Jezreel Bachert | |
| | , |
| Taurean Carter | |
| Andrew Chamblee | |
| Malik Chavis | |
| Ty'Kieast Crawford | ty-KEAST |
| Nico Davillier | dava-YAY |
| E'Marion Harris | eh-mary-ON |
| lan Geffrard | jeff-rard |
| Kalil Girault | juh-rault |
| Dylan Hasz | haz |
| Luke Hasz | |
| Trajan Jeffcoat | tray-JON |
| Lorando Johnson | |
| Patrick Kutas | koo-tas |
| Sam Mbake | bah-KAY |
| Ashton Ngo | no |
| Mani Powell | manny |
| Keivie Rose | kee-vee |
| Isaiah Sategna | suh-TANE-ya |
| Jashaud Stewart | |
| Isaac TeSlaa | |
| Alfahiym Walcott | al-fuh-heem |
| | |



2023 (JUNIOR): Rushed four times for 22 yards (5.5 yards per carry) in season opening win vs. Western Carolina ... Made first career start in game two vs. Kent State, rushing 15 times for a team-leading 82 yards (5.5 yards per carry) on the ground ... Logged first career game with multiple rushing touchdowns after recording a career high two scores on the ground vs. BYU ... Finished with nine carries for 86 yards (9.6 ypc) against the Cougars ... Had a career-long 55-yard rushing touchdown vs. BYU ... First Razorback player to rush for two touchdowns and record a tackle in the same game since RB Broderick Green accomplished the feat against Eastern Michigan in 2009.

2022 (SOPHOMORE): Played in all 13 games, rushing for a career-best 414 yards on 87 carries with three touchdowns while adding six catches for 75 yards and eight kick returns for 127 yards ... Ran for 18 yards and one kick return for 16 yards in season-opening win over Cincinnati (Sept. 3) ... Carried nine times for 43 yards and his first touchdown of the season in win over South Carolina (Sept. 10) ... Returned a kick 34 yards, his longest of the season, in victory vs. Missouri State (Sept. 17) ... Gained 36 yards on nine carries against Texas A&M (Sept. 24) ... Scored his second TD of the year as part of an 18-yard, five carry game vs. Alabama (Oct. 1) ... Ran for 14 yards on six carries at Mississippi State (Oct. 8) ... Produced 51 rushing yards on 11 carries and 45 yards on a pair of receptions in win at BYU (Oct. 15) ... Carried the ball 10 times for 25 yards in victory at Auburn (Oct. 29) ... Gained 56 yards on six carries and 41 yards on three kick returns vs. Liberty (Nov. 5) ... Ran for 31 yards on seven carries vs. LSU (Nov. 12) ... Had 16 yards on five carries in win over Ole Miss (Nov. 19) ... Notched his first career 100-yard game in AutoZone Liberty Bowl win over Kansas (Dec. 28), running for 101 yards and a touchdown – a 20-yard run - on 13 carries to go with four catches for 30 yards.

2021 (FRESHMAN): Appeared in 12 games ... Totaled 227 yards and one touchdown on 47 rushing attempts, averaging 4.8 yards per carry ... Hauled in seven passes for 84 yards and a touchdown, averaging 12.0 yards per catch ... Recorded at least one reception in five games ... Accumulated 458 all-purpose yards during his freshman campaign ... Made his collegiate debut against Texas (Sept. 11), rushing for a career-high 67 yards and a touchdown on seven attempts ... Logged 37 yards on seven carries and caught two passes for 18 yards against Georgia Southern (Sept. 18) Had a career-long 48-yard reception, which resulted in his first collegiate receiving touchdown, against Texas A&M (Sept. 25) ... Averaged 4.7 yards per carry on six attempts at Georgia (Oct. 2) ... Rushed three times for 16 yards against Ole Miss (Oct. 9) ... Totaled 12 yards on four rushing attempts against Auburn (Oct. 16) ... Recorded a career-high nine rushing attempts for 36 yards, including a 29-yard scamper, against UAPB (Oct. 23) ... Tied career high in receptions with two at Alabama (Nov. 20) ... Totaled 26 yards on the ground, including a 17-yard run, on four attempts against Penn State (Jan. 1) in the Outback Bowl.

HIGH SCHOOL: Rated a four-star prospect by 247Sports and ESPN and a three-star prospect by Rivals ... Rated the No. 2 player in Oklahoma by 247Sports and No. 3 player in the state by ESPN ... Listed as an athlete by recruiting services ... Slotted in ESPN's Top 300 at No. 188 ... Played running back and cornerback for head coach Kirk Fridrich at Oklahoma power Union High School ... Named 6AI-2's co-MVP ... MaxPreps Preseason Oklahoma all-state ... His senior year rushed for 1,325 yards (7.8 ypc) and 19 touchdowns, leading Union to a state semifinal appearance ... During his senior season, ran for 808 yards and averaged 12.1 yards per carry over a five-game winning streak ... Scored five first half touchdowns (3 rushing, 2 receiving) in a win over Enid High School ... As a junior, rushed for 939 yards and nine touchdowns despite battling injuries ... Also competed in track and field, recording a wind-aided 10.38 time in the 100m dash at the Class 6A state meet as a freshman ... CHOSE ARKANSAS OVER:





Oklahoma, Oklahoma State, LSU, Baylor, South Carolina, Texas Tech and others. **PERSONAL:** Born Oct. 23, 2002.

| | Regular Season Comparison: Receiving - Texas A&M | | | | | | | | | | | |
|-------------|--|-----|-------|-----|------|------|----|----|------|-----|--|--|
| date | орр | w/l | gp/gs | rec | yds. | avg. | td | lg | tgts | yac | | |
| 9/25/2 1 | Razorbacks vs. Aggies | W | Р | 1 | 48 | 48.0 | 1 | 48 | 0 | 42 | | |
| Totals | | 1/0 | 1/0 | 1 | 48 | 48.0 | 1 | 48 | 0 | 42 | | |

| | Regular Season Rushing/Receiving Statistics | | | | | | | | | | | | |
|--------|---|--------------|----|-----|------|------|----|----|-----|------|--------|----|----|
| | | RUSHING RECE | | | | | | | | | EIVING | | |
| DATE | Team | GP | GS | no. | yds. | avg. | lg | td | no. | yds. | avg. | lg | td |
| 2021 | Arkansas | 12 | 0 | 47 | 227 | 4.8 | 30 | 1 | 7 | 84 | 12.0 | 48 | 1 |
| 2022 | Arkansas | 13 | 0 | 87 | 414 | 4.8 | 35 | 3 | 6 | 75 | 12.5 | 30 | 0 |
| 2023 | Arkansas | 4 | 3 | 31 | 190 | 6.1 | 55 | 2 | 2 | 14 | 7.0 | 7 | 0 |
| Totals | | 29 | 3 | 165 | 831 | 5.0 | 55 | 6 | 15 | 173 | 11.5 | 48 | 1 |

| | Regular Season Return Statistics | | | | | | | | | | | |
|--------|----------------------------------|------|------|------|----|----|-----|----|------|------|----|----|
| | KICKOFF RETURNS PUNT RETURNS | | | | | | | | | | | |
| DATE | Team | ret. | yds. | avg. | lg | td | no. | fc | yds. | avg. | lg | td |
| 2021 | Arkansas | 0 | 147 | 0.0 | 31 | 0 | 0 | 0 | 0 | 0.0 | 0 | 0 |
| 2022 | Arkansas | 0 | 127 | 0.0 | 34 | 0 | 0 | 0 | 0 | 0.0 | 0 | 0 |
| 2023 | Arkansas | 0 | 0 | 0.0 | 0 | 0 | 0 | 0 | 0 | 0.0 | 0 | 0 |
| Totals | | 0 | 274 | 0.0 | 34 | 0 | 0 | 0 | 0 | 0.0 | 0 | 0 |

| | | SHS. RUSHING/RECEIVING | |
|-----------------|--|------------------------|--|
| Rush Attempts | 15 vs. Kent St., Sep 09, 2023 11 at BYU, Oct 15, 2022 10 at Auburn, Oct 29, 2022 | Receiving Yards | 48 vs. Texas A&M, Sep 25, 2021 45 at BYU, Oct 15, 2022 20 vs. Ga. Southern, Sep 18, 2021 |
| | 9 vs. BYU, Sep 16, 2023 | | 10 at Alabama, Nov 20, 2021 |
| | 9 at Texas A&M, Sep 24, 2022 | | 9 vs. Texas, Sep 11, 2021 |
| | 2 more at 9. | Receiving TDs | 1 vs. Texas A&M, Sep 25, 2021 |
| Rushing Yards | 86 vs. BYU, Sep 16, 2023 | All-Purpose Yards | 97 vs. Liberty, Nov 05, 2022 |
| | 82 vs. Kent St., Sep 09, 2023 | | 96 at BYU, Oct 15, 2022 |
| | 67 vs. Texas, Sep 11, 2021 | | 93 vs. BYU, Sep 16, 2023 |
| | 56 vs. Liberty, Nov 05, 2022 | | 89 vs. Kent St., Sep 09, 2023 |
| | 51 at BYU, Oct 15, 2022 | | 76 at Ole Miss, Oct 09, 2021 |
| Rushing Average | 9.6 vs. Texas, Sep 11, 2021 | | 1 more at 76. |
| | 9.6 vs. BYU, Sep 16, 2023 | Kickoff Return Yards | 60 at Ole Miss, Oct 09, 2021 |
| | 5.5 vs. Kent St., Sep 09, 2023 | | 44 at LSU, Nov 13, 2021 |
| | 5.3 vs. Ga. Southern, Sep 18, 2021 | | 41 vs. Liberty, Nov 05, 2022 |
| | 4.8 vs. South Carolina, Sep 10, 2022 | | 38 vs. Kansas, Dec 28, 2022 |
| Rushing TDs | 2 vs. BYU, Sep 16, 2023 | | 34 vs. Missouri St., Sep 17, 2022 |
| | 1 vs. Alabama, Oct 01, 2022 | | |
| | 1 vs. South Carolina, Sep 10, 2022 | | |
| | 1 vs. Texas, Sep 11, 2021 | | |
| Receptions | 2 at BYU, Oct 15, 2022 | | |
| | 2 at Alabama, Nov 20, 2021 | | |
| | 2 vs. Ga. Southern, Sep 18, 2021 | | |
| | 1 vs. BYU, Sep 16, 2023 | | |
| | 4 more at 1. | | |

| | 2023 Game-By-Game Regular Season STATISTICS (Arkansas) | | | | | | | | | | | | |
|---------|--|-----|-----|------|------|----|----|-----|------|--------|----|--------|-------|
| RUSHING | | | | | | | | | RECI | EIVING | | | |
| date | Opponent | p/s | no. | yds. | avg. | lg | td | no. | yds. | avg. | lg | td w/l | score |
| 09/02 | Western Caro. | Р | 4 | 22 | 5.5 | 9 | 0 | 0 | 0 | 0.0 | 0 | 0 W | 56-13 |
| 09/09 | Kent St. | S | 15 | 82 | 5.5 | 23 | 0 | 1 | 7 | 7.0 | 7 | 0 W | 28-6 |
| 09/16 | BYU | S | 9 | 86 | 9.6 | 55 | 2 | 1 | 7 | 7.0 | 7 | 0 L | 31-38 |
| 09/23 | at LSU | S | 3 | 0 | 0.0 | 0 | 0 | 0 | 0 | 0.0 | 0 | 0 L | 31-34 |
| 2023 to | otals | 4-3 | 31 | 190 | 6.1 | 55 | 2 | 2 | 14 | 7.0 | 7 | 0 2-2 | |

SINGLE-GAME HIGHS: RUSHING/RECEIVING

Hometown: Sardis, Miss

Height: 6'3" Weight: 247lbs Birthday: 5/20/01 Class: Senior

K

2023 Manning Award Watch List 2023 Davey O'Brien Award Watch List 2023 Maxwell Award Watch List 2023 Preseason First-Team All-SEC (Athlon) 2023 Preseason Second-Team All-SEC (Media, Phil Steele) 2022 AutoZone Liberty Bowl MVP 2022 Outback Bowl MVP Davey O'Brien Award Great 8 (Sept. 27 & Oct. 11, 2021) 2020 Fall SEC Academic Honor Roll

2023 (REDSHIRT SENIOR): Finished 18-for-23 with 246 yards and three passing touchdowns along with one rushing score in season opening win vs. Western Carolina ... He has now thrown and rushed for a touchdown in the same game 11 times in his career ... Completed his first 12 passes vs. Western Carolina, making him the first Razorback quarterback to complete their first 12 passes of a game since QB Brandon Allen went 14-for-14 to start against Texas A&M in 2015 ... He finished by completing 13-of-19 passes for 136 yards and two scores vs. the Golden Flashes ... Finished 24-35-1- with 247 passing yards and a passing touchdown vs. BYU ... Has thrown for a touchdown in 15 consecutive games under center ... His 57 career passing touchdowns tie for third-most in the Razorbacks' record book ... Matches QB Matt Jones for the program record in touchdown responsibility with 77 (57 passing and 20 rushing) ... Completed 21 of 31 passing attempts for a season-high 289 yards and three touchdowns at LSU ... Posted his 10th career game with at least three passing touchdowns at LSU.

2022 (REDSHIRT JUNIOR): Posted another career year despite missing a pair of games due to injury as he continues his ascent up numerous all-time lists at Arkansas, starting 11 of the team's 13 games to enter the season with 26 career starts ... Passed for 2,648 yards and 24 touchdowns with five interceptions, completing 204-of-300 passes to go with 640 yards rushing and nine touchdowns on 158 carries ... Completed 68.0% of his passes, surpassing his 2021 percentage (67.3%) for second all-time at Arkansas ... Passed for at least one touchdown in each of his 11 starts, including multiple TDs in eight games with a career-high five at BYU (Oct. 16) ... Ran for a touchdown in each of the first games of the season and added a pair of two TD games on the ground against Auburn (Oct. 29) and Kansas (Dec. 28) ... Sits inside Arkansas' all-time Top 10 in completions (436 – 7th), yards (5,816 - 7th), touchdown passes (48 - 6th), 300-yard passing games (5 - 3rd), total plays (1,028 - 6th), total yards (7,245 -5th) and touchdown responsibility (67 - 4th) ... Led team to season-opening win over Cincinnati (Sept. 3) going 18-for-26 for 223 yards and three scores to go with 62 yards rushing and another score ... Went an efficient 18-for-21 for 162 yards and a score through the air in victory vs. South Carolina (Sept. 10) with an additional score on the ground with 67 yards rushing ... Passed for a career-high 385 yards on 19-of-31 passing in win over Missouri State (Sept. 17) with a touchdown pass and one rushing TD with 40 yards on nine carries ... Topped 100 yards rushing for the first time with 105 on 18 carries vs. Texas A&M (Sept. 24), passing for two touchdowns and 171 yards on 12-of-19 ... Tossed one TD on 13-of-24 for 155 yards vs. Alabama (Oct. 1) ... Set career-bests with five touchdown passes, 29 completions and 40 attempts with his fifth career 300-yard game going for 367 yards ... Five TD passes equaled third-most in a single game in school history and most since Brandon Allen's school record seven in 2015 ... Ran for a pair of scores and passed for a third in victory at Auburn going 16-for-24 with 234 yards passing and

45 yards rushing on 10 carries ... Played hurt vs. Liberty (Nov. 5) going 23-for-37 for 234 yards with one touchdown and a careerhigh two interceptions ... Threw three touchdown passes in win over Ole Miss (Nov. 19) and ran for 47 yards, passed for 168 yards on 17-of-22 ... Recorded his third straight game with 2+ touchdown passes with two at Missouri (Nov. 25), going 20-for-27 for 212 yards with 38 yards rushing and a touchdown ... Named AutoZone Liberty Bowl MVP after accounting for four total touchdowns (two rushing, two passing) and 417 total yards, including a career-high 130 yards rushing ... Passed for 287 yards on 19-of-29 on his way to earning his second straight bowl game MVP and leading Arkansas to their second consecutive bowl victory.

2021 (REDSHIRT SOPHOMORE): Started all 13 games at guarterback, completing 198-of-294 (67.3%) passes for 2,676 yards and 21 touchdowns ... Rushed for a team-leading 664 yards on 146 carries (4.5 ypc) with six scores on the ground ... His 2,676 passing yards rank ninth most in a single season in program history ... Wrote his name in the Arkansas record book in numerous places: season completions (198 - 8th), game completion percentage minimum 20 passes (.826 - 3rd), season completion percentage (.673 - 2nd), season passing yards (2,676 - 7th), game touchdown passes (4 - T8th), season TD passes (21 - 7th) ... Finished the year third in the SEC in average yards per completion (13.5) and in yards per pass attempt (9.1), ranking fourth in the league and 10th among all FBS quarterbacks in passing efficiency (164.7) ... Also ranked fourth in the league in completion percentage (67.3%), the second-best mark in a single season in Arkansas history ... Owns the highest single-season completion percentage in school history when attempting at least 250 passes ... Finished sixth in the SEC in total offense, generating 256.9 total yards of offense per game ... Finished the season as one of five FBS guarterbacks to total 20 or more touchdown passes with four or fewer interceptions ... One of eight FBS guarterbacks with 2,500+ passing vards, 20+ passing touchdowns, 500+ rushing yards and 5+ rushing scores on the season ... Totaled three games with 300+ passing yards and at least three touchdown passes, becoming the first Arkansas signal-caller to do so since Brandon Allen in 2015 ... His three 300+ yard passing games were the most for an Arkansas QB since Austin Allen produced four in 2016 ... First Razorback guarterback to have multiple games with at least two rushing touchdowns in the same season since 1997 ... Threw only four interceptions on the year and completed 171 consecutive passes without an interception, the second-longest streak in program history ... Totaled 89 yards on the ground with two rushing touchdowns in the season opener against Rice (Sept. 4), also threw for 128 yards and a touchdown on 12-of-21 (57.1%) passing ... First Arkansas player to run for at least two touchdowns and throw for a touchdown in a game since Rawleigh Williams did so against Mississippi State in 2014 ... Broke out for a career-high 366 passing yards and three touchdowns on 13 completions against Georgia Southern (Sept. 18), becoming only the fifth FBS quarterback since 2000 to throw for over 365 yards on 13 or fewer completions ... Hooked up with WR Treylon Burks for a 91-yard touchdown against Georgia Southern, the second longest touchdown pass in school history ... Completed 25-of-35 (71.4%) passes for 336 yards and three touchdowns while rushing for 85 yards and three scores in an epic performance at Ole Miss (Oct. 9) accounting for six touchdowns (3 passing, 3 rushing), the second most in program history ... Became one of only six SEC signal-callers since 2000 to have thrown for 3+ touchdowns and rushed for 3+ scores in a game, joining Texas A&M QB Johnny Manziel, Mississippi State QB Dak Prescott, Ole Miss QB Chad Kelly, LSU QB Joe Burrow and Ole Miss QB Matt Corral ... Threw for a career-best four touchdowns against UAPB (Oct. 23), completing a career-high 82.6% of his passes (19-of-23), the third-highest single-game completion percentage in school history (minimum of 20 attempts), for 191 yards and a touchdown against Mississippi State (Nov. 6) ... Connected on 14-of-19 (73.7%) passes for 98 yards against Penn State (Jan. 1) in the Outback Bowl with a careerbest 110 yards rushing and a touchdown on 20 carries, becoming the first Arkansas guarterback to rush for over 100 yards in a game since Matt Jones totaled 126 yards on the ground against Ole Miss in 2004 ... Earned Outback Bowl MVP honors for his performance, leading Arkansas to its first bowl game win since the 2016 Liberty Bowl and its first New Year's Day bowl game win since the 2000 Cotton Bowl ... Helped power the Razorbacks to a nine-win season, their most wins in a year since 2011 (10 wins).

2020 (REDSHIRT FRESHMAN): Played in five games, making one start ... Completed 20-of-41 (48.8%) passes for 295 yards and three touchdowns ... Rushed 28 times for 67 yards (2.4 ypc) and scored two touchdowns ... Saw first action of the season in the second half of the season opener against Georgia (Sept. 26), playing nine snaps and completing 1-of-2 passes for three yards and rushing for 16 yards ... Played two snaps at Mississippi State (Oct. 3) rushing twice ... Scored first rushing touchdown of the season on a 12-yard run in the fourth quarter at Florida (Nov. 14), seeing action in nine snaps ... Made his first start of the year and set multiple career marks, completing 18-of-33 passes for 274 yards with three touchdowns and also ran 13 times for 32 yards and a touchdown at Missouri (Dec. 5) ... Completed his first career touchdown pass in the first quarter, a 2-yard completion to tight end Blake Kern ... Hooked up with wide receiver Treylon Burks for a 68-yard touchdown pass, the longest throw of his career ... Registered the most passing yards by a Razorback freshman quarterback since 2008 ... Became the first Arkansas quarterback since 2010 to throw for at least 270 yards and three touchdowns while also rushing for a score ... First Razorback quarterback to throw for two or more touchdowns and rush for a score in SEC play since 2017 ... Engineered an

offense that posted 566 total yards, Arkansas' highest total since 2016 ... Played a career-high 87 snaps ... Played 21 snaps coming off the bench in the season finale against Alabama (Dec. 12), completing 1-of-6 passes for 18 yards and rushing six times for 11 yards ... According to Pro Football Focus, played 128 snaps and received a 57.1 passing grade.

2019 (FRESHMAN): Played in three games, starting one, as a true freshman for the Razorbacks in 2019 ... Appeared in games against Mississippi State (Nov. 2) and Western Kentucky (Nov. 9), before making his first collegiate start at LSU on Nov. 23 ... Made his debut against the Bulldogs and immediately made his presence known, rushing for 21 yards on his first snap ... After a 32-yard pass to Treylon Burks, Jefferson completed his first collegiate drive (four plays, 75 yards) with a five-yard touchdown run ... Saw 40 snaps against WKU, throwing for 60 yards on 6-of-15 passing, while rushing for 32 yards on 16 carries, scoring on a two-yard run ... Started against the top-ranked Tigers, going 7-of-14 for 105 yards passing in Baton Rouge ... First 100-yard passing game by an Arkansas QB since Oct. 19 against Auburn.

HIGH SCHOOL: Four-star prospect by Rivals, 247Sports and ESPN ... Rated as the fourth-ranked dual-threat quarterback in the country by 247Sports ... Slotted as the 12th overall player in the state of Mississippi by Rivals ... Placed in the Rivals Top 250 at No. 248 ... Four-year varsity letterwinner in football and basketball at North Panola High School in Sardis, Mississippi ... Helped the Cougars to the Mississippi state 3A semifinals, finishing the 2018 campaign with a 12-2 overall record ... Racked up 3,180 yards through the air on 166 of 275 passing in 14 games for a .604 completion percentage ... Averaged 227.1 yards per game, 19.2 per reception, with 37 passing touchdowns ... Second on the team in rushing by 40 yards, carrying the ball 115 times for 916 yards and seven touchdowns ... Played in the 2018 Alabama vs. Mississippi All-Star Game on Dec. 17 and set to play for USA Football in the 2019 International Bowl ... Back-to-back years throwing for 3,000+ yards, also doing so in 2017 ... Totaled 3,028 yards on 150 of 236 passing as the starting QB for the Cougars as a junior ... Tossed 36 touchdowns and three interceptions for a .636 completion percentage, averaging 216.3 yards per game ... Had a career year on the ground, rushing for 1,325 yards on 139 carries, scoring eight times with six games over 100 yards rushing ... Dropped the state semifinal game, completing 2017 with a 13-1 mark ... Completed his high school career with 40 wins, 9,582 passing yards, 2,922 rushing yards and 143 total touchdowns, including 119 passing ... CHOSE ARKANSAS OVER: Georgia, Kentucky, Mississippi State, Missouri, Ole Miss, Texas A&M, Vanderbilt, Baylor and others.

PERSONAL: Kenneth Dewayne Jefferson Jr. ... Has two dogs: Apollo and GiGi ... Enjoys shopping, shoes and cars ... Born May 20, 2001 ... Son of Katorie and James Moore ... Has one sibling, Jakaelyn.

| | | | Regula | r Season | Comparis | on: Passin | g - Texa | s A&M | | | | |
|----------------------------------|------|-------|--------|----------|----------|------------|----------|-------|-----|----|------|-------|
| date opp | w/l | gp/gs | С | att | yds. | avg. | td | lg | int | sk | skyd | rtg |
| 9/25/2 Razorback 1 vs. Aggies | | S | 7 | 15 | 212 | 14.1 | 2 | 85 | 0 | 1 | 5 | 132.6 |
| 9/24/2 Razorback 2 @ Aggies | ks L | S | 12 | 19 | 171 | 9.0 | 2 | 56 | 0 | 1 | 7 | 127.3 |
| Totals | 1/1 | 2/2 | 19 | 34 | 383 | 11.3 | 4 | 85 | 0 | 2 | 12 | |

| | | | | | Regular | Season P | assing St | atistics | | | | | | |
|--------|----------|----|----|------|---------|----------|-----------|----------|----|------|----|----|-----|-------|
| DATE | Team | gp | gs | att. | cmp. | pct. | yds | avg. | td | int. | lg | sk | lst | rate |
| 2019 | Arkansas | 0 | 0 | 31 | 14 | 45.2 | 197 | 6.4 | 0 | 1 | 38 | 5 | 45 | 52.8 |
| 2020 | Arkansas | 0 | 0 | 41 | 20 | 48.8 | 295 | 7.2 | 3 | 0 | 68 | 4 | 31 | 97.1 |
| 2021 | Arkansas | 13 | 13 | 294 | 198 | 67.3 | 2,676 | 9.1 | 21 | 4 | 91 | 27 | 161 | 114.3 |
| 2022 | Arkansas | 11 | 11 | 300 | 204 | 68.0 | 2,648 | 8.8 | 24 | 5 | 73 | 23 | 159 | 115.3 |
| 2023 | Arkansas | 4 | 4 | 108 | 76 | 70.4 | 918 | 8.5 | 9 | 3 | 65 | 11 | 74 | 112.3 |
| Totals | | 28 | 28 | 774 | 512 | 66.1 | 6,734 | 8.7 | 57 | 13 | 91 | 70 | 470 | 111.0 |

| | | | | GAME 5: | TEXAS A&M | | | |
|--------|----------|----|----|---------------|----------------------|------|----|----|
| | | | | Regular Seaso | n Rushing Statistics | | | |
| DATE | Team | gp | gs | no. | yds. | avg. | lg | td |
| 2019 | Arkansas | 0 | 0 | 30 | 58 | 1.9 | 21 | 2 |
| 2020 | Arkansas | 0 | 0 | 28 | 67 | 2.4 | 19 | 2 |
| 2021 | Arkansas | 13 | 13 | 146 | 664 | 4.5 | 49 | 6 |
| 2022 | Arkansas | 11 | 11 | 158 | 640 | 4.1 | 32 | 9 |
| 2023 | Arkansas | 4 | 4 | 47 | 128 | 2.7 | 25 | 1 |
| Totals | | 28 | 28 | 409 | 1,557 | 3.8 | 49 | 20 |

| | | | | | Regula | r Seas | son Pas | sing/F | Rush | ing S | tatis | tics | | | | | | | |
|--------|----------|----|----|------|--------|--------|---------|--------|------|-------|-------|------|-----|-------|-----|-------|------|----|----|
| | | | | | | | | PASS | ING | | | | | | | RUS | HING | | |
| DATE | Team | gp | gs | att. | cmp. | pct. | yds | avg. | td | int. | lg | sk | lst | rate | NO. | YDS. | AVG. | LG | TD |
| 2019 | Arkansas | 0 | 0 | 31 | 14 | 45.2 | 197 | 6.4 | 0 | 1 | 38 | 5 | 45 | 52.8 | 30 | 58 | 1.9 | 21 | 2 |
| 2020 | Arkansas | 0 | 0 | 41 | 20 | 48.8 | 295 | 7.2 | 3 | 0 | 68 | 4 | 31 | 97.1 | 28 | 67 | 2.4 | 19 | 2 |
| 2021 | Arkansas | 13 | 13 | 294 | 198 | 67.3 | 2,676 | 9.1 | 21 | 4 | 91 | 27 | 161 | 114.3 | 146 | 664 | 4.5 | 49 | 6 |
| 2022 | Arkansas | 11 | 11 | 300 | 204 | 68.0 | 2,648 | 8.8 | 24 | 5 | 73 | 23 | 159 | 115.3 | 158 | 640 | 4.1 | 32 | 9 |
| 2023 | Arkansas | 4 | 4 | 108 | 76 | 70.4 | 918 | 8.5 | 9 | 3 | 65 | 11 | 74 | 112.3 | 47 | 128 | 2.7 | 25 | 1 |
| Totals | | 28 | 28 | 774 | 512 | 66.1 | 6,734 | 8.7 | 57 | 13 | 91 | 70 | 470 | 111.0 | 409 | 1,557 | 3.8 | 49 | 20 |

| | SINGLE-GAME HIC | GHS: QUARTERBACK | < columnation of the second se |
|---------------------|--|----------------------|--|
| Pass Completions | 29 at BYU, Oct 15, 2022 | Rush Attempts | 20 vs. Penn St., Jan 01, 2022 |
| | 25 at Ole Miss, Oct 09, 2021 | | 20 at Ole Miss, Oct 09, 2021 |
| | 24 vs. BYU, Sep 16, 2023 | | 19 vs. South Carolina, Sep 10, 2022 |
| | 23 vs. Liberty, Nov 05, 2022 | | 18 at Texas A&M, Sep 24, 2022 |
| | 22 at Alabama, Nov 20, 2021 | | 18 vs. Cincinnati, Sep 03, 2022 |
| ards Passing | 385 vs. Missouri St., Sep 17, 2022 | | 1 more at 18. |
| | 367 at BYU, Oct 15, 2022 | Rushing Yards | 110 vs. Penn St., Jan 01, 2022 |
| | 366 vs. Ga. Southern, Sep 18, 2021 | | 105 at Texas A&M, Sep 24, 2022 |
| | 326 at Alabama, Nov 20, 2021 | | 89 vs. Rice, Sep 04, 2021 |
| | 326 at Ole Miss, Oct 09, 2021 | | 85 at Ole Miss, Oct 09, 2021 |
| D Passes | 5 at BYU, Oct 15, 2022 | | 73 vs. Texas, Sep 11, 2021 |
| | 4 vs. ArkPine Bluff, Oct 23, 2021 | Rushing Average | 9.9 vs. Rice, Sep 04, 2021 |
| | 3 vs. Western Caro., Sep 02, 2023 | | 7.3 vs. Texas, Sep 11, 2021 |
| | 3 vs. Ole Miss, Nov 19, 2022 | | 6.3 vs. Texas A&M, Sep 25, 2021 |
| | 3 vs. Cincinnati, Sep 03, 2022 | | 5.9 vs. Ole Miss, Nov 19, 2022 |
| | 3 more at 3. | | 5.8 at Texas A&M, Sep 24, 2022 |
| Completion Percenta | ge 85.7 vs. South Carolina, Sep 10, 2022 | Rushing TDs | 3 at Ole Miss, Oct 09, 2021 |
| | 82.6 vs. Mississippi St., Nov 06, 2021 | | 2 at Auburn, Oct 29, 2022 |
| | 78.9 vs. Missouri, Nov 26, 2021 | | 2 vs. Rice, Sep 04, 2021 |
| | 78.3 vs. Western Caro., Sep 02, 2023 | | 1 vs. Western Caro., Sep 02, 2023 |
| | 77.3 vs. Ole Miss, Nov 19, 2022 | | 1 at Texas A&M, Sep 24, 2022 |
| | | | 4 more at 1. |

| | | 300-Yard Pa | ssing Games (5): Reg | ular Season | | |
|----------|-----------------|-------------|----------------------|-------------|----|----|
| date | team | no. | yds. | avg. | lg | td |
| 09/18/21 | GA. SOUTHERN | 13 | 366 | 28.2 | 91 | 3 |
| 10/09/21 | at Ole Miss | 25 | 326 | 13.0 | 46 | 3 |
| 11/20/21 | at Alabama | 22 | 326 | 14.8 | 66 | 3 |
| 09/17/22 | MISSOURI ST. | 19 | 385 | 20.3 | 73 | 2 |
| 10/15/22 | at BYU | 29 | 367 | 12.7 | 39 | 5 |

| | | | 2 | .023 G | ame-E | 3y-Gam | ne Reg | ular Se | easo | n ST | ATIS | TICS (Ar | kansas) |) | | | | | |
|--------|------------------|-----|-----|--------|-------|--------|--------|---------|------|------|------|----------|---------|-----|------|-----|----|-----|-------|
| | | | | | | | PA | SSING | ; | | | | | | RUSH | ING | | | |
| date | Opponent | p/s | att | cmp | yds | pct | y/a | y/c | td | int | lg | SK/YD | rate | att | yds | lg | td | w/l | score |
| 09/02 | Western Caro. | S | 23 | 18 | 246 | 78.3 | 10.7 | 13.7 | 3 | 0 | 65 | 1/13 | 150.8 | 5 | 11 | 17 | 1 | W | 56-13 |
| 09/09 | Kent St. | S | 19 | 13 | 136 | 68.4 | 7.2 | 10.5 | 2 | 0 | 36 | 2/15 | 39.6 | 13 | 48 | 18 | 0 | W | 28-6 |
| 09/16 | BYU | S | 35 | 24 | 247 | 68.6 | 7.1 | 10.3 | 1 | 1 | 30 | 4/19 | 79.2 | 13 | 21 | 19 | 0 | L | 31-38 |
| 09/23 | at LSU | S | 31 | 21 | 289 | 67.7 | 9.3 | 13.8 | 3 | 2 | 59 | 4/27 | 87.5 | 16 | 48 | 25 | 0 | L | 31-34 |
| 2023 t | otals | 4-4 | 108 | 76 | 918 | 70.4 | 8.5 | 12.1 | 9 | 3 | 65 | 11/74 | 112.3 | 47 | 128 | 25 | 1 | 2-2 | |



2023 (REDSHIRT JUNIOR): Made first start as a Razorback and finished with two solo stops, including a tackle for a loss of seven yards, in season opening win vs. Western Carolina ... Recorded a tackle and PBU vs. Western Carolina ... Tallied one stop vs. BYU ... Totaled three stops at LSU.

At Baylor

2022 (**REDSHIRT SOPHOMORE**): Played and started in 12 games, only missing the Armed Forces Bowl vs. Air Force ... Totaled 16 tackles, including 1.5 tackles for a loss with one forced fumble and five pass breakups ... Had two tackles at No. 21 BYU (9/10) ... Forced a fumble at Iowa State (9/24) ... Had two tackles, including half a tackle for loss, and two pass breakups vs. No. 7 Oklahoma State (10/1) ... Had a pass breakup and a tackle at West Virginia (10/13) ... Broke up a pass vs. Kansas (10/22) ... Had three tackles in a win at Oklahoma (11/5) ... Had four tackles and a pass breakup at No. 23 Texas (11/25) ... Transferred to Arkansas following the season and went through spring practice with the Razorbacks.

2021 (REDSHIRT FRESHMAN): Played in eight games with one start in the Sugar Bowl against Ole Miss ... Missed six games due to injury after appearing in the first two games and returned for the TCU game (11/6) making four tackles with 0.5 sacks ... Recorded his first career tackle at TCU (11/6) ... Collected a solo tackle at Kansas State (11/20) ... Was credited with the half sack of his career against Texas Tech ... Notched a solo tackle against Ole Miss in the Sugar Bowl (1/1).

2020 (FRESHMAN): Redshirted during his first season at Baylor.

HIGH SCHOOL: Prepped at Lancaster High School for coach Chris Gilbert ... Led team to a 11-3 record in 2019 ... Top-ranked cornerback in the DFW area ... 2019 SportsDayHS First Team All-Area selection in 2019 after finishing his senior season with two interceptions and seven pass breakups ... Four-star prospect according to ESPN ... No. 252 nationally ... No. 41 in Texas ... No. 21 corner in the country ... 247 Sports rates as a four-star prospect ... No. 55 in Texas ... No. 28 corner nationally ... Rivals calls him a three-star recruit ... No. 52 in Texas ... Received a three-star ranking from Dave Campbell's Texas Football ... No. 58 in Texas ... Selected to DCTF 2019 Whataburger Super Team ... Dallas Morning-News ranked as No. 10 player overall in Metroplex ... Top ranked defensive back in Dallas-Forth Worth area ... Was named to the 2019 Preseason Texas All-State football team ... Named to the 2017 MaxPreps Sophomore All-America Second Team Defense ... Also competed in track & field ... Picked Baylor over 24 different schools, including Alabama, LSU, Texas A&M, TCU and Texas Tech.

PERSONAL: Son of Stacy Johnson ... Has one sister, Raina Delee ... Nickname is Snaxx.

| | | | | | | R | egu | ılar S | easo | n Dei | fens | ive S | Statis | tics | | | | | | | | | | | | | |
|--------|----------|----|----|----|----|---|-----|--------|------|-------|------|-------|--------|------|-----|----|----|------|----|-----|----|---|---|----|----|-----|----|
| | | | | | | | TA | CKLE | S | | | IN | TERC | EPT | ION | S | (|). F | UM | B | | S | T | | | MIS | SC |
| DATE | Team | GP | GS | ΤK | S | а | tfl | yds | sk | yds | qh | no | yds | lg | td | pd | ff | fr | td | yds | ΤK | s | а | ff | fr | S | а |
| 2021 | Baylor | 7 | 0 | 4 | 3 | 1 | 0 | 0 | 0.5 | 3.0 | 0 | 0 | 0 | 0 | 0 | 0 | 0 | 0 | 0 | 0 | 0 | 0 | 0 | 0 | 0 | 0 | 0 |
| 2022 | Baylor | 12 | 12 | 16 | 12 | 4 | 1 | 1 | 0.0 | 0.0 | 0 | 0 | 0 | 0 | 0 | 5 | 1 | 0 | 0 | 0 | 0 | 0 | 0 | 0 | 0 | 0 | 0 |
| 2023 | Arkansas | 4 | 4 | 7 | 3 | 4 | 1 | 1 | 0.0 | 0.0 | 0 | 0 | 0 | 0 | 0 | 1 | 0 | 0 | 0 | 0 | 0 | 0 | 0 | 0 | 0 | 0 | 0 |
| Totals | | 23 | 16 | 27 | 18 | 9 | 2 | 3 | 0.5 | 3.0 | 0 | 0 | 0 | 0 | 0 | 6 | 1 | 0 | 0 | 0 | 0 | 0 | 0 | 0 | 0 | 0 | 0 |



| | SINGLE-GA | ME HIGHS: DEFENSIVE | |
|---------------|-----------------------------------|---------------------|-----------------------------------|
| Total Tackles | 3 at Oklahoma, Nov 05, 2022 | Passes Defensed | 2 vs. Oklahoma St., Oct 01, 2022 |
| | 2 vs. Western Caro., Sep 02, 2023 | | 1 vs. Kent St., Sep 09, 2023 |
| | 2 vs. Oklahoma St., Oct 01, 2022 | | 1 vs. Kansas, Oct 22, 2022 |
| | 2 at Iowa St., Sep 24, 2022 | | 1 at West Virginia, Oct 13, 2022 |
| | 1 more at 2. | Forced Fumbles | 1 at Iowa St., Sep 24, 2022 |
| Solo Tackles | 2 vs. Western Caro., Sep 02, 2023 | Tackles For Loss | 1 vs. Western Caro., Sep 02, 2023 |
| | 2 at Oklahoma, Nov 05, 2022 | | 1 at Iowa St., Sep 24, 2022 |
| | 2 at Iowa St., Sep 24, 2022 | | |
| | 1 more at 2. | | |
| Sacks | 0.5 vs. Texas Tech, Nov 26, 2021 | | |

| | | | | | 202 | | ame-l CKLE | - | Game | Reg | | Seas ERCI | | | | | | (Ark UN | | as) | S | Т | | | MIS | C | | |
|---------|------------------|-----|----|---|-----|-----|---------------|-----|------|-----|----|---------------------|----|----|----|----|----|-------------------|-----|-----|---|---|----|----|-----|---|-----|-------|
| date | Opponent | p/s | ТΚ | | s a | sk | yds | tfl | yds | QH | NO | yds | lg | td | pd | ff | fr | td | yds | ТΚ | s | а | ff | fr | S | а | w/l | score |
| 09/02 | Western Caro. | S | 2 | 2 | 20 | 0.0 | 0.0 | 1 | 1 | 0 | 0 | 0 | 0 | 0 | 0 | 0 | 0 | 0 | 0 | 0 | 0 | 0 | 0 | 0 | 0 | 0 | W | 56-13 |
| 09/09 | Kent St. | S | 1 | (|) 1 | 0.0 | 0.0 | 0 | 0 | 0 | 0 | 0 | 0 | 0 | 1 | 0 | 0 | 0 | 0 | 0 | 0 | 0 | 0 | 0 | 0 | 0 | W | 28-6 |
| 09/16 | BYU | S | 1 | (|) 1 | 0.0 | 0.0 | 0 | 0 | 0 | 0 | 0 | 0 | 0 | 0 | 0 | 0 | 0 | 0 | 0 | 0 | 0 | 0 | 0 | 0 | 0 | L | 31-38 |
| 09/23 | at LSU | S | 3 | | 12 | 0.0 | 0.0 | 0 | 0 | 0 | 0 | 0 | 0 | 0 | 0 | 0 | 0 | 0 | 0 | 0 | 0 | 0 | 0 | 0 | 0 | 0 | L | 31-34 |
| 2023 to | otals | 4-4 | 7 | 1 | 34 | 0.0 | 0.0 | 1 | 1 | 0 | 0 | 0 | 0 | 0 | 1 | 0 | 0 | 0 | 0 | 0 | 0 | 0 | 0 | 0 | 0 | 0 | 2-2 | |



2023 (REDSHIRT SENIOR): Caught a team-high five passes for 78 yards and a touchdown in Arkansas' season opening win vs. Western Carolina ... Has at least one reception in his last 19 games ... Hauled in a team-high four receptions for 21 yards and two touchdowns against Kent State ... Has caught multiple touchdown receptions in a game six times in his career ... Caught a team-high nine passes for a team-high 98 yards vs. BYU ... Reeled in six receptions for 76 yards at LSU.

At Texas A&M-Commerce

2022 (REDSHIRT JUNIOR): Played in 11 games and caught a team-leading 62 passes for a team-high 1,020 yards (16.5 ypc) and a team-best 13 touchdowns ...Averaged 92.7 receiving yards per game ... Finished the season as TAMUC's first 1,000-yard receiver since 2014 ... Eclipsed the 100-yard receiving mark in six of the Lions' 11 games ... Caught a touchdown in seven of 11 games, recording multiple touchdown receptions in four games ... Recorded at least three receptions in all 11 games ... Had three catches for 134 yards and a career-best three touchdowns against Lincoln (Calif.) (Sept. 1) ... Logged six receptions for 95 yards and a score at Tennessee Tech (Sept. 10) ... Posted seven catches for 104 yards at Sam Houston (Sept. 17) ... Matched his career best with three touchdowns on four receptions for 119 yards against North American (Sept. 24) ... Hauled in eight passes for a career-high 153 yards and a pair of touchdowns at No. 20/19 Southeastern Louisiana (Oct. 8) ... Turned in his third straight game with multiple receiving touchdown on six catches against Houston Christian (Oct. 22) ... Six catches for 42 yards against No. 9/8 UIW (Oct. 29) ... Posted four receptions for 83 yards and a touchdown against Northwestern State (Nov. 5) ... Tallied five catches for 38 yards at Nicholls (Nov. 12) ... Caught four passes for 37 yards in the season finale against Tennessee State (Nov. 19) ... Transferred to Arkansas following the season and participated in spring practice.

2021 (REDSHIRT SOPHOMORE): Played in 10 games ... Recorded 15 receptions for 297 yards (19.8 ypc) and three touchdowns ... First career reception came at No. 12 CSU Pueblo (Sept. 2) ... Caught one pass for a 74-yard touchdown against Western New Mexico (Oct. 16) ... Grabbed a season-high four catches for 36 yards at West Texas A&M (Oct. 23) ... Logged his first career multi-score game against UT-Permian Basin (Oct. 30), matching his season high with four catches for a season-best 81 yards and a pair of touchdowns.

2020 (REDSHIRT FRESHMAN): No season due to the COVID-19 pandemic.

2019 (FRESHMAN): Redshirt season ... Did not appear in any games.

HIGH SCHOOL: Two-year letter winner in football at Bishop Dunne High School ... Recorded 30 catches for 450 yards and seven touchdowns in his career... Was named Honorable Mention All-District ... National Honor Society member.

PERSONAL: Son of Kaprisha and Arthur Armstrong ... Has four siblings, Adonis Armstrong, Mark'll Walker, Arthur Armstrong Jr. and Ariel Peterson ... Birthdate: Oct. 31, 2000.

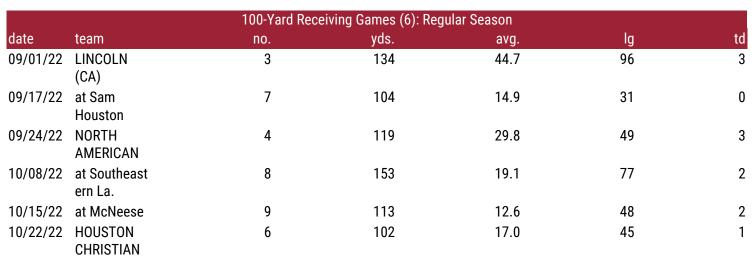


| | | | | Regula | ar Season R | ushing/Re | ceiving S | Statistics | \$ | | | | |
|--------|-----------------------|----|----|--------|-------------|-----------|-----------|------------|-----|------|------|----|----|
| | | | | | RECE | IVING | | | | RUS | HING | | |
| DATE | Team | GP | GS | no. | yds. | avg. | lg | td | no. | yds. | avg. | lg | td |
| 2021 | Tex. A&M- Commerce | 9 | 3 | 15 | 297 | 19.8 | 74 | 3 | 0 | 0 | 0.0 | 0 | 0 |
| 2022 | Tex. A&M- Commerce | 9 | 9 | 62 | 1,020 | 16.5 | 96 | 13 | 0 | 0 | 0.0 | 0 | 0 |
| 2023 | Arkansas | 4 | 4 | 24 | 273 | 11.4 | 29 | 3 | 0 | 0 | 0.0 | 0 | 0 |
| Totals | | 22 | 16 | 101 | 1,590 | 15.7 | 96 | 19 | 0 | 0 | 0.0 | 0 | 0 |

Regular Season Return Statistics

| | | | KICKOFF | RETURNS | | | | F | UNT RETU | RNS | | |
|--------|-----------------------|------|---------|---------|----|----|-----|----|----------|------|----|----|
| DATE | Team | ret. | yds. | avg. | lg | td | no. | fc | yds. | avg. | lg | td |
| 2021 | Tex. A&M- Commerce | 0 | 0 | 0.0 | 0 | 0 | 0 | 0 | 0 | 0.0 | 0 | 0 |
| 2022 | Tex. A&M- Commerce | 0 | 18 | 0.0 | 18 | 0 | 0 | 0 | 0 | 0.0 | 0 | 0 |
| 2023 | Arkansas | 0 | 0 | 0.0 | 0 | 0 | 0 | 0 | 0 | 0.0 | 0 | 0 |
| Totals | | 0 | 18 | 0.0 | 18 | 0 | 0 | 0 | 0 | 0.0 | 0 | 0 |

| | SINGLE-GAME H | IIGHS: RECEIVING | |
|------------------------|---|-------------------|---------------------------------------|
| Receptions | 9 vs. BYU, Sep 16, 2023 | Receiving TDs | 3 vs. North American, Sep 24, 2022 |
| | 9 at McNeese, Oct 15, 2022 | | 3 vs. Lincoln (CA), Sep 01, 2022 |
| | 8 at Southeastern La., Oct 08, 2022 | | 2 vs. Kent St., Sep 09, 2023 |
| | 7 at Sam Houston, Sep 17, 2022 | | 2 at McNeese, Oct 15, 2022 |
| | 6 vs. UIW, Oct 29, 2022 | | 2 more at 2. |
| | 2 more at 6. | All-Purpose Yards | 153 at Southeastern La., Oct 08, 2022 |
| Receiving Yards | 153 at Southeastern La., Oct 08, 2022 | | 134 vs. Lincoln (CA), Sep 01, 2022 |
| | 134 vs. Lincoln (CA), Sep 01, 2022 | | 119 vs. North American, Sep 24, 2022 |
| | 119 vs. North American, Sep 24, 2022 | | 113 at McNeese, Oct 15, 2022 |
| | 113 at McNeese, Oct 15, 2022 | | 113 at Tennessee Tech, Sep 10, 2022 |
| | 104 at Sam Houston, Sep 17, 2022 | | |
| Receiving Averag | e 44.7 vs. Lincoln (CA), Sep 01, 2022 | | |
| | 29.8 vs. North American, Sep 24, 2022 | | |
| | 20.8 vs. Northwestern St., Nov 05, 2022 | | |
| | 20.3 vs. Tex. Permian Basin, Oct 30, 2021 | | |
| | 19.1 at Southeastern La., Oct 08, 2022 | | |



| | | | 2023 | | -Game Reg EIVING | gular Sea | ason ST | ATISTIC | | as) HING | | | |
|---------|------------------|-----|------|------|----------------------------|-----------|---------|---------|------|-------------|----|--------|-------|
| date | Opponent | p/s | no. | yds. | avg. | lg | td | no. | yds. | avg. | lg | td w/l | score |
| 09/02 | Western Caro. | S | 5 | 78 | 15.6 | 29 | 1 | 0 | 0 | 0.0 | 0 | 0 W | 56-13 |
| 09/09 | Kent St. | S | 4 | 21 | 5.3 | 9 | 2 | 0 | 0 | 0.0 | 0 | 0 W | 28-6 |
| 09/16 | BYU | S | 9 | 98 | 10.9 | 21 | 0 | 0 | 0 | 0.0 | 0 | 0 L | 31-38 |
| 09/23 | at LSU | S | 6 | 76 | 12.7 | 22 | 0 | 0 | 0 | 0.0 | 0 | 0 L | 31-34 |
| 2023 to | otals | 4-4 | 24 | 273 | 11.4 | 29 | 3 | 0 | 0 | 0.0 | 0 | 0 2-2 | |



2023 Bronko Nagurski Watch List

2023 Preseason First-Team All-SEC (Athlon)

2023 Preseason Second-Team All-SEC (Media, Phil Steele)

2022 Second-Team All-SEC (Coaches)

2022 Third-Team All-SEC (PFF)

2023 (SENIOR): Recorded a tackle for a loss of four yards and an interception in season opening win against Western Carolina ... Dating back to 2022 Liberty Bowl, he recorded an interception in back-to-back games ... Part of a Razorback defense that picked off four passes vs. the Catamounts ... Had three stops, a forced fumble and PBU vs. BYU ... After intercepting LSU QB Jayden Daniels, McGlothern tallied his third forced turnover of the season (2 INT, 1 FF) ... It was his seventh career interception ... Had three tackles an an interception at LSU.

2022 (JUNIOR): Made an immediate impact in his first season at Arkansas, earning Second-Team All-SEC honors from the league's coaches and third-team recognition from Pro Football Focus after leading the team and ranking second in the league with four interceptions ... Posted a career year with highs in tackles (52), interceptions (4), forced fumbles (2), fumbles recovered (1) and passes defended (10) ... Started all 13 games in the Arkansas secondary at cornerback ... Started his Razorback career with a bang, picking off a pass to go with four tackles in the season-opening win over Cincinnati (Sept. 3) ... Made it two in a row with an interception vs. South Carolina (Sept. 10), recording four tackles in the win ... Logged one stop vs. Missouri State (Sept. 17) and two vs. Texas A&M (Sept. 24) ... Intercepted his third pass in the team's first five games, picking off Alabama QB Bryce Young in the red zone vs. Crimson Tide (Oct. 1) ... Recorded three tackles and broke one pass at Mississippi State (Oct. 8) ... Forced a fumble and made five stops in win at BYU (Oct. 15) ... Broke up a pass and made seven tackles at Auburn (Oct. 29) ... Posted three tackles vs. Liberty (Nov. 5) and a pair of stops vs. his former team LSU (Nov. 12) ... Made eight stops in win over Ole Miss (Nov. 19) to go with a forced fumble and fumble recovery ... Broke up a pair of passes and recorded two tackles at Missouri (Nov. 25) ... Set a career-high with 10 tackles in AutoZone Liberty Bowl victory over Kansas (Dec. 28), picking off his fourth pass of the season in the win.

At LSU

2021 (SOPHOMORE): Played in 10 games with six starts, registering 32 tackles, six pass breakups, one forced fumble, one interception and a touchdown ... Made first collegiate start and finished with two solo tackles, including one tackle for loss against Central Michigan (Sept. 18) ... Accumulated five tackles against Mississippi State (Sept. 25) ... Finished with five unassisted stops, including one for loss, against Auburn (Oct. 2) ... Contributed one tackle and broke up a pass against Kentucky (Oct. 9) ... Picked off one pass and returned it 37 yards for a touchdown while also registering four solo tackles and three pass breakups against Florida (Oct. 16) ... Charted two tackles against Ole Miss (Oct. 23) ... Led the Tigers with a career-high eight tackles, including two for loss against Alabama (Nov. 6) ... Logged three tackles and broke up a pass against Arkansas (Nov. 13) ... Carded two tackles against Texas A&M (Nov. 27).

2020 (FRESHMAN): Played in seven games with no starts ... Came on strong at the end of the year, seeing significant action in wins over Florida and Ole Miss ... Had career-best four tackles and a pass breakup in win over Florida ... Followed that with a pair of tackles and a pass breakup in win over Ole Miss ... Had three tackles in win over Arkansas.



HIGH SCHOOL: One of the nation's top prep prospects for the Class of 2020 ... Ranked No. 19 in the 247Sports Composite Rankings and listed as a Top 300 overall prospect ... As a senior at Klein Oak, was a two-way standout ... Recorded four interceptions on the defensive side of the ball and caught 66 passes for 1,307 yards and 18 touchdowns on offense ... Totaled 15 interceptions during his prep career ... On offense, capped his career with 2,593 receiving yards and 34 touchdowns ... Competed in the 2020 All-American Bowl in San Antonio, where he recorded two interceptions.

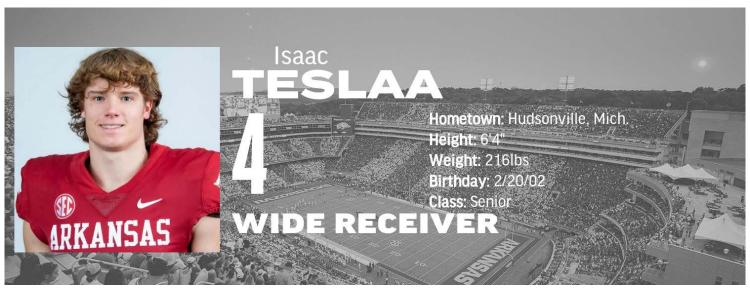
PERSONAL: Born Feb. 6, 2002.

| | | | | r Season ackles | Compari | son: Defe | nsive - Te | exas A& | М | | | r | nisc | |
|--|-----|-------|-----|--------------------|---------|-----------|------------|---------|-----|----|----|----|------|----|
| date opp | w/l | gp/gs | tot | solo | asst | sack | yds. | int | tfl | pd | qh | td | ff | fr |
| 11/27/ Fighting 21 Tigers vs. Aggies | W | Р | 2 | 1 | 1 | 0.0 | 0.0 | 0 | 0 | 0 | 0 | 0 | 0 | 0 |
| 9/24/2 Razorbacks 2 @ Aggies | L | S | 2 | 2 | 0 | 0.0 | 0.0 | 0 | 0 | 0 | 0 | 0 | 0 | 0 |
| Totals | 1/1 | 2/1 | 4 | 3 | 1 | 0.0 | 0.0 | 0 | 0 | 0 | 0 | 0 | 0 | 0 |

| | | | | | | Reg | jula | r Sea | ison | Defe | nsiv | e St | atistio | CS | | | | | | | | | | | | | |
|--------|----------|----|----|-----|----|-----|------------|-------|------|------|------|------|---------|-----|-----|----|----|------|----|-----|----|---|---|----|----|-----|----|
| | | | | | | 1 | FAC | KLES | 5 | | | IN | TERC | EPT | ION | S | (|). F | UM | B | | S | Т | | | MIS | SC |
| DATE | Team | GP | GS | ΤK | S | а | tfl | yds | sk | yds | qh | no | yds | lg | td | pd | ff | fr | td | yds | ΤK | s | а | ff | fr | S | а |
| 2020 | LSU | 0 | 0 | 9 | 8 | 1 | 0 | 0 | 0.0 | 0.0 | 0 | 0 | 0 | 0 | 0 | 2 | 0 | 0 | 0 | 0 | 0 | 0 | 0 | 0 | 0 | 0 | 0 |
| 2021 | LSU | 9 | 6 | 32 | 26 | 6 | 2 | 2 | 0.0 | 0.0 | 1 | 1 | 37 | 37 | 1 | 5 | 1 | 0 | 0 | 0 | 0 | 0 | 0 | 0 | 0 | 0 | 0 |
| 2022 | Arkansas | 13 | 13 | 52 | 43 | 9 | 1 | 1 | 0.0 | 0.0 | 0 | 4 | 48 | 51 | 0 | 10 | 2 | 1 | 0 | 0 | 0 | 0 | 0 | 0 | 0 | 0 | 0 |
| 2023 | Arkansas | 4 | 3 | 7 | 7 | 0 | 1 | 1 | 0.0 | 0.0 | 0 | 2 | 31 | 16 | 0 | 1 | 1 | 0 | 0 | 0 | 0 | 0 | 0 | 0 | 0 | 0 | 0 |
| Totals | | 26 | 22 | 100 | 84 | 16 | 4 | 4 | 0.0 | 0.0 | 1 | 7 | 116 | 51 | 1 | 18 | 4 | 1 | 0 | 0 | 0 | 0 | 0 | 0 | 0 | 0 | 0 |

| | SINGLE-0 | SAME HIGHS: DEFENSIVE | |
|-----------------|------------------------------|------------------------|-------------------------------------|
| Total Tackles | 8 vs. Ole Miss, Nov 19, 2022 | Fumble Recoveries | 1 vs. Ole Miss, Nov 19, 2022 |
| | 8 at Alabama, Nov 06, 2021 | Tackles For Loss | 1 vs. Western Caro., Sep 02, 2023 |
| | 7 at Auburn, Oct 29, 2022 | | 1 vs. Auburn, Oct 02, 2021 |
| | 5 at BYU, Oct 15, 2022 | | 1 vs. Central Mich., Sep 18, 2021 |
| | 5 vs. Auburn, Oct 02, 2021 | Interceptions | 1 vs. Western Caro., Sep 02, 2023 |
| | 1 more at 5. | | 1 vs. Alabama, Oct 01, 2022 |
| Solo Tackles | 7 at Auburn, Oct 29, 2022 | | 1 vs. South Carolina, Sep 10, 2022 |
| | 7 at Alabama, Nov 06, 2021 | | 2 more at 1. |
| | 6 vs. Ole Miss, Nov 19, 2022 | Interception Return Ya | rds 51 vs. Cincinnati, Sep 03, 2022 |
| | 5 at BYU, Oct 15, 2022 | | 37 vs. Florida, Oct 16, 2021 |
| | 5 vs. Auburn, Oct 02, 2021 | | 16 vs. Western Caro., Sep 02, 2023 |
| Passes Defensed | 2 vs. Florida, Oct 16, 2021 | | |
| | 1 vs. BYU, Sep 16, 2023 | | |
| | 1 vs. Ole Miss, Nov 19, 2022 | | |
| | 1 vs. Liberty, Nov 05, 2022 | | |
| | 8 more at 1. | | |
| Forced Fumbles | 1 vs. BYU, Sep 16, 2023 | | |
| | 1 vs. Ole Miss, Nov 19, 2022 | | |
| | 1 at BYU, Oct 15, 2022 | | |
| | 1 more at 1. | | |

| | | | | 2 | 202 | | ime-E CKLE | | Game | Reg | | Seas F ERC | | | | | | (Ark UN | | as) | S | Т | | | MIS | SC | | |
|---------|------------------|-----|----|---|-----|-----|---------------|-----|------|-----|----|----------------------|----|----|----|----|----|-------------------|-----|-----|---|---|----|----|-----|----|-----|-------|
| date | Opponent | p/s | ΤK | s | а | sk | yds | tfl | yds | QH | NO | yds | lg | td | pd | ff | fr | td | yds | ΤK | s | а | ff | fr | S | а | w/l | score |
| 09/02 | Western Caro. | S | 1 | 1 | 0 | 0.0 | 0.0 | 1 | 1 | 0 | 1 | 16 | 16 | 0 | 0 | 0 | 0 | 0 | 0 | 0 | 0 | 0 | 0 | 0 | 0 | 0 | W | 56-13 |
| 09/09 | Kent St. | S | 0 | 0 | 0 | 0.0 | 0.0 | 0 | 0 | 0 | 0 | 0 | 0 | 0 | 0 | 0 | 0 | 0 | 0 | 0 | 0 | 0 | 0 | 0 | 0 | 0 | W | 28-6 |
| 09/16 | BYU | Р | 3 | 3 | 0 | 0.0 | 0.0 | 0 | 0 | 0 | 0 | 0 | 0 | 0 | 1 | 1 | 0 | 0 | 0 | 0 | 0 | 0 | 0 | 0 | 0 | 0 | L | 31-38 |
| 09/23 | at LSU | S | 3 | 3 | 0 | 0.0 | 0.0 | 0 | 0 | 0 | 1 | 15 | 15 | 0 | 0 | 0 | 0 | 0 | 0 | 0 | 0 | 0 | 0 | 0 | 0 | 0 | L | 31-34 |
| 2023 to | otals | 4-3 | 7 | 7 | 0 | 0.0 | 0.0 | 1 | 1 | 0 | 2 | 31 | 16 | 0 | 1 | 1 | 0 | 0 | 0 | 0 | 0 | 0 | 0 | 0 | 0 | 0 | 2-2 | |



2023 (SENIOR): Hauled in three receptions for 66 yards and a touchdown in season opener vs. Western Carolina ... Totaled three receptions for a team-leading 51 yards against Kent State ... Caught four passes for 26 yards against BYU ... Had three receptions for 31 yards at LSU.

At Hillsdale College

2022 (JUNIOR): Named the Great Midwest American Conference Offensive Player of the Year and team MVP after hauling in 68 passes for 1,325 yards and 13 touchdowns ... Earned All-American Honorable Mention recognition from Don Hansen Football Committee ... Caught at least one pass in all 11 games for Hillsdale while recording seven 100-yard receiving games and averaging 120.5 yards per game ... Opened the season with seven catches for 157 yards and a pair of scores in win at Lake Erie (9/3) ... Followed up with a career game in win over Walsh (9/10), posting career-bests in receptions (8), yards (189) and touchdowns (3) ... Caught five passes for 49 yards and a score in a loss to Truman (9/17) ... Matched his career-best with eight receptions at Missouri S&T (9/24), catching a TD pass for the fourth straight game with two scores and 177 yards ... Racked up 85 yards on six catches at Kentucky Wesleyan (10/1) but was held out of the end zone for the first time during the 2022 season ... Had only one reception for 55 yards against Tiffin (10/8) ... Caught seven passes for 96 yards and a TD at Northwood (10/15) ... Posted his first of four straight 100-yard games with six receptions for 107 yards and two touchdowns against Findlay (10/22) ... Tallied six catches for 116 in win over Ashland (10/29) ... Snagged a pair of scores on six catches for 146 yards against Michigan Tech (11/5) ... Matched his career-best for the third time during the season with eight receptions for 148 yards at Ohio Dominican in season finale ... Transferred to Arkansas following the season in order to participate in spring practice.

2021 (SOPHOMORE): Had a breakout season for the Chargers, seizing a starting job in the second week of the season and finishing the year as Hillsdale's leader in receptions (45), receiving yards (698) and receiving touchdowns (7) to earn second-team all-conference ... Finished fourth in the Great Midwest American Conference in receiving yards and third in touchdown catches with fewer catches than any other player in the top eight of either category (45) ... Recorded his first career 100-yard game with 166 yards and a score on nine catches against Indianapolis (9/11) ... Earned G-MAC Offensive Player of the Week honors after hauling in three touchdown passes and recording the eighth-most receiving yards in school history with 193 yards against Findlay (10/23) ... Named the team's Outstanding Offensive Back following the 2021 season.

2020-21 (FRESHMAN): Saw action on special teams before earning a spot in the starting lineup midseason as a true freshman ... Finished second on the team in total receiving yardage (93) and led the Chargers in yards per catch (18.6) in just three games ... His 51-yard reception against Ohio Dominican (4/24) was Hillsdale's longest offensive play from scrimmage in the Spring 2021 season, and his 69 yards against the Panthers were a team best during the season.

HIGH SCHOOL: Led Unity Christian to a MHSAA Division 5 state title in 2018 and a Division 4 semifinal appearance in 2019 as the team's QB ... Also starred on the hardwood for the Crusaders, winning the 2018-19 Division 2 state championship ... Earned OK Green All-Conference honors in both 2018 and 2019, and was named first-team All-State in Division 4 in 2019 ... As a senior, ran for 1,139 yards and 14 touchdowns with 448 yards passing and 10 more touchdowns ... Won a Division 2 regional championship in the long jump in 2019, setting the Unity Christian school record with a distance of 22' 3.75" ... Graduated Summa Cum Laude from Unity Christian with a 4.0 GPA.

PERSONAL: Son of Mark and Stephanie TeSlaa ... Has three sisters - Maddie, Ellie and Josie ... Father played wide receiver at



Hillsdale (1992-96), earning team MVP honors in 1996 ... The Athletic named him one of the top available transfers out of Hillsdale College ... TRANSFERRED TO ARKANSAS OVER: Arizona, Baylor, Colorado, Houston, Iowa, Iowa State, Miami, Oklahoma State, Ole Miss, Nebraska, Purdue, Texas A&M, Wisconsin, among others.

| | | | | Regula | ar Season R | ushing/Re | ceiving S | Statistics | \$ | | | | |
|--------|-----------|----|----|--------|-------------|-----------|-----------|------------|-----|------|------|----|----|
| | | | | | RECE | IVING | | | | RUS | HING | | |
| DATE | Team | GP | GS | no. | yds. | avg. | lg | td | no. | yds. | avg. | lg | td |
| 2020 | Hillsdale | 0 | 0 | 5 | 93 | 18.6 | 51 | 0 | 0 | 0 | 0.0 | 0 | 0 |
| 2021 | Hillsdale | 10 | 9 | 45 | 698 | 15.5 | 81 | 6 | 0 | 0 | 0.0 | 0 | 0 |
| 2022 | Hillsdale | 11 | 11 | 68 | 1,325 | 19.5 | 76 | 13 | 0 | 0 | 0.0 | 0 | 0 |
| 2023 | Arkansas | 4 | 4 | 13 | 174 | 13.4 | 36 | 1 | 1 | 0 | 0.0 | 0 | 0 |
| Totals | | 25 | 24 | 131 | 2,290 | 17.5 | 81 | 20 | 1 | 0 | 0.0 | 0 | 0 |

Regular Season Return Statistics

| | | | KICKOFF | RETURNS | | | | P | UNT RETU | RNS | | |
|--------|-----------|------|---------|---------|----|----|-----|----|----------|------|----|----|
| DATE | Team | ret. | yds. | avg. | lg | td | no. | fc | yds. | avg. | lg | td |
| 2020 | Hillsdale | 0 | 0 | 0.0 | 0 | 0 | 0 | 0 | 0 | 0.0 | 0 | 0 |
| 2021 | Hillsdale | 0 | 20 | 0.0 | 20 | 0 | 0 | 0 | 0 | 0.0 | 0 | 0 |
| 2022 | Hillsdale | 0 | 0 | 0.0 | 0 | 0 | 2 | 0 | 1 | 0.5 | 1 | 0 |
| 2023 | Arkansas | 0 | 0 | 0.0 | 0 | 0 | 0 | 0 | 0 | 0.0 | 0 | 0 |
| Totals | | 0 | 20 | 0.0 | 20 | 0 | 2 | 0 | 1 | 0.5 | 1 | 0 |

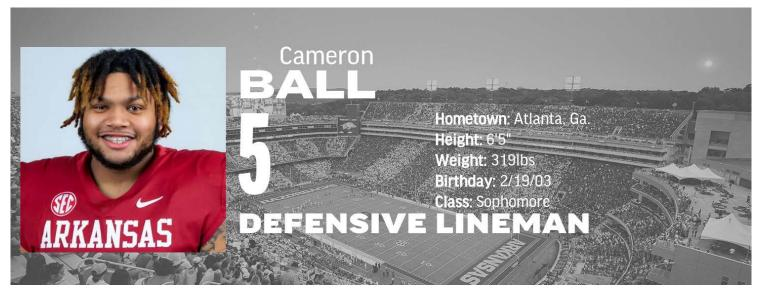
SINGLE-GAME HIGHS: RUSHING/RECEIVING

| Rush Attempts | 1 vs. BYU, Sep 16, 2023 | Receiving Average | 27.7 vs. UIndy, Sep 11, 2021 |
|------------------------|-----------------------------------|-------------------|--------------------------------------|
| Receptions | 10 at Truman St., Sep 18, 2021 | | 24.3 vs. Michigan Tech, Nov 05, 2022 |
| | 9 at Findlay, Oct 23, 2021 | | 23.6 vs. Walsh, Sep 10, 2022 |
| | 8 at Missouri S&T, Sep 24, 2022 | | 22.4 at Lake Erie, Sep 03, 2022 |
| | 8 vs. Walsh, Sep 10, 2022 | | 22.1 at Missouri S&T, Sep 24, 2022 |
| | 7 at Northwood, Oct 15, 2022 | Receiving TDs | 3 vs. Walsh, Sep 10, 2022 |
| | 1 more at 7. | | 2 vs. Michigan Tech, Nov 05, 2022 |
| Receiving Yards | 193 at Findlay, Oct 23, 2021 | | 2 vs. Findlay, Oct 22, 2022 |
| | 189 vs. Walsh, Sep 10, 2022 | | 2 at Missouri S&T, Sep 24, 2022 |
| | 177 at Missouri S&T, Sep 24, 2022 | | 2 more at 2. |
| | 166 vs. UIndy, Sep 11, 2021 | All-Purpose Yards | 193 at Findlay, Oct 23, 2021 |
| | 157 at Lake Erie, Sep 03, 2022 | | 189 vs. Walsh, Sep 10, 2022 |
| | | | 177 at Missouri S&T, Sep 24, 2022 |
| | | | 166 vs. UIndy, Sep 11, 2021 |

157 at Lake Erie, Sep 03, 2022



| | | | 2023 | | -Game Reg EIVING | gular Sea | ason ST | ATISTIC | | as) HING | | | |
|--------|------------------|-----|------|------|----------------------------|-----------|---------|---------|------|-------------|----|--------|-------|
| date | Opponent | p/s | no. | yds. | avg. | lg | td | no. | yds. | avg. | lg | td w/l | score |
| 09/02 | Western Caro. | S | 3 | 66 | 22.0 | 31 | 1 | 0 | 0 | 0.0 | 0 | 0 W | 56-13 |
| 09/09 | Kent St. | S | 3 | 51 | 17.0 | 36 | 0 | 0 | 0 | 0.0 | 0 | 0 W | 28-6 |
| 09/16 | BYU | S | 4 | 26 | 6.5 | 15 | 0 | 1 | 0 | 0.0 | 0 | 0 L | 31-38 |
| 09/23 | at LSU | S | 3 | 31 | 10.3 | 17 | 0 | 0 | 0 | 0.0 | 0 | 0 L | 31-34 |
| 2023 t | otals | 4-4 | 13 | 174 | 13.4 | 36 | 1 | 1 | 0 | 0.0 | 0 | 0 2-2 | |



2023 (REDSHIRT SOPHOMORE): Had two tackles in season opener vs. Western Carolina ... Finished with four stops, including one solo, against Kent State ... Totaled a career high six tackles at LSU.

2022 (REDSHIRT FRESHMAN): Saw action in all 13 games, including his first career start vs. Kansas in the AutoZone Liberty Bowl (Dec. 28) ... Made a pair of stops, including a solo tackle, in the season opener vs. Cincinnati (Sept. 3) ... Recorded two tackles in win over South Carolina (Sept. 10) ... Racked up two tackles for third straight game in Missouri State (Sept. 17) victory ... Made one stop vs. Alabama (Oct. 1) ... Collected a career-best five tackles at Mississippi State (Oct. 8) ... Notched his first tackle for loss at BYU (Oct. 15) as part of a three-tackle afternoon ... At Auburn (Oct. 29) made two tackles ... Recorded two tackles, including a half tackle for loss, against Liberty (Nov. 5) ... Produced four stops vs. LSU (Nov. 12) ... Made two solo tackles and three total to go with a quarterback hurry in win over Ole Miss (Nov. 19) ... Recorded two stops at Missouri (Nov. 25) ... Made three tackles, including his first career sack, to go with a forced fumble in Liberty Bowl victory over Kansas.

2021 (FRESHMAN): Redshirt season ... Played in two games ... Made collegiate debut against Georgia Southern (Sept. 18) ... Notched his first career tackle against UAPB (Oct. 23).

HIGH SCHOOL: Rated a consensus three-star prospect by 247Sports, Rivals and ESPN ... Ranked the No. 35 defensive tackle in his class by Rivals ... Rated the No. 29 overall player in Georgia by 247Sports ... Played for head coach Cuevas Dargan at Tri-Cities High School ... Played in six games as a senior making 42 tackles with 6.0 tackles for loss and 4.0 sacks ... Also broke up three passes, recovered two fumbles and forced one fumble ... As a junior played in six games, making 30 tackles with 3.0 tackles for loss and 2.0 sacks ... Also recovered one fumble and forced two fumbles ... CHOSE ARKANSAS OVER: Arizona State, Georgia Tech, Duke, Minnesota, Boston College and others.

PERSONAL: Born Feb. 19, 2003.

| | | | | | | Re | gula | ar Se | asor | n Defe | ensi | ve St | atisti | cs | | | | | | | | | | | | | |
|--------|----------|----|----|----|----|----|------|-------|------|--------|------|-------|--------|-----|-----|----|----|------|----|-----|----|---|---|----|----|-----|---|
| | | | | | | | TAC | KLE | S | | | INT | FERC | EPT | ION | S | (|). F | UM | B | | S | Т | | | MIS | C |
| DATE | Team | GP | GS | ТΚ | S | а | tfl | yds | sk | yds | qh | no | yds | lg | td | pd | ff | fr | td | yds | ΤK | s | а | ff | fr | S | а |
| 2021 | Arkansas | 2 | 0 | 1 | 0 | 1 | 0 | 0 | 0.0 | 0.0 | 1 | 0 | 0 | 0 | 0 | 0 | 0 | 0 | 0 | 0 | 0 | 0 | 0 | 0 | 0 | 0 | 0 |
| 2022 | Arkansas | 13 | 1 | 31 | 9 | 22 | 2 | 2 | 1.0 | 4.0 | 1 | 0 | 0 | 0 | 0 | 0 | 1 | 0 | 0 | 0 | 0 | 0 | 0 | 0 | 0 | 0 | 0 |
| 2023 | Arkansas | 4 | 0 | 13 | 2 | 11 | 0 | 0 | 0.5 | 0.0 | 0 | 0 | 0 | 0 | 0 | 0 | 0 | 0 | 0 | 0 | 0 | 0 | 0 | 0 | 0 | 0 | 0 |
| Totals | | 19 | 1 | 45 | 11 | 34 | 2 | 3 | 1.5 | 4.0 | 2 | 0 | 0 | 0 | 0 | 0 | 1 | 0 | 0 | 0 | 0 | 0 | 0 | 0 | 0 | 0 | 0 |



| | SINGLE-G | AME HIGHS: DEFENSIVE | |
|---------------|------------------------------------|----------------------|------------------------|
| Total Tackles | 5 at Mississippi St., Oct 08, 2022 | Tackles For Loss | 1 at BYU, Oct 15, 2022 |
| | 4 vs. Kent St., Sep 09, 2023 | | |
| | 4 vs. LSU, Nov 12, 2022 | | |
| | 3 vs. Ole Miss, Nov 19, 2022 | | |
| | 3 at BYU, Oct 15, 2022 | | |
| Solo Tackles | 2 vs. Ole Miss, Nov 19, 2022 | | |
| | 2 at BYU, Oct 15, 2022 | | |
| | 1 vs. Kent St., Sep 09, 2023 | | |
| | 1 at Auburn, Oct 29, 2022 | | |
| | 1 more at 1. | | |

| | 2023 Game-By-Game Regular Season STATISTICS (Arkansas) TACKLES INTERCEPTIONS O. FUMB ST MISC | | | | | | | | | | | | | | | | | | | | | | | | | | | |
|--------|---|-----|----|---|----|-----|------|-----|-----|----|-----|------|-----|-----|----|----|------|----|-----|----|---|---|----|----|-----|----|-----|-------|
| | | | | | | TAC | CKLE | S | | | INT | ERCE | EPT | 101 | IS | C |). F | UN | IB | | 5 | T | | | MIS | SC | | |
| date | Opponent | p/s | ΤK | S | а | sk | yds | tfl | yds | QH | NO | yds | lg | td | pd | ff | fr | td | yds | ΤK | S | а | ff | fr | S | а | w/l | score |
| 09/02 | Western Caro. | Р | 2 | 0 | 2 | 0.0 | 0.0 | 0 | 0 | 0 | 0 | 0 | 0 | 0 | 0 | 0 | 0 | 0 | 0 | 0 | 0 | 0 | 0 | 0 | 0 | 0 | W | 56-13 |
| 09/09 | Kent St. | Р | 4 | 1 | 3 | 0.0 | 0.0 | 0 | 0 | 0 | 0 | 0 | 0 | 0 | 0 | 0 | 0 | 0 | 0 | 0 | 0 | 0 | 0 | 0 | 0 | 0 | W | 28-6 |
| 09/16 | BYU | Р | 1 | 0 | 1 | 0.0 | 0.0 | 0 | 0 | 0 | 0 | 0 | 0 | 0 | 0 | 0 | 0 | 0 | 0 | 0 | 0 | 0 | 0 | 0 | 0 | 0 | L | 31-38 |
| 09/23 | at LSU | Р | 6 | 1 | 5 | 0.5 | 0.0 | 0 | 0 | 0 | 0 | 0 | 0 | 0 | 0 | 0 | 0 | 0 | 0 | 0 | 0 | 0 | 0 | 0 | 0 | 0 | L | 31-34 |
| 2023 t | otals | 4-0 | 13 | 2 | 11 | 0.5 | 0.0 | 0 | 0 | 0 | 0 | 0 | 0 | 0 | 0 | 0 | 0 | 0 | 0 | 0 | 0 | 0 | 0 | 0 | 0 | 0 | 2-2 | |

Raheim



Hometown: Rockledge, Fla. Height: 6'2" Weight: 242lbs Birthday: 6/8/02 Class: Junior

RUNNING BACK

2023 Walter Camp Award Watch List 2023 Doak Walker Award Watch List 2023 Maxwell Award Watch List 2023 Preseason First-Team All-SEC (Athlon, Phil Steele, Media) 2023 Preseason Second-Team All-American (Phil Steele) 2022 First-Team All-SEC (AP, USA Today) 2022 Second-Team All-SEC (Coaches, PFF) 2022 Fall SEC Academic Honor Roll 2021 SEC All-Freshman (Coaches) 2021 First-Year SEC Academic Honor Roll

2023 (JUNIOR): Recorded his sixth career game with multiple rushing touchdowns after finishing with 15 carries for 42 yards and two scores in season opener vs. Western Carolina ... Did not play vs. Kent State, BYU and LSU due to injury.

2022 (SOPHOMORE): Started all 13 games, emerging as one of the nation's premiere running backs with 1,443 yards rushing and 10 touchdowns to go with 28 receptions for 271 yards and two scores ... His 1,443 rushing yards are the fourth-most by a Razorback all time and ranked second in the SEC and 13th nationally ... One of just 20 players at the FBS level to average of 100 yards rushing per game, averaging 111.0 yards per game ... His 6.50 yards per carry ranks fifth in school history and is the best since Felix Jones set the school record in 2007 ... 222 carries ranks 10th all time at Arkansas for a single season ... His seven 100-yard games are tied for the third-most in a season in school history and his eight 100-yard games in his career already put him 11th all time at Arkansas in just 26 career games ... Proved to be versatile out of the backfield, catching at least one pass in 11 of 13 games (is the team's leading returning receiver in receptions, yards and touchdowns) ... Ran for 117 yards on 20 carries with three catches for 12 yards in season-opening win over Cincinnati (Sept. 3) ... Scored twice and rolled to 156 yards on 24 carries to go with three more receptions and 30 yards in victory vs. South Carolina (Sept. 10) ... Found the end zone twice in win over Missouri State (Sept. 17), taking a shovel pass 73 yards for a score and rushing for 167 yards on 22 carries with another touchdown for a total of 242 yards, making him one of just two SEC players (Florida's Percy Harvin) in history since 2000 to record 150+ rushing yards with a rushing TD and 70+ receiving yards with a receiving TD ... Held under 100 yards for the first time during the season with 68 yards on 17 carries vs. Texas A&M (Sept. 24) ... Became just the sixth Razorback - first since Rakeem Boyd in 2018 - to rush for 100+ yards against Alabama (Oct. 1), gaining 101 yards on 22 carries with a touchdown ... Ran for 86 yards and a score on 20 carries with four receptions for 49 yards at Mississippi State (Oct. 8) ... Posted back-to-back games with 170+ yards rushing, going for 175 yards and two TDs on 15 carries in win at BYU (Oct. 15) and followed up with 171 yards on 16 carries in win at Auburn (Oct. 29) ... Performance at Auburn garnered him his first SEC Offensive Player of the Week accolade ... Gained 60 yards on 17 carries vs. Liberty (Nov. 5) ... Rushed for 46 yards on 12 carries vs. LSU (Nov. 5) ... Recorded a career-best 232 yards - fifth-most in Arkansas history - with a career-high three touchdowns on 24 carries in bowl-clinching win over Ole Miss (Nov. 19) to earn his second SEC Offensive Player of the Week honor of the season ... Caught three passes for 22 yards and a score to go with 47 yards rushing on 10 carries at Missouri (Nov. 25) ... Injured early in AutoZone Liberty Bowl victory vs. Kansas (Dec. 28), rushing for just 17 yards on three carries.

2021 (FRESHMAN): Earned SEC All-Freshman honors from the league's coaches after playing in all 13 games finishing with 578 rushing yards (5.2 ypc) and five touchdowns on the ground while also contributing 11 receptions for 109 yards and a score ... Part of a Razorback rushing attack that saw four different Hogs gain over 500 vards for the first time since 1975 ... Tallied 706 all-purpose vards on the year ... Ranked second on the team in rushing yards ... Registered one 100-yard rushing game (at Ole Miss), logging three runs of 20+ yards on the season ... Had two games with multiple rushing touchdowns on the year ... In his collegiate debut, ran the ball seven times for 44 yards against Rice (Sept. 4) ... Rushed eight times for 50 yards while scoring his first collegiate touchdown against Texas (Sept. 11) ... Carried the ball 10 times for 43 yards against Georgia Southern (Sept. 18) ... Rushed the ball six times for 27 yards against Texas A&M (Sept. 25) ... Registered 21 rushing yards on six attempts and recorded his first collegiate reception for 22 yards at Georgia (Oct. 2) ... Went for a career-high 139 yards on 17 rushing attempts (8.2 ypc) with a long of 42 yards and added a career-best three receptions for 26 yards at Ole Miss (Oct. 9) ... His 139 rushing yards were the most by an Arkansas rusher during the season ... Racked up 64 yards on 16 carries and hauled in one reception for seven yards against Auburn (Oct. 16) ... Rushed for 46 yards on nine attempts against UAPB (Oct. 23) ... Tallied 26 yards on eight carries while tying his career high in receptions with three for 41 yards, including a long of 24 yards, against Mississippi State (Nov. 6) ... Had one reception at LSU (Nov. 13) ... Rushed the ball six times for 18 yards and carded two receptions for 16 yards and a score at Alabama (Nov. 20) ... Carried the ball eight times for 21 yards and a season high two touchdowns in victory against Missouri (Nov. 26) ... Charted 79 yards on 13 carries in bowl win over Penn State (Jan. 1).

HIGH SCHOOL: Rated a four-star prospect by 247Sports and Rivals and a three-star prospect by ESPN ... Rated the No. 19 player in Florida by 247Sports and No. 8 athlete in the country ... Slotted at No. 160 in the Top247 list ... Ranked No. 250 in Rivals250 ... Played running back, wide receiver and linebacker for head coach Wayne Younger at Rockledge High School ... As a senior, rushed for 317 yards (15.9 ypc) and four touchdowns while making 24 catches for 391 yards (16.3 ypc) with four touchdowns ... Also totaled 237 kick return yards with a touchdown ... As a junior rushed for 33 yards (6.6 ypc) and a touchdown, made 15 catches for 368 yards (24.5 ypc) with two scores and registered 225 kickoff return yards ... Defensively, made 24 tackles in his high school career, totaling 8.0 tackles for loss and 6.0 sacks as a junior ... Made a career-high six catches for 165 yards and two touchdowns in a win over Bayside High School ... Appeared in the state playoffs each of the last two seasons, finishing with a 7-2 record as a senior and an 8-2 record as a junior ... Also, played basketball and competed in track and field at Rockledge ... Averaged 9.5 points and 5.7 rebounds as a junior ... CHOSE ARKANSAS OVER: Oklahoma, Auburn, Miami (Fla.), Florida State, UCF and others.

PERSONAL: Born June 8, 2002 ... Has a son, Raheim Jr. ... Impressed in the weight room during the offseason, bench pressing 365 pounds and squatting 515 pounds to be among the team's best.

| | Regular Season Rushing/Receiving Statistics | | | | | | | | | | | | | |
|--------|---|----|----|-----|--------|------|----|----|-----|------|------|----|----|--|
| | | | | REC | EIVING | | | | | | | | | |
| DATE | Team | GP | GS | no. | yds. | avg. | lg | td | no. | yds. | avg. | lg | td | |
| 2021 | Arkansas | 13 | 0 | 114 | 578 | 5.1 | 42 | 5 | 11 | 109 | 9.9 | 24 | 1 | |
| 2022 | Arkansas | 13 | 13 | 222 | 1,443 | 6.5 | 76 | 10 | 28 | 271 | 9.7 | 73 | 2 | |
| 2023 | Arkansas | 1 | 0 | 15 | 42 | 2.8 | 14 | 2 | 2 | -4 | -2.0 | 0 | 0 | |
| Totals | | 27 | 13 | 351 | 2,063 | 5.9 | 76 | 17 | 41 | 376 | 9.2 | 73 | 3 | |

Regular Season Return Statistics

| | | | KICKOFF | | F | PUNT RETU | IRNS | | | | | | | |
|--------|----------|------|---------|------|----|-----------|------|----|------|------|----|----|--|--|
| DATE | Team | ret. | yds. | avg. | lg | td | no. | fc | yds. | avg. | lg | td | | |
| 2021 | Arkansas | 0 | 19 | 0.0 | 19 | 0 | 0 | 0 | 0 | 0.0 | 0 | 0 | | |
| 2022 | Arkansas | 0 | 0 | 0.0 | 0 | 0 | 0 | 0 | 0 | 0.0 | 0 | 0 | | |
| 2023 | Arkansas | 0 | 0 | 0.0 | 0 | 0 | 0 | 0 | 0 | 0.0 | 0 | 0 | | |
| Totals | | 0 | 19 | 0.0 | 19 | 0 | 0 | 0 | 0 | 0.0 | 0 | 0 | | |

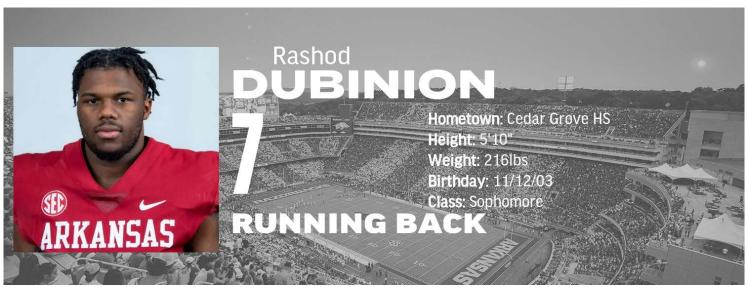
| | SINGLE-GAME HIGHS: | RUSHING/RECEIVING | |
|-----------------|--------------------------------------|----------------------|--|
| Rush Attempts | 24 vs. Ole Miss, Nov 19, 2022 | Receiving Yards | 75 vs. Missouri St., Sep 17, 2022 |
| | 24 vs. South Carolina, Sep 10, 2022 | | 49 at Mississippi St., Oct 08, 2022 |
| | 22 vs. Alabama, Oct 01, 2022 | | 41 vs. Mississippi St., Nov 06, 2021 |
| | 22 vs. Missouri St., Sep 17, 2022 | | 30 vs. South Carolina, Sep 10, 2022 |
| | 20 at Mississippi St., Oct 08, 2022 | | 29 vs. Ole Miss, Nov 19, 2022 |
| | 1 more at 20. | Receiving Average | 13.7 vs. Mississippi St., Nov 06, 2021 |
| Rushing Yards | 232 vs. Ole Miss, Nov 19, 2022 | | 12.3 at Mississippi St., Oct 08, 2022 |
| | 175 at BYU, Oct 15, 2022 | | 10.0 vs. South Carolina, Sep 10, 2022 |
| | 171 at Auburn, Oct 29, 2022 | | 8.7 at Ole Miss, Oct 09, 2021 |
| | 167 vs. Missouri St., Sep 17, 2022 | | 5.8 vs. Ole Miss, Nov 19, 2022 |
| | 156 vs. South Carolina, Sep 10, 2022 | Receiving TDs | 1 vs. Missouri St., Sep 17, 2022 |
| Rushing Average | 11.7 at BYU, Oct 15, 2022 | | 1 at Alabama, Nov 20, 2021 |
| | 10.7 at Auburn, Oct 29, 2022 | All-Purpose Yards | 261 vs. Ole Miss, Nov 19, 2022 |
| | 9.7 vs. Ole Miss, Nov 19, 2022 | | 242 vs. Missouri St., Sep 17, 2022 |
| | 8.2 at Ole Miss, Oct 09, 2021 | | 186 vs. South Carolina, Sep 10, 2022 |
| | 7.6 vs. Missouri St., Sep 17, 2022 | | 179 at BYU, Oct 15, 2022 |
| Rushing TDs | 3 vs. Ole Miss, Nov 19, 2022 | | 177 at Auburn, Oct 29, 2022 |
| | 2 at BYU, Oct 15, 2022 | Kickoff Return Yards | 19 vs. Texas, Sep 11, 2021 |
| | 2 vs. South Carolina, Sep 10, 2022 | | |
| | 2 vs. Penn St., Jan 01, 2022 | | |
| | 1 more at 2. | | |
| Receptions | 5 vs. Ole Miss, Nov 19, 2022 | | |
| | 4 at Mississippi St., Oct 08, 2022 | | |
| | 3 vs. South Carolina, Sep 10, 2022 | | |
| | 3 vs. Cincinnati, Sep 03, 2022 | | |
| | 3 vs. Mississippi St., Nov 06, 2021 | | |
| | 1 more at 3. | | |
| | | | |

| | 100-Yard Rushing Games (8): Regular Season | | | | | | | | | | | | | |
|----------|--|------|------|------|----|----|--|--|--|--|--|--|--|--|
| date | team | att. | yds. | avg. | lg | td | | | | | | | | |
| 10/09/21 | at Ole Miss | 17 | 139 | 8.2 | 42 | 0 | | | | | | | | |
| 09/03/22 | CINCINNATI | 20 | 117 | 5.9 | 37 | 0 | | | | | | | | |
| 09/10/22 | SOUTH | 24 | 156 | 6.5 | 47 | 2 | | | | | | | | |
| | CAROLINA | | | | | | | | | | | | | |
| 09/17/22 | MISSOURI | 22 | 167 | 7.6 | 43 | 1 | | | | | | | | |
| | ST. | | | | | | | | | | | | | |
| 10/01/22 | ALABAMA | 22 | 101 | 4.6 | 26 | 1 | | | | | | | | |
| 10/15/22 | at BYU | 15 | 175 | 11.7 | 64 | 2 | | | | | | | | |
| 10/29/22 | at Auburn | 16 | 171 | 10.7 | 76 | 0 | | | | | | | | |
| 11/19/22 | OLE MISS | 24 | 232 | 9.7 | 68 | 3 | | | | | | | | |

INGLE-GAME HIGHS' RUSHING/RECEIVING



| 2023 Game-By-Game Regular Season STATISTICS (Arkansas) RUSHING RECEIVING | | | | | | | | | | | | | | |
|---|------------------|-----|-----|------|------|--------|---------|---------|------|------|----|--------|-------|--|
| date | Opponent | p/s | no. | yds. | avg. | lg | td | no. | yds. | avg. | lg | td w/l | score | |
| 09/02 | Western Caro. | Р | 15 | 42 | 2.8 | 14 | 2 | 2 | -4 | -2.0 | 0 | 0 W | 56-13 | |
| 09/09 | Kent St. | | | | | DID NO | T PLAY | (INJURY |) | | | W | 28-6 | |
| 09/16 | BYU | | | | | DID NO | T PLAY | (INJURY |) | | | L | 31-38 | |
| 09/23 | at LSU | | | | | DI |) NOT F | PLAY | | | | L | 31-34 | |
| 2023 t | otals | 1-0 | 15 | 42 | 2.8 | 14 | 2 | 2 | -4 | -2.0 | 0 | 0 2-2 | | |



2023 (SOPHOMORE): Carded 10 carries for 34 yards (3.4 yards per touch) and a score vs. Kent State ... Set career highs in rushing attempts (13) and rushing yards (47) vs. BYU ... Charted a career high 15 rushing attempts for 78 yards (5.2 ypc).

2022 (FRESHMAN): Played in all 13 games as a true freshman, starting the AutoZone Liberty Bowl victory over Kansas (Dec. 28) ... Ran for 293 yards (fourth on the team) and five touchdowns (third-most on team) on 71 carries ... Added 12 catches for 108 yards and a score ... Made his collegiate debut in win over Cincinnati (Sept. 3) with two carries for 16 yards and a reception for 29 yards ... Carried the ball eight times for 15 yards and his first career touchdown, a one-yard run in win vs. South Carolina (Sept. 10) ... Ran for five yards on two carries in victory vs. Missouri State (Sept. 17) ... Ran for 17 yards on two carries vs. Texas A&M (Sept. 24) ... Gained 10 yards on four carries and hauled in one pass for 14 yards vs. Alabama (Oct. 1) ... Ran for a then career-best 28 yards on seven carries at Mississippi State (Oct. 8) ... Caught a career-best four passes for 40 yards and his first career receiving touchdown in win at BYU (Oct. 15), adding 16 yards rushing on four carries ... Scored twice on just five carries and 11 yards in win at Auburn (Oct. 29) ... Ran for 40 yards on six carries in win vs. Ole Miss (Nov. 19) ... Gained 26 yards on six carries at Missouri (Nov. 25) ... Produced his best game of the season in win over Kansas, running for 112 yards and two touchdowns on 20 carries to go with three receptions for 19 yards.

HIGH SCHOOL: Enrolled early at Arkansas and participated in spring practices ... Rated a four-star prospect by Rivals and a three-star prospect by 247Sports and ESPN ... The No. 37 player in Georgia and No. 21 athlete in the nation according to 247Sports ... Played for head coach John Adams at Cedar Grove High School ... Won a state championship, helping the team to a 12-3 record as a senior ... Ran 180 times for 1,565 yards (8.7 ypc) and 22 touchdowns and added 10 catches for 149 yards (14.9 ypc) with a touchdown ... Contributed three kick-off returns for 205 yards (68.3 ypr) and a touchdown ... As a junior rushed 72 times for 536 yards (7.4 ypc) and nine touchdowns and caught eight passes for 129 yards (16.1 ypc) and three touchdowns ... As a freshman, played for head coach Jimmy Smith at Cedar Grove, who is now Arkansas' running backs coach ... Totaled 61 rushes for 501 yards (8.2 ypc) and seven touchdowns and returned two punts for touchdowns on a 14-1 team that won the state championship ... CHOSE ARKANSAS OVER: Georgia, Baylor, Florida, Auburn, Ole Miss and others.

PERSONAL: Son of Byron Scott and Lawanda Dubinion ... Has two brothers, Jaquez and Armond, and two sisters, Arkeyviondra and Neeoriyah ... Born November 12, 2003.

| | Regular Season Rushing/Receiving Statistics | | | | | | | | | | | | |
|--------|---|----|----|-----|--------|------|----|----|-----|------|------|----|----|
| | | | | REC | EIVING | | | | | | | | |
| DATE | Team | GP | GS | no. | yds. | avg. | lg | td | no. | yds. | avg. | lg | td |
| 2022 | Arkansas | 13 | 1 | 71 | 293 | 4.1 | 26 | 5 | 12 | 108 | 9.0 | 29 | 1 |
| 2023 | Arkansas | 4 | 0 | 41 | 174 | 4.2 | 15 | 1 | 5 | 43 | 8.6 | 26 | 0 |
| Totals | | 17 | 1 | 112 | 467 | 4.2 | 26 | 6 | 17 | 151 | 8.9 | 29 | 1 |





| | Regular Season Return Statistics | | | | | | | | | | | | | |
|--------|----------------------------------|------|---------|------|----|-----------------|-----|----|------|------|----|----|--|--|
| | | | KICKOFF | | F | UNT RETU | RNS | | | | | | | |
| DATE | Team | ret. | yds. | avg. | lg | td | no. | fc | yds. | avg. | lg | td | | |
| 2022 | Arkansas | 0 | 0 | 0.0 | 0 | 0 | 1 | 0 | 3 | 3.0 | 3 | 0 | | |
| 2023 | Arkansas | 0 | 0 | 0.0 | 0 | 0 | 0 | 0 | 0 | 0.0 | 0 | 0 | | |
| Totals | | 0 | 0 | 0.0 | 0 | 0 | 1 | 0 | 3 | 3.0 | 3 | 0 | | |

| | SINGLE-GAME HIGHS | : RUSHING/RECEIVING | |
|-----------------|--------------------------------------|---------------------|---------------------------------|
| Rush Attempts | 13 vs. BYU, Sep 16, 2023 | Receiving Average | 10.0 at BYU, Oct 15, 2022 |
| | 10 vs. Kent St., Sep 09, 2023 | Receiving TDs | 1 at BYU, Oct 15, 2022 |
| | 8 vs. South Carolina, Sep 10, 2022 | All-Purpose Yards | 56 at BYU, Oct 15, 2022 |
| | 7 at Mississippi St., Oct 08, 2022 | | 54 vs. BYU, Sep 16, 2023 |
| | 6 vs. Ole Miss, Nov 19, 2022 | | 45 vs. Cincinnati, Sep 03, 2022 |
| Rushing Yards | 47 vs. BYU, Sep 16, 2023 | | 39 vs. Ole Miss, Nov 19, 2022 |
| | 40 vs. Ole Miss, Nov 19, 2022 | | 34 vs. Kent St., Sep 09, 2023 |
| | 34 vs. Kent St., Sep 09, 2023 | Punt Return Yards | 3 vs. Kansas, Dec 28, 2022 |
| | 28 at Mississippi St., Oct 08, 2022 | Punt Returns | 1 vs. Kansas, Dec 28, 2022 |
| | 17 at Texas A&M, Sep 24, 2022 | | |
| Rushing Average | 4.0 at Mississippi St., Oct 08, 2022 | | |
| | 3.6 vs. BYU, Sep 16, 2023 | | |
| | 3.4 vs. Kent St., Sep 09, 2023 | | |
| | 1.9 vs. South Carolina, Sep 10, 2022 | | |
| Rushing TDs | 2 at Auburn, Oct 29, 2022 | | |
| | 1 vs. Kent St., Sep 09, 2023 | | |
| | 1 vs. South Carolina, Sep 10, 2022 | | |
| Receptions | 4 at BYU, Oct 15, 2022 | | |
| | 1 vs. BYU, Sep 16, 2023 | | |
| | 1 vs. Western Caro., Sep 02, 2023 | | |
| | 1 vs. Ole Miss, Nov 19, 2022 | | |
| | 3 more at 1. | | |
| Receiving Yards | | | |
| | 29 vs. Cincinnati, Sep 03, 2022 | | |
| | 14 vs. Alabama, Oct 01, 2022 | | |
| | 7 vs. BYU, Sep 16, 2023 | | |
| | 1 vs. Western Caro., Sep 02, 2023 | | |
| | 1 more at 1. | | |

| | | 100-Y | ′ard Rushing Games (| 1): Regular Season | | |
|----------|-------------|-------|----------------------|--------------------|----|----|
| date | team | att. | yds. | avg. | lg | td |
| 12/28/22 | at Arkansas | 20 | 112 | 5.6 | 26 | 2 |





| 2023 Game-By-Game Regular Season STATISTICS (Arkansas) RUSHING RECEIVING | | | | | | | | | | | | | |
|---|------------------|-----|-----|------|------|----|----|-----|------|------|----|--------|-------|
| date | Opponent | p/s | no. | yds. | avg. | lg | td | no. | yds. | avg. | lg | td w/l | score |
| 09/02 | Western Caro. | Р | 3 | 15 | 5.0 | 7 | 0 | 1 | 1 | 1.0 | 1 | 0 W | 56-13 |
| 09/09 | Kent St. | Р | 10 | 34 | 3.4 | 9 | 1 | 0 | 0 | 0.0 | 0 | 0 W | 28-6 |
| 09/16 | BYU | Р | 13 | 47 | 3.6 | 15 | 0 | 1 | 7 | 7.0 | 7 | 0 L | 31-38 |
| 09/23 | at LSU | Р | 15 | 78 | 5.2 | 15 | 0 | 3 | 35 | 11.7 | 26 | 0 L | 31-34 |
| 2023 t | otals | 4-0 | 41 | 174 | 4.2 | 15 | 1 | 5 | 43 | 8.6 | 26 | 0 2-2 | ĺ |



2023 Preseason Fourth-Team All-SEC (Phil Steele) 2020 First-Team All-SEC (AP, Coaches) 2020, 2021 SEC Academic Honor Roll

2023 (REDSHIRT SENIOR): Carded three tackles with 2.0 tackles for loss (-11), including 1.5 sacks for a loss of nine yards, in win against Kent State ... Recorded a career high 1.5 sacks in the win ... Named SEC Defensive Lineman of the Week (Sept. 11) ... Had two tackles for a loss of five yards vs. BYU.

At Missouri

2022 (REDSHIRT SENIOR): Saw action in all 13 games, making 11 starts, to run his total to 47 games in his career for the Tigers ... Finished the regular season with 21 total tackles, 2.5 TFLs and a sack ... Made three tackles and 0.5 tackles for loss at Auburn (Sept. 24) ... Had three tackles, 1.5 tackles for loss and a sack against Georgia (Oct. 1) ... Recorded three tackles against Kentucky (Nov. 5) ... Transferred to Arkansas following the season and participated in spring practice.

2021 (REDSHIRT JUNIOR): Started all 13 games on the defensive line with 34 tackles, 23 of which were solo stops ... Racked up 10 tackles for loss for 56 yards ... Had 3.5 sacks and tied for the team lead with four QB hurries ... Forced a fumble in the season opener against Central Michigan (Sept. 4) and recovered a fumble against South Carolina (Nov. 13) ... Recorded 3.5 TFL against Florida (Nov. 20) to earn SEC Defensive Lineman of the Week honors.

2020 (REDSHIRT SOPHOMORE): First-team All-SEC selection by the Associated Press and the league's coaches ... Recorded 23 tackles, 6.0 TFL, 6.0 sacks, seven quarterback hurries and a forced fumble ... His 6.0 sacks led the team and 6.0 TFL ranked third on the squad ... Recorded sacks in six of 10 games ... Made three tackles and notched a sack in first action vs. No. 2 Alabama (Sept. 26) ... Made three tackles and had 1.0 sack at No. 20 Tennessee (Oct. 3) ... Registered 1.0 sack, three tackles and four quarterback hurries vs. No. 17/16 LSU (Oct. 10) ... Recorded four tackles and 1.0 sack against No. 12/10 Georgia (Dec. 12) ... Had a career-high five tackles and 1.0 sack vs. Arkansas (Dec. 5).

2019 (SOPHOMORE): Redshirted during his second season at Missouri.

2018 (FRESHMAN): Saw action in all 13 games ... Totaled seven tackles, including one quarterback sack, which came in the regular-season finale against Arkansas (Nov. 23) as the Tigers pitched their first conference shutout (38-0) since 2010 ... Made two tackles in Mizzou's Homecoming win over Memphis (Oct. 20).

HIGH SCHOOL: Rivals.com rated him as a three-star prospect at DE and the No. 19 prospect in the state of South Carolina ... 247Sports.com rated him a two-star prospect ... Participated in the South Carolina Shrine Bowl ... Guided Irmo to its first six-win season since 2013 as a senior in 2017 ... Led the team with 13.0 sacks and 23 additional quarterback hurries ... Finished third on the team with 72 tackles from his defensive end spot ... Forced three fumbles as a senior.

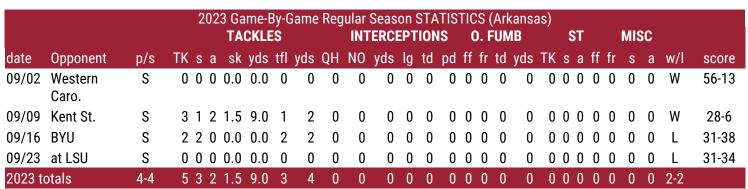
PERSONAL: Son of Tawanna Jeffcoat and Chatric Darby ... Has two siblings, Raniyah Williams and Fa'Quon Jeffcoat.



| | | | | ar Season tackles | Compari | son: Defe | nsive - Te | xas A& | М | | | r | nisc | |
|--------------------------------|-----|-------|-----|----------------------|---------|-----------|------------|--------|-----|----|----|----|------|----|
| date opp | w/l | gp/gs | tot | solo | asst | sack | yds. | int | tfl | pd | qh | td | ff | fr |
| 10/16/ Tigers vs. 21 Aggies | L | S | 2 | 1 | 1 | 0.0 | 0.0 | 0 | 1 | 0 | 0 | 0 | 0 | 0 |
| Totals | 0/1 | 1/1 | 2 | 1 | 1 | 0.0 | 0.0 | 0 | 1 | 0 | 0 | 0 | 0 | 0 |

| | | | | | | Re | egul | ar Sea | ason [| Defens | sive | Stat | istics | \$ | | | | | | | | | | | | | |
|--------|----------|----|----|----|----|----|------|--------|--------|--------|------|------|--------|-----|-----|----|----|------|-------|---|----|---|---|----|----|-----|---|
| | | | | | | | TA | CKLE | S | | | IN | TERC | EPT | 101 | IS | C |). F | UMB | | | S | Т | | | MIS | C |
| DATE | Team | GP | GS | ΤK | S | а | tfl | yds | sk | yds | qh | no | yds | lg | td | pd | ff | fr | td yd | s | ΤK | s | а | ff | fr | s | а |
| 2018 | Missouri | 0 | 0 | 7 | 6 | 1 | 1 | 1 | 1.0 | 2.0 | 3 | 0 | 0 | 0 | 0 | 0 | 0 | 0 | 0 | 0 | 0 | 0 | 0 | 0 | 0 | 0 | 0 |
| 2020 | Missouri | 0 | 0 | 23 | 18 | 5 | 6 | 6 | 6.0 | 32.0 | 7 | 0 | 0 | 0 | 0 | 0 | 1 | 0 | 0 | 0 | 0 | 0 | 0 | 0 | 0 | 0 | 0 |
| 2021 | Missouri | 12 | 12 | 34 | 23 | 11 | 9 | 10 | 3.5 | 37.0 | 4 | 0 | 0 | 0 | 0 | 1 | 1 | 1 | 2 | 0 | 0 | 0 | 0 | 0 | 0 | 0 | 0 |
| 2022 | Missouri | 13 | 11 | 21 | 14 | 7 | 1 | 2 | 1.0 | 5.0 | 3 | 0 | 0 | 0 | 0 | 0 | 0 | 0 | 0 | 0 | 0 | 0 | 0 | 0 | 0 | 0 | 0 |
| 2023 | Arkansas | 4 | 4 | 5 | 3 | 2 | 3 | 4 | 1.5 | 9.0 | 0 | 0 | 0 | 0 | 0 | 0 | 0 | 0 | 0 | 0 | 0 | 0 | 0 | 0 | 0 | 0 | 0 |
| Totals | | 29 | 27 | 90 | 64 | 26 | 20 | 23.5 | 13.0 | 85.0 | 17 | 0 | 0 | 0 | 0 | 1 | 2 | 1 | 2 | 0 | 0 | 0 | 0 | 0 | 0 | 0 | 0 |

| | SINGLE-GAME HI | GHS: DEFENSIVE | |
|-----------------|-----------------------------------|-------------------|------------------------------------|
| Total Tackles | 5 at Arkansas, Nov 26, 2021 | Forced Fumbles | 1 vs. Central Mich., Sep 04, 2021 |
| | 4 vs. Florida, Nov 20, 2021 | Fumble Recoveries | 1 vs. South Carolina, Nov 13, 2021 |
| | 3 vs. Kent St., Sep 09, 2023 | Tackles For Loss | 3 vs. Florida, Nov 20, 2021 |
| | 3 vs. Kentucky, Nov 05, 2022 | | 2 vs. BYU, Sep 16, 2023 |
| | 3 vs. Georgia, Oct 01, 2022 | | 1 vs. Kent St., Sep 09, 2023 |
| | 7 more at 3. | | 1 vs. Georgia, Oct 01, 2022 |
| Solo Tackles | 3 vs. Florida, Nov 20, 2021 | | 1 vs. South Carolina, Nov 13, 2021 |
| | 3 at Boston College, Sep 25, 2021 | | 8 more at 1. |
| | 3 vs. LSU, Oct 10, 2020 | | |
| | 2 vs. BYU, Sep 16, 2023 | | |
| | 13 more at 2. | | |
| Sacks | 1.5 vs. Kent St., Sep 09, 2023 | | |
| | 1.0 vs. Georgia, Oct 01, 2022 | | |
| | 1.0 vs. Florida, Nov 20, 2021 | | |
| | 1.0 vs. North Texas, Oct 09, 2021 | | |
| | 4 more at 1.0. | | |
| Passes Defensed | 1 vs. North Texas, Oct 09, 2021 | | |





2023 (JUNIOR): Totaled five tackles (four solo), one forced fumble and one interception in season opener vs. Western Carolina ... Part of a Razorback defense that picked off four passes vs. the Catamounts ... Had eight tackles (three solo) and 0.5 tackle for loss vs. Kent State ... Recorded three tackles at LSU.

2022 (SOPHOMORE): Played in 12 games with seven starts, making a career-best 35 tackles with 2.5 tackles for loss and a forced fumble ... Recorded a pair of tackles in season-opening win over Cincinnati (Sept. 3) ... Earned his first start of the season vs. South Carolina (Sept. 10), making three tackles, including a sack, to go with a forced fumble in the victory ... Tallied a career-best 1.5 tackles for loss as part of five-tackle game vs. Missouri State (Sept. 17) ... Recorded six stops vs. Texas A&M (Sept. 24) ... Made three tackles vs. Alabama (Oct. 1) ... Logged a pair of tackles at Mississippi State (Oct. 8) ... Posted a career-high eight tackles vs. LSU (Nov. 12) ... Finished the season with three tackles at Missouri (Nov. 25) and one stop in victory over Kansas in the AutoZone Liberty Bowl (Dec. 28).

2021 (FRESHMAN): Appeared in 11 games with three starts as a true freshman ... Finished with 24 tackles with nine being solo and 15 being assisted stops ... Totaled two tackles for loss ... According to Pro Football Focus, saw action in 337 snaps with 269 coming on defense and 68 on special teams ... Registered six games with multiple tackles ... Recorded first career tackle in season opening win over Rice (Sept. 4) ... Finished with two stops including a tackle for loss against Georgia Southern (Sept. 18) ... Compiled four tackles, including a tackle for a loss at Georgia (Oct. 2) ... Made one solo stop against Ole Miss (Oct. 9) ... Filed one assisted tackle versus Auburn (Oct. 16) ... Made first career start, tallying two assisted stops in win over UAPB (Oct. 23) ... Logged second straight start and totaled three tackles in win over Mississippi State (Nov. 6) ... Recorded third consecutive start, finishing with a career high six tackles in road win at LSU (Nov. 13) ... Charted three stops at Alabama (Nov. 20) ... Totaled one solo stop in Outback Bowl win over Penn State (Jan. 1).

HIGH SCHOOL: Consensus three-star prospect by 247Sports, Rivals and ESPN ... Rated the No. 44 safety in the country by ESPN ... Played on both sides of the ball, seeing time at quarterback, wide receiver, running back, cornerback and safety for head coach Jamie Abrams at Cedartown High School ... Named the No. 26 player in Georgia by 247Sports ... As a senior, rushed 48 times for 347 yards (7.2 ypc) and five touchdowns, made 17 receptions for 336 yards (19.8 ypc) and three touchdowns, while also adding 17 tackles, three interceptions, a pass deflection, a forced fumble and a fumble recovery ... As a senior, won a Region 7A-4 Conference championship ... CHOSE ARKANSAS OVER: South Carolina, Georgia Tech, Oklahoma, Kansas State, Virginia and others.

PERSONAL: Born July 22, 2003

| | | | | Regula | ir Season | Compari | son: Defe | nsive - Te | xas A& | М | | | | | |
|-------------|--------------------------|-----|-------|--------|-----------|---------|-----------|------------|--------|-----|----|----|----|------|----|
| | | | | t | tackles | | | | | | | | r | nisc | |
| date | орр | w/l | gp/gs | tot | solo | asst | sack | yds. | int | tfl | pd | qh | td | ff | fr |
| 9/24/2 2 | 2 Razorbacks @ Aggies | L | S | 6 | 3 | 3 | 0.0 | 0.0 | 0 | 0 | 0 | 0 | 0 | 0 | 0 |
| Totals | | 0/1 | 1/1 | 6 | 3 | 3 | 0.0 | 0.0 | 0 | 0 | 0 | 0 | 0 | 0 | 0 |



| | | | | | | Re | gul | ar Se | asor | Defe | ensi | ve St | atisti | cs | | | | | | | | | | | | | |
|--------|----------|----|----|----|----|----|-----|-------|------|------|------|-------|--------|-----|-----|----|----|------|----|-----|----|---|---|----|----|-----|----|
| | | | | | | | TAC | CKLE | S | | | IN | FERC | EPT | ION | S | (|). F | UM | B | | S | T | | | MIS | SC |
| DATE | Team | GP | GS | ΤK | S | а | tfl | yds | sk | yds | qh | no | yds | lg | td | pd | ff | fr | td | yds | ΤK | S | а | ff | fr | S | а |
| 2021 | Arkansas | 11 | 3 | 24 | 9 | 15 | 2 | 2 | 0.0 | 0.0 | 0 | 0 | 0 | 0 | 0 | 0 | 0 | 0 | 0 | 0 | 0 | 0 | 0 | 0 | 0 | 0 | 0 |
| 2022 | Arkansas | 12 | 7 | 35 | 18 | 17 | 2 | 2 | 1.5 | 8.0 | 3 | 0 | 0 | 0 | 0 | 0 | 1 | 0 | 0 | 0 | 0 | 0 | 0 | 0 | 0 | 0 | 0 |
| 2023 | Arkansas | 4 | 3 | 17 | 9 | 8 | 0 | 0 | 0.0 | 0.0 | 0 | 1 | 0 | 0 | 0 | 0 | 1 | 0 | 0 | 0 | 0 | 0 | 0 | 0 | 0 | 0 | 0 |
| Totals | | 27 | 13 | 76 | 36 | 40 | 4 | 5 | 1.5 | 8.0 | 3 | 1 | 0 | 0 | 0 | 0 | 2 | 0 | 0 | 0 | 0 | 0 | 0 | 0 | 0 | 0 | 0 |

| | SINGLE-GA | AME HIGHS: DEFENSIVE | |
|---------------|--------------------------------------|----------------------|------------------------------------|
| Total Tackles | 8 vs. Kent St., Sep 09, 2023 | Forced Fumbles | 1 vs. Western Caro., Sep 02, 2023 |
| | 8 vs. LSU, Nov 12, 2022 | | 1 vs. South Carolina, Sep 10, 2022 |
| | 6 at Texas A&M, Sep 24, 2022 | Tackles For Loss | 1 vs. Missouri St., Sep 17, 2022 |
| | 6 at LSU, Nov 13, 2021 | | 1 vs. South Carolina, Sep 10, 2022 |
| | 5 vs. Western Caro., Sep 02, 2023 | | 1 at Georgia, Oct 02, 2021 |
| | 1 more at 5. | | 1 more at 1. |
| Solo Tackles | 4 vs. Western Caro., Sep 02, 2023 | Interceptions | 1 vs. Western Caro., Sep 02, 2023 |
| | 3 vs. Kent St., Sep 09, 2023 | | |
| | 3 vs. LSU, Nov 12, 2022 | | |
| | 3 at Texas A&M, Sep 24, 2022 | | |
| | 1 more at 3. | | |
| Sacks | 1.0 vs. South Carolina, Sep 10, 2022 | | |
| | 0.5 vs. Missouri St., Sep 17, 2022 | | |

| | | | | | 202 | | ame-l CKLI | | Game | e Reg | | Seas ERCI | | | | | | Ark UN | | as) | S | T | | | MIS | SC | | |
|--------|------------------|-----|----|----------|-----|-----|----------------------|-----|------|-------|----|---------------------|----|----|----|----|----|-----------|-----|-----|---|---|----|----|-----|----|-----|-------|
| date | Opponent | p/s | Τk | | s a | sk | yds | tfl | yds | QH | NO | yds | lg | td | pd | ff | fr | td | yds | ΤK | S | а | ff | fr | S | а | w/l | score |
| 09/02 | Western Caro. | S | 5 | 5 4 | 4 1 | 0.0 | 0.0 | 0 | 0 | 0 | 1 | 0 | 0 | 0 | 0 | 1 | 0 | 0 | 0 | 0 | 0 | 0 | 0 | 0 | 0 | 0 | W | 56-13 |
| 09/09 | Kent St. | S | 8 | 3 (| 35 | 0.0 | 0.0 | 0 | 0 | 0 | 0 | 0 | 0 | 0 | 0 | 0 | 0 | 0 | 0 | 0 | 0 | 0 | 0 | 0 | 0 | 0 | W | 28-6 |
| 09/16 | BYU | Р | 2 | <u>,</u> | 11 | 0.0 | 0.0 | 0 | 0 | 0 | 0 | 0 | 0 | 0 | 0 | 0 | 0 | 0 | 0 | 0 | 0 | 0 | 0 | 0 | 0 | 0 | L | 31-38 |
| 09/23 | at LSU | S | 2 | <u>,</u> | 11 | 0.0 | 0.0 | 0 | 0 | 0 | 0 | 0 | 0 | 0 | 0 | 0 | 0 | 0 | 0 | 0 | 0 | 0 | 0 | 0 | 0 | 0 | L | 31-34 |
| 2023 t | otals | 4-3 | 17 | 7 (| 98 | 0.0 | 0.0 | 0 | 0 | 0 | 1 | 0 | 0 | 0 | 0 | 1 | 0 | 0 | 0 | 0 | 0 | 0 | 0 | 0 | 0 | 0 | 2-2 | |



2020, 2021, 2022 Fall SEC Academic Honor Roll

2023 (REDSHIRT SENIOR): Made three tackles, including a sack for a loss of four yards, and had a QB hurry in season opener vs. Western Carolina ... Had four tackles and a 0.5 tackle for a loss of a yard against Kent State ... Totaled four tackles and a 0.5 tackle for loss against BYU ... Registered one tackle at LSU.

2022 (REDSHIRT JUNIOR): Missed the entire season after enduring a knee injury near the end of spring practice.

2021 (REDSHIRT SOPHOMORE): Appeared in all 13 games totaling 24 tackles, three tackles for loss, one sack and one pass break-up ... Registered five games with multiple tackles ... According to Pro Football Focus, played in 262 snaps with 244 at defensive line and 18 on special teams ... Made a career high six tackles and 0.5 tackles for loss in season opening win over Rice (Sept. 4) ... Made one assisted stop and broke up one pass in win against Texas (Sept. 11) ... Collected four tackles in victory versus Georgia Southern (Sept. 18) ... Recorded one stop in win over Texas A&M (Sept. 25) ... Made two stops against Georgia (Oct. 2) ... Filed one assisted stop at Ole Miss (Oct. 09) ... Logged one solo stop against Auburn (Oct. 16) ... Finished with three tackles in win over UAPB (Oct. 23) ... Made first career sack in road victory over LSU (Nov. 13) ... Totaled one tackle for loss at Alabama (Nov. 20) ... Posted three assisted stops in win against Missouri (Nov. 26).

strong>REDSHIRT FRESHMAN (2020): Played in eight games and made one start against LSU (Nov. 21) ... Totaled 11 tackles (four solo) and one pass broken up ... Made two stops in the season opener and broke up a pass against Georgia (Sept. 26) ... Had one tackle at Texas A&M (Oct. 31) ... Totaled a career-high three tackles in the win against Tennessee (Nov. 7) ... Wrapped up one tackle at Florida (Nov. 14) ... Tied career-high with three stops against LSU (Nov. 21) ... Registered one tackle in the season finale against Alabama (Dec. 12) ... According to Pro Football Focus, played in 155 defensive and 10 special teams snaps ... Posted a season-best defensive game grade of 71.1 against Georgia ... Recorded three games with a tackling grade over 70.

FRESHMAN (2019): Did not play during the 2019 season.

HIGH SCHOOL: Three-star prospect by Rivals, 247Sports and ESPN ... Rated as the No. 30 defensive tackle in the country by Rivals ... Ranked No. 51 overall in the state of Texas by 247Sports ... Four-year varsity letterwinner at Mansfield Legacy High School in Mansfield, Texas ... Tallied 28 total tackles, eight for loss with four sacks, 15 quarterback hurries and a forced fumble in 2018 ... Invited to play in the Offense-Defense All-American Bowl on Dec. 31 ... Racked up 63 total tackles, 38 solo, with 14 for loss as a junior in 2017 ... Posted seven sacks with a forced fumble, helping the Broncos to a 10-3 overall record and a berth in the Texas High School Football 5A-II semifinals ... Had 66 tackles, 39 solo, with six for loss, all sacks, and seven QBH as a sophomore on the 11-3 state quarterfinal Mansfield Legacy squad ... CHOSE ARKANSAS OVER: Florida, Michigan State, Oklahoma State, Purdue, TCU, Texas, Texas Tech, Wisconsin and others.

PERSONAL: Taurean Carter (tour-ee-an) ... Born March 5, 2001 ... Son of Chantal Brown and Taurean Carter Sr. ... Has four siblings, Z'Kharyah, Anthony, Don and Natilya.



| | | | | ar Season tackles | Compari | son: Defe | nsive - Te | xas A& | М | | | r | nisc | |
|-----------------------------------|-----|-------|-----|----------------------|---------|-----------|------------|--------|-----|----|----|----|------|----|
| date opp | w/l | gp/gs | tot | solo | asst | sack | yds. | int | tfl | pd | qh | td | ff | fr |
| 10/31/ Razorbacks 20 @ Aggies | L | Х | 1 | 1 | 0 | 0.0 | 0.0 | 0 | 0 | 0 | 0 | 0 | 0 | 0 |
| 9/25/2 Razorbacks 1 vs. Aggies | W | Р | 1 | 0 | 1 | 0.0 | 0.0 | 0 | 0 | 0 | 0 | 0 | 0 | 0 |
| Totals | 1/1 | 2/1 | 2 | 1 | 1 | 0.0 | 0.0 | 0 | 0 | 0 | 0 | 0 | 0 | 0 |

| | | | | | | Re | egula | ar Se | ason |) Defe | ensiv | ve St | atisti | CS | | | | | | | | | | | | | |
|--------|----------|----|----|----|----|----|-------|-------|------|--------|-------|-------|--------|-----|-----|----|----|------|----|-----|----|---|---|----|----|-----|----|
| | | | | | | | TAC | KLE | S | | | INT | FERC | EPT | ION | S | (|). F | UM | B | | 5 | T | | | MIS | SC |
| DATE | Team | GP | GS | ΤK | S | а | tfl | yds | sk | yds | qh | no | yds | lg | td | pd | ff | fr | td | yds | ΤK | S | а | ff | fr | S | а |
| 2020 | Arkansas | 0 | 0 | 11 | 4 | 7 | 0 | 0 | 0.0 | 0.0 | 0 | 0 | 0 | 0 | 0 | 1 | 0 | 0 | 0 | 0 | 0 | 0 | 0 | 0 | 0 | 0 | 0 |
| 2021 | Arkansas | 13 | 0 | 24 | 6 | 18 | 2 | 3 | 1.0 | 2.0 | 0 | 0 | 0 | 0 | 0 | 1 | 0 | 0 | 0 | 0 | 0 | 0 | 0 | 0 | 0 | 0 | 0 |
| 2022 | Arkansas | 0 | 0 | 0 | 0 | 0 | 0 | 0 | 0.0 | 0.0 | 0 | 0 | 0 | 0 | 0 | 0 | 0 | 0 | 0 | 0 | 0 | 0 | 0 | 0 | 0 | 0 | 0 |
| 2023 | Arkansas | 4 | 4 | 12 | 3 | 9 | 1 | 2 | 1.0 | 4.0 | 1 | 0 | 0 | 0 | 0 | 0 | 0 | 0 | 0 | 0 | 0 | 0 | 0 | 0 | 0 | 0 | 0 |
| Totals | | 17 | 4 | 47 | 13 | 34 | 3 | 5 | 2.0 | 6.0 | 1 | 0 | 0 | 0 | 0 | 2 | 0 | 0 | 0 | 0 | 0 | 0 | 0 | 0 | 0 | 0 | 0 |

| | SINGLE-GAI | ME HIGHS: DEFENSIVE | |
|---------------|-------------------------------------|---------------------|-----------------------------------|
| Total Tackles | 6 vs. Rice, Sep 04, 2021 | Passes Defensed | 1 vs. Texas, Sep 11, 2021 |
| | 4 vs. BYU, Sep 16, 2023 | | 1 vs. Georgia, Sep 26, 2020 |
| | 4 vs. Kent St., Sep 09, 2023 | Tackles For Loss | 1 vs. Western Caro., Sep 02, 2023 |
| | 4 vs. Ga. Southern, Sep 18, 2021 | | 1 at LSU, Nov 13, 2021 |
| | 3 vs. Western Caro., Sep 02, 2023 | | 1 vs. ArkPine Bluff, Oct 23, 2021 |
| | 2 more at 3. | | |
| Solo Tackles | 2 vs. Western Caro., Sep 02, 2023 | | |
| | 1 vs. BYU, Sep 16, 2023 | | |
| | 1 at LSU, Nov 13, 2021 | | |
| | 1 vs. ArkPine Bluff, Oct 23, 2021 | | |
| | 4 more at 1. | | |
| Sacks | 1.0 vs. Western Caro., Sep 02, 2023 | | |
| | 1.0 at LSU, Nov 13, 2021 | | |

| | | | | | 2(|)2: | | ime-E CKLE | - C | ame | Reg | | Seas F ERC I | | | | | | (Ark F un | | as) | S 1 | | | MI | SC | | |
|---------|------------------|-----|----|---|----|-----|-----|---------------|-----|-----|-----|----|------------------------|----|----|----|----|----|---------------------|-----|-----|------------|------|----|----|----|-----|-------|
| date | Opponent | p/s | TI | K | s | а | sk | yds | tfl | yds | QH | NO | yds | lg | td | pd | ff | fr | td | yds | ΤK | s a | ı ff | fr | S | а | w/l | score |
| 09/02 | Western Caro. | S | | 3 | 2 | 1 | 1.0 | 4.0 | 1 | 1 | 1 | 0 | 0 | 0 | 0 | 0 | 0 | 0 | 0 | 0 | 0 | 0 0 |) (| 0 | 0 | 0 | W | 56-13 |
| 09/09 | Kent St. | S | | 4 | 0 | 4 | 0.0 | 0.0 | 0 | 0 | 0 | 0 | 0 | 0 | 0 | 0 | 0 | 0 | 0 | 0 | 0 | 0 0 |) (| 0 | 0 | 0 | W | 28-6 |
| 09/16 | BYU | S | | 4 | 1 | 3 | 0.0 | 0.0 | 0 | 0 | 0 | 0 | 0 | 0 | 0 | 0 | 0 | 0 | 0 | 0 | 0 | 0 0 |) (| 0 | 0 | 0 | L | 31-38 |
| 09/23 | at LSU | S | | 1 | 0 | 1 | 0.0 | 0.0 | 0 | 0 | 0 | 0 | 0 | 0 | 0 | 0 | 0 | 0 | 0 | 0 | 0 | 0 0 |) (| 0 | 0 | 0 | L | 31-34 |
| 2023 to | otals | 4-4 | 1 | 2 | 3 | 9 | 1.0 | 4.0 | 1 | 2 | 1 | 0 | 0 | 0 | 0 | 0 | 0 | 0 | 0 | 0 | 0 | 0 (|) (| 0 | 0 | 0 | 2-2 | |







2023 Shaun Alexander Freshman of the Year Preseason Watch List

2023 (FRESHMAN): Started in season opener vs. Western Carolina ... Had two receptions for 19 yards against the Catamounts ... Caught three passes for 26 yards vs. Kent State ... Burst onto the scene vs. BYU, hauling in four passes for 78 yards and a score ... Recorded his first career 100-yard receiving game, finishing with a career high six catches for 116 yards and a season high two touchdowns at LSU ... First Razorback true freshman to register multiple touchdown receptions in a game since Hunter Henry did at LSU in 2013 ... First Arkansas freshman to have 100+ yards receiving and 2 TDs since Jonathan Williams vs. Kentucky in 2012 ... Second-most receiving yards by an SEC freshman this season (239) ... Leads all freshmen TE nationally in receiving yards (239) - ranks fifth nationally amongst all TEs in receiving yards ... Second-most receiving yards by an SEC TE this season (UGA's Brock Bowers leads with 256) ... Seventh nationally in receiving yards per game by a TE (59.8).

High School: Enrolled early at Arkansas in order to go through spring practice ... A consensus four-star prospect according to 247Sports, Rivals, ESPN and On3 ... No. 87 prospect in ESPN 300 rankings ... No. 182 prospect in Top247 rankings ... Rated the No. 2 player in Oklahoma and the No. 3 tight end in the country by ESPN ... No. 4 player in Oklahoma and the No. 9 tight end nationally according to 247Sports Composite ... Played for head coach Loren Montgomery at Bixby High School in Bixby, Okla. ... As a sophomore on varsity, recorded 32 catches for 703 yards (22.0 ypc) and nine touchdowns ... Also rushed for a pair of two-point conversions ... As a junior, hauled in 33 passes for 436 yards (13.2 ypc) and two touchdowns ... As a senior, tallied 35 receptions for 597 yards (17.1 ypc) and nine touchdowns ... Also rushed for a 17-yard touchdown and caught three two-point conversions ... CHOSE ARKANSAS OVER: Alabama, Baylor, Colorado, Florida State, Iowa State, Kansas, Kansas State, LSU, Miami (FL), Michigan, Michigan State, Missouri, Nebraska, Ohio State, Oklahoma, Oklahoma State, Ole Miss, Oregon, Penn State, South Carolina, TCU, Tennessee, Texas, Texas A&M, Texas Tech, USC, Utah and others.

| | | | | Regu | lar Season | Rushing/ | 'Receivii | ng Statist | ics | | | | |
|--------|----------|------|----|---------|------------|----------|-----------|------------|-----|----------|-------|----|----|
| | | | | | REC | EIVING | | | | RU | SHING | | |
| DATE | Team | GP | GS | no. | yds. | avg. | lg | td | no. | yds. | avg. | lg | td |
| 2023 | Arkansas | 4 | 4 | 15 | 239 | 15.9 | 59 | 3 | 0 | 0 | 0.0 | 0 | 0 |
| Totals | | 4 | 4 | 15 | 239 | 15.9 | 59 | 3 | 0 | 0 | 0.0 | 0 | 0 |
| | | | | | Regular S | eason Re | turn Sta | tistics | | | | | |
| | | | KI | CKOFF R | ETURNS | | | | P | JNT RETU | RNS | | |
| DATE | Team | ret. | у | vds. | avg. | lg | td | no. | fc | yds. | avg. | lg | td |
| 2023 | Arkansas | 0 | | 0 | 0.0 | 0 | 0 | 0 | 0 | 0 | 0.0 | 0 | 0 |
| Totals | | 0 | | 0 | 0.0 | 0 | 0 | 0 | 0 | 0 | 0.0 | 0 | 0 |

Personal: Son of Darren and Stacy Hasz ... Has two siblings, Dylan and Jenna ... Twin brother, Dylan, is also a member of the Razorbacks' 2023 signing class ... Birthdate: April 19, 2004.



| | SINGLE-GAM | E HIGHS: RECEIVING | |
|------------------------|------------------------------------|--------------------|------------------------------------|
| Receptions | 4 vs. BYU, Sep 16, 2023 | Receiving TDs | 1 vs. BYU, Sep 16, 2023 |
| | 3 vs. Kent St., Sep 09, 2023 | All-Purpose Yards | 78 vs. BYU, Sep 16, 2023 |
| | 2 vs. Western Caro., Sep 02, 2023 | | 26 vs. Kent St., Sep 09, 2023 |
| Receiving Yards | 78 vs. BYU, Sep 16, 2023 | | 19 vs. Western Caro., Sep 02, 2023 |
| | 26 vs. Kent St., Sep 09, 2023 | | |
| | 19 vs. Western Caro., Sep 02, 2023 | | |
| Receiving Average | 19.5 vs. BYU, Sep 16, 2023 | | |
| | 8.7 vs. Kent St., Sep 09, 2023 | | |

| | | 100-Ya | ard Receiving Games | (1): Regular Season | | |
|----------|----------|--------|---------------------|---------------------|----|----|
| date | team | no. | yds. | avg. | lg | td |
| 09/23/23 | 3 at LSU | 6 | 116 | 19.3 | 59 | 2 |

| | | | 2023 | Game-By REC | ATISTIC | | | | | | | | |
|--------|------------------|-----|------|-----------------------|---------|----|----|-----|------|------|----|--------|-------|
| date | Opponent | p/s | no. | yds. | avg. | lg | td | no. | yds. | avg. | lg | td w/l | score |
| 09/02 | Western Caro. | S | 2 | 19 | 9.5 | 14 | 0 | 0 | 0 | 0.0 | 0 | 0 W | 56-13 |
| 09/09 | Kent St. | S | 3 | 26 | 8.7 | 10 | 0 | 0 | 0 | 0.0 | 0 | 0 W | 28-6 |
| 09/16 | BYU | S | 4 | 78 | 19.5 | 30 | 1 | 0 | 0 | 0.0 | 0 | 0 L | 31-38 |
| 09/23 | at LSU | S | 6 | 116 | 19.3 | 59 | 2 | 0 | 0 | 0.0 | 0 | 0 L | 31-34 |
| 2023 t | otals | 4-4 | 15 | 239 | 15.9 | 59 | 3 | 0 | 0 | 0.0 | 0 | 0 2-2 | |



2023 (REDSHIRT SENIOR): Totaled two tackles and a PBU vs. Kent State ... Had three stops vs. BYU ... Logged a season high eight stops at LSU.

At Baylor

2022 (REDSHIRT SENIOR): Earned Second-Team All-Big 12 honors from the Associated Press and Pro Football Network ... Also named Fourth-Team All-Big 12 by Phil Steele and earned honorable mention all-league honors from the league's coaches ... Played in all 13 games with 12 starts at the STAR position ... Played several early season games with a hard cast on his hand ... Finished the year ranked second on the team with 82 tackles, including 10 tackles for a loss and two sacks to go with three forced fumbles, one interception and four pass breakups ... Had two games with 10-plus tackles ... Opened the year with four stops and a breakup vs. Albany (9/3) ... Had four tackles and half a tackle for a loss at No. 21 BYU (9/10), also breaking up a pass ... Had nine tackles and forced a fumble in a win over Texas State (9/17) ... Went for seven stops and a tackle for a loss in a win at lowa State (9/24) ... Had seven tackles and 1.5 for a loss vs. No. 7 Oklahoma State (10/1) ... Finished with five tackles at West Virginia (10/13) ... Had four stops, including a sack and a pass breakup, in a win over Kansas (10/22) ... Had eight tackles, a tackle for a loss vs. No. 19 Kansas State (11/12) ... Had four tackles vs. No. 4 TCU (11/19) ... Recorded a 17-yard sack and forced two fumbles to go with 10 tackles at No. 23 Texas (11/25) ... Had two stops vs. Air Force in the Armed Forces Bowl (12/22) ... Was named preseason Fourth-Team All-Big 12 selection by Athlon.

2021 (REDSHIRT JUNIOR): Played 12 games starting the final eight games in 2021 ... Finished seventh on the team with 30 tackles ... Set a Sugar Bowl Record with a 96-yard interception return for a touchdown against Ole Miss ... Had one tackle in his season debut at Kansas (9/18) ... Notched six solo tackles including a tackle for loss and a pass breakup against Iowa State (9/25) ... Recorded four solo tackles in his career-first start at Oklahoma State (10/2) ... Tallied five tackles against West Virginia (10/9) ... Had a pass breakup against BYU (10/16) ... Notched six tackles and a pass breakup against Texas (10/30) ... Recorded a pass breakup at TCU (11/6) ... Collected his first interception along with two tackles in an upset win over Oklahoma (11/13) ... Grabbed his second interception of the season and had one tackle at Kansas State (11/20) ... Made one tackle against Texas Tech (11/27) ... Contributed four tackles in a Big 12 Championship Game victory over Oklahoma State (12/4) ... Scored his career-first touchdown on the second-longest interception return in Baylor history (96 yards) against Ole Miss in the Sugar Bowl (1/1).

2020 (REDSHIRT SOPHOMORE): Played eight games, primarily on special teams ... Totaled three tackles on the year ... Made the first tackle of his Baylor career at Oklahoma (12/5) ... Tallied two tackles in the season finale vs. Oklahoma State (12/12).

At Butler CC

2019 (REDSHIRT FRESHMAN): Played one season at Butler (Kan.) Community College for coach Tim Schaffner ... Appeared in 13 games ... Helped team to 10-3 record and win over Trinity Valley CC in the Midwest Classic Bowl ... Tallied 70 tackles (52 solo) with three interceptions ... Added 3.0 tackles for loss and two forced fumbles ... Finished with 14 pass breakups ... Honorable Mention All-Jayhawk Conference ... Top game came on Aug. 31 against Snow College where he finished with eight tackles, an interception and a forced fumble ... Against Dodge City, totaled nine tackles with six solo stops, an interception and two pass breakups.



2018 (FRESHMAN): Redshirted 2018 season.

HIGH SCHOOL: Prepped at Laney High School in Wilmington, N.C. for coach Ashaad Yeoman ... Had 20 carries for 146 yards and two touchdowns as a senior ... Added 21 receptions for 349 yards and two touchdowns ... Three-star prospect ... No. 14 Junior College defensive back prospect according to 247Sports ... No. 123 on 247Sports' JUCO list ... No. 28 player in North Carolina ... ESPN's No. 15 junior college corner nationally ... Selected Baylor over Auburn.

PERSONAL: Son of Jocelyn Crawford.

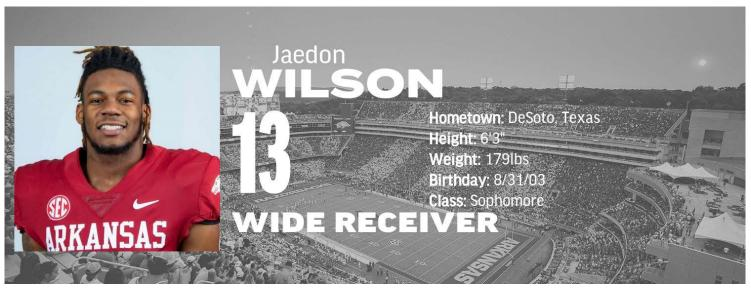
| | Regular Season Defensive Statistics | | | | | | | | | | | | | | | | | | | | | | | | | | | |
|--------|-------------------------------------|----|----|-----|----|---------|-----|-----|-----|------|----|----|-----|---------------|----|----|----|----|----|---------|----|---|---|----|----|------|---|--|
| | | | | | | TACKLES | | | | | | | | INTERCEPTIONS | | | | | | O. FUMB | | | | | | MISC | | |
| DATE | Team | GP | GS | ΤK | S | а | tfl | yds | sk | yds | qh | no | yds | lg | td | pd | ff | fr | td | yds | ΤK | S | а | ff | fr | S | а | |
| 2020 | Baylor | 0 | 0 | 3 | 2 | 1 | 0 | 0 | 0.0 | 0.0 | 0 | 0 | 0 | 0 | 0 | 0 | 0 | 0 | 0 | 0 | 0 | 0 | 0 | 0 | 0 | 0 | 0 | |
| 2021 | Baylor | 11 | 7 | 30 | 27 | 3 | 1 | 1 | 0.0 | 0.0 | 0 | 3 | 101 | 96 | 1 | 5 | 0 | 0 | 0 | 0 | 0 | 0 | 0 | 0 | 0 | 0 | 0 | |
| 2022 | Baylor | 13 | 12 | 82 | 43 | 39 | 8 | 10 | 2.0 | 20.0 | 0 | 1 | 4 | 4 | 0 | 4 | 3 | 0 | 0 | 0 | 0 | 0 | 0 | 0 | 0 | 0 | 0 | |
| 2023 | Arkansas | 4 | 3 | 16 | 10 | 6 | 0 | 0 | 0.0 | 0.0 | 0 | 0 | 0 | 0 | 0 | 1 | 0 | 0 | 0 | 0 | 0 | 0 | 0 | 0 | 0 | 0 | 0 | |
| Totals | | 28 | 22 | 131 | 82 | 49 | 9 | 11 | 2.0 | 20.0 | 0 | 4 | 105 | 96 | 1 | 10 | 3 | 0 | 0 | 0 | 0 | 0 | 0 | 0 | 0 | 0 | 0 | |

| | SINGLE-GAME H | IGHS: DEFENSIVE | |
|-----------------|----------------------------------|------------------|----------------------------------|
| Total Tackles | 11 vs. Kansas St., Nov 12, 2022 | Forced Fumbles | 1 vs. Texas St., Sep 17, 2022 |
| | 9 vs. Texas St., Sep 17, 2022 | Tackles For Loss | 2 vs. Kansas St., Nov 12, 2022 |
| | 8 at Texas Tech, Oct 29, 2022 | | 1 at Texas Tech, Oct 29, 2022 |
| | 7 at Oklahoma, Nov 05, 2022 | | 1 vs. Kansas, Oct 22, 2022 |
| | 7 vs. Oklahoma St., Oct 01, 2022 | | 1 vs. Oklahoma St., Oct 01, 2022 |
| | 1 more at 7. | | 3 more at 1. |
| Solo Tackles | 7 vs. Kansas St., Nov 12, 2022 | Interceptions | 1 at Texas Tech, Oct 29, 2022 |
| | 6 vs. Iowa St., Sep 25, 2021 | | 1 at Ole Miss, Jan 01, 2022 |
| | 5 at Texas Tech, Oct 29, 2022 | | 1 at Kansas St., Nov 20, 2021 |
| | 5 vs. Texas, Oct 30, 2021 | | 1 more at 1. |
| | 4 vs. Oklahoma St., Oct 01, 2022 | | |
| | 3 more at 4. | | |
| Sacks | 1.0 vs. Kansas, Oct 22, 2022 | | |
| Passes Defensed | 1 vs. Kent St., Sep 09, 2023 | | |
| | 1 at Oklahoma, Nov 05, 2022 | | |
| | 1 vs. Kansas, Oct 22, 2022 | | |
| | 7 more at 1. | | |

| | | 2023 Game-By-Game Reg TACKLES | | | | | | | | | ular Season STATISTICS (Arkansas) INTERCEPTIONS O. FUMB ST MISC | | | | | | | | | | | | | | | | |
|---------|------------------|---|----|----|----|----|-----|-----|-----|----|---|-----|----|----|----|----|----|----|-----|----|-----|------|----|---|---|-----|-------|
| date | Opponent | p/s | ΤK | S | a | sk | yds | tfl | yds | QH | NO | yds | lg | td | pd | ff | fr | td | yds | ΤK | s a | ı ff | fr | S | а | w/l | score |
| 09/02 | Western Caro. | S | 3 | 2 | 10 | .0 | 0.0 | 0 | 0 | 0 | 0 | 0 | 0 | 0 | 0 | 0 | 0 | 0 | 0 | 0 | 0 0 |) () | 0 | 0 | 0 | W | 56-13 |
| 09/09 | Kent St. | S | 2 | 1 | 10 | .0 | 0.0 | 0 | 0 | 0 | 0 | 0 | 0 | 0 | 1 | 0 | 0 | 0 | 0 | 0 | 0 0 |) () | 0 | 0 | 0 | W | 28-6 |
| 09/16 | BYU | S | 3 | 2 | 10 | .0 | 0.0 | 0 | 0 | 0 | 0 | 0 | 0 | 0 | 0 | 0 | 0 | 0 | 0 | 0 | 0 0 |) () | 0 | 0 | 0 | L | 31-38 |
| 09/23 | at LSU | Ρ | 8 | 5 | 30 | .0 | 0.0 | 0 | 0 | 0 | 0 | 0 | 0 | 0 | 0 | 0 | 0 | 0 | 0 | 0 | 0 0 |) () | 0 | 0 | 0 | L | 31-34 |
| 2023 to | otals | 4-3 | 16 | 10 | 60 | .0 | 0.0 | 0 | 0 | 0 | 0 | 0 | 0 | 0 | 1 | 0 | 0 | 0 | 0 | 0 | 0 (|) () | 0 | 0 | 0 | 2-2 | |







2023 (REDSHIRT SOPHOMORE): Reeled in four receptions for a team-high 83 yards and a touchdown in season opener vs. Western Carolina ... Caught first career touchdown pass - a 65-yard reception - on Arkansas' opening drive vs. the Catamounts ... Recorded two receptions for 31 yards vs. Kent State ... Caught two passes for 16 yards vs. BYU.

2022 (REDSHIRT FRESHMAN): Played in eight games, catching three passes for 49 yards ... Caught his first collegiate pass at BYU (Oct. 15), hauling in a two-yard reception ... Made his biggest impact to date as a Razorback in victory over Kansas (Dec. 28) in AutoZone Liberty Bowl, catching two passes for 47 yards, including a 30-yard pass ... Also added a two-point reception in second overtime of win vs. Jayhawks ... Contributed on special teams.

2021 (FRESHMAN): Redshirt during his first season ... Appeared in one game, making his collegiate debut against Georgia Southern (Sept. 18) and playing in seven offensive snaps ... Did not record any statistics.

HIGH SCHOOL: Rated a consensus three-star prospect by 247Sports, Rivals and ESPN ... Rated the No. 96 wide receiver in his class and the No. 96 overall player in Texas by 247Sports ... Played wide receiver and was a senior captain for head coach Claude Mathis at DeSoto High School ... As a senior, made 25 catches for 488 yards (19.5 ypc) and eight touchdowns ... Totaled three two-touchdown games against Lake Ridge, Midway and Waco ... As a junior, hauled in 28 receptions for 520 yards (18.6 ypc) and seven touchdowns ... Made three grabs for a career-high 137 yards and two touchdowns against Mansfield ... In his sophomore year, made 29 grabs for 276 yards (9.5 ypc) ... CHOSE ARKANSAS OVER: Illinois, Louisville, Northwestern, Oregon State, Houston and others.

| | Regular Season Rushing/Receiving Statistics | | | | | | | | | | | | | | |
|--------|---|----|----|-----|------|------|------|----|-----|------|------|----|----|--|--|
| | | | | | | RUS | HING | | | | | | | | |
| DATE | Team | GP | GS | no. | yds. | avg. | lg | td | no. | yds. | avg. | lg | td | | |
| 2021 | Arkansas | 1 | 0 | 0 | 0 | 0.0 | 0 | 0 | 0 | 0 | 0.0 | 0 | 0 | | |
| 2022 | Arkansas | 8 | 0 | 3 | 49 | 16.3 | 30 | 0 | 0 | 0 | 0.0 | 0 | 0 | | |
| 2023 | Arkansas | 4 | 2 | 7 | 130 | 18.6 | 65 | 1 | 0 | 0 | 0.0 | 0 | 0 | | |
| Totals | | 13 | 2 | 10 | 179 | 17.9 | 65 | 1 | 0 | 0 | 0.0 | 0 | 0 | | |

| | | | | Regular | 5003011 | | atistics | | | | | |
|--------|----------|------|---------|---------|---------|----|----------|----|------------------|------|----|----|
| | | | KICKOFF | RETURNS | | | | F | PUNT RETU | IRNS | | |
| DATE | Team | ret. | yds. | avg. | lg | td | no. | fc | yds. | avg. | lg | td |
| 2021 | Arkansas | 0 | 0 | 0.0 | 0 | 0 | 0 | 0 | 0 | 0.0 | 0 | 0 |
| 2022 | Arkansas | 0 | 0 | 0.0 | 0 | 0 | 0 | 0 | 0 | 0.0 | 0 | 0 |
| 2023 | Arkansas | 0 | 0 | 0.0 | 0 | 0 | 0 | 0 | 0 | 0.0 | 0 | 0 |
| Totals | | 0 | 0 | 0.0 | 0 | 0 | 0 | 0 | 0 | 0.0 | 0 | 0 |

Regular Season Return Statistics

| | SINGLE-GAME | E HIGHS: RECEIVING | |
|------------------------|------------------------------------|--------------------|------------------------------------|
| Receptions | 3 vs. Western Caro., Sep 02, 2023 | Receiving TDs | 1 vs. Western Caro., Sep 02, 2023 |
| | 2 vs. BYU, Sep 16, 2023 | All-Purpose Yards | 83 vs. Western Caro., Sep 02, 2023 |
| | 2 vs. Kent St., Sep 09, 2023 | | 31 vs. Kent St., Sep 09, 2023 |
| | 1 at BYU, Oct 15, 2022 | | 16 vs. BYU, Sep 16, 2023 |
| Receiving Yards | 83 vs. Western Caro., Sep 02, 2023 | | 2 at BYU, Oct 15, 2022 |
| | 31 vs. Kent St., Sep 09, 2023 | | |
| | 16 vs. BYU, Sep 16, 2023 | | |
| | 2 at BYU, Oct 15, 2022 | | |
| D | 077 | | |

Receiving Average 27.7 vs. Western Caro., Sep 02, 2023

| | | | S (Arkans RUS | as) HING | | | | | | | | | |
|--------|------------------|-----|-------------------------|-------------|------|----|----|-----|------|------|----|--------|-------|
| date | Opponent | p/s | no. | yds. | avg. | lg | td | no. | yds. | avg. | lg | td w/l | score |
| 09/02 | Western Caro. | S | 3 | 83 | 27.7 | 65 | 1 | 0 | 0 | 0.0 | 0 | 0 W | 56-13 |
| 09/09 | Kent St. | S | 2 | 31 | 15.5 | 31 | 0 | 0 | 0 | 0.0 | 0 | 0 W | 28-6 |
| 09/16 | BYU | Р | 2 | 16 | 8.0 | 13 | 0 | 0 | 0 | 0.0 | 0 | 0 L | 31-38 |
| 09/23 | at LSU | Р | 0 | 0 | 0.0 | 0 | 0 | 0 | 0 | 0.0 | 0 | 0 L | 31-34 |
| 2023 t | otals | 4-2 | 7 | 130 | 18.6 | 65 | 1 | 0 | 0 | 0.0 | 0 | 0 2-2 | |



2023 (SOPHOMORE): Made first start as a Razorback in season opener vs. Western Carolina, carding six stops (four solo), including 0.5 tackle for a loss of one yard ... Had a tackle vs. Kent State ... Had one stop and a 0.5 tackle for a loss of two yards vs. BYU ... Also posted a career high two PBUs vs. the Cougars ... Recorded three tackles and a PBU at LSU.

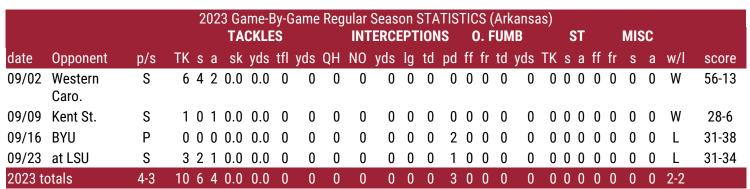
At Georgia

2022 (FRESHMAN): Redshirt season ... Played in three games as a true freshman but did not record any stats ... Made his collegiate debut against Samford (Sept. 10).

HIGH SCHOOL: Played for head coach O.J. Small at Riverside High School in Jacksonville, Fla. ... Selected to play in 2022 Under Armour All-American Game ... 247Sports.com four-star prospect ... Ranked as the No. 8 cornerback prospect nationally, the No. 8 prospect in Florida and the No. 66 prospect nationally ... PrepStar Magazine five-star prospect, No. 5 CB prospect, No. 3 prospect in Florida and No. 18 prospect nationally ... ESPN.com four-star prospect, No. 3 CB prospect, No. 5 prospect in Florida and No. 20 prospect nationally ... Rivals.com five-star prospect, No. 2 CB prospect, No. 2 prospect in Florida and No. 10 prospect nationally ... Helped lead Riverside HS to a 10-2 record and FHSAA Class 6A regional semifinals in his 2021 senior season ... Finished his senior season with Generals with 28 total tackles, 21 solo tackles, with seven passes defended and four interceptions ... Registered 18 tackles, 15 solo stops, with six passes defended and three interceptions in 2020 junior season ... Notched 47 total tackles, 37 solo and 11 assists in 2019 sophomore season ... Posted 27 tackles, 24 solo, with six passes defended and seven interceptions in 2018 freshman season.

| | Regular Season Defensive Statistics | | | | | | | | | | | | | | | | | | | | | | | | | | |
|---|-------------------------------------|----|----|----|---|---|-----|-----|------|-----|-----|----|-----|------|----|----|----|----|----|-----|----|-----|----|----|----|---|---|
| TACKLES DATE Team GP GS TK s a tfl yds sk yds | | | | | | | | IN' | TERC | EPT | ION | S | (|). F | UM | B | | S | T | | | MIS | SC | | | | |
| DATE | Team | GP | GS | ΤK | S | а | tfl | yds | sk | yds | qh | no | yds | lg | td | pd | ff | fr | td | yds | ТΚ | s | а | ff | fr | s | а |
| 2022 | Georgia | 2 | 0 | 0 | 0 | 0 | 0 | 0 | 0.0 | 0.0 | 0 | 0 | 0 | 0 | 0 | 0 | 0 | 0 | 0 | 0 | 0 | 0 | 0 | 0 | 0 | 0 | 0 |
| 2023 | Arkansas | 4 | 3 | 10 | 6 | 4 | 0 | 0 | 0.0 | 0.0 | 0 | 0 | 0 | 0 | 0 | 3 | 0 | 0 | 0 | 0 | 0 | 0 | 0 | 0 | 0 | 0 | 0 |
| Totals | | 6 | 3 | 10 | 6 | 4 | 0 | 0.5 | 0.0 | 0.0 | 0 | 0 | 0 | 0 | 0 | 3 | 0 | 0 | 0 | 0 | 0 | 0 | 0 | 0 | 0 | 0 | 0 |

| SINGLE-GAME HIGHS: DEFENSIVE | | | | | | | | | | | | | |
|------------------------------|-----------------------------------|-----------------|-------------------------|--|--|--|--|--|--|--|--|--|--|
| Total Tackles | 6 vs. Western Caro., Sep 02, 2023 | Passes Defensed | 2 vs. BYU, Sep 16, 2023 | | | | | | | | | | |
| | 1 vs. Kent St., Sep 09, 2023 | | | | | | | | | | | | |
| Solo Tackles | 4 vs. Western Caro., Sep 02, 2023 | | | | | | | | | | | | |





2023 (REDSHIRT FRESHMAN): Caught two passes for 15 yards in season opener vs. Western Carolina ... Was Arkansas' primary punt and kickoff returner ... Returned two punts for 51 yards, including a 39-yard long return ... Totaled 46 yards after returning two kickoffs ... Tallied a team-best 111 all-purpose yards in Week 1 ... Had an 88-yard punt return in the first quarter vs. BYU, making him the first Razorback to return a punt for a touchdown since Bryce Stephens' 82-yard return vs. Missouri State in 2022 ... Longest punt return touchdown since Joe Adams' 97-yard return vs. Ole Miss in 2010 ... Recorded a career high 149 all-purpose yards (95 punt return, 49 kickoff return) vs. BYU.

2022 (FRESHMAN): Redshirted in first season.

HIGH SCHOOL: Consensus four-star prospect by 247Sports, Rivals and ESPN ... Member of Rivals250, coming in as the No. 159 overall prospect in the nation ... Top-rated prospect in the state of Arkansas and No. 29 wide receiver according to 247Sports ... No. 1 overall prospect in Arkansas and No. 24 wide receiver in the country by Rivals ... Played wide receiver for head coach and former Arkansas QB Casey Dick at Fayetteville High School ... 172 receptions for 3,261 yards and 25 touchdowns during his high school career, including 100 catches for a nation-leading 1,908 yards and 17 touchdowns as a senior for state runner-up Bulldogs ... Totaled six rushing attempts for 157 yards and three touchdowns on the ground in his career ... Also returned kickoffs, accumulating 484 total return yards (24.2 avg.) with one kickoff return touchdown during his high school career ... Competed in track & field at Fayetteville, checking in as the No. 4 prospect in the nation for the 2022 class by MileSplit ... Named 2021-22 Gatorade Arkansas Boys Track & Field Player of the Year ... CHOSE ARKANSAS OVER: Auburn, Baylor, Cincinnati, Colorado, Florida State, Oregon and others.

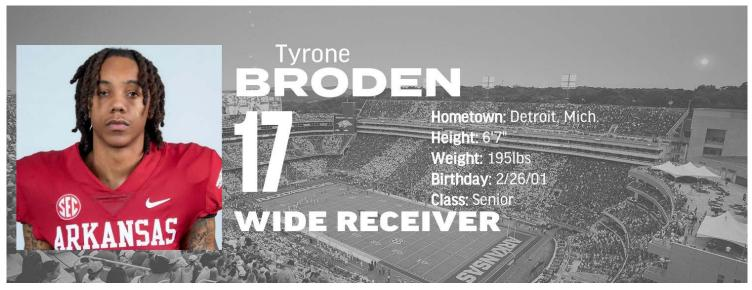
PERSONAL: Son of Mario and Dahlia Sategna ... Has one sister, Isabella ... Born July 11, 2003.

| | | | | Regul | ar Season | Rushing/ | Receivi | ng Statisti | CS | | | | | | |
|--------|----------------------------------|------|-----|--------|-----------|----------|---------|-------------|-----|----------|-------|----|----|--|--|
| | | | | | REC | EIVING | | | | RU | SHING | | | | |
| DATE | Team | GP | GS | no. | yds. | avg. | lg | td | no. | yds. | avg. | lg | td | | |
| 2022 | Arkansas | 4 | 0 | 2 | 12 | 6.0 | 10 | 0 | 0 | 0 | 0.0 | 0 | 0 | | |
| 2023 | Arkansas | 4 | 0 | 3 | 19 | 6.3 | 13 | 0 | 0 | 0 | 0.0 | 0 | 0 | | |
| Totals | | 8 | 0 | 5 | 31 | 13 | 0 | 0 | 0 | 0.0 | 0 | 0 | | | |
| | Regular Season Return Statistics | | | | | | | | | | | | | | |
| | | | KIC | KOFF R | ETURNS | | | | Pl | INT RETU | RNS | | | | |
| DATE | Team | ret. | ус | ls. | avg. | lg | td | no. | fc | yds. | avg. | lg | td | | |
| 2022 | Arkansas | 0 | | 0 | 0.0 | 0 | 0 | 0 | 0 | 0 | 0.0 | 0 | 0 | | |
| 2023 | Arkansas | 0 | 1 | 56 | 0.0 | 29 | 0 | 6 | 0 | 154 | 25.7 | 88 | 1 | | |
| Totals | | 0 | 1 | 56 | 0.0 | 29 | 0 | 6 | 0 | 154 | 25.7 | 88 | 1 | | |

| | SINGLE-GAME HIGHS | S: RUSHING/RECEIVING | |
|------------------------|-------------------------------------|----------------------|------------------------------------|
| Receptions | 2 vs. Western Caro., Sep 02, 2023 | Punt Return Yards | 95 vs. BYU, Sep 16, 2023 |
| | 1 vs. BYU, Sep 16, 2023 | | 51 vs. Western Caro., Sep 02, 2023 |
| | 1 at Auburn, Oct 29, 2022 | | 8 vs. Kent St., Sep 09, 2023 |
| Receiving Yards | 14 vs. Western Caro., Sep 02, 2023 | Punt Returns | 3 vs. BYU, Sep 16, 2023 |
| | 10 at Auburn, Oct 29, 2022 | | 2 vs. Western Caro., Sep 02, 2023 |
| | 5 vs. BYU, Sep 16, 2023 | | 1 vs. Kent St., Sep 09, 2023 |
| All-Purpose Yards | 174 vs. BYU, Sep 16, 2023 | Punt Return TDs | 1 vs. BYU, Sep 16, 2023 |
| | 111 vs. Western Caro., Sep 02, 2023 | Punt Return Average | 31.7 vs. BYU, Sep 16, 2023 |
| | 25 vs. Kent St., Sep 09, 2023 | | |
| | 10 at Auburn, Oct 29, 2022 | | |
| Kickoff Return Yards | 74 vs. BYU, Sep 16, 2023 | | |
| | 46 vs. Western Caro., Sep 02, 2023 | | |
| | 17 vs. Kent St., Sep 09, 2023 | | |

| | | | 2023 | Game-By- REC | ason ST | ATISTIC | S (Arkans RUS | as) HING | | | | | |
|--------|------------------|-----|------|------------------------|---------|---------|-------------------------|-------------|------|------|----|--------|-------|
| date | Opponent | p/s | no. | yds. | avg. | lg | td | no. | yds. | avg. | lg | td w/l | score |
| 09/02 | Western Caro. | Р | 2 | 14 | 7.0 | 13 | 0 | 0 | 0 | 0.0 | 0 | 0 W | 56-13 |
| 09/09 | Kent St. | Р | 0 | 0 | 0.0 | 0 | 0 | 0 | 0 | 0.0 | 0 | 0 W | 28-6 |
| 09/16 | BYU | Р | 1 | 5 | 5.0 | 5 | 0 | 0 | 0 | 0.0 | 0 | 0 L | 31-38 |
| 09/23 | at LSU | Р | 0 | 0 | 0.0 | 0 | 0 | 0 | 0 | 0.0 | 0 | 0 L | 31-34 |
| 2023 t | otals | 4-0 | 3 | 19 | 6.3 | 13 | 0 | 0 | 0 | 0.0 | 0 | 0 2-2 | |

| | 2023 Game-By-Game Regular Season STATISTICS (Arkansas) KICKOFF RETURNS PUNT RETURNS | | | | | | | | | | | | | | |
|---------|--|-----|-----|-----|-----|----|----|----|----|-----|------|----|--------|-------|--|
| date | Opponent | p/s | ret | yds | avg | lg | td | no | fc | yds | avg | lg | td w/l | score | |
| 09/02 | Western Caro. | Р | 0 | 46 | 0.0 | 28 | 0 | 2 | 0 | 51 | 25.5 | 39 | 0 W | 56-13 | |
| 09/09 | Kent St. | Р | 0 | 17 | 0.0 | 17 | 0 | 1 | 0 | 8 | 8.0 | 8 | 0 W | 28-6 | |
| 09/16 | BYU | Р | 0 | 74 | 0.0 | 29 | 0 | 3 | 0 | 95 | 31.7 | 88 | 1 L | 31-38 | |
| 09/23 | at LSU | Р | 0 | 19 | 0.0 | 19 | 0 | 0 | 0 | 0 | 0.0 | 0 | 0 L | 31-34 | |
| 2023 to | otals | 4-0 | 0 | 156 | 0.0 | 29 | 0 | 6 | 0 | 154 | 25.7 | 88 | 1 2-2 | | |



2023 (Redshirt Senior): Hauled in three receptions for 31 yards and a touchdown at LSU.

At Bowling Green

2022 (Redshirt Junior): Played in all 13 games, catching 32 passes for 506 yards and a team-high seven touchdowns ... His 32 receptions ranked fourth on the team and 506 yards were second ... Caught two passes for 14 yards in season opener at UCLA (9/3) ... Recorded his first touchdown of the season with a 20-yard reception against Eastern Kentucky (9/10) ... Snagged a pair of passes for 34 yards, including a 28-yarder, vs. Marshall (9/17) ... At Mississippi State (9/24), caught two passes for 30 yards and a score .. Hauled in a 44-yard reception as one of three catches on the day for 61 yards at Akron (10/1) ... Caught two passes for 39 yards vs. Buffalo (10/8) ... Three catches for 42 yards against Miami (OH) (10/15) ... Made a significant impact at Central Michigan (10/22) with a season-high two touchdowns as part of a three-catch, 53-yard performance ... Registered 15 yards on two receptions in first MACtion game of the season vs. Western Michigan (11/2) to become the 40th player in program history to record 1,000 yards receiving in his career ... Recorded the best performance of his career with eight catches for 84 yards and a TD vs. Kent State (11/9) ... Proved to be a deep threat at Ohio (11/22) with 81 yards on just two catches, including a 44-yard touchdown in the first quarter ... Caught a fourth quarter touchdown pass in Quick Lane Bowl vs. New Mexico State (12/26).

2021 (Redshirt Sophomore): Emerged as a playmaker for the Falcons in his third year, playing in 11 games - nine starts - and hauling in 36 passes for 596 yards and five touchdowns ... His 596 yards receiving and five touchdown catches led the Falcons with his 35 receptions ranking third ... Caught three passes for a team-high 76 yards in his season debut vs. South Alabama (9/11) ... Followed up with a season-best six receptions for 52 yards in win over Murray State (9/18) ... Caught four passes for 44 yards at Minnesota (9/25) ... Found the end zone for the first time on a four-yard pass as part of a five-catch day that went for 75 yards at Kent State (10/2) ... Recorded his first 100-yard game with 111 yards on just four catches with two going for scores vs. Akron (10/9) ... Caught two passes for 53 yards, including a 44-yard pass, at Northern Illinois (10/16) ... Registered three catches for 22 yards vs. Eastern Michigan (10/23) ... Went over 100 yards receiving again in a victory at Buffalo (10/30) catching four passes for 110 yards and two TDs, including a 64-yard score to open the fourth quarter ... Hauled in five passes for 53 yards at Miami (OH) (11/16) in his final game of the season.

2020 (Redshirt Freshman): Started all five games in pandemic-shortened season, catching six passes for 97 yards ... Had one reception for 37 yards vs. Kent State (11/10) ... Caught one pass for 13 yards against Buffalo (11/17) ... Recorded a season-best two catches for 20 yards at Akron (12/5).

2019 (Freshman): Played in three games in his first year on campus while redshirting ... Did not record any stats.

High School: Helped lead West Bloomfield HS to a 9-3 mark as a senior ... Listed as the No. 56 recruit on Detroit News' Blue Chip List ... Earned Oakland Activities Association Red All-League honors ... Named Detroit News All-North Football Team honorable mention ... A three-star recruit according to 247Sports and the No. 51 athlete in the state of Michigan.

Personal: Son of Tyrone Broden Sr. and Felicia Streater ... Has two sisters - Tylicia and Tajanea Broden ... Was the tallest wide receiver in the nation in 2022, sharing that distinction with three other players ... TRANSFERRED TO ARKANSAS OVER: Colorado, Oklahoma, Oklahoma State, Penn State, Pittsburgh, Syracuse, Texas A&M, Washington State, among others.



| | Regular Season Rushing/Receiving Statistics | | | | | | | | | | | | | | |
|--------|---|----|----|-----|-------|-------|----|----|-----|------|------|----|----|--|--|
| | | | | | RECE | IVING | | | | RUS | HING | | | | |
| DATE | Team | GP | GS | no. | yds. | avg. | lg | td | no. | yds. | avg. | lg | td | | |
| 2019 | Bowling Green | 0 | 0 | 0 | 0 | 0.0 | 0 | 0 | 0 | 0 | 0.0 | 0 | 0 | | |
| 2020 | Bowling Green | 0 | 0 | 6 | 97 | 16.2 | 37 | 0 | 0 | 0 | 0.0 | 0 | 0 | | |
| 2021 | Bowling Green | 11 | 9 | 36 | 596 | 16.6 | 64 | 5 | 0 | 0 | 0.0 | 0 | 0 | | |
| 2022 | Bowling Green | 13 | 7 | 32 | 506 | 15.8 | 44 | 7 | 0 | 0 | 0.0 | 0 | 0 | | |
| 2023 | Arkansas | 4 | 1 | 5 | 46 | 9.2 | 19 | 1 | 1 | 9 | 9.0 | 9 | 0 | | |
| Totals | | 28 | 17 | 79 | 1,245 | 15.8 | 64 | 13 | 1 | 9 | 9.0 | 9 | 0 | | |

Regular Season Return Statistics

| | | | KICKOFF | RETURNS | | | | F | UNT RETU | RNS | | |
|--------|------------------|------|---------|---------|----|----|-----|----|----------|------|----|----|
| DATE | Team | ret. | yds. | avg. | lg | td | no. | fc | yds. | avg. | lg | td |
| 2019 | Bowling Green | 0 | 0 | 0.0 | 0 | 0 | 0 | 0 | 0 | 0.0 | 0 | 0 |
| 2020 | Bowling Green | 0 | 0 | 0.0 | 0 | 0 | 0 | 0 | 0 | 0.0 | 0 | 0 |
| 2021 | Bowling Green | 0 | 0 | 0.0 | 0 | 0 | 0 | 0 | 0 | 0.0 | 0 | 0 |
| 2022 | Bowling Green | 0 | 0 | 0.0 | 0 | 0 | 0 | 0 | 0 | 0.0 | 0 | 0 |
| 2023 | Arkansas | 0 | 0 | 0.0 | 0 | 0 | 0 | 0 | 0 | 0.0 | 0 | 0 |
| Totals | | 0 | 0 | 0.0 | 0 | 0 | 0 | 0 | 0 | 0.0 | 0 | 0 |

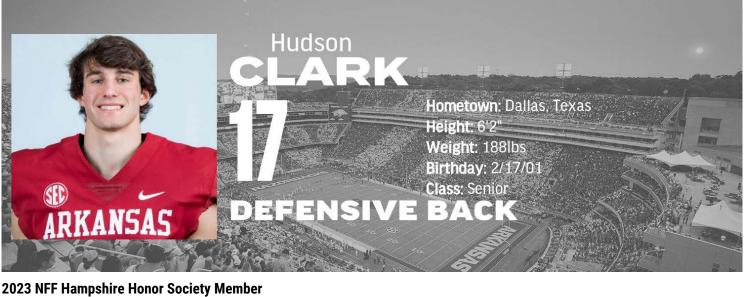
| | SINGLE-GAME HIGHS | RUSHING/RECEIVIN | IG |
|------------------------|------------------------------------|-------------------|--------------------------------------|
| Rush Attempts | 1 vs. BYU, Sep 16, 2023 | Receiving Average | 27.8 vs. Akron, Oct 09, 2021 |
| Rushing Yards | 9 vs. BYU, Sep 16, 2023 | | 27.5 at Buffalo, Oct 30, 2021 |
| Receptions | 8 vs. Kent St., Nov 09, 2022 | | 25.3 vs. South Alabama, Sep 11, 2021 |
| | 6 vs. Murray St., Sep 18, 2021 | | 20.3 at Akron, Oct 01, 2022 |
| | 5 at Kent St., Oct 02, 2021 | | 17.7 at Central Mich., Oct 22, 2022 |
| | 4 at Buffalo, Oct 30, 2021 | Receiving TDs | 2 at Central Mich., Oct 22, 2022 |
| | 4 vs. Akron, Oct 09, 2021 | | 2 at Buffalo, Oct 30, 2021 |
| | 1 more at 4. | | 2 vs. Akron, Oct 09, 2021 |
| Receiving Yards | 111 vs. Akron, Oct 09, 2021 | | 1 vs. Kent St., Nov 09, 2022 |
| | 110 at Buffalo, Oct 30, 2021 | | 3 more at 1. |
| | 84 vs. Kent St., Nov 09, 2022 | All-Purpose Yards | 111 vs. Akron, Oct 09, 2021 |
| | 76 vs. South Alabama, Sep 11, 2021 | | 110 at Buffalo, Oct 30, 2021 |
| | 75 at Kent St., Oct 02, 2021 | | 84 vs. Kent St., Nov 09, 2022 |
| | | | 76 vs. South Alabama, Sep 11, 2021 |
| | | | 75 at Kent St., Oct 02, 2021 |





| | | 100-Yard Rece | eiving Games (2): Reg | gular Season | | |
|----------|------------|---------------|-----------------------|--------------|----|----|
| date | team | no. | yds. | avg. | lg | td |
| 10/09/21 | AKRON | 4 | 111 | 27.8 | 45 | 2 |
| 10/30/21 | at Buffalo | 4 | 110 | 27.5 | 64 | 2 |

| | | | 2023 | | -Game Reg EIVING | gular Sea | ason ST | ATISTIC | | as) HING | | | |
|--------|------------------|-----|------|------|----------------------------|-----------|---------|---------|------|-------------|----|--------|-------|
| date | Opponent | p/s | no. | yds. | avg. | lg | td | no. | yds. | avg. | lg | td w/l | score |
| 09/02 | Western Caro. | Р | 1 | 3 | 3.0 | 3 | 0 | 0 | 0 | 0.0 | 0 | 0 W | 56-13 |
| 09/09 | Kent St. | Р | 0 | 0 | 0.0 | 0 | 0 | 0 | 0 | 0.0 | 0 | 0 W | 28-6 |
| 09/16 | BYU | Р | 1 | 12 | 12.0 | 12 | 0 | 1 | 9 | 9.0 | 9 | 0 L | 31-38 |
| 09/23 | at LSU | S | 3 | 31 | 10.3 | 19 | 1 | 0 | 0 | 0.0 | 0 | 0 L | 31-34 |
| 2023 t | otals | 4-1 | 5 | 46 | 9.2 | 19 | 1 | 1 | 9 | 9.0 | 9 | 0 2-2 | |



2023 NFF Hampshire Honor Society Member 2022 First-Team All-SEC (USA Today) 2022 Burlsworth Trophy Nominee 2022 Jim Thorpe Award Player of the Week 2022 Fall Dean's List - Walton College of Business 2020 SEC Freshman of the Week 2020 Jim Thorpe Award Player of the Week 2020, 2021, 2022 Fall SEC Academic Honor Roll

2023 (REDSHIRT SENIOR): Compiled two solo stops, including one tackle for a loss of five yards, and intercepted a pass in season opening win vs. Western Carolina ...Part of a Razorback defense that picked off four passes vs. the Catamounts ... Logged two tackles, one fumble recovery and a PBU vs. BYU ... Recorded eight tackles at LSU.

2022 (REDSHIRT JUNIOR): Posted career bests in games (13), starts (10) and tackles (67) while seeing playing time and starting in multiple positions in the secondary while earning first-team All-SEC honors from USA Today ... Former walk-on nominated for Burlsworth Trophy ... His 67 tackles ranked fourth on the team with his 11 pass breakups leading the team ... His two forced fumbles and two fumble recoveries were tied for the team lead ... Made three tackles, forced a fumble and broke up a pass in season-opening win over Cincinnati (Sept. 3) ... Recovered a fumble and made three tackles with pass breakup in win over South Carolina (Sept. 10) ... Broke up a pass and made one tackle vs. Texas A&M (Sept. 24) ... Recorded his first tackle for loss of the season against Alabama (Oct. 1) to go with three stops and a forced fumble ... Saw his first significant action at safety at Mississippi State (Oct. 18), making eight tackles and break up three passes ... Enjoyed a monster performance in win at BYU (Oct. 15), earning SEC Defensive Player of the Week and Paycom Jim Thorpe Award Player of the Week honors after recording a career-best 11 tackles, recovering a fumble and picking off a pass to set up a touchdown before halftime ... Made four tackles, including one for loss, in win at Auburn (Oct. 29) ... Recorded seven tackles vs. Liberty (Nov. 5) ... Broke up a pair of passes and made nine tackles vs. LSU (Nov. 12) ... Notched eight stops in win over Ole Miss (Nov. 19) ... Logged a career-best two tackles for loss as part of his four stops at Missouri (Nov. 25) ... Made four tackles in AutoZone Liberty Bowl victory vs. Kansas (Dec. 28).

2021 (REDSHIRT SOPHOMORE): Played in 12 games with four starts ... Finished with 22 tackles, one tackle for loss and one pass breakup ... According to Pro Football Focus, played in 545 snaps with 392 on defense and 153 on special teams ... Recorded nine games with at least one tackleTotaled five games with multiple tackles ... Recorded one assisted stop in win over Texas (Sept. 11) ... Logged one solo tackle in win against Texas A&M (Sept. 25) ... Registered two stops at Georgia (Oct. 2) ... Made one solo tackle at Ole Miss (Oct. 9) ... Logged first start of the season against Auburn, filing three tackles against the Tigers (Oct. 16) ... Carded his second game of the season with three tackles in win over Mississippi State (Nov. 6) ... Recorded one solo stop in road victory at LSU (Nov. 13) ... Tied his career high in tackles with seven and a tackle for loss in win over Missouri (Nov. 26) ... Finished with three tackles and a pass breakup in Outback Bowl win against Penn State (Jan. 1).

2020 (REDSHIRT FRESHMAN): Played in eight games and made seven starts at cornerback as a walk-on ... Team's fifth-leading tackler, posting 47 stops (32 solo) and tied for the team lead making three interceptions ... Tied for fifth on the team breaking

up three passes ... Saw his first collegiate action in the win at Mississippi State (Oct. 3), playing 49 snaps and making two tackles ... Earned his first career start the following week at Auburn (Oct. 10), making seven tackles, all solo, with a pass broken up ... Turned in a career performance against Ole Miss (Oct. 17), registering five tackles and three interceptions in the win ... He tied the school record for second-most picks in a single-game and tied for third in the SEC record book ... First freshman in Arkansas history to intercept three passes in the same game and first SEC freshman since Mississippi State's Darren Williams in 2003 against Troy ... Earned SEC co-Freshman of the Week, Jim Thorpe Award Player of the Week and PFF College MVP for his performance against the Rebels ... Registered nine tackles at Texas A&M (Oct. 31), wrapping up seven solo stops ... Broke up his second pass of the year and made three tackles in the win over Tennessee (Nov. 7) ... Logged seven tackles at Florida (Nov. 14) ... Totaled first double-digit tackle game, making a career-high 10 stops with his first career tackle for loss at Missouri (Dec. 5) ... Did not play in the season finale against Alabama (Dec. 12) ... During the season, head coach Sam Pittman announced on SEC Network that Clark will receive a scholarship in January ... According to Pro Football Focus, saw action in 592 defensive and 53 special teams snaps ... Recorded a season-high defensive grade of 81.7 against Ole Miss.

2019 (FRESHMAN): Did not play during the 2019 season.

HIGH SCHOOL: Four-year letterwinner at Highland Park High School in Dallas, Texas, winning three 5A state championships ... First team all-state selection as a senior and first team all-district all-district as a senior and junior ... 31-1 as a varsity starter for his career, losing only his first start ... Tabbed academic all-state in 2015 and 2016 ... Team captain as a senior for the Scots, helping the team to a spotless 16-0 record and the program's third consecutive 5A State Championship ... Finished the year with 40 tackles, 31 solo, three for loss and nine interceptions ... Earned Dave Campbell's Texas Football Player to Watch and Dallas Morning News Player of the Week in senior season ... Posted 55 total stops as a junior in 2017, with 46 unassisted, along with 14 passes defended, two interceptions, two fumbles recovered and a fumble forced, pushing Highland Park to a 15-1 overall mark ... A three-sport athlete, also lettering in basketball and track and field as a junior and senior.

PERSONAL: Born Feb. 17, 2001 ... Son of Travis and Jennifer Clark, both graduates of the University of Arkansas ... Dad, Travis, works for the Dallas Cowboys as Senior Director of Suites & Events ... Grandfather, Ronnie Clark, is in the Arkansas High School Coaches Association Hall of Fame after a 27-year tenure as head football coach of Berryville ... Graduated Magna Cum Laude in the Fall of 2022 with a degree in finance and a minor in marketing ... Pursuing his MBA in finance at the Walton College of Business.

| | | | | ir Season tackles | Compari | son: Defe | nsive - Te | xas A& | M | | | r | nisc | |
|-----------------------------------|-----|-------|-----|----------------------|---------|-----------|------------|--------|-----|----|----|----|------|----|
| date opp | w/l | gp/gs | tot | solo | asst | sack | yds. | int | tfl | pd | qh | td | ff | fr |
| 10/31/ Razorbacks 20 @ Aggies | L | Х | 9 | 7 | 2 | 0.0 | 0.0 | 0 | 0 | 0 | 0 | 0 | 0 | 0 |
| 9/25/2 Razorbacks 1 vs. Aggies | W | Р | 1 | 1 | 0 | 0.0 | 0.0 | 0 | 0 | 0 | 0 | 0 | 0 | 0 |
| 9/24/2 Razorbacks 2 @ Aggies | L | Ρ | 1 | 1 | 0 | 0.0 | 0.0 | 0 | 0 | 1 | 0 | 0 | 0 | 0 |
| Totals | 1/2 | 3/1 | 11 | 9 | 2 | 0.0 | 0.0 | 0 | 0 | 1 | 0 | 0 | 0 | 0 |

| | | | | | | Reg | gula | r Sea | son | Defe | nsiv | e St | atisti | CS | | | | | | | | | | | | | |
|--------|----------|----|----|-----|----|-----|------------|-------|-----|------|------|------|--------|-----|-----|----|----|------|----|-----|----|---|----|----|----|-----|----|
| | | | | | | 1 | FAC | KLES | ; | | | IN' | TERC | EPT | ION | S | (|). F | UN | IB | | S | ST | | | MIS | SC |
| DATE | Team | GP | GS | ΤK | S | а | tfl | yds | sk | yds | qh | no | yds | lg | td | pd | ff | fr | td | yds | ΤK | S | а | ff | fr | S | а |
| 2020 | Arkansas | 0 | 0 | 47 | 32 | 15 | 1 | 1 | 0.0 | 0.0 | 0 | 3 | 18 | 18 | 0 | 3 | 0 | 0 | 0 | 0 | 0 | 0 | 0 | 0 | 0 | 0 | 0 |
| 2021 | Arkansas | 12 | 4 | 22 | 9 | 13 | 1 | 1 | 0.0 | 0.0 | 0 | 0 | 0 | 0 | 0 | 1 | 0 | 0 | 0 | 0 | 0 | 0 | 0 | 0 | 0 | 0 | 0 |
| 2022 | Arkansas | 13 | 10 | 67 | 33 | 34 | 4 | 4 | 0.0 | 0.0 | 0 | 1 | 0 | 0 | 0 | 11 | 2 | 2 | 0 | -5 | 0 | 0 | 0 | 0 | 0 | 0 | 0 |
| 2023 | Arkansas | 4 | 1 | 12 | 9 | 3 | 1 | 1 | 0.0 | 0.0 | 0 | 1 | 0 | 0 | 0 | 1 | 0 | 1 | 0 | 1 | 0 | 0 | 0 | 0 | 0 | 0 | 0 |
| Totals | | 29 | 15 | 148 | 83 | 65 | 7 | 7 | 0.0 | 0.0 | 0 | 5 | 18 | 18 | 0 | 16 | 2 | 3 | 0 | -4 | 0 | 0 | 0 | 0 | 0 | 0 | 0 |



| | | | | 2 | 202 | | | - | Game | Reg | | Seas | | | | | | • | | as) | | _ | | | | | | |
|---------|------------------|-----|----|---|-----|-----|------|-----|------|-----|-----|------|------|-----|----|----|------|----|-----|-----|---|---|----|----|-----|----|-----|-------|
| | | | | | | IA | CKLE | :5 | | | INI | ERC | EP I | IUN | IS | (| J. F | UN | IB | | S | | | | MIS | SC | | |
| date | Opponent | p/s | ΤK | S | а | sk | yds | tfl | yds | QH | NO | yds | lg | td | pd | ff | fr | td | yds | ΤK | S | а | ff | fr | S | а | w/l | score |
| 09/02 | Western Caro. | Ρ | 2 | 2 | 0 | 0.0 | 0.0 | 1 | 1 | 0 | 1 | 0 | 0 | 0 | 0 | 0 | 0 | 0 | 0 | 0 | 0 | 0 | 0 | 0 | 0 | 0 | W | 56-13 |
| 09/09 | Kent St. | Р | 1 | 0 | 1 | 0.0 | 0.0 | 0 | 0 | 0 | 0 | 0 | 0 | 0 | 0 | 0 | 0 | 0 | 0 | 0 | 0 | 0 | 0 | 0 | 0 | 0 | W | 28-6 |
| 09/16 | BYU | Р | 2 | 2 | 0 | 0.0 | 0.0 | 0 | 0 | 0 | 0 | 0 | 0 | 0 | 1 | 0 | 1 | 0 | 1 | 0 | 0 | 0 | 0 | 0 | 0 | 0 | L | 31-38 |
| 09/23 | at LSU | S | 7 | 5 | 2 | 0.0 | 0.0 | 0 | 0 | 0 | 0 | 0 | 0 | 0 | 0 | 0 | 0 | 0 | 0 | 0 | 0 | 0 | 0 | 0 | 0 | 0 | L | 31-34 |
| 2023 to | otals | 4-1 | 12 | 9 | 3 | 0.0 | 0.0 | 1 | 1 | 0 | 1 | 0 | 0 | 0 | 1 | 0 | 1 | 0 | 1 | 0 | 0 | 0 | 0 | 0 | 0 | 0 | 2-2 | |



2023 (REDSHIRT SOPHOMORE): Made five stops in season opener vs. Western Carolina ... Posted five tackles, including a sack for a loss of six yards, against Kent State after missing the entire first half due to a targeting call in Week 1 ... Logged seven tackles and 1.5 tackles for a loss of six yards vs. BYU ... Registered eight tackles at LSU.

2022 (REDSHIRT FRESHMAN): Produced an outstanding season, earning Second-Team Freshman All-American from College Football News and The Athletic and Freshman All-SEC honors from the league's coaches ... Played in all 13 games, starting the final two games of the season, making 62 tackles along with eight tackles for loss, four sacks, one forced fumble and one fumble recovery... His eight tackles for loss ranked third on the team with his four sacks ranking fourth on the squad ... Made five tackles in season-opening win over Cincinnati (Sept. 3) ... Followed up with a career-best two tackles for loss, including a sack, as part of a five-tackle performance with a forced fumble and fumble recovery in South Carolina (Sept. 10) victory ... Picked up two more tackles in win over Missouri State (Sept. 17) ... Made one stop vs. Texas A&M (Sept. 24) and added two more vs. Alabama (Oct. 1) ... Recorded five stops at Mississippi State (Oct. 8) ... Logged three tackles, including a tackle for loss, at BYU (Oct. 15) ... Notched his second sack of the season in win at Auburn (Oct. 29) as part of a five-tackle game ... Made two tackles vs. Liberty (Nov. 5) ... Matched his career-best with two tackles for loss and set a career-high with a pair of sacks vs. LSU (Nov. 12) ... Recorded a TFL for the second straight game, making seven stops in win over Ole Miss (Nov. 19) ... Earned his first career start and made it three straight games with a tackle for loss at Missouri (Nov. 25), led the team with nine tackles ... Collected a career-high 12 tackles in AutoZone Liberty Bowl victory over Kansas (Dec. 28).

2021 (FRESHMAN): Redshirted during his first season ... Appeared in four games, seeing time against Georgia Southern (Sept. 18), against UAPB (Oct. 23), against Missouri (Nov. 26) and against Penn State (Jan. 1) in the Outback Bowl win ... Made first collegiate appearance against Georgia Southern ... Credited with his first career tackle and tackle for loss against UAPB.

HIGH SCHOOL: Rated a consensus three-star prospect by 247Sports, Rivals and ESPN ... Rated the No. 22 inside linebacker in his class ... Ranked the No. 61 player in Georgia by Rivals ... Played linebacker and running back for head coach Brad Barber at Crisp County High School ... As a senior, made 91 total tackles in 11 games and added 20.0 tackles for loss and 2.5 sacks ... Also forced one fumble and blocked one punt ... Offensively, rushed eight times for 67 yards (8.4 ypc) and a touchdown and made four grabs for 57 yards (14.3 ypc) and a touchdown ... As a junior, made 157 tackles with 10.0 tackles for loss and 4.5 sacks, leading Crisp County to an 11-4 record ... He also rushed 13 times for 113 yards (8.7 ypc) and three touchdowns and also made 10 catches for 112 yards (11.2 ypc) and two touchdowns ... As a sophomore, recorded 92 tackles, 12.0 tackles for loss and 6.5 sacks, while reaching the state championship game ... CHOSE ARKANSAS OVER: Nebraska, Cincinnati, Louisville, Tennessee and others.

PERSONAL: Born Nov. 4, 2002 ... Son of Velieka and Chris Paul Sr. ... Father is a United States Navy veteran ... Has six older sisters and one younger brother.

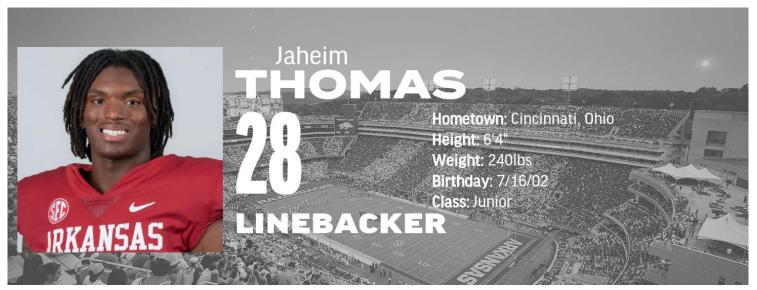
| | | | | Regula | ar Season | Compari | son: Defe | nsive - Te | xas A& | М | | | | | |
|-------------|--------------------------|-----|-------|--------|-----------|---------|-----------|------------|--------|-----|----|----|----|------|----|
| | | | | t | tackles | | | | | | | | r | nisc | |
| date | орр | w/l | gp/gs | tot | solo | asst | sack | yds. | int | tfl | pd | qh | td | ff | fr |
| 9/24/2 2 | 2 Razorbacks @ Aggies | L | Р | 1 | 0 | 1 | 0.0 | 0.0 | 0 | 0 | 0 | 0 | 0 | 0 | 0 |
| Totals | | 0/1 | 1/0 | 1 | 0 | 1 | 0.0 | 0.0 | 0 | 0 | 0 | 0 | 0 | 0 | 0 |

| | | | | | | Re | egul | ar Se | asor | n Defe | nsiv | e Sta | atistio | s | | | | | | | | | | | | | |
|--------|----------|----|----|----|----|----|------|-------|------|--------|------|-------|---------|-----|-----|----|----|------|----|-----|----|---|----|----|----|-----|----|
| | | | | | | | TA | CKLE | S | | | IN | FERC | EPT | 10N | S | (|). F | UN | IB | | S | ST | | | MIS | SC |
| DATE | Team | GP | GS | ΤK | S | а | tfl | yds | sk | yds | qh | no | yds | lg | td | pd | ff | fr | td | yds | ΤK | S | а | ff | fr | S | а |
| 2021 | Arkansas | 4 | 0 | 1 | 0 | 1 | 0 | 0 | 0.0 | 0.0 | 0 | 0 | 0 | 0 | 0 | 0 | 0 | 0 | 0 | 0 | 0 | 0 | 0 | 0 | 0 | 0 | 0 |
| 2022 | Arkansas | 13 | 2 | 62 | 38 | 24 | 8 | 8 | 4.0 | 31.0 | 3 | 0 | 0 | 0 | 0 | 0 | 1 | 1 | 0 | 0 | 0 | 0 | 0 | 0 | 0 | 0 | 0 |
| 2023 | Arkansas | 4 | 2 | 25 | 10 | 15 | 1 | 2 | 1.0 | 6.0 | 0 | 0 | 0 | 0 | 0 | 0 | 0 | 0 | 0 | 0 | 0 | 0 | 0 | 0 | 0 | 0 | 0 |
| Totals | | 21 | 4 | 88 | 48 | 40 | 9 | 11 | 5.0 | 37.0 | 3 | 0 | 0 | 0 | 0 | 0 | 1 | 1 | 0 | 0 | 0 | 0 | 0 | 0 | 0 | 0 | 0 |

SINGLE-GAME HIGHS: DEFENSIVE

| Total Tackles | 7 vs. BYU, Sep 16, 2023 | Forced Fumbles | 1 vs. South Carolina, Sep 10, 2022 |
|---------------|--------------------------------------|-------------------|------------------------------------|
| | 7 vs. Ole Miss, Nov 19, 2022 | Fumble Recoveries | 1 vs. South Carolina, Sep 10, 2022 |
| | 5 vs. Kent St., Sep 09, 2023 | Tackles For Loss | 2 vs. LSU, Nov 12, 2022 |
| | 5 vs. Western Caro., Sep 02, 2023 | | 2 vs. South Carolina, Sep 10, 2022 |
| | 4 more at 5. | | 1 vs. BYU, Sep 16, 2023 |
| Solo Tackles | 5 vs. Ole Miss, Nov 19, 2022 | | 1 vs. Ole Miss, Nov 19, 2022 |
| | 5 vs. South Carolina, Sep 10, 2022 | | 2 more at 1. |
| | 4 at Auburn, Oct 29, 2022 | | |
| | 3 vs. BYU, Sep 16, 2023 | | |
| | 3 vs. Kent St., Sep 09, 2023 | | |
| | 2 more at 3. | | |
| Sacks | 2.0 vs. LSU, Nov 12, 2022 | | |
| | 1.0 vs. Kent St., Sep 09, 2023 | | |
| | 1.0 at Auburn, Oct 29, 2022 | | |
| | 1.0 vs. South Carolina, Sep 10, 2022 | | |

| | | | | 20 | | | e-By KLE S | | me F | legu | | easo ERCI | | | | | | Arka UM | | s) | S | Γ | | MI | SC | | |
|--------|------------------|-----|----|----|----|-----|----------------------|-----|------|------|----|---------------------|----|----|----|----|----|------------|-----|----|-----|------|------|----|----|-----|-------|
| date | Opponent | p/s | ΤK | S | а | sk | yds | tfl | yds | QH | NO | yds | lg | td | pd | ff | fr | td | yds | ТΚ | s a | a fi | f fr | S | а | w/l | score |
| 09/02 | Western Caro. | Ρ | 5 | 1 | 4 | 0.0 | 0.0 | 0 | 0 | 0 | 0 | 0 | 0 | 0 | 0 | 0 | 0 | 0 | 0 | 0 | 0 (|) (| 0 | 0 | 0 | W | 56-13 |
| 09/09 | Kent St. | Р | 5 | 3 | 2 | 1.0 | 6.0 | 0 | 1 | 0 | 0 | 0 | 0 | 0 | 0 | 0 | 0 | 0 | 0 | 0 | 0 (|) (| 0 | 0 | 0 | W | 28-6 |
| 09/16 | BYU | S | 7 | 3 | 4 | 0.0 | 0.0 | 1 | 1 | 0 | 0 | 0 | 0 | 0 | 0 | 0 | 0 | 0 | 0 | 0 | 0 0 |) (| 0 | 0 | 0 | L | 31-38 |
| 09/23 | at LSU | S | 8 | 3 | 5 | 0.0 | 0.0 | 0 | 0 | 0 | 0 | 0 | 0 | 0 | 0 | 0 | 0 | 0 | 0 | 0 | 0 (|) (| 0 | 0 | 0 | L | 31-34 |
| 2023 t | otals | 4-2 | 25 | 10 | 15 | 1.0 | 6.0 | 1 | 2 | 0 | 0 | 0 | 0 | 0 | 0 | 0 | 0 | 0 | 0 | 0 | 0 (|) (| 0 | 0 | 0 | 2-2 | |



2023 (REDSHIRT JUNIOR): Started in season opening win vs. Western Carolina, totaling a team-high eight stops (four solo), including 1.5 tackles for a loss of eight yards, and broke up a pass ... Led all Razorbacks and tallied a career high 12 tackles with 2.0 tackles for a loss of eight yards and a sack vs. Kent State ... Finished with nine stops and a QB hurry vs. BYU ... Has led Arkansas in tackles in each of the Razorbacks' first four game after compiling 13 stops, including a 0.5 sack, at LSU ... Tallied his fourth career game with double-digit tackles and third of the season at LSU ... Ranks second in the SEC in total tackles this season (43).

At Cincinnati

2022 (REDSHIRT SOPHOMORE): Breakout redshirt season for the Bearcats ... Third on the team with 70 total tackles and second with 6.5 tackles for loss to go along with two sacks... Appeared in all 13 games, rotating with the first team at linebacker ... Filed a half-tackle for loss in each of first three games ... Opened the season with seven stops (five solo) and a half-tackle for loss at Arkansas (Sept. 3) ... Recorded nine tackles, a half-tackle for a loss of one yard and a quarterback hurry vs. Kennesaw State (Sept. 10) ... Made three stops and a half-tackle for loss vs. Indiana (Sept. 24) ... Had seven tackles (three solo) and two sacks for a loss of 17 yards at SMU (Oct. 22)Tallied five tackles against Navy (Nov. 5) and six stops against ECU (Nov. 11) ... Made six tackles, including two tackles for a loss of two yards, at Temple (Nov. 19) ... Notched a career high 11 tackles against Tulane (Nov. 25) ... Capped season with eight tackles and one tackle for a loss of a yard against Louisville (Dec. 17) in the Wasabi Fenway Bowl.

2021 (REDSHIRT FRESHMAN): Appeared in 12 games with one start ... Tallied 23 tackles (nine solo), a half-sack and a quarterback hurry on the year ... Compiled two tackles in back-to-back games against Miami (Sept. 4) and Murray State (Sept. 11) to open the season ... Made a solo stop vs. Indiana (Sept. 18) ... Had career-high seven stops against UCF (Oct. 16) ... In first career career start against Tulane (Oct. 30), had four tackles and a half-sack ... Finished with three stops against Houston (Dec. 4) in the AAC Championship... Appeared in College Football Playoff Semifinals against No. 1 Alabama (Dec. 31) at the 86th Goodyear Cotton Bowl Classic.

2020 (FRESHMAN): Redshirt season ... Saw action in four games as a true freshman ... Made his collegiate debut against Austin Peay (Sept. 19) ... Totaled two tackles, with one stop apiece against Austin Peay and USF (Oct. 3).

HIGH SCHOOL: Four-star recruit out of Cincinnati's Princeton High School ... Ranked as the No. 5 recruit in Ohio by 247sports.com and the No. 22 outside linebacker nationally ... Had 73 tackles, including 46 solo, as a senior ... Finished with 6.5 sacks, one forced fumble, one fumble recovery and one interception during 2019 season ... Chose Cincinnati over Michigan State, Tennessee, Kentucky, LSU, Maryland and Louisville.



| | | | | | | Reç | gula | r Sea | ison | Defer | nsive | e Sta | tistic | S | | | | | | | | | | | | | |
|--------|------------|----|----|-----|----|-----|------|-------|------|-------|-------|-------|--------|-----|------|----|----|------|----|-----|----|---|---|----|----|-----|----|
| | | | | | | • | ГАС | KLE | S | | | IN | TERC | EPT | 'ION | S | (|). F | UM | B | | S | T | | | MIS | SC |
| DATE | Team | GP | GS | ΤK | S | а | tfl | yds | sk | yds | qh | no | yds | lg | td | pd | ff | fr | td | yds | ΤK | S | а | ff | fr | s | а |
| 2020 | Cincinnati | 0 | 0 | 2 | 0 | 2 | 0 | 0 | 0.0 | 0.0 | 0 | 0 | 0 | 0 | 0 | 0 | 0 | 0 | 0 | 0 | 0 | 0 | 0 | 0 | 0 | 0 | 0 |
| 2021 | Cincinnati | 9 | 0 | 23 | 9 | 14 | 0 | 0 | 0.5 | 3.0 | 1 | 0 | 0 | 0 | 0 | 0 | 0 | 0 | 0 | 0 | 0 | 0 | 0 | 0 | 0 | 0 | 0 |
| 2022 | Cincinnati | 13 | 0 | 70 | 25 | 45 | 4 | 6 | 2.0 | 17.0 | 1 | 0 | 0 | 0 | 0 | 0 | 0 | 0 | 0 | 0 | 0 | 0 | 0 | 0 | 0 | 0 | 0 |
| 2023 | Arkansas | 4 | 4 | 43 | 17 | 26 | 3 | 5 | 3.0 | 12.0 | 1 | 0 | 0 | 0 | 0 | 1 | 0 | 0 | 0 | 0 | 0 | 0 | 0 | 0 | 0 | 0 | 0 |
| Totals | | 26 | 4 | 138 | 51 | 87 | 7 | 12 | 5.5 | 32.0 | 3 | 0 | 0 | 0 | 0 | 1 | 0 | 0 | 0 | 0 | 0 | 0 | 0 | 0 | 0 | 0 | 0 |

| | SINGLE-GAME H | IGHS: DEFENSIVE | |
|---------------|-----------------------------------|------------------|-----------------------------------|
| Total Tackles | 12 vs. Kent St., Sep 09, 2023 | Passes Defensed | 1 vs. Western Caro., Sep 02, 2023 |
| | 10 vs. BYU, Sep 16, 2023 | Tackles For Loss | 2 at SMU, Oct 22, 2022 |
| | 9 vs. Kennesaw St., Sep 10, 2022 | | 1 vs. BYU, Sep 16, 2023 |
| | 8 vs. Western Caro., Sep 02, 2023 | | 1 vs. Kent St., Sep 09, 2023 |
| | 7 at SMU, Oct 22, 2022 | | 1 vs. Western Caro., Sep 02, 2023 |
| | 2 more at 7. | | 1 more at 1. |
| Solo Tackles | 7 vs. BYU, Sep 16, 2023 | | |
| | 5 at Arkansas, Sep 03, 2022 | | |
| | 4 vs. Western Caro., Sep 02, 2023 | | |
| | 3 vs. Kent St., Sep 09, 2023 | | |
| | 3 at Temple, Nov 19, 2022 | | |
| | 3 more at 3. | | |
| Sacks | 2.0 at SMU, Oct 22, 2022 | | |
| | 1.5 vs. Kent St., Sep 09, 2023 | | |
| | 1.0 vs. BYU, Sep 16, 2023 | | |
| | 0.5 at Tulane, Oct 30, 2021 | | |

| | | | | 20 | 23 | | e-By- | | ne R | egula | | eason E RCE | | | | | | rka UN | | s) | S | Г | | MI | SC | | |
|--------|------------------|-----|----|----|----|-----|-------|-----|------|-------|----|-----------------------|----|----|----|----|----|-----------|-----|----|---|-----|------|----|----|-----|-------|
| date | Opponent | p/s | ΤK | S | а | sk | yds | tfl | yds | QH | NO | yds | lg | td | pd | ff | fr | td | yds | ТΚ | S | a f | f fr | S | а | w/l | score |
| 09/02 | Western Caro. | S | 8 | 4 | 4 | 0.0 | 0.0 | 1 | 1 | 0 | 0 | 0 | 0 | 0 | 1 | 0 | 0 | 0 | 0 | 0 | 0 | 0 0 |) () | 0 | 0 | W | 56-13 |
| 09/09 | Kent St. | S | 12 | 3 | 9 | 1.5 | 8.0 | 1 | 2 | 0 | 0 | 0 | 0 | 0 | 0 | 0 | 0 | 0 | 0 | 0 | 0 | 0 0 | 0 (| 0 | 0 | W | 28-6 |
| 09/16 | BYU | S | 10 | 7 | 3 | 1.0 | 3.0 | 1 | 1 | 1 | 0 | 0 | 0 | 0 | 0 | 0 | 0 | 0 | 0 | 0 | 0 | 0 0 | 0 (| 0 | 0 | L | 31-38 |
| 09/23 | at LSU | S | 13 | 3 | 10 | 0.5 | 1.0 | 0 | 0 | 0 | 0 | 0 | 0 | 0 | 0 | 0 | 0 | 0 | 0 | 0 | 0 | 0 0 | 0 (| 0 | 0 | L | 31-34 |
| 2023 t | otals | 4-4 | 43 | 17 | 26 | 3.0 | 12.0 | 3 | 5 | 1 | 0 | 0 | 0 | 0 | 1 | 0 | 0 | 0 | 0 | 0 | 0 | 0 (| 0 (| 0 | 0 | 2-2 | |

Cam

. C []

X = :

Hometown: Moore, Okla Height: 6'2" Weight: 179lbs Birthday: 8/17/03 Class: Junior

2023 Wuerffel Trophy Watch List 2023 Preseason Fourth-Team All-SEC (Athlon) 2023 Preseason Fourth-Team All-SEC (Phil Steele) 2022 Preseason Third-Team All-SEC (Phil Steele) 2022 SEC Community Service Team 2022 Fall SEC Academic Honor Roll 2021 Freshman All-American (PFF, FWAA, The Athletic) 2021 SEC All-Freshman Team (Coaches) 2021 First-Year SEC Academic Honor Roll

2023 (JUNIOR): Went 8-for-8 on PATs vs. Western Carolina ... Assumed primary kickoff duties vs. the Catamounts ... 4-for-4 on PATs vs. Kent State ... After nailing a pair of 23-yard field goals in the first half at LSU, Little is 15-for-15 from inside 30 yards throughout his career ... For his career, Little has connected on 37-of-45 field goals (82.2 percent) ... His career field goal percentage (82.2 percent) ranks first in Arkansas history (min. 20 field goals) ... Made a season high three field goals at LSU ... Connected on a season-long 40-yard field goal at LSU.

2022 (SOPHOMORE): Backed up a Freshman-All-America campaign with another outstanding season, scoring a team-high 89 points on 50-of-50 PATs and 13-of-16 field goals ... Named to the SEC Community Service Team for his work with Down Syndrome Connection of Northwest Arkansas, donating money for all of his made field goals ... He was featured on Good Morning America for his work with the organization ... His 50 PAT attempts rank seventh in a single season in school history with his 50 made PATs matching Bill McClard for sixth on the single season all-time list ... His 89 points cracked the single season Top 10, ranking 10th in school history ... He has already moved into the career Top 10 in PAT attempts (96 – 8th), PATs made (96 – 8th) and points (195 – T-10th) ... Connected on a 32-yard field goal in the third quarter of season-opening win over Cincinnati (Sept. 3) ... Capped a 14-play drive a field goal in third quarter of win over Missouri State (Sept. 17) ... Made a pair of field goals for the first time of 2022 season, booting kicks of 22 and 34 yards vs. Alabama (Oct. 1) ... Matched his career-best with a 51-yard field goal at Mississippi State (Oct. 8) ... Made his fourth straight field goal with a 34-yarder in win at BYU (Oct. 15) ... Matched his season-best with a pair of field goals in victory at Auburn (Oct. 29), connecting from 27 and 37 yards ... Kicked his second 50-yard field goal of the season with a 50-yarder vs. Liberty (Nov. 5) ... Extended his streak to eight straight made field goals with a 28-yard boot vs. LSU (Nov. 12) ... Made two field goals in a game for the third time during the season, connecting from 46 yards and 20 yards at Missouri (Nov. 25) ... Nailed his final field goal attempt of the season with a 37-yarder in AutoZone Liberty Bowl win over Kansas (Dec. 28).

2021 (FRESHMAN): Enjoyed a stellar freshman campaign, earning Freshman All-America honors from the FWAA, Pro Football Focus and The Athletic while also being named to the SEC All-Freshman Team ... Filed Lou Groza Award Star of the Week after making four field goals against Mississippi State ... Collected two SEC Freshman of the Week honors, one for his performance against Texas and the other for his outing against Mississippi State ... Earned SEC Special Teams Player of the Week for his game-winning field goal in overtime at LSU ... Logged five games with multiple field goals ... Appeared in all 13 games connecting on 20 of his 24 field goal attempts, the third-most makes in a single season by a Razorback kicker ... Drilled all 46 of

his point after attempts to match the seventh-most in a single-season in program history and most since 2015 Charted the fifth-best single season field goal percentage (83.3 percent) in school history and the best by an Arkansas kicker since 2013 ... Hit his first career collegiate field goal in the season opener against Rice (Sept. 4) ... Earned SEC Freshman of the Week after nailing a career-best four field goals (4-for-4) against Texas (Sept. 11) ... Totaled nine points after hitting a 25-yard field goal and going 4-for-4 on PATs against Georgia Southern (Sept. 18) ... Made both field goals, including a 46-yarder, while adding two made PATs against Texas A&M (Sept. 25) ... Converted on all six PATs and connected on a 31-yard field goal against Ole Miss (Oct. 9) ... Contributed five points against Auburn (Oct. 16) thanks to a pair of PATs and a 44-yard field goal ... Secured second SEC Freshman of the Week honor after being responsible for 11 of the Hogs' 31 points against Mississippi State (Nov. 6), hitting field goals from 46, 48 and a career-long 51 yards away ... Named SEC Special Teams Player of the Week after kicking a 37-yard game-winning field goal in overtime at LSU (Nov. 13) and finishing the game with 10 points thanks to three made field goals from 48, 27 and 37 yards and a made PAT ... Made all five PATs w. Alabama (Nov. 20) ... Registered 10 points against Missouri (Nov. 26) after notching two made field goals and all four PATs ... Called on for one field goal from 36 yards to go with three made PATs against Penn State (Jan. 1) in Outback Bowl win.

HIGH SCHOOL: According to Kohl's Kicking, rated a five-star punter and kicker and is the No. 2 kicker and No. 5 punter in his class ... Consensus three-star prospect by 247Sports, Rivals and ESPN ... Ranked as the No. 1 kicker in his class by 247Sports ... Handled place kicking, kickoff and punting duties for head coach Josh Norman at Southmoore High School ... As a senior was named Central Oklahoma Athletic Conference Special Teams Player of the Year ... Selected an Adidas All-American and named to the Under Armour All-American Game roster ... USA Today Preseason Second Team All-American ... As a junior was named to the Tulsa World All-State Second Team and Oklahoman Big All-City Second Team ... Was also named Central Oklahoma Athletic Conference Special Teams Player of the Year ... Punted 41 times, placing nine inside the 20-yard line ... CHOSE ARKANSAS OVER: Colorado, Oklahoma State, Nevada, Air Force, Navy, Army and others.

PERSONAL: Born August 17, 2003 ... Son of Ronda and Todd Little.

| | | | Re | gular S | Season C | compar | ison: K | icking | - Texa | as A&M | | | | | | |
|---------------------------|-----|---------|-----|---------|----------|--------|---------|--------|--------|--------|-------|-------|-------|-----|----|----|
| date opp | w/ | l gp/gs | fgm | fga | pct | long | xpm | хра | pts | 1-19 | 20-29 | 30-39 | 40-49 | 50+ | ko | tb |
| 9/25/2 Razort 1 vs. Ag | | Р | 2 | 2 | 100% | 46 | 2 | 2 | 8 | 0-0 | 1-1 | 0-0 | 1-1 | 0-0 | 0 | 0 |
| 9/24/2 Razort 2 @ Agg | | Р | 0 | 1 | 0% | 0 | 3 | 3 | 3 | 0-0 | 0-0 | 0-0 | 0-1 | 0-0 | 0 | 0 |
| Totals | 1/1 | 2/0 | 2 | 3 | 66.7% | 46 | 5 | 5 | 11 | 0-0 | 1-1 | 0-0 | 1-2 | 0-0 | 0 | 0 |

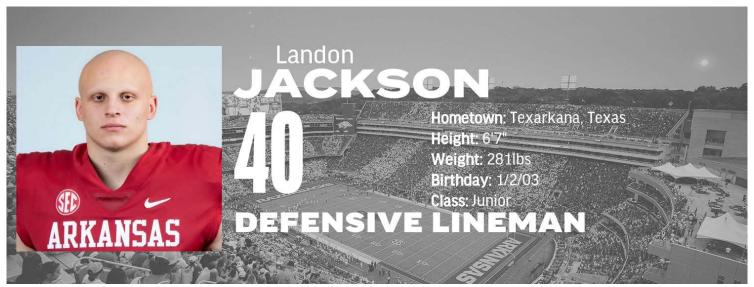
| Regular Season Kicking Statistics | | | | | | | | | | | | | | | |
|-----------------------------------|---|------|------|-------|-------|-------|-------|-------|-------|-----|------|--|--|--|--|
| DATE | Team | GP | fgm | fga | pct. | lg | хр | хра | pct. | blk | pts | | | | |
| 2021 | Arkansas | 13 | 20 | 24 | 83.3 | 51 | 46 | 46 | 100.0 | 0 | 106 | | | | |
| 2022 | Arkansas | 13 | 13 | 16 | 81.3 | 51 | 50 | 50 | 100.0 | 0 | 89 | | | | |
| 2023 | Arkansas | 4 | 4 | 5 | 80.0 | 40 | 18 | 18 | 100.0 | 0 | 30 | | | | |
| Totals | | 30 | 37 | 45 | 82.2 | 51 | 114 | 114 | 100.0 | 0 | 225 | | | | |
| | Regular Season FIELD-GOAL ACCURACY Statistics | | | | | | | | | | | | | | |
| DATE | Team | 1-19 | pct. | 20-29 | pct. | 30-39 | pct. | 40-49 | pct. | 50+ | pct. | | | | |
| 2021 | Arkansas | 0-0 | 0.0 | 7-7 | 100.0 | 6-7 | 85.7 | 6-7 | 85.7 | 1-3 | 33.3 | | | | |
| 2022 | Arkansas | 0-0 | 0.0 | 5-5 | 100.0 | 5-5 | 100.0 | 1-3 | 33.3 | 2-3 | 66.7 | | | | |
| 2023 | Arkansas | 0-0 | 0.0 | 3-3 | 100.0 | 0-0 | 0.0 | 1-2 | 50.0 | 0-0 | 0.0 | | | | |
| | | | | | | | | | | | | | | | |

| | SINGLE-GAME | HIGHS: KICKER | |
|------------------------|--|--|--|
| Field Goals Made | 4 vs. Texas, Sep 11, 2021 3 at LSU, Nov 13, 2021 3 vs. Mississippi St., Nov 06, 2021 2 at Auburn, Oct 29, 2022 2 vs. Alabama, Oct 01, 2022 2 more at 2. | Points | 16 vs. Texas, Sep 11, 2021 11 at Auburn, Oct 29, 2022 11 vs. Mississippi St., Nov 06, 2021 10 at BYU, Oct 15, 2022 10 vs. Missouri, Nov 26, 2021 |
| Field Goal Attempts | 4 vs. Mississippi St., Nov 06, 2021 4 vs. Texas, Sep 11, 2021 3 at LSU, Nov 13, 2021 2 vs. BYU, Sep 16, 2023 2 at Auburn, Oct 29, 2022 5 more at 2. | Kickoff Average | 1 more at 10. 65.0 vs. Kent St., Sep 09, 2023 65.0 vs. Penn St., Jan 01, 2022 63.8 vs. Western Caro., Sep 02, 2023 62.8 vs. BYU, Sep 16, 2023 |
| Longest Field Goals Ma | ade 51 at Mississippi St., Oct 08, 2022 51 vs. Mississippi St., Nov 06, 2021 50 vs. Liberty, Nov 05, 2022 48 at LSU, Nov 13, 2021 46 vs. Texas A&M, Sep 25, 2021 8 vs. Western Caro., Sep 02, 2023 7 at BYU, Oct 15, 2022 6 vs. Ole Miss, Nov 19, 2022 6 vs. South Carolina, Sep 10, 2022 6 vs. ArkPine Bluff, Oct 23, 2021 2 more at 6. | Extra Point Attempt Percentag Field Goal Percentage Touchbacks | e 100.0 vs. Western Caro., Sep 02, 2023 100.0 vs. Ole Miss, Nov 19, 2022 100.0 at Auburn, Oct 29, 2022 8 more at 100.0. 100.0 vs. Texas, Sep 11, 2021 75.0 vs. Mississippi St., Nov 06, 2021 5 vs. Kent St., Sep 09, 2023 5 vs. Penn St., Jan 01, 2022 4 vs. Western Caro., Sep 02, |
| PAT Attempts | 8 vs. Western Caro., Sep 02, 2023 7 at BYU, Oct 15, 2022 6 vs. Ole Miss, Nov 19, 2022 6 vs. South Carolina, Sep 10, 2022 6 vs. ArkPine Bluff, Oct 23, 2021 | | 4 vs. western caro., sep 02, 2023 3 vs. BYU, Sep 16, 2023 |

| | | | | ame-By-(FIELD GC | Game Regul DALS | ar Seasc | on STATI | | rkansas) RA POINTS | | | |
|---------|------------------|---|-----|-----------------------------|--------------------|----------|----------|-----|------------------------------|-----|---------|-------|
| date | Opponent | | fgm | fga | pct | lg | хр | хра | pct | blk | pts w/l | score |
| 09/02 | Western Caro. | Р | 0 | 0 | 0.0 | 0 | 8 | 8 | 100.0 | 0 | 8 W | 56-13 |
| 09/09 | Kent St. | Р | 0 | 0 | 0.0 | 0 | 4 | 4 | 100.0 | 0 | 4 W | 28-6 |
| 09/16 | BYU | Р | 1 | 2 | 50.0 | 26 | 4 | 4 | 100.0 | 0 | 7 L | 31-38 |
| 09/23 | at LSU | Р | 3 | 3 | 100.0 | 40 | 2 | 2 | 100.0 | 0 | 11 L | 31-34 |
| 2023 to | otals | 4 | 4 | 5 | 80.0 | 40 | 18 | 18 | 100.0 | 0 | 30 2-2 | |

ARKANSASRAZORBACKS.COM

...2 more at 6.



2023 (JUNIOR): Registered four tackles (two solo), including 1.5 tackles for a loss of 12 yards in season opener vs. Western Carolina ... Had two stops, including 1.5 sacks for a loss of 17 yards vs. Kent State ... Had career game vs. BYU, registering career highs in sacks (1.5) and tackles for loss (3.5) ... Tied his career high in tackles with five (four solo) against the Cougars ... Made one tackle at LSU.

2022 (SOPHOMORE): Played in all 13 games, starting seven, while collecting 23 total tackles with three sacks, 3.5 tackles for loss and one forced fumble ... Three sacks ranked fifth on the team and ranks third among returners ... Made his Arkansas debut with a five-tackle game with a half sack in win over Cincinnati (Sept. 3) ... Recorded a sack as part of three-tackle performance in win vs. Missouri State (Sept. 17) ... Made it two games in a row with a sack with one vs. Texas A&M (Sept. 24), made three total tackles and forced a fumble ... Logged a pair of stops vs. Alabama (Oct. 1) ... Made three tackles at Mississippi State (Oct. 8) ... Blocked a field goal attempt at Auburn (Oct. 29) ... Chipped in three tackles vs. Liberty (Nov. 5) ... Made one stop vs. LSU (Nov. 12), including a half sack ... Made two tackles, including a half tackle for loss, in AutoZone Liberty Bowl victory over Kansas (Dec. 28).

At LSU

2021 (FRESHMAN): Played in five games, seeing all his action on special teams ... Did not record any statistics ... Joined the program as an early enrollee, graduating from high school in December and enrolling at LSU in January 2021.

HIGH SCHOOL: Consensus four-star prospect by 247Sports, Rivals and ESPN ... Rated the No. 7 defensive lineman nationally and the No. 19 prospect in the state of Texas by 247Sports ... Ranked the nation's No. 76 prospect in the class of 2021 by ESPN ... Played on the defensive line for head coach Josh Gibson at Pleasant Grove High School ... Racked up over 45 sacks in his high school career, including 17.0 in 2019 as a junior... As a junior, named the Texas Sports Writers Association 4A Defensive Player of the Year, MaxPreps First-Team All-American as he helped Pleasant Grove to a Texas 4A D-II state championship ... As a sophomore, unanimous first team all-district selection ... As a freshman, was named Texas District 7-4A-II Defensive Newcomer of the Year and helped Pleasant Grove to a state championship ... Sports Illustrated All-American candidate ... CHOSE LSU OVER: Alabama, Arizona, Arkansas, Baylor, Florida State, Tennessee and others.

PERSONAL: Son of Katie Peek and Larry Jackson ... Has two brothers, Lance Jackson and Bronx Peek, and one sister, Kensington Peek ... Born January 2, 2003.

| | | | | | ar Season tackles | Compari | son: Defe | nsive - Te | xas A&I | М | | | r | nisc | |
|-------------|--------------------------|-----|-------|-----|----------------------|---------|-----------|------------|---------|-----|----|----|----|------|----|
| date | орр | w/l | gp/gs | tot | solo | asst | sack | yds. | int | tfl | pd | qh | td | ff | fr |
| 9/24/2 2 | 2 Razorbacks @ Aggies | L | S | 3 | 2 | 1 | 1.0 | 10.0 | 0 | 1 | 0 | 0 | 0 | 0 | 0 |
| Totals | ; | 0/1 | 1/1 | 3 | 2 | 1 | 1.0 | 10.0 | 0 | 1 | 0 | 0 | 0 | 0 | 0 |



| | | | | | | Re | gul | ar Se | asor | ו Defe | nsiv | e Sta | atistic | s | | | | | | | | | | | | | |
|--------|--|----|----|----|----|----|-----|-------|------|--------|------|-------|---------|-----|-----|----|----|------|----|-----|----|---|---|----|----|-----|----|
| | TACKLES ATE Team GP GS TK s a tfl yds sk yds | | | | | | | | | | | | | EPT | ION | S | (|). F | UM | B | | S | Т | | | MIS | SC |
| DATE | Team | GP | GS | ΤK | S | а | tfl | yds | sk | yds | qh | no | yds | lg | td | pd | ff | fr | td | yds | ΤK | s | а | ff | fr | S | а |
| 2021 | LSU | 5 | 0 | 0 | 0 | 0 | 0 | 0 | 0.0 | 0.0 | 0 | 0 | 0 | 0 | 0 | 0 | 0 | 0 | 0 | 0 | 0 | 0 | 0 | 0 | 0 | 0 | 0 |
| 2022 | Arkansas | 13 | 7 | 23 | 9 | 14 | 1 | 3 | 3.0 | 23.0 | 2 | 0 | 0 | 0 | 0 | 1 | 1 | 0 | 0 | 0 | 0 | 0 | 0 | 0 | 0 | 0 | 0 |
| 2023 | Arkansas | 4 | 4 | 11 | 7 | 4 | 5 | 6 | 2.0 | 24.0 | 0 | 0 | 0 | 0 | 0 | 0 | 0 | 0 | 0 | 0 | 0 | 0 | 0 | 0 | 0 | 0 | 0 |
| Totals | | 22 | 11 | 34 | 16 | 18 | 6 | 9.5 | 5.0 | 47.0 | 2 | 0 | 0 | 0 | 0 | 1 | 1 | 0 | 0 | 0 | 0 | 0 | 0 | 0 | 0 | 0 | 0 |

SINGLE-GAME HIGHS: DEFENSIVE

| Total Tackles | 5 vs. Cincinnati, Sep 03, 2022 | Pas |
|---------------|-----------------------------------|-----|
| | 4 vs. BYU, Sep 16, 2023 | For |
| | 4 vs. Western Caro., Sep 02, 2023 | Ta |
| | 4 vs. Missouri St., Sep 17, 2022 | |
| | 3 vs. Liberty, Nov 05, 2022 | |
| | 2 more at 3. | |
| Solo Tackles | 4 vs. BYU, Sep 16, 2023 | |
| | 2 vs. Western Caro., Sep 02, 2023 | |
| | 2 at Texas A&M, Sep 24, 2022 | |
| | 2 vs. Missouri St., Sep 17, 2022 | |
| | 1 more at 2. | |
| Sacks | 1.0 vs. BYU, Sep 16, 2023 | |
| | 1.0 vs. Kent St., Sep 09, 2023 | |
| | | |

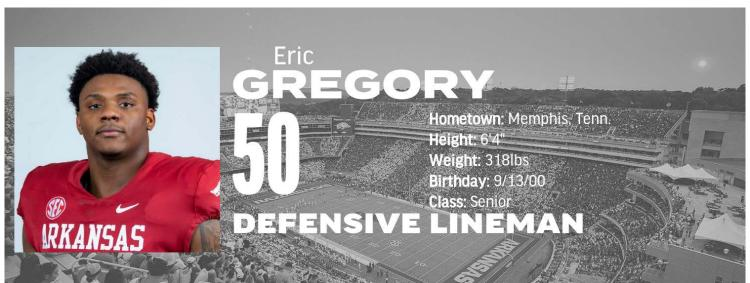
1.0 at Texas A&M, Sep 24, 2022

...1 more at 1.0.

Passes Defensed Forced Fumbles Tackles For Loss

1 at Mississippi St., Oct 08, 2022 1 at Texas A&M, Sep 24, 2022 3 vs. BYU, Sep 16, 2023 1 vs. Kent St., Sep 09, 2023 1 vs. Western Caro., Sep 02, 2023 1 at Texas A&M, Sep 24, 2022

| | | | | 2 | 02 | | ime-B CKLE | | ame | Reg | | Seaso ERCI | | | | | | Ark UN | | ıs) | S | т | | | MIS | SC | | |
|--------|------------------|-----|----|---|----|-----|----------------------|-----|-----|-----|----|---------------|----|----|----|----|----|-----------|-----|-----|---|---|----|----|-----|----|-----|-------|
| date | Opponent | p/s | ΤK | S | а | sk | yds | tfl | yds | QH | NO | yds | lg | td | pd | ff | fr | td | yds | ΤK | s | а | ff | fr | S | а | w/l | score |
| 09/02 | Western Caro. | S | 4 | 2 | 2 | 0.0 | 0.0 | 1 | 1 | 0 | 0 | 0 | 0 | 0 | 0 | 0 | 0 | 0 | 0 | 0 | 0 | 0 | 0 | 0 | 0 | 0 | W | 56-13 |
| 09/09 | Kent St. | S | 2 | 1 | 1 | 1.0 | 15.0 | 1 | 1 | 0 | 0 | 0 | 0 | 0 | 0 | 0 | 0 | 0 | 0 | 0 | 0 | 0 | 0 | 0 | 0 | 0 | W | 28-6 |
| 09/16 | BYU | S | 4 | 4 | 0 | 1.0 | 9.0 | 3 | 3 | 0 | 0 | 0 | 0 | 0 | 0 | 0 | 0 | 0 | 0 | 0 | 0 | 0 | 0 | 0 | 0 | 0 | L | 31-38 |
| 09/23 | at LSU | S | 1 | 0 | 1 | 0.0 | 0.0 | 0 | 0 | 0 | 0 | 0 | 0 | 0 | 0 | 0 | 0 | 0 | 0 | 0 | 0 | 0 | 0 | 0 | 0 | 0 | L | 31-34 |
| 2023 t | otals | 4-4 | 11 | 7 | 4 | 2.0 | 24.0 | 5 | 6 | 0 | 0 | 0 | 0 | 0 | 0 | 0 | 0 | 0 | 0 | 0 | 0 | 0 | 0 | 0 | 0 | 0 | 2-2 | |



2021, 2022 Fall SEC Academic Honor Roll

2023 (REDSHIRT SENIOR): Registered two tackles at LSU.

2022 (REDSHIRT JUNIOR): Started a career-best nine games, playing in all 13 and recording 19 tackles, including four tackles for loss and two sacks ... Earned the start in the season opening win vs. Cincinnati (Sept. 3), recording two quarterback hurries ... Made one tackle in win over South Carolina (Sept. 10) ... Picked up his first sack and two tackles for loss of the season as part of a three-tackle performance vs. Texas A&M (Sept. 24) ... Made three stops vs. Alabama (Oct. 1) ... Registered two tackles and a QB hurry in win at BYU (Oct. 15) ... Had a half tackle for loss as part of a three-tackle game vs. Liberty (Nov. 5) ... Logged his second sack of the season against LSU (Nov. 12) ... Made three tackles, including a half tackle for loss, in win over Ole Miss (Nov. 19) ... Recorded three solo stops at Missouri (Nov. 25).

2021 (REDSHIRT SOPHOMORE): Played in all 13 games with three starts ... Recorded 27 tackles with 4.0 tackles for loss ... Posted one sack and three QB hurries ... Carded one pass breakup on the year ... Notched three assisted tackles, including 0.5 tackles for loss, in season opener against Rice (Sept. 4) ... Made two tackles against Texas (Sept. 11) ... Charted a solo stop against Georgia Southern (Sept. 18) ... Turned in a three-tackle effort at Georgia (Oct. 2) ... Totaled three tackles for the second straight week at Ole Miss (Oct. 9) ... Made first start of the season against Auburn (Oct. 16), carding three total tackles for the third consecutive week along with a pass breakup ... Finished with two assisted stops in the win over UAPB (Oct. 23) ... Registered one tackle against Mississippi State (Nov. 6) ... Made second start of the season at LSU (Nov. 13) and recorded a season-high four total tackles ... Accounted for two tackles for loss at Alabama (Nov. 20) ... Accumulated three tackles, including 1.5 tackles for loss, against Penn State (Jan. 1) in Outback Bowl win.

2020 (REDSHIRT FRESHMAN): Played in nine games and made seven starts at defensive end ... Totaled 27 tackles and 3.0 tackles for loss ... Led the team with 2.5 sacks and also had one quarterback hurry and one interception ... Made three tackles with his first career quarterback hurry in the season opener against Georgia (Sept. 26) ... Recorded three tackles for the second straight week and tallied first sack of the year in his first career start in the win at Mississippi State (Oct. 3) ... Tallied a career-high six tackles with half-a-sack, recording a stop behind the line for the second week in a row, at Auburn (Oct. 10) ... Registered one tackle against Ole Miss (Oct. 17) and did not record any statistics at Texas A&M (Oct. 31) ... Totaled five tackles and 0.5 tackles for loss in the win over Tennessee (Nov. 7) and recorded his first career interception, picking off QB Harrison Bailey in the fourth quarter ... First interception by an Arkansas defensive lineman since JaMichael Winston in 2013 against Louisiana ... Logged four stops at Florida (Nov. 14) and sacked QB Kyle Trask for a 10-yard loss in the third quarter ... Did not play against LSU (Nov. 21) ... Started the final two games of the year, logging two tackles at Missouri (Dec. 5) and three against Alabama (Dec. 12) ... According to Pro Football Focus, saw action in 396 defensive and 42 special teams plays ... Posted highest defensive game grade of 70.8 against Tennessee ... Totaled five games with tackle grades of 70-plus, with a season-high of 77.1 against Tennessee.

2019 (FRESHMAN): Played in two games as a freshman in 2019, appearing against Auburn (Oct. 19) and Mississippi State (Nov. 2) ... Totaled 27 snaps, 25 on the defensive line, according to Pro Football Focus ... Recorded four tackles, with two coming against Auburn and two against Mississippi State.



HIGH SCHOOL: Four-star prospect by Rivals and ESPN ... Rated as the No. 32 strongside defensive end in the country and 38th overall player in the state of Florida by Rivals ... Three-year varsity letterwinner, playing his final high school season at IMG Academy in Bradenton, Florida ... Totaled 17 tackles, 10 solo, along with 3.5 tackles for loss, including 1.5 sacks as a senior ... Helped IMG Academy to a 7-1 record in 2018 ... Racked up 56 tackles, 16 for loss, with 12 sacks as a junior at Memphis Central High School in 2017 ... CHOSE ARKANSAS OVER: Auburn, LSU, Mississippi State, Ole Miss, South Carolina, Tennessee, Memphis and others.

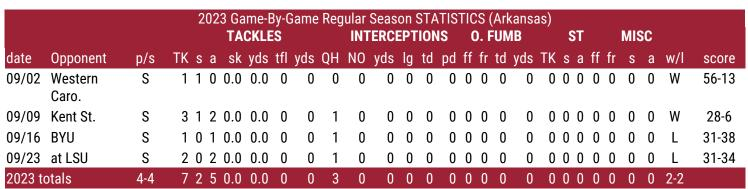
PERSONAL: Born Sept. 13, 2000 ... Son of Aneesah Wallace ... Has one sibling, Aariona.

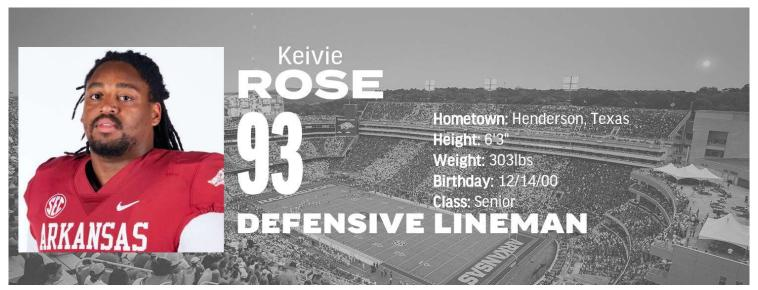
| | | | | | ir Season tackles | Compari | son: Defe | nsive - Te | xas A& | M | | | r | nisc | |
|-------------|--------------------------|-----|-------|-----|----------------------|---------|-----------|------------|--------|-----|----|----|------|------|----|
| date | орр | w/l | gp/gs | tot | solo | asst | sack | yds. | int | tfl | pd | qh | td . | ff | fr |
| 9/24/2 2 | 2 Razorbacks @ Aggies | L | S | 3 | 2 | 1 | 1.0 | 3.0 | 0 | 2 | 0 | 0 | 0 | 0 | 0 |
| Totals | | 0/1 | 1/1 | 3 | 2 | 1 | 1.0 | 3.0 | 0 | 2 | 0 | 0 | 0 | 0 | 0 |

| | | | | | | Re | egul | ar Sea | ason | Defe | nsive | e Sta | tistic | S | | | | | | | | | | | | |
|--------|----------|----|----|----|----|----|------|--------|------|------|-------|-------|--------|-----|-----|----|----|------|--------|----|---|----|----|----|-----|----|
| | TACKLES | | | | | | | | | | | IN | FERC | EPT | ION | S | (|). F | JMB | | Ş | ST | | | MIS | SC |
| DATE | Team | GP | GS | ТΚ | s | а | tfl | yds | sk | yds | qh | no | yds | lg | td | pd | ff | fr | td yds | ΤK | S | а | ff | fr | S | а |
| 2019 | Arkansas | 0 | 0 | 4 | 1 | 3 | 0 | 0 | 0.0 | 0.0 | 0 | 0 | 0 | 0 | 0 | 0 | 0 | 0 | 0 0 | 0 | 0 | 0 | 0 | 0 | 0 | 0 |
| 2020 | Arkansas | 0 | 0 | 27 | 12 | 15 | 2 | 3 | 2.5 | 21.0 | 1 | 1 | 0 | 0 | 0 | 0 | 0 | 0 | 0 0 | 0 | 0 | 0 | 0 | 0 | 0 | 0 |
| 2021 | Arkansas | 13 | 3 | 27 | 7 | 20 | 3 | 4 | 1.0 | 9.0 | 3 | 0 | 0 | 0 | 0 | 1 | 0 | 0 | 0 0 | 0 | 0 | 0 | 0 | 0 | 0 | 0 |
| 2022 | Arkansas | 13 | 10 | 19 | 8 | 11 | 3 | 4 | 2.0 | 11.0 | 4 | 0 | 0 | 0 | 0 | 0 | 0 | 0 | 0 0 | 0 | 0 | 0 | 0 | 0 | 0 | 0 |
| 2023 | Arkansas | 4 | 4 | 7 | 2 | 5 | 0 | 0 | 0.0 | 0.0 | 3 | 0 | 0 | 0 | 0 | 0 | 0 | 0 | 0 0 | 0 | 0 | 0 | 0 | 0 | 0 | 0 |
| Totals | | 30 | 17 | 84 | 30 | 54 | 8 | 11.5 | 5.5 | 41.0 | 11 | 1 | 0 | 0 | 0 | 1 | 0 | 0 | 0 0 | 0 | 0 | 0 | 0 | 0 | 0 | 0 |

SINGLE-GAME HIGHS: DEFENSIVE

| Total Tackles | 6 at Auburn, Oct 10, 2020 | Passes Defensed | 1 vs. Auburn, Oct 16, 2021 | |
|---------------|--------------------------------|-------------------------|------------------------------|--|
| | 4 at LSU, Nov 13, 2021 | Tackles For Loss | 2 at Texas A&M, Sep 24, 2022 | |
| | 3 vs. Kent St., Sep 09, 2023 | | 2 at Alabama, Nov 20, 2021 | |
| | 3 vs. Ole Miss, Nov 19, 2022 | | 1 vs. LSU, Nov 12, 2022 | |
| | 3 vs. Liberty, Nov 05, 2022 | | 1 vs. Penn St., Jan 01, 2022 | |
| | 9 more at 3. | | 1 more at 1. | |
| Solo Tackles | 4 at Auburn, Oct 10, 2020 | | | |
| | 2 at Texas A&M, Sep 24, 2022 | | | |
| | 2 vs. Penn St., Jan 01, 2022 | | | |
| | 2 at Alabama, Nov 20, 2021 | | | |
| | 1 vs. Kent St., Sep 09, 2023 | | | |
| | 9 more at 1. | | | |
| Sacks | 1.0 vs. LSU, Nov 12, 2022 | | | |
| | 1.0 at Texas A&M, Sep 24, 2022 | | | |
| | 1.0 at Alabama, Nov 20, 2021 | | | |
| | 1 more at 1.0. | | | |
| | | | | |





2022 First-Team All-Conference USA 2021 Honorable Mention All-Conference USA 2020 C-USA Commissioner's Honor Roll

2023 (REDSHIRT SENIOR): Made two stops, including 1.5 tackles for a loss of eight yards in season opener vs. Western Carolina ... Had sack for a loss of seven yards vs. the Catamounts ... Had three tackles with 0.5 tackle for a loss of six yards vs. Kent State ... Recorded a sack for a loss of eight yards at LSU.

At Louisiana Tech

2022 (REDSHIRT JUNIOR): Started in all 12 games at defensive tackle ... Picked up First-Team All-Conference USA honors ... Posted 24 total tackles, including 18 solo stops, with 4.0 tackles for loss and two sacks ... Forced two fumbles ... Registered three quarterback hurries ... Tallied a quarterback hurry in back-to-back games against SFA (Sept. 10) and Clemson (Sept. 17) ... Recorded first career forced fumble vs. Rice (Oct. 22) ... Had a dominant outing vs. Middle Tennessee (Nov. 5), compiling two tackles, include one sack for a loss of seven yards, while forcing a fumble ... Made a season high four tackles and one sack vs. Charlotte (Nov. 19) ... Notched at least one tackle in 11 of 12 games ... Registered five games with multiple stops.

2021 (REDSHIRT SOPHOMORE): Started in all 12 games at defensive tackle ... Filed 25 total tackles, including 11 solo stops with 4.0 tackles for loss and a sack ... Recorded four quarterback hurries and two pass breakups ... Had a tackle in nine of 12 games ... Registered four tackles in four games ... Posted four tackles, including two tackles for loss, and a sack vs. Rice (Nov. 27).

2020 (REDSHIRT FRESHMAN): Saw action in all 10 games and made eight starts at defensive tackle ... Recorded 23 total tackles, including eight solo stops, 1.5 tackles for loss and one pass breakup ... Totaled a season high five tackles in back-to-back games at UTSA (Oct. 24) and UAB (Oct. 31) ... Registered at least one tackle in eight of 10 games.

2019 (FRESHMAN): Redshirted in his first season, playing in just one game ... Made his collegiate debut at Texas (Aug. 31).

HIGH SCHOOL: Rated a three-star prospect by 247Sports out of Henderson High School in Henderson, Texas ... Helped lead Henderson to a 9-5 record and a quarterfinal appearance in state playoffs as a senior ... Named all-district as a senior in 2018.

PERSONAL: Del'Keiveon Ke'Unta Rose ... Nickname is "Keivie" ... Son of Lakeyshia Medford ... Has two siblings, Missy and Jay ... Birthdate: Dec. 14, 2000.

| | | | | | | Re | egul | ar Se | asor | n Defe | nsiv | e Sta | atistic | s | | | | | | | | | | | | | |
|--------|-------------------|----|----|----|----|----|------|-------|------|--------|------|-------|-------------|-----|-----|----|----|------|----|-----|----|---|---|----|----|-----|----|
| | | | | | | | TA | CKLE | S | | | IN | TERC | EPT | ION | S | (|). F | UN | IB | | S | T | | | MIS | SC |
| DATE | Team | GP | GS | ΤK | S | а | tfl | yds | sk | yds | qh | no | yds | lg | td | pd | ff | fr | td | yds | ΤK | s | а | ff | fr | S | а |
| 2019 | Louisiana Tech | 0 | 0 | 0 | 0 | 0 | 0 | 0 | 0.0 | 0.0 | 0 | 0 | 0 | 0 | 0 | 0 | 0 | 0 | 0 | 0 | 0 | 0 | 0 | 0 | 0 | 0 | 0 |
| 2020 | Louisiana Tech | 1 | 1 | 22 | 6 | 16 | 0 | 1 | 0.5 | 1.0 | 0 | 0 | 0 | 0 | 0 | 1 | 0 | 0 | 0 | 0 | 0 | 0 | 0 | 0 | 0 | 0 | 0 |
| 2021 | Louisiana Tech | 11 | 11 | 26 | 11 | 15 | 3 | 4 | 1.0 | 1.0 | 4 | 0 | 0 | 0 | 0 | 2 | 0 | 0 | 0 | 0 | 0 | 0 | 0 | 0 | 0 | 0 | 0 |
| 2022 | Louisiana Tech | 12 | 12 | 24 | 18 | 6 | 4 | 4 | 2.0 | 11.0 | 3 | 0 | 0 | 0 | 0 | 0 | 2 | 0 | 0 | 0 | 0 | 0 | 0 | 0 | 0 | 0 | 0 |
| 2023 | Arkansas | 4 | 0 | 7 | 4 | 3 | 2 | 3 | 2.5 | 21.0 | 0 | 0 | 0 | 0 | 0 | 0 | 0 | 0 | 0 | 0 | 0 | 0 | 0 | 0 | 0 | 0 | 0 |
| Totals | | 28 | 24 | 79 | 39 | 40 | 9 | 13 | 6.0 | 34.0 | 7 | 0 | 0 | 0 | 0 | 3 | 2 | 0 | 0 | 0 | 0 | 0 | 0 | 0 | 0 | 0 | 0 |

SINGLE-GAME HIGHS: DEFENSIVE

| Total Tackles | 5 at Old Dominion, Oct 30, 2021 | Passes Defensed | 1 at Old Dominion, Oct 30, 2021 |
|---------------|-------------------------------------|------------------|---------------------------------------|
| | 5 vs. UAB, Oct 31, 2020 | | 1 at NC State, Oct 02, 2021 |
| | 5 at UTSA, Oct 24, 2020 | | 1 vs. Houston Christian, Sep 26, 2020 |
| | 4 vs. Charlotte, Nov 13, 2021 | Forced Fumbles | 1 vs. Middle Tenn., Nov 05, 2022 |
| | 1 more at 4. | | 1 vs. Rice, Oct 22, 2022 |
| Solo Tackles | 3 at UTSA, Oct 24, 2020 | Tackles For Loss | 1 vs. Western Caro., Sep 02, 2023 |
| | 2 vs. Kent St., Sep 09, 2023 | | 1 at UTSA, Nov 12, 2022 |
| | 2 at UTSA, Nov 12, 2022 | | 1 vs. Middle Tenn., Nov 05, 2022 |
| | 2 at FIU, Oct 28, 2022 | | 1 more at 1. |
| | 2 more at 2. | | |
| Sacks | 1.0 vs. Western Caro., Sep 02, 2023 | | |
| | 1.0 vs. Middle Tenn., Nov 05, 2022 | | |
| | 0.5 vs. Kent St., Sep 09, 2023 | | |

| | | | | | 2 | 02 | 3 Ga | ime-B | y-G | ame | Reg | ular S | Seaso | on S | STA | TIS | ГΙС | S (/ | Ark | ansa | is) | | | | | | | | |
|--------|------------------|-----|---|---|---|----|------|-------|-----|-----|-----|--------|-------|------|-----|-----|-----|------|-----|------|-----|-----|-----|------|-----|----|---|-----|-------|
| | | | | | | | TA | CKLE | S | | | INT | ERCI | EPT | 101 | IS | (|). F | UN | B | | S | ſ | | M | IS | C | | |
| date | Opponent | p/s | T | K | s | а | sk | yds | tfl | yds | QH | NO | yds | lg | td | pd | ff | fr | td | yds | ΤK | s a | a f | f fi | r ; | S | а | w/l | score |
| 09/02 | Western Caro. | Р | | 2 | 1 | 1 | 1.0 | 7.0 | 1 | 1 | 0 | 0 | 0 | 0 | 0 | 0 | 0 | 0 | 0 | 0 | 0 | 0 (|) (|) (|) (|) | 0 | W | 56-13 |
| 09/09 | Kent St. | Р | | 3 | 2 | 1 | 0.5 | 6.0 | 0 | 0 | 0 | 0 | 0 | 0 | 0 | 0 | 0 | 0 | 0 | 0 | 0 | 0 (|) (|) (|) (|) | 0 | W | 28-6 |
| 09/16 | BYU | Р | | 1 | 0 | 1 | 0.0 | 0.0 | 0 | 0 | 0 | 0 | 0 | 0 | 0 | 0 | 0 | 0 | 0 | 0 | 0 | 0 (|) (|) (|) (|) | 0 | L | 31-38 |
| 09/23 | at LSU | Р | | 1 | 1 | 0 | 1.0 | 8.0 | 1 | 1 | 0 | 0 | 0 | 0 | 0 | 0 | 0 | 0 | 0 | 0 | 0 | 0 (|) (|) (|) (|) | 0 | L | 31-34 |
| 2023 t | otals | 4-0 | | 7 | 4 | 3 | 2.5 | 21.0 | 2 | 3 | 0 | 0 | 0 | 0 | 0 | 0 | 0 | 0 | 0 | 0 | 0 | 0 (|) (|) (|) (|) | 0 | 2-2 | |

GAME 1 ||| WESTERN CAROLINA

| Western Carolina (0-1)13 | I |
|--------------------------|---|
| RV/RV Arkansas (1-0) | |

\$*.*///.xxx*.*///.xxx*.*////.xxx*.*////.xxx*.*/

SCORING SUMMARY

| | 1st | 2nd | 3rd | 4th | Final |
|------------------|-----|-----|-----|-----|-------|
| Western Carolina | 3 | 0 | 7 | 3 | 13 |
| Arkansas | 21 | 14 | 7 | 14 | 56 |

QTR. TEAM SCORING PLAY

| 1st | ARK | J.Wilson 65 yd pass from K.Jefferson (C.Little kick), 2-79, 00:36 |
|-----|-----|--|
| | ARK | R.Sanders 3 yd rush (C.Little kick), 7-47, 03:26 |
| | ARK | I.TeSlaa 31 yd pass from K.Jefferson (C.Little kick), 1-31, 00:07 |
| | WCU | R.McCollum 34 yd FG, 8-59, 02:41 |
| 2nd | ARK | K.Jefferson 17 yd rush (C.Little kick), 5-32, 02:18 |
| | ARK | R.Sanders 1 yd rush (C.Little kick), 8-47, 02:44 |
| 3rd | WCU | D.Reid 2 yd rush (R.McCollum kick), 6-53, 02:12 |
| | ARK | A.Armstrong 16 yd pass from K.Jefferson (C.Little kick), 9-69, 04:39 |
| 4th | ARK | D.Dozier 14 vd pass from J.Criswell (C.Little kick), 7-48, 03:51 |

ARK D.002101 4 yu pass from 3.cr1swen (c.Little kick), 740, 03. ARK B.Spence 85 yd interception return (C.Little kick), 03:36 WCU R.McCollum 33 yd FG, 13-60, 04:19

TEAM STATISTICS

| | W. CAROLINA | ARKANSAS |
|------------------------------------|-------------|----------|
| FIRST DOWNS | | 2 |
| RUSHES-YARDS (NET) | | |
| PASSING YDS (NET) | | |
| Passes Comp-Att-Int | | |
| TOTAL OFFENSE PLAYS-YARDS | | |
| Fumble Returns-Yards | 0-0 | 1-0 |
| Punt Returns-Yards | 2-1 | |
| Kickoff Returns-Yards | | |
| Interception Returns-Yards | 0-0 | |
| Punts (Number-Avg) | | |
| Fumbles-Lost | 1-1 | 2-0 |
| Penalties-Yards | | 7-86 |
| Penalties-Yards Possession Time | | |
| Third-Down Conversions | | 6-13 |
| Fourth-Down Conversions | 1-2 | |
| Red-Zone Scores-Chances | | 5-5 |
| Sacks By: Number-Yards | 1-13 | 2-1 |



QB KJ JEFFERSON accounted for four scores in the season-opening win over Western Carolina, throwing for three and running for one to move into second all-time on the school touchdown responsibility list with 71.

September 2, 2023 | Little Rock, Ark.

War Memorial Stadium | Time: Noon | Attendance: 44,397 TV: SECN+ > Eric Frede (PBP), Jordan Reid (Analyst)

| WESTERN CAR | OLINA | | | | | | |
|--|---|--|---|--|---|---|--|
| RUSHING Branson Adams Markel Townsend | Att. 4 6 | Gain 38 20 | Lost 0 0 | Net 38 20 | TD 0 0 | Long 22 7 | Avg. 9.5 3.3 |
| Brody Palhegyi Desmond Reid | 3 11 | 14 21 | 0 10 | 14 11 | 0 1 | 10 8 | 4.7 1.0 |
| Camury Reid Marlin Cochran | 1 1 | 3 3 | 0 0 | 3 3 | 0 0 | 3 3 | 3.0 3.0 |
| TEAM Cole Gonzales | 1 3 | 0 | 12 13 | -12 -13 | 0 | 0 | -12.0 -4.3 |
| Totals: | 30 | 99 | 35 | 64 | 1 | 22 | 2.1 |
| PASSING Charlie Dean | Comp. 15 | Att. 23 | Int 3 | Yds 98 | TDs 0 | Long 24 | Sack 0 |
| Cole Gonzales Brody Palhegyi | 9 | 14 3 | 1 0 | 118 11 | 0 | 40 11 | 2 0 |
| Totals: | 25 | 40 | 4 | 227 | 0 | 40 | 2 |
| RECEIVING Calvin Jones | No. 4 | Yds 32 | YAC 17 | TD 0 | Long 15 | | |
| Censere Lee Corey Washington | 3 | 41 39 | 4 | 0 | 40 24 | | |
| Desmond Reid | 3 | 35 -4 | 31 | 0 | 23 | | |
| Branson Adams David White | 3 2 | 18 | 6 9 | 0 0 | 7 15 | | |
| Ajay Belanger De'Andre Tamarez | 2 1 | 15 21 | 5 3 | 0 | 9 21 | | |
| Zion Booker Markel Townsend | 1 1 | 13 11 | 0 14 | 0 0 | 13 11 | | |
| Camury Reid Marlin Cochran | 1 1 | 6 0 | 8 6 | 0 0 | 6 0 | | |
| Totals: | 25 | 227 | 107 | 0 | 40 | | |
| PUNTING Stephen Brantley | No. 5 | Yds 222 | Avg. 44.4 | Long 52 | 120 2 | TB 0 | |
| | | | | | | | |
| FIELD GOALS Richard McCollum | Made 2 | Att. 2 | Long 34 | Kicks 34,33 | | | |
| Richard McCollum | 2 | 2 | 34 | 34,33 | тл | Long | Δνα |
| Richard McCollum ARKANSAS RUSHING Raheim Sanders | 2 Att. 15 | 2 Gain 53 | 34 Lost 11 | 34,33 Net 42 | TD 2 | Long 14 | Avg. 2.8 |
| Richard McCollum ARKANSAS RUSHING Raheim Sanders AJ Green Isaiah Augustave | 2 Att. 15 4 4 | 2 Gain 53 22 20 | 34 Lost 11 0 0 | 34,33 Net 42 22 20 | 2 0 0 | 14 9 8 | 2.8 5.5 5.0 |
| Richard McCollum ARKANSAS RUSHING Raheim Sanders AJ Green Isaiah Augustave Rashod Dubinion Dominique Johnson | 2 Att. 15 4 4 3 3 | 2 Gain 53 22 20 15 14 | 34 Lost 11 0 0 0 0 | 34,33 Net 42 22 20 15 14 | 2 0 0 0 0 | 14 9 8 7 7 | 2.8 5.5 5.0 5.0 4.7 |
| Richard McCollum ARKANSAS RUSHING Raheim Sanders AJ Green Isaiah Augustave Rashod Dubinion | 2 Att. 15 4 3 3 5 1 | 2 Gain 53 22 20 15 | 34 Lost 11 0 0 0 | 34,33 Net 42 22 20 15 | 2 0 0 0 | 14 9 8 7 | 2.8 5.5 5.0 5.0 |
| Richard McCollum ARKANSAS RUSHING Raheim Sanders AJ Green Isaiah Augustave Rashod Dubinion Dominique Johnson KJ Jefferson | 2 Att. 15 4 4 3 3 5 | 2 Gain 53 22 20 15 14 24 | 34 Lost 11 0 0 0 0 13 | 34,33 Net 42 22 20 15 14 11 | 2 0 0 0 0 1 | 14 9 8 7 7 17 | 2.8 5.5 5.0 5.0 4.7 2.2 |
| Richard McCollum ARKANSAS RUSHING Raheim Sanders AJ Green Isaiah Augustave Rashod Dubinion Dominique Johnson KJ Jefferson Jacolby Criswell TEAM Totals: PASSING | 2 Att. 15 4 3 3 5 1 1 36 Comp. | 2 Gain 53 22 20 15 14 24 0 0 148 Att. | 34 Lost 11 0 0 0 0 13 0 19 43 Int | 34,33 Net 42 20 15 14 11 0 -19 105 Yds | 2 0 0 0 1 0 0 3 3 TDs | 14 9 8 7 7 17 0 0 17 Long | 2.8 5.5 5.0 5.0 4.7 2.2 0.0 -19.0 2.9 Sack |
| Richard McCollum ARKANSAS RUSHING Raheim Sanders AJ Green Isaiah Augustave Rashod Dubinion Dominique Johnson KJ Jefferson Jacolby Criswell TEAM Totals: | 2 Att. 15 4 3 3 5 1 1 36 | 2 Gain 53 22 20 15 14 24 0 0 148 | 34 Lost 11 0 0 0 0 13 0 19 43 | 34,33 Net 42 22 20 15 14 11 0 -19 105 | 2 0 0 1 0 3 | 14 9 8 7 7 17 0 0 17 | 2.8 5.5 5.0 5.0 4.7 2.2 0.0 -19.0 2.9 |
| Richard McCollum ARKANSAS RUSHING Raheim Sanders AJ Green Isaiah Augustave Rashod Dubinion Dominique Johnson KJ Jefferson Jacolby Criswell TEAM Totals: PASSING KJ Jefferson | 2 Att. 15 4 3 3 5 1 1 36 Comp. 18 | 2 Gain 53 22 20 15 14 24 0 0 148 148 Att. 23 | 34 Lost 11 0 0 0 13 0 19 43 Int 0 | 34,33 Net 42 20 15 14 11 0 -19 105 Yds 246 | 2 0 0 1 0 3 TDs 3 | 14 9 8 7 7 17 0 0 17 Long 65 | 2.8 5.5 5.0 5.0 4.7 2.2 0.0 -19.0 2.9 Sack 1 |
| Richard McCollum ARKANSAS RUSHING Raheim Sanders AJ Green Isaiah Augustave Rashod Dubinion Dominique Johnson KJ Jefferson Jacolby Criswell TEAM Totals: PASSING KJ Jefferson Jacolby Criswell | 2 Att. 15 4 3 3 5 1 1 36 Comp. 18 2 | 2 Gain 53 22 20 15 14 24 0 0 148 Att. 23 2 | 34 Lost 11 0 0 0 0 13 0 19 43 Int 0 0 | 34,33 Net 42 20 15 14 11 0 -19 105 Yds 246 28 | 2 0 0 1 0 3 TDs 3 1 | 14 9 8 7 7 17 0 0 17 Long 65 14 | 2.8 5.5 5.0 5.0 4.7 2.2 0.0 -19.0 2.9 Sack 1 0 |
| Richard McCollum ARKANSAS RUSHING Raheim Sanders AJ Green Isaiah Augustave Rashod Dubinion Dominique Johnson KJ Jefferson Jacolby Criswell TEAM Totals: PASSING KJ Jefferson Jacolby Criswell Totals: RECEIVING | 2 Att. 15 4 3 3 5 1 1 36 Comp. 18 2 20 No. | 2 Gain 53 22 20 15 14 24 0 0 148 Att. 23 2 5 5 Yds | 34 Lost 11 0 0 0 0 13 0 0 19 43 Int 0 0 0 0 VAC | 34,33 Net 42 22 20 15 14 11 0 -19 105 Yds 246 28 274 TD | 2 0 0 1 0 3 TDs 3 1 4 Long | 14 9 8 7 7 17 0 0 17 Long 65 14 | 2.8 5.5 5.0 5.0 4.7 2.2 0.0 -19.0 2.9 Sack 1 0 |
| Richard McCollum ARKANSAS RUSHING Raheim Sanders AJ Green Isaiah Augustave Rashod Dubinion Dominique Johnson KJ Jefferson Jacolby Criswell TEAM Totals: PASSING KJ Jefferson Jacolby Criswell Totals: RECEIVING Andrew Armstrong Jaedon Wilson | 2 Att. 15 4 3 3 5 1 1 36 Comp. 18 2 20 No. 5 3 | 2 Gain 53 22 20 15 14 24 0 148 4tt. 23 2 5 Yds 78 83 | 34 Lost 11 0 0 0 0 13 0 19 43 Int 0 0 0 0 YAC 12 75 | 34,33 Net 42 20 15 14 11 0 -19 105 Yds 246 28 274 TD 1 1 | 2 0 0 1 0 3 TDs 3 1 4 Long 29 65 | 14 9 8 7 7 17 0 0 17 Long 65 14 | 2.8 5.5 5.0 5.0 4.7 2.2 0.0 -19.0 2.9 Sack 1 0 |
| Richard McCollum ARKANSAS RUSHING Raheim Sanders AJ Green Isaiah Augustave Rashod Dubinion Dominique Johnson KJ Jefferson Jacolby Criswell TEAM Totals: PASSING KJ Jefferson Jacolby Criswell Totals: RECEIVING Andrew Armstrong Jaedon Wilson Isaac TeSlaa Luke Hasz Isaiah Sategna Raheim Sanders | 2 Att. 15 4 3 3 5 1 1 36 Comp. 18 2 20 No. 5 3 3 2 2 2 2 2 | 2 Gain 53 22 20 15 14 24 0 0 148 Att. 23 25 Yds 78 83 66 19 14 -4 | 34 Lost 11 0 0 0 0 13 0 0 19 43 Int 0 0 0 0 75 10 2 5 4 | 34,33 Net 42 22 20 15 14 11 0 -19 105 Yds 246 28 274 TD 1 1 1 0 0 0 0 | 2 0 0 1 0 3 3 TDs 3 1 4 Long 29 65 31 14 13 0 | 14 9 8 7 7 17 0 0 17 Long 65 14 | 2.8 5.5 5.0 5.0 4.7 2.2 0.0 -19.0 2.9 Sack 1 0 |
| Richard McCollum ARKANSAS RUSHING Raheim Sanders AJ Green Isaiah Augustave Rashod Dubinion Dominique Johnson KJ Jefferson Jacolby Criswell TEAM Totals: PASSING KJ Jefferson Jacolby Criswell Totals: RECEIVING Andrew Armstrong Jaedon Wilson Isaac TeSlaa Luke Hasz Isaiah Sategna Raheim Sanders Davion Dozier Tyrone Broden | 2 Att. 15 4 3 3 5 1 1 36 Comp. 18 2 20 No. 5 3 3 2 2 2 1 1 1 36 Comp. 18 2 10 10 10 10 10 10 10 10 10 10 | 2 Gain 53 22 20 15 14 24 0 148 Att. 23 25 Yds 78 83 66 19 14 -4 14 3 | 34 Lost 11 0 0 0 0 13 0 19 43 Int 0 0 43 Int 0 0 0 5 5 4 0 5 | 34,33 Net 42 20 15 14 11 0 -19 105 Yds 246 28 274 TD 1 1 1 0 0 0 0 1 0 0 0 1 0 0 0 0 1 1 1 1 0 0 0 0 1 0 0 0 0 0 0 0 0 0 0 0 0 0 | 2 0 0 0 3 TDs 3 1 4 Long 29 65 31 14 13 0 14 3 | 14 9 8 7 7 17 0 0 17 Long 65 14 | 2.8 5.5 5.0 5.0 4.7 2.2 0.0 -19.0 2.9 Sack 1 0 |
| Richard McCollum ARKANSAS RUSHING Raheim Sanders AJ Green Isaiah Augustave Rashod Dubinion Dominique Johnson KJ Jefferson Jacolby Criswell TEAM Totals: PASSING KJ Jefferson Jacolby Criswell Totals: RECEIVING Andrew Armstrong Jaedon Wilson Isaac TeSlaa Luke Hasz Isaiah Sategna Raheim Sanders Davion Dozier | 2 Att. 15 4 3 3 5 1 1 36 Comp. 18 2 20 No. 5 3 3 2 2 2 1 | 2 Gain 53 22 20 15 14 24 0 148 Att. 23 25 Yds 78 83 66 19 14 -4 14 -4 14 | 34 Lost 11 0 0 0 0 13 0 0 19 43 Int 0 0 0 0 0 0 YAC 12 75 10 2 5 4 0 | 34,33 Net 42 22 20 15 14 11 0 -19 105 Yds 246 28 274 TD 1 1 1 0 0 0 0 1 | 2 0 0 0 1 0 3 3 TDs 3 1 4 Long 29 65 31 14 13 0 14 | 14 9 8 7 7 17 0 0 17 Long 65 14 | 2.8 5.5 5.0 5.0 4.7 2.2 0.0 -19.0 2.9 Sack 1 0 |
| Richard McCollum ARKANSAS RUSHING Raheim Sanders AJ Green Isaiah Augustave Rashod Dubinion Dominique Johnson KJ Jefferson Jacolby Criswell TEAM Totals: PASSING KJ Jefferson Jacolby Criswell Totals: RECEIVING Andrew Armstrong Jaedon Wilson Isaac TeSlaa Luke Hasz Isaiah Sategna Raheim Sanders Davion Dozier Tyrone Broden Rashod Dubinion | 2 Att. 15 4 3 3 5 1 1 36 Comp. 18 2 20 No. 5 3 3 2 2 2 1 1 1 1 1 1 1 1 1 1 1 1 1 | 2 Gain 53 22 20 15 14 24 0 148 Att. 23 25 Yds 78 83 66 19 14 -4 14 3 1 | 34 Lost 11 0 0 0 13 0 19 43 Int 0 0 0 43 Int 12 75 10 2 5 4 0 5 5 5 | 34,33 Net 42 20 15 14 11 0 -19 105 Yds 246 28 274 TD 1 1 1 0 0 0 0 1 0 0 0 0 0 0 0 0 0 1 0 0 0 0 0 0 0 0 0 0 0 0 0 | 2 0 0 0 3 TDs 3 1 4 Long 29 65 31 14 13 0 14 3 1 | 14 9 8 7 7 17 0 0 17 Long 65 14 | 2.8 5.5 5.0 5.0 4.7 2.2 0.0 -19.0 2.9 Sack 1 0 |

GAME 2 ||| KENT STATE

| Kent State (0-2) | |
|----------------------|--|
| RV/RV Arkansas (2-0) | |

\$*.*///....\$*.*////....\$*.*////....\$*.*////....\$*.**

SCORING SUMMARY

| | 1st | 2nd | 3rd | 4th | Final |
|------------|-----|-----|-----|-----|-------|
| Kent State | 3 | 3 | 0 | 0 | 6 |
| Arkansas | 7 | 7 | 7 | 7 | 28 |

QTR. TEAM SCORING PLAY

| 1st | KSU | A.Glass 48 yd FG, 11-51, 06:52 |
|-----|-----|--|
| | ARK | A.Grier 25 yd interception return (C.Little kick), 00:08 |
| 2nd | KSU | A.Glass 38 yd FG, 10-52, 05:48 |
| | ARK | A.Armstrong 5 yd pass from K.Jefferson (C.Little kick), 8-75, 04:09 |
| 3rd | ARK | R.Dubinion 1 yd rush (C.Little kick), 12-91, 06:28 |
| 4th | ARK | A.Armstrong 9 yd pass from K.Jefferson (C.Little kick), 15-73, 07:54 |
| | | |

TEAM STATISTICS

| | KENT STATE | ARKANSAS |
|----------------------------|------------|----------|
| FIRST DOWNS | 14 | 19 |
| RUSHES-YARDS (NET) | | |
| PASSING YDS (NET) | | |
| Passes Comp-Att-Int | | |
| TOTAL OFFENSE PLAYS-YARDS | | |
| Fumble Returns-Yards | 0-0 | 0-0 |
| Punt Returns-Yards | 0-0 | 1-8 |
| Kickoff Returns-Yards | 0-0 | |
| Interception Returns-Yards | 0-0 | |
| Punts (Number-Avg) | 5-36.4 | |
| Fumbles-Lost | 0-0 | 1-0 |
| Penalties-Yards | 5-39 | |
| Possession Time | | |
| Third-Down Conversions | | |
| Fourth-Down Conversions | 0-1 | |
| Red-Zone Scores-Chances | 1-2 | |
| Sacks By: Number-Yards | | |



LB JAHEIM THOMAS stuffed the stat sheet in the home opener with a career-high 12 tackles and 1.5 sacks as part of the Razorbacks' seven sacks in the win.

| September 9, 2023 | Fayetteville, Ark. |
|-------------------|--------------------|
|-------------------|--------------------|

Donald W. Reynolds Razorback Stadium | Time: 3 p.m. | Attendance: 73,173 TV: SECN > Dave Neal (PBP), Derek Mason (Analyst), Taylor Davis (Sideline)

| KE | NT. | STA | ATE |
|----|-----|-----|-----|
| | | | |

| KENT STATE | | | | | | | |
|-------------------|-------|------|------|-------|------|------|------|
| RUSHING | Att. | Gain | Lost | Net | TD | Long | Avg. |
| Gavin Garcia | 18 | 73 | 5 | 68 | 0 | 15 | 3.8 |
| Xavier Williams | 2 | 3 | 0 | 3 | 0 | 3 | 1.5 |
| Jaylen Thomas | 5 | 5 | 4 | 1 | 0 | 4 | 0.2 |
| Michael Alaimo | 11 | 4 | 50 | -46 | 0 | 2 | -4.2 |
| Totals: | 36 | 85 | 59 | 26 | 0 | 15 | 0.7 |
| PASSING | Comp | Att. | Int | Yds | TDs | Long | Sack |
| | Comp. | | 1 | | | Long | |
| Michael Alaimo | 11 | 17 | I | 174 | 0 | 36 | 7 |
| RECEIVING | No. | Yds | YAC | TD | Long | | |
| Trell Harris | 4 | 78 | 28 | 0 | 36 | | |
| Justin Holmes | 4 | 49 | 39 | 0 | 13 | | |
| Luke Floriea | 2 | 14 | 4 | 0 | 8 | | |
| Chrishon McCray | 1 | 33 | 28 | 0 | 33 | | |
| Totals: | 11 | 174 | 99 | 0 | 36 | | |
| PUNTING | No. | Yds | Avg. | Long | 120 | ТВ | |
| Josh Smith | 5 | 182 | 36.4 | 41 | 2 | 0 | |
| J0311 3111111 | J | 102 | 30.4 | 41 | L | 0 | |
| FIELD GOALS | Made | Att. | Long | Kicks | | | |
| Andrew Glass | 2 | 2 | 48 | 48,38 | | | |
| ARKANSAS | | | | | | | |
| RUSHING | Att. | Gain | Lost | Net | TD | Long | Avg. |
| AJ Green | 15 | 84 | 2 | 82 | 0 | 23 | 5.5 |
| KJ Jefferson | 13 | 63 | 15 | 48 | 0 | 18 | 3.7 |
| Rashod Dubinion | 10 | 36 | 2 | 34 | 1 | 9 | 3.4 |
| Dominique Johnson | 7 | 15 | 7 | 8 | 0 | 4 | 1.1 |
| Totals: | 45 | 198 | 26 | 172 | 1 | 23 | 3.8 |
| PASSING | Comp. | Att. | Int | Yds | TDs | Long | Sack |
| KJ Jefferson | 13 | 19 | 0 | 136 | 2 | 36 | 2 |
| | | | | | | | |
| RECEIVING | No. | Yds | YAC | TD | Long | | |
| Andrew Armstrong | 4 | 21 | 13 | 2 | 9 | | |
| Isaac TeSlaa | 3 | 51 | 10 | 0 | 36 | | |
| Luke Hasz | 3 | 26 | 7 | 0 | 10 | | |
| Jaedon Wilson | 2 | 31 | 9 | 0 | 31 | | |
| AJ Green | 1 | 7 | 13 | 0 | 7 | | |
| Totals: | 13 | 136 | 52 | 2 | 36 | | |
| PUNTING | No. | Yds | Avg. | Long | 120 | ТВ | |
| Max Fletcher | 3 | 134 | 44.7 | 47 | 1 | 0 | |
| FIELD GOALS | Made | Att. | Long | Kicks | | | |

GAME 3 ||| BYU

| BYU (3-0) | 5 |
|----------------------|---|
| RV/RV Arkansas (2-1) | |

SCORING SUMMARY

| | 1st | 2nd | 3rd | 4th | - Final |
|----------|-----|-----|-----|-----|------------|
| BYU | 14 | 7 | 10 | 7 | 38 |
| Arkansas | 14 | 10 | 7 | 0 | 31 |

QTR. TEAM SCORING PLAY

- 1st ARK A.Green 55 yd rush (C.Little kick), 4-75, 01:39
- ARK I.Sategna 88 yd punt return (C.Little kick), 01:48
- BYU D.Smith 37 yd pass from P.Kingston (#44 W.Ferrin kick), 2-53, 00:52
- BYU L.Martin 45 yd rush (W.Ferrin kick), 1-45, 00:10
- 2nd BYU L.Martin 1 yd rush (W.Ferrin kick), 10-70, 03:20
- ARK
 L.Hasz 19 yd pass from K.Jefferson (C.Little kick), 10-70, 05:32

 ARK
 C.Little 26 yd FG, 5-36, 01:34
- 3rdARKA.Green 7 yd rush (C.Little kick), 4-53, 01:57BYUW.Ferrin 43 yd FG, 6-24, 02:31BYUP.Kingston 20 yd pass from K.Slovis (W.Ferrin kick), 1-20, 00:10
- 4th BYU C.Roberts 7 yd pass from K.Slovis (W.Ferrin kick), 9-69, 04:46

TEAM STATISTICS

| | BYU | ARKANSAS |
|----------------------------|---------|----------|
| FIRST DOWNS | 17 | 21 |
| RUSHES-YARDS (NET) | | |
| PASSING YDS (NET) | | |
| Passes Comp-Att-Int | 14-26-0 | |
| TOTAL OFFENSE PLAYS-YARDS | | |
| Fumble Returns-Yards | 1-0 | |
| Punt Returns-Yards | | |
| Kickoff Returns-Yards | 2-56 | 3-49 |
| Interception Returns-Yards | 1-24 | 0-0 |
| Punts (Number-Avg) | 7-45.4 | 6-39.8 |
| Fumbles-Lost | | 2-1 |
| Penalties-Yards | | |
| Possession Time | | |
| Third-Down Conversions | | |
| Fourth-Down Conversions | 0-0 | |
| Red-Zone Scores-Chances | | |
| Sacks By: Number-Yards | | |



WR ISAIAH SATEGNA returned a punt 88 yards for a touchdown in the first quarter for his first career TD.

| September 16, 2023 | Fayetteville, Ark. |
|--------------------|--------------------|
|--------------------|--------------------|

Donald W. Reynolds Razorback Stadium | Time: 6:30 p.m. | Attendance: 74,821 TV: ESPN2 > Brian Custer (PBP), Rod Gilmore (Analyst), Lauren Sisler (Sideline)

| | SLEI (FDF), | KOU OIIII | UIE (Alla | iyst), Laui | ell sisiei | (Sideline | :) |
|--------------------------------|-----------------|-------------------|---------------------|-------------------|------------|----------------|------|
| BYU | | | | | | | |
| RUSHING | Att. | Gain | Lost | Net | TD | Long | Avg. |
| LJ Martin | 23 | 92 | 15 | 77 | 2 | 45 | 3.3 |
| Deion Smith | 2 | 5 | 0 | 5 | 0 | 5 | 2.5 |
| Parker Kingston | 1 | 3 | 0 | 3 | 0 | 3 | 3.0 |
| Kody Epps | 1 | 2 | 0 | 2 | 0 | 2 | 2.0 |
| Kedon Slovis | 4 | 8 | 18 | -10 | 0 | 8 | -2.5 |
| Totals: | 31 | 110 | 33 | 77 | 2 | 45 | 2.5 |
| PASSING | Comp. | Att. | Int | Yds | TDs | Long | Sack |
| Kedon Slovis | 13 | 25 | 0 | 167 | 2 | 37 | 3 |
| Parker Kingston | 1 | 1 | 0 | 37 | 1 | 37 | 0 |
| Totals: | 14 | 26 | 0 | 204 | 3 | 37 | 3 |
| RECEIVING | No. | Yds | YAC | TD | Long | | |
| Isaac Rex | 4 | 57 | 35 | 0 | 26 | | |
| Parker Kingston | 3 | 46 | 34 | 1 | 20 | | |
| Chase Roberts | 2 | 12 | 5 | 1 | 7 | | |
| LJ Martin | 2 | 11 | 17 | 0 | 11 | | |
| Keelan Marion | 1 | 37 | 8 | 0 | 37 | | |
| Deion Smith | 1 | 37 | 7 | 1 | 37 | | |
| Mata'ava Ta'ase | 1 | 4 | 5 | 0 | 4 | | |
| Totals: | 14 | 204 | 111 | 3 | 37 | | |
| PUNTING | No. | Yds | Avg. | Long | 120 | ТВ | |
| Ryan Rehkow | 7 | 318 | 45.4 | 54 | 1 | 0 | |
| FIELD GOALS | Made | Att. | Long | Kicks | | | |
| Will Ferrin | 1 | 2 | 43 | 43,x50 | | | |
| | | | | , | | | |
| ARKANSAS | | | | | | | |
| RUSHING | Att. | Gain | Lost | Net | TD | Long | Avg. |
| AJ Green | 9 | 89 | 3 | 86 | 2 | 55 | 9.6 |
| Rashod Dubinion | 13 | 47 | 0 | 47 | 0 | 15 | 3.6 |
| KJ Jefferson | 13 | 40 | 19 | 21 | 0 | 19 | 1.6 |
| Dominique Johnson | 2 | 14 | 0 | 14 | 0 | 13 | 7.0 |
| Tyrone Broden | 1 | 9 | 0 | 9 | 0 | 9 | 9.0 |
| Isaac TeSlaa | 1 | 0 | 0 | 0 | 0 | 0 | 0.0 |
| Totals: | 39 | 199 | 22 | 177 | 2 | 55 | 4.5 |
| PASSING | Comp. | Att. | Int | Yds | TDs | Long | Sack |
| KJ Jefferson | 24 | 35 | 1 | 247 | 1 | 30 | 4 |
| RECEIVING | No. | Yds | YAC | TD | Long | | |
| Andrew Armstrong | 9 | 98 | 41 | 0 | 21 | | |
| Luke Hasz | 4 | 78 | 15 | 1 | 30 | | |
| Isaac TeSlaa | 4 | 26 | 21 | 0 | 15 | | |
| Jaedon Wilson | 2 | 16 | 3 | 0 | 13 | | |
| Tvrone Broden | 1 | 10 | 2 | 0 | 12 | | |
| AJ Green | 1 | 7 | 6 | 0 | 7 | | |
| Rashod Dubinion | 1 | 7 | 3 | 0 | 7 | | |
| Isaiah Sategna | 1 | 5 | 0 | 0 | 5 | | |
| Dominique Johnson | 1 | -2 | 3 | 0 | 0 | | |
| Totals: | 24 | 247 | 94 | 1 | 30 | | |
| DUNTING | N - | Vd- | A | l on- | 120 | TD | |
| PUNTING Max Fletcher | No. 6 | Yds 239 | Avg. 39.8 | Long 54 | 120 1 | TB 0 | |
| | | | | | | | |
| FIELD GOALS | Made | Att. | Long | Kicks | | | |
| Cam Little | 1 | 2 | 26 | 26,x49 | | | |

GAME 4 ||| at LSU

September 23, 2023 | Baton Rouge, La.

| NR/RV Arkansas (2-2, 0-1) | |
|---------------------------|--|
| 12/13 LSU (3-1, 1-0) | |

N 1977 ANN 1977 ANN 1977 ANN 1977 ANN 1977 ANN 19

SCORING SUMMARY

| | 1st | 2nd | 3rd | 4th | Final |
|----------|-----|-----|-----|-----|-------|
| Arkansas | 3 | 10 | 3 | 15 | 31 |
| LSU | 0 | 10 | 14 | 10 | 34 |

QTR. TEAM SCORING PLAY

| 1st | ARK | C.Little 23 | yd FG, 12-51, 0 | 06:53 |
|-----|-----|-------------|-----------------|-------|
|-----|-----|-------------|-----------------|-------|

- 2nd ARK C.Little 23 yd FG, 12-75, 06:51
 - LSU D.Ramos 24 yd FG, 8-68, 02:31
 - ARK T.Broden 19 yd pass from K.Jefferson (C.Little kick), 8-75, 03:14
- LSU B.Thomas Jr. 49 yd pass from J.Daniels (D.Ramos kick), 3-75, 00:18 3rd LSU B.Thomas Jr. 49 yd pass from J.Daniels (D.Ramos kick), 3-75, 01:00
- ARK C.Little 40 yd FG, 15-53, 08:16 LSU M.Nabers 8 yd pass from J.Daniels (D.Ramos kick), 9-75, 04:04
- 4th ARK L.Hasz 59 yd pass from K.Jefferson (L.Hasz pass from K.Jefferson), 6-75, 02:29 LSU M.Nabers 20 yd pass from J.Daniels (D.Ramos kick), 10-75, 04:28
 - ARK L.Hasz 11 yd pass from K.Jefferson (C.Little kick), 10-75, 04:37
 - LSU D.Ramos 20 yd FG, 9-72, 05:01

TEAM STATISTICS

| | ARKANSAS | LSU |
|---------------------------------|----------|--------|
| FIRST DOWNS | | 26 |
| RUSHES-YARDS (NET) | | |
| PASSING YDS (NET) | | |
| Passes Comp-Att-Int | | |
| TOTAL OFFENSE PLAYS-YARDS | | |
| Fumble Returns-Yards | 0-0 | 0-0 |
| Punt Returns-Yards | 0-0 | 0-0 |
| Kickoff Returns-Yards | | |
| Interception Returns-Yards | 1-15 | |
| Punts (Number-Avg) | | 2-38.0 |
| Fumbles-Lost | | 0-0 |
| Fumbles-Lost Penalties-Yards | | |
| Possession Time | | |
| Third-Down Conversions | 8-13 | 6-10 |
| Fourth-Down Conversions | | 0-0 |
| Red-Zone Scores-Chances | 5-5 | 4-4 |
| Sacks By: Number-Yards | | 4-27 |



TE LUKE HASZ became the first Arkansas tight end to go over 100 yards receiving in a game since Hunter Henry in 2015. Hasz's two TD, 100-yard effort was the first by a Razorback freshman since 2012.

Damian Ramos

| | | | | | | | line) |
|--------------------------|-----------------|------------------|---------------------|-------------------|-----------------|-------------------|-------|
| ARKANSAS RUSHING | Att. | Gain | Lost | Net | TD | Long | Avg. |
| Rashod Dubinion | ALL. 15 | 84 | LUSI 6 | 78 | 0 | Long 15 | 5.2 |
| KJ Jefferson | 15 | 75 | 27 | 48 | 0 | 25 | 3.0 |
| Max Fletcher | 1 | 8 | 0 | 8 | 0 | 8 | 8.0 |
| Dominique Johnson | 2 | 3 | 0 | 3 | 0 | 2 | 1.5 |
| AJ Green | 3 | 0 | 0 | 0 | 0 | 0 | 0.0 |
| Totals: | 37 | 170 | 33 | 137 | 0 | 25 | 3.7 |
| PASSING | Comp. | Att. | Int | Yds | TDs | Long | Sack |
| KJ Jefferson | 21 | 31 | 2 | 289 | 3 | 59 | 4 |
| RECEIVING | No. | Yds | YAC | TD | Long | | |
| Luke Hasz | 6 | 116 | 43 | 2 | 59 | | |
| Andrew Armstrong | 6 | 76 | 31 | 0 | 22 | | |
| Rashod Dubinion | 3 | 35 | 37 | 0 | 26 | | |
| Tyrone Broden | 3 | 31 | 2 | 1 | 19 | | |
| Isaac TeSlaa | 3 | 31 | 4 | 0 | 17 | | |
| Totals: | 21 | 289 | 117 | 3 | 59 | | |
| PUNTING | No. | Yds | Avg. | Long | 120 | ТВ | |
| Max Fletcher | 1 | 53 | 53.0 | 53 | 1 | 0 | |
| FIELD GOALS | Made | Att. | Long | Kicks | | | |
| Cam Little | 3 | 3 | 40 | 23,23,4 | 0 | | |
| LSU | | | | | | | |
| RUSHING | Att. | Gain | Lost | Net | TD | Long | Avg. |
| Logan Diggs | 14 | 97 | 0 | 97 | 0 | 21 | 6.9 |
| Josh Williams | 1 | 41 | 0 | 41 | 0 | 41 | 41.0 |
| Jayden Daniels | 10 | 45 | 9 | 36 | 0 | 12 | 3.6 |
| Kaleb Jackson | 2 | 12 | 0 | 12 | 0 | 8 | 6.0 |
| John Emery Jr. | 2 | 3 | 0 | 3 | 0 | 3 | 1.5 |
| Totals: | 29 | 198 | 9 | 189 | 0 | 41 | 6.5 |
| PASSING | Comp. | Att. | Int | Yds | TDs | Long | Sack |
| Jayden Daniels | 20 | 29 | 1 | 320 | 4 | 49 | 2 |
| RECEIVING | No. | Yds | YAC | TD | Long | | |
| Malik Nabers | 8 | 130 | 19 | 2 | 36 | | |
| Brian Thomas Jr. | 5 | 133 | 38 | 2 | 49 | | |
| Mason Taylor | 3 | 33 | 27 | 0 | 20 | | |
| Aaron Anderson | 2 | 14 | 9 | 0 | 9 | | |
| Josh Williams | 1 | 7 | 8 | 0 | 7 | | |
| Logan Diggs Totals: | 1 20 | 3 320 | 4 105 | 0 4 | 3 49 | | |
| | | | | | | | |
| PUNTING Jay Bramblett | No. 2 | Yds 76 | Avg. 38.0 | Long 40 | 120 0 | TB 1 | |
| , | | | | | | | |
| FIELD GOALS | Made | Att. | Long | Kicks | | | |

24

2

2

24,20

TEAM **STATISTICS**

| | ARK | OPF |
|---------------------------------|--------------|--------------|
| Scoring | 146 | 91 |
| Points per game | 36.5 | 22.8 |
| Points Off Turnovers | 38 | 7 |
| First Downs | 86 | 75 |
| Rushing | 37 | 20 |
| Passing | 42 | 42 |
| Penalty | 7 | 13 |
| Rushing Yardage | 591 | 356 |
| Yards gained rushing | 715 | 492 |
| Yards lost rushing | 124 | 136 |
| Rushing attempts | 157 | 126 |
| Average per rush | 3.8 | 2.8 |
| Average per game | 147.8 | 89.0 |
| TDs Rushing | 6 | 3 |
| Passing Yardage | 946 | 925 |
| Comp-Att-Int | 78-110-3 | 70-112-6 |
| Average per pass | 8.6 | 8.3 |
| Average per catch | 12.1 | 13.2 |
| Average per game | 236.5 | 231.3 |
| TDs Passing | 10 | 7 |
| Total offense | 1537 | 1281 |
| Total plays | 267 | 238 |
| Average per play | 5.8 | 5.4 |
| Average per game | 384.3 | 320.3 |
| Kick returns: #-Yards | 7-156 | 4-93 |
| Punt returns: #-Yards | 6-154 | 4-12 |
| Int returns: #-Yards | 6-141 | 3-24 |
| Kick return average | 22.3 | 23.3 |
| Punt return average | 25.7 | 3.0 |
| Int return average | 23.5 | 8.0 |
| Fumbles-Lost | 7-1 | 3-2 |
| Penalties-Yards | 36-314 | 20-165 |
| Average per game | 78.5 | 41.3 |
| Punts-Yards | 15-671 | 19-798 |
| | 44.7 | 42.0 |
| Average per punt | 44.7 | 42.0 |
| Net punt average Kickoffs-Yards | 25-1607 | 20-1242 |
| Average per kick | 64.3 | 62.1 |
| Net kick average | 40.0 | 40.6 |
| 5 | 32:46 | 27:14 |
| Time of possession / game | | |
| 3rd-down conversion | 25/53 | 18/50 |
| 3rd-down pct | 47% | 36% |
| 4rd-down conversion | 5/7 | 1/3 |
| 4rd-down pct | 71% | 33% |
| Sacks by-Yards | 14-88 | 11-80 |
| Misc Yards | 0 | (|
| Touchdowns scored | 19 | 10 |
| Field goals - attempts | 4-5 | 7-8 |
| On-Side kicks | 0-0 | 0-0 |
| Red-zone scores | (16-17) 94% | (12-14) 86% |
| Red-zone touchdowns | (12-17) 71% | (6-14) 43% |
| PAT-attempts | (18-18) 100% | (10-10) 100% |
| 2-point conversion-attempts | (1-1) 100% | (0-0) 0% |
| Attendance | 192391 | 99648 |
| Games / Avg per game | 3/64130 | 1/99648 |
| | | |

Score by Periods

| Team | 1st | 2nd | 3rd | 4th | ОТ | тот |
|-----------|-----|-----|-----|-----|----|-----|
| Arkansas | 45 | 41 | 24 | 36 | 0 | 146 |
| Opponents | 20 | 20 | 31 | 20 | 0 | 91 |

ARKANSAS GAME-BY-GAME STATISTICS

| | | R | lushi | ng | | I | Recei | ving | I | Pas | sing | | | Kio | k Re | tur | ns | Pu | nt Re | tur | ns | tot |
|------------|---------------|-----|-------|----|----|-----|-------|------|----|-------------|------|----|----|-----|------|-----|----|-----|-------|-----|----|------|
| Date | Opponent | no. | yds | td | lg | no. | yds | td | lg | cmp-att-int | yds | td | lg | no. | yds | td | lg | no. | yds | td | lg | off |
| 09/02/2023 | Western Caro. | 36 | 105 | 3 | 17 | 20 | 274 | 4 | 65 | 20-25-0 | 274 | 4 | 65 | 2 | 46 | 0 | 28 | 2 | 51 | 0 | 39 | 379 |
| 09/09/2023 | Kent St. | 45 | 172 | 1 | 23 | 13 | 136 | 2 | 36 | 13-19-0 | 136 | 2 | 36 | 1 | 17 | 0 | 17 | 1 | 8 | 0 | 8 | 308 |
| 09/16/2023 | BYU | 39 | 177 | 2 | 55 | 24 | 247 | 1 | 30 | 24-35-1 | 247 | 1 | 30 | 3 | 74 | 0 | 29 | 3 | 95 | 1 | 88 | 424 |
| 09/23/2023 | at LSU | 37 | 137 | 0 | 25 | 21 | 289 | 3 | 59 | 21-31-2 | 289 | 3 | 59 | 1 | 19 | 0 | 19 | 0 | 0 | 0 | 0 | 426 |
| Arkansas | | 157 | 591 | 6 | 55 | 78 | 946 | 10 | 65 | 78-110-3 | 946 | 10 | 65 | 7 | 156 | 0 | 29 | 6 | 154 | 1 | 88 | 1537 |
| Opponents | | 126 | 356 | 3 | 45 | 70 | 925 | 7 | 49 | 70-112-6 | 925 | 7 | 49 | 4 | 93 | 0 | 46 | 4 | 12 | 0 | 7 | 1281 |

Arkansas Averages

| Games | Avg/ rush | Avg/ catch | Pass effic | KR avg | PR avg | All purpose avg/game | Total offense avg/game |
|-------|-----------|------------|------------|--------|--------|----------------------|------------------------|
| 4 | 3.8 | 12.1 | 167.7 | 22.3 | 25.7 | 497.0 | 384.3 |

| | | | Т | ackle | S | Sacks | Fu | mble | Pass | Defe | nse | blkd | PAT a | ttemp | ots | | off | |
|------------|---------------|-----|-----|-------|----------|--------|------|--------|---------|------|------|------|-------|-------|-----|-----|-----|-----|
| Date | Opponent | ua | a | total | tfl-yds | no-yds | ff 1 | fr-yds | int-yds | qbh | brup | kick | kick | rush | rcv | saf | t/o | pts |
| 09/02/2023 | Western Caro. | 36 | 36 | 72 | 10.0-50 | 2-11 | 1 | 1-0 | 4-101 | 1 | 2 | 0 | 8-8 | 0 | 0 | 0 | 28 | 56 |
| 09/09/2023 | Kent St. | 21 | 44 | 65 | 11.0-59 | 7-50 | 0 | 0-0 | 1-25 | 1 | 2 | 0 | 4-4 | 0 | 0 | 0 | 7 | 28 |
| 09/16/2023 | BYU | 33 | 22 | 55 | 9.0-33 | 3-18 | 2 | 1-1 | 0-0 | 4 | 5 | 0 | 4-4 | 0 | 0 | 0 | 3 | 31 |
| 09/23/2023 | at LSU | 24 | 36 | 60 | 2.0-9 | 2-9 | 0 | 0-0 | 1-15 | 1 | 2 | 0 | 2-2 | 0 | 1 | 0 | 0 | 31 |
| Arkansas | | 114 | 138 | 252 | 32.0-151 | 14-88 | 3 | 2-1 | 6-141 | 7 | 11 | 0 | 18-18 | 0 | 1 | 0 | 38 | 146 |
| Opponents | i | 119 | 192 | 311 | 22.0-117 | 11-80 | 5 | 1-0 | 3-24 | 6 | 8 | 0 | 10-10 | 0 | 0 | 0 | 7 | 91 |

| | | | | | Punt | ing | | | | | Field | l Goa | ls | | Kic | koffs | | |
|------------|---------------|-----|-----|------|------|--------|----|----|-----|-----|--------|-------|------|-----|------|-------|----|----|
| Date | Opponent | no. | yds | avg | long | blkd t | :b | fc | 50+ | i20 | md-att | long | blkd | no. | yds | avg | tb | ob |
| 09/02/2023 | Western Caro. | 5 | 245 | 49.0 | 52 | 0 | 0 | 2 | 3 | 2 | 0-0 | 0 | 0 | 8 | 513 | 64.1 | 6 | 0 |
| 09/09/2023 | Kent St. | 3 | 134 | 44.7 | 47 | 0 | 0 | 3 | 0 | 1 | 0-0 | 0 | 0 | 5 | 325 | 65.0 | 5 | 0 |
| 09/16/2023 | BYU | 6 | 239 | 39.8 | 54 | 0 | 0 | 2 | 2 | 1 | 1-2 | 26 | 0 | 5 | 314 | 62.8 | 3 | 0 |
| 09/23/2023 | at LSU | 1 | 53 | 53.0 | 53 | 0 | 0 | 1 | 1 | 1 | 3-3 | 40 | 0 | 7 | 455 | 65.0 | 7 | 0 |
| Arkansas | | 15 | 671 | 44.7 | 54 | 0 | 0 | 8 | 6 | 5 | 4-5 | 40 | 0 | 25 | 1607 | 64.3 | 21 | 0 |
| Opponents | i | 19 | 798 | 42.0 | 54 | 0 | 1 | 7 | 5 | 5 | 7-8 | 48 | 0 | 20 | 1242 | 62.1 | 11 | 0 |

OPPONENT GAME-BY-GAME STATISTICS

| | | F | Rushi | ng | | I | Recei | ving | I | Pas | sing | | | Kic | k Retu | irns | Pu | nt Re | turns | tot |
|------------|---------------|-----|-------|----|----|-----|-------|------|----|-------------|------|----|----|-----|--------|------|-----|-------|-------|-------|
| Date | Opponent | no. | yds | td | lg | no. | yds | td | lg | cmp-att-int | yds | td | lg | no. | yds to | d Ig | no. | yds | td l | g ofi |
| 09/02/2023 | Western Caro. | 30 | 64 | 1 | 22 | 25 | 227 | 0 | 40 | 25-40-4 | 227 | 0 | 40 | 2 | 37 (|) 20 | 2 | 1 | 0 1 | . 291 |
| 09/09/2023 | Kent St. | 36 | 26 | 0 | 15 | 11 | 174 | 0 | 36 | 11-17-1 | 174 | 0 | 36 | 0 | 0 0 | 0 0 | 0 | 0 | 0 (| 200 |
| 09/16/2023 | BYU | 31 | 77 | 2 | 45 | 14 | 204 | 3 | 37 | 14-26-0 | 204 | 3 | 37 | 2 | 56 0 |) 46 | 2 | 11 | 0 | 281 |
| 09/23/2023 | at LSU | 29 | 189 | 0 | 41 | 20 | 320 | 4 | 49 | 20-29-1 | 320 | 4 | 49 | 0 | 0 0 |) 0 | 0 | 0 | 0 (| 509 |
| Opponents | | 126 | 356 | 3 | 45 | 70 | 925 | 7 | 49 | 70-112-6 | 925 | 7 | 49 | 4 | 93 C | 46 | 4 | 12 | 0 7 | 1281 |
| Arkansas | | 157 | 591 | 6 | 55 | 78 | 946 | 10 | 65 | 78-110-3 | 946 | 10 | 65 | 7 | 156 0 | 29 | 6 | 154 | 1 88 | 1537 |

Opponents Averages

| Games | Avg/ rush | Avg/ catch | Pass effic | KR avg | PR avg | All purpose avg/game | Total offense avg/game |
|-------|-----------|------------|------------|--------|--------|----------------------|------------------------|
| 4 | 2.8 | 13.2 | 141.8 | 23.3 | 3.0 | 352.5 | 320.3 |

| | | | T | ackle | s | Sacks | Fu | mble | Pass | Defe | nse | blkd | PAT a | ttemp | ots | | off | |
|------------|---------------|-----|-----|-------|----------|--------|----|--------|---------|------|------|------|-------|-------|-----|-----|-----|-----|
| Date | Opponent | ua | а | total | tfl-yds | no-yds | ff | fr-yds | int-yds | qbh | brup | kick | kick | rush | rcv | saf | t/o | pts |
| 09/02/2023 | Western Caro. | 31 | 40 | 71 | 4.0-28 | 1-13 | 1 | 0-0 | 0-0 | 1 | 1 | 0 | 1-1 | 0 | 0 | 0 | 0 | 13 |
| 09/09/2023 | Kent St. | 27 | 50 | 77 | 6.0-26 | 2-15 | 0 | 0-0 | 0-0 | 0 | 1 | 0 | 0-0 | 0 | 0 | 0 | 0 | 6 |
| 09/16/2023 | BYU | 31 | 50 | 81 | 6.0-30 | 4-25 | 2 | 1-0 | 1-24 | 1 | 3 | 0 | 5-5 | 0 | 0 | 0 | 7 | 38 |
| 09/23/2023 | at LSU | 30 | 52 | 82 | 6.0-33 | 4-27 | 2 | 0-0 | 2-0 | 4 | 3 | 0 | 4-4 | 0 | 0 | 0 | 0 | 34 |
| Opponents | ; | 119 | 192 | 311 | 22.0-117 | 11-80 | 5 | 1-0 | 3-24 | 6 | 8 | 0 | 10-10 | 0 | 0 | 0 | 7 | 91 |
| Arkansas | | 114 | 138 | 252 | 32.0-151 | 14-88 | 3 | 2-1 | 6-141 | 7 | 11 | 0 | 18-18 | 0 | 1 | 0 | 38 | 146 |

| | | | | | Punt | ing | | | | Field | d Goa | ls | | Kic | koffs | | |
|------------|---------------|-----|-----|------|------|---------|----|-----|-----|--------|-------|------|-----|------|-------|----|----|
| Date | Opponent | no. | yds | avg | long | blkd tb | fc | 50+ | i20 | md-att | long | blkd | no. | yds | avg | tb | ob |
| 09/02/2023 | Western Caro. | 5 | 222 | 44.4 | 52 | 0 0 | 2 | 2 | 2 | 2-2 | 34 | 0 | 3 | 192 | 64.0 | 1 | 0 |
| 09/09/2023 | Kent St. | 5 | 182 | 36.4 | 41 | 0 0 | 3 | 0 | 2 | 2-2 | 48 | 0 | 3 | 195 | 65.0 | 2 | 0 |
| 09/16/2023 | BYU | 7 | 318 | 45.4 | 54 | 0 0 | 2 | 3 | 1 | 1-2 | 43 | 0 | 7 | 452 | 64.6 | 4 | 0 |
| 09/23/2023 | at LSU | 2 | 76 | 38.0 | 40 | 0 1 | 0 | 0 | 0 | 2-2 | 24 | 0 | 7 | 403 | 57.6 | 4 | 0 |
| Opponents | 6 | 19 | 798 | 42.0 | 54 | 0 1 | 7 | 5 | 5 | 7-8 | 48 | 0 | 20 | 1242 | 62.1 | 11 | 0 |
| Arkansas | | 15 | 671 | 44.7 | 54 | 0 0 | 8 | 6 | 5 | 4-5 | 40 | 0 | 25 | 1607 | 64.3 | 21 | 0 |

TEAM COMPARISON GAME-BY-GAME STATISTICS

| | | | First D | owns | | Rushing | Passing | | Total Offense | Return | Turn- |
|---------------|--------|---------|---------|---------|------|-------------------|---------------------|-----------|---------------------|-----------|-------|
| Opponent | Score | Total | Rush | Pass | Pen | Number-Yards | Comp-AttInt | Yards | Plays-Yards | Yards | Overs |
| Western Caro. | 56-13 | 21/18 | 8/3 | 12/10 | 1/5 | 36-105 / 30-64 | 20-25-0 / 25-40-4 | 274 / 227 | 61-379 / 70-291 | 198 / 38 | 0/5 |
| Kent St. | 28-6 | 19/14 | 11/4 | 6/8 | 2/2 | 45-172 / 36-26 | 13-19-0 / 11-17-1 | 136 / 174 | 64-308 / 53-200 | 50 / 0 | 0/1 |
| BYU | 31-38 | 21/17 | 9/4 | 11/10 | 1/3 | 39-177 / 31-77 | 24-35-1 / 14-26-0 | 247 / 204 | 74-424 / 57-281 | 170/91 | 2/1 |
| LSU | 31-34 | 25/26 | 9/9 | 13/14 | 3/3 | 37-137 / 29-189 | 21-31-2 / 20-29-1 | 289 / 320 | 68-426 / 58-509 | 34 / 0 | 2/1 |
| Totals | 146-91 | 86 / 75 | 37 / 20 | 42 / 42 | 7/13 | 157-591 / 126-356 | 78-110-3 / 70-112-6 | 946 / 925 | 267-1537 / 238-1281 | 452 / 129 | 4/8 |

| | 3rd Down | 4th Down | Time of | TOP | Avg | Avg | Avg | Punting | Penalties | |
|---------------|---------------|------------|-----------------|--------|-----------|------------|-----------|-------------------|---------------------|---------|
| Opponents | Conversion | Conversion | Possession | Margin | Yds/Rush | Yds/Pass | Yds/Play | Number-Avg | Number-Yards | Sacks |
| Western Caro. | 6-13 / 4-15 | 2-2 / 1-2 | 29:17 / 30:43 | -01:26 | 2.9/2.1 | 11.0 / 5.7 | 6.2 / 4.2 | 5-49.0 / 5-44.4 | 7-86.0 / 3-30.0 | 2/1 |
| Kent St. | 9-14 / 4-12 | 1-2 / 0-1 | 32:16 / 27:44 | 04:32 | 3.8 / 0.7 | 7.2 / 10.2 | 4.8 / 3.8 | 3-44.7 / 5-36.4 | 4-34.0 / 5-39.0 | 7/2 |
| BYU | 2-13 / 4-13 | 1-2 / 0-0 | 35:10 / 24:50 | 10:20 | 4.5 / 2.5 | 7.1/7.8 | 5.7 / 4.9 | 6-39.8 / 7-45.4 | 14-125.0 / 7-45.0 | 3/4 |
| LSU | 8-13 / 6-10 | 1-1/0-0 | 34:22 / 25:38 | 08:44 | 3.7 / 6.5 | 9.3 / 11.0 | 6.3 / 8.8 | 1-53.0 / 2-38.0 | 11-69.0 / 5-51.0 | 2/4 |
| Totals | 25-53 / 18-50 | 5-7 / 1-3 | 131:05 / 108:55 | 22:10 | 3.8 / 2.8 | 8.6 / 8.3 | 5.8 / 5.4 | 15-44.7 / 19-42.0 | 36-314.0 / 20-165.0 | 14 / 11 |

Note: Game totals are displayed in the format TEAM/OPPONENT for each category

ARKANSAS INDIVIDUAL STATISTICS

| Rushing | Rushing | | | | | | | | | | | | | |
|-------------------|---------|-----|------|------|-----|-------|----|----|-------|--|--|--|--|--|
| Player | gp | att | gain | loss | net | avg | td | lg | avg/g | | | | | |
| AJ Green | 4 | 31 | 195 | 5 | 190 | 6.1 | 2 | 55 | 47.5 | | | | | |
| Rashod Dubinion | 4 | 41 | 182 | 8 | 174 | 4.2 | 1 | 15 | 43.5 | | | | | |
| KJ Jefferson | 4 | 47 | 202 | 74 | 128 | 2.7 | 1 | 25 | 32.0 | | | | | |
| Raheim Sanders | 1 | 15 | 53 | 11 | 42 | 2.8 | 2 | 14 | 42.0 | | | | | |
| Dominique Johnson | 4 | 14 | 46 | 7 | 39 | 2.8 | 0 | 13 | 9.8 | | | | | |
| Isaiah Augustave | 4 | 4 | 20 | 0 | 20 | 5.0 | 0 | 8 | 5.0 | | | | | |
| Tyrone Broden | 4 | 1 | 9 | 0 | 9 | 9.0 | 0 | 9 | 2.3 | | | | | |
| Max Fletcher | 4 | 1 | 8 | 0 | 8 | 8.0 | 0 | 8 | 2.0 | | | | | |
| Team | 4 | 1 | 0 | 19 | -19 | -19.0 | 0 | 0 | -4.8 | | | | | |
| Total | 4 | 157 | 715 | 124 | 591 | 3.8 | 6 | 55 | 147.8 | | | | | |
| Opponents | 4 | 126 | 492 | 136 | 356 | 2.8 | 3 | 45 | 89.0 | | | | | |

Passing

| Player | gp | effic | comp-att-int | pct | yds | td | lg | avg/g |
|------------------|----|-------|--------------|-------|-----|----|----|-------|
| KJ Jefferson | 4 | 163.7 | 76-108-3 | 70.4 | 918 | 9 | 65 | 229.5 |
| Jacolby Criswell | 1 | 382.6 | 2-2-0 | 100.0 | 28 | 1 | 14 | 28.0 |
| Total | 4 | 167.7 | 78-110-3 | 70.9 | 946 | 10 | 65 | 236.5 |
| Opponents | 4 | 141.8 | 70-112-6 | 62.5 | 925 | 7 | 49 | 231.3 |

| Receiving | | | | | | | |
|-------------------|----|-----|-----|------|----|----|-------|
| Player | gp | no. | yds | avg | td | lg | avg/g |
| Andrew Armstrong | 4 | 24 | 273 | 11.4 | 3 | 29 | 68.3 |
| Luke Hasz | 4 | 15 | 239 | 15.9 | 3 | 59 | 59.8 |
| Isaac TeSlaa | 4 | 13 | 174 | 13.4 | 1 | 36 | 43.5 |
| Jaedon Wilson | 4 | 7 | 130 | 18.6 | 1 | 65 | 32.5 |
| Tyrone Broden | 4 | 5 | 46 | 9.2 | 1 | 19 | 11.5 |
| Rashod Dubinion | 4 | 5 | 43 | 8.6 | 0 | 26 | 10.8 |
| Isaiah Sategna | 4 | 3 | 19 | 6.3 | 0 | 13 | 4.8 |
| AJ Green | 4 | 2 | 14 | 7.0 | 0 | 7 | 3.5 |
| Raheim Sanders | 1 | 2 | -4 | -2.0 | 0 | 0 | -4.0 |
| Dominique Johnson | 4 | 1 | -2 | -2.0 | 0 | 0 | -0.5 |
| Davion Dozier | 1 | 1 | 14 | 14.0 | 1 | 14 | 14.0 |
| Total | 4 | 78 | 946 | 12.1 | 10 | 65 | 236.5 |
| Opponents | 4 | 70 | 925 | 13.2 | 7 | 49 | 231.3 |

ARKANSAS INDIVIDUAL STATISTICS

| Scoring | | | | | | | | | | | | |
|------------------|----|-----|-------|------|-----|------|-----|-----|-----|--|--|--|
| | | | PAT | | | | | | | | | |
| Player | td | fg | kick | rush | rcv | pass | dxp | saf | pts | | | |
| Cam Little | - | 4-5 | 18-18 | - | - | - | - | - | 30 | | | |
| Luke Hasz | 3 | - | - | - | 1 | - | - | - | 20 | | | |
| Andrew Armstrong | 3 | - | - | - | - | - | - | - | 18 | | | |
| AJ Green | 2 | - | - | - | - | - | - | - | 12 | | | |
| Raheim Sanders | 2 | - | - | - | - | - | - | - | 12 | | | |
| KJ Jefferson | 1 | - | - | - | - | 1 | - | - | 6 | | | |
| Tyrone Broden | 1 | - | - | - | - | - | - | - | 6 | | | |
| Antonio Grier | 1 | - | - | - | - | - | - | - | 6 | | | |
| lsaac TeSlaa | 1 | - | - | - | - | - | - | - | 6 | | | |
| Jaedon Wilson | 1 | - | - | - | - | - | - | - | 6 | | | |
| Rashod Dubinion | 1 | - | - | - | - | - | - | - | 6 | | | |
| Isaiah Sategna | 1 | - | - | - | - | - | - | - | 6 | | | |
| Davion Dozier | 1 | - | - | - | - | - | - | - | 6 | | | |
| Brad Spence | 1 | - | - | - | - | - | - | - | 6 | | | |
| Total | 19 | 4-5 | 18-18 | 0 | 1 | 1 | 0 | 0 | 146 | | | |
| Opponents | 10 | 7-8 | 10-10 | 0 | 0 | 0 | 0 | 0 | 91 | | | |

| | Total Offense | | | | | | | | | | | | | |
|-----|-------------------|---|-------|------|------|-------|-------|--|--|--|--|--|--|--|
| | Player | g | plays | rush | pass | total | avg/g | | | | | | | |
| s | KJ Jefferson | 4 | 155 | 128 | 918 | 1046 | 261.5 | | | | | | | |
|) | AJ Green | 4 | 31 | 190 | 0 | 190 | 47.5 | | | | | | | |
|) C | Rashod Dubinion | 4 | 41 | 174 | 0 | 174 | 43.5 | | | | | | | |
| 3 | Raheim Sanders | 1 | 15 | 42 | 0 | 42 | 42.0 | | | | | | | |
| 2 | Dominique Johnson | 4 | 14 | 39 | 0 | 39 | 9.8 | | | | | | | |
| 2 | Jacolby Criswell | 1 | 3 | 0 | 28 | 28 | 28.0 | | | | | | | |
| 5 | Isaiah Augustave | 4 | 4 | 20 | 0 | 20 | 5.0 | | | | | | | |
| 5 | Tyrone Broden | 4 | 1 | 9 | 0 | 9 | 2.3 | | | | | | | |
| 5 | Max Fletcher | 4 | 1 | 8 | 0 | 8 | 2.0 | | | | | | | |
| 5 | Team | 4 | 0 | -19 | 0 | -19 | -4.8 | | | | | | | |
| 5 | Total | 4 | 267 | 591 | 946 | 1537 | 384.3 | | | | | | | |
| 5 | Opponents | 4 | 238 | 356 | 925 | 1281 | 320.3 | | | | | | | |
| - | | | | | | | | | | | | | | |

Punting

| Player | no. | yds | avg | lg | tb | fc | i20 | 50+ | blk |
|--------------|-----|-----|------|----|----|----|-----|-----|-----|
| Max Fletcher | 15 | 671 | 44.7 | 54 | 0 | 8 | 5 | 6 | 0 |
| Total | 15 | 671 | 44.7 | 54 | 0 | 8 | 5 | 6 | 0 |
| Opponents | 19 | 798 | 42.0 | 54 | 1 | 7 | 5 | 5 | 0 |

Field Goals

| Player | fg | pct. | 01-19 | 20-29 | 30-39 | 40-49 | 50-99 | lg blk |
|------------|-----|------|-------|-------|-------|-------|-------|--------|
| Cam Little | 4-5 | 80.0 | 0-0 | 3-3 | 0-0 | 1-2 | 0-0 | 40 0 |
| Opponents | 7-8 | 87.5 | 0-0 | 2-2 | 3-3 | 2-2 | 0-1 | 48 0 |

| Kickoffs | | | | | | | | |
|------------|-----|------|------|----|----|------|------|------|
| Player | no. | yds | avg | tb | ob | retn | net | ydIn |
| Cam Little | 23 | 1477 | 64.2 | 19 | 0 | | | |
| Blake Ford | 2 | 130 | 65.0 | 2 | 0 | | | |
| Total | 25 | 1607 | 64.3 | 21 | 0 | 4 | 40 | 25 |
| Opponents | 20 | 1242 | 62.1 | 11 | 0 | 8 | 40.6 | 24 |

FG Sequence

| Team Name | Arkansas | Opponents |
|---------------|----------------|-----------|
| BYU | (26),49 | (43),50 |
| LSU | (23),(23),(40) | (24),(20) |
| Western Caro. | | (34),(33) |
| Kent St. | | (48),(38) |

| | | | | GAM | IE-BY | -GAN | IE O | FFEI | NSIV | ΈLI | NE S | SNA | S |
|--------------------|-------|-----|------|-----|-------|------|------|------|------|-----|------|-----|-----|
| Player | Total | WCU | KENT | BYU | LSU | TAMU | MISS | ALA | MSU | FLA | AUB | FIU | MIZ |
| Beaux Limmer | 270 | 55 | 65 | 79 | 71 | | | | | | | | |
| Patrick Kutas | 267 | 55 | 65 | 76 | 71 | | | | | | | | |
| Josh Braun | 251 | 55 | 46 | 79 | 71 | | | | | | | | |
| Brady Latham | 215 | - | 65 | 79 | 71 | | | | | | | | |
| Andrew Chamblee | 169 | 49 | 42 | 72 | 17 | | | | | | | | |
| Devon Manuel | 108 | 31 | 23 | - | 54 | | | | | | | | |
| Ty'Kieast Crawford | 75 | 55 | 20 | 0 | 0 | | | | | | | | |
| E'Marion Harris | 17 | 7 | - | 10 | - | | | | | | | | |
| Amaury Wiggins | 8 | 8 | - | - | - | | | | | | | | |
| Josh Street | 7 | 7 | - | 0 | 0 | | | | | | | | |



All Purpose

| Player | g | rush | rcv | pr | kr | ir | total | avg/g |
|-------------------|---|------|-----|-----|-----|-----|-------|-------|
| Isaiah Sategna | 4 | 0 | 19 | 154 | 156 | 0 | 329 | 82.3 |
| Andrew Armstrong | 4 | 0 | 273 | 0 | 0 | 0 | 273 | 68.3 |
| Luke Hasz | 4 | 0 | 239 | 0 | 0 | 0 | 239 | 59.8 |
| Rashod Dubinion | 4 | 174 | 43 | 0 | 0 | 0 | 217 | 54.3 |
| AJ Green | 4 | 190 | 14 | 0 | 0 | 0 | 204 | 51.0 |
| Isaac TeSlaa | 4 | 0 | 174 | 0 | 0 | 0 | 174 | 43.5 |
| Jaedon Wilson | 4 | 0 | 130 | 0 | 0 | 0 | 130 | 32.5 |
| KJ Jefferson | 4 | 128 | 0 | 0 | 0 | 0 | 128 | 32.0 |
| Brad Spence | 4 | 0 | 0 | 0 | 0 | 85 | 85 | 21.3 |
| Tyrone Broden | 4 | 9 | 46 | 0 | 0 | 0 | 55 | 13.8 |
| Raheim Sanders | 1 | 42 | -4 | 0 | 0 | 0 | 38 | 38.0 |
| Dominique Johnson | 4 | 39 | -2 | 0 | 0 | 0 | 37 | 9.3 |
| Dwight McGlothern | 4 | 0 | 0 | 0 | 0 | 31 | 31 | 7.8 |
| Antonio Grier | 3 | 0 | 0 | 0 | 0 | 25 | 25 | 8.3 |
| Isaiah Augustave | 4 | 20 | 0 | 0 | 0 | 0 | 20 | 5.0 |
| Davion Dozier | 1 | 0 | 14 | 0 | 0 | 0 | 14 | 14.0 |
| Max Fletcher | 4 | 8 | 0 | 0 | 0 | 0 | 8 | 2.0 |
| Team | 4 | -19 | 0 | 0 | 0 | 0 | -19 | -4.8 |
| Total | 4 | 591 | 946 | 154 | 156 | 141 | 1988 | 497.0 |
| Opponents | 4 | 356 | 925 | 12 | 93 | 24 | 1410 | 352.5 |

| Punt Returns | | | | | | | | | | | |
|----------------|-----|-----|------|----|----|--|--|--|--|--|--|
| Player | no. | yds | avg | td | lg | | | | | | |
| Isaiah Sategna | 6 | 154 | 25.7 | 1 | 88 | | | | | | |
| Total | 6 | 154 | 25.7 | 1 | 88 | | | | | | |
| Opponents | 4 | 12 | 3.0 | 0 | 7 | | | | | | |

Interceptions

| Player | no. | yds | avg | td | lg |
|-------------------|-----|-----|------|----|----|
| Dwight McGlothern | 2 | 31 | 15.5 | 0 | 16 |
| Hudson Clark | 1 | 0 | 0.0 | 0 | 0 |
| Antonio Grier | 1 | 25 | 25.0 | 1 | 25 |
| Jayden Johnson | 1 | 0 | 0.0 | 0 | 0 |
| Brad Spence | 1 | 85 | 85.0 | 1 | 85 |
| Total | 6 | 141 | 23.5 | 2 | 85 |
| Opponents | 3 | 24 | 8.0 | 0 | 24 |

Kick Returns

| Player | no. | yds | avg | td | lg |
|----------------|-----|-----|------|----|----|
| Isaiah Sategna | 7 | 156 | 22.3 | 0 | 29 |
| Total | 7 | 156 | 22.3 | 0 | 29 |
| Opponents | 4 | 93 | 23.3 | 0 | 46 |

Fumble Returns

| Player | no. | yds | avg | td | lg |
|--------------|-----|-----|-----|----|----|
| Hudson Clark | 1 | 1 | 1.0 | 0 | 1 |
| TJ Metcalf | 1 | 0 | 0.0 | 0 | 0 |
| Total | 2 | 1 | 0.5 | 0 | 1 |
| Opponents | 1 | 0 | 0.0 | 0 | 0 |

ARKANSAS DEFENSIVE STATISTICS

| | | | | Та | ckles | | Sacks | Pass | defen | se | Fumbl | es | blkd | |
|----|--------------------|----|-----|-----|-------|---------|--------|---------|-------|-----|--------|----|--------|----|
| ## | Player | gp | ua | a | tot | tfl/yds | no-yds | int-yds | brup | qbh | fr-yds | ff | kick s | af |
| 28 | Jaheim Thomas | 4 | 16 | 27 | 43 | 5-20 | 3-12 | | 1 | 1 | | | | |
| 27 | Chris Paul Jr. | 4 | 10 | 15 | 25 | 2.5-12 | 1-6 | | | | | | | |
| 8 | Jayden Johnson | 4 | 9 | 9 | 18 | 0.5-0 | | 1-0 | | | | 1 | | |
| 13 | Alfahiym Walcott | 4 | 10 | 6 | 16 | | | | 1 | | | | | |
| 5 | Cameron Ball | 4 | 2 | 11 | 13 | 0.5-0 | 0.5-0 | | | | | | | |
| 17 | Hudson Clark | 4 | 9 | 4 | 13 | 1-5 | | 1-0 | 1 | | 1-1 | | | |
| 9 | Taurean Carter | 4 | 3 | 9 | 12 | 2-5 | 1-4 | | | 1 | | | | |
| 40 | Landon Jackson | 4 | 7 | 4 | 11 | 6-42 | 2-24 | | | | | | | • |
| 15 | Jaheim Singletary | 4 | 6 | 4 | 10 | 0.5-1 | | | 3 | | | | | |
| 50 | Eric Gregory | 4 | 2 | 5 | 7 | 0.5-1 | | | | 3 | | | | |
| 1 | Lorando Johnson | 4 | 3 | 4 | 7 | 1-7 | | | 1 | | | | | |
| 93 | Keivie Rose | 4 | 4 | 3 | 7 | 3-22 | 2.5-21 | | | | | | | |
| 2 | Dwight McGlothern | 4 | 7 | | 7 | 1-4 | | 2-31 | 1 | | | 1 | | |
| 22 | Brad Spence | 4 | 2 | 4 | 6 | | | 1-85 | | | | | | |
| 11 | Jaylon Braxton | 4 | 3 | 2 | 5 | | | | 3 | | | | | |
| 7 | Trajan Jeffcoat | 3 | 3 | 2 | 5 | 4-16 | 1.5-9 | | | | | | | |
| 18 | TJ Metcalf | 4 | 5 | | 5 | | | | | | 1-0 | | | |
| 6 | John Morgan III | 4 | 2 | 2 | 4 | 2-12 | 2-12 | | | | | 1 | | |
| 58 | Jashaud Stewart | 2 | 2 | 2 | 4 | 1-3 | | | | 2 | | | | |
| 94 | Jon Hill | 1 | | 4 | 4 | | | | | | | | | |
| 36 | Jordan Crook | 4 | 1 | 2 | 3 | | | | | | | | | |
| 3 | Antonio Grier | 3 | 1 | 2 | 3 | | | 1-25 | | | | | | |
| 10 | Anthony Booker Jr. | 3 | 1 | 2 | 3 | 1.5-1 | 0.5-0 | | | | | | | |
| 21 | Jaylen Lewis | 1 | | 2 | 2 | | | | | | | | | |
| 56 | Zach Williams | 4 | | 2 | 2 | | | | | | | | | |
| 41 | Kyle Thompson | 1 | | 2 | 2 | | | | | | | | | |
| 0 | Nico Davillier | 4 | | 2 | 2 | | | | | | | | | |
| 25 | Kee'yon Stewart | 2 | 1 | 1 | 2 | | | | | | | | | |
| 95 | lan Geffrard | 2 | | 2 | 2 | | | | | | | | | |
| 35 | Mani Powell | 3 | 1 | 1 | 2 | | | | | | | | | |
| 24 | LaDarrius Bishop | 4 | | 1 | 1 | | | | | | | | | |
| 33 | Dylan Hasz | 4 | | 1 | 1 | | | | | | | | | |
| 75 | Patrick Kutas | 3 | 1 | | 1 | | | | | | | | | |
| 0 | AJ Green | 4 | 1 | | 1 | | | | | | | | | |
| 97 | Quincy Rhodes Jr. | 1 | 1 | | 1 | | | | | | | | | |
| 48 | Eli Stein | 4 | | 1 | 1 | | | | | | | | | |
| 17 | Tyrone Broden | 4 | 1 | | 1 | | | | | | | | | |
| | Totals | 4 | 114 | 138 | 252 | 32-151 | 14-88 | 6-141 | 11 | 7 | 2-1 | 3 | 0 | 0 |
| | Opponents | 4 | 119 | 192 | 311 | 22-117 | 11-80 | 3-24 | 8 | 6 | 1-0 | 5 | 0 | 0 |

ARKANSAS INDIVIDUAL GAME HIGHS

| RUSHES | 16 | KJ Jefferson at LSU (09/23/2023) |
|---------------------|------|--|
| YARDS RUSHING | 86 | AJ Green vs BYU (09/16/2023) |
| TD RUSHES | 2 | AJ Green vs BYU (09/16/2023) |
| | 2 | Raheim Sanders vs Western Caro. (09/02/2023) |
| LONG RUSH | 55 | AJ Green vs BYU (09/16/2023) |
| PASS ATTEMPTS | 35 | KJ Jefferson vs BYU (09/16/2023) |
| PASS COMPLETIONS | 24 | KJ Jefferson vs BYU (09/16/2023) |
| YARDS PASSING | 289 | KJ Jefferson at LSU (09/23/2023) |
| TD PASSES | 3 | KJ Jefferson at LSU (09/23/2023) |
| | 3 | KJ Jefferson vs Western Caro. (09/02/2023) |
| LONG PASS | 65 | KJ Jefferson vs Western Caro. (09/02/2023) |
| RECEPTIONS | 9 | Andrew Armstrong vs BYU (09/16/2023) |
| YARDS RECEIVING | 116 | Luke Hasz at LSU (09/23/2023) |
| TD RECEPTIONS | 2 | Luke Hasz at LSU (09/23/2023) |
| | 2 | Andrew Armstrong vs Kent St. (09/09/2023) |
| LONG RECEPTION | 65 | Jaedon Wilson vs Western Caro. (09/02/2023) |
| PUNTS | 6 | Max Fletcher vs BYU (09/16/2023) |
| PUNTING AVG | 53.0 | Max Fletcher at LSU (09/23/2023) |
| LONG PUNT | 54 | Max Fletcher vs BYU (09/16/2023) |
| PUNTS INSIDE 20 | 2 | Max Fletcher vs Western Caro. (09/02/2023) |
| LONG PUNT RETURN | 88 | Isaiah Sategna vs BYU (09/16/2023) |
| LONG KICKOFF RETURN | 29 | Isaiah Sategna vs BYU (09/16/2023) |
| TACKLES | 13 | Jaheim Thomas at LSU (09/23/2023) |
| SACKS | 1.5 | Jaheim Thomas vs Kent St. (09/09/2023) |
| | 1.5 | Trajan Jeffcoat vs Kent St. (09/09/2023) |
| TACKLES FOR LOSS | 3 | Landon Jackson vs BYU (09/16/2023) |
| | | |

ARKANSAS TEAM GAME HIGHS

| 45 | Kent St. (09/09/2023) |
|------|---|
| 177 | BYU (09/16/2023) |
| 4.5 | BYU (09/16/2023) |
| 3 | Western Caro. (09/02/2023) |
| 35 | BYU (09/16/2023) |
| 24 | BYU (09/16/2023) |
| 289 | at LSU (09/23/2023) |
| 11.0 | Western Caro. (09/02/2023) |
| 4 | Western Caro. (09/02/2023) |
| 74 | BYU (09/16/2023) |
| 426 | at LSU (09/23/2023) |
| 6.3 | at LSU (09/23/2023) |
| 56 | Western Caro. (09/02/2023) |
| 7 | Kent St. (09/09/2023) |
| 25 | at LSU (09/23/2023) |
| 14 | BYU (09/16/2023) |
| 125 | BYU (09/16/2023) |
| 2 | at LSU (09/23/2023) |
| 2 | BYU (09/16/2023) |
| 6 | BYU (09/16/2023) |
| 53.0 | at LSU (09/23/2023) |
| 54 | BYU (09/16/2023) |
| 2 | Western Caro. (09/02/2023) |
| 88 | BYU (09/16/2023) |
| | 4.5 3 35 24 289 11.0 4 74 426 6.3 56 7 7 25 14 125 2 2 2 2 6 53.0 54 2 |

OPPONENT INDIVIDUAL GAME HIGHS

| RUSHES | 23 | LJ Martin vs BYU (09/16/2023) |
|---------------------|-----|--|
| YARDS RUSHING | 97 | Logan Diggs at LSU (09/23/2023) |
| TD RUSHES | 2 | LJ Martin vs BYU (09/16/2023) |
| LONG RUSH | 45 | LJ Martin vs BYU (09/16/2023) |
| PASS ATTEMPTS | 29 | Jayden Daniels at LSU (09/23/2023) |
| PASS COMPLETIONS | 20 | Jayden Daniels at LSU (09/23/2023) |
| YARDS PASSING | 320 | Jayden Daniels at LSU (09/23/2023) |
| TD PASSES | 4 | Jayden Daniels at LSU (09/23/2023) |
| LONG PASS | 49 | Jayden Daniels at LSU (09/23/2023) |
| RECEPTIONS | 8 | Malik Nabers at LSU (09/23/2023) |
| YARDS RECEIVING | 133 | Brian Thomas Jr. at LSU (09/23/2023) |
| TD RECEPTIONS | 2 | Malik Nabers at LSU (09/23/2023) |
| | 2 | Brian Thomas Jr. at LSU (09/23/2023) |
| LONG RECEPTION | 49 | Brian Thomas Jr. at LSU (09/23/2023) |
| FIELD GOALS | 2 | Damian Ramos at LSU (09/23/2023) |
| | 2 | Andrew Glass vs Kent St. (09/09/2023) |
| | 2 | Richard McCollum vs Western Caro. (09/02/2023) |
| LONG FIELD GOALS | 48 | |
| PUNTS | | Ryan Rehkow vs BYU (09/16/2023) |
| PUNTING AVG | | Ryan Rehkow vs BYU (09/16/2023) |
| LONG PUNT | 54 | Ryan Rehkow vs BYU (09/16/2023) |
| PUNTS INSIDE 20 | 2 | Josh Smith vs Kent St. (09/09/2023) |
| | 2 | Stephen Brantley vs Western Caro. (09/02/2023) |
| LONG PUNT RETURN | 7 | Hobbs Nyberg vs BYU (09/16/2023) |
| LONG KICKOFF RETURN | 46 | |
| TACKLES | 12 | Major Burns at LSU (09/23/2023) |
| | 12 | Greg Penn III at LSU (09/23/2023) |
| SACKS | 1.5 | |
| TACKLES FOR LOSS | 2 | Eddie Heckard vs BYU (09/16/2023) |
| INTERCEPTIONS | 1 | Zy Alexander at LSU (09/23/2023) |
| | 1 | |
| | 1 | Max Tooley vs BYU (09/16/2023) |

OPPONENT TEAM GAME HIGHS

| 36 | Kent St. (09/09/2023) |
|------|--|
| 189 | at LSU (09/23/2023) |
| 6.5 | at LSU (09/23/2023) |
| 2 | BYU (09/16/2023) |
| 40 | Western Caro. (09/02/2023) |
| 25 | Western Caro. (09/02/2023) |
| 320 | at LSU (09/23/2023) |
| 11.0 | at LSU (09/23/2023) |
| 4 | at LSU (09/23/2023) |
| 70 | Western Caro. (09/02/2023) |
| 509 | at LSU (09/23/2023) |
| 8.8 | at LSU (09/23/2023) |
| 38 | BYU (09/16/2023) |
| 4 | at LSU (09/23/2023) |
| 4 | BYU (09/16/2023) |
| 26 | at LSU (09/23/2023) |
| 7 | BYU (09/16/2023) |
| 51 | at LSU (09/23/2023) |
| 5 | Western Caro. (09/02/2023) |
| 7 | BYU (09/16/2023) |
| 45.4 | BYU (09/16/2023) |
| 54 | BYU (09/16/2023) |
| 2 | Kent St. (09/09/2023) |
| 2 | Western Caro. (09/02/2023) |
| 7 | BYU (09/16/2023) |
| | 189 6.5 2 40 25 320 11.0 4 70 509 8.8 38 4 26 7 51 5 7 45.4 54 |



| Date | Opponent | | Score | Ove | rall | 1st | Qtr | 2nd | Qtr | 3rd | Qtr | 4th | Qtr | Over | time |
|------------|---------------|---|-------|-------|------|------|------|------|------|------|------|------|-------|------|------|
| 09/02/2023 | Western Caro. | W | 56-13 | 6-13 | 46.2 | 2-3 | 66.7 | 1-5 | 20.0 | 2-3 | 66.7 | 1-2 | 50.0 | 0-0 | 0.0 |
| 09/09/2023 | Kent St. | W | 28-6 | 9-14 | 64.3 | 1-3 | 33.3 | 2-3 | 66.7 | 4-5 | 80.0 | 2-3 | 66.7 | 0-0 | 0.0 |
| 09/16/2023 | BYU | L | 31-38 | 2-13 | 15.4 | 0-4 | 0.0 | 0-2 | 0.0 | 2-3 | 66.7 | 0-4 | 0.0 | 0-0 | 0.0 |
| 09/23/2023 | at LSU | L | 31-34 | 8-13 | 61.5 | 2-4 | 50.0 | 2-3 | 66.7 | 1-3 | 33.3 | 3-3 | 100.0 | 0-0 | 0.0 |
| Arkansas | | | | 25-53 | 47.2 | 5-14 | 35.7 | 5-13 | 38.5 | 9-14 | 64.3 | 6-12 | 50.0 | 0-0 | 0.0 |
| | Opponents | | | 18-50 | 36.0 | 4-15 | 26.7 | 4-11 | 36.4 | 1-8 | 12.5 | 9-16 | 56.3 | 0-0 | 0.0 |

ARKANSAS 4TH-DOWN CONVERSIONS

| Date | Opponent | | Score | Ov | erall | 1st | Qtr | 2n | d Qtr | 3rc | d Qtr | 4 t | h Qtr | Over | time |
|------------|---------------|---|-------|-----|-------|-----|-----|-----|-------|-----|-------|------------|-------|------|------|
| 09/02/2023 | Western Caro. | W | 56-13 | 2-2 | 100.0 | 0-0 | 0.0 | 2-2 | 100.0 | 0-0 | 0.0 | 0-0 | 0.0 | 0-0 | 0.0 |
| 09/09/2023 | Kent St. | W | 28-6 | 1-2 | 50.0 | 0-0 | 0.0 | 0-0 | 0.0 | 0-1 | 0.0 | 1-1 | 100.0 | 0-0 | 0.0 |
| 09/16/2023 | BYU | L | 31-38 | 1-2 | 50.0 | 0-0 | 0.0 | 0-0 | 0.0 | 0-1 | 0.0 | 1-1 | 100.0 | 0-0 | 0.0 |
| 09/23/2023 | at LSU | L | 31-34 | 1-1 | 100.0 | 0-0 | 0.0 | 0-0 | 0.0 | 1-1 | 100.0 | 0-0 | 0.0 | 0-0 | 0.0 |
| | Arkansas | | | 5-7 | 71.4 | 0-0 | 0.0 | 2-2 | 100.0 | 1-3 | 33.3 | 2-2 | 100.0 | 0-0 | 0.0 |
| | Opponents | | | 1-3 | 33.3 | 0-0 | 0.0 | 0-0 | 0.0 | 1-2 | 50.0 | 0-1 | 0.0 | 0-0 | 0.0 |

| | ARKANSAS TIME OF POSSESSION | | | | | | | | | | | | |
|------------|-----------------------------|---|-------|---------|---------|---------|---------|---------|----------|--|--|--|--|
| Date | Opponent | | Score | Overall | 1st Qtr | 2nd Qtr | 3rd Qtr | 4th Qtr | Overtime | | | | |
| 09/02/2023 | Western Caro. | W | 56-13 | 29:17 | 06:37 | 09:48 | 06:35 | 06:17 | 00:00 | | | | |
| 09/09/2023 | Kent St. | W | 28-6 | 32:16 | 03:25 | 06:31 | 08:21 | 13:59 | 00:00 | | | | |
| 09/16/2023 | BYU | L | 31-38 | 35:10 | 09:40 | 09:04 | 08:10 | 08:16 | 00:00 | | | | |
| 09/23/2023 | at LSU | L | 31-34 | 34:22 | 08:20 | 10:35 | 08:16 | 07:11 | 00:00 | | | | |
| | Arkansas | | Total | 131:05 | 28:02 | 35:58 | 31:22 | 35:43 | 00:00 | | | | |
| | | | Avg. | 32:46 | 07:01 | 08:59 | 07:51 | 08:56 | 00:00 | | | | |
| | Opponents | | Total | 108:55 | 26:18 | 29:42 | 20:28 | 32:27 | 00:00 | | | | |
| | | | Avg. | 27:14 | 06:34 | 07:25 | 05:07 | 08:07 | 00:00 | | | | |

ARKANSAS PASSING GAME-BY-GAME STATISTICS

| #1 KJ Jefferson | Comp | At | t Ir | nt | Pct | Yards | TD | Long | Sacked | Effic. |
|---------------------|------|------|------|-----|-------|-------|-----|--------|--------|--------|
| Western Caro. | 18 | 23 | 3 | 0 | 78.3 | 246 | 3 | 65 | 1-13 | 211.1 |
| Kent St. | 13 | 19 |) | 0 | 68.4 | 136 | 2 | 36 | 2-15 | 163.3 |
| BYU | 24 | 35 | 5 | 1 | 68.6 | 247 | 1 | 30 | 4-19 | 131.6 |
| LSU | 21 | 31 | L | 2 | 67.7 | 289 | 3 | 59 | 4-27 | 165.1 |
| Totals | 76 | 108 | 8 | 3 | 70.4 | 918 | 9 | 65 | 11-74 | 163.7 |
| #6 Jacolby Criswell | 0 | Comp | Att | Int | Pct | Yard | s T | D Long | Sacked | Effic. |
| Western Caro. | | 2 | 2 | 0 | 100.0 | 28 | 3 | 1 14 | 0-0 | 382.6 |
| Totals | | 2 | 2 | 0 | 100.0 | 28 | 3 | 1 14 | 0-0 | 382.6 |

ARKANSAS RUSHING/RECEIVING GAME-BY-GAME STATISTICS

| Player | No-Yds/TD | WCU | KentSt | BYU | LSU |
|-------------------|-----------|---------|---------|---------|---------|
| KJ Jefferson | 47-128/1 | 5-11/1 | 13-48/0 | 13-21/0 | 16-48/0 |
| Rashod Dubinion | 41-174/1 | 3-15/0 | 10-34/1 | 13-47/0 | 15-78/0 |
| AJ Green | 31-190/2 | 4-22/0 | 15-82/0 | 9-86/2 | 3-0/0 |
| Raheim Sanders | 15-42/2 | 15-42/2 | DNP | DNP | DNP |
| Dominique Johnson | 14-39/0 | 3-14/0 | 7-8/0 | 2-14/0 | 2-3/0 |
| Isaiah Augustave | 4-20/0 | 4-20/0 | - | - | - |
| Tyrone Broden | 1-9/0 | - | - | 1-9/0 | - |
| Max Fletcher | 1-8/0 | - | - | - | 1-8/0 |
| Isaac TeSlaa | 1-0/0 | - | - | 1-0/0 | - |
| Jacolby Criswell | 1-0/0 | 1-0/0 | DNP | DNP | DNP |

Receiving

| Player | No-Yds/TD | WCU | KentSt | BYU | LSU |
|-------------------|-----------|--------|--------|--------|---------|
| Andrew Armstrong | 24-273/3 | 5-78/1 | 4-21/2 | 9-98/0 | 6-76/0 |
| Luke Hasz | 15-239/3 | 2-19/0 | 3-26/0 | 4-78/1 | 6-116/2 |
| Isaac TeSlaa | 13-174/1 | 3-66/1 | 3-51/0 | 4-26/0 | 3-31/0 |
| Jaedon Wilson | 7-130/1 | 3-83/1 | 2-31/0 | 2-16/0 | - |
| Tyrone Broden | 5-46/1 | 1-3/0 | - | 1-12/0 | 3-31/1 |
| Rashod Dubinion | 5-43/0 | 1-1/0 | - | 1-7/0 | 3-35/0 |
| Isaiah Sategna | 3-19/0 | 2-14/0 | - | 1-5/0 | - |
| AJ Green | 2-14/0 | - | 1-7/0 | 1-7/0 | - |
| Raheim Sanders | 24/0 | 24/0 | DNP | DNP | DNP |
| Davion Dozier | 1-14/1 | 1-14/1 | DNP | DNP | DNP |
| Dominique Johnson | 12/0 | - | - | 12/0 | - |

ARKANSAS RETURNS GAME-BY-GAME STATISTICS

Punt Returns

| Player | No-Yds | WCU | KentSt | BYU | LSU |
|----------------|--------|------|--------|------|-----|
| Isaiah Sategna | 6-154 | 2-51 | 1-8 | 3-95 | - |

Kick Returns

| Player | No-Yds | wcu | KentSt | BYU | LSU |
|----------------|--------|------|--------|------|------|
| Isaiah Sategna | 7-156 | 2-46 | 1-17 | 3-74 | 1-19 |

Interceptions Returns

| Player | No-Yds | WCU | KentSt | BYU | LSU |
|-------------------|--------|------|--------|-----|------|
| Dwight McGlothern | 2-31 | 1-16 | - | - | 1-15 |
| Brad Spence | 1-85 | 1-85 | - | - | - |
| Antonio Grier | 1-25 | DNP | 1-25 | - | - |
| Jayden Johnson | 1-0 | 1-0 | - | - | - |
| Hudson Clark | 1-0 | 1-0 | - | - | - |

Fumble Returns

| Player | No-Yds | WCU | KentSt | BYU | LSU |
|--------------|--------|-----|--------|-----|-----|
| Hudson Clark | 1-1 | - | - | 1-1 | - |
| TJ Metcalf | 1-0 | 1-0 | - | - | - |

ARKANSAS TACKLES FOR LOSS GAME-BY-GAME STATISTICS

| Player | UA-A | Total | WCU | KentSt | BYU | LSU |
|--------------------|------|-------|--------|--------|--------|-------|
| Landon Jackson | 5-2 | 6.0 | 1.5-12 | 1.5-17 | 3.0-13 | - |
| Jaheim Thomas | 3-4 | 5.0 | 1.5-8 | 2.0-8 | 1.0-3 | 0.5-1 |
| Trajan Jeffcoat | 3-2 | 4.0 | DNP | 2.0-11 | 2.0-5 | - |
| Keivie Rose | 2-2 | 3.0 | 1.5-8 | 0.5-6 | - | 1.0-8 |
| Chris Paul Jr. | 1-3 | 2.5 | - | 1.0-6 | 1.5-6 | - |
| John Morgan III | 2-0 | 2.0 | - | 1.0-6 | 1.0-6 | - |
| Taurean Carter | 1-2 | 2.0 | 1.0-4 | 0.5-1 | 0.5-0 | - |
| Anthony Booker Jr. | 1-1 | 1.5 | 1.0-1 | 0.5-0 | - | DNP |
| Lorando Johnson | 1-0 | 1.0 | 1.0-7 | - | - | - |
| Dwight McGlothern | 1-0 | 1.0 | 1.0-4 | - | - | - |
| Hudson Clark | 1-0 | 1.0 | 1.0-5 | - | - | - |
| Jashaud Stewart | 1-0 | 1.0 | DNP | 1.0-3 | - | DNP |
| Cameron Ball | 0-1 | 0.5 | - | - | - | 0.5-0 |
| Jayden Johnson | 0-1 | 0.5 | - | 0.5-0 | - | - |
| Jaheim Singletary | 0-1 | 0.5 | 0.5-1 | - | - | - |
| Eric Gregory | 0-1 | 0.5 | - | 0.5-1 | - | - |

ARKANSAS SACKS GAME-BY-GAME STATISTICS

| Player | UA-A | Total | WCU | KentSt | BYU | LSU |
|--------------------|------|-------|-----|--------|-----|-------|
| Jaheim Thomas | 2-2 | 3 | - | 1.5-8 | 1-3 | 0.5-1 |
| Keivie Rose | 2-1 | 2.5 | 1-7 | 0.5-6 | - | 1-8 |
| John Morgan III | 2-0 | 2 | - | 1-6 | 1-6 | - |
| Landon Jackson | 2-0 | 2 | - | 1-15 | 1-9 | - |
| Trajan Jeffcoat | 1-1 | 1.5 | DNP | 1.5-9 | - | - |
| Taurean Carter | 1-0 | 1 | 1-4 | - | - | - |
| Chris Paul Jr. | 0-2 | 1 | - | 1-6 | - | - |
| Cameron Ball | 0-1 | 0.5 | - | - | - | 0.5-0 |
| Anthony Booker Jr. | 0-1 | 0.5 | - | 0.5-0 | - | DNP |

ARKANSAS TOTAL TACKLES GAME-BY-GAME STATISTICS

| Player | S-A | Total | wcu | KentSt | BYU | LSU |
|--------------------|-------|-------|-----|--------|-----|------|
| Jaheim Thomas | 16-27 | 43 | 4-4 | 3-9 | 7-3 | 2-11 |
| Chris Paul Jr. | 10-15 | 25 | 1-4 | 3-2 | 3-4 | 3-5 |
| Jayden Johnson | 9-9 | 18 | 4-1 | 3-5 | 1-1 | 1-2 |
| Alfahiym Walcott | 10-6 | 16 | 2-1 | 1-1 | 2-1 | 5-3 |
| Hudson Clark | 9-4 | 13 | 2-0 | 0-1 | 2-0 | 5-3 |
| Cameron Ball | 2-11 | 13 | 0-2 | 1-3 | 0-1 | 1-5 |
| Taurean Carter | 3-9 | 12 | 2-1 | 0-4 | 1-3 | 0-1 |
| Landon Jackson | 7-4 | 11 | 2-2 | 1-1 | 4-0 | 0-1 |
| Jaheim Singletary | 6-4 | 10 | 4-2 | 0-1 | - | 2-1 |
| Dwight McGlothern | 7-0 | 7 | 1-0 | - | 3-0 | 3-0 |
| Keivie Rose | 4-3 | 7 | 1-1 | 2-1 | 0-1 | 1-0 |
| Lorando Johnson | 3-4 | 7 | 2-0 | 0-1 | 0-1 | 1-2 |
| Eric Gregory | 2-5 | 7 | 1-0 | 1-2 | 0-1 | 0-2 |
| Brad Spence | 2-4 | 6 | 0-2 | 1-2 | 1-0 | - |
| TJ Metcalf | 5-0 | 5 | 4-0 | - | 1-0 | - |
| Trajan Jeffcoat | 3-2 | 5 | DNP | 1-2 | 2-0 | - |
| Jaylon Braxton | 3-2 | 5 | 2-1 | - | 1-1 | - |
| John Morgan III | 2-2 | 4 | 0-1 | 1-1 | 1-0 | - |
| Jashaud Stewart | 2-2 | 4 | DNP | 1-1 | 1-1 | DNP |
| Jon Hill | 0-4 | 4 | 0-4 | DNP | DNP | DNP |
| Antonio Grier | 1-2 | 3 | DNP | 1-2 | - | - |
| Anthony Booker Jr. | 1-2 | 3 | 1-0 | 0-1 | 0-1 | DNP |
| Jordan Crook | 1-2 | 3 | 1-1 | 0-1 | - | - |
| Kee'yon Stewart | 1-1 | 2 | DNP | 1-0 | 0-1 | DNP |
| Mani Powell | 1-1 | 2 | - | - | 1-1 | DNP |
| Nico Davillier | 0-2 | 2 | 0-1 | 0-1 | - | - |
| Jaylen Lewis | 0-2 | 2 | 0-2 | DNP | DNP | DNP |
| Kyle Thompson | 0-2 | 2 | 0-2 | DNP | DNP | DNP |
| Zach Williams | 0-2 | 2 | - | 0-2 | - | - |
| lan Geffrard | 0-2 | 2 | 0-2 | DNP | DNP | - |
| AJ Green | 1-0 | 1 | - | - | 1-0 | - |
| Tyrone Broden | 1-0 | 1 | 1-0 | - | - | - |
| Patrick Kutas | 1-0 | 1 | DNP | - | 1-0 | - |
| Quincy Rhodes Jr. | 1-0 | 1 | 1-0 | DNP | DNP | DNP |
| LaDarrius Bishop | 0-1 | 1 | 0-1 | - | - | - |
| Dylan Hasz | 0-1 | 1 | 0-1 | - | - | - |
| Eli Stein | 0-1 | 1 | - | - | 0-1 | - |

ARKANSAS FUMBLES GAME-BY-GAME STATISTICS

Fumbles

| Player | No-Lost | wcu | KentSt | BYU | LSU |
|--------------|---------|-----|--------|-----|-----|
| KJ Jefferson | 5-0 | 1-0 | - | 2-0 | 2-0 |

Fumbles Forced

| Player | Number | wcu | KentSt | BYU | LSU |
|-------------------|--------|-----|--------|-----|-----|
| Dwight McGlothern | 1 | - | - | 1 | - |
| John Morgan III | 1 | - | - | 1 | - |
| Jayden Johnson | 1 | 1 | - | - | - |

Fumbles Recovered

| Player | Number | WCU | KentSt | BYU | LSU |
|--------------|--------|-----|--------|-----|-----|
| Hudson Clark | 1 | - | - | 1 | - |
| TJ Metcalf | 1 | 1 | - | - | - |

WEEKLY MEDIA SCHEDULE: TEXAS A&M



No media availability

Noon Presser: Coach Pittman Practice Viewing

5:10 p.m. Practice Viewing



6:25 p.m.

Zoom: Student-Athletes



10:40 a.m. SEC Teleconference: Coach Pittman

2 p.m. Zoom: Coach Pittman

7 p.m. Sam Pittman Live No media availability

THUR

No media availability

RADIO AFFILIATES

Gameday vs. Texas A&M Kickoff - 11 a.m. TV - SEC Network

Postgame Presser Coach Pittman & Student-Athletes

ARKANSAS COMMUNICATIONS



KYLE PARKINSON

Associate AD/Communications Cell(479) 387-4753 Email.....kparkin@uark.edu Twitter.....@TheOtherKP



OLIVER GRIGG

| Assistant Director/Communications | | | | |
|-----------------------------------|-----------------|--|--|--|
| Cell | (479) 502-6577 | | | |
| Email | ogrigg@uark.edu | | | |
| Twitter | @Oliver_Grigg | | | |

GRACE TAFOLLA

| Assistant Director/Communications | | | | |
|-----------------------------------|-------------------|--|--|--|
| Cell | (319) 310-4576 | | | |
| Email | gtafolla@uark.edu | | | |
| Twitter | @GraceTafolla | | | |

Office: (479) 575-2751 Fax: (479) 575-7481 Favetteville Press Box: (479) 575-6622 Little Rock Press Box: (501) 663-0514 Mailing Address:

Arkansas Communications P.O. Box 7777 Fayetteville, AR 72701

Overnight/Physical Address:

University of Arkansas Arkansas Communications 350 N Razorback Road Fayetteville, AR 72701

GAME CREDENTIAL REQUESTS

All requests for media and/or photo credentials must be made online at SportsSystems.com/Arkansas. Requests should be made at least 10 days in advance. Credentials must be requested and will be granted on a game-by-game basis only. No multi-game or full season credentials will be issued.

Credentials will not be mailed. They may be picked up beginning three hours prior to kickoff at the media will call station at the base of the elevator at both Donald W. Reynolds Razorback Stadium in Fayetteville and War Memorial Stadium in Little Rock. Photo identification is required when picking up credentials

ARKANSAS FTP SITE

An FTP site is available for members of the media. For more information concerning the FTP site, contact Michelle Glover (mlglover@uark.edu).

SEC COACHES TELECONFERENCE

In conjunction with the Southeastern Conference, head coach Sam Pittman will participate each week in the league's teleconference of football coaches. The teleconferences will be conducted each Wednesday from Aug. 30 to Nov. 15 from 10 a.m. CT to 12:10 p.m. CT.

Accredited media members only may access the broadcast-quality teleconference. Callers may participate in the question-and-answer session with an individual coach or all SEC coaches. For more information and the teleconference number, contact the SEC Media Relations Office at (205) 458-3000.

SAM PITTMAN LIVE

"Sam Pittman Live," Coach Pittman's weekly radio show presented by Lindsey and Westrock Coffee Company airs on Wednesday nights starting at 7 p.m. For the 14th straight year, the one-hour radio show will be broadcast live from the Catfish Hole.

The show will be carried throughout the state of Arkansas on the Razorback Sports Network and locally in Fayetteville on 105.3 FM, 99.5, 92.1 FM and 1290 AM.

RAZORBACK FOOTBALL WITH SAM PITTMAN

"Razorback Football with Sam Pittman" is the official television coach's show of Razorback football. The one-hour show will air statewide and throughout the region on numerous television affiliates. A total of 12 shows will air throughout the season on the following stations: KATV (Sunday at 10:30 p.m.), KFSM (Sunday at 10:30 p.m.) and KNXW (Sunday at 9:30 p.m.).

The show will also be available regionally on Cox Sports Television on Wednesdays at 6 p.m. and Fox Sports Southwest on Tuesdays at 4 p.m.

| NADIO | | • |
|------------------|---------|-------|
| Batesville | KWOZ-FM | 103.3 |
| Camden | KCXY-FM | 95.3 |
| Camden | KAMD-FM | 97.1 |
| Crossett | KAGH-FM | 104.9 |
| Crossett | KAGH-AM | 800 |
| DeQueen | KDQN-FM | 92.1 |
| DeWitt | KDEW-FM | 97.3 |
| El Dorado | KMRX-FM | 96.1 |
| Fayetteville | KQSM-FM | 92.1 |
| Fayetteville | KAKS-FM | |
| Fayetteville | K237GR | 95.3 |
| Forrest City | KBFC-FM | 93.5 |
| Fort Smith | KERX-FM | 95.3 |
| Glenwood | KHGZ-FM | |
| Glenwood | KHGZ-AM | 670 |
| Hot Springs/Mena | KTTG-FM | 96.3 |
| Jonesboro | KEGI-FM | 100.5 |
| Joplin, Mo | KHST-FM | 101.7 |
| Little Rock | KABZ-FM | 103.7 |
| Magnolia | KZHE-FM | 100.5 |
| Marshall | KBCN-FM | 104.3 |
| Mena | KENA-FM | 104.1 |
| Monett, Mo | KKBL-FM | 95.9 |
| Monticello | KGPQ-FM | 99.9 |
| Morrilton | KCON-FM | |
| Mountain Home | KOMT-FM | 93.5 |
| Ozark | KDYN-FM | 96.7 |
| Ozark | KDYN-AM | 1540 |
| Searcy | KRZS-FM | |
| Texarkana | KKTK-AM | 1400 |
| Tulsa, Okla | KYAL-FM | |
| Tulsa, Okla | KYAL-AM | 1550 |
| Wynne | KWYN-FM | 92.5 |
| | | |