

Saturday, Nov. 4, 2023 • 11 a.m. CT • ESPN2 • Steve Spurrier-Florida Field at Ben Hill Griffin Stadium (88,548) • Gainesville, Fla.

ESPN2

Roy Philpott (play-by-play) Roddy Jones (analyst) Taylor McGregor (reporter)

RAZORBACK/LEARFIELD RADIO NETWORK

Chuck Barrett (play-by-play) Quinn Grovey (analyst) Geno Bell (reporter)

SIRIUS XM RADIO

Channel 387 App 977

COACHING STAFF

ON THE FIELD (Year at Arkansas)

Sam Pittman – Head Coach (4th)
Jimmy Smith – Associate Head Coach/Running Backs (4th)
Scott Fountain – Assistant Head Coach/Special Teams (4th)
Marcus Woodson – Co-Defensive Coordinator (1st)
Deke Adams – Defensive Line (2nd)
Cody Kennedy – Offensive Line (3rd)
Derek Kief – Interim Wide Receivers (1st)
Morgan Turner – Tight Ends (1st)
Deron Wilson – Secondary (1st)

IN THE BOOTH

Kenny Guiton – Interim Offensive Coordinator/QBs (3rd)
Travis Williams – Defensive Coordinator (1st)

FOUR DOWNS

3 >>>>> The Hogs have returned three interceptions for touchdowns this season, one shy of matching the program's most interceptions returned for touchdowns since 2016 (4).

12

Through eight games, the Razorback defense has recorded 12 total takeaways, including eight interceptions. Arkansas' turnover margin (+3) ranks third-best among all SEC teams this season.

62 >>>>> QB KJ Jefferson's 62 career passing touchdowns tie QB Ryan Mallett (62) for second-most by an Arkansas quarterback. He is two shy of matching QB Brandon Allen (64) for the most by a Razorback.

82

OB KJ Jefferson sits alone atop the Hogs' career touchdown responsibility list with 82 (62 passing, 20 rushing). He surpassed OB Matt Jones' mark of 77 (53 passing, 24 rushing) in nine fewer games.



ARKANSAS VS. FLORIDA



ARKANSAS RAZORBACKS (2-6, 0-5 SEC)

AP/Coaches: NR/NR

Head Coach: Sam Pittman (Pittsburg State, '86)

Career Record: 21-23 (4th season)
Record at Arkansas: Same


FLORIDA GATORS (5-3, 3-2 SEC)

AP/Coaches: NR/RV

Head Coach: Billy Napier (Furman, '02) Career Record: 51-22 (6th season) Record at Florida: 11-10 (2nd season)

THE RUNDOWN

- Arkansas returns from its bye week and embarks on its final road trip of the 2023 regular season, heading to Gainesville, Fla., to square off against SEC Eastern Division foe Florida. Kickoff between the Razorbacks and Gators is scheduled for 11 a.m. CT Saturday, Nov. 4, on ESPN2.
- Ben Hill Griffin Stadium (Florida) is one of two SEC venues where Arkansas has never won, along with Faurot Field (Missouri). The Hogs are 0-5 all-time in Gainesville.
- Through eight games, Arkansas ranks fifth in the SEC and No. 31 nationally in total defense, allowing 333.0 yards per game. Arkansas' defense has allowed 22.9 points per game this year, the same it allowed during its 9-4 season in 2021.
- **QB KJ Jefferson** has completed 143-of-210 passes (65.3%) for 1,547 yards and 14 touchdowns while also rushing for 200 yards and a touchdown through eight games this season. Jefferson, who ranks first on Arkansas' career touchdown responsibility list with 82 (62 passing touchdowns, 20 rushing touchdowns), is two passing touchdowns shy of matching the all-time school record.
- RB Rashod Dubinion has totaled 260 rushing yards with a touchdown on 79 carries (3.3 ypc) to go along with 13 catches for 83 yards and a touchdown through eight games. Starting in place of injured RB Raheim "Rocket" Sanders, Dubinion ran for a team-high 47 yards on 14 carries (3.4 ypc) while also chipping in a team-leading five catches for 11 yards against Mississippi State (Oct. 21).
- WR Andrew Armstrong has solidified himself as QB KJ Jefferson's go-to receiver this season, leading the Hogs with 43 receptions for 520 yards and four touchdowns through eight games. The Texas A&M-Commerce transfer, who is in his first year at Arkansas, has recorded at least one catch in 24 consecutive games dating back to 2021.
- **LB Jaheim Thomas** is the SEC's third-leading tackler this season, racking up 74 total stops with 6.5 tackles for loss, including 3.5 sacks. The transfer from Cincinnati has a team-leading five double-digit tackle efforts this year and has six double-digit tackle games for his career.




PASSING

143/219 (65.3%)

1,547 YDS

14 TD/7 INT




RUSHING

79 ATT

260 YDS

1 TD




RECEIVING

43 REC

520 YDS

4 TD



TACKLES

74 TOTAL

6.5 TFL

3.5 SACKS















\$E ====



MISSISSIPPI STAT









THE GAME: ARKANSAS vs. FLORIDA

INSIDE THE SERIES

All-Time Record: Florida leads, 10-2 In Fayetteville: Florida leads, 3-1 In Gainesville: Florida leads, 5-0 In Atlanta: Florida leads, 2-0 In Houston: Arkansas leads, 1-0 Most points scored by Arkansas: 35 (2020) Most points scored by Florida: 63 (2020) Largest margin of victory by Arkansas: 21 (2016) Largest margin of victory by Florida: 49 (1997) Largest win streak by Arkansas: 1 (1982 & 2016) Largest win streak by Florida: 9 (1995-2013)

SERIES HISTORY

Date	UA/Opp Rank	Site	Result
Dec. 31, 1982	14/NR	Houston, Texas	W, 28-24
Dec. 2, 1995	23/2	Atlanta, Ga.	L, 34-3
Oct. 5, 1996	NR/1	Fayetteville, Ark.	L, 42-7
Oct. 4, 1997	NR/1	Gainesville, Fla.	L, 56-7
Oct. 18, 2003	11/NR	Fayetteville, Ark.	L, 33-28
Oct. 2, 2004	NR/16	Gainesville, Fla.	L, 45-30
Dec. 2, 2006	8/4	Atlanta, Ga.	L, 38-28
Oct. 4, 2008	NR/12	Fayetteville, Ark.	L, 38-7
Oct. 17, 2009	NR/1	Gainesville, Ark.	L, 23-20
Oct. 5, 2013	NR/18	Gainesville, Fla.	L, 30-10
Nov. 5, 2016	NR/10	Fayetteville, Ark.	W, 31-10
Nov. 14, 2020	NR/6	Gainesville, Fla.	L, 63-35

100-YARD RUSHING GAMES (5)

Player	Date	Rushes	Yards	TDs
Trelon Smith	11/14/20	8	118	1
Rawleigh Williams III	11/5/16	26	148	2
Dennis Johnson	10/17/09	14	107	0
Michael Smith	10/4/08	20	133	1
Gary Anderson	12/31/82	26	161	2

300-YARD PASSING GAMES (0)

Player	Date	C-A	Yards	TDs

100-YARD RECEIVING GAMES (5)

Player	Date	Rec.	Yards	TDs
Mike Woods	11/14/20	2	129	2
Greg Childs	10/17/09	4	135	1
Steven Harris	10/2/04	6	114	0
Richard Smith	10/18/03	6	123	1
Anthony Eubanks	10/5/96	6	111	0

TOTALS

100-Yard Rushing Games (Players): 5(5)300-Yard Passing Games (Players): 0 (0) 100-Yard Receiving Games (Players): 5 (5)

STATISTICAL BREAKDOWN: ARKANSAS vs. FLORIDA

Arkansas	Rank: SEC (FB		Florida	Rank: SEC (FBS)
26.5	11 (71)	Scoring Offense	28.0	9 (66)
22.9	7 (48)	Scoring Defense	22.9	7 (48)
305.9	14 (120)	Total Offense	411.4	6 (52)
333.0	5 (31)	Total Defense	334.1	6 (34)
109.0	12 (112)	Rushing Offense	137.2	10 (88)
131.6	8 (51)	Rushing Defense	130.6	7 (49)
196.9	13 (103)	Passing Offense	274.1	6 (36)
201.4	4 (32)	Passing Defense	203.5	5 (35)
22.9	6 (33)	Kickoff Return Avg.	18.8	11 (85)
16.4	3 (12)	Punt Return Avg.	7.9	12 (70)
31:50	3 (27)	Time of Possession	33:04	2 (9)
.400	7 (68)	3rd Down Conv. Pct.	.337	12 (108)
.359	7 (41)	3rd Down Conv. Pct. Defense	.319	3 (22)
42.3	2 (12)	Net Punting	18.8	11 (85)
3	4 (35)	Turnover Margin	-3	13 (95)
4	1 (60)	Fumbles Recovered	2	10 (109)
2	2 (11)	Fumbles Lost	4	8 (49)
8	6 (36)	Passes Intercepted	2	14 (125)
12	4 (53)	Turnovers Gained	4	14 (128)
9	7 (33)	Turnovers Lost	7	4 (14)
141.5	9 (50)	Passing Efficiency	159.5	6 (19)
143.0	10 (100)	Pass Efficiency Defense	144.1	11 (105)
6.6	8 (90)	Fewest Penalties Per Game	6.1	6 (74)
57.1	11 (89) F	ewest Yards Penalized Per Game	44.0	3 (34)
2.8	6 (24)	Sacks	1.4	14 (114)
3.9	12 (120)	Sacks Allowed	2.9	11 (108)
6.9	5 (19)	Tackles for Loss	4.9	13 (103)
7.6	13 (117)	Tackles for Loss Allowed	6.6	9 (98)
138	13 (110)	First Downs	177	5 (46)
143	7 (34)	First Downs Allowed	127	3 (10)
.958	2 (6)	Red Zone Offense	.939	3 (11)
.846	6 (76)	Red Zone Defense	.864	7 (83)

INDIVIDUAL STATS

			HAL) I V	ישוי	ALSIAIS					
ARKANSAS						FLORIDA					
Rushing	Att.	Yds.	Avg.		TD	Rushing	Att.	Yds.	Avg.		TD
Rashod Dubinion	79	260	3.3		1	Montrell Johnson Jr.	94	520	5.5		4
AJ Green	42	252	6.0		2	Trevor Etienne	76	449	5.9		3
KJ Jefferson	112	200	1.2		1	Treyaun Webb	26	163	6.3		2
Raheim Sanders	34	91	2.7		2	,					
						Passing	Comp.	Att.	Yds.	1	TD/INT
Passing	Comp.	Att.	Yds.	Т	D/INT	Graham Mertz	195	257	2,127		14/2
KJ Jefferson	143	219	1,547		14/7						
					•	Receiving	Rec.	Yds.	Avg.		TD
Receiving	Rec.	Yds.	Avg.		TD	Ricky Pearsall	50	718	14.4		3
Andrew Armstrong	43	520	12.1		4	Eugene Wilson III	37	326	8.8		2
Isaac TeSlaa	21	217	10.3		1	Montrell Johnson Jr.	20	142	7.1		1
Luke Hasz	16	253	15.8		3	Arlis Boardingham	19	219	11.5		4
Rashod Dubinion	13	83	6.4		1	Kahleil Jackson				1	
madiliou bubillion			0		•	Trainen Gaongon		.00	12.10		
Puntina	No.	Yds.	Ava.		Long	Punting	No.	Yds.	Avg.		Long
Max Fletcher	39	1.886	48.4		70	Jeremy Crawshaw	24	1155	48.1		63
max riocono.	•	.,000				out only or amonan					
Punt Returns	No.	Yds.	Avg.	TD	Long	Punt Returns	No.	Yds.	Avg.	TD	Long
Isaiah Sategna	10	164	16.4	1	88	Ricky Pearsall	9	70	7.8	0	21
						,					
Kickoff Returns	No.	Yds.	Avg.	TD	Long	Kickoff Returns	No.	Yds.	Avg.	TD	Long
Isaiah Sategna	13	298	22.9	0	36	Trevor Etienne	4	92	23.0	0	28
Scoring	TD	FG	PAT		Total	Scoring	TD	FG	PAT		Points
Cam Little	-	12-13	22-22		58	Trey Smack	-	11-12	16-16		49
Andrew Armstrong	4	-	-		26	Montrell Johnson Jr.	5	-	-		30
Tackles	UT-AT	TT	TFL		Other	Tackles	UT-AT	TT	TFL		Other
Jaheim Thomas	31-43	74	6.5-24			Shemar James	23-31	54	5.5-13		1.0 SK
Chris Paul Jr.	20-29	49			K.1PBU	Jordan Castell	19-21	40	1.5-11		1 PBU
Jayden Johnson	20-22	42			PBU.1FF	Scooby Williams	21-15	36		10	SK, 1 FF
Alfahiym Walcott	21-16	37		,	, 1 PBU	Princely Umanmielen	16-11	27	7.5-32	1.0	3.0 SK
maniyiii maleott	21 10	51			, 50	i i i i i i i i i i i i i i i i i i i	.0 11		1.5 5L		0.0 010

LAST MEETING: FLORIDA 63, ARKANSAS 35



Attendance: 16116

Scoring Summary (Final) Arkansas Razorbacks Football Arkansas vs #6 Florida (Nov 14,2020 at Gainesville, Fla.)



FIRST DOWNS

Penalty
NET YARDS RUSHING
Rushing Attempts
Average Per Rush

Rushing Touchdowns Yards Gained Rushing

Yards Lost Rushing NET YARDS PASSING Completions-Attempts-Int Average Per Attempt Average Per Completion Passing Touchdowns TOTAL OFFENSE YARDS

Total offense plays
Total offense plays
Average Gain Per Play
Fumbles: Number-Lost
Penalties: Number-Yards
PUNTS-YARDS

PUNTS-YARDS
Average Yards Per Punt
Net Yards Per Punt
Inside 20
50+ Yards
Touchbacks
Fair catch
KICKOFFS-YARDS

Average Per Return

AVERGE YARDS
AVERGE YARDS PER KICKOFF
Net Yards Per Kickoff
Touchbacks
Fair Catch Yards
Punt returns: Number-Yards-TD
Average Per Return
Kickoff returns: Number-Yds-TD
Average Post Per Neturn

Interceptions: Number-Yds-TD Interceptions: Number-Yds-ID Fumble Returns: Number-Yds-TD Miscellaneous Yards Possession Time 1st Quarter 2nd Quarter

2rid Quarter
3rd Quarter
4th Quarter
Third-Down Conversions
Fourth-Down Conversions
Red-Zone Scores-Chances
Touchdowns
Field goals

Field goals Sacks By: Number-Yards PAT Kicks Field Goals Points off turnovers

Yards Lost Rushing

Rushing Passing Penalty

Team Statistics (Final) Arkansas Razorbacks Football Arkansas vs #6 Florida (Nov 14,2020 at Gainesville, Fla.)



208 45 4.6

1 222

14 385

593

83 7.1 0-0 3-35 1-42 42.0

10-636

63.6 41.5 5

1-0-0 0.0 0-0-0

0.0

1-35-1

10:28 11:06

7:39 9:35

9:35 9 of 12 1 of 2 6-7 6-7 0-7 4-22

27-38-1 10.1 14.3

32 6.5

3 237

250 250 15-19-0 13.2 16.7

458

458 51 9.0 1-1 9-79 5-217 43.4 43.4

6-388

43.8

0-0-0 0.0 5-96-0 19.2

0-0-0

4:32 3:54

7:21 5:25

0-2 1-10

0-0

Score by Quarters	1	2	3	4	Total
Aultonono	7	7	7	1.4	25

Arkansas (3-4,3-4) vs. Florida (5-1,5-1) Date: Nov 14,2020 • Site: Gainesville, Fla. • Stadium: Ben Hill Griffin

Score by Quarters	1	2	3	4	Total
Arkansas	7	7	7	14	35
Florida	7	28	7	21	63

Qti	Time	Scoring Play	V-H
1st	07:36	UF - Grimes, T. 9 yd pass from Trask, K. (McPherson, E. kick), 14-75 7:24	0 - 7
		AR - Mike Woods 47 yd pass from Feleipe Franks (AJ Reed kick), 5-75 1:33	7 - 7
2nd	10:03	UF - Grimes,T. 23 yd pass from Trask,K. (McPherson,E. kick), 9-49 4:53	7 - 14
		UF - Shorter, J. 21 yd pass from Trask, K. (McPherson, E. kick), 4-74 1:11	7 - 21
	06:55	AR - Trelon Smith 83 yd run (AJ Reed kick), 1-83 0:11	14 - 21
	04:33	UF - Copeland, J. 33 yd pass from Trask, K. (McPherson, E. kick), 5-65 2:22	14 - 28
	00:17	UF - Zipperer, K. 5 yd pass from Trask, K. (McPherson, E. kick), 7-53 2:40	14 - 35
3rd	12:00	AR - Rakeem Boyd 12 yd run (AJ Reed kick), 9-75 3:00	21 - 35
	03:01	UF - Jones, E. 1 yd run (McPherson, E. kick), 8-83 4:06	21 - 42
4th	13:08	UF - Zipperer,K. 11 yd pass from Trask,K. (McPherson,E. kick), 8-76 2:31	21 - 49
	12:17	UF - Carter, Z. 35 yd fumble recovery (McPherson, E. kick)	21 - 56
		AR - Mike Woods 82 yd pass from Feleipe Franks (AJ Reed kick), 1-82 0:17	28 - 56
	05:41	UF - Henderson,X. 9 yd pass from Jones,E. (Howard,C. kick), 12-75 6:10	28 - 63
	00:40	AR - KJ Jefferson 12 yd run (AJ Reed kick), 4-23 1:25	35 - 63

Kickoff time: 7:05 pm • End of Game: 10:26 pm • Total elapsed time: 3:21 Officials: Referee: Steve Marlowe; Umpire: Paul Myers; Linesman: Ralph Green; Line judge: Marc Bovos; Back judge: Wayne Gautney; Field judge: Andy Britton; Side judge: Justin Larrew; Center judge: Kevin Boitmann; Temperature: 68 • Wind: ESE 4 • Weather: pleasant

Arkansas

Individual Statistics (Final) Arkansas Razorbacks Football Arkansas vs #6 Florida (Nov 14,2020 at Gainesville, Fla.)



Rushing	No.	Gain I	Loss	Net	TD	Lg	Avg
Trelon Smith	8	118	0	118	1	83	14.8
Rakeem Boyd	12	62	6	56	1	13	4.7
Feleipe Franks	6	28	16	12	0	14	2.0
TJ Hammonds	1	9	0	9	0	9	9.0
KJ Jefferson	3	14	6	8	1	12	2.7
Treylon Burks	2	6	1	5	0	6	2.5

Feleipe Franks	6	28	16	12	0	14	2.0	Jones,E.
TJ Hammonds	1	9	0	9	0	9	9.0	Davis,M.
KJ Jefferson	3	14	6	8	1	12	2.7	Trask,K.
Treylon Burks	2	6	1	5	0	6	2.5	Richardson,
Totals	32	237	29	208	3	83	6.5	Lingard,L.
								Toney,K.
								Totals
Passing	C-	A-I	Yd	s TD	Lo	ng S	Sack	Passing
Feleipe Franks	15-	19-0	25	0 2		82	3	Trask,K.

KJ Jefferson	0-0)-0	0	0	0	1
Totals	15-1	9-0	250	2	82	4
Receiving	No.	Yards	TD	Lo	ng	
Blake Kern	4	31	0		13	

Receiving	NO.	Yarus	עו	Long	
Blake Kern	4	31	0	13	
Treylon Burks	3	47	0	25	
Mike Woods	2	129	2	82	
DeVion Warren	2	17	0	12	
Rakeem Boyd	2	10	0	15	
Tyson Morris	1	8	0	8	
Trelon Smith	1	8	0	8	
Totals	15	250	2	82	

Punting	No.	Yds	Avg	Long	In20	TB
Reid Bauer	5	217	43.4	51	2	0
Totals	- 5	217	43.4	51	2	0

		Punt					Intercept			
Returns	No	Yds	Lg	No	Yds	Lg	No	Yds	Lg	
DeVion Warren	0	0	0	4	84	32	0	0	0	
Jalen Catalon	0	0	0	0	0	0	1	9	9	
Nathan Parodi	0	0	0	1	12	12	0	0	0	
Totals	0	0	0	5	96	32	1	9	9	

Field goals	Qtr		Resu	ilt		
Kickoffs	No.	Yards	A۱	/g	тв	ОВ
Vito Calvaruso	6	388	64	.7	5	1
All-purpose	Run	Rcv	KR	PR	IR	Total
Mike Woods	0	129	0	0	0	129
Trelon Smith	118	8	0	0	0	126
DeVion Warren	0	0 17		0	0	101
Rakeem Boyd	56	10	0	0	0	66

Florida

Toney,K

Rushing	No.	Gain I	Loss	Net	TD	Lg	Avg
Pierce,D.	12	69	0	69	0	10	5.8
Wright, N.	9	50	0	50	0	14	5.6
Jones,E.	6	37	0	37	1	11	6.2
Davis,M.	8	40	3	37	0	11	4.6
Trask,K.	7	18	10	8	0	5	1.1
Richardson, A.	1	4	0	4	0	4	4.0
Lingard,L.	1	4	0	4	0	4	4.0
Toney,K.	1	0	1	-1	0	0	-1.0
Totals	45	222	14	208	1	14	4.6

Passing	C-A-I	Yds	TD	Long	Sack
Trask,K.	23-29-0	356	6	43	1
Jones, E.	4-7-0	29	1	12	0
Richardson, A.	0-1-1	0	0	0	0
Toney,K.	0-1-0	0	0	0	0
Totals	27-38-1	385	7	43	1

No.	Yards	TD	Long	
7	57	0	21	
6	109	2	30	
3	62	1	43	
3	47	2	31	
2	24	0	12	
2	7	0	6	
1	33	1	33	
1	21	1	21	
1	13	0	13	
1	12	0	12	
27	385	7	43	
	7 6 3 3 2 2 1 1 1	6 109 3 62 3 47 2 24 2 7 1 33 1 21 1 13 1 12	7 57 0 6 109 2 3 62 1 3 47 2 2 24 0 2 7 0 1 33 1 1 21 1 1 13 0 1 12 0	7 57 0 21 6 109 2 30 3 62 1 43 3 47 2 31 2 24 0 12 2 7 0 6 1 33 1 33 1 21 1 21 1 13 0 13 1 12 0 12

Punting	No.	Yds	Avg	Long	In20	TB
Finn,J.	1	42	42.0	42	0	0
Totals	1	42	42.0	42	0	0

Field goals	Qtr	Time	Dist	Res	sult
Kickoffs	No.	Yards	Avg	тв	ОВ
McPherson,E.	9	586	65.1	5	0
Howard,C.	1	50	50.0	0	0

Howard,C.	1	50	50	1.0	U	0
All-purpose	Run	Rcv	KR	PR	IR	Total
Grimes,T.	0	109	0	0	0	109
Pierce,D.	69	0	0	0	0	69
Henderson,X.	0	62	0	0	0	62
Wright,N.	50	7	0	0	0	57

FUMBLES: Arkansas-Rakeem Boyd 1-1. Florida-None.

•	-	-	•	1	•	•	•	•		•	1		•	1	•	•	-	-	•	
								,		=	=	1	ľ	•						
		9	(3	1		/					1	Ì		è	N	ì	>		
					١	ľ		į	į			Ì)		=	¥	2	ŕ		
					0	^				~										

Defensive Statistics (Final) Arkansas Razorbacks Football sas vs #6 Florida (Nov 14 2020 at Gainesville



	Arkansas vs #6 Florida (Nov 14,2020 at Gainesville, Fla.)				•						
# Arkansas	Solo	Ast	Total	Sacks-Yds	TFL-Yds	FF	FR-Yds	Int-Yds	BrUp	Blks	QBH
31 Grant Morgan	7	8	15	-	-	-	-	-	-	-	-
1 Jalen Catalon	4	8	12	-	-	-	-	1-9	2	-	-
7 Joe Foucha	2	7	9	-	0.5-1	-	-	-	-	-	-
1H Hudson Clark	5	2	7	-	-	-	-	-	-	-	-
10 Bumper Pool	2	5	7	-	-	-	-	-	-	-	-
21 Montaric Brown	3	2	5	-	1.0-4	-	-	-	-	-	-
50 Eric Gregory	2	2	4	1.0-10	1.0-10	-	-	-	-	-	-
2 Myles Slusher	2	2	4	-	-	-	-	-	-	-	-
18 Myles Mason	1	3	4	-	-	-	-	-	-	-	-
42 J. Marshall	2	1	3	-	1.5-3	-	-	-	-	-	1
0 Khari Johnson	1	2	3	-	-	-	-	-	-	-	-
9 Greg Brooks Jr	1	2	3	-	-	-	-	-	-	-	-
93 Isaiah Nichols	1	2	3	-	-	-	-	-	-	-	-
28 Andrew Parker	1	2	3	-	-	-	-	-	-	-	-
1C Julius Coates	0	2	2	-	-	-	-	-	-	-	-
4 Malik Chavis	1	0	1	-	-	-	-	-	-	-	-
91 Taurean Carter	1	0	1	-	-	-	-	-	-	-	-
56 Zach Williams	0	1	1	-	-	-	-	-	-	-	1
24 L. Bishop	0	1	1	-	-	-	-	-	1	-	-
3T Nick Turner	0	1	1	-	-	-	-	-	-	-	-
45 Jackson Woodard	0	1	1	-	-	-	-	-	-	-	-
97 Xavier Kelly	0	0	0	-	-	-	-	-	-	-	1
5 Dorian Gerald	0	0	0	-	-	-	-	-	-	-	1
Totals	36	54	90	1.0-10	4.0-18	0	0-0	1-9	3	0	4
# Florida	Solo	Ast	Total	Sacks-Yds	TFL-Yds	FF	FR-Yds	Int-Yds	BrUp	Blks	QBH
1 Diabate,M.	3	4	7	-	2.5-10	1	-	-	-	-	1
30 Burney, A.	4	2	6	1.0-5	1.0-5	-	-	-	-	-	-
22 Torrence,R.	2	4	6	-	-	-	-	-	-	-	-
6 Davis S	2	3	5						-		

lotais	36	54	90	1.0-10	4.0-18	U	0-0	1-9	3	U	4
# Florida	Solo	Ast	Total	Sacks-Yds	TFL-Yds	FF	FR-Yds	Int-Yds	BrUp	Blks	QBH
1 Diabate, M.	3	4	7	-	2.5-10	1	-	-	-	-	1
30 Burney,A.	4	2	6	1.0-5	1.0-5	-	-	-	-	-	-
22 Torrence,R.	2	4	6	-	-	-	-	-	-	-	-
6 Davis,S.	2	3	5	-	-	-	-	-	-	-	-
Wilson, M.	3	1	4	-	-	-	-	-	-	-	-
2S Stewart,B.	3	1	4	-	0.5-1	-	-	-	-	-	-
51 Miller, V.	1	3	4	0.5-4	0.5-4	-	-	-	1	-	-
28 Hopper,T.	0	4	4	0.5-3	1.0-3	-	-	-	-	-	-
13 Stiner, D.	1	2	3	-	-	-	-	-	-	-	-
0 Dean,T.	1	2	3	-	-	-	-	-	-	-	-
17 Carter,Z.	1	2	3	1.0-4	1.0-4	-	1-35	-	-	-	-
55 Campbell,K.	0	3	3	0.5-3	0.5-3	-	-	-	-	-	1
10 Chatfield,A.	0	2	2	-	-	-	-	-	-	-	-
56 Slaton,T.	1	0	1	-	-	-	-	-	-	-	-
8 Grimes,T.	1	0	1	-	-	-	-	-	-	-	-
82 Weston, J.	1	0	1	-	-	-	-	-	-	-	-
5E Elam,K.	1	0	1	-	-	-	-	-	-	-	-
16 Johnson,T.	1	0	1	-	-	-	-	-	-	-	-
27 Pierce,D.	1	0	1	-	-	-	-	-	-	-	-
1 Cox Jr.,B.	0	1	1	-	-	-	-	-	-	-	-
33 Umanmielen,P.	0	1	1	0.5-3	0.5-3	-	-	-	-	-	-
1 Wingo,D.	0	1	1	-	0.5-1	-	-	-	-	-	-
45 Ortiz,M.	0	0	0	-	-	-	-	-	-	-	1
Totals	27	36	63	4.0-22	8.0-34	1	1-35	0-0	1	0	3

IN DEPTH CHART: OFFENSE

	IN DEI III GHANI. OH ENDE				
WR	2 Andrew Amrstrong 6-4, 201, R-Sr. 9 catches vs. BYU most by ARK receiver since Treylon Burks (2021) Transfer from D2 Texas A&M Commerce, played 2 seasons (20 games/13 starts) Jumped onto scene with 62 catches for 1,020 yards and 13 scores in 2022.	2023 2022 TAMC 2021 TAMC Totals	REC 43 62 15 120	YDS 520 1020 297 1837	TD 4 13 3 20
G.	88 Davion Dozier 6-4, 205, Fr. First career catch was a TD vs. WCU A 4-star prospect according to Rivals and On3 Rated the No. 22 player in Alabama and the No. 43 wide receiver in the country by Rivals.	2023 Totals	REC 1	YDS 14 14	TD 1 1
WR 🚳	4 Isaac TeSlaa 6-4, 216, Sr. Matched season-best 4 catches at ALA Transfer from D2 Hillsdale College in Michigan Named 2022 GMAC Offensive POY Named to Bruce Feldman's Freaks List during preseason (10-5 broad jump, 38" vertical) Pronounced teh-SLAW.	2023 2022 HIL 2021 HIL 2020 HIL Totals	REC 21 68 45 5 139	YDS 217 1325 698 93 2333	TD 1 13 7 0 21
	16 Isaiah Sategna 5-11, 180, R-Fr. Hauled in his first TD reception at ALA Scored his first career TD on 88-yd punt return vs. BYU Consensus four-star prospect by 247Sports, Rivals and ESPN Named 2021-22 Gatorade Arkansas Boys Track & Field Athlete of the Year.	2023 2022 Totals	8 2 10	YDS 33 12 45	TD 1 0 1
	72 Andrew Chamblee 6-6, 304, R-Fr. Earned first career start vs. Western Carolina Former 4-star prospect Rated No. 2 player in Arkansas High school teammates with ARK DL Nico Davillier at Maumelle (Ark.) HS.	2023 Totals	GP 8 8		GS 7 7
	-OR- 51 Devon Manuel 6-9, 310, R-So. First career start vs. TAMU Saw his most action of the season at LT at LSU (54 snaps) Played in 1 game last season, seeing action in win at Auburn Consensus 3-star recruit out of Sunset, La., where he also played basketball.	2023 2022 Totals	GP 5 1 6		GS 1 0 1
LG 💮	62 Brady Latham 6-5, 312, R-Sr. 43 career starts leads team Started at RT at Ole Miss Voted a team captain 36 straight starts snapped vs. WCU Preseason 2nd team All-SEC (Coaches, Media) Earned 3rd team All-SEC from PFF last season Pronounced lay-them.	2023 2022 2021 2020 2019 Totals	GP 7 13 13 10 3 46		GS 7 13 13 10 0 0 43
	67 Josh Street 6-6, 311, R-So. Former walk-on from Bentonville, Ark. earned scholarship this preseason Played in all 13 games last season, primarily on special teams Can also play center.	2022 Totals	GP 20 20		GS 0
C	55 Beaux Limmer 6-5, 307, R-Sr. Team-best 32 straight starts (23 at RG) Preseason 3rd Team All-American (Athlon, Phil Steele), Preseason 1st Team All-SEC (Athlon), 2nd Team (Coaches, Phil Steele) Earned 3rd Team AA from PFF in 2022, 2nd team All-SEC (AP, PFF).	2023 2022 2021 2020 2019 Totals	GP 8 13 13 6 4 44		3S 3 4 5 0 37
	56 Amaury Wiggins 6-3, 310, R-So. Transfer from Coffeyville CC, where he played in four games last year at center Earned first-team honors in the Kansas Jayhawk Community College Conference Can also play guard.	2023 2022 COF Totals	GP 1 4 5		GS 0 0 0
RG 🗐	78 Joshua Braun 6-6, 348, R-Jr. Started at LG in opener Transfer from Florida, where he played in 26 games Saw time at both guard spots for Gators Originally committed to play at Georgia when Coach Pittman was OL coach at UGA Married to Azucena.	2023 2022 FLA 2021 FLA 2020 FLA Totals	8 2 13 11 34		GS 8 0 7 0 15
	53 Ty'Kieast Crawford 6-5, 326, Sr. Earned start in opener vs. WCU Started his first game at ARK vs. LSU Played 2020 season at Charlotte, playing in 6 games and starting 3 Originally committed to Arkansas out of high school.	2023 2022 2021 2020 Totals	GP 5 12 13 6 36		GS 1 2 0 3 6
RT A	75 Patrick Kutas 6-5, 313, So. Started at C at Ole Miss Earned first career start vs. WCU Played in 13 games as a true freshman, primarily on special teams 4-star recruit out of Christian Brothers HS in Memphis, Tenn. playing both offensive line and defensive line.	2023 2022 Totals	GP 8 13 21	(((GS 8 0 8
	76 E'Marion Harris 6-7, 292, R-Fr. Played in 2 games during his freshman season, including the majority of the Liberty Bowl win over Kansas Son of former Razorback Elliott Harris Pronounced eh-Marion.	2023 2022 Totals	GP 4 2 6		GS 0 0
QB	1 KJ Jefferson 6-3, 247, R-Sr. School record holder in TD responsibility (80) and total yards (8,980) Needs 3 TD passes, 415 passing yards to set school records Preseason 1st team All-SEC (Athlon), 2nd team All-SEC (Coaches, Media, Phil Steele).	2023 2022 2021 2020 2019 Totals	C-A-I 143-219-7 204-300-5 198-294-4 20-41-0 14-31-1 579-885-17	YDS 1547 2636 2676 295 197 7351	TD 14 24 21 3 0 62
	6 Jacolby Criswell 6-1, 230, R-Jr. Transfer from North Carolina, where he played three seasons as the Tar Heels' back-up OB Arkansas native is from Morrilton, Ark., where he was a 4-star prospect and No. 2 player in Arkansas Arkansas Gatorade POY in 2019.	2023 2022 UNC 2021 UNC 2020 UNC Totals	C-A-I 2-2-0 2-6-0 13-21-1 3-4-1 20-33-2	YDS 28 9 179 16 232	TD 1 0 1 0 2
RB	5 Raheim Sanders 6-2, 242, Jr. Has missed 5 games this season Voted a team captain Only returning player in the nation with 1400+ yards rushing/250+ yards receiving First Razorback to rush for 1400+ yards and return to school since Darren McFadden.	2023 2022 2021 Totals	ATT 34 222 114 370	YDS 91 1443 578 2112	TD 2 10 5 17
	O AJ Green 5-11, 205, JrOR- 7 Rashod Dubinion 5-10, 216, So. Green 3 starts this season Recorded his first career 2 score game vs. BYU Earned first career start vs. Kent St Dubinion first start of season at ALA Capped freshman year Offensive MVP honors Liberty Bowl with 112 yards, 2 TDs.	Green 2023 2022 2021 Totals	ATT 42 87 47 176	YDS 252 414 227 891	TD 2 3 1 6
TE	8 Ty Washington 6-4, 247, R-Fr. Career-best 7 catches for 90 yards, 2 TDs at OM Second ARK TE this season with 2 TD game (L. Hasz) Redshirted in 2023, playing in 5 games and catching 1 pass for 17 yards for a TD in Liberty Bowl win.	2023 2022 Totals	REC 9 1 10	YDS 133 17 150	TD 2 1 3
	44 Francis Sherman 6-3, 247, Sr. Started second game of season at OM Earned first start at ARK vs. BYU Transfer from Louisville where he played three seasons.	2023 2022 LOU 2021 LOU 2020 LOU Totals	REC 0 1 0 3 4	YDS 0 13 0 19 32	TD 0 0 0 1
WR 🔯	17 Tyrone Broden 6-7, 195, R-Sr. Caught his first TD pass at ARK at LSU Transfer from BGSU, where he played in 32 games (21 starts) over 4 seasons Arrived in ARK in time to participate in spring drills Detroit native was a 3-star prospect from W. Bloomfield HS.	2023 2022 BG 2021 BG 2020 BG 2019 BG Totals	REC 9 32 36 6 0 83	YDS 84 506 596 97 0 1283	TD 1 7 5 0 0
	-OR- 13 Jaedon Wilson 6-3, 179, R-So. Scored first TD of the season with first career TD, 65-yd catch vs. WCU Caught 3 passes for 49 yards last season in 8 games Snagged a 2-point conversion pass in Liberty Bowl win Former 3-star recruit out of DeSoto HS (Texas).	2023 2022 2021 Totals	REC 10 3 0 13	YDS 143 49 0 192	TD 1 0 0 1

IN DEPTH CHART: DEFENSE

2023 2022 2021 LSU	U-A-T 19-15-34 9-14-23 0-0-0	TFL 10.5 3.5 0.0	5.5 3.0 0.0
Totals 2023 2022 PIT 2021 PIT	28-29-57 U-A-T 2-3-5 11-8-19 17-9-26	14.0 TFL 2.0 5.5 6.5	8.5 SACK 2.0 2.5 5.5
2020 PIT 2019 PIT Totals	8-5-13 8-6-14 47-31-78 U-A-T	7.0 4.0 25.0	4.0 2.0 16.0 SACK
2023 2022 2021 Totals	3-18-21 9-22-31 0-1-1 12-41-53	1.5 2.5 0.0 4.0	0.5 1.0 0.0 1.5
2023 2022 2021 2020	U-A-T 4-11-15 DNP - Injured 6-18-24 4-7-11 14-36-50	3.0 0.0 5.0	1.0 0.0
Totals 2023 2022 2021 2020 2019 Totals	U-A-T 5-7-12 8-11-19 7-20-27 12-15-27 1-3-4 33-56-89	5.0 TFL 1.5 4.0 4.0 3.0 0.0 12.5	2.0 SACK 0.0 2.0 1.0 2.5 0.0 5.5
2023 2022 LT 2021 LT 2020 LT 2019 LT Totals	U-A-T 5-5-10 18-6-24 11-15-25 8-15-23 0-0-0 42-41-83	TFL 3.5 4.0 4.0 1.5 0.0 13.5	2.5 2.0 1.0 0.5 0.0 6.0
2023 2022 MIZ 2021 MIZ 2020 MIZ 2019 MIZ Totals	U-A-T 65-11 14-7-21 23-11-34 18-5-23 DNP - redshirt 67-29-96	7FL 70 2.5 10.0 6.0 26.5	25 1.0 3.5 6.0
2023 2022 2021 2020 2019 Totals	U-A-T 1-4-5 11-23-34 7-16-23 9-13-22 6-6-12 34-62-96	TFL 0.0 6.5 5.5 1.5 0.0 13.5	0.0 4.5 2.5 1.0 0.0 8.0
2023 2022 2021 Totals	U-A-T 20-29-49 38-24-62 0-1-1 58-54-112	TFL 4.5 8.0 0.0 12.5	1.0 4.0 0.0 5.0
Spence 2023	U-A-T	TFL	SACK
ZUZ3 Totals	5-9-14 5-9-14	0.5 0.5	0.0
2023 2022 CIN 2021 CIN 2020 CIN Totals	U-A-T 31-43-74 25-45-70 9-14-23 0-2-2 65-104-169	7FL 6.5 6.5 0.5 0.0 13.5	3.5 2.0 0.5 0.0 6.0
2023 2022 Totals	U-A-T 4-11-15 8-4-12 12-15-27	TFL 0.0 0.5 0.5	0.0 0.0 0.0
2023 2022 BAY 2021 BAY Totals	U-A-T 11-7-18 12-4-16 3-1-4 26-12-38	TFL 20 1.5 0.5 4.0	INT 1 0 0
2023 2022 2021 LSU 2020 LSU Totals	U-A-T 9-0-9 43-9-52 26-6-32 8-1-9 86-16-102	TFL 1.0 1.0 2.0 0.0 3.0	INT 2 4 1 0 7
2023 2022 BAY 2021 BAY 2020 BAY 2019 BUT Totals	U-A-T 21:6-37 41:39-80 29-4-33 2-1-3 52-18-70 145-78-223	3.0 TFL 0.0 10.0 2.0 0.0 3.0 15.0	INT 0 1 3 0 3 7
2023 2022 2021 2020 2019 Totals	U-A-T 1-3-4 7-8-15 8-6-14 1-0-1 1-1-2 18-18-36	TFL 1.0 0.0 0.0 0.0 0.0 0.0 1.0	INT 0 0 1 0 0 1
2023 2022 2021 Totals	U-A-T 20-22-42 18-17-35 9-15-24 47-54-101	TFL 1.5 2.5 2.0 6.0	1NT 1 0 0
2023 Totals	U-A-T 6-1-7 6-1-7	TFL 0.0 0.0	0 0
2023 Totals	U-A-T 6-7-13 6-7-13	TFL 0.0 0.0	INT 0 0
2023 Totals	U-A-T 9-5-14 9-5-14	TFL 0.5 0.5	INT 0 0
2023 2022 2021 2020 Totals	U-A-T 21-12-33 33-34-67 9-13-22 32-15-47 95-74-169	TFL 2.5 4.0 1.0 1.0 8.5	INT 1 1 0 3 5
	U-A-T	TFL	INT 0

40 Landon Jackson | 6-7, 281, Jr.

SEC DL of the Week (Wk 7) ... Set career-bests with 11 tackles, 3.5 TFLs and 3.5 sacks at ALA ... 3.5 sacks at ALA, most by a Razorback since Trey Flowers in 2014 ... Transfer from LSU, played in 5 games as a true freshman in 2021.

6 John Morgan III ||| 6-2, 270, R-Sr.

Transfer from Pitt, where he played in 53 games (8 starts) over 5 seasons for the Panthers ... Practiced with the Hogs during spring drills after transferring ... His 14.0 career sacks are most on ARK roster.

5 Cam Ball | 6-5, 319, R-So.

First start of season vs. TAMU ... Career-best 6 tackles at LSU ... Saw action in all 13 games during redshirt freshman season, making 31 stops, 2.5 TFLs ... Earned start in Liberty Bowl win, recording first career sack.

9 Taurean Carter | 6-3, 303, R-Sr.

Logged his 2nd career sack in opener ... Missed the 2022 season while recovering from knee surgery, injured knee during 2022 spring game ... Appeared in all 13 games in 2021 with 24 tackles ... Pronounced tour-ee-an.

50 Eric Gregory ||| 6-4, 318, R-Sr.

Played in all 13 games with a career-high 10 starts in 2022, making 19 tackles and matching his career-high with 4.0 TFLs ... Has played in every game each of last 2 years (26) ... Has played both DT and DE in his career.

93 Keivie Rose ||| 6-3, 303, R-Sr.

First start as a Razorback at ALA ... Transfer from Louisiana Tech ... Played 4 seasons for the Bulldogs, appearing in 35 games ... Did not participate in spring practices at Arkansas, arriving in the summer ... Pronounced KEE-vee.

7 Trajan Jeffcoat ||| 6-4, 281, *R-Sr.

Matched career-best 3.0 TFL at OM ... SEC DL of the Week (Wk 2) ... Voted a team captain ... Transfer from MIZ (48 games/30 starts) ... Earned 1st Team All-SEC honors (AP, Coaches) in 2020 ... Preseason 4th team All-SEC (Phil Steele).

56 Zach Williams | 6-4, 250, *Sr.

Made a career-best 34 tackles last season to go with career-bests in TFLs (6.5) and sacks (4.5) ... Son of former Arkansas linebacker Rickey Williams (1984-87) ... 1 of 7 Hogs to broad jump 10+ feet this offseason.

27 Chris Paul Jr. | 6-1, 233, R-So.

Made 62 tackles with 8.0 TFLs in 13 games as a redshirt freshman ... Earned 2nd team Freshman All-America status (The Athletic, PFN) and Freshman All-SEC ... Saw action in four games as a true freshman in 2021, making one tackle .

3 Antonio Grier ||| 6-1, 230, *R-Sr. -OR- 22 Brad Spence ||| 6-2, 237, Fr.

Grier played in 48 games (27 starts) over 5 seasons at USF ... Pick-6 on his first snap at ARK ... Spence logged team's first pick-6 of the season - first since 2020 - vs. WCU returning it 85 yards ... 3-star recruit from Klein Forest HS (Texas).

28 Jaheim Thomas ||| 6-4, 240, R-Jr.

74 tackles rank 3rd in SEC ... Led team in tackles 5 times this season ... 5 games of 10+ tackles ... 3 straight games 10+ tackles, first ARK player since 2021 (Pool) ... Transfer from CIN (29 games/1 start).

36 Jordan Crook | 6-0, 220, So.

Played in all 13 games as a true freshman, earning start in Liberty Bowl victory ... Made 12 stops in first campaign, including 7 in Liberty Bowl win over Kansas ... No. 9 player in Dallas Metro according to Dallas Morning News.

1 Lorando Johnson | 6-0, 193, R-Jr.

Starts at NB and CB this year ... First career INT vs. TAMU returned for TD ... Transfer from Baylor, where he played in 19 games (13 starts) in 2 seasons ... Former 4-star prospect out of Lancaster HS (Texas) ... Nickname is Snaxx.

2 Dwight McGlothern || 6-2, 188, Sr.

Missed last 3 games ... 3 forced turnovers (2 INT, FF) ... 1st team preseason All-SEC (Coaches, Athlon) ... Forced 6 turnovers overs (4 INTs, 2 FFs), career-best 52 tackles in 2022 ... Transfer from LSU (17 games/6 starts in 2 seasons).

13 Alfahiym Walcott ||| 6-2, 210, *Sr.

First INT at ARK vs. MSU ... Transfer from Baylor, where he was 2nd Team Big 12 performer for the Bears in 2022, making a career-best 80 tackles ... Began his career at Butler CC, playing 1 season (70 tackles and 3 INTs in 13 games).

4 Malik Chavis ||| 6-2, 194, R-Sr.

First start of season at ALA ... First career sack at OM ... Started 6 games, played in 12 as a junior in 2022, primarily at safety ... Intercepted first career pass in first career start vs. UAPB in 2021 ... Pronounced chav-is (rhymes with have).

8 Jayden Johnson | 6-2, 206, Jr.

Career-best 11 tackles at Ole Miss ... Made 7 starts and played in 12 games as a sophomore in 2022, making a career-best 35 stops ... Three-star prospect out of Cedartown, Ga. ... Played QB, WR, RB, CB and safety in high school.

18 TJ Metcalf III 6-1, 206, Fr.

Recovered a fumble in win over WCU ... 4-start recruit out of Pinson Valley HS (Alabama), where he was ranked the No. 33 safety in the nation and 23rd best prospect in Alabama.

11 Jaylon Braxton | 6-0, 185, Fr.

Broke up 2 passes at Ole Miss ... Earned first start vs. BYU ... Braxton is highest rated recruit in ARK class according to 247Sports ... No. 141 in Top247 rankings and No. 217 in ESPN 300, No. 8 CB nationally and No. 9 player in Texas.

15 Jaheim Singletary | 6-2, 187, R-Fr.

Former 5-star recruit transferred from Georgia following spring practice ... Played in 3 games at UGA during freshman season to preserve redshirt ... No. 3 CB and No. 5 prospect in Florida according to ESPN.

17 Hudson Clark | 6-2, 188, R-Sr.

Starts at safety and NB this year ... 1st Team All-SEC honors (USA Today) in 2022 with career marks in games (13), starts (10) and tackles (67) ... Former walk-on burst onto scene in 2020 with 3 INTs vs. Ole Miss ... Both parents are U of A grads.

18 TJ Metcalf | 6-1, 206, Fr.

Recovered a fumble in win over WCU ... 4-start recruit out of Pinson Valley HS (Alabama), where he was ranked the No. 33 safety in the nation and 23rd best prospect in Alabama.







































RAZORBACK TRENDS

	2023	Stroak	Pittman
Overall	2-6	L6	21-23
At Home	2-2	L2	14-9
On the Road	0-3	L4	4-12
Neutral	0-1	L1	3-2
September	2-3	L3	9-5
October	0-3	L3	5-10
November	0-0	L1	5-6
December/January	0-0	W2	2-2
vs. SEC	0-5	L6	10-21
vs. Non-Conference	2-1	L1	11-2
vs. Ranked Opponents	0-2	L2	5-15
Record in Games			
Decided by 7 pts or less	0-5	L5	4-14
Decided by 3 pts or less	0-2	L2	3-10
During the day	2-3	L3	15-16
At night	0-3	L3	6-7
Record When Scoring			
Less than 21 points	0-2	L5	2-8
21+ points	2-4	L4	19-15
30+ points	1-2	L2	13-7
40+ points 50+ points	1-0 1-0	W7 W3	9-2 3-1
50+ politis	1-0	WJ	3-1
Record When Allowing			
Less than 14 points	2-1	L1	8-2
Less than 21 points	2-0	W2	11-1
21+ points	0-5	L5	10-21
Record When			
Scoring first	1-6	L6	16-11
Opponents score first	1-0	W1	5-12
Leading after the 1Q	2-2	L2	16-7
Trailing after the 10	0-3	L5	3-14
Tied after the 1Q Leading at halftime	0-1 2-2	L1 L2	2-2 16-6
Trailing at halftime	0-4	L8	5-17
Tied at halftime	0-0	L2	0-0
Leading after the 3Q	2-0	W16	19-2
Trailing after the 3Q	0-5	L11	1-19
Tied after the 3Q In overtime games	0-1 0-0	L2 W2	1-2 2-0
in over time games	0 0	WL	20
Record With			
Less than 400 yards total offense	2-4	L4	7-10
400+ yards total offense 500+ yards total offense	0-2 0-0	L2 W6	14-13 7-2
600+ yards total offense	0-0	W2	3-1
Less than 100 yards rushing	0-2	L4	1-5
100+ vards rushing	2-4	L4	20-18
200+ yards rushing	0-0	W4	13-7
300+ yards rushing	0-0	W3	4-1
Less than 200 yards passing	1-3	L3	8-8
200+ yards passing 300+ yards passing	1-3 0-0	L3 W2	13-15
400+ yards passing	0-0	L2	0-0
A 300-yard passer	0-0	W2	3-4
A 100-yard rusher	0-0	W4	10-7
Record When Allowing			
Less than 200 total yards	0-0	W6	0-0
200+ total yards	2-6	L6	21-23
	2-0		14-20
	0-4	L4	17 LU
300+ total yards	0-4 0-3		10-15
300+ total yards 400+ total yards	0-4 0-3 2-1	L4 L3 L1	10-15 8-2
300+ total yards 400+ total yards Less than 100 rush yards 100+ rush yards	0-4 0-3 2-1 0-5	L4 L3 L1 L6	10-15 8-2 13-21
300+ total yards 400+ total yards Less than 100 rush yards 100+ rush yards 200+ rush yards	0-4 0-3 2-1 0-5 0-1	L4 L3 L1 L6 L2	10-15 8-2 13-21 3-9
300+ total yards 400+ total yards Less than 100 rush yards 100+ rush yards 200+ rush yards Less than 200 pass yards	0-4 0-3 2-1 0-5 0-1 1-2	L4 L3 L1 L6 L2 L2	10-15 8-2 13-21 3-9 8-6
300+ total yards 400+ total yards Less than 100 rush yards 100+ rush yards 200+ rush yards Less than 200 pass yards 200+ pass yards	0-4 0-3 2-1 0-5 0-1 1-2 1-4	L4 L3 L1 L6 L2 L2 L4	10-15 8-2 13-21 3-9 8-6 13-17
300+ total yards 400+ total yards Less than 100 rush yards 100+ rush yards 200+ rush yards Less than 200 pass yards 200+ pass yards 300+ pass yards 400+ pass yards	0-4 0-3 2-1 0-5 0-1 1-2	L4 L3 L1 L6 L2 L2	10-15 8-2 13-21 3-9 8-6
300+ total yards 400+ total yards Less than 100 rush yards 100+ rush yards 200+ rush yards Less than 200 pass yards 200+ pass yards 300+ pass yards 400+ pass yards A 300-yard passer	0-4 0-3 2-1 0-5 0-1 1-2 1-4 0-1 0-0 0-1	L4 L3 L1 L6 L2 L2 L4 L1 W1	10-15 8-2 13-21 3-9 8-6 13-17 7-5 2-2 7-5
300+ total yards 400+ total yards Less than 100 rush yards 100+ rush yards 200+ rush yards Less than 200 pass yards 200+ pass yards 300+ pass yards 400+ pass yards A 300-yard passer	0-4 0-3 2-1 0-5 0-1 1-2 1-4 0-1 0-0	L4 L3 L1 L6 L2 L2 L4 L1 W1	10-15 8-2 13-21 3-9 8-6 13-17 7-5 2-2
300+ total yards 400+ total yards Less than 100 rush yards 100+ rush yards 200+ rush yards Less than 200 pass yards 200+ pass yards 300+ pass yards 400+ pass yards A 300-yard passer A 100-yard rusher	0-4 0-3 2-1 0-5 0-1 1-2 1-4 0-1 0-0 0-1	L4 L3 L1 L6 L2 L2 L4 L1 W1	10-15 8-2 13-21 3-9 8-6 13-17 7-5 2-2 7-5
300+ total yards 400+ total yards Less than 100 rush yards 100+ rush yards 200+ rush yards Less than 200 pass yards 200+ pass yards 300+ pass yards 400+ pass yards 4 100- yard passer A 100- yard rusher Record When Having No turnovers	0-4 0-3 2-1 0-5 0-1 1-2 1-4 0-1 0-0 0-1	L4 L3 L1 L6 L2 L2 L4 L1 W1	10-15 8-2 13-21 3-9 8-6 13-17 7-5 2-2 7-5 4-10
300+ total yards 400+ total yards Less than 100 rush yards 100+ rush yards 200+ rush yards Less than 200 pass yards 200+ pass yards 300+ pass yards 400+ pass yards 400+ pass yards A 300-yard passer A 100-yard rusher Record When Having No turnovers Less than 3 turnovers	0-4 0-3 2-1 0-5 0-1 1-2 1-4 0-1 0-0 0-1 0-1 2-1 2-6	L4 L3 L1 L6 L2 L2 L4 L1 W1 L1 L2 L1 L1 L1 L2	10-15 8-2 13-21 3-9 8-6 13-17 7-5 2-2 7-5 4-10 9-5 20-21
300+ total yards 400+ total yards Less than 100 rush yards 100+ rush yards 200+ rush yards 200+ rush yards 200+ pass yards 200+ pass yards 300+ pass yards 300+ pass yards 400+ pass yards A 300-yard passer A 100-yard rusher Record When Having No turnovers Less than 3 turnovers 3 or more turnovers	0-4 0-3 2-1 0-5 0-1 1-2 1-4 0-1 0-0 0-1 0-1 2-1 2-6 0-0	L4 L3 L1 L6 L2 L2 L4 L1 W1 L1 L2 L1 L1 L6 W1	10-15 8-2 13-21 3-9 8-6 13-17 7-5 2-2 7-5 4-10 9-5 20-21
300+ total yards 400+ total yards Less than 100 rush yards 100+ rush yards 200+ rush yards 200+ rush yards 200+ pass yards 200+ pass yards 300+ pass yards 300+ pass yards 400+ pass yards A 300-yard passer A 100-yard rusher Record When Having No turnovers Less than 3 turnovers 3 or more turnovers No takeaways	0-4 0-3 2-1 0-5 0-1 1-2 1-4 0-1 0-0 0-1 0-1 2-1 2-6 0-0 0-2	L4 L3 L1 L6 L2 L2 L4 L1 W1 L1 L2 L1 L2 L1 L1 L2	10-15 8-2 13-21 3-9 8-6 13-17 7-5 2-2 7-5 4-10 9-5 20-21 1-2 3-10
300+ total yards 400+ total yards Less than 100 rush yards 100+ rush yards 200+ rush yards 200+ rush yards Less than 200 pass yards 200+ pass yards 300+ pass yards 400+ pass yards 400+ pass yards A 300-yard passer A 100-yard rusher Record When Having No turnovers Less than 3 turnovers No takeaways Less than 3 takeaways	0-4 0-3 2-1 0-5 0-1 1-2 1-4 0-1 0-0 0-1 2-1 2-6 0-0 0-2 1-5	L4 L3 L1 L6 L2 L2 L4 L1 W1 L1 L1 L2 L1 L1 L2 L1 L5	10-15 8-2 13-21 3-9 8-6 13-17 7-5 2-2 7-5 4-10 9-5 20-21 3-10 12-22
300+ total yards 400+ total yards Less than 100 rush yards 100+ rush yards 200+ rush yards Less than 200 pass yards 200+ pass yards 300+ pass yards 400+ pass yards 400+ pass yards A 300-yard passer A 100-yard rusher Record When Having No turnovers Less than 3 turnovers 3 or more turnovers No takeaways Less than 3 takeaways 3 or more takeaways	0-4 0-3 2-1 0-5 0-1 1-2 1-4 0-1 0-0 0-1 0-1 2-1 2-6 0-0 0-2 1-5 1-1	L4 L3 L1 L6 L2 L2 L4 L1 L1 L6 WI L1 L2 L1 L6 WI L1 L5 L1 L5 L1	10-15 8-2 13-21 3-9 8-6 13-17 7-5 2-2 7-5 4-10 9-5 20-21 1-2 3-10 12-22 9-1
300+ total yards 400+ total yards Less than 100 rush yards 100+ rush yards 200+ rush yards 200+ rush yards Less than 200 pass yards 200+ pass yards 300+ pass yards 400+ pass yards 400+ pass yards A 300-yard passer A 100-yard rusher Record When Having No turnovers Less than 3 turnovers No takeaways Less than 3 takeaways	0-4 0-3 2-1 0-5 0-1 1-2 1-4 0-1 0-0 0-1 2-1 2-6 0-0 0-2 1-5	L4 L3 L1 L6 L2 L2 L4 L1 W1 L1 L1 L2 L1 L2 L3 L4 L1 L1 L1 L2 L4 L1 L1 L5	10-15 8-2 13-21 3-9 8-6 13-17 7-5 2-2 7-5 4-10 9-5 20-21 3-10 12-22
300+ total yards 400+ total yards Less than 100 rush yards 100+ rush yards 200+ rush yards 200+ rush yards 200+ pass yards 200+ pass yards 300+ pass yards 400+ pass yards 400+ pass yards 400+ pass yards A 300-yard passer A 100-yard rusher Record When Having No turnovers Less than 3 turnovers 3 or more turnovers No takeaways Less than 3 takeaways 3 or more takeaways Win turnover battle Lost turnovers bettle Turnovers even	0-4 0-3 2-1 0-5 0-1 1-2 1-4 0-1 0-0 0-1 2-1 2-6 0-0 0-2 1-5 1-1 2-1 2-1 2-4 0-1	L4 L3 L1 L6 L2 L2 L4 L1 W1 L1 L2 L1 L6 W1 L1 L6 W1 L3 L5 L1 L1 L6 L3	10-15 8-2 13-211 3-9 8-6 13-17 7-5 2-2 7-5 4-10 9-5 20-21 1-2 3-10 12-22 9-1 14-1 2-11 5-11
300+ total yards 400+ total yards Less than 100 rush yards 100+ rush yards 200+ rush yards 200+ rush yards 200+ pass yards 200+ pass yards 300+ pass yards 300+ pass yards 400+ pass yards 400+ pass yards A 300-yard passer A 100-yard rusher Record When Having No turnovers Less than 3 turnovers 3 or more turnovers No takeaways Less than 3 takeaways 3 or more takeaways Win turnover battle Lost turnover battle	0-4 0-3 2-1 0-5 0-1 1-2 1-4 0-1 0-0 0-1 2-1 2-6 0-0 0-2 1-5 1-1 2-1 0-4	L4 L3 L1 L6 L2 L2 L4 L1 L1 L1 L1 L2 L1 L1 L1 L6 W1 L3 L5 L1 L1 L6 L6 L1 L6 L6 L6 L6 L7 L8	10-15 8-2 13-21 3-9 8-6 13-17 7-5 2-2 7-5 4-10 9-5 20-21 12-22 9-1 14-1

RAZORBACK NOTEBOOK

HEAD HOG

- Fourth-year head coach Sam Pittman leads Arkansas in 2023 on the heels of its second straight bowl appearance.
- Pittman has led the Razorbacks to seven-plus wins in two consecutive seasons as well as bowl eligibility in each of the last three seasons
- Pittman is the fourth Arkansas head coach in history to lead the Razorbacks to bowl eligibility in each of their first three seasons on the job, joining Lou Holtz (1977-79), Ken Hatfield (1984-86) and Houston Nutt (1998-2000).
- Saturday's game at Florida marks Pittman's 45th game as the head coach at Arkansas. Of those 45 games, 39 have come against an opponent from the SEC, a Power 5 foe and/ or an opponent ranked in the AP Top 25 poll.
- Arkansas has beat five ranked FBS teams under Pittman. Since his first season, 30 of Arkansas' 42 FBS foes have either been ranked or received votes in the national polls.



Sam Pittman is the fourth Arkansas head coach in history to lead the Razorbacks to bowl eligiblity in each of their first three seasons, joining Lou Holtz, Ken Hatfield and Houston Nutt.

QB1

- QB KJ Jefferson, the unquestioned leader of the Arkansas offense, is the Razorbacks' full-time starting quarterback for a third consecutive season and is set to make his 35th career start under center this Saturday on the road against Florida.
- Arkansas has a 18-13 record including two bowl victories in games that Jefferson has started since the 2021 season.
- Voted a captain by his Razorback teammates for the third consecutive season, Jefferson is just the second three-time team captain in school history. He follows Herbert Fishback, a three-time team captain from 1895-97 at Arkansas - the second, third and fourth years of the program's existence.
- Jefferson has led the Hogs to a bowl game in back-to-back seasons, highlighted by a nine-win season in 2021 - their most wins in a year since 2011. He led the Razorbacks to their first bowl game win since the 2016 Liberty Bowl and their first New Year's Day bowl game win since the 2000 Cotton Bowl.
- In 2022, Jefferson passed for 2,648 yards and 24 scores with just five interceptions, completing 68% of his passes and surpassing his 2021 percentage (67.3%) for the secondbest all-time single-season mark at Arkansas.
- Jefferson also totaled 640 rushing yards with nine scores, becoming the first Arkansas quarterback to rush for 500-plus yards in back-to-back seasons since QB Matt Jones (2001-04).
- Jefferson's name is all over the program's record book, having already cracked the career top five for:
 - » Pass attempts: 885 No. 4
 - » Pass completions: 579 No. 3
 - » Passing yards: 7,351 No. 5
 - » Touchdown passes: 62 No. 2
 - » Total plays: 1,359 No. 1
 - » Total yards: 8,980 No. 1
 - » Touchdown responsibility: 82 No. 1
- Jefferson broke a pair of school records against Texas A&M (Sept. 30), setting the program's new top marks in touchdown responsibility and total offense.



KJ Jefferson is one of three quarterbacks in Arkansas history to throw for 7.000 yards and 60 touchdowns in their career.

- Jefferson has accounted for 82 total touchdowns 62 passing touchdowns, 20 rushing touchdowns from 2019-23, breaking QB Matt Jones' mark of 77 total touchdowns - 53 passing, 24 rushing - from 2001-04 in nine fewer games played.
- The next school records in Jefferson's sights are career pass completions, touchdown passes and passing yards:
 - » Jefferson's 579 career pass completions rank third behind QB Tyler Wilson's record of 593 » Jefferson's 62 career touchdown passes rank second behind QB Brandon Allen's record of 64.

 - » Jefferson's 7,351 career passing yards are 414 yards shy of QB Tyler Wilson's program record of 7,765.
- Jefferson is one of only three quarterbacks in Arkansas history to throw for 7,000 or more passing yards with 60 or more passing touchdowns. Below is a list of the three Razorback quarterbacks to accomplish the feat, in order by passing yards:

Rank	Player	Passing Yards	Passing Touchdowns	Years at Arkansas
1.	Ryan Mallett	7,493	62	2009-10
2.	Brandon Allen	7,463	64	2012-15
3.	KJ Jefferson	7,351	62	2019-pres.

RAZORBACK NOTEBOOK

RUNNIN' RAZORBACKS

- Led by the four-headed monster of RB Raheim Sanders, QB KJ Jefferson, RB AJ Green and **RB Rashod Dubinion**, Arkansas rushing attack was one of the nation's most explosive in 2022.
- The quartet of Sanders (1,443 yards, 10 touchdowns), Jefferson (640 yards, nine touchdowns), Green (414 yards, three touchdowns) and Dubinion (293 yards, five touchdowns) accounted for 90.7% (2,788 yards) of the Razorbacks' 3,075 total rushing yards and 100% (27 touchdowns) of the Hogs' 27 total rushing touchdowns from a year ago.
- Arkansas finished the 2022 season ranked second in the SEC and seventh nationally in rushing, averaging 236.7 yards per game for a total of 3,075 rushing yards on the year.
- Arkansas totaled 200 or more rushing yards in nine of its 13 games in 2022, led by a 100-yard rusher in 10 of 13 games. Sanders recorded a team-leading seven 100-yard rushing games.
- The Hogs' nine 200-yard rushing games led the SEC and tied for third-most nationally in 2022.

ROCKET MAN

- RB Raheim "Rocket" Sanders, one of the country's top running backs, has battled through an injury-plagued 2023 season after injuring his knee in the season opener against Western Carolina.
- A preseason All-American, Sanders has missed five of the Hogs' eight games this season: Kent State (Sept. 9), BYU (Sept. 16), LSU (Sept. 23), Alabama (Oct. 14) and Mississippi State (Oct. 21).
- Sanders started all 13 games in 2022, emerging as one of the nation's premier running backs with 1,443 yards rushing and 10 touchdowns to go with 28 receptions for 271 yards and two scores.
- Sanders proved to be versatile out of the backfield, hauling in at least one pass in 11 of 13 games.
- Sanders' 1,443 rushing yards in 2022 were the fourth-most by a Razorback all-time and ranked second in the SEC and 13th nationally. Sanders finished the season as one of just 20 players at the FBS level to average of 100 yards rushing per game, averaging 111.0 yards per game.
- His 6.50 yards per carry in 2022 were good for fifth-best in school history and represented the best yards per carry mark since RB Felix Jones set the school record (8.74 ypc) in 2007.
- Sanders has rushed for 100 yards eight times in his career, doing so seven times in 2022. He eclipsed the 100-yard mark in each of the first three games of 2022, becoming the first Arkansas rusher to run for 100 yards in each of the first three games of a season since 2013.
- Sanders' seven 100-yard games in 2022 tied for the third-most in a season in school history. His eight career 100-yard games put him 11th all-time at Arkansas in just 27 career games.
- In 2022, Sanders was one of only two SEC rushers to eclipse the 1,000-yard mark on the ground and total double-digit rushing touchdowns. Ole Miss RB Quinshon Judkins, who finished as the SEC's leading rusher, also accomplished the feat.
- Sanders led the SEC in both total yards from scrimmage (1,714) and total yards from scrimmage per game (131.8). Nationally, he ranked ninth and 12th, respectively, in total yards from scrimmage and total yards from scrimmage per game.
- Sanders was the only SEC player and one of just six FBS players with 1,400 or more rushing yards and 250 or more receiving yards in 2022:

Player	School	Rushing Yards	Receiving Yards
RB Chase Brown	Illinois	1,643	240
RB Tyjae Spears	Tulane	1,581	256
RB Bijan Robinson	Texas	1,580	314
RB Deuce Vaughn	Kansas State	1,558	378
RB Keaton Mitchell	East Carolina	1,452	252
RB Raheim Sanders	Arkansas	1,443	271

- Sanders ran wild in the last year's win over Missouri State, totaling 167 rushing yards and a score on 22 carries (7.6 avg). He also hauled in two passes for 75 yards and a touchdown, becoming one of only two SEC players (Florida WR Percy Harvin) since 2000 to record 150+ rushing yards with a rushing score and 70+ receiving yards with a receiving score in a game.
- Sanders posted back-to-back games with 170+ yards rushing, going for 175 yards and two scores on 15 carries in win at BYU and followed up with 171 yards on 16 carries in win at Auburn. The performance at Auburn garnered him his first SEC Offensive Player of the Week award.
- Sanders became the second Arkansas player in the past 25 seasons to have 200 rushing yards and three rushing touchdowns against a ranked opponent after exploding for 232 yards fifth-most in Arkansas history - and three scores against No. 14 Ole Miss to earn his second SEC Offensive Player of the Week honor of the season. RB Darren McFadden also accomplished the feat in a 50-48 win over No. 1 LSU during the 2007 campaign.
- For his career, Sanders has totaled 2,112 rushing yards and 17 rushing touchdowns on 370 carries (5.7 ypc) over 29 games. Sanders is just 295 rushing yards shy of matching RB Madre Hill's mark of 2,407 and cracking the top 10 on Arkansas' career rushing yards list.



Rashod Dubinion was the Razorbacks' leading rusher and receiver against Mississippi State (Oct. 21), totaling a team-high 47 rushing yards and registering a team-high five catches.



Raheim Sanders has six career games with multiple rushing touchdowns. He recorded his fifth career game with two rushing scores in the Hogs' season-opening win against Western Carolina.

RAZORBACKS IN THE NFL

#PR@HOGS



40	a f	Ωct	20	20	122

Name	Pos
Hjalte Froholdt	0L
Feleipe Franks *	TE
Matt Landers ^	WR
Drew Sanders	LB
Jerry Jacobs	DB
Frank Ragnow	0L
Dan Skipper	0L
McTelvin Agim	DL
Montaric Brown	DB
Jeremiah Ledbetter	DL
Dalton Wagner *	0L
Hunter Henry	TE
Deatrich Wise Jr.	DL
Jonathan Marshall ^	DL
Armon Watts	DL
Jason Peters	0L
Brandon Allen	QB
Dre Greenlaw	LB
Treylon Burks	WR
Kamren Curl	DB
De'Jon Harris	LB
John Ridgeway	DL
Ricky Stromberg	0L

* Reserve/Injured // ^ Practice Squad

NFL Team

Arizona Cardinals Atlanta Falcons Carolina Panthers **Denver Broncos** Detroit Lions **Detroit Lions** Detroit Lions Indianapolis Colts Jacksonville Jaguars Jacksonville Jaguars Las Vegas Raiders New England Patriots **New England Patriots** Pittsburgh Steelers Pittsburgh Steelers Seattle Seahawks San Francisco 49ers San Francisco 49ers Tennessee Titans **Washington Commanders Washington Commanders** Washington Commanders **Washington Commanders**

HOG POD BO MATTINGLY

THE HOG POD WITH BO MATTINGLY

Check out the Hog Pod with Bo Mattingly for great stories and insight about Razorback football, including episodes with AD Hunter Yurachek, head coach Sam Pittman, offensive coordinator Dan Enos, co-defensive coordinator Marcus Woodson, QB KJ Jefferson and RB Raheim Sanders and many others. Find The Hog Pod anywhere you get your podcasts, or visit ArkansasRazorbacks.com/TheHogPod.

RAZORBACK NOTEBOOK

DYNAMIC DUO

- QB KJ Jefferson and RB Raheim Sanders, among the league's best at their respective positions a year ago, combined for 5,001 all-purpose yards and 45 total touchdowns in 2022.
- The duo tallied 2,083 total rushing yards while also combining for 5.5 yards per carry and 19 rushing touchdowns to form one of the country's most elite 1-2 punches.
- Sanders narrowly missed on winning the SEC rushing title as a true sophomore, finishing with 1,443 rushing yards second to only Ole Miss RB Quinshon Judkins (1,567 rushing yards). Sanders' 6.5 yards per carry tied for the league's best.
- His 10 rushing touchdowns led the Razorbacks, one ahead of Jefferson's nine rushing touchdowns.
- Jefferson, meanwhile, has been responsible for 82 touchdowns 62 passing and 20 rushing and has passed for more than 2,600 yards and rushed for more than 600 yards each season since taking over as the full-time starter in 2021.

WANTED: PASS CATCHERS

- Arkansas is tasked with replacing five of the team's top six pass catchers from last season. WR Jadon Haselwood led the Razorbacks in receptions with 59, while WR Matt Landers led the squad in both receiving yards (901) and touchdowns (8).
- In total, the Hogs will need to replace 2,399 yards (78.6%), 167 receptions (72.3%) and 21 receiving touchdowns (80.8%).
- RB Raheim Sanders returns as the Razorbacks' leading receiver after posting 28 catches for 271 receiving yards with a pair of touchdowns in 2022. Sanders, who caught at least one pass in 11 of Arkansas' 13 games last season, has tallied 46 receptions for 438 yards and three touchdowns over 29 career games as a Hog.
- TE Ty Washington caught his first career pass in last season's Liberty Bowl victory over Kansas for a 17-yard touchdown. He had a career day against Ole Miss (Oct. 7), finishing with seven receptions for a team-high 90 yards and two touchdowns.
- Arkansas' top-five returning pass catchers, led by Sanders, are listed below in order of career receptions:

Rank	Player	Receptions	Receiving Yards	Receiving Touchdowns
1.	RB Raheim Sanders	46	438	3
2.	RB Rashod Dubinion	25	191	2
3.	RB AJ Green	17	165	1
5.	WR Jaedon Wilson	13	192	1
4.	WR Bryce Stephens	12	114	1

- In addition to the returners, transfers **WR Andrew Armstrong** (Texas A&M-Commerce), **WR Tyrone Broden** (Bowling Green) and **WR Isaac TeSlaa** (Hillsdale College) have provided veteran experience to the Hogs' wideout room.
- The Razorbacks' trio of wide receiver transfers, who have combined for 342 career receptions for 5,453 receiving yards and 53 receiving touchdowns, are listed below in order of career receptions:

Rank	Player	Receptions	Receiving Yards	Receiving Touchdowns
1.	WR Isaac TeSlaa (Hillsdale)	139	2,333	20
2.	WR Andrew Armstrong (TAMUC)	120	1,837	20
3.	WR Tyrone Broden (Bowling Green)	83	1,283	13

HE HASZ HANDS

- TE Luke Hasz emerged as a important piece of Arkansas' offense before an injury against Texas A&M (Sept. 30).
- Through the Razorbacks' first five games of the season, Hasz ranked second on the team in receptions (16), receiving yards (253), receiving yards per game (50.6) and receiving touchdowns (3) before going down with an injury.
- At the time of his injury, Hasz also ranked second on the Razorbacks in yards per catch (15.8).
- Hasz ranked first among all freshmen tight ends in receiving yards and ranked seventh among all FBS tight ends in receiving yards at the time of his injury.
- Hasz ranked second among all SEC tight ends in receiving yards behind only Georgia TE Brock Bowers (413 yards).
- Hasz ranked second among all SEC freshmen in receiving yards behind only Vanderbilt WR London Humphreys (299 yards) at the time of his injury.
- Hasz caught a team-leading six passes for a team-high 116 yards and two touchdowns at LSU (Sept. 23), becoming the first Arkansas freshman with multiple receiving touchdowns in a game since TE Hunter Henry did so at LSU in 2013.
- Hasz was also the first Razorback freshman to log 100 or more receiving yards with two or more touchdowns in a game since RB Jonathan Williams did so against Kentucky in 2012.



Luke Hasz is the first Arkansas freshman since 2012 to log 100+ receiving yards with multiple touchdowns in a game.

RAZORBACK NOTEBOOK

O-LINE BY THE NUMBERS

- Arkansas offensive line coach Cody Kennedy is replacing multiple starters for the first time in his tenure at Arkansas following the departures of multiple-year starters OL Ricky Stromberg at center and OL Dalton Wagner at right tackle. Stromberg started 44 games in his career, including the final 25, and Wagner started 40 total games across five seasons as a Hog.
- In 2022, the Razorback offensive line helped pave the way for one of the most dynamic offenses in school history, gaining 6,128 total yards second-most in school history and rushing for 3,077 yards - 10th-most in school history. The offensive line allowed RB Raheim Sanders to rush for 1,443 yards - fourth-most in program history and the most since 2015.
- The Hogs return only three players that all started games on the offensive line during the 2022 season: **OL Brady Latham** (team-high 43 career starts), **OL Beaux Limmer** (37 career starts with a team-high 32 consecutive starts) and **OL Ty'Kieast Crawford** (6 career starts).
- A list of Arkansas' returning offensive linemen is below in order by career games played:

Player	Career Games Played	Career Starts (Consecutive Starts)
OL Brady Latham	44	43 (7)
OL Beaux Limmer	45	37 (32)
OL Ty'Kieast Crawford	34	6 (0)
Total	123	86

- Last season, Limmer produced a stellar campaign as the team's starting right guard in the first 12 games before getting the nod at center in the AutoZone Liberty Bowl victory over Kansas (Dec. 28). The Tyler, Texas, native, who earned third-team All-America honors from Pro Football Focus, second-team All-SEC recognition from the Associated Press and PFF and fourth-team All-SEC praise from Phil Steele, has started 30 straight games - the longest streak of consecutive starts on the team - with 35 total starts in his career.
- During the summer, Limmer became a viral sensation after a video of him squatting 700 pounds made the rounds on Twitter. As of Aug. 27, 2023, the video has garnered more than 300,000 impressions and was shared by Bleacher Report and Barstool Sports.
- Latham started all 13 games for the second straight season to run his consecutive starts to a then team-longest 36 games, starting all 13 games at left guard. The Jenks, Okla., native earned third-team All-SEC honors from Pro Football Focus after committing only two penalties and allowing only two sacks all season long.
- Arkansas will also have plenty of options with the additions of transfer OL Joshua Braun (Florida) as well as the continued emergence of a talented trio of young studs in redshirt freshman OL Andrew Chamblee, redshirt freshman OL E'Marion Harris, sophomore OL Patrick Kutas and redshirt sophomore OL Devon Manuel.
- A transfer from Florida, Braun started in seven of the 13 games he appeared in at left and right guard during the 2021 season, helping the Gator offense stay in the top 16 in total offense all year. The Live Oak, Fla., native was a key piece of an offensive line that only allowed 14 sacks/1.08 per game, tied for the seventh lowest in FBS and second in the SEC.
- Braun blocked for Florida's 717 total yards of offense against Samford (Nov. 13), which ranked second all-time in program history and third-most by a team that season. He anchored a line that led Florida to rank No. 23 nationally in rushing yards per game (208.7) that season as the Gators averaged 5.5 yards per carry to rank first in the SEC and fourth in the country.

ACTION JACKSON

- DL Landon Jackson has solidified himself as the Razorbacks' most dominant pass rusher this season.
- Jackson leads the team in tackles for loss (10.5) and sacks (5.5) through the team's first eight games of the year.
- Jackson, who began his career at LSU, set career highs in tackles (11), tackles for loss (3.5) and sacks (3.5) at Alabama (Oct. 14), recorded his first career double-digit tackling performance in the breakout performance.
- Jackson's 3.5 sacks were the most by an Arkansas defender since Trey Flowers had 3.5 against Auburn in 2012. Jackson was also the first Arkansas defender with three sacks in a game since Chris Smith had three against Southern Miss in 2013.
- Jackson's 3.5 sacks were the most sacks by a Razorback defender against Alabama since 2006.
- In 2022, Jackson played in all 13 games with seven starts and finished the campaign with 23 total tackles, 3.5 tackles for loss and one forced fumble. Jackson's three sacks ranked fifth on the team.
- With Jackson's help, Arkansas set a single-season program record for sacks in 2022 with 42 the most since logging 40 sacks as a team in 1998. The Razorbacks ranked first in the SEC and tied for seventh nationally in sacks in 2022.

NO-FLY ZONE

- Since the start of 2020 (Sam Pittman's first year as head coach), the Hogs have totaled 43 interceptions in 44 games.
- Arkansas tallied 13 interceptions in 10 games in 2020, 13 interceptions in 13 games in 2021 and nine interceptions in 13 games in 2022. Arkansas has eight interceptions through the first eight games of the 2023 campaign.
- The Hogs have returned three interceptions for touchdowns this season, one shy of matching their most interceptions returned for touchdowns since 2016 (4). Arkansas' three interceptions returned for touchdowns ranks second nationally.
- The Hogs began 2023 with a four-interception effort in the win against Western Carolina (Sept. 3), the team's most in a game since picking off six against Ole Miss in 2020.

Landon Jackson is the first Razorback defender to rack up 3.5 sacks in a game since the 2012 season.

- DB Dwight McGlothern boasts a team-leading seven career interceptions, including two through the Razorbacks' first eight games of the 2023 campaign.
- In 18 career games as a Razorback, McGlothern has totaled six interceptions. In 2022, the LSU transfer earned second-team All-SEC honors from the league's coaches and third-team recognition from Pro Football Focus after leading the Razorbacks and ranking second in the league with four interceptions.
- The Houston, Texas, native turned in a career year, starting all 13 games in the Arkansas secondary at cornerback and racking up career highs in total tackles (52), interceptions (4), forced fumbles (2), fumbles recovered (1) and passes defended (10).

HUD ISLAND

- DB Hudson Clark, a former walk-on, has developed into one of the Razorbacks' most dependable defensive backs.
- For his career, Clark has recorded five interceptions, second-most among all active Razorback defenders.
- In 2022, Clark earned first-team All-SEC honors from USA Today after posting career highs in games played (13), starts (10) and tackles (67) while seeing playing time in multiple positions in the Arkansas secondary. His 67 tackles ranked fourth on the Hogs, and his 11 pass breakups led the team. Clark's two forced fumbles and two fumble recoveries also tied for the team lead.

ACTIVE CAREER LEADERS

TACKLES					
Rank	Player, Position, Class	Tackles			
1.	Antonio Grier, LB, *R-Sr.	255			
2.	Hudson Clark, DB, R-Sr.	169			
	Jaheim Thomas, LB, R-Jr.	169			
4.	Alfahiym Walcott, DB, *Sr.	152			
5.	Chris Paul Jr., LB, R-So.	112			

TACKLES FOR LOSS

Rank	Player, Position, Class	TFL
1.	Trajan Jeffcoat, DL, *R-Sr.	26.5
2.	John Morgan III, DL, *R-Sr.	25.0
3.	Antonio Grier, LB, *R-Sr.	23.5
4.	Landon Jackson, DL, Jr.	14.0
5.	Keivie Rose, DL, R-Sr.	13.5
	Jaheim Thomas, LB, R-Jr.	13.5
	Zach Williams, DL, *Sr.	13.5

SACKS

Rank	Player, Position, Class	Sacks
1.	John Morgan III, DL, *R-Sr.	16.0
2.	Trajan Jeffcoat, DL, *R-Sr.	14.0
3.	Antonio Grier, LB, *R-Sr.	10.0
4.	Landon Jackson, DL, Jr.	8.5
	Zach Wiliams, DL, Sr.	8.0

INTERCEPTIONS

Rank	Player, Position, Class	INT
1.	Dwight McGlothern, DB, Sr.	7
2.	Hudson Clark, DB, R-Jr.	5
	Alfahiym Walcott, DB, *Sr.	5
4.	Antonio Grier, LB, *R-Sr.	3
5.	Quincey McAdoo, DB, So.	2

RUSHING

Rank	Player, Position, Class	Yards
1.	Raheim Sanders, RB, Jr.	2,112
2.	KJ Jefferson, QB, R-Sr.	1,629
3.	AJ Green, RB, Jr.	891
4.	Dominique Johnson, RB, R-Jr.	668
5.	Rashod Dubinion, RB	553

RECEPTIONS

Rank	Player, Position, Class	Receptions/Yards
1.	Isaac TeSlaa, WR, Sr.	139/2,333
2.	Andrew Armstrong, WR, R-Sr.	120/1,837
3.	Tyrone Broden, WR, R-Sr.	83/1,283
4.	Raheim Sanders, RB, Jr.	46/438
5.	Var'keyes Gumms, TE	36/485



THE RAZORBACK DAILY

The Razorback Daily is the official daily podcast of the Arkansas Razorbacks. Hosted by Quinn Grovey and Matt Zimmerman, it's the one-stop shop for everything fans need to know about the Hogs: the biggest stories, exclusive interviews and opinions on the most important news of the day. Find The Razorback Daily anywhere you get your podcasts, or visit **linktr.ee/razorbackdaily.**

RAZORBACK NOTEBOOK

CAM KICKS FOR A CAUSE

- For every field goal made this season, K Cam Little has pledged to donate \$50 to Down Syndrome Connection of Northwest Arkansas.
- In 34 career games over two-plus seasons as the Hogs' full-time kicker, he has totaled \$1,060 in made field goals—donating all the money to the DSCNWA.
- In 2021, Little donated \$10 per made field goal to DSCNWA while turning in one of the best freshman campaigns in program history, earning Freshman All-America praise from the Football Writers Association of America.
- During his first season, Little connected on 20-of-24 (83.3%) field goal attempts, was a perfect 46-for-46 on point after attempts and led the Hogs with 106 points just the sixth 100-point season by an Arkansas kicker in history.
- Little's freshman campaign etched his name into the Arkansas record book as his 20 made field goals tied K Todd Wright (20 field goals in 1989) for third-most in a season.
- Nationally, Little's 20 field goals were second-most among all FBS freshman kickers, and his field goal percentage (83.3%) was the best among all FBS freshman kickers (min. 20 FG attempts).
- In 2022, Little increased his contribution by \$10 per made field goal, donating \$20 to DSCNWA with every made field goal attempt. He drilled 13-of-16 (81.3%) field goals and was a perfect for 50-for-50 on PATs.
- Through eight games of the 2023 season, Little has connected on 12-of-13 (92.3%) field goal attempts and all 22 of his point after attempts.
- Little's four 50+ yard field goals this season are one shy of K Steve Little's single-season school record of five (1977).
- Little drilled a career-long 56-yard field goal at Ole Miss (Oct. 7). He also made three field goals, including two 50+ yard field goals, against Texas A&M (Sept. 30) to tie for the most made field goals in a Southwest Classic game.
- Little is the first Razorback to make two field goals of 50+ yards in a game since K Steve Little did so against Oklahoma State in 1976 (53 & 57).
- For his career, Little is 45-of-53 (84.9%) on field goal attempts, including a 29-of-30 (96.7%) mark on field goals from inside 40 yards. Little's seven career 50+ yard field goals are two shy of Little's school record of nine.
- His career field goal percentage of 84.9% ranks first alltime in Arkansas history (minimum 20 made field goals).
- Little's career numbers from 1-19 yards, 20-29 yards, 30-39 yards, 40-49 yards and over 50 yards are below:
 - » From 1-19 yards: N/A
 - » From 20-29 yards: 18-for-18 (100%)
 - » From 30-39 yards: 11-for-12 (91.7%)
 - » From 40-49 yards: 9-for-13 (69.2%)
 - » Over 50 yards: 7-for-10 (70%)
- Little is a perfect 118-for-118 on PAT attempts in his career and owns the school record for consecutive PAT made (118), a streak that ranks second among active FBS kickers.

SCHOOL RECORD TRACKER - CAM LITTLE

Career Field Goals Made			Career PAT Attempts		Career PAT Made			Career Kick Scoring			
Rank	Player	Total	Rank	Player	Total	Rank	Player	Total	Rank	Player	Total
1.	Zach Hocker	61	1.	Zack Hocker	173	1.	Zach Hocker	171	1.	Zach Hocker	354
2.	Todd Wright	60	2.	Alex Tejada	140	2.	Alex Tejada	136	2.	Steve Little	280
3.	Steve Little	53	3.	Bill McClard	133	3.	Bill McClard	125	3.	Todd Wright	267
4.	Kendall Trainor	51	4.	Steve Little	131	4.	Steve Little	121	4.	Kendall Trainor	264
5.	Todd Latourette	47	5.	Cam Little	118	5.	Cam Little	118	5.	Cam Little	253
6.	Cam Little	45									



Cam Little has connected on 12-of-13 (92.3%) field goal attempts and all 22 of his extra-point tries this season.

extra-point tries this season.					
FIEL	D GOAL FUN	DRAISER			
Game	Opponent	Made-Att.	Money Raised		
1	Rice	1-1	\$10		
2	Texas	4-4	\$40		
3	Georgia Southern	1-1	\$10		
4	Texas A&M	2-2	\$20		
5	Georgia	0-1	\$0		
6	Ole Miss	1-2	\$10		
7	Auburn	1-2	\$10		
8	UAPB	1-1	\$10		
9	Mississippi State	3-4	\$30		
10	LSU	3-3	\$30		
11	Alabama	0-0	N/A		
12	Missouri	2-2	\$20		
13	Penn State	1-1	\$10		
14	Cincinnati	1-1	\$20		
15	South Carolina	0-1	\$0		
16	Missouri State	1-1	\$20		
17	Texas A&M	0-1	\$0		
18	Alabama	2-2	\$40		
19	Mississippi State	1-1	\$20		
20	BYU	1-1	\$20		
21	Auburn	2-2	\$40		
22	Liberty	1-1	\$20		
23	LSU	1-1	\$20		
24	Ole Miss	0-1	\$0		
25	Missouri	2-2	\$40		
26	Kansas	1-1	\$20		
27	Western Carolina	0-0	N/A		
28	Kent State	0-0	N/A		
29	BYU	1-2	\$50		
30	LSU	3-3	\$150		
31	Texas A&M	3-3	\$150		
32	Ole Miss	2-2	\$100		
33	Alabama	2-2	\$100		
34	Mississippi State	1-1	\$50		
		45-53 (84.9%)	\$1,060		

RAZORBACK NOTEBOOK

POWER TO THE PORTAL

Arkansas added 39 scholarship newcomers during the offseason, including a handful of players from the transfer portal:

Player	Previous School	Player	Previous School
WR Andrew Armstrong	Texas A&M-Commerce	K/P Tyler Larco	UT Martin
P Devin Bale	Northern Colorado	DL John Morgan III	Pitt
DL Anthony Booker Jr.	Maryland	DL Keivie Rose	Louisiana Tech
OL Joshua Braun	Florida	TE Francis Sherman	Louisville
WR Tyrone Broden	Bowling Green	DB Jaheim Singletary	Georgia
QB Jacolby Criswell	North Carolina	DB Kee'yon Stewart	TCU
WR Marlon Crockett	Memphis	WR Isaac TeSlaa	Hillsdale College
LB Antonio Grier	South Florida	LB Jaheim Thomas	Cincinnati
TE Var'keyes Gumms	North Texas	OL Tommy Varhall	Maryland
DL Trajan Jeffcoat	Missouri	DB Alfahiym Walcott	Baylor
DB Lorando Johnson	Baylor		

THE NEW GUYS & THE OLD GUYS

- Two coaches from head coach Sam Pittman's original staff remain with assistant head coach/special teams coordinator Scott Fountain and associate head coach/running backs Jimmy Smith preparing for their fourth seasons at Arkansas.
- Smith was promoted to associate head coach during the offseason, while Fountain remains the Razorbacks' assistant head coach. Wide receivers coach Kenny Guiton and offensive line coach Cody Kennedy will be in their third season under Pittman with defensive line coach Deke Adams entering his second season after a successful first campaign in 2022.
- Arkansas touts five new coaches in the 2023 season:
 - » Defensive coordinator Travis Williams
 - » Co-defensive coordinator Marcus Woodson
 - » Defensive backs coach Deron Wilson
- » Tight ends coach Morgan Turner
- » Wide receivers coach Derek Kief (interim)
- Williams was hired as the Razorbacks' new defensive coordinator after leading the UCF defense. Woodson came from Florida State, where his secondary helped the Seminoles rank fourth nationally in pass defense in 2022.
- Wilson was added to coach the secondary after serving as an analyst last season at Florida. The New Orleans, La., native brings defensive coordinator experience from McNeese with him to Fayetteville.
- On the offensive side of the ball, Turner was named the Hogs' tight ends coach after running a tight end factory at Stanford for a decade. He has produced numerous NFL tight ends including Dalton Schultz, Austin Hooper, Zach Ertz and Colby Parkinson.
- Kief joined the Arkansas coaching staff as a senior quality control analyst for the offense before he was promoted to interim wide receivers through eight games of the 2023 season. He spent 2022 season on the field coaching at Towson.
- For the first time in school history, Arkansas has an all African-American coaching staff on one side of the ball. All four coaches on the defensive side are African-American: Williams, Woodson, Adams and Wilson.
- Currently, Arkansas is one of just two SEC schools (along with South Carolina) to have one side of the ball coached by an all African-American staff.

STRONG STARTS UNDER PITTMAN

- Head coach Sam Pittman has guided the Razorbacks to a 2-0 or better start in three consecutive seasons.
- Before Pittman, Arkansas had not started 2-0 or better in three straight seasons since 1998-2000 under Houston Nutt.

2021: 4-0 start

Week 1: W, 38-17 against Rice

Week 2: W, 40-21 against #15 Texas

Week 3: W, 45-10 against Georgia Southern

Week 4: W, 20-10 vs. #7 Texas A&M (Arlington, Texas)

2022: 3-0 start

Week 1: W, 31-24 against #23 Cincinnati


Week 2: W, 44-30 against South Carolina

Week 3: W, 38-27 against Missouri State

2023: 2-0 start

Week 1: W, 56-13 against Western Carolina

Week 2: W, 28-6 against Kent State



Sam Pittman has led the Hogs to a 2-0 or better start in three consecutive seasons - a feat not done at Arkansas since 1998-2000.

HOG TRACKER

- The Arkansas offense is 23-for-24 (95.8%) in the red zone this year with 16 touchdowns and seven field goals.
- Since the start of the 2020 campaign, the Arkansas defense has totaled 43 interceptions in 44 games - tied for third-most among SEC teams during that span.
- Under head coach Sam Pittman Arkansas has gained 400 or more total vards of offense in 27 of 44 games and rushed for 200 or more vards in 20 of 44 games. The Hogs are 14-13 when gaining 400 or more yards of total offense in a game and are 13-7 when rushing for 200 or more yards in a game.
- Of QB KJ Jefferson's 34 career starts under center, 14 have come against top-25 teams in the AP Poll. He has a 4-10 record in starts against top-25 opponents.
- Arkansas has scored 30+ points in 19 of QB KJ Jefferson's 34 career starts: 48 at Missouri (2020). 38 vs. Rice (2021), 40 vs. Texas (2021), 45 vs. Georgia Southern (2021), 51 at Ole Miss (2021), 45 vs. UAPB (2021), 31 vs. Mississippi State (2021), 35 at Alabama (2021), 34 vs. Missouri (2021), 31 vs. Cincinnati (2022), 44 vs. South Carolina (2022), 38 vs. Missouri State (2022), 52 at BYU (2022), 41 at Auburn (2022), 42 vs. Ole Miss (2022), 55 vs. Kansas (2022), 56 vs. Western Carolina (2023), 31 vs. BYU (2023), 31 at LSU (2023),
- Since 2021. Arkansas is 11-1 when **OB KJ Jefferson** has 10 or fewer carries. The Razorbacks are 7-13 when Jefferson has 11 or more carries during that span.
- QB KJ Jefferson has both thrown and rushed for a touchdown in a game 11 times in his career. He did so once as a redshirt freshman in 2020, twice as a redshirt sophomore during the 2021 campaign, seven times as a redshirt junior in 2022 and has done so once in 2023.
- QB KJ Jefferson has thrown for multiple scores in 20 career games. Jefferson has logged 10 career games with at least three passing touchdowns.
- LB Jaheim Thomas has tallied double-digit tackles in five of his first eight games as a Razorback. For his career, Thomas has six double-digit tackle games.
- K Cam Little has hit 45-of-53 field goals and all 118 of his point-after attempts in his career. His career field goal percentage (84.9%) currently ranks first all-time in Arkansas history (min. 20 made field goals).
- K Cam Little is a perfect 4-for-4 (100%) on 50+ yard field goals this season, including made field goals from 52 yard and 50 yards vs. Texas A&M (Sept. 30), 56 yards at Ole Miss (Oct. 7) and 55 vards at Alabama (Oct. 14). Little's four made field goals from 50+ vards lead all SEC kickers this season and are tied for first nationally.
- K Cam Little owns the Arkansas record for consecutive successful point after attempts with 118, a streak that ranks second among all active FBS kickers. Only Oregon K Camden Lewis (130) has logged more consecutive successful point after attempts.

SEC STANDINGS

EASTERN DIVISION

OVR	SEC	Home	Road	Strk
8-0	5-0	5-0	2-0	W8
7-1	3-1	4-1	2-0	W2
5-3	3-2	4-0	1-2	L1
5-2	3-2	4-0	1-2	W1
5-3	2-3	4-2	1-1	L3
2-6	1-5	2-1	0-4	L4
2-7	0-5	2-3	0-4	L7
	8-0 7-1 5-3 5-2 5-3 2-6	8-0 5-0 7-1 3-1 5-3 3-2 5-2 3-2 5-3 2-3 2-6 1-5	8-0 5-0 5-0 7-1 3-1 4-1 5-3 3-2 4-0 5-2 3-2 4-0 5-3 2-3 4-2 2-6 1-5 2-1	8-0 5-0 5-0 2-0 7-1 3-1 4-1 2-0 5-3 3-2 4-0 1-2 5-3 2-3 4-2 1-1 2-6 1-5 2-1 0-4

WESTERN DIVISION

Team	OVR	SEC	Home	Road	Strk
Alabama	7-1	5-0	4-1	3-0	W6
Ole Miss	7-1	4-1	5-0	2-1	W4
LSU	6-2	4-1	4-0	2-1	W3
Texas A&M	5-3	3-2	4-1	0-2	W1
Auburn	4-4	1-4	3-2	1-2	W1
Mississippi St.	4-4	1-4	3-2	1-2	L1
Arkansas	2-6	0-5	2-2	0-3	L6

SEC SCHEDULE

Saturday, Nov. 4 (Week 10)

Texas A&M at #11 Ole Miss | 11 a.m. | ESPN UConn at #19 Tennessee | 11 a.m. | SEC Network

Arkansas at Florida | 11 a.m. | ESPN2

Jacksonville State at South Carolina | 11 a.m. | ESPNU #14 Missouri at #1 Georgia | 2:30 p.m. | CBS Auburn at Vanderbilt | 3 p.m. | SEC Network Kentucky at Mississippi State | 6:30 p.m. | SEC Network #13 LSU at #8 Alabama | 6:45 p.m. | CBS

All times Central

HOGS IN THE POLLS

	AP	Coaches	CFP
Preseason	RV	RV	-
Sept. 5	RV	RV	-
Sept. 10	RV	RV	-
Sept. 17	NR	RV	-
Sept. 24	NR	NR	-
Oct. 1	NR	NR	-
Oct. 8	NR	NR	-
Oct. 15	NR	NR	-
Oct. 22	NR	NR	-
Oct. 29	NR	NR	-
Nov. 5			
Nov. 12			
Nov. 19			
Nov. 26			
Final			

RAZORBACK NOTEBOOK

ANDREW ARMSTRONG • R-SR. • WR

Reese's Senior Bowl Watch List

JAYLON BRAXTON • FR. • DB

The Athletic Midseason Freshman All-American

HUDSON CLARK • R-SR. • DB

Reese's Senior Bowl Watch List William V. Campbell Trophy Semifinalist

TY'KIEAST CRAWFORD • SR. • OL

Reese's Senior Bowl Watch List

ERIC GREGORY • R-SR. • DL

Reese's Senior Bowl Watch List

LUKE HASZ • FR. • TE

Shaun Alexander Freshman of the Year Award Watch List John Mackey Tight End of the Week (Week 4) The Athletic Midseason Freshman All-American

LANDON JACKSON • JR. • DL

SEC Defensive Lineman of the Week (Week 7) Bednarik Award Player of the Week (Week 7)

TRAJAN JEFFCOAT • *R-SR. • DL

Preseason Fourth-Team All-SEC

• Phil Steele

Reese's Senior Bowl Watch List SEC Defensive Lineman of the Week (Week 2)

KJ JEFFERSON • R-SR. • QB

Preseason First-Team All-SEC

• Athlon

Preseason Second-Team All-SEC

- Coaches
- Media
- · Phil Steele

Davey O'Brien National Quarterback Award Watch List Johnny Unitas Golden Arm Award Preseason Watch List Manning Award Watch List

Maxwell Award Watch List

Reese's Senior Bowl Watch List

LORANDO JOHNSON • R-JR. • DB

Reese's Senior Bowl Watch List

BRADY LATHAM • R-SR. • OL

Preseason Second-Team All-SEC

- Coaches
- Media

Reese's Senior Bowl Watch List

BEAUX LIMMER • R-SR. • OL

Preseason Third-Team All-American

- Athlon
- Phil Steele

Preseason First-Team All-SEC

- Athlon
- Preseason Second-Team All-SEC
 - Coaches
 - Phil Steele

Outland Trophy Watch List Reese's Senior Bowl Watch List Rimington Trophy Watch List

CAM LITTLE • JR. • K

Preseason Third-Team All-SEC

Coaches

Preseason Fourth-Team All-SEC

- Athlon
- · Phil Steele

Wuerffel Trophy Watch List

DWIGHT MCGLOTHERN • SR. • DB

Preseason First-Team All-SEC

- Athlon
- Coaches

Preseason Second-Team All-SEC

- Media
- Phil Steele

Bronko Nagurski Trophy Watch List Reese's Senior Bowl Watch List

JOHN MORGAN III • *R-SR. • DL

Reese's Senior Bowl Watch List

CHRIS PAUL JR. • R-SO. • LB

Preseason Second-Team All-SEC

· Phil Steele

Butkus Award Watch List

JAHEIM THOMAS • R-JR. • LB

The Athletic Midseason All-Transfer Portal Team

RAHEIM SANDERS • JR. • RB

Preseason Second-Team All-American

- AP
- · Phil Steele

Preseason First-Team All-SEC

- Athlon
- Coaches
- Media
- · Phil Steele

Doak Walker Award Watch List

Maxwell Award Watch List

Walter Camp Player of the Year Award Watch List

ELI STEIN • SO. • LS

Patrick Mannelly Award Watch List

ISAAC TESLAA • SR. • WR

Reese's Senior Bowl Watch List

ALFAHIYM WALCOTT • *SR. • DB

Reese's Senior Bowl Watch List



EXTRA! EXTRA! READ ALL ABOUT IT!

- Media and fans are encouraged to follow @RazorbackComms, the official Twitter account of Razorback Communications. The account is operated by members of the school's communications staff.
- In-game stats, notes and other information will be shared in addition to a traditional postgame notes package, which is disseminated via email and archived at ArkansasRazorbacks.com.

RAZORBACK NOTEBOOK



MISCELLANEOUS OFFENSE STATS													
GAMES WITH A RECEPT	TION						GAMES WITH A RECEI	VING TD					
Player	2019	2020	2021	2022	2023	Career	Player	2019	2020	2021	2022	2023	Career
Andrew Armstrong	0	0	7	11	8	26	Andrew Armstrong	0	0	2	7	3	12
Nathan Bax	0	0	0	3	0	3	Tyrone Broden	0	0	0	6	1	7
Tyrone Broden	0	4	9	12	5	30	Davion Dozier					1	1
Davion Dozier					1	1	Rashod Dubinion				1	1	2
Rashod Dubinion				7	6	13	AJ Green			1	0	0	1
AJ Green			5	2	4	11	Var'keyes Gumms			0	5	0	5
Var'keyes Gumms			0	13	2	2	Luke Hasz					2	2
Luke Hasz					5	5	Dominique Johnson		0	1	0	0	1
KJ Jefferson	1	0	0	0	0	1	Raheim Sanders			1	2	0	3
Dominique Johnson		0	5	0	2	7	Isaiah Sategna					1	1
Raheim Sanders			6	11	3	20	Bryce Stephens				1	0	1
Isaiah Sategna				2	5	7	Isaac TeSlaa		0	5	7	1	1
,			1	6	0	7	i				1	1	
Bryce Stephens			· ·				Ty Washington				1	1	2
Isaac TeSlaa		3	11	11	8	33	Jaedon Wilson				0	- 1	1
Ty Washington				1	3	4							
Jaedon Wilson				2	5	7	10+ YARD RUNS						
							Player	2019	2020	2021	2022	2023	Career
5+ RECEPTIONS							Rashod Dubinion				13	6	19
Player	2019	2020	2021	2022	2023	Career	Cade Fortin				1	0	1
Andrew Armstrong	0	0	0	7	4	11	AJ Green			6	10	5	21
Rashod Dubinion				0	1	1	KJ Jefferson	3	3	34	24	10	75
Luke Hasz					1	1	Dominique Johnson		0	20	1	1	22
Raheim Sanders			0	1	0	1	Raheim Sanders			18	43	1	61
Isaac TeSlaa		0	4	10	0	14	Bryce Stephens				1	0	1
Ty Washington				0	1	1							
, ,							20+ YARD RUNS						
20+ YARD RECEPTION							Player	2019	2020	2021	2022	2023	Career
Player	2019	2020	2021	2022	2023	Career	Rashod Dubinion				1	0	1
Andrew Armstrong	2017	2020		LULL	7	7	AJ Green			2	2	2	6
Rashod Dubinion				1	1	2	KJ Jefferson	1	0	4	6	3	14
AJ Green			1	1	0	2	Dominique Johnson		0	6	0	0	6
			ı	ı			,	-					
Var'keyes Gumms					1	1	Raheim Sanders			3	15	0	18
Luke Hasz					4	4	Bryce Stephens				1	0	1
Dominique Johnson		0	1	0	0	1							
Raheim Sanders			2	3	1	6	100 YARDS RUSHING						
Bryce Stephens				1	0	1	Player	2019	2020	2021	2022	2023	Career
Isaac TeSlaa					3	3	Rashod Dubinion				1	0	1
Ty Washington				0	2	2	KJ Jefferson	0	0	1	2	0	3
Jaedon Wilson				0	2	2	Dominique Johnson		0	1	0	0	1
							Raheim Sanders			1	7	0	8
40+ YARD RECEPTION													
Player	2019	2020	2021	2022	2023	Career	200 YARDS RUSHING						
Andrew Armstrong					1	1	Player	2019	2020	2021	2022	2023	Career
AJ Green				1	0	1	Raheim Sanders			0	1	0	1
Luke Hasz					1	1							
Dominique Johnson			0	1	0	1	GAMES WITH A RUSHI	NG TD					
Raheim Sanders			0	1	0	1	Player	2019	2020	2021	2022	2023	Career
Bryce Stephens				1	0	1	Rashod Dubinion				3	1	4
Jaedon Wilson				0	1	1	AJ Green			1	3	1	5
Jucuon Wilson				O		'	KJ Jefferson	1	2	3	7	1	13
100 YARDS RECEIVING							Dominique Johnson		0	6	0	0	6
	2010	2020	2021	2022	2022	Caraar	i i			3	6	1	9
Player	2019	2020	2021	2022	2023	Career	Raheim Sanders			3	0	ı	9
Andrew Armstrong	0	0	0	6	0	6							
Tyrone Broden	0	0	2	0	0	2	GAMES WITH MULTIPL						_
												2023	Career
Isaac TeSlaa	0	0	2	7	0	9	1						2
							AJ Green			0		-	1
GAMES WITH MULTIPLE	RECEIVIN	IG TDS					KJ Jefferson	0	0	2	2	0	4
Player	2019	2020	2021	2022	2023	Career	Dominique Johnson		0	1	0	0	1
Andrew Armstrong	0	0	0	4	1	5	Raheim Sanders			2	3	1	6
Tyrone Broden	0	0	0	1	0	1							
Luke Hasz					1	1							
Isaac TeSlaa	0	0	1	5	0	6							
				0									
.,				•									
Luke Hasz Isaac TeSlaa GAMES WITH MULTIPLE Player Andrew Armstrong Tyrone Broden Luke Hasz	0 E RECEIVIN 2019 0 0 	0 0 0 0 0 0 0 0 0 0 0 0 0 0 0 0 0 0 0	2021 0 0 	7 2022 4 1	1 0 2023 1 0	1 9 Career 5 1	Player Rashod Dubinion AJ Green KJ Jefferson Dominique Johnson	2019 0	2020 0 0	1	0	202	0 1 0 0

MISC. OFFENSE STATS

CAREER	100-YARI	RUSHING	GAME
Dahoim Car	ndorca Ir al	DD (0)	

Raheim Sanders • Jr. • RB (8) 232 - Ole Miss, 2022 175 - BYU, 2022 171 - Auburn, 2022 167 - Missouri State, 2022 167 - Missouri State, 2022 139 - Ole Miss, 2021 117 - Cincinnati, 2022 101 - Alabama, 2022

KJ Jefferson • R-Sr. • QB (3) 130 - Kansas, 2022 110 - Penn State, 2022 105 - Texas A&M, 2022

Rashod Dubinion • So. • RB (1) 112 - Kansas, 2022

Dominique Johnson • Jr. • RB (1) 107 - Mississippi State, 2021

CAREER 100-YARD RECEIVING GAMES
Isaac TeSlaa • R-Sr. • WR (9)
193 - Findlay, 2021
189 - Walsh, 2022
166 - Indianapolis, 2021
157 - Lake Erie, 2022
148 - Ohio Dominican, 2022
146 - Michigan Tech, 2022
166 - Ashland, 2022
107 - Findlay, 2022

Andrew Armstrong • R-Sr. • WR (6) 153 - Southeastern La., 2022 134 - Lincoln (CA), 2022 119 - North American, 2022 113 - McNeese, 2022 104 - Sam Houston, 2022 102 - HCU, 2022

Tyrone Broden • R-Sr. • WR (2)

111 - Akron, 2021 110 - Buffalo, 2021

Luke Hasz • Fr. • TE (1) 116 - LSU, 2023

MISC. **DEFENSE STATS**

DOUBLE-DIGIT 1	TACKLES	;				
Player	2019	2020	2021	2022	2023	Career
Hudson Clark		1	0	1	0	2
Landon Jackson			0	0	1	1
Jayden Johnson			0	0	1	1
D. McGlothern		0	0	1	0	1
Chris Paul Jr.				1	1	2
Jaheim Thomas		0	0	0	5	5

TEAM LEADER IN TACKLES (Ties included) Player Hudson Clark Landon Jackson 2019 2020 2021 2022 2023 Jayden Johnson D. McGlothern 0 0 Chris Paul Jr. Jaheim Thomas

GAMES WITH A Player	SACK (I 2019	lait sacks II 2020	ncluded) 2021	2022	2023	Career
Cam Ball				1	1	2
Anthony Booker	0	0	0	2	1	3
Taurean Carter	0	0	1	0	1	2
Malik Chavis		0	0	0	1	1
Hudson Clark	0	0	0	0	1	1
Nico Davillier				0	1	1
Eric Gregory		3	1	2	0	6
Antonio Grier	3	3	3	0	0	9
Landon Jackson			0	4	3	7
Trajan Jeffcoat	6*	4	1	1	2	14
Jayden Johnson			0	2	0	2
Quincey McAdoo				1		1
John Morgan III	2	4	5	2	2	15
Chris Paul Jr.				3	1	4
Keivie Rose	0	1	1	2	3	7
J. Singletary					1	1
Jashaud Stewart	t	0	0	2	1	3
Jaheim Thomas					4	4
Zach Williams	0	1	4	5	0	10

MULTIPLE SACE	(S (1.5 s	acks or m	nore)			
Player	2019	2020	2021	2022	2023	Career
Antonio Grier	1	0	0	0	0	1
Landon Jackson			0	0	1	1
Trajan Jeffcoat	0	0	0	0	1	1
John Morgan III	0	0	1	1	0	2
Chris Paul				2	0	2
Jaheim Thomas					1	1
Zach Williams	0	0	0	1	0	1

ARKANSAS 20+ YARD PLAYS

Yards	Туре	Player(s)	Opponent
*88	PR	Isaiah Sategna	BYU
85*	INT	Brad Spence	WCU
65*	Pass	Jaedon Wilson from KJ Jefferson	WCU
*59	Pass	Luke Hasz from KJ Jefferson	LSU
*55	Run	AJ Green	BYU
*48	Pass	Andrew Armstrong from KJ Jefferson	TAMU
39	PR	Isaiah Sategna	WCU
38	Pass	Raheim Sanders from KJ Jefferson	TAMU
37	Pass	Andrew Armstrong from KJ Jefferson	LSU
36	KR	Isaiah Sategna	TAMU
36	Pass	Isaac TeSlaa from KJ Jefferson	KENT
34	Pass	Ty Washington from KJ Jefferson	MISS
33	Pass	Luke Hasz from KJ Jefferson	LSU
31	Pass	Jaedon Wilson from KJ Jefferson	KENT
31*	Pass	Isaac TeSlaa from KJ Jefferson	WCU
30	Pass	Luke Hasz from KJ Jefferson	BYU
29	Pass	Andrew Armstrong from KJ Jefferson	WCU
28	KR	Isaiah Sategna	WCU
26	Pass	Rashod Dubinion from KJ Jefferson	LSU
25	Pass	Var'keyes Gumms from KJ Jefferson	ALA
25	Rush	KJ Jefferson	LSU
25	Pass	Isaac TeSlaa from KJ Jefferson	WCU
25*	INT	Antonio Grier	KENT
24	Pass	Ty Washington from KJ Jefferson	ALA
24	KR	Isaiah Sategna	TAMU
23	Run	KJ Jefferson	ALA
23	Rush	AJ Green	KENT
22	Run	KJ Jefferson	ALA
21	KR	Isaiah Sategna	ALA
21	Pass	Andrew Armstrong from KJ Jefferson	ALA
21	Pass	Andrew Armstrong from KJ Jefferson	MISS
21	Pass	Andrew Armstrong from KJ Jefferson	BYU
21	Pass	Luke Hasz from KJ Jefferson	BYU
20	Pass	Andrew Armstrong from KJ Jefferson	MISS
20	Pass	Raheim Sanders from KJ Jefferson	MISS

^{*} touchdown scored on play

HEAD COACH **SAM PIT**

- One of only four Arkansas head coaches, along with Lou Holtz, Ken Hatfield and Houston Nutt. to lead the Razorbacks to bowl eligibility in each of their first three seasons at the helm.
- First Arkansas head coach since Houston Nutt (1998-2000) to lead the Razorbacks to 2-0 starts in three consecutive seasons.
- Guided Arkansas to eight regular-season wins in 2021, the team's most victories in a regular season since the 2011 campaign.

Sam Pittman is in his fourth season as the head coach of the Arkansas Razorbacks after taking over as the school's 34th head coach prior to the 2020 season and restoring pride in the state's flagship football program. Pittman is among an elite group of Arkansas coaches. including Lou Holtz, Ken Hatfield and Houston Nutt, to have led the Razorbacks to bowl eligibility in each of their first three seasons.

In 2020, Pittman's Razorbacks were headed to the Texas Bowl before the game was canceled due to COVID-19 issues within TCU's program. In year two under Pittman, the Hogs capped a 9-4 campaign with a win over Penn State in the Outback Bowl, the program's first bowl win since a Liberty Bowl victory in 2016 as well as the program's first January bowl win since 2012.

The Hogs went 9-4 and won four trophies for the first time in school history in 2021, capturing the Southwest Classic (Texas A&M), the Battle of the Golden Boot (LSU), the Battle Line Rivalry COACHING HISTORY (Missouri) and the Outback Bowl (Penn State).

The 2022 season ended in Memphis, Tenn., with a thrilling triple overtime 55-53 win over Kansas in the Liberty Bowl to clinch Pittman's second bowl game victory and give the Razorbacks seven wins. The Liberty Bowl victory was emblematic of the Razorbacks' entire season, which saw numerous key players miss time with injuries as six starters were unavailable for the bowl game for various reasons.

The Oklahoma native has coached at seven different Power 5 schools during his 33 years of coaching, including Georgia, Oklahoma, Missouri, Kansas, North Carolina and Tennessee. With a wealth of experience, Pittman is widely regarded as one of the nation's best offensive line coaches and recruiters. He has coached 16 offensive linemen that have been selected in the NFL Draft since 2013, including first round picks Andrew Thomas (4th in 2020), Isaiah Wilson (29th in 2020), Frank Ragnow (20th in 2018), Isaiah Wynn (23rd overall in 2018), Ja'Wuan James (19th overall in 2014) and Jonathan Cooper (7th overall in 2013). Overall, Pittman has coached seven offensive linemen that were selected in the first round of the NFL Draft, including Stockar McDougle (20th overall in 2000). Travis Swanson also became the highest drafted Razorback center in school history when he was picked 76th overall in 2014.

An original member of Bret Bielema's staff at Arkansas in 2013, Pittman helped build the Razorbacks' offensive line into one of the best in the league. He guickly made an impact, helping Swanson earn first-team All-America honors and be a Rimington Trophy finalist in 2013. His first two offensive lines at Arkansas led the SEC in sacks allowed per game and his offensive line in 2014 paved the way for two 1,000-yard rushers in Jonathan Williams and Alex Collins. That offensive line also averaged 328.4 pounds per player as the largest offensive line in both the FBS and NFL that season.

Pittman's coaching career began in 1987 as the head coach at Princeton (Mo.) High School. He coached at Hutchinson (Kan.) Community College for three seasons, including the final two as the head coach, before getting his first FBS coaching opportunity at Northern Illinois in 1994. He later returned to NIU to help the Huskies to a pair of division championships and two bowl games. Pittman got his first experience in the SEC in 2012 when he joined the coaching staff at Tennessee.

Pittman played defensive end at Pittsburg State, where he was a first-team NAIA All-American and twice earned all-conference recognition. He graduated with a bachelor's degree in 1986 and was inducted into the PSU Athletics Hall of Fame in 1998. He is married to his wife, Jamie.



COACIIIIO	IISTORT
2020-pres.	Arkansas
	Head Coach
2019	Georgia
	Associate Head Coach/OL
2016-18	Georgia
	Offensive Line
2013-15	Arkansas
	Asst. HC/OL/Recruiting Coord.
2012	Tennessee
	Offensive Line
2011	North Carolina
	Associate Head Coach/OL
2007-10	North Carolina
	Offensive Line
2004-06	Northern Illinois
	Assistant Head Coach/OL
2003	Northern Illinois
	Offensive Line
2001	Kansas
	Offensive Line
2000	Missouri
	Offensive Line
1999	Western Michigan
	Assistant Coach
1997-98	Oklahoma
	Offensive Line
1996	Cincinnati
	Offensive Tackles/Tight Ends
1994-95	Northern Illinois
	Offensive Line
1992-93	Hutchinson (Kan.) CC
	Head Coach
1991	Hutchinson (Kan.) CC
	Offensive Line
1989-90	Trenton (Mo.) HS

Head Coach

Head Coach

Princeton (Mo.) HS

1987-88

	2023 GAME-BY-GAME BREAKDOWN																					
	FINAL	SCO	RE BY	QUAF	RTER		FIRST	DOWN	IS	F	RUSHIN	IG	PA	SSING	i	0FF	ENSE	PUNTING	FUMBLES	PENALTY	THIRD	TOTAL
GAME	SCORE	1	2	3	4	OT RU	PA	PN	TOT	ATT	YDS	TD	C-A-I	YDS	TD	ATT	YDS	NO-NET AVO	3 NO-LOST	NO-YDS	DOWNS	TOF
WCU	13	3	0	7	3	3	10	5	18	30	64	1	25-40-4	227	0	70	291	5-222-34.2	1-1	3-30	4/15	30:43
Arkansas	56	21	14	7	14	8	12	1	21	36	105	3	20-25-0	274	4	61	379	5-245-49.0	2-0	7-86	6/13	29:17
Kent State	6	3	3	0	0	4	8	2	14	36	26	0	11-17-1	174	0	53	200	5-182-36.4	0-0	5-39	4/12	27:44
Arkansas	28	7	7	7	7	11	6	2	19	45	172	1	13-19-0	136	2	64	308	3-134-44.7	1-0	4-34	9/14	32:16
BYU	38	14	7	10	7	4	10	3	17	31	77	2	14-26-0	204	3	57	281	7-318-45.4	2-1	7-45	4/13	24:50
Arkansas	31	14	10	7	0	9	11	1	21	39	177	2	24-35-1	247	1	74	424	6-239-39.8	2-1	14-125	2/13	35:10
LSU	34	0	10	14	10	9	14	3	26	29	189	0	20-29-1	320	4	58	509	2-76-38.0	0-0	5-51	6/10	25:38
Arkansas	31	3	10	3	15	9	13	3	25	37	137	0	21-31-2	289	3	68	426	1-53-53.0	2-0	11-69	8/13	34:22
Texas A&M	34	7	10	10	7	10	9	0	19	39	204	0	17-28-1	210	2	67	414	2-105-52.5	3-2	6-40	8/15	30:33
Arkansas	22	3	3	10	6	4	5	1	10	39	42	0	9-17-1	132	1	56	174	6-328-54.7	2-0	0-0	5/15	29:27
Ole Miss	27	10	7	0	10	11	7	3	21	45	196	2	16-25-0	153	1	70	349	4-187-46.8	1-0	5-44	4/14	27:28
Arkansas	20	7	0	6	7	5	11	1	17	29	36	0	25-39-2	250	2	68	286	5-223-44.6	2-0	10-70	7/16	32:32
Alabama	24	7	14	3	0	11	7	0	18	42	177	1	10-21-0	238	2	63	415	7-349-49.9	1-0	5-45	6/14	29:49
Arkansas	21	6	0	7	8	5	6	2	13	36	100	0	14-24-0	150	2	60	250	7-377-53.9	0-0	2-13	4/14	30:11
Miss. State	7	0	7	0	0	5	3	2	10	36	120	0	8-12-1	85	1	48	205	8-295-36.9	1-0	8-49	1/10	28:35
Arkansas	3	3	0	0	0	9	3	0	12	37	103	0	19-31-1	97	0	68	200	6-287-47.8	2-1	5-60	5/17	31:25
Florida																						

Arkansas

Auburn Arkansas

FIU

Arkansas

Missouri Arkansas

As of Oct. 29, 2023

USA TODAY COACHES POLL

As of Oct. 29, 2023

AS UI UCI.	29, 2023				AS 01 Oct. 27, 2023					
Rank	Team	Record	Points	Previous	Rank	Team	Record	Points	Previous	
1	Georgia (48)	8-0	1,553	1	1	Goergia (58)	8-0	1,590	1	
2	Michigan (9)	8-0	1,494	2	2	Michigan (3)	8-0	1,520	2	
3	Ohio Štate (3)	8-0	1,446	3	3	Ohio Štate (3)	8-0	1,454	3	
4	Florida State (3)	8-0	1,421	4	4	Florida State	8-0	1,439	4	
5	Washington	8-0	1,327	5	5	Washington	8-0	1,344	5	
6	Oregon	7-1	1,235	8	6	Texas	7-1	1,212	7	
7	Texás	7-1	1,189	7	7	Oregon	7-1	1,211	9	
8	Alabama	7-1	1,114	9	8	Alabama	7-1	1,187	8	
9	Penn State	7-1	1,044	10	9	Penn State	7-1	1,072	10	
10	Oklahoma	7-1	1,010	6	10	Ole Miss	7-1	1,021	11	
11	Ole Miss	7-1	990	12	11	Oklahoma	7-1	948	6	
12	Notre Dame	7-2	847	14	12	Notre Dame	7-2	847	14	
13	LSU	6-2	816	15	13	LSU	6-2	809	15	
14	Missouri	7-1	714	16	14	Missouri	7-1	741	16	
15	Louisville	7-1	666	18	15	Louisville	7-1	701	18	
16	Oregon State	6-2	557	11	16	Tennessee	6-2	553	20	
17	Air Force	8-0	526	19	17	Air Force	8-0	523	19	
18	Utah	6-2	510	13	18	Utah	6-2	509	13	
19	Tennessee	6-2	473	21	19	Oregon State	6-2	465	12	
20	UCLA	6-2	331	23	20	UCLA	6-2	309	24	
21	Tulane	7-1	303	22	21	Tulane	7-1	304	23	
22	Kansas	6-2	250	NR	22	USC	7-2	239	22	
23	JMU	8-0	192	25	23	Kansas	6-2	182	NR	
24	USC	7-2	139	NR	24	JMU	8-0	169	25	
25	Kansas State	6-2	112	NR	25	North Carolina	6-2	120	17	

Others receiving votes: Oklahoma State 77, North Carolina 54, Liberty 47, Fresno State 16, Miami 11, Arizona 6, Toledo 3, Rutgers 2.

AP POLL

Others receiving votes: Kansas State 85, Oklahoma State 62, Fresno State 51, Miami 35, Duke 33, Iowa 20, Arizona 18, Liberty 15, SMU 6, Florida 3, UNLV 1, Toledo 1, Kentucky 1.

Opponent	Rushes	Rush Yards	Catches	Receiving Yards	Tackles	Tackles For Loss	Sacks
Western Carolina	15, Raheim Sanders	42, Raheim Sanders	5, Andrew Armstrong	83, Jaedon Wilson	8, Jaheim Thomas	1.5, Three Tied	1.0, Two Tied
Kent State	15, AJ Green	82, AJ Green	4, Andrew Armstrong	51, Isaac TeSlaa	12, Jaheim Thomas	2, Jaheim Thomas	1.5, Two Tied
BYU	13, Two Tied	86, AJ Green	9, Andrew Armstrong	98, Andrew Armstrong	9, Jaheim Thomas	3.5, Landon Jackson	1.5, Landon Jackson
at LSU	16, KJ Jefferson	78, Rashod Dubinion	6, Two Tied	116, Luke Hasz	13, Jaheim Thomas	1.0, Keivie Rose	1.0, Keivie Rose
vs. Texas A&M	18, KJ Jefferson	34, Raheim Sanders	3. Andrew Armstrong	78, Andrew Armstrong	9, Chris Paul Jr.	1.0, Four Tied	
at Ole Miss	17, KJ Jefferson	15, Raheim Sanders	8, Andrew Armstrong	90, Ty Washington	11, Two Tied	3.0, Trajan Jeffcoat	1.0, Two Tied
at Alabama	14, Two Tied	44, AJ Green	4, Two Tied	48, Andrew Armstrong	11, Landon Jackson	3.5, Landon Jackson	3.5, Landon Jacksor
Mississippi State	16, KJ Jefferson	47, Rashod Dubinion	5, Rashod Dubinion	35, Andrew Armstrong	12, Chris Paul Jr.	1.0, Four Tied	1.0, Nico Davillier
at Florida							
Auburn							
FIU							
Missouri							

DEPTH CHART

		OFFENS	Ε			DEFENS	E
WR	2	Andrew Armstrong	R-Sr. // 6-4 // 201	DE	40	Landon Jackson	Jr. // 6-7 // 281
	88	Davion Dozier	Fr. // 6-4 // 205		6	John Morgan III	R-Sr. // 6-2 // 270
WR	4	Isaac TeSlaa	Sr. // 6-4 // 216		58	Jashaud Stewart	Sr. // 6-2 // 257
	16	Isaiah Sategna	R-Fr. // 5-11 // 180	DT	5	Cam Ball	R-So. // 6-5 // 319
	14	Bryce Stephens	R-So. // 6-0 // 181		9	Taurean Carter	R-Sr. // 6-3 // 303
LT	72	Andrew Chamblee	R-Fr. // 6-6 // 304		93	Keivie Rose	R-Sr. // 6-3 // 303
-0R-	51	Devon Manuel	R-So. // 6-9 // 310	DT	50	Eric Gregory	R-Sr. // 6-4 // 318
LG	62	Brady Latham	R-Sr. // 6-5 // 312		10	Anthony Booker Jr.	R-Sr. // 6-4 // 351
	67	Josh Street	R-So. // 6-6 // 311	DE	7	Trajan Jeffcoat	*R-Sr. // 6-4 // 281
C	55	Beaux Limmer	R-Sr. // 6-5 // 307		56	Zach Williams	*Sr. // 6-4 // 250
	56	Amaury Wiggins	R-So. // 6-3 // 310	LB	27	Chris Paul Jr.	R-So. // 6-1 // 233
RG	78	Joshua Braun	R-Jr. // 6-6 // 348		3	Antonio Grier	*R-Sr. // 6-1 // 230
	53	Ty'Kieast Crawford	Sr. // 6-5 // 326	-0R-	22	Brad Spence	Fr. // 6-2 // 237
RT	75	Patrick Kutas	So. // 6-5 // 313	LB	28	Jaheim Thomas	R-Jr. // 6-4 // 240
	76	E'Marion Harris	R-Fr. // 6-7 // 292		36	Jordan Crook	So. // 6-0 // 220
QB	1	KJ Jefferson	R-Sr. // 6-3 // 247	CB	1	Lorando Johnson	R-Jr. // 6-0 // 193
	6	Jacolby Criswell	R-Jr. // 6-1 // 230		2	Dwight McGlothern	Sr. // 6-2 // 188
RB	5	Raheim Sanders	Jr. // 6-2 // 242		25	Kee'yon Stewart	R-Sr. // 6-0 // 185
	0	AJ Green	Jr. // 5-11 // 205	S	13	Alfahiym Walcott	*Sr. // 6-2 // 210
-0R-	7	Rashod Dubinion	So. // 5-10 // 216		4	Malik Chavis	R-Sr. // 6-2 // 194
	20	Dominique Johnson	R-Jr. // 6-1 // 252	S	8	Jayden Johnson	Jr. // 6-2 // 206
TE	8	Ty Washington	R-Fr. // 6-4 // 247		18	TJ Metcalf	Fr. // 6-1 // 206
	44	Francis Sherman	Sr. // 6-3 // 247	CB	11	Jaylon Braxton	Fr. // 6-0 // 185
	89	Nathan Bax	*R-Sr. // 6-4 // 250		15	Jaheim Singletary	R-Fr. // 6-2 // 187
-0R-	30	Var'keyes Gumms	R-So. // 6-3 // 242		24	LaDarrius Bishop	*R-Sr. // 6-0 // 183
WR	17	Tyrone Broden	R-Sr. // 6-7 // 195	NB	17	Hudson Clark	R-Sr. // 6-2 // 188
-0R-	13	Jaedon Wilson	R-So. // 6-3 // 179		18	TJ Metcalf	Fr. // 6-1 // 206
	83	Dazmin James	Fr. // 6-2 // 186		21	Jaylen Lewis	R-Fr. // 6-0 // 182
			SPECIAL	. TE	AM	S	
K/KO	29	Cam Little	Jr. // 6-2 // 179	Н	31	Max Fletcher	So. // 6-5 // 174
	28	Blake Ford	R-Fr. // 6-1 // 225		37	Devin Bale	Jr. // 6-3 // 211
P	31	Max Fletcher	So. // 6-5 // 174	KR	16	Isaiah Sategna	R-Fr. // 5-11 // 180
	37	Devin Bale	Jr. // 6-3 // 211		0	AJ Green	Jr. // 5-11 // 205
LS	48	Eli Stein	So. // 6-3 // 231	PR	16	Isaiah Sategna	R-Fr. // 5-11 // 180
	30	Ashton Ngo	Jr. // 5-11 // 233		14	Bryce Stephens	R-So. // 6-0 // 181
	00	, .511.611 1190	01.77 0 1177 200			Di you otopiions	1. 55.77 5 5 77 101

	GAME-BY-GAME OFFENSIVE STARTERS											
Opponent	LT	LG	С	RG	RT	TE	TE/WR/RB	QB	RB	WR	WR	
Western Carolina	Chamblee	Braun	Limmer	Crawford	Kutas	L. Hasz	J. Wilson	Jefferson	R. Sanders	Armstrong	TeSlaa	
Kent State	Chamblee	Latham	Limmer	Braun	Kutas	L. Hasz	J. Wilson	Jefferson	Green	Armstrong	TeSlaa	
BYU	Chamblee	Latham	Limmer	Braun	Kutas	L. Hasz	Sherman (TE)	Jefferson	Green	Armstrong	TeSlaa	
at LSU	Chamblee	Latham	Limmer	Braun	Kutas	L. Hasz	Broden	Jefferson	Green	Armstrong	TeSlaa	
vs. Texas A&M	Manuel	Latham	Limmer	Braun	Kutas	L. Hasz	Bax	Jefferson	R. Sanders	Armstrong	TeSlaa	
at Ole Miss	Chamblee	Limmer	Kutas	Braun	Latham	Sherman	Broden	Jefferson	R. Sanders	Armstrong	TeSlaa	
at Alabama	Chamblee	Latham	Limmer	Braun	Kutas	Washington	Broden	Jefferson	Dubinion	Armstrong	TeSlaa	
Mississippi State	Chamblee	Latham	Limmer	Braun	Kutas	Washington	Sherman (TE)	Jefferson	Dubinion	Armstrong	TeSlaa	
at Florida												
Auburn												
FIU												

Opponent	DE	DT	DT	DE	LB	LB	СВ	S	S	СВ	NB	DIME
Western Carolina	L. Jackson	Carter	Gregory	Jeffcoat	J. Thomas	Crook	McGlothern	Walcott	J. Johnson	Singletary	L. Johnson	
Kent State	L. Jackson	Carter	Gregory	Jeffcoat	J. Thomas	Spence	McGlothern	Walcott	J. Johnson	Singletary	L. Johnson	
BYU	L. Jackson	Carter	Gregory	Jeffcoat	J. Thomas	Paul	Braxton	Walcott	J. Johnson	L. Johnson	Clark	
at LSU	L. Jackson	Carter	Gregory	Jeffcoat	J. Thomas	Paul	McGlothern	Clark	J. Johnson	Singletary	L. Johnson	
vs. Texas A&M	L. Jackson	Ball	Gregory	Jeffcoat	J. Thomas	Paul	McGlothern	Clark	J. Johnson	Braxton	L. Johnson	
at Ole Miss	L. Jackson	Ball	Gregory	Jeffcoat	J. Thomas	Paul	Braxton	Walcott	J. Johnson	L. Johnson	Clark	
at Alabama	L. Jackson	Rose	Gregory	Jeffcoat	J. Thomas	Grier	K. Stewart	Chavis	J. Johnson	L. Johnson	Clark	
Mississippi State	L. Jackson	Rose	Gregory	Jeffcoat	J. Thomas	Paul	Braxton	Walcott	J. Johnson	L. Johnson	Clark	
at Florida												
Auburn												
FIU												
Missouri												

							CAF	REER	STARTS
OFFENSE	2023	2022	2021	2020	2019	2018	TOT	CONS	DEFENSE
Brady Latham, OL, R-Sr.	7	13	13	10	0	-	43	8	Trajan Jeffcoat
Beaux Limmer, OL, R-Sr.	8	13	11	5	0	-	37	32	Keivie Rose, DL
KJ Jefferson, QB, R-Sr.	8	11	13	1	1	-	34	11	Antonio Grier, I
Isaac TeSlaa, WR, Sr.	8	11	11	2	-	-	32	8	Eric Gregory, D
Tyrone Broden, WR, R-Sr.	3	7	9	5	0	-	24	-	Hudson Clark, I
Andrew Armstrong, WR, R-Sr.	8	10	3	-	-	-	21	8	Alfahiym Walco
Raheim Sanders, RB, Jr.	3	13	0	-	-	-	16	-	Dwight McGlotI
Joshua Braun, OL, R-Jr.	8	0	7	0	-	-	15	8	Lorando Johns
Patrick Kutas, OL, So.	8	0	-	-	-	-	8	8	Jayden Johnso
Andrew Chamblee, OL, R-Fr.	7	-	-	-	-	-	7	3	Landon Jackso
Francis Sherman, TE, Sr.	3	2	1	1	-	-	7	2	LaDarrius Bish
Ty'Kieast Crawford, OL, Sr.	1	2	0	3	-	-	6	-	Zach Williams, Malik Chavis, D
Dominique Johnson, RB, R-Jr.	0	0	6	0	-	-	6	-	Jaheim Thoma
Cade Fortin, QB, *R-Sr.	0	1	2	0	0	2	5	-	John Morgan II
Luke Hasz, TE, Fr.	5	-	-	-	-	-	5	-	Chris Paul Jr., L
Nathan Bax, TE, *R-Sr.	1	1	0	0	0	1	3	-	Jashaud Stewa
Rashod Dubinion, RB, So.	2	1	-	-	-	-	3	2	Taurean Carter
AJ Green, RB, Jr.	3	0	0	-	-	-	3	-	Jaylon Braxton
Jaedon Wilson, WR, R-So.	2	0	-	-	-	-	2	-	Quincey McAdo
Ty Washington, TE, R-Fr.	2	-	-	-	-	-	2	2	Cam Ball, DL, R
Devon Manuel, OL, R-So.	1	0	-	-	-	-	1	-	Jaheim Singlet

Missouri

DEFENSE	2023	2022	2021	2020	2019	2018	TOT	CONS
Trajan Jeffcoat, DL, *R-Sr.	8	11	13	6	-	0	38	8
Keivie Rose, DL, R-Sr.	2	12	12	8	0	1	34	2
Antonio Grier, LB, *R-Sr.	1	2	12	7	6	0	28	
Eric Gregory, DL, R-Sr.	8	10	3	7	-	-	28	8
Hudson Clark, DB, R-Sr.	6	10	4	7	-	-	27	6
Alfahiym Walcott, DB, *Sr.	5	12	8	0	0	-	25	1
Dwight McGlothern, DB, Sr.	4	13	6	0	-	-	22	
Lorando Johnson, DB, R-Jr.	8	12	1	-	-	-	21	8
Jayden Johnson, DB, Jr.	8	7	3	-	-	-	18	10
Landon Jackson, DL, Jr.	8	7	0	-	-	-	15	9
LaDarrius Bishop, DB, *R-Sr.	0	0	9	1	3	-	13	
Zach Williams, DL, *Sr.	0	6	0	4	0	-	10	
Malik Chavis, DB, R-Sr.	1	5	2	0	-	-	9	
Jaheim Thomas, LB, R-Jr.	8	0	1	0	-	-	9	8
John Morgan III, DL, *R-Sr.	0	5	3	0	0	0	8	
Chris Paul Jr., LB, R-So.	5	2	-	-	-	-	7	1
Jashaud Stewart, DL, Sr.	0	5	1	0	-	-	6	
Taurean Carter, DL, R-Sr.	4	0	0	1	0	-	5	
Jaylon Braxton, DB, Fr.	4	-	-	-	-	-	4	1
Quincey McAdoo, DB, So.	-	4	-	-	-	-	4	
Cam Ball, DL, R-So.	2	1	-		-	-	3	
Jaheim Singletary, DB, R-Fr.	3	0	-		-	-	3	
Kee'yon Stewart, DB, R-Sr.	1	0	1	1	0	-	3	
Anthony Booker Jr., DL, R-Sr.	0	2	0	0	0	-	2	
Jordan Crook, LB, So.	1	1	-	-	-	-	2	
D 10 ID 5								

EXPERIENCE ANALYSIS

The chart to the right shows Arkansas' offensive and defensive starting lineups since 2008 with numbers representing total starts by classes and percentages of total starts for the entire season.

Season	G	SR	JR	S0	FR	UpperCI%
2023	8 (2-6)	87 (49.4%)	46 (26.1%)	21 (11.9%)	21 (11.9%)	133 (75.6%)
2022	13 (7-6)	122 (42.7%)	117 (40.9%)	38 (13.3%)	9 (3.1%)	239 (83.6%)
2021	13 (9-4)	159 (55.6%)	58 (20.3%)	66 (23.1%)	3 (0.1%)	217 (75.9%)
2020	10 (3-7)	70 (31.8%)	50 (22.7%)	45 (20.5%)	55 (25.0%)	120 (54.6%)
2019	12 (2-10)	77 (29.2%)	55 (20.8%)	73 (27.7%)	59 (22.4%)	132 (50.0%)
2018	12 (2-10)	103 (39.2%)	86 (32.7%)	44 (16.7%)	30 (11.4%)	189 (71.2%)
2017	12 (4-8)	66 (25.0%)	108 (40.1%)	65 (24.6%)	25 (9.5%)	174 (65.9%)
2016	13 (7-6)	114 (39.9%)	82 (28.7%)	70 (24.5%)	20 (6.9%)	196 (68.5%)
2015	13 (8-5)	67 (23.4%)	143 (50.0%)	58 (20.3%)	18 (6.3%)	210 (73.4%)
2014	13 (7-6)	92 (32.2%)	72 (25.2%)	89 (31.1%)	33 (11.5%)	164 (57.3%)
2013	12 (3-9)	107 (40.5%)	59 (22.3%)	57 (21.6%)	41 (15.5%)	166 (66.7%)
2012	12 (4-8)	99 (37.5%)	87 (33.0%)	31 (11.7%)	46 (17.4%)	186 (70.5%)
2011	13 (11-2)	110 (38.5%)	97 (33.9%)	65 (22.7%)	14 (4.9%)	207 (72.4%)
2010	13 (10-3)	102 (35.7%)	107 (37.4%)	44 (15.4%)	33 (11.5%)	209 (73.1%)
2009	13 (8-5)	74 (25.9%)	83 (29.0%)	115 (40.2%)	14 (4.9%)	157 (54.9%)
2008	12 (5-7)	58 (22.0%)	64 (24.2%)	65 (24.6%)	77 (29.2%)	112 (46.2%)

ARKANSAS INDIVIDUAL SEASON-HIGHS

AKKANSAS INDIVIDUAL	JEAJUN II	10113
Rush Attempts	18	KJ Jefferson vs. Texas A&M, 9/30
Yards Rushing	86	AJ Green vs. BYU, 9/16
TD Rushes	2 (2x)	AJ Green vs. BYU, 9/16
Long Rush	55	AJ Green vs. BYU, 9/16
Pass Attempts	39	KJ Jefferson at Ole Miss, 10/7
Pass Completions	25	KJ Jefferson at Ole Miss, 10/7
Yards Passing	289	KJ Jefferson at LSU, 9/23
TD Passes	3 (2x)	KJ Jefferson at LSU, 9/23
Long Pass	65	KJ Jefferson vs. Western Carolina, 9/2
Receptions	9	Andrew Armstrong vs. BYU, 9/16
Yards Receiving	116	Luke Hasz at LSU, 9/23
TD Receptions	2 (3x)	Ty Washington at Ole Miss, 10/7
Long Reception	65	Jaedon Wilson vs. Western Carolina, 9/2
Field Goals	3 (2x)	Cam Little vs. Texas A&M, 9/30
Long Field Goal	56	Cam Little at Ole Miss, 10/7
Punts	7	Max Fletcher at Alabama, 10/14
Punting Avg.	53.9	Max Fletcher at Alabama, 10/14
Long Punt	70	Max Fletcher at Alabama, 10/14
Punts Inside 20	4 (2x)	Max Fletcher vs. Mississippi State, 10/21
Long Punt Return	88	Isaiah Sategna vs. BYU, 9/16
Long Kickoff Return	36	Isaiah Sategna vs. Texas A&M, 9/30
Tackles	13	Jaheim Thomas at LSU, 9/23
Sacks	3.5	Landon Jackson at Alabama, 10/14
Tackles For Loss	3.5	Landon Jackson at Alabama, 10/14
Interceptions	1 (7x)	Lorando Johnson vs. Texas A&M, 9/30

ARKANSAS TEAM GAME-HIGHS

Rushes	45	vs. Kent State, 9/9
Yards Rushing	177	vs. BYU, 9/16
Yards Per Rush	4.5	vs. BYU, 9/16
TD Rushes	3	vs. Western Carolina, 9/2
Pass Attempts	39	at Ole Miss, 10/7
Pass Completions	25	at Ole Miss, 10/7
Yards Passing	289	at LSU, 9/23
Yards Per Pass Att.	11.0	vs. Western Carolina, 9/2
TD Passes	4	vs. Western Carolina, 9/2
Total Plays	74	vs. BYU, 9/16
Total Offense	426	at LSU, 9/23
Yards Per Play	6.3	at LSU, 9/23
Points	56	vs. Western Carolina, 9/2
Sacks By	7	vs. Kent State, 9/9
First Downs	25	at LSU, 9/23
Penalties	14	vs. BYU, 9/16
Penalty Yards	125	vs. BYU, 9/16
Turnovers	2 (4x)	vs. Mississippi State, 10/21
Interceptions By	4	vs. Western Carolina, 9/2
Punts	7	at Alabama, 10/14
Punting Avg	53.9	at Alabama, 10/14
Long Punt	70	at Alabama, 10/14
Punts inside 20	4 (2x)	vs. Mississippi State, 10/21

ARKANSAS' LONGEST PLAYS

Rush	55	AJ Green vs. BYU, 9/16
Pass	65	Jefferson to Wilson vs. Western Carolina, 9/2
Field Goal	56	Cam Little at Ole Miss, 10/7
Punt	70	Max Fletcher at Alabama, 10/14
Punt Return	88	Isaiah Sategna vs. BYU, 9/16
Kickoff Return	36	Isaiah Sategna vs. Texas A&M, 9/30
Interception Return	85	Brad Spence vs. Western Carolina, 9/2
Fumble Return	1	Hudson Clark vs. BYU, 9/16

OPPONENT INDIVIDUAL SEASON-HIGHS

OF FOREIGN INDIVIDUAL S	LAJOI	1 1110113
Rush Attempts	23	LJ Martin vs. BYU, 9/16
Yards Rushing	107	Le'Veon Moss vs. Texas A&M, 9/30
TD Rushes	2	LJ Martin vs. BYU, 9/16
Long Rush	45	LJ Martin vs. BYU, 9/16
Pass Attempts	29	Jayden Daniels at LSU, 9/23
Pass Completions	20	Jayden Daniels at LSU, 9/23
Yards Passing	320	Jayden Daniels at LSU, 9/23
TD Passes	4	Jayden Daniels at LSU, 9/23
Long Pass	79	Jalen Milroe at Alabama, 10/14
Receptions	8	Malik Nabers at LSU, 9/23
Yards Receiving	133	Brian Thomas Jr. at LSU, 9/23
TD Receptions	2 (2x)	B. Thomas Jr., M. Nabers at LSU, 9/23
Long Reception	79	Kobe Prentice at Alabama, 10/14
Field Goals	2 (5x)	Caden Davis at Ole Miss, 10/7
Long Field Goal	48	Andrew Glass vs. Kent State, 9/9
Punts	7 (2x)	James Burnip at Alabama, 10/14
Punting Avg.	52.5	Nik Constantinou vs. Texas A&M 9/30
Long Punt	59	James Burnip at Alabama, 10/14
Punts Inside 20	2 (5x)	Keelan Crimmins vs. Mississippi State, 10/21
Long Punt Return	82	Ainias Smith vs. Texas A&M, 9/30
Long Kickoff Return	46	Parker Kingston vs. BYU, 9/16
Tackles	14	Nathaniel Watson vs. Mississippi State, 10/21
Sacks	2.0	Nathaniel Watson vs. Mississippi State, 10/21
Tackles For Loss	3.5	Walter Nolen vs. Texas A&M, 9/30
Interceptions	1 (7x)	Shawn Preston Jr. vs. Mississippi State, 10/21

OPPONENT TEAM GAME-HIGHS

Rushes	45	at Ole Miss, 10/7
Yards Rushing	204	vs. Texas A&M, 9/30
Yards Per Rush	6.5	at LSU, 9/23
TD Rushes	2 (2x)	at Ole Miss, 10/7
Pass Attempts	40	vs. Western Carolina, 9/2
Pass Completions	25	vs. Western Carolina, 9/2
Yards Passing	320	at LSU, 9/23
Yards Per Pass Att.	11.3	at Alabama, 10/14
TD Passes	4	at LSU, 9/23
Total Plays	70 (2x)	at Ole Miss, 10/7
Total Offense	509	at LSU, 9/23
Yards Per Play	8.8	at LSU, 9/23
Points	38	vs. BYU, 9/16
Sacks By	7	vs. Texas A&M, 9/30
First Downs	26	at LSU, 9/23
Penalties	8	vs. Mississippi State, 10/21
Penalty Yards	51	at LSU, 9/23
Turnovers	5	vs. Western Carolina, 9/2
Interceptions By	2 (2x)	at Ole Miss, 10/7
Punts	8	vs. Mississippi State, 10/21
Punting Avg	52.5	vs. Texas A&M, 9/30
Long Punt	59	at Alabama, 10/14
Punts inside 20	3	vs. Mississippi State, 10/21

OPPONENT'S LONGEST PLAYS

Rush	45	LJ Martin vs. BYU, 9/16
Pass	79	Jalen Milroe to Kobe Prentice at Alabama, 10/14
Field Goal	48	Andrew Glass vs. Kent State, 9/9
Punt	54	Ryan Rehkow vs. BYU, 9/16
Punt Return	82	Ainias Smith vs. Texas A&M, 9/30
Kickoff Return	46	Parker Kingston vs. BYU, 9/16
Interception Return	28	Ashanti Cistrunk at Ole Miss, 10/7
Fumble Return		

THE LAST TIME ARKANSAS . . .

RUSHING	
Had 500+ yards rushingvs. South Carolina, 2007 (542)	
Had 400+ yards rushing:	
Had 400+ yards rushing in consecutive games	
Had 300+ yards rushing:	
Had 300+ yards rushing in consecutive games	
vs. Nicholls, 2014 (495)	
Had 300+ yards rushing in three consecutive games	
vs. Kentucky, 2007 (338)	
Had 300+ yards rushing in four consecutive games	
at Alabama, 2007 (301)	
vs. Kentucky, 2007 (338)	
vs. North Texas, 2007 (446) Had 250+ yards rushing: vs. Kansas, 2022 (394)	
Had 200+ yards rushing:	
Had 200+ yards in consecutive games at Mississippi State (241), at BYU (277), at Auburn (286) 2022	
Had 70+ rushing attempts:	
Had 60+ rushing attempts: at Texas Tech, 2014 (68)	
Had 50+ rushing attempts: vs. Kansas, 2022 (52) Had 7+ rushing TDs: at Texas Tech, 2014 (7)	
Had 6+ rushing TDs:vs. UT Martin, 2015 (6)	
Had 6+ rushing TDs in consecutive games vs. Nicholls, 2014 (6)	
at Texas Tech, 2014 (7)	
Had 5+ rushing TDs:	
at Texas Tech, 2014 (7)	
Had 4+ rushing TDs:	
Had 4+ rushing TDs in consecutive games vs. Rice, 2021 (4) and vs. Texas, 2021 (4)	
Had 3+ rushing TDs:	
Had 3+ rushing TDs in Consecutive games	
vs. Texas, 2021 (4)	
vs. Georgia Southern, 2021 (3)	
Had 2+ players with 100 yards rushing:	
Had 3+ players with 100 yards rushing: vs. North Texas, 2007 (McFadden - 138, Jones - 132, Barnett - 105)	
PASSING	
Had 500+ yards passing:	
Had 400+ yards passing:	
Had 300+ yards passing:	
Had 200+ yards passing: at 0le Miss, 2023 (250) Had 50+ pass attempts vs. San Jose State, 2019 (50)	
Had 40+ pass attempts:	
Had 30+ pass attempts:	
Had 30+ pass completions: vs. Mississippi State, 2015 (30)	
Had 25+ pass completions: at 0le Miss, 2023 (25) Had 20+ pass completions: at 0le Miss, 2023 (25)	
Had fewer than 10 pass completions	
Had 7+ passing TDs:vs. Mississippi State, 2015 (7)	
Had 6+ passing TDs:vs. Mississippi State, 2015 (7)	
Had 5+ passing TDs: at BYU, 2022 (5) Had 4+ passing TDs: vs. Western Carolina, 2023 (4)	
Had 3+ passing TDs:	
Had 5+ passes intercepted	
Had 4+ passes intercepted: vs. San Jose State, 2019 (5)	
Had 3+ passes intercepted: vs. Georgia, 2020 (3)	
RECEIVING	
Had two players with 100 yards receiving: at Ole Miss, 2015 (Morgan - 122, Reed - 105)	
Had 10+ different receivers catch a passvs. Kansas, 2022 (10)	
Had 9+ different receivers catch a passvs. BYU, 2023 (9)	
Had 8+ different receivers catch a pass	
(Morgan - 7 & Henry - 7)	
COMBINATION OFFENSE	
Had one 300-yard passer and one 100-yard rusher in a game:	
(KJ Jefferson - 367 pass & Raheim Sanders - 175 rush)	
Had one 300-yard passer and one 200-yard rusher in a game:	
Had one 100-yard receiver and one 100-yard rusher in a game:	
(Matt Landers - 115 receiving & Raheim Sanders - 171 rush)	
Had one 100-yard receiver and one 100-yard rushers in a game: at Auburn, 2022	
(Hatcher - 106 receiving & Williams III - 117 rush)	
Had one 200-yard rusher and one 100-yard receiver in a game:vs. South Carolina, 2006	
(McFadden - 219 rushing & Monk - 192 receiving) Had one 150-yard rusher and one 150-yard receiver in a game:	
(Trelon Smith - 172 rushing & Treylon Burks - 206 receiving)	
Had four different receivers catch a touchdown pass:	
(Sprinkle - 3, Henry - 2, Morgan - 1, Cornelius - 1)	

ARNANSAS	
Had two 100-vard rushers:	vs. Kansas. 2022
Had two 100-yard rushers in consecutive games: at	(KJ Jefferson - 130 & Rashod Dubinion - 112) Texas Tech, 2014 (Collins - 145 & Williams - 212)
Had a 200-yard rusher and a 100-yard rusher in a game:	vs. Nicholls, 2014 (Collins - 143 & Williams - 131) at Mississippi State, 2015
Had two 150-yard rushers in a game:	(Williams III - 205 & Whaley - 112)
Had three 100-yard rushers in a game:	(McFadden - 321 & Jones - 166)
Had two 100-yard receivers in a game:	(McFadden - 138, Jones - 132 & Barnett - 105)
	(Morgan - 122 & Reed - 105)
TOTAL OFFENSE Had 700+ yards total offense. Had 600+ yards total offense. Had 550+ yards total offense. Had 500+ yards total offense. Had 400+ yards total offense. Had 400+ yards total offense in consecutive games.	vs. Kansas, 2022 (681) vs. Kansas, 2022 (681) vs. Kansas, 2022 (681) vs. Kansas, 2022 (681) at LSU, 2023 (426) at Auburn, 2022 (520)
Had 85+ plays total offense Had 80+ plays total offense Had 75+ plays total offense	vs. Alabama, 2022 (85) vs. Kansas, 2022 (81)
SCORING Scored 70+ points Scored 60+ points Scored 50+ points Scored 40+ points Scored 30+ points Scored 40+ points Scored 40+ points in three consecutive games	vs. UT Martin, 2015 (63) vs. Western Carolina, 2023 (56) vs. Western Carolina, 2023 (36) at LSU, 2023 (31) vs. Auburn, 2015 (54) vs. UT Martin, 2015 (63)
Scored 30+ points in five consecutive games	vs. Auburn, 2015 (54)
	at Ole Miss, 2015 (53)
Scored 40+ points in a half. Scored 30+ points in a half. Scored 35+ points in a quarter. Scored 28+ points in a quarter. Scored 50+ points in consecutive games	vs. UAPB, 2021 (1st half - 45) vs. Western Carolina, 2023 (1st half - 35) vs. Nicholls, 2014 (1st - 35) vs. UAPB, 2021 (2nd - 28) vs. Kansas, 2022 (55)
Scored 50+ points in three consecutive games	vs. Auburn, 2015 (54)
Count FO and the in-count time CFC country	vs. UT Martin, 2015 (63)
Scored 50+ points in consecutive SEC games.	at Ole Miss, 2015 (53)
Both teams combined for 100+ points	at Florida, 2020 (63) at Ole Miss, 2021 (52) at Mississippi State, 2022 (40) vs. Texas A&M, 2023 (34)
Was held scoreless at Donald W. Reynolds Razorback Stadium.	vs. Alabama, 2012 (52-0)
Was held scoreless on the road	vs. Ole Miss, 1959 (28-0)
Won a game without a rushing TD	
Won a game in the last 25 seconds of regulation with a TD Won a game in the last 25 seconds of regulation with a field q	
Held opponent scoreless	vs. Tulsa, 2018 (23-0)
Held opponent scoreless on the road	at South Carolina, 2002 (23-0)
Held opponent without a touchdown	vs. Kent State, 2023 (28-6)
Held two opponents scoreless in one season	
Held three opponents scoreless in one season	
Held an opponent scoreless in consecutive games	vs. Texas A&M, 1982 (35-0)
Held an SEC opponent scoreless	vs. Ole Miss, 2014 (30-0)
Held an SEC opponent scoreless in consecutive games	vs. LSU, 2014 (17-0)
Held two SEC opponents scoreless in one season	vs. LSU, 2014 (17-0)
Scored on the first offensive play of the game	vs. Nicholls, 2014 (Hatcher - 82-yard rush; Ole Miss, 2023 (Jefferson to Washington pass; ama, 2023 (KJ Jefferson to Andrew Armstrong; vs. Liberty, 2022 (Raheim Sanders;

THE LAST TIME ARKANSAS . . .

DEFENSE

J = 1 = 1 = 1	
	vs. Mississippi State, 2023 (10)
Held opponent to 0 or fewer yards rushing:	vs. Wisconsin, 2007 (-5)
Held opponent to 25 or fewer yards rushing:	vs. New Mexico State, 2017 (11)
	vs. Kent State, 2023 (26)
Held opponent to 50 or fewer yards passing:	vs. Vanderbilt, 2010 (36)
Held opponent to 100 or fewer yards rushing:	vs. BYU, 2023 (77)
Held opponent to 100 or fewer yards passing:	vs. Mississippi State, 2023 (85)
Held opponent to 200 or fewer yards total offense:	vs. Kent State, 2023 (200)
Held opponent to 250 or fewer yards total offense: .	vs. Mississippi State, 2023 (205)
Held opponent to 300 or fewer yards total offense:	vs. BYU, 2023 (281)
Intercepted 6+ passes:	vs. Ole Miss, 2020 (6)
Intercepted 5+ passes:	vs. Ole Miss, 2020 (6)
Intercepted 4+ passes:	vs. Western Carolina, 2023 (4)
Intercepted 3+ passes:	vs. Western Carolina, 2023 (4)
Forced 7+ turnovers:	vs. Ole Miss (7 - 6 INTs, 1 FUM)
Forced 6+ turnovers:	vs. Ole Miss (7 - 6 INTs, 1 FUM)
Forced 5+ turnovers:	vs. Western Carolina (5 - 4 INTs, 1 FUM)
Forced 4+ turnovers:	vs. Western Carolina (5 - 4 INTs, 1 FUM)
Scored a safety:	vs. Liberty, 2022
Scored a touchdown:	vs. Texas A&M, 2023 (Lorando Johnson-INT)
Scored two touchdowns:	vs. Ole Miss, 2020 (Jalen Catalon-INT, Grant Morgan-INT)
Recorded 8+ sacks:	vs. Missouri State, 2022 (8)
Recorded 7+ sacks:	vs. Kent State, 2023 (7)
Recorded 6+ sacks:	vs. Kent State, 2023 (7)
Recorded 5+ sacks:	at Alabama, 2023 (5)
Recorded 4+ sacks:	at Alabama, 2023 (5)
Had 3 players with 10+ tackles	vs. Missouri, 2021
	Bumper Pool (13), Grant Morgan (10), Hayden Henry (10)
Had 3 players with 10+ tackles in consecutive games	vs. Tennessee, 2020
	. Bumper Pool (14), Grant Morgan (12), Jalen Catalon (12)
	vs. LSU, 2020
	Grant Morgan (19), Jalen Catalon (16), Bumper Pool (11)
	vs. Missouri State, 2022
Jordar	Domineck (2.5), Drew Sanders (2.0), Zach Williams (2.0)

SPECIAL TEAMS

Returned a punt for a TD:	vs. BYU, 2023 (Sategna - 88 yards)
Returned two punts for TDs:	vs. Missouri State, 2011 (Adams - 61 yards, 69 yards)
Returned a blocked punt for a TD:	vs. Eastern Michigan, 2009 (Armbrust - 1 yard)
Returned a kickoff for a TD:	vs. Auburn, 2017 (Warren - 100)
Returned a game-opening kickoff for a TD:	vs. Northern Illinois, 2014 (Marshall - 97)
Returned a season-opening kickoff for a TD:	vs. Missouri State, 2009 (D. Johnson - 91 yards)
Returned a blocked FG for a TD:	at Mississippi State, 2004 (Brown - 76 yards)
Blocked one punt:	vs. Liberty, 2022 (Quincey McAdoo)
Punted 10+ times:	at Auburn, 2016 (10)
Did not punt:	vs. Alcorn State, 2016
Blocked a field goal	at Auburn, 2022 (Landon Jackson)
Had a punt blocked:	at Missouri, 2022 (Dameon Wilson)
Scored on a fake punt	vs. Texas A&M, 2014 (Sam Irwin-Hill - 51 yard rush)
	Alabama, 2021 (Reid Bauer 32-yard pass to Blake Kern)
Had a field goal blocked:	vs. LSU, 2020 (Jay Ward)
Blocked a PAT kick:	vs. Eastern Illinois, 2018 (Bumper Pool)
	at Missouri, 2020 (A.J. Reed)
Had a kicking PAT blocked:	at Missouri, 2020 (Chris Turner)
Recovered an onside kick	Alabama, 2022 (Jake Bates)

MISCELLANEOUS	
Had 35+ first downs:	at Ole Miss, 2021 (39)
Had 30+ first downs:	at BYU, 2022 (34)
Had 25+ first downs:	at LSU, 2023 (25)
Had 20+ first downs:	at LSU, 2023 (25)
Had 20+ passing first downs	vs. Mississippi State, 2015 (21)
Had 20+ rushing first downs	vs. South Carolina, 2022 (20)
Had 15+ penalties:	vs. Air Force, 1975 (17)
Had 10+ penalties:	at Ole Miss, 2023 (10)
Had no penalties:	vs. Texas A&M, 2023
Had 100+ yards in penalties:	vs. BYU, 2023 (125)
Had 35 minutes+ of possession time:	vs. BYU, 2023 (35:10)
Was involved in an overtime game:	vs. Kansas, 2022 (W, 55-53 30T)
Defeated a ranked opponent	vs. No. 14 Ole Miss, 2022 (42-27)
Defeated a ranked opponent on the road	at No. 16 Mississippi State, 2020 (21-14)
Defeated ranked opponents in consecutive games	at No. 18 Ole Miss, 2015 (53-52, OT)
	at No. 9 LSU, 2015 (31-14)
Won game on final offensive play:	at LSU, 2021 (Cam Little 37-yard field goal)
Zero sacks allowed in a game:	vs. Kansas, 2022
Zero sacks allowed in consecutive games:	vs. Toledo, 2015
	vs. Texas Tech, 2015
Zero sacks allowed in three consecutive games:	vs. UTEP, 2015
	vs. Toledo, 2015
	vs. Texas Tech, 2015
Came back from 15+ points down to win:	vs. Missouri State, 2022 (down 17 - won 38-27)
Recorded more points than plays:	vs. UT Martin, 2015 (63 points, 56 plays)

THE LAST TIME AN ARKANSAS PLAYER...

Rushed 40+ times: DeCori Birmingham at Kentucky, 2003 (40) Rushed 35+ times: Michael Smith at Kentucky, 2008 (35) Rushed 35- times: Alex Collins vs. Missouri, 2015 (30) Rushed 25- times: Trelon Smith at Missouri, 2020 (26) Rushed for 300+ yards. Darren McFadden vs. South Carolina, 2007 (32) Rushed for 250+ yards: Darren McFadden vs. South Carolina, 2007 (32) Rushed for 200+ yards: Darren McFadden vs. South Carolina, 2007 (32) Rushed for 175- yards: Raheim Sanders vs. 0 le Miss, 2022 (232) Rushed for 175- yards: Raheim Sanders vs. 0 le Miss, 2022 (232) Rushed for 175- yards: Raheim Sanders vs. 0 le Miss, 2022 (232) Rushed for 175- yards: Raheim Sanders vs. 0 le Miss, 2022 (232) Rushed for 185- yards: Raheim Sanders vs. 0 le Miss, 2022 (232) Rushed for 195- yards: Raheim Sanders vs. 0 le Miss, 2022 (232) Rushed for 195- yards: Raheim Sanders vs. 0 le Miss, 2022 (232) Rushed for 100+ yards: Raheim Sanders vs. 0 le Miss, 2022 (232) Rushed for 100+ yards: Raheim Sanders vs. 0 le Miss, 2022 (232) Rushed for 100+ yards: Raheim Sanders vs. 0 le Miss, 2022 (232) Rushed for 100+ yards as a true freshman in his first career game: Chase Hayden vs. Florida AEM, 2017 (120) Rushed for 100+ yards as a true freshman in his first career game: Chase Hayden vs. Florida AEM, 2017 (120) Rushed for 100+ yards in consecutive games: Raheim Sanders at BYU, 2022 (175) At Auburn, 2022 (177) Rushed for 100+ yards in consecutive games: Raheim Sanders at BYU, 2022 (175) At Auburn, 2022 (177) Rushed for 3+ touchdowns: Rawleigh Williams III at Mississippi State, 2016 (4) Rushed for 3+ touchdowns: Rawleigh Williams III at Mississippi State, 2016 (4) Rushed for 3+ touchdowns: Algorithms at 01e Miss, 2022 (3) Rushed for 3+ touchdowns: Rawleigh Williams III (7) & Devwah Whaley (50) at Mississippi State, 2016 Had ar un of 60+ yards Rawleigh Williams III (72) & Devwah Whaley (50) at Mississippi State, 2016 PASSING Passed for 500+ yards: Albama, 2016 (400) Passed for 400+ yards: Albama, 2016 (400) Passed for 300+ yards: Albama, 2016 (400) Passed for	TOTAL OFFENSE Had 450+ yards total offense:
Rushed 35+ times:	Had 400+ yards total offense:
Rushed 30+ times:	Had 350+ yards total offense:
Rushed 25+ times:	Had 300+ yards total offense: K.J. Jefferson at LSU, 2023 (337) Had 100 yards both passing and rushing: K.J. Jefferson vs. Kansas, 2022 (287 passing, 130 rushing) SCORING Accounted for 6+ touchdowns K.J. Jefferson at Ole Miss, 2021 (6) Accounted for 5+ touchdowns K.J. Jefferson at BYU, 2022 (5) Accounted for 4+ touchdowns: K.J. Jefferson at LSU, 2023 (4) Accounted for 3+ touchdowns: K.J. Jefferson at LSU, 2023 (4) Accounted for 3+ touchdowns: Rawleigh Williams III at Mississippi State, 2016 (5) Scored 4+ touchdowns: Rawleigh Williams III at Mississippi State, 2016 (5) Scored 3+ touchdowns: Rawleigh Williams III at Mississippi State, 2016 (5) Scored 2+ touchdowns: Raheim Sanders vs. Ole Miss, 2022 (3) Scored 2+ touchdowns: Ty Washington at Ole Miss, 2022 (3) Multiple players score 2+ touchdowns: K.J. Jefferson (2), Rashod Dubinion (2) vs. Kansas, 2022 DEFENSE Intercepted 3+ passes: Hudson Clark vs. Ole Miss, 2020 (3) Intercepted 2+ passes: Jalen Catalon vs. Rice, 2021 (2) Intercepted passes in consecutive games: Dwight McGlothern vs. Kansas, 2022 (1) vs. Western Carolina, 2023 (1) Recovered 2+ fumbles: Chevin Calloway vs. Eastern Illinois, 2018 (2) Forced 2+ fumbles: Drew Sanders vs. South Carolina, 2022 (2) Recorded 3+ sacks: Landon Jackson at Alabama, 2023 (3.5-24) Recorded 3+ sacks: Landon Jackson at Alabama, 2023 (3.5-24) Recorded 3+ tackles for loss: Jermaine Brooks vs. Auburn, 2001 (5-16) Recorded 3+ tackles for loss: Jermaine Brooks vs. Auburn, 2001 (5-16) Recorded 20+ tackles: Bumper Pool at Mississippi State, 2020 (20) Recorded 10+ tackles in back-to-back games: Jaheim Thomas at Ole Miss, 2023 (11)
Rushed for 300+ yards	SCORING Accounted for 6+ touchdowns
Rushed for 250+ yards: Darren McFadden vs. South Carolina, 2007 (321) Rushed for 200+ yards: Raheim Sanders vs. Ole Miss, 2022 (232) Rushed for 175+ yards: Raheim Sanders vs. Ole Miss, 2022 (232) Rushed for 150+ yards: Raheim Sanders vs. Ole Miss, 2022 (232) Rushed for 150+ yards: Raheim Sanders vs. Ole Miss, 2022 (232) Rushed for 100+ yards: Raheim Sanders vs. Ole Miss, 2022 (232) Rushed for 100+ yards as a true freshman in his first career game: Chase Hayden vs. Florida A&M, 2017 (120) Rushed for 100+ yards as a true freshman in his first career game: Chase Hayden vs. Florida A&M, 2012 (130) Rushed for 100+ yards in consecutive games: Raheim Sanders at BYU, 2022 (175) Rushed for 150+ yards in consecutive games: Raheim Sanders at BYU, 2022 (175) Rushed for 100+ yards in consecutive games: Raheim Sanders at BYU, 2022 (175) Rushed for 100+ yards in consecutive games: Raheim Sanders at BYU, 2022 (175) Rushed for 100+ yards in consecutive games: Raheim Sanders at BYU, 2022 (175) Rushed for 150+ yards in consecutive games: Raheim Sanders at BYU, 2022 (175) Rushed for 100+ yards in consecutive games: Raheim Sanders at BYU, 2022 (175) Rushed for 150+ yards in consecutive games: Raheim Sanders at BYU, 2022 (175) Rushed for 150+ yards in consecutive games: Raheim Sanders at Ole Miss, 2021 (175) Rushed for 150+ yards in consecutive games: Raheim Sanders at Ole Miss, 2022 (175) Rushed for 150+ yards in consecutive games: Raheim Sanders at Ole Miss, 2022 (175) Rushed for 150+ yards in consecutive games: Raheim Sanders at Ole Miss, 2022 (175) Rushed for 150+ yards in consecutive games: Raheim Sanders at Ole Miss, 2022 (175) Rushed for 150+ yards Raheim Sanders at Abuburn, 2022 (175) Rushed for 150+ yards Raheim Sanders at Abuburn, 2022 (175) Rushed for 150+ yards Raheim Sanders at Abuburn, 2022 (176) Rushed for 150+ yards Raheim Sanders at Abuburn, 2022 (176) Rushed for 150+ yards Raheim Sanders at Abuburn, 2022 (176) Rushed for 150+ yards Raheim Sanders vs. Ole Miss, 2022 (176) Rushed for 150+ yards Raheim Sanders vs. Ole	SCORING Accounted for 6+ touchdowns Accounted for 5+ touchdowns Accounted for 5+ touchdowns Accounted for 5+ touchdowns Accounted for 4+ touchdowns: Accounted for 4+ touchdowns: KJ Jefferson vs. Western Carolina, 2023 (4) Accounted for 3+ touchdowns: KJ Jefferson vs. Western Carolina, 2023 (3) Scored 4+ touchdowns: Rawleigh Williams III at Mississippi State, 2016 (5) Scored 3+ touchdowns: Raheim Sanders vs. Ole Miss, 2022 (3) Scored 2+ touchdowns: Ty Washington at Ole Miss, 2023 (2) Multiple players score 2+ touchdowns: KJ Jefferson (2), Rashod Dubinion (2) vs. Kansas, 2022 DEFENSE Intercepted 3+ passes: Intercepted 2+ passes: Jalen Catalon vs. Rice, 2021 (2) Intercepted passes in consecutive games: Dwight McGlothern vs. Kansas, 2022 (1) vs. Western Carolina, 2023 (1) vs. Western Carolina, 2023 (1) Forced 2+ fumbles: Chevin Calloway vs. Eastern Illinois, 2018 (2) Forced 2+ fumbles: Drew Sanders vs. South Carolina, 2022 (2) Recorded 5+ sacks: Wayne Martin vs. Ole Miss, 1988 (5.0) Recorded 3+ sacks: Landon Jackson at Alabama, 2023 (3.5-24) Recorded 2+ sacks: Landon Jackson at Alabama, 2023 (3.5-24) Recorded 3+ tackles for loss: Jermaine Brooks vs. Auburn, 2001 (5-16) Recorded 3+ tackles for loss: Landon Jackson vs. BYU, 2023 (3.0-13) Recorded 20+ tackles: Bumper Pool at Mississippi State, 2020 (20) Recorded 10+ tackles in back-to-back games: at Alabama, 2023 (10)
Rushed for 200+ yards:	Accounted for 6+ touchdowns
Rushed for 175+ yards: Raheim Sanders vs. Ole Miss, 2022 (232) Rushed for 150+ yards: Raheim Sanders vs. Ole Miss, 2022 (232) Rushed for 150+ yards: Rashod Dubinion vs. Kansas, 2022 (102) Rushed for 100+ yards: Rashod Dubinion vs. Kansas, 2022 (112) Rushed for 100+ yards as a true freshman in his first career game: .Chase Hayden vs. Florida A&M, 2017 (120) Rushed for 100+ yards (quarterback): KJ Jefferson vs. Kansas, 2022 (130) Rushed for 100+ yards in consecutive games: Raheim Sanders at BYU, 2022 (175) at Auburn, 2022 (171) Rushed for 100+ yards in consecutive games: Raheim Sanders at BYU, 2022 (175) at Auburn, 2022 (171) Rushed for 100+ yards in consecutive games: Raheim Sanders at BYU, 2022 (175) at Auburn, 2022 (171) Rushed for 100+ yards in consecutive games: Alex Collins vs. UT Martin, 2015 (5) Rushed for 100+ yards in consecutive games: Alex Collins vs. UT Martin, 2015 (5) Rushed for 100+ yards in consecutive games: Alex Collins vs. UT Martin, 2015 (5) Rushed for 100+ yards in consecutive games: Alex Collins vs. UT Martin, 2015 (5) Rushed for 100+ yards in consecutive games: Alex Collins vs. UT Martin, 2015 (5) Rushed for 100+ yards in consecutive games: Alex Collins vs. UT Martin, 2015 (5) Rushed for 2+ touchdowns: Alex Collins vs. UT Martin, 2015 (5) Rushed for 3+ touchdowns (quarterback): Alex Collins vs. UT Martin, 2015 (5) Rushed for 3+ touchdowns (quarterback): Alex Collins vs. UT Martin, 2015 (5) Rushed for 3+ touchdowns (quarterback): Alex Collins vs. UT Martin, 2015 (5) Rushed for 3+ touchdowns (quarterback): Alex Collins vs. UT Martin, 2015 (5) Rushed for 3+ touchdowns (quarterback): Alex Collins vs. UT Martin, 2015 (5) Rushed for 3+ touchdowns (quarterback): Alex Collins vs. UT Martin, 2015 (6) Rushed for 3+ touchdowns (quarterback): Alex Collins vs. UT Martin, 2015 (6) Rushed for 3+ touchdowns (quarterback): Alex Collins vs. UT Martin, 2015 (6) Rushed for 3+ touchdowns (quarterback): A	Accounted for 6+ touchdowns
Rushed for 150+ yards:	Accounted for 5+ touchdowns
Rushed for 125+ yards:	Accounted for 4+ touchdowns:
Rushed for 100+ yards as a true freshman in his first career game: . Chase Hayden vs. Florida A&M, 2017 (120) Rushed for 100+ yards as a true freshman in his first career game: . Chase Hayden vs. Florida A&M, 2017 (120) Rushed for 100+ yards in consecutive games:	Accounted for 3+ touchdowns:
Rushed for 100+ yards as a true freshman in his first career game:Chase Hayden vs. Florida A&M, 2017 (120) Rushed for 100+ yards (quarterback):	Scored 4+ touchdowns: Rawleigh Williams III at Mississippi State, 2016 (5) Scored 3+ touchdowns: Raheim Sanders vs. Ole Miss, 2022 (3) Scored 2+ touchdowns: Ty Washington at Ole Miss, 2023 (2) Multiple players score 2+ touchdowns: KJ Jefferson (2), Rashod Dubinion (2) vs. Kansas, 2022 (2) Multiple players score 2+ touchdowns: KJ Jefferson (2), Rashod Dubinion (2) vs. Kansas, 2022 (2) Intercepted 3+ passes: Hudson Clark vs. Ole Miss, 2020 (3) Intercepted 2+ passes: Jalen Catalon vs. Rice, 2021 (2) Intercepted passes in consecutive games: Dwight McGlothern vs. Kansas, 2022 (1) Intercepted passes in consecutive games: Vs. Western Carolina, 2023 (1) Recovered 2+ fumbles: Chevin Calloway vs. Eastern Illinois, 2018 (2) Forced 2+ fumbles: Drew Sanders vs. South Carolina, 2022 (2) Recorded 5+ sacks: Wayne Martin vs. Ole Miss, 1988 (5.0) Recorded 3+ sacks: Landon Jackson at Alabama, 2023 (3.5-24) Recorded 5+ tackles for loss: Jermaine Brooks vs. Auburn, 2001 (5-16) Recorded 3+ tackles for loss: Jermaine Brooks vs. Auburn, 2001 (5-16) Recorded 3+ tackles for loss: Jermaine Brooks vs. Auburn, 2001 (5-16) Recorded 20+ tackles: Bumper Pool at Mississippi State, 2020 (20) Recorded 10+ tackles in back-to-back games: Jaheim Thomas at Ole Miss, 2023 (11) at Alabama, 2023 (10)
Rushed for 100+ yards (quarterback):	Scored 3+ touchdowns: Raheim Sanders vs. Ole Miss, 2022 (3) Scored 2+ touchdowns: Ty Washington at Ole Miss, 2023 (2) Multiple players score 2+ touchdowns: KJ Jefferson (2), Rashod Dubinion (2) vs. Kansas, 2022 DEFENSE Intercepted 3+ passes: Hudson Clark vs. Ole Miss, 2020 (3) Intercepted 2+ passes: Jalen Catalon vs. Rice, 2021 (2) Intercepted passes in consecutive games: Dwight McGlothern vs. Kansas, 2022 (1) Recovered 2+ fumbles: Chevin Calloway vs. Eastern Illinois, 2018 (2) Forced 2+ fumbles: Drew Sanders vs. South Carolina, 2022 (1) Recorded 3+ sacks: Landon Jackson at Alabama, 2023 (35-24) Recorded 3+ sacks: Landon Jackson at Alabama, 2023 (35-24) Recorded 3+ tackles for loss: Jermaine Brooks vs. Auburn, 2001 (5-16) Recorded 3+ tackles for loss: Landon Jackson vs. BYU, 2023 (30-13) Recorded 20+ tackles: Bumper Pool at Mississippi State, 2020 (20) Recorded 10+ tackles in back-to-back games: Jaheim Thomas at Ole Miss, 2023 (11) at Alabama, 2023 (10)
Rushed for 150+ yards in consecutive games:	Scored 2+ touchdowns:
Rushed for 100+ yards in consecutive games: Raheim Sanders at BYU, 2022 (175) Rushed for 5+ touchdowns: Alex Collins vs. UT Martin, 2015 (5) Rushed for 5+ touchdowns: Rawleigh Williams III at Mississippi State, 2016 (4) Rushed for 3+ touchdowns: Rawleigh Williams III at Mississippi State, 2016 (4) Rushed for 3+ touchdowns (quarterback): Raheim Sanders at 01e Miss, 2022 (3) Rushed for 3+ touchdowns (quarterback): AJ Green vs. BYU, 2023 (2) Had three players rush for touchdowns: NJ Jefferson (2), Rashod Dubinion (2), AJ Green vs. BYU, 2023 (2) Had four players rush for touchdowns: Sanders (2), Jefferson (1), Green (1), Dubinion (1) vs. S. Carolina, 2022 Had four players rush for touchdowns: Sanders (2), Jefferson (1), Green (1), Dubinion (1) vs. S. Carolina, 2022 Had a run of 80+ yards Raheim Sanders at Auburn, 2022 (76) Had a run of 60+ yards Raheim Sanders vs. 01e Miss, 2022 (88) Had a run of 50+ yards: Rawleigh Williams III (72) & Devwah Whaley (50) at Mississippi State, 2016 PASSING Passed for 500+ yards: Tyler Wilson vs. Texas A&M, 2011 (510) Passed for 350+ yards: Austin Allen vs. Alabama, 2016 (400) Passed for 350+ yards: S. Jefferson at BYU, 2022 (367) Passed for 300+ yards: S. Jefferson at BYU, 2022 (367) Passed for 250+ yards: S. Jefferson at 01e Miss, 2023 (250) Passed for 200+ yards: S. Jefferson at 01e Miss, 2023 (250)	Multiple players score 2+ touchdowns: KJ Jefferson (2), Rashod Dubinion (2) vs. Kansas, 2022 DEFENSE Intercepted 3+ passes: Hudson Clark vs. Ole Miss, 2020 (3) Intercepted 2+ passes: Jalen Catalon vs. Rice, 2021 (2) Intercepted passes in consecutive games: Dwight McGlothern vs. Kansas, 2022 (1) vs. Western Carolina, 2023 (1) Recovered 2+ fumbles: Chevin Calloway vs. Eastern Illinois, 2018 (2) Forced 2+ fumbles: Drew Sanders vs. South Carolina, 2022 (2) Recorded 5+ sacks: Wayne Martin vs. Ole Miss, 1988 (5.0) Recorded 3+ sacks: Landon Jackson at Alabama, 2023 (3.5-24) Recorded 2+ sacks: Landon Jackson at Alabama, 2023 (3.5-24) Recorded 3+ tackles for loss: Jermaine Brooks vs. Auburn, 2001 (5-16) Recorded 3+ tackles for loss: Landon Jackson vs. BYU, 2023 (3.0-13) Recorded 20+ tackles: Bumper Pool at Mississippi State, 2020 (20) Recorded 10+ tackles in back-to-back games: Jaheim Thomas at Ole Miss, 2023 (11) at Alabama, 2023 (10)
Rushed for 100+ yards in consecutive games:	DEFENSE Intercepted 3+ passes:
Rushed for 5+ touchdowns:	Intercepted 3+ passes:
Rushed for 5+ touchdowns:	Intercepted 3+ passes:
Rushed for 4+ touchdowns:	Intercepted 2+ passes: Jalen Catalon vs. Rice, 2021 (2) Intercepted passes in consecutive games: Dwight McGlothern vs. Kansas, 2022 (1) Recovered 2+ fumbles: Chevin Calloway vs. Eastern Illinois, 2018 (2) Forced 2+ fumbles: Drew Sanders vs. South Carolina, 2022 (2) Recorded 5+ sacks: Drew Sanders vs. South Carolina, 2022 (2) Recorded 3+ sacks: Landon Jackson at Alabama, 2023 (3.5-24) Recorded 2+ sacks: Landon Jackson at Alabama, 2023 (3.5-24) Recorded 3+ tackles for loss: Jermaine Brooks vs. Auburn, 2001 (5-16) Recorded 3+ tackles for loss: Landon Jackson vs. BYU, 2023 (3.0-13) Recorded 20+ tackles: Bumper Pool at Mississippi State, 2020 (20) Recorded 10+ tackles in back-to-back games: Jaheim Thomas at Ole Miss, 2023 (10) at Alabama, 2023 (10)
Rushed for 3+ touchdowns:	Intercepted passes in consecutive games: Dwight McGlothern vs. Kansas, 2022 (1) vs. Western Carolina, 2023 (1) Recovered 2+ fumbles: Chevin Calloway vs. Eastern Illinois, 2018 (2) Forced 2+ fumbles: Drew Sanders vs. South Carolina, 2022 (8) Recorded 5+ sacks: Wayne Martin vs. Ole Miss, 1988 (5.0) Recorded 3+ sacks: Landon Jackson at Alabama, 2023 (3.5-24) Recorded 2+ sacks: Landon Jackson at Alabama, 2023 (3.5-24) Recorded 3+ tackles for loss: Jermaine Brooks vs. Auburn, 2001 (5-16) Recorded 3+ tackles for loss Landon Jackson vs. BYU, 2023 (3.0-13) Recorded 20+ tackles: Bumper Pool at Mississippi State 2023 (10) Recorded 10+ tackles in back-to-back games: Jaheim Thomas at Ole Miss, 2023 (11) at Alabama, 2023 (10)
Rushed for 3+ touchdowns (quarterback):	vs. Western Carolina, 2023 (1) Recovered 2+ fumbles: Chevin Calloway vs. Eastern Illinois, 2018 (2) Forced 2+ fumbles: Drew Sanders vs. South Carolina, 2022 (2) Recorded 5+ sacks: Wayne Martin vs. Ole Miss, 1988 (5.0) Recorded 3+ sacks: Landon Jackson at Alabama, 2023 (3.5-24) Recorded 2+ sacks: Landon Jackson at Alabama, 2023 (3.5-24) Recorded 5+ tackles for loss: Jermaine Brooks vs. Auburn, 2001 (5-16) Recorded 3+ tackles for loss Landon Jackson vs. BYU, 2023 (3.0-13) Recorded 20+ tackles: Bumper Pool at Mississippi State, 2020 (20) Recorded 10+ tackles in back-to-back games: Jaheim Thomas at Ole Miss, 2023 (11) at Alabama, 2023 (10)
Rushed for 2+ touchdowns: AJ Green vs. BYU, 2023 (2) Had three players rush for touchdowns KJ Jefferson (2), Rashod Dubinion (2), AJ Green (1) vs. Kansas, 2022 Had four players rush for touchdowns Sanders (2), Jefferson (1), Green (1), Dubinion (1) vs. S. Carolina, 2022 Had a run of 80+ yards	Recovered 2+ fumbles: Chevin Calloway vs. Eastern Illinois, 2018 (2) Forced 2+ fumbles: Drew Sanders vs. South Carolina, 2022 (2) Recorded 5+ sacks: Wayne Martin vs. Ole Miss, 1988 (5.0) Recorded 3+ sacks: Landon Jackson at Alabama, 2023 (3.5-24) Recorded 2+ sacks: Landon Jackson at Alabama, 2023 (3.5-24) Recorded 5+ tackles for loss: Jermaine Brooks vs. Auburn, 2001 (5-16) Recorded 3+ tackles for loss Landon Jackson vs. BYU, 2023 (3.0-13) Recorded 20+ tackles: Bumper Pool at Mississippi State, 2020 (20) Recorded 10+ tackles in back-to-back games: Jaheim Thomas at Ole Miss, 2023 (10) at Alabama, 2023 (10)
Had three players rush for touchdownsKJ Jefferson (2), Rashod Dubinion (2), AJ Green (1) vs. Kansas, 2022 Had four players rush for touchdownsSanders (2), Jefferson (1), Green (1), Dubinion (1) vs. S. Carolina, 2022 Had a run of 80+ yards	Forced 2+ fumbles:
Had four players rush for touchdownsSanders (2), Jefferson (1), Green (1), Dubinion (1) vs. S. Carolina, 2022 Had a run of 80+ yards	Recorded 5+ sacks:
Had a run of 80+ yards	Recorded 3+ sacks: Landon Jackson at Alabama, 2023 (3.5-24) Recorded 2+ sacks: Landon Jackson at Alabama, 2023 (3.5-24) Recorded 5+ tackles for loss: Jermaine Brooks vs. Auburn, 2001 (5-16) Recorded 3+ tackles for loss Landon Jackson vs. BYU, 2003 (3.0-13) Recorded 20+ tackles: Bumper Pool at Mississippi State, 2020 (20) Recorded 10+ tackles: Chris Paul Jr. vs. Mississippi State 2023 (12) Recorded 10+ tackles in back-to-back games: Jaheim Thomas at Ole Miss, 2023 (11) at Alabama, 2023 (10)
Had a run of 70+ yards	Recorded 2+ sacks: Landon Jackson at Alabama, 2023 (3.5-24) Recorded 5+ tackles for loss: Jermaine Brooks vs. Auburn, 2001 (5-16) Recorded 3+ tackles for loss Landon Jackson vs. BYU, 2023 (3.0-13) Recorded 20+ tackles: Bumper Pool at Mississippi State, 2020 (20) Recorded 10+ tackles: Chris Paul Jr. vs. Mississippi State 2023 (12) Recorded 10+ tackles in back-to-back games: Jaheim Thomas at Ole Miss, 2023 (11) at Alabama, 2023 (10)
Had a run of 60+ yards	Recorded 5+ tackles for loss: Recorded 3+ tackles for loss: Landon Jackson vs. BYU, 2023 (3.0-13) Recorded 20+ tackles: Bumper Pool at Mississippi State, 2020 (20) Recorded 10+ tackles: Chris Paul Jr. vs. Mississippi State 2023 (12) Recorded 10+ tackles in back-to-back games: Jaheim Thomas at Ole Miss, 2023 (11) at Alabama, 2023 (10)
Had a run of 50+ yards:	Recorded 3+ tackles for loss Landon Jackson vs. BYU, 2023 (3.0-13) Recorded 20+ tackles: Bumper Pool at Mississippi State, 2020 (20) Recorded 10+ tackles: Chris Paul Jr. vs. Mississippi State 2023 (12) Recorded 10+ tackles in back-to-back games: Jaheim Thomas at Ole Miss, 2023 (11) at Alabama, 2023 (10)
Had 2 TD runs of 50+ yards. Rakeem Boyd vs. Western Kentucky, 2019 (86, 76) Had multiple players with a run of 50+ yards: Rawleigh Williams III (72) & Devwah Whaley (50) at Mississippi State, 2016 PASSING Passed for 500+ yards: Tyler Wilson vs. Texas A&M, 2011 (510) Passed for 400+ yards: Tyler Wilson vs. Texas A&M, 2011 (510) Passed for 400+ yards: Austin Allen vs. Alabama, 2016 (400) Passed for 350+ yards: KJ Jefferson at BYU, 2022 (367) Passed for 300+ yards: KJ Jefferson at BYU, 2022 (367) Passed for 250+ yards KJ Jefferson at Ole Miss, 2023 (250) Passed for 200+ yards: KJ Jefferson at Ole Miss, 2023 (250)	Recorded 20+ tackles: Bumper Pool at Mississippi State, 2020 (20) Recorded 10+ tackles: Chris Paul Jr. vs. Mississippi State 2023 (12) Recorded 10+ tackles in back-to-back games: Jaheim Thomas at Ole Miss, 2023 (11)
PASSING Passed for 500+ yards: Tyler Wilson vs. Texas A&M, 2011 (510) Passed for 400+ yards: Tyler Wilson vs. Texas A&M, 2011 (510) Passed for 450+ yards: Tyler Wilson vs. Texas A&M, 2011 (510) Passed for 400+ yards: Austin Allen vs. Alabama, 2016 (400) Passed for 350+ yards KJ Jefferson at BYU, 2022 (367) Passed for 300+ yards: KJ Jefferson at BYU, 2022 (367) Passed for 250+ yards KJ Jefferson at Ole Miss, 2023 (250) Passed for 200+ yards: KJ Jefferson at Ole Miss, 2023 (250)	Recorded 10+ tackles: Chris Paul Jr. vs. Mississippi State 2023 (12) Recorded 10+ tackles in back-to-back games: Jaheim Thomas at Ole Miss, 2023 (11)
PASSING Passed for 500+ yards: Tyler Wilson vs. Texas A&M, 2011 (510) Passed for 450+ yards: Tyler Wilson vs. Texas A&M, 2011 (510) Passed for 400+ yards: Austin Allen vs. Alabama, 2016 (400) Passed for 350+ yards KJ Jefferson at BYU, 2022 (367) Passed for 300+ yards: KJ Jefferson at BYU, 2022 (367) Passed for 250+ yards KJ Jefferson at Ole Miss, 2023 (250) Passed for 200+ yards: KJ Jefferson at Ole Miss, 2023 (250)	Recorded 10+ tackles in back-to-back games:
PASSING Passed for 500+ yards: Tyler Wilson vs. Texas A&M, 2011 (510) Passed for 450+ yards: Tyler Wilson vs. Texas A&M, 2011 (510) Passed for 400+ yards: Austin Allen vs. Alabama, 2016 (400) Passed for 350+ yards KJ Jefferson at BYU, 2022 (367) Passed for 300+ yards: KJ Jefferson at BYU, 2022 (367) Passed for 250+ yards KJ Jefferson at Ole Miss, 2023 (250) Passed for 200+ yards: KJ Jefferson at Ole Miss, 2023 (250)	at Alabama, 2023 (10)
Passed for 500+ yards: Tyler Wilson vs. Texas A&M, 2011 (510) Passed for 450+ yards: Tyler Wilson vs. Texas A&M, 2011 (510) Passed for 400+ yards: Austin Allen vs. Alabama, 2016 (400) Passed for 350+ yards. KJ Jefferson at BVU, 2022 (367) Passed for 300+ yards: KJ Jefferson at 01e Miss, 2023 (250) Passed for 200+ yards: KJ Jefferson at 01e Miss, 2023 (250)	
Passed for 450+ yards: Tyler Wilson vs. Texas A&M, 2011 (510) Passed for 400+ yards: Austin Allen vs. Alabama, 2016 (400) Passed for 350+ yards. KJ Jefferson at BYU, 2022 (367) Passed for 300+ yards: KJ Jefferson at Ole Miss, 2023 (250) Passed for 250+ yards: KJ Jefferson at Ole Miss, 2023 (250) Passed for 200+ yards: KJ Jefferson at Ole Miss, 2023 (250)	Recorded 10+ tackles in three straight games:
Passed for 400+ yards: Austin Allen vs. Alabama, 2016 (400) Passed for 350+ yards. KJ Jefferson at BYU, 2022 (367) Passed for 300+ yards: KJ Jefferson at BYU, 2022 (367) Passed for 250+ yards. KJ Jefferson at 0le Miss, 2023 (250) Passed for 200+ yards: KJ Jefferson at 0le Miss, 2023 (250)	
Passed for 350+ yards KJ Jefferson at BYU, 2022 (367) Passed for 300+ yards: KJ Jefferson at BYU, 2022 (367) Passed for 250+ yards KJ Jefferson at 0le Miss, 2023 (250) Passed for 200+ yards: KJ Jefferson at 0le Miss, 2023 (250)	
Passed for 300+ yards: KJ Jefferson at BYU, 2022 (367) Passed for 250+ yards. KJ Jefferson at 0le Miss, 2023 (250) Passed for 200+ yards: KJ Jefferson at 0le Miss, 2023 (250)	Recorded 15+ tackles in back-to-back games:
Passed for 250+ yards KJ Jefferson at 0le Miss, 2023 (250) Passed for 200+ yards: KJ Jefferson at 0le Miss, 2023 (250)	vs. LSU (19)
Passed for 200+ yards:	Recorded 15+ tackles two+ times in one season:
	vs. Ole Miss (19)
	at Florida (15)
	Returned an interception for a touchdown: Lorando Johnson (20) vs. Texas A&M, 2023
	Returned a fumble for a touchdown:
Attempted 30+ passes	
Completed 25+ passes	CDECIAL TEAMS
CONTIDICTED TO, hasses (2) Last the miss to the	SPECIAL TEAMS
Threw 1 - touchdown pussess	Returned a Kickoff for a TD
Three of todendown passes.	Returned a Punt for a TD
Thick of todehadwin passes.	Scored 10+ points kicking: Cam Little at LSU, 2023 (11)
The Touchdown passes.	Made 5+ field goals: Kendall Trainor vs. Texas A&M, 1988 (5)
Thick of toddidown passes.	Made 4+ field goals:
Thie Control of the C	Made two field goals of 50+ yards:
Threw E' touchdown passes in consecutive games	Kicked a punt of 70+ yards:
de mabama, 2020 (2)	Kicked a punt of 60+ yards: Max Fletcher vs. Mississippi State, 2023 (62)
The Work of the Country to Sun Good State, 2017 (5)	Punted 10+ times
Threw 1º interceptions	Totaled 175+ kick return yards:
	Totaled 150+ kick return yards: Decort birining Johnson at Texas, 2008 (150)
	Totaled 100+ kick return yards:
	Totaled 100+ punt return yards:
	Totaled 50+ punt return yards:
Completed pass for 50+ yards:	, , ,
completed pass for 50. yards	
DECEMBE	
RECEIVING	
Caught 10+ passes: Treylon Burks at Missouri, 2020 (10)	
Caught 9+ passes: Andrew Armstrong vs. BYU, 2023 (9)	
Caught 8+ passes:Andrew Armstrong at Ole Miss, 2023 (8) Caught 7+ passes:Ty Washington at Ole Miss, 2023 (7)	
Caught 10+ passes in consecutive games:	
Had 300+ yards receiving:	
Had 200+ yards receiving	
Had 175+ yards receiving: Treylon Burks at Missouri, 2020 (206) Had 175+ yards receiving: Treylon Burks at Alabama, 2021 (179)	
Had 150+ yards receiving:	
Had 100+ yards receiving:	
Had 100+ yards receiving	
vs. Missouri, 2021 (179)	
Had 100+ yards receiving (tight end): Luke Hasz at LSU, 2023 (116)	
Caught 3+ TD passes: Matt Landers at BYU, 2022 (3)	
Caught 2+ TD passes: Ty Washington at Ole Miss, 2023 (2)	
Caught 2+ TD passes (tight end): Ty Washington at Ole Miss, 2023 (2)	
2+ tight ends caught TD passes:	

THE LAST TIME AN OPPONENT...

	ШШ	Ľ,	LA5	ш	ЙĒ
RUSHING					
Had 500+ yards rushing:			.at Aubur	n. 2016 (543)
Had 400+ yards rushing:					
Had 300+ yards rushing:					
Had 200+ yards rushing:		VS.	Texas A&I	И, 2023 (204)
Had 70+ rushing attempts:					
Had 60+ rushing attempts:					
Had 50+ rushing attempts:					
Had 7+ rushing TDs:					
Had 6+ rushing TDs: Had 5+ rushing TDs:					
Had 4+ rushing TDs:					
,					
PASSING					
Had 500+ yards passing:					
Had 400+ yards passing:					
Had 300+ yards passing:					
Had 200+ yards passing: Had 60+ pass attempts:					
Had 50+ pass attempts:					
Had 40+ pass attempts:					
Had 30+ pass attempts:					
Had 40+ pass completions:					
Had 30+ pass completions:			. vs. Kans	as, 2022	(37)
Had 25+ pass completions:		West	ern Caroli	na, 2023	(25)
Had 20+ pass completions:					
Had 6+ passing TDs:					
Had 5+ passing TDs:					
Had 4+ passing TDs: Had 3+ passing TDs:					
Tidu 3+ passing 10s.			aı	L3U, ZUZ	3 (4)
RECEIVING					
Had two players with 100-yards receiving in a game:				at LSU,	2023
(Brian Th					
Had 4+ players catch 5+ passes:					
(Keke Chism - 6, B. Banister 6, Dar					
Had 3+ players catch 5+ passes:					
(Luke Grimm - 10, Lawrend Had 10+ players catch a pass					
Had 8+ players catch a pass.					
TOTAL OFFENSE					
Had 700+ yards total offense:					
Had 650+ yards total offense:					
Had 600+ yards total offense: Had 550+ yards total offense:					
Had 500+ yards total offense:					
Had 400+ yards total offense:					
Had 100+ plays total offense:					
Had 90+ plays total offense:					
Had 80+ plays total offense:			. vs. Kans	as, 2022	(90)
Had 75+ plays total offense:			. vs. Kans	as, 2022	(90)
CCODING					
SCORING Scored 70+ points:	at Cou	utho	n Californ	ia 200E	(70)
Scored 60+ points:					
Scored 50+ points:					
Scored 40+ points:					
Scored 30+ points:					
Scored a two-point conversion rushing:			at A	labama,	2021
Scored a two-point conversion passing:					
Failed on a two-point conversion attempt			VS.	Kansas,	2022
TURNOVERS					
Had 5+ fumbles:	Fac	torn	Illinois 20	118 (6 In	ct 5)
Had 4+ fumbles lost:					
Had 3+ fumbles lost:					
Committed 7+ turnovers:					
Committed 6+ turnovers:			Ole N	1iss, 202	0 (7)
Committed 5+ turnovers:					
Intercepted 8+ Arkansas passes:					
Intercepted 7+ Arkansas passes:					
Intercepted 6+ Arkansas passes: Intercepted 5+ Arkansas passes:					
Intercepted 5+ Arkansas passes: Intercepted 4+ Arkansas passes:					
Intercepted 3+ Arkansas passes:					
Returned an interception for a touchdown:				-	
Returned a fumble for a touchdown:					

DEFENSE

Held Arkansas to 10 or fewer first downs:	vs. Texas A&M, 2022 (10)
Recorded 9+ sacks:	vs. Oklahoma, 2001 (9.0-55)
Recorded 8+ sacks:	Alabama, 2020 (8.0-49)
Recorded 7+ sacks:	vs. Texas A&M, 2023 (7.0-41)
Recorded 6+ sacks:	vs. Texas A&M, 2023 (7.0-41)
Recorded 5+ sacks:	
Scored a safety	Georgia, 2020
Held Arkansas to 50 or fewer yards rushing:	at Ole Miss, 2023 (36)
Held Arkansas to 25 or fewer yards rushing:	LSU, 2018 (16)
Held Arkansas to 100 or fewer yards passing:	
Held Arkansas to 50 or fewer yards passing:	South Carolina, 2013 (30)
Held Arkansas to 300 or less yards total offense:	Mississippi State, 2023 (200)
Held Arkansas to 200 or less yards total offense:	Mississippi State, 2023 (200)
Held Arkansas to 100 or fewer yards both rushing & passing:	Georgia, 2021 (Rush - 75, Pass - 87)

SPECIAL TEAMS

Returned a punt for a ID:	VS. IEXAS A&M, 2023
Returned a kickoff for a TD:	vs. Texas A&M, 2018
Punted 10+ times.	Georgia Southern, 2021 (10)
Punted 10+ times in consecutive games	North Texas, 2007 (10)
	Chattanooga, 2007 (12)
Did not punt:	Alabama, 2018
Missed a kicking PAT:	at BYU, 2022
Missed two kicking PATs:	at LSU, 2017
Blocked a field goal:	LSU, 2020
Blocked a punt:	at Missouri, 2022

Blocked a field goal:	LSU, 2020
Blocked a punt:	at Missouri, 2022
MISCELLANEOUS	
Had 30+ first downs:	vs. Kansas, 2022 (31)
Had 10+ penalties:	Missouri, 2022 (10)
Had 100+ yards in penalties:	
Had 35+ minutes of possession time:	at Mississippi State, 2022 (35:41)
Had 40+ minutes of possession time:	LSU, 2020 (41:43)
Had two 100-yard rushers and one 100-yard receiver:	Ole Miss, 2022
(Quinshon Judkins - 214 rushing, Zach Evans - 207	rushing & Malik Heath - 140 receiving)
Had one 100-yard rusher and one 100-yard receiver:	at Missouri, 2021
(Brady Cook - 138 rus	shing & Dominic Lovett - 130 receiving)
Had one 100-yard rusher and two 100-yard receivers:	at Alabama, 2021
(Brian Robinson Jr 122 rushing, Jameson Williams - 190 red	ceiving & John Metchie - 173 receiving)



LAST TIME AN INDIVIDUAL OFFUNDING
INDIVIDUAL RUSHING
Rushed 40+ times:
Rushed 35+ times:
Rushed 30+ times: Tyler Badie (41), Missouri (20
Rushed for 200+ yards: Quinshon Judkins (214), Zach Evans (207), Ole Miss (20
,
Rushed for 175+ yards:
Rushed for 150+ yards:
Rushed for 125+ yards:
Rushed for 100+ yards: Le'Veon Moss (107), vs. Texas A&M (20
Rushed for 4+ touchdowns: Nick Fitzgerald (4), Mississippi State (20
Rushed for 3+ touchdowns:
Had a run of 80+ yards:
Had a run of 70+ yards: Jahmyr Gibbs (76, 72), Jalen Milroe (77), Alabama (20
Had a run of 60+ yards:
Had a run of 50+ yards:
INDIVIDUAL PASSING
Passed for 500+ yards:
Passed for 450+ yards: Jalon Daniels (544), vs. Kansas (20
Passed for 400+ yards:
Passed for 300+ yards: Jayden Daniels (320), at LSU (20
Attempted 60+ passes: Kolton Browning (67), Louisiana-Monroe (20
Attempted 50+ passes: Jalon Daniels (55), vs. Kansas (20
Attempted 40+ passes:
Completed 40+ passes:
Completed 30+ passes:
Completed 20+ passes:
Threw 6+ touchdown passes:
Threw 5+ touchdown passes: Jalon Daniels (5), vs. Kansas (20
Threw 4+ touchdown passes:
Threw 3+ touchdown passes:
Completed a pass for 90+ yards:
Completed a pass for 80+ yards:
Completed a pass for 70+ yards: Jalen Milroe (79), at Alabama (20
Completed a pass for 60+ yards: Jalen Milroe (79), at Alabama (20
INDIVIDUAL RECEIVING Caught 15+ passes:
Caught 10+ passes:Luke Grimm (10), vs. Kansas (20
Caught 7+ passes: Jordan Watkins (7), at Ole Miss (20
Had 200+ yards receiving: Jamayel Smith (208), Mississippi State (20
Had 150+ yards receiving: Luke Grimm (167), vs. Kansas (20
Had 100+ yards receiving: Brian Thomas Jr. (133), Malik Nabers (130), at LSU (20
Caught 3+ TD passes:
Caught 2+ TD passes:
INDIVIDUAL TOTAL OFFENSE
Had 500+ yards total offense:
Had 400+ yards total offense:
Had 300+ yards total offense:
Had 100 yards both passing and rushing: Brady Cook (380; Pass - 242, Rush - 138), at Auburn (20
INDIVIDUAL SCORING
Accounted for 6+ touchdowns:
Accounted for 5+ touchdowns:Jalon Daniels vs. Kansas, 2022
Accounted for 4+ touchdowns:
Scored 4+ touchdowns:
Scored 3+ touchdowns:
INDIVIDUAL DEFENCE
INDIVIDUAL DEFENSE
Intercepted 3+ passes: Minkah Fitzpatrick (3), Alabama (20
Intercepted 2+ passes: Richard LeCounte (2), Georgia (20)
Recorded 3+ sacks: Harold Perkins (3.0), LSU (20
Recorded 2+ sacks: Nathaniel Watson (2.0), Mississippi State (20
CDECIAL TEAMS
SPECIAL TEAMS
Kicked 5+ field goals:
Kicked 4+ field goals:
Returned a punt for a TDAinias Smith, vs. Texas A&M (20
Returned a kick for a TD

				ARKANS	AS BIG	PLAYS FROM	A SCRI	MMAGI	Ε		
Rushing						Pass	Passing				
Opponent	10-19	20-29	30-39	40-49	50+	15-19	20-29	30-39	40-49	50+	
Western Carolina	2	0	0	0	0	2	2	1	0	1	
Kent State	1	1	0	0	0	0	0	2	0	0	
BYU	5	0	0	0	1	3	2	1	0	0	
at LSU	4	1	0	0	0	2	2	2	0	1	
vs. Texas A&M	2	0	0	0	0	2	0	1	1	0	
at Ole Miss	2	0	0	0	0	5	3	1	0	0	
at Alabama	2	2	0	0	0	0	3	0	0	0	
Mississippi State	1	0	0	0	0	2	0	0	0	0	
at Florida											
Auburn											
FIU											
Missouri											
Totals	19	4	0	0	1	16	12	8	1	2	

				OPPONE	NT BIG	PLAYS FROM	I SCRI	MMAGI	Ε		
	Rushi	ng				Passi	ng				
Opponent	10-19	20-29	30-39	40-49	50+	15-19	20-29	30-39	40-49	50+	
Western Carolina	1	1	0	0	0	2	3	0	1	0	
Kent State	2	0	0	0	0	1	1	2	0	0	
BYU	1	0	0	1	0	1	2	2	0	0	
at LSU	4	1	0	1	0	1	4	1	2	0	
vs. Texas A&M	4	0	2	0	0	4	1	1	0	0	
at Ole Miss	4	0	2	0	0	4	1	0	0	0	
at Alabama	7	0	1	0	0	1	2	0	1	1	
Mississippi State	2	1	0	0	0	0	0	1	0	0	
at Florida											
Auburn											
FIU											
Missouri											
Totals	25	3	5	2	0	14	14	7	4	1	

			FIR	ST DOWN	GAME LOG				
		Arkansas							
Opponent	Rush	Pass	Penalty	Total	Opponent	Rush	Pass	Penalty	Total
Western Carolina	8	12	1	21	Western Carolina	3	10	5	18
Kent State	11	6	2	19	Kent State	4	8	2	14
BYU	9	11	1	21	BYU	4	10	3	17
at LSU	9	13	3	25	at LSU	9	14	3	26
vs. Texas A&M	4	5	1	10	vs. Texas A&M	10	9	0	19
at Ole Miss	5	11	1	17	at Ole Miss	11	7	3	21
at Alabama	5	6	2	13	at Alabama	11	7	0	18
Mississippi State	9	3	0	12	Mississippi State	5	3	2	10
at Florida					at Florida				
Auburn					Auburn				
FIU					FIU				
Missouri					Missouri				
TOTAL	60	67	11	138	TOTAL	57	68	18	143

	TURNOVER CHART												
	Takeaways Giveaways												
Opponent	Fumbles	Interceptions	Total	Pts Off	Fumbles	Interceptions	Total	Points Off	Margin				
Western Carolina	1	4	5	28	0	0	0	0	+5				
Kent State	0	1	1	7	0	0	0	0	+1				
BYU	1	0	1	3	1	1	2	7	-1				
at LSU	0	1	1	0	0	2	2	0	-1				
vs. Texas A&M	2	1	3	16	0	1	1	7	+2				
at Ole Miss	0	0	0	0	0	2	2	7	-2				
at Alabama	0	0	0	0	0	0	0	0					
Mississippi State	0	1	1	3	1	1	2	0	-1				
at Florida													
Auburn													
FIU													
Missouri													
TOTAL	4	8	12	57	2	7	9	21	+3				

DRIVE **SUPERLATIVES**

Longest Drive By No. of Plays By No. of Yards By Time of Possession

Shortest Drive By No. of Plays

By No. of Yards By Time of Possession

TOTALS

25

15 4x (80 yards, 7:46) at Ole Miss, TD 91 (12 plays, 6:28) vs. Kent State, TD 8:16 (15 plays, 53 yards) at LSU, FG

12

1 4x (6 yards, 0:13) vs. Texas A&M, end of half -15 (3 plays, 2:19) vs. Texas A&M, punt 0:04 (1 play, 0 yards) at LSU, interception

13 plays (60 yards, 4:19) vs. Western Carolina, FG 83 yards (10 plays, 5:13) at Alabama, TD 6:52 (11 plays, 51 yards) vs. Kent State, FG

1 6x last (0 yards, 0:06) vs. Texas A&M, interception -16 (3 plays, 0:49) vs. Kent State, punt 0:06 (1 play, 0 yards) vs. Texas A&M, interception

	Scoring [orive Brea	kdown			
	ARKA	NSAS	OPPONENT			
Yardage	TD	FG	TD	FG		
No drive	4	-	2	-		
Neg. Yards	-	-	-	-		
0-9	-	1	1	-		
10-19	-	-	-	-		
20-29	-	2	1	1		
30-39	2	3	1	-		
40-49	3	2	1	-		
50-59	1	2	3	5		
60-69	3	1	3	4		
70-79	10	1	8	2		
80-89	1	-	1	-		
90-99	1	-	-	-		

Game-Opening Drives										
	AF	RKANS	AS	OPPONENTS						
OPP	PTS	1STS	YDS	PTS 1STS YDS						
W. Carolina	7	0	79	0 0 6						
Kent State	0	0	6	0 1 13						
BYU	7	2	75	0 0 -1						
at LSU	0	0	8	0 0 6						
vs. Texas A&M	3	4	42	7 3 75						
at Ole Miss	7	5	80	0 0 4						
at Alabama	0	0	5	0 0 5						
Miss. State	3	1	29	0 0 1						
at Florida										
Auburn										
FIU										
Missouri										
TOTALS	27	12	324	7 4 109						

Second Half-Opening Drives										
	ARKANSAS									
<u>OPP</u>	PTS	1STS	YDS		PTS	1STS	YDS			
W. Carolina	0	0	-7		7	2	53			
Kent State	0	0	7		0	0	-16			
BYU	7	3	53		0	0	-2			
at LSU	3	5	53		7	3	75			
vs. Texas A&M	0	0	8		0	0	0			
at Ole Miss	3	2	37		0	2	13			
at Alabama	0	0	8		0	2	32			
Miss. State	0	1	20		0	0	1			
at Florida										
Auburn										
FIU										
Missouri										
TOTALS	13	11	179		14	9	156			

Three & Out Drives

	ARKANSAS	OPPONENT
	THREE-&-OUTS/DRIVES	THREE-&-OUTS/DRIVES
Western Carolina	2/12 (16.7%)	3/13 (23.1%)
Kent State	2/9 (22.2%)	2/9 (22.2%)
BYU	4/15 (26.7%)	5/15 (33.3%)
at LSU	1/10 (10.0%)	1/9 (11.1%)
vs. Texas A&M	5/12 (41.7%)	1/12 (8.3%)
at Ole Miss	4/11 (36.4%)	2/12 (16.7%)
at Alabama	6/12 (50.0%)	4/12 (33.3%)
Mississippi State	3/12 (25.0%)	4/11 (36.4%)
at Florida	- (%)	- (%)
Auburn	- (%)	- (%)
FIU	- (%)	- (%)
Missouri	- (%)	- (%)
TOTALS	27/93 (29.0%)	22/93 (23.7%)

Oppopopt	Opponent Captains Length Coin Toss Kick/Receive Helmet/Jersey/Pants Attendance 1st Poss. Opp. 1st Poss. Result										
• •	•	•						• •			
Western Carolina	Jackson, Jeffcoat, Jefferson, Sanders	3:22	ARK	KICK	Cardinal/Cardinal/White	44,397	TD	PUNT	W, 56-13		
Kent State	Jackson, Jeffcoat, Jefferson, Latham	2:45	ARK	KICK	Cardinal/Cardinal/White	73,173	PUNT	PUNT	W, 28-6		
BYU	Jackson, Jeffcoat, Jefferson, Latham	3:39	BYU	RECEIVE	Cardinal/Cardinal/White	74,821	TD	PUNT	L, 38-31		
at LSU	Jackson, Jeffcoat, Jefferson, Little	3:19	LSU	RECEIVE	Cardinal/Cardinal/Cardinal	99,648	PUNT	PUNT	L, 34-31		
vs. Texas A&M	Jefferson, Latham, Little, Sanders	3:21	TAMU	RECEIVE	White/Cardinal/White	59,437	FG	TD	L, 34-22		
at Ole Miss	Jackson, Jeffcoat, Jefferson, Sanders	3:11	ARK	KICK	Cardinal/White/Cardinal	65,478	TD	PUNT	L, 27-20		
at Alabama	Jackson, Jeffcoat, Jefferson, Latham	3:14	ALA	RECEIVE	Cardinal/White/White	100,077	PUNT	PUNT	L, 24-21		
Mississippi State	Jackson, Jeffcoat, Jefferson, Latham	2:56	ARK	KICK	Cardinal/Cardinal/White	71,505	FG	INT	L, 7-3		
at Florida											
Auburn											
FIU											
Missouri											

Second S												
tite Time Start PPWS TOP Result bill 13-97 ARK21 22-98 0.036 1-100-00000001 48 50-60 NOUTS 3-6 0.01 pmrt bill 0.066 NOUTS 7-87 0.025 1-100-0000000 48 0.060 ARK21 2-19 0.025 pmrt bill 0.065 ARK25 2-14 0.016 pmrt 48 0.026 NOUTS 3-8 0.021 pmrt bill 0.025 ARK25 2-14 0.016 pmrt 0.026 NOUTS 8-8 0.028 pmrt 0.026 NOUTS 8-9 0.24 pmrt 1-100-000000 ARK20 9-9 0.016 pmrt 1-100-000000 NOUTS 2-9 0.024 pmrt 1-100-000000 NOUTS 2-9 0.024 mrt 1-100-000000 NOUTS 2-9 0.024 mrt 1-100-000000 NOUTS 2-9 0.024 mrt 1-100-000000 NOUTS			RKANSAS	SDRIVE	CHART	S			PPONEN	DRIVE	CHART	S
18 12-38 ARCI 2-79	Westerr						Weste	rn Carolina				
State 100 10	Qtr.											
bit 0.649 ARRIB 4-9 Quart TOLKHOWN bit 0.250 Quart TOLKHOWN bit 0.250 Quart												
Set Care C												•
bit DOLS AREC 644												
Part 1968 1978												
2014												
2016 20.44 VICLAY 84-47 VICLAY 100.040000x 2014 20.55 VICLAY 5-35 0.072 1700.04000x 2014 0.052 ARK01 9.49 0.439 TOUGHOOWN 2014 0.052 ARK01 9.49 0.439 TOUGHOOWN 2014 0.052 ARK01 9.49 0.439 TOUGHOOWN 2014 0.052 ARK01 9.40 0.055 VICLAY 9.55 0.033 Interception 4th VICLAY 9.55 0.033 VICLAY 9.55 0.034 VICLAY 9.55 0.035 VICLAY 9.55												
18-00												
10 10 10 10 10 10 10 10												
23												
March Marc												
A												
	4111	11.40	WCU40	1-40	03.31	TOUCHDOWN						
State 1.97	Kent St	ate					7111	04.17	WCOZJ	13 00	04.17	TILLD OOAL
Section Sect	Qtr.					Result	Kent S	State				
	1st						Qtr.	Time	Start	PI-Yds	TOP	Result
2016 0.629						•	1st	15:00	KSU25	5-13	03:23	punt
Start Pi-Yds TOP	2nd						1st	10:16	KSU19	11-51	06:52	*FIELD GOAL
200							1st	01:20	KSU27	1-0	80:00	interception
Strain Color Col							1st	01:12	KSU25	3-3	01:51	punt
SYU STATE	3rd						2nd	12:17	KSU28	10-52	05:48	*FIELD GOAL
## Struct							2nd	02:20	KSU25	6-27	02:02	punt
### Att							3rd	13:07	ARK32	3-(-16)	00:49	punt
### Offs. Time	4th	06:05	ARK05	11-61	06:05	end of game	3rd	05:50	KSU25	6-20	02:40	punt
Obr. Time Start P1-Vds TOP Result 1st 15:00 ARK25 4-75 0.039 **TOUCHOWN OUT. Time Start P1-Vds TOP Result 1st 10.037 ARK03 4-3 0.17 punt 1st 18.28 ARK25 3-6 0.19 punt 1st 18.28 ARK25 3-6 0.019 punt 1st 19.29 BYU47 2-3 0.05.2 **TOUCHOWN 2nd 12-49 ARK26 3-7 0.53.2 **TOUCHOWN 1st 0.92.9 BYU41 2-53 0.05.2 **TOUCHOWN 2nd 12-49 ARK28 3-7 0.53.2 **TOUCHOWN 1st 0.93.4 BYU44 5-36 0.03.2 **TOUCHOWN 2nd 10-34 RH44 5-36 0.52.4 FINCHORN 1st 0.04.3 BYU45 1-5 0.00.0 **TOUCHOWN 2nd 10-34 ARK3 3-5 0.19 punt <td>DVII</td> <td></td> <td></td> <td></td> <td></td> <td></td> <td>4th</td> <td>10:16</td> <td>KSU25</td> <td>10-70</td> <td>04:11</td> <td>downs</td>	DVII						4th	10:16	KSU25	10-70	04:11	downs
Second S		Timo	Start	DI-Vdc	TOD	Pocult	DV/II					
Section Sect												
Ist												
SET 10.649 ARRZE 6-9 O.415 punt SET SE												
St Color												
2nd 12:49						,						
2nd 07:15												
2nd 01:34 BYU44 5:36 01:34 *FIELD GOAL 2nd 10:36 BYU35 16:12 03:34 punt 3rd 13:38 ARK47 4:53 01:57 *TOUCHDOWN 2nd 04:36 ARK20 6:12 02:34 interception 3rd 15:00 ARK25 3:5 01:39 punt 4th 08:00 ARK25 3:5 01:39 punt 4th 06:01 ARK39 3:-(1) 00:45 ark39 ark39 3:-(1) 00:45 ark39												
13:38 ARK47 4-53 01:57 *10UCHDOWN 2nd 01:43 BYU25 3-15 00:09 fumble 00:40 ARK28 7-22 03:26 downs 2nd 01:43 BYU25 3-15 00:09 fumble 00:43 ARK28 7-22 03:26 downs 2nd 01:43 BYU25 3-15 00:09 fumble 01:45												
3rd 10:40 ARK2B 7-22 03:26 downs 3rd 10:40 ARK2B 4.72 02:34 interception 3rd 10:41 BYU30 3:2 01:01 punt 3rd 01:46 ARK29 7-40 04:00 missed fg 3rd 07:41 ARK50 6-24 02:31 *FIELD GOAL 4th 08:00 ARK25 3-5 01:39 punt 3rd 02:02 ARK20 1:20 00:10 *TOUCHDOWN 4th 01:55 ARK32 8:37 01:55 end of game 4th 06:43 ARK39 3-4; 00:42 fumble 4th 06:45 ARK39 3-4; 00:42 fumble 4th 06:56 ARK39 3-4; 00:55 end of game 4th 06:45 BYU24 2-(413) 9-69 04:46 *TOUCHDOWN 4th 06:50 ARK25 3-8 01:20 punt 4th 06:45 ARK40 12:51 06:53 *FIELD GOAL 15: 13:40 ARK25 6-75 02:34 ARK20 12:75 06:55 *FIELD GOAL 15: 13:40 ARK25 6-75 02:29 *TOUCHDOWN 15: 10:50 ARK25 15-53 08:16 *FIELD GOAL 16: 10: 00:04 ARK25 15-53 08:16 *FIELD GOAL 16: 10: 00:04 ARK25 15-53 08:16 *FIELD GOAL 16: 10: 00:04 ARK25 15-53 08:16 *FIELD GOAL 16: 00:04 ARK25 15-53 08: 16 *FIELD GOAL 16: 00:04 ARK26 16: 00:0												
19.00 19.0												
3rd												
## ARKS 3-5 01:39 punt 3rd 02:02 ARKS 1-20 00:10 1-10 1-10 00:14 00:15 00:14 00:15												
## ARK39 3-(1) 00:42 fumble 4th 01:55 ARK32 0-37 01:55 end of game 4th 02:46 BYU31 9-69 04:46 *TOUCHDOWN 4th 06:21 BYU24 2-(-13) 01:50 punt 4th 06:21 BYU24 2-(-13) 01:50 DIS 5 DI												
## ARK32 8-37 01:55 end of game 4th 02:46 BYU32 2:7-(13) 01:50 punt 4th 03:49 ARK38 6-6 01:54 missed fg ## ARK34 10:40 ARK25 3-8 01:20 punt 15t 12:49 ARK44 12:51 06:53 *FIELD GOAL 15t 03:06 ARK45 1-0 00:07 interception 15t 03:24 ARK20 12:75 06:51 *FIELD GOAL 15t 03:24 ARK20 12:75 06:51 *FIELD GOAL 15t 03:24 ARK20 12:75 06:51 *TIELD GOAL 15t 03:24 ARK20 12:75 06:51 *TIELD GOAL 15t 03:24 ARK20 12:75 06:51 *TIELD GOAL 15t 03:24 ARK25 8-75 03:14 *TIOUCHDOWN 15t 02:59 LSU31 9-29 04:35 punt 15t 02:54 ARK25 15:53 08:16 *FIELD GOAL 15t 06:33 LSU25 3-75 00:18 *TIOUCHDOWN 17t 00:04 ARK25 15:53 08:16 *FIELD GOAL 15t 00:04 ARK25 10:75 04:37 *TIOUCHDOWN 17t 00:04 ARK25 10:75 04:37 *TIOUCHDOWN 17t 00:04 ARK26 10:05 04:37 *TIOUCHDOWN 17t 05:06 LSU25 9-72 05:01 *TIELD GOAL 17t 05:06 LSU25 05:01 *TIELD GOAL 17t 05:04 17t 05:04 17t 05:06 LSU25 05:01 *TIELD GOAL 17t 05:04 17t 05:												
## LSU Off. Time	4th											
Otr. Time list Start list PI-Yds TOP punt punt Result list 15:00 ARK25 3-8 01:20 punt Qtr. Time list Start list PI-Yds TOP result Result Ist 13:00 ARK44 12-51 06:53 *FIELD GOAL 1st 13:40 LSUI4 3-6 00:51 punt 2nd 03:06 ARK25 1-0 00:75 06:51 *FIELD GOAL 1st 05:56 LSU25 6-39 02:50 interception 2nd 04:02 ARK25 8-75 03:14 *TOUCHDOWN 2nd 06:33 LSU25 6-39 02:50 punt 2nd 00:23 ARK25 15-53 08:16 *FIELD GOAL 2nd 06:33 LSU25 3-75 00:18 *TOUCHDOWN 3rd 01:40 ARK25 15-53 08:16 *FIELD GOAL 3rd 05:44 LSU25 9-75 04:04 *TOUCHDOWN 4th 09:43 ARK24 1-0						y				,		
St 15:00 ARK25 3-8 01:20 punt Otto Start Color Col	at LSU						4th	03:49	ARK38	6-6	01:54	missed fg
Start Pl-Yds TOP Result	Qtr.						at LSI	J				
St 12.49 ARR44 12-51 06:53 *THELD GOAL 1st 13:40 LSU14 3-6 00:51 punt 1st 13:24 ARK20 12-75 06:51 *FHELD GOAL 1st 05:56 LSU25 6-39 02:50 interception 1st 02:59 LSU31 9-29 04:35 punt 1st 02:34 ARK20 02:32 ARK31 3-6 00:23 and of half 2nd 06:33 LSU25 8-68 02:31 *FHELD GOAL 2nd 06:33 LSU25 8-68 02:31 *FHELD GOAL 2nd 00:48 LSU25 3-75 00:18 *TOUCHDOWN 3rd 01:40 ARK25 6-75 02:29 *TOUCHDOWN 3rd 05:00 LSU25 3-75 01:00 *TOUCHDOWN 3rd 00:40 ARK25 0-75 04:37 *TOUCHDOWN 3rd 05:00 LSU25 9-75 04:04 *TOUCHDOWN 4th 09:43 ARK25 10-75 04:37 *TOUCHDOWN 4th 05:06 LSU25 9-72 05:01 *FHELD GOAL 4th 0	1st								Start	PI-Vds	TOP	Result
St												
Start Pi-Yds TOP Result Start Pi-Yds Top Result Start Description												
2nd 04.02 ARR25 675 05.14 100cH00WN 2nd 06:33 LSU25 8-68 02:31 *FIELD GOAL 2nd 00:40 ARR25 15-53 08:16 *FIELD GOAL 2nd 00:48 LSU25 3-75 00:18 *TOUCHDOWN 3rd 01:40 ARR25 6-75 02:29 *TOUCHDOWN 3rd 15:00 LSU25 3-75 00:00 *TOUCHDOWN 3rd 05:44 LSU25 9-75 04:04 *TOUCHDOWN 4th 09:43 ARR25 10-75 04:37 *TOUCHDOWN 4th 14:11 LSU25 10-75 04:28 *TOUCHDOWN 4th 05:06 LSU25 9-72 05:01 *FIELD GOAL 4th 05:06 LSU25 9-75 04:09 *TOUCHDOWN 4th 05:06 LSU25 9-72 05:01 *FIELD GOAL 4th 05:06 LSU25 9-75 04:09 *TOUCHDOWN 4th 05:06 LSU25 9-72 05:01 *FIELD GOAL 4th 05:06 LSU25 9-75 04:09 *TOUCHDOWN 4th 05:06 LSU25 8-68 02:34 *FIELD GOAL 4th 06:45 TAMU25 8-75 04:09 *TOUCHDOWN 4th 06:45 TAM												
2nd 14:00 ARK25 15:53 08:16 *FIELD GOAL 3rd 15:00 LSU25 3:75 00:18 *TOUCHDOWN 3rd 15:00 LSU25 3:75 00:10 *TOUCHDOWN 3rd 05:44 LSU25 9:75 04:04 *TOUCHDOWN 4th 00:04 ARK25 10:75 04:37 *TOUCHDOWN 3rd 05:44 LSU25 9:75 04:04 *TOUCHDOWN 4th 00:04 ARK24 1:0 00:04 interception 4th 14:11 LSU25 10:75 04:28 *TOUCHDOWN 4th 05:06 LSU25 9:72 05:01 *FIELD GOAL 4th 05:06 LSU25 9:72 05:01 *TOUCHDOWN 4th 05:06 LSU25 9:72 05:01 *TOUCHDOWN 4th 05:06 LSU25 0:75 04:09 *TOUCHDOWN 4th 05:06 LSU25 05:01 *TAMU25 8:75 04:09 *TOUCHDOWN 4th 05:06 LSU25 05:01 *TAMU25 8:51 02:34 *FIELD GOAL 4th 05:06 LSU25 05:01 *TAMU25 05:01 *TAMU												
3rd 01:40 ARK25 6-75 02:29 *TOUCHDOWN 3rd 05:44 LSU25 9-75 04:04 *TOUCHDOWN 4th 09:43 ARK25 10-75 04:37 *TOUCHDOWN 4th 09:43 ARK24 1-0 00:04 interception 4th 14:11 LSU25 9-75 04:04 *TOUCHDOWN 4th 14:11 LSU25 10-75 04:28 *TOUCHDOWN 4th 14:11 LSU25 9-72 05:01 *FIELD GOAL 14:00 10:00 15												
Start Pl-Yds TOP Result Start Pl-Yds Start Pl-Yds Top Result Start Pl-Yds Start Pl-Yds Start Pl-Yds Top Result Start Pl-Yds Start Pl-Yds Start Top Start Start Pl-Yds Top Start Top Start Start Start Pl-Yds Start Top Start S												
### 09:45 ARK25 1-0 00:04 interception ### 14:11 LSU25 10-75 04:28 *TOUCHDOWN ### 14:11 LSU25 10-75 04:28 *TOUCHDOWN ### 15:00 ARK25 15-42 08:15 *FIELD GOAL 1st 02:30 ARK24 10-69 04:30 *FIELD GOAL 2nd 10:20 ARK36 3:3 01:24 punt 2nd 04:56 ARK30 4-9 02:07 downs 2nd 00:13 ARK25 1-6 00:13 end of half 3rd 11:05 ARK27 3-8 01:45 punt 3rd 08:42 TAMU35 4:3 00:44 *FIELD GOAL 3rd 08:56 TAMU25 8-58 03:43 *FIELD GOAL 3rd 08:51 ARK14 2-5 00:36 interception 3rd 05:51 ARK14 2-5 00:36 interception 3rd 05:51 ARK25 3-(-4) 2:00 punt 3rd 07:58 TAMU25 3-9 02:07 punt 3rd 07:58 TAMU25 3-9 02:07 punt 3rd 07:58 TAMU25 3-9 02:07 punt 3rd 07:58 TAMU35 3-9 02:07 punt 3rd 07:58 TAMU35 3-9 02:07 punt 3rd 07:59 ARK30 3-(-15) 2:19 punt 4th 09:59 ARK30 3-(-10) 1:52 punt 4th 07:40 ARK35 3-(-10) 1:52 punt 4th 07:40 ARK35 3-(-10) 1:52 punt 4th 05:48 ARK46 2-10 00:50 fumble												
VS. Texas A&M VS. Texa												
Qtr. Time Start PI-Yds TOP Result VS. IeXas A&M 1st 15:00 ARK25 15-42 08:15 *FIELD GOAL 1st 06:45 TAMU25 8-75 04:09 *TOUCHDOWN 1st 02:30 ARK24 10-69 04:30 *FIELD GOAL 1st 06:45 TAMU25 8-75 04:09 *TOUCHDOWN 2nd 10:20 ARK36 3-3 01:24 punt 2nd 13:00 TAMU25 8-51 02:34 *FIELD GOAL 2nd 04:56 ARK30 4-9 02:07 downs 2nd 08:56 TAMU20 9-50 04:00 missed fg 2nd 00:13 ARK25 1-6 00:13 end of half 2nd 02:49 ARK39 8-39 02:36 *TOUCHDOWN 3rd 11:05 ARK27 3-8 01:45 punt 3rd 15:00 TAMU25 8-58 03:43 *FIELD GOAL 3rd 05:51	4111	00:04	AKK24	1-0	00:04	interception			LSU25	9-72		
Qtr. Time Start PI-Yds TOP Result VS. IeXas A&M 1st 15:00 ARK25 15-42 08:15 *FIELD GOAL 1st 06:45 TAMU25 8-75 04:09 *TOUCHDOWN 1st 02:30 ARK24 10-69 04:30 *FIELD GOAL 1st 06:45 TAMU25 8-75 04:09 *TOUCHDOWN 2nd 10:20 ARK36 3-3 01:24 punt 2nd 13:00 TAMU25 8-51 02:34 *FIELD GOAL 2nd 04:56 ARK30 4-9 02:07 downs 2nd 08:56 TAMU20 9-50 04:00 missed fg 2nd 00:13 ARK25 1-6 00:13 end of half 2nd 02:49 ARK39 8-39 02:36 *TOUCHDOWN 3rd 11:05 ARK27 3-8 01:45 punt 3rd 15:00 TAMU25 8-58 03:43 *FIELD GOAL 3rd 05:51	vs. Texa	s A&M					_					
1st 15:00 ARK25 15-42 08:15 *FIELD GOAL Qtr. Time Start PI-Yds TOP Result 1st 02:30 ARK24 10-69 04:30 *FIELD GOAL 1st 06:45 TAMU25 8-75 04:09 *TOUCHDOWN 2nd 10:20 ARK36 3-3 01:24 punt 2nd 13:00 TAMU25 8-51 02:34 *FIELD GOAL 2nd 04:56 ARK30 4-9 02:07 downs 2nd 08:56 TAMU20 9-50 04:00 missed fg 2nd 00:13 ARK25 1-6 00:13 end of half 2nd 02:49 ARK39 8-39 02:36 *TOUCHDOWN 3rd 11:05 ARK27 3-8 01:45 punt 3rd 15:00 TAMU25 1-0 00:06 interception 3rd 08:42 TAMU35 4-3 00:44 *FIELD GOAL 3rd 14:54 TAMU25 8-58 03:43			Start	PI-Yds	TOP	Result						
1st 02:30 ARK24 10-69 04:30 *FIELD GOAL 2nd 10:20 ARK36 3-3 01:24 punt 2nd 13:00 TAMU25 8-51 02:34 *FIELD GOAL 2nd 04:56 ARK30 4-9 02:07 downs 2nd 08:56 TAMU20 9-50 04:00 missed fg 2nd 00:13 ARK25 1-6 00:13 end of half 2nd 02:49 ARK39 8-39 02:36 *TOUCHDOWN 3rd 11:05 ARK27 3-8 01:45 punt 3rd 15:00 TAMU25 1-0 00:06 interception 3rd 08:42 TAMU35 4-3 00:44 *FIELD GOAL 3rd 14:54 TAMU25 8-58 03:43 *FIELD GOAL 3rd 05:51 ARK14 2-5 00:36 interception 3rd 07:58 TAMU25 3-9 02:07 punt 3rd 01:22 ARK09 4-14 <												
2nd 10:20 ARK36 3-3 01:24 punt 2nd 13:00 TAMU25 8-51 02:34 *FIELD GOAL 2nd 04:56 ARK30 4-9 02:07 downs 2nd 08:56 TAMU20 9-50 04:00 missed fg 2nd 00:13 ARK25 1-6 00:13 end of half 2nd 02:49 ARK39 8-39 02:36 *TOUCHDOWN 3rd 11:05 ARK27 3-8 01:45 punt 3rd 15:00 TAMU25 1-0 00:06 interception 3rd 08:42 TAMU35 4-3 00:44 *FIELD GOAL 3rd 14:54 TAMU25 8-58 03:43 *FIELD GOAL 3rd 05:51 ARK14 2-5 00:36 interception 3rd 09:20 TAMU25 2-10 00:38 fumble 3rd 05:15 ARK25 3-(-4) 2:00 punt 3rd 07:58 TAMU35 3-9 02:07 <												
2nd 04:56 ARK30 4-9 02:07 downs 2nd 08:56 TAMU20 9-50 04:00 missed fg 2nd 00:13 ARK25 1-6 00:13 end of half 2nd 02:49 ARK39 8-39 02:36 *TOUCHDOWN 3rd 11:05 ARK27 3-8 01:45 punt 3rd 15:00 TAMU25 1-0 00:06 interception 3rd 08:42 TAMU35 4-3 00:44 *FIELD GOAL 3rd 14:54 TAMU25 8-58 03:43 *FIELD GOAL 3rd 05:51 ARK14 2-5 00:36 interception 3rd 09:20 TAMU25 2-10 00:38 fumble 3rd 05:15 ARK25 3-(-4) 2:00 punt 3rd 07:58 TAMU25 3-9 02:07 punt 3rd 01:22 ARK09 4-14 2:19 punt 3rd 03:15 TAMU33 5-8 01:53 punt<	2nd											
2nd 00:13 ARK25 1-6 00:13 end of half 3rd 11:05 ARK27 3-8 01:45 punt 3rd 15:00 TAMU25 1-0 00:06 interception 3rd 08:42 TAMU35 4-3 00:44 *FIELD GOAL 3rd 14:54 TAMU25 8-58 03:43 *FIELD GOAL 3rd 05:51 ARK14 2-5 00:36 interception 3rd 09:20 TAMU25 2-10 00:38 fumble 3rd 05:15 ARK25 3-(-4) 2:00 punt 3rd 07:58 TAMU25 3-9 02:07 punt 3rd 01:22 ARK09 4-14 2:19 punt 3rd 03:15 TAMU33 5-8 01:53 punt 4th 09:59 ARK30 3-(-15) 2:19 punt 4th 14:03 TAMU33 10-37 04:04 missed fg 4th 07:40 ARK35 3-(-10) 1:52 punt 4th 05:48 ARK46 2-10 00:50 fumble	2nd											
3rd 11:05 ARK27 3-8 01:45 punt 3rd 15:00 TAMU25 1-0 00:06 interception 3rd 08:42 TAMU35 4-3 00:44 *FIELD GOAL 3rd 14:54 TAMU25 8-58 03:43 *FIELD GOAL 3rd 05:51 ARK14 2-5 00:36 interception 3rd 09:20 TAMU25 2-10 00:38 fumble 3rd 05:15 ARK25 3-(-4) 2:00 punt 3rd 07:58 TAMU25 3-9 02:07 punt 3rd 01:22 ARK09 4-14 2:19 punt 3rd 03:15 TAMU33 5-8 01:53 punt 4th 09:59 ARK30 3-(-15) 2:19 punt 4th 14:03 TAMU33 10-37 04:04 missed fg 4th 07:40 ARK35 3-(-10) 1:52 punt 4th 05:48 ARK46 2-10 00:50 fumble	2nd											
3rd 08:42 TAMU35 4-3 00:44 *FIELD GOAL 3rd 05:51 ARK14 2-5 00:36 interception 3rd 09:20 TAMU25 2-10 00:38 fumble 3rd 05:15 ARK25 3-(-4) 2:00 punt 3rd 07:58 TAMU25 3-9 02:07 punt 3rd 01:22 ARK09 4-14 2:19 punt 3rd 03:15 TAMU33 5-8 01:53 punt 4th 09:59 ARK30 3-(-15) 2:19 punt 4th 14:03 TAMU33 10-37 04:04 missed fg 4th 07:40 ARK35 3-(-10) 1:52 punt 4th 05:48 ARK46 2-10 00:50 fumble	3rd											
3rd 05:51 ARK14 2-5 00:36 interception 3rd 09:20 TAMU25 2-10 00:38 fumble 3rd 05:15 ARK25 3-(-4) 2:00 punt 3rd 07:58 TAMU25 3-9 02:07 punt 3rd 01:22 ARK09 4-14 2:19 punt 3rd 03:15 TAMU33 5-8 01:53 punt 4th 09:59 ARK30 3-(-15) 2:19 punt 4th 14:03 TAMU33 10-37 04:04 missed fg 4th 07:40 ARK35 3-(-10) 1:52 punt 4th 05:48 ARK46 2-10 00:50 fumble	3rd											
3rd 05:15 ARK25 3-(-4) 2:00 punt 3rd 07:58 TAMU25 3-9 02:07 punt 3rd 01:22 ARK09 4-14 2:19 punt 3rd 03:15 TAMU33 5-8 01:53 punt 4th 09:59 ARK30 3-(-15) 2:19 punt 4th 14:03 TAMU33 10-37 04:04 missed fg 4th 07:40 ARK35 3-(-10) 1:52 punt 4th 05:48 ARK46 2-10 00:50 fumble	3rd											
3rd 01:22 ARK09 4-14 2:19 punt 3rd 03:15 TAMU33 5-8 01:53 punt 4th 09:59 ARK30 3-(-15) 2:19 punt 4th 14:03 TAMU33 10-37 04:04 missed fg 4th 07:40 ARK35 3-(-10) 1:52 punt 4th 05:48 ARK46 2-10 00:50 fumble	3rd					,						
4th 09:59 ARK30 3-(-15) 2:19 punt 4th 14:03 TAMU33 10-37 04:04 missed fg 4th 07:40 ARK35 3-(-10) 1:52 punt 4th 05:48 ARK46 2-10 00:50 fumble	3rd						1					
4th 07:40 ARK35 3-(-10) 1:52 punt 4th 05:48 ARK46 2-10 00:50 fumble	4th											
	4th											
	4th					*TOUCHDOWN	4th	03:51	ARK48	7-47	03:51	downs

11. M					GAME	
		ARKANSAS	DRIVE	CHART	'S	
at Ole	Miss					
Qtr.	Time	Start	PI-Yds	TOP	Result	
1st	13:54	ARK20	15-80	07:46	*TOUCHDOWN	
1st	02:47	ARK25	3-(-1)	00:33	interception	
1st	00:29	ARK25	8-37	04:36	punt	
2nd	09:16	ARK31	3-2	00:54	punt	
2nd	04:50	ARK08	3-9	02:14	punt	
2nd	01;34	ARK25	3-(-1)	00:26	punt	
3rd	15:00	ARK25	10-37	04:53	*FIELD GOAL	
3rd	07:58	OM38	11-31	05:12	*FIELD GOAL	
3rd	01:03	ARK28	6-72	02:52	*TOUCHDOWN	
4th	07:49	ARK25	3-(-1)	02:05	punt	
4th	02:43	ARK25	5-10	01:01	interception	
at Ala	bama					
Qtr.	Time	Start	PI-Yds	TOP	Result	
1st	15:00	ARK25	3-5	01:21	punt	
1st	11:37	ARK36	7-27	02:22	*FIELD GOAL	
1st	06:20	ARK20	8-49	04:15	*FIELD GOAL	
1st	00:58	ARK25	3-9	01:53	punt	
2nd	08:46	ARK23	3-(-7)	02:04	punt	
2nd	04:41	ARK25	3-9	01:54	punt	
2nd	00:50	ARK10	2-6	00:50	end of half	
3rd	12:31	ARK11	3-8	01:29	punt	
3rd	07:41	ARK15	3-(-4)	01:50	punt	
3rd	04:55	ARK23	10-77	04:22	*TOUCHDOWN	
4th	13:58	ARK31	9-69	02:59	*TOUCHDOWN	
4th	09:59	ARKO8	8-27	04:40	punt	
		ANNOO	0 21	04.40	puiit	
	sippi State	a. .	B()//		. "	
Qtr.	Time	Start	PI-Yds	TOP	Result	
1st	14:25	MSU35	6-29	01:55	*FIELD GOAL	
1st	10:25	ARK25	3-4	01:12	punt	
1st	05:56	ARK20	6-22	03:21	punt	
2nd	13:03	ARK25	3-(-7)	01:21	punt	
2nd	09:37	ARK30	5-15	03:25	punt	
2nd	02:12	ARK16	5-5	02:12	end of half	
3rd	14:52	ARK26	7-21	03:19	fumble	
3rd	10:00	ARK11	10-51	06:06	punt	
4th	13:54	ARK29	9-19	04:43	interception	
4th	06:55	ARK25	3-(-9)	01:44	punt	
4th	02:56	ARK17	4-3	00:45	downs	
4th	01:14	ARK20	8-32	01:14	downs	

LU	KIDA				
	C	PPONEN'	T DRIVE	CHART	S
at Ole	Miss				
Qtr.	Time	Start	PI-Yds	TOP	Result
1st	15:00	0M25	3-4	01:06	punt
1st	06:08	0M25	10-66	03:21	*FIELD GOAL
1st	02:14	ARK03	4-3	01:45	*TOUCHDOWN
2nd	10:53	0M20	3-(-5)	01:37	punt
2nd	08:22	OM20	7-29	03:32	punt
2nd	02:36	0M50	5-50	01:02	*TOUCHDOWN
2nd	01:08	OM25	8-44	01:08	missed fg
3rd	10:07	OM25	5-13	02:09	downs
3rd	02:46	OM25	4-0	01:43	punt
4th	13:11	0M25	12-75	05:22	*TOUCHDOWN
4th	05:44	OM33	8-63	03:01	*FIELD GOAL
4th	01:42	ARK36	4-12	01:42	end of game
	_				·
at Ala		6 1 1	B()//		- "
Qtr.	Time	Start	PI-Yds	TOP	Result
1st	13:39	ALA11	3-5	02:02	punt
1st	09:15	ALA25	5-19	02:55	punt
1st	02:05	ALA25	3-75	01:07	*TOUCHDOWN
2nd	14:05	ALA17	10-83	05:13	*TOUCHDOWN
2nd	06:42	ALA36	5-64	02:01	*TOUCHDOWN
2nd	02:47	ALA16	7-23	01:57	punt
3rd	15:00	ALA25	6-32	02:29	punt
3rd	11:02	ALA11	7-77	03:15	*FIELD GOAL
3rd	05:51	ALA29	3-3	00:56	punt
3rd	00:33	ALA25	3-(-9)	01:35	punt
4th	10:59	ALA25	3-0	1:00	punt
4th	05:19	ALA35	9-28	05:19	end of game
Missis	sippi State				
Qtr.	Time	Start	PI-Yds	TOP	Result
1st	15:00	MSU25	2-1	00:35	interception
1st	12:30	MSU25	4-17	02:05	punt
1st	09:13	MSU10	5-36	03:17	punt
1st	02:35	MSU31	9-69	04:32	*TOUCHDOWN
2nd	11:42	MSU34	3-5	02:05	punt
2nd	06:12	MSU16	6-30	04:00	punt
3rd	11:33	ARK47	3-1	01:33	punt
3rd	03:54	MSU03	7-25	05:00	punt
4th	09:11	MSU31	3-4	02:16	punt
4th	05:11	ARK46	3-(-11)	02:15	punt
4th	02:11	APK20	/I-Q	00:57	miccod fa

05:11 02:11

4th

ARK46 ARK20

3-(-11) 4-9

02:15 00:57

punt missed fg

RAZORBACKS BY POSITION

No.	Name	Ht.	Wt.	CI.	Hometown (Previous School)
QB (01.	nometown (Trevious concer)
1	KJ Jefferson	6-3	247	R-Sr.	Sardis, Miss. (North Panola HS)
3	Malachi Singleton	6-1	228	Fr.	Kennesaw, Ga. (North Cobb HS)
6	Jacolby Criswell	6-1	230	R-Jr.	Morrilton, Ark. (UNC)
10	Cade Fortin	6-3	220	*R-Sr.	Suwanee, Ga. (USF)
19	Rykar Acebo	6-4	197	R-Fr.	Jonesboro, Ark. (Jonesboro HS)
RB ((7)				
0	AJ Green	5-11	205	Jr.	Tulsa, Okla. (Union HS)
5	Raheim Sanders	6-2	242	Jr.	Rockledge, Fla. (Rockledge HS)
7	Rashod Dubinion	5-10	216	So.	Ellenwood, Ga. (Cedar Grove HS)
20	Dominique Johnson	6-1	252	R-Jr.	Crowley, Texas (Crowley HS)
21	Emmanuel Crawford	5-10	168	Fr.	Grove, Okla. (Grove HS)
22	Jezreel Bachert	6-1	209	R-Fr.	Big Sandy, Texas (Big Sandy HS)
23	Isaiah Augustave	6-2	208	Fr.	Naples, Fla. (Naples HS)
WR					
2	Andrew Armstrong	6-4	201	R-Sr.	Dallas, Texas (Texas A&M-Commerce)
4	Isaac TeSlaa	6-4	216	Sr.	Hudsonville, Mich. (Hillsdale College)
11	Sam Mbake	6-3	205	So.	Kennesaw, Ga. (North Cobb HS)
13	Jaedon Wilson	6-3	179	R-So.	DeSoto, Texas (DeSoto HS)
14 15	Bryce Stephens	6-0 E 10	181	R-So.	Oklahoma City, Okla. (John Marshall HS)
15	Chris Harris	5-10 E 11	186	R-Jr.	Dumas, Ark. (Dumas HS) Fayetteville, Ark. (Fayetteville HS)
16 17	Isaiah Sategna	5-11 6-7	180 195	R-Fr. R-Sr.	
18	Tyrone Broden Chris Rhodes	6-0	179	R-So.	Detroit, Mich. (Bowling Green) Independence, Mo. (Butler CC)
10 82	Kaylon Morris	6-2	187	к-30. Fr.	Fayetteville, Ark. (Fayetteville HS)
83	Dazmin James	6-2	186	Fr.	Clayton, N.C. (Clayton HS)
84	Marlon Crockett	6-4	211	R-So.	Searcy, Ark. (Memphis)
85	Jace Petty	5-8	170	R-Fr.	Frisco, Texas (Frisco Independence HS)
86	Kalil Girault	6-0	187	R-So.	Haslet, Texas (Eaton HS)
87	Kamron Bibby	6-2	183	R-Fr.	El Dorado, Ark. (El Dorado HS)
88	Davion Dozier	6-4	205	Fr.	Moody, Ala. (Moody HS)
TE (0 1	200		moody, Ald. (moody 115)
8	Ty Washington	6-4	247	R-Fr.	Leesburg, Ga. (Lee County HS)
9	Luke Hasz	6-3	242	Fr.	Bixby, Okla. (Bixby HS)
30	Var'keyes Gumms	6-3	242	R-So.	Houston, Texas (North Texas)
34	Hunter Talley	6-4	251	R-Fr.	Siloam Springs, Ark. (Siloam Springs HS)
44	Francis Sherman	6-3	247	Sr.	Bay Village, Ohio (Louisville)
47	Maddox Lassiter	6-3	238	Fr.	Warren, Ark. (Warren HS)
80	Shamar Easter	6-5	223	Fr.	Ashdown, Ark. (Ashdown HS)
89	Nathan Bax	6-4	250	*R-Sr.	Jefferson City, Mo. (Illinois State)
OL ((22)				
50	Cole Carson	6-5	302	R-So.	Bogata, Texas (Rivercrest HS)
51	Devon Manuel	6-9	310	R-So.	Sunset, La. (Beau Chene HS)
53	Ty'Kieast Crawford	6-5	326	Sr.	Carthage, Texas (Charlotte)
54	Joey Su'a	6-4	346	Fr.	Bentonville, Ark. (Bentonville HS)
55	Beaux Limmer	6-5	307	R-Sr.	Tyler, Texas (Tyler Lee HS)
56	Amaury Wiggins	6-3	310	R-So.	Pensacola, Fla. (Coffeyville CC)
59	Eli Henderson	6-4	290	R-Fr.	Duncan, S.C. (Byrnes HS)
60	Luke Johnston	6-5	231	Fr.	Addison, Texas (Trinity Christian Academy)
62	Brady Latham	6-5	312	R-Sr.	Jenks, Okla. (Jenks HS)
63	Terry Wells	6-5	310	R-So.	Parkin, Ark. (Wynne HS)
65	Aaron Smith	6-6	289	Fr.	Conway, Ark. (Conway HS)
66	Kai Hamilton	6-4	299	R-Fr.	Hope, Ark. (Hope HS)
67	Josh Street Paris Patterson	6-6	311	R-So.	Bentonville, Ark. (Bentonville HS)
70 71		6-6	350	Fr.	East St. Louis, III. (East St. Louis HS)
71 72	Brock Burns Andrew Chamblee	6-4 6-6	272 304	R-Fr. P-Fr	Ozark, Ark. (Ozark HS) Maumelle, Ark. (Maumelle HS)
73	Brooks Edmonson	6-4	304 315	R-Fr. R-Fr.	Bryant, Ark. (Bryant HS)
74	Luke Brown	6-6	313	Fr.	Paris, Tenn. (Paris HS)
75	Patrick Kutas	6-5	313	So.	Memphis, Tenn. (Christian Brothers HS)
76	E'Marion Harris	6-7	292	su. R-Fr.	Little Rock, Ark. (Joe T. Robinson HS)
78	Joshua Braun	6-6	348	R-Jr.	Live Oak, Fla. (Florida)
79	Tommy Varhall	6-8	345	R-So.	Overland Park, Kan. (Maryland)
17	. Junity Farman	0 0	0 10	50.	o.oana rang nan (maryiana)

RAZORBACKS BY POSITION

	RAZO	RB	ACI	KS B	Y POSITION
No.	Name (25)	Ht.	Wt.	CI.	Hometown (Previous School)
1	Lorando Johnson	6-0	193	R-Jr.	Lancaster, Texas (Baylor)
2	Dwight McGlothern	6-2	188	Sr.	Houston, Texas (LSU)
4	Malik Chavis	6-2	194	R-Sr.	Rison, Ark. (Rison HS)
8	Jayden Johnson	6-2	206	Jr.	Cedartown, Ga. (Cedartown HS)
11	Jaylon Braxton	6-0	185	Fr.	Frisco, Texas (Lone Star HS)
13	Alfahiym Walcott	6-2	210	*Sr.	Wilmington, N.C. (Baylor)
14	RJ Johnson	6-2	180	Fr.	Locust Grove, Ga. (Eagles Landing Christian)
15 17	Jaheim Singletary Hudson Clark	6-2 6-2	187 188	R-Fr. R-Sr.	Jacksonville, Fla. (Georgia) Dallas, Texas (Highland Park HS)
18	TJ Metcalf	6-1	206	Fr.	Birmingham, Ala. (Pinson Valley HS)
19	Dallas Young	6-0	194	Fr.	Gardendale, Ala. (Gardendale HS)
21	Jaylen Lewis	6-0	182	R-Fr.	Brownsville, Tenn. (Haywood HS)
24	LaDarrius Bishop	6-0	183	*R-Sr.	
24	Quincey McAdoo	6-2	187	So.	Clarendon, Ark. (Clarendon HS)
25	Kee'yon Stewart	6-0	185	R-Sr.	Houston, Texas (TCU)
26	Christian Ford	6-0	181	Fr.	McKinney, Texas (McKinney HS)
30	Ethan Joseph	6-2	205	R-Fr.	Alpharetta, Ga. (King's Ridge Christian)
31	Courtney Snelling	5-11	167	R-Sr.	Little Rock, Ark. (Joe T. Robinson HS)
32	Landon Phipps	6-0	191	R-Fr.	Springdale, Ark. (Springdale HS)
33	Dylan Hasz	5-11 5-10	193	Fr.	Bixby, Okla. (Bixby HS)
34	Jabrae Shaw	5-10 6-2	196	Fr.	Pine Bluff, Ark. (Mills HS) Little Rock, Ark. (Mills HS)
38	Anton Pierce	6-2 5-10	218	Fr.	Frisco, Texas (Frisco Independence HS)
39 47	Aidan McCowan Braylon Watson	5-10 6-2	160 201	R-Fr. R-Fr.	Malvern, Ark. (Malvern HS)
49	John Paul Pickens	6-0	183	R-Fr.	Jonesboro, Ark. (Jonesboro HS)
LB (5 0	.00		Concessor of Mark (Concessor O 110)
3	Antonio Grier	6-1	230	*R-Sr.	Atlanta, Ga. (USF)
20	Alex Sanford	6-1	227	Fr.	Oxford, Miss. (Oxford HS)
22	Brad Spence	6-2	237	Fr.	Houston, Texas (Klein Forest HS)
23	Carson Dean	6-4	234	Fr.	Frisco, Texas (Hebron HS)
27	Chris Paul Jr.	6-1	233	R-So.	Cordele, Ga. (Crisp County HS)
28	Jaheim Thomas	6-4	240	R-Jr.	Cincinnati, Ohio (Cincinnati)
35 36	Mani Powell Jordan Crook	6-3 6-0	231 220	So. So.	Fayetteville, Ark. (Fayetteville HS) Duncanville, Texas (Duncanville HS)
36 43	Brooks Both	6-0	230	50. R-Jr.	Harrison, Ark. (Harrison HS)
44	Kaden Henley	6-2	230	R-Fr.	Springdale, Ark. (Shiloh Christian Academy)
52	Donovan Whitten	6-3	242	Fr.	Arkadelphia, Ark. (Arkadelphia HS)
57	Mason Schueck	6-2	225	R-Fr.	Little Rock, Ark. (Pulaski Academy)
DL ((4	240	C-	Maumalla Art. (Maumalla 110)
0	Nico Davillier	6-4	268	So.	Maumelle, Ark. (Maumelle HS)
5 6	Cameron Ball John Morgan III	6-5 6-2	319 270	R-So. *R-Sr	Atlanta, Ga. (Tri-Cities HS) Upper Marlboro, Md. (Pitt)
7	Trajan Jeffcoat	6-4	281	*R-Sr.	
9	Taurean Carter	6-3	303	R-Sr.	Mansfield, Texas (Mansfield Legacy HS)
10	Anthony Booker Jr.	6-4	351	R-Sr.	Cincinnati, Ohio (Maryland)
40	Landon Jackson	6-7	281	Jr.	Texarkana, Texas (LSU)
41	Kyle Thompson	6-3	284	R-Fr.	Aledo, Texas (Aledo HS)
50	Eric Gregory	6-4	318	R-Sr.	Memphis, Tenn. (IMG Academy)
55	JJ Hollingsworth	6-3	273	R-Fr.	Greenland, Ark. (Greenland HS)
56	Zach Williams	6-4	250	*Sr.	Little Rock, Ark. (Joe T. Robinson HS)
58	Jashaud Stewart	6-2	257	Sr.	Jonesboro, Ark. (Jonesboro HS)
90	Marcus Miller	6-5	296	R-Sr.	Warren, Ark. (Warren HS)
93	Keivie Rose	6-3	303	R-Sr.	Henderson, Texas (Louisiana Tech)
94	Jon Hill	6-5	248	R-So.	Dumas, Ark. (Dumas HS)
95	lan Geffrard	6-5	394	Fr.	Mableton, Ga. (Whitefield Academy)
97 99	Quincy Rhodes Jr. Kaleb James	6-6 6-4	289 276	Fr. Fr.	N. Little Rock, Ark. (N. Little Rock HS) Mansfield, Texas (Mansfield HS)
	cialists (10)	U 4	LIU	11.	munsheiu, דבאמט (mansheiu חט)
28	Blake Ford (K)	6-1	225	R-Fr.	Arlington, Texas (Lamar HS)
29	Cam Little (K/P)	6-2	179	Jr.	Moore, Okla. (Southmoore HS)
30	Ashton Ngo (LS)	5-11	233	Jr.	Andover, Kan. (Hutchinson CC)
31	Max Fletcher (P)	6-5	174	So.	Melbourne, Australia (ProKick Australia)
37	Devin Bale (P)	6-3	211	Jr.	La Jolla, Calif. (Northern Colorado)
39	Tyler Larco (K/P)	5-9	178	R-Jr.	Miami, Fla. (UT Martin)
46	Owen Lawson (P)	6-3	185	R-Jr.	Kansas City, Mo. (Coffeyville CC)
48	Eli Stein (LS)	6-3	231	So.	Cambridge, Wisc. (Cambridge HS)
52	Max Schmidly (LS)	6-3	207	Fr.	Charlotte, N.C. (Myers Park HS)
90	Vito Calvaruso (K)	6-3	200	Sr.	Jefferson City, Mo. (Wisconsin)

ALPHABETICAL ROSTER

No. Rykar Acebo.......QB 19 2 Andrew Armstrong.....WR 23 Isaiah Augustave.....RB Jezreel Bachert.....RB 22 37 Devin BaleP 5 Cameron Ball......DL 89 Nathan BaxTE 87 Kamron BibbyWR 24 LaDarrius BishopDB Anthony Booker Jr.....DL 10 Brooks Both.....LB 43 78 Joshua Braun.....OL Jaylon Braxton.....DB 11 17 Tyrone Broden.....WR Luke Brown.......OL 74 71 Brock Burns......OL Vito Calvaruso.....K 90 50 Cole Carson......OL 9 Taurean Carter......DL 72 Andrew ChambleeOL Malik ChavisDB 4 17 Hudson Clark......DB Emmanuel Crawford.....RB 21 53 Ty'Kieast Crawford......OL Jacolby Criswell......QB 6 Marlon CrockettWR 84 Jordan Crook.....LB 36 Nico Davillier......DL 0 23 Carson Dean.....LB Davion DozierWR 88 Rashod Dubinion.....RB 80 Shamar Easter.....TE Brooks EdmonsonOL Max FletcherP 73 31 28 Blake Ford......K 26 Christian Ford......DB Cade Fortin......QB lan Geffrard......DL 10 95 86 Kalil Girault.....WR 0 AJ Green.....RB 3 50 30 Var'Keyes Gumms.....TE 66 Kai Hamilton......OL 15 Chris HarrisWR E'Marion Harris......OL 76 33 Dylan Hasz.....DB Luke Hasz.....TE 9 59 Eli HendersonOL 44 Kaden Henley.....LB 94 Jon Hill......DL 55 JJ Hollingsworth......DL 40 Landon Jackson.....DL 83 Dazmin JamesWR 99 Kaleb James.....DL Trajan Jeffcoat......DL KJ Jefferson......QB Dominique Johnson.....RB 20 Jayden JohnsonDB RJ Johnson......DB 14 60 Luke Johnston......OL 30 Ethan Joseph......DB 75 Patrick Kutas.....OL Owen Lawson.....P 46 Tyler LarcoK/P 39 Maddox Lassiter.....TE 47 Brady LathamOL Jaylen LewisDB 62 21 55 Beaux Limmer......OL 29 Cam Little.....K/P 51 Devon ManuelOL

Sam MbakeWR

Quincey McAdooDB

11

NUMERICAL ROSTER

			NU	MER	RICA	L R
No.	Name	Pos.	Ht.	Wt.	CI.	Exp.
0 0	Nico Davillier	DL	6-4 5-11	268	So.	1L 2L
1	AJ Green KJ Jefferson	RB QB	5-11 6-3	205 247	Jr. R-Sr.	3L
1	Lorando Johnson	DB	6-0	193	R-Jr.	TR
2	Andrew Armstrong	WR	6-4	201	R-Sr.	TR
2	Dwight McGlothern	DB	6-2	188	Sr.	1L
3	Antonio Grier	LB	6-1	230	*R-Sr.	TR
3	Malachi Singleton	QB	6-1	228	Fr.	HS
4 4	Malik Chavis	DB	6-2	194 216	R-Sr.	3L
4 5	Isaac TeSlaa Cameron Ball	WR DL	6-4 6-5	319	Sr. R-So.	TR 1L
5	Raheim Sanders	RB	6-2	242	Jr.	2L
6	Jacolby Criswell	QB	6-1	230	R-Jr.	TR
6	John Morgan III	DL	6-2	270	*R-Sr.	TR
7	Rashod Dubinion	RB	5-10	216	So.	1L
7 8	Trajan Jeffcoat	DL DB	6-4 6-2	281 206	*R-Sr. Jr.	TR 2L
o 8	Jayden Johnson Ty Washington	TE	6-4	247	R-Fr.	RS
9	Taurean Carter	DL	6-3	303	R-Sr.	2L
9	Luke Hasz	TE	6-3	242	Fr.	HS
10	Anthony Booker Jr.	DL	6-4	351	R-Sr.	TR
10	Cade Fortin	QB	6-3	220	*R-Sr.	1L
11	Jaylon Braxton	DB	6-0	185	Fr.	HS
11 13	Sam Mbake Alfahiym Walcott	WR DB	6-3 6-2	205 210	So. *Sr.	1L TR
13	Jaedon Wilson	WR	6-3	179	R-So.	1L
14	RJ Johnson	DB	6-2	180	Fr.	HS
14	Bryce Stephens	WR	6-0	181	R-So.	1L
15	Chris Harris	WR	5-10	186	R-Jr.	SQ
15	Jaheim Singletary	DB	6-2	187	R-Fr.	TR
16 17	Isaiah Sategna Tyrone Broden	WR WR	5-11 6-7	180 195	R-Fr. R-Sr.	RS TR
17	Hudson Clark	DB	6-2	188	R-Sr.	3L
18	TJ Metcalf	DB	6-1	206	Fr.	HS
18	Chris Rhodes	WR	6-0	179	R-So.	TR
19	Rykar Acebo	QB	6-4	197	R-Fr.	RS
19 20	Dallas Young Dominique Johnson	DB RB	6-0 6-1	194 252	Fr. R-Jr.	HS 2L
20	Alex Sanford	LB	6-1	227	Fr.	HS
21	Emmanuel Crawford	RB	5-10	168	Fr.	HS
21	Jaylen Lewis	DB	6-0	182	R-Fr.	RS
22	Jezreel Bachert	RB	6-1	209	R-Fr.	HS
22	Brad Spence	LB	6-2	237	Fr.	HS
23 23	Isaiah Augustave Carson Dean	RB LB	6-2 6-4	208 234	Fr. Fr.	HS HS
24	LaDarrius Bishop	DB	6-0	183	*R-Sr.	4L
24	Quincey McAdoo	DB	6-2	187	So.	1L
25	Kee'yon Stewart	DB	6-0	185	R-Sr.	TR
26	Christian Ford	DB	6-0	181	Fr.	HS
27	Chris Paul Jr.	LB	6-1	233	R-So.	1L
28 28	Blake Ford Jaheim Thomas	K LB	6-1 6-4	225 240	R-Fr. R-Jr.	RS TR
29	Cam Little	K/P	6-2	179	Jr.	2L
30	Var'keyes Gumms	TE	6-3	242	R-So.	TR
30	Ethan Joseph	DB	6-2	205	R-Fr.	RS
30	Ashton Ngo	LS	5-11	233	Jr.	TR
31	Max Fletcher	Р	6-5	174	So.	1L
31 32	Courtney Snelling Landon Phipps	DB DB	5-11 6-0	167 191	R-Sr. R-Fr.	SQ RS
32 33	Dylan Hasz	DB	5-11	193	Fr.	HS
34	Jabrae Shaw	DB	5-10	196	Fr.	HS
34	Hunter Talley	TE	6-4	251	R-Fr.	RS
35	Mani Powell	LB	6-3	231	So.	1L
36	Jordan Crook	LB	6-0	220	So.	1L
37 38	Devin Bale Anton Pierce	P DB	6-3 6-2	211 218	Jr. Fr.	TR HS
38 39	Tyler Larco	K/P	6-2 5-9	218 178	rr. R-Jr.	HS TR
39	Aidan McCowan	DB	5-10	160	R-Fr.	HS
40	Landon Jackson	DL	6-7	281	Jr.	1L
41	Kyle Thompson	DL	6-3	284	R-Fr.	RS
43	Brooks Both	LB	6-0	230	R-Jr.	1L
44 44	Kaden Henley	LB	6-2 6-3	230	R-Fr.	RS TD
44 46	Francis Sherman Owen Lawson	TE P	6-3 6-3	247 185	Sr. R-Jr.	TR TR
TU	OWCII LOWSUII	1	U J	103	n JI.	111

OSIER
Hometown (High School/Previous School)
Maumelle, Ark. (Maumelle HS)
Tulsa, Okla. (Union HS)
Sardis, Miss. (North Panola HS)
Lancaster, Texas (Lancaster HS/Baylor)
Dallas, Texas (Bishop Dunne HS/TAMUC)
Houston, Texas (Klein Oak HS/LSU)
Atlanta, Ga. (Mays HS/USF)
Kennesaw, Ga. (North Cobb HS)
Rison, Ark. (Rison HS)
Hudsonville, Mich. (Unity Christian/Hillsdale)
Atlanta, Ga. (Tri-Cities HS)
Rockledge, Fla. (Rockledge HS)
Morrilton, Ark. (Morrilton HS/UNC)
Upper Marlboro, Md. (DeMatha Catholic HS/Pitt)
Ellenwood, Ga. (Cedar Grove HS)
Columbia, S.C. (Irmo HS/Missouri)
Cedartown, Ga. (Cedartown HS)
Leesburg, Ga. (Lee County HS)
Mansfield, Texas (Mansfield Legacy HS)
Bixby, Okla. (Bixby HS)
Cincinnati, Ohio (Winton Woods HS/Maryland)
Suwanee, Ga. (North Gwinnett HS/USF)
Frisco, Texas (Lone Star HS)
Kennesaw, Ga. (North Cobb HS)
Wilmington, N.C. (Laney HS/Baylor)
DeSoto, Texas (DeSoto HS)
Locust Grove, Ga. (Eagles Landing Christian)
Oklahoma City, Okla. (John Marshall HS)
Dumas, Ark. (Dumas HS)
Jacksonville, Fla. (Riverside HS/Georgia)
Fayetteville, Ark. (Fayetteville HS)
Detroit, Mich. (West Bloomfield HS/BGSU)
Dallas, Texas (Highland Park HS)
Birmingham, Ala. (Pinson Valley HS)
Independence, Mo. (Truman HS/Butler CC)
Jonesboro, Ark. (Jonesboro HS)
Gardendale, Ala. (Gardendale HS)
Crowley, Texas (Crowley HS)
Oxford, Miss. (Oxford HS)
Grove, Okla. (Grove HS)
Brownsville, Tenn. (Haywood HS)
Big Sandy, Texas (Big Sandy HS)
Houston, Texas (Klein Forest HS)
Naples, Fla. (Naples HS)
Frisco, Texas (Hebron HS)
Ashdown, Ark. (Ashdown HS)
Clarendon, Ark. (Clarendon HS)
Houston, Texas (North Shore HS/TCU)
McKinney, Texas (McKinney HS)
Cordele, Ga. (Crisp County HS)
Arlington, Texas (Lamar HS)
Cincinnati, Ohio (Princeton HS/Cincinnati)
Moore, Okla. (Southmoore HS)
Houston, Texas (Dekaney HS/North Texas)
Alpharetta, Ga. (King's Ridge Christian)
Andover, Kan. (Andover HS/Hutchinson CC)
Melbourne, Australia (ProKick Australia)
Little Rock, Ark. (Joe T. Robinson HS)
Springdale, Ark. (Springdale HS)
Bixby, Okla. (Bixby HS)
Pine Bluff, Ark. (Mills HS)
Siloam Springs, Ark. (Siloam Springs HS)
Fayetteville, Ark. (Fayetteville HS)
Duncanville, Texas (Duncanville HS)
La Jolla, Calif. (La Jolla HS/Northern Colorado)
Little Rock, Ark. (Mills HS)
Miami, Fla. (Miami Palmetto HS/UT Martin)
Frisco, Texas (Frisco Independence HS)
Texarkana, Texas (Pleasant Grove HS/LSU)
Aledo, Texas (Aledo HS)
Harrison, Ark. (Harrison HS)
Springdale, Ark. (Shiloh Christian Academy)
Pay Villago, Ohio (Pay US/I quievillo)

Kansas City, Mo. (Rockhurst HS/Coffeyvile CC)

Bay Village, Ohio (Bay HS/Louisville)

NUMERICAL ROSTER

No.	Name	Pos.	Ht.	Wt.	CI.	Exp	. Hometown (High School/Previous School)
47	Maddox Lassiter	TE	6-3	238	Fr.	HS	Warren, Ark. (Warren HS)
47	Braylon Watson	DB	6-2	201	R-Fr.	RS	Malvern, Ark. (Malvern HS)
48	Eli Stein	LS	6-3	231	So.	1L	Cambridge, Wisc. (Cambridge HS)
49	John Paul Pickens	DB	6-0	183	R-Fr.	RS	Jonesboro, Ark. (Jonesboro HS)
50	Cole Carson	0L	6-5	302	R-So.	SQ	Bogata, Texas (Rivercrest HS)
50	Eric Gregory	DL	6-4	318	R-Sr.	3L	Memphis, Tenn. (IMG Academy)
51	Devon Manuel	0L	6-9	310	R-So.	1L	Sunset, La. (Beau Chene HS)
52	Max Schmidly	LS	6-3	207	Fr.	HS	Charlotte, N.C. (Myers Park HS)
52	Donovan Whitten	LB	6-3	242	Fr.	HS	Arkadelphia, Ark. (Arkadelphia HS)
53	Ty'Kieast Crawford	0L	6-5	326	Sr.	2L	Carthage, Texas (Carthage HS/Charlotte)
54	Joey Su'a	OL	6-4	346	Fr.	HS	Bentonville, Ark. (Bentonville HS)
55	JJ Hollingsworth	DL	6-3	273	R-Fr.	RS	Greenland, Ark. (Greenland HS)
55	Beaux Limmer	0L	6-5	307	R-Sr.	3L	Tyler, Texas (Tyler Lee HS)
56	Amaury Wiggins	OL	6-3	310	R-So.	TR	Pensacola, Fla. (Pine Forrest HS/Coffeyville CC)
56	Zach Williams	DL	6-4	250	*Sr.	4L	Little Rock, Ark. (Joe T. Robinson HS)
57	Mason Schueck	LB	6-2	225	R-Fr.	RS	Little Rock, Ark. (Pulaski Academy)
58	Jashaud Stewart	DL	6-2	257	Sr.	3L	Jonesboro, Ark. (Jonesboro HS)
59	Eli Henderson	OL	6-4	290	R-Fr.	RS	Duncan, S.C. (Byrnes HS)
60	Luke Johnston	0L	6-5	231	Fr.	HS	Addison, Texas (Trinity Christian Academy)
62	Brady Latham	0L	6-5	312	R-Sr.	3L	Jenks, Okla. (Jenks HS)
63	Terry Wells	OL	6-5	310	R-So.	SQ	Parkin, Ark. (Wynne HS)
65	Aaron Smith	0L	6-6	289	Fr.	HS	Conway, Ark. (Conway HS)
66	Kai Hamilton	OL	6-4	299	R-Fr.	RS	Hope, Ark. (Hope HS)
67	Josh Street	OL	6-6	311	R-So.	1L	Bentonville, Ark. (Bentonville HS)
70	Paris Patterson	0L	6-6	350	Fr.	HS	East St. Louis, III. (East St. Louis HS)
71	Brock Burns	0L	6-4	272	R-Fr.	RS	Ozark, Ark. (Ozark HS)
72	Andrew Chamblee	0L	6-6	304	R-Fr.	RS	Maumelle, Ark. (Maumelle HS)
73	Brooks Edmonson	0L	6-4	315	R-Fr.	RS	Bryant, Ark. (Bryant HS)
74	Luke Brown	0L	6-6	313	Fr.	HS	Paris, Tenn. (Paris HS)
75	Patrick Kutas	0L	6-5	313	So.	1L	Memphis, Tenn. (Christian Brothers HS)
76	E'Marion Harris	0L	6-7	292	R-Fr.	RS	Little Rock, Ark. (Joe T. Robinson HS)
78	Joshua Braun	0L	6-6	348	R-Jr.	TR	Live Oak, Fla. (Suwanee HS/Florida)
79	Tommy Varhall	OL	6-8	345	R-So.	TR	Overland Park, Kan. (IMG Academy/Maryland)
80	Shamar Easter	TE	6-5	223	Fr.	HS	Ashdown, Ark. (Ashdown HS)
82	Kaylon Morris	WR	6-2	187	Fr.	HS	Fayetteville, Ark. (Fayetteville HS)
83	Dazmin James	WR	6-2	186	Fr.	HS	Clayton, N.C. (Clayton HS)
84	Marlon Crockett	WR	6-4	211	R-So.	TR	Searcy, Ark. (Cabot HS/Memphis)
85	Jace Petty	WR	5-8	170	R-Fr.	HS	Frisco, Texas (Frisco Independence HS)
86	Kalil Girault	WR	6-0	187	R-So.	SQ	Haslet, Texas (Eaton HS)
87	Kamron Bibby	WR	6-2	183	R-Fr.	RS	El Dorado, Ark. (El Dorado HS)
88	Davion Dozier	WR	6-4	205	Fr.	HS	Moody, Ala. (Moody HS)
89	Nathan Bax	TE	6-4	250	*R-Sr.	3L	Jefferson City, Mo. (Helias Catholic HS/III. St.)
90	Vito Calvaruso	K	6-3	200	Sr.	2L	Jefferson City, Mo. (Helias Catholic HS/Wisconsin)
90	Marcus Miller	DL	6-5	296	R-Sr.	3L	Warren, Ark. (Warren HS)
93	Keivie Rose	DL	6-3	303	R-Sr.	TR	Henderson, Texas (Henderson HS/La. Tech)
94	Jon Hill	DL	6-5	248	R-So.	SQ	Dumas, Ark. (Dumas HS)
95	lan Geffrard	DL	6-5	394	Fr.	HS	Mableton, Ga. (Whitefield Academy)
97	Quincy Rhodes Jr.	DL	6-6	289	Fr.	HS	North Little Rock, Ark. (N. Little Rock HS)
99	Kaleb James	DL	6-4	276	Fr.	HS	Mansfield, Texas (Mansfield HS)

Roster by Class: Senior - 28 | Junior - 16 | Sophomore - 24 | Freshman - 55

FOOTBALL STAFF

Quality Control/Analyst

Coaching Staff
Sam Pittman Head Coach4th Season
Jimmy Smith Associate HC/Running Backs4th Season
Scott Fountain Asst. HC/Special Teams Coord4th Season
Kenny Guiton Interim Offensive Coord./QBs3rd Season
Travis Williams Defensive Coordinator1st Season
Marcus Woodson Co-Defensive Coordinator 1st Season
Deke Adams Defensive Line2nd Season
Cody Kennedy Offensive Line3rd Season
Derek Kief Interim Wide Receivers1st Season
Morgan Turner Tight Ends1st Season
Deron Wilson Secondary1st Season
Graduate Assistants
Branson Davis Defense1st Season
Trey Fitch Operations1st Season
HT Fountain Special Teams1st Season
Tyrone Hopper Defense1st Season
Will Kennedy Offense2nd Season

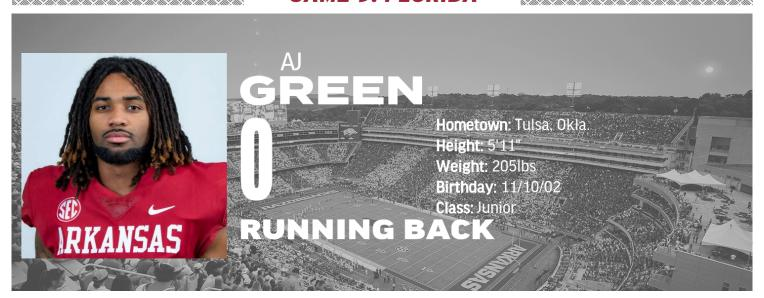
quantity controlly since yet	
Sean Fogarty Offense	2nd Season
Kelvin Green Defense	2nd Season
Dan Sabock Special Teams	1st Season
Nick Mathews Defense	2nd Season
Jake Trump Defense	
De'Vion Warren Offense	2nd Season
•	
Support Staff	
Patrick Doherty Football Chief of Staff	4th Season
Amanda Gilpin Football Operations	4th Season
Ben Sowders Strength & Conditioning	1st Season
Dave Polanski Athletic Training	6th Season
Dalton Withrow Equipment	3rd Season
Brian Overton Player Personnel	2nd Season
Danny Wheeler Player Development	
Jacob Tepp Video	3rd Season

ALPHABETICAL ROSTER

Name John 39 Aidan McCowan DB 2 Dwight McGlothern DB 18 TJ Metcalf DB 90 Marcus Miller DL 6 John Morgan III DL 82 Kaylon Morris WR 30 Ashton Ngo LS 70 Paris Patterson OL 27 Chris Paul Jr LB 85 Jace Petty WR 82 Landon Phipps DB 49 John Paul Pickens DB 38 Anton Pierce DB 35 Mani Powell LB 18 Chris Rhodes WR 97 Quincy Rhodes Jr DL 93 Keivie Rose DL 94 Jake Sanford LB 16 Isaiah Sategna WR 20 Alex Sanford LB 16 Isaiah Sategna WR 27 Mason Schueck LB	No.	Name	Pos.
2 Dwight McGlothern DB 18 TJ Metcalf DB 90 Marcus Miller DL 6 John Morgan III DL 82 Kaylon Morris WR 30 Ashton Ngo LS 70 Paris Patterson OL 27 Chris Paul Jr LB 85 Jace Petty WR 32 Landon Phipps DB 49 John Paul Pickens DB 38 Anton Pierce DB 35 Mani Powell LB 18 Chris Rhodes WR 97 Ouincy Rhodes Jr DL 93 Keivie Rose DL 94 Jehem Sanders RB 20 Alex Sanford LB 16 Isaiah Sategna WR 20 Alex Sanford LB 16 Isaiah Sategna WR 27 Mas Schueck LB 28 Mary Scheres <			
18 TJ Metcalf DB 90 Marcus Miller DL 6 John Morgan III DL 82 Kaylon Morris WR 30 Ashton Ngo LS 70 Paris Patterson OL 27 Chris Paul Jr LB 85 Jace Petty WR 32 Landon Phipps DB 49 John Paul Pickens DB 38 Anton Pierce DB 38 Anton Pierce DB 35 Mani Powell LB 18 Chris Rhodes WR 97 Quincy Rhodes Jr DL 93 Keivie Rose DL 94 John Paul Pickens WR 97 Quincy Rhodes Jr DL 98 Anton Schoekel LB 18 Chris Rhodes WR 97 Quincy Rhodes Jr DL 16 Isaiah Sategan WR 17 Mascan Schoekel <td></td> <td></td> <td></td>			
90 Marcus Miller DL 6 John Morgan III DL 82 Kaylon Morris WR 30 Ashton Ngo LS 70 Paris Patterson OL 27 Chris Paul Jr LB 85 Jace Petty WR 81 Jace Petty WR 82 Landon Phipps DB 49 John Paul Pickens DB 38 Anton Pierce DB 38 Anton Scheck LB 40 Lisan Scheck LB 41 Isaiah Safegna WR <td>_</td> <td>,</td> <td></td>	_	,	
6 John Morgan III DL 82 Kaylon Morris WR 30 Ashton Ngo LS 70 Paris Patterson OL 27 Chris Paul Jr LB 85 Jace Petty WR 32 Landon Phipps DB 49 John Paul Pickens DB 38 Anton Pierce DB 38 Anton Scheel LB 48 Chris Rhodes WR 57 Asaic RB 48 Baic Nade MR <td></td> <td></td> <td></td>			
82 Kaylon Morris. WR 30 Ashton Ngo			
Ashton Ngo	-		
70 Paris Patterson OL 27 Chris Paul Jr LB 85 Jace Petty WR 32 Landon Phipps DB 49 John Paul Pickens DB 38 Anton Pierce DB 35 Mani Powell LB 18 Chris Rhodes WR 97 Ouincy Rhodes Jr DL 93 Keivie Rose DL 5 Raheim Sanders RB 20 Alex Sanford LB 16 Isaiah Sategna WR 57 Mason Schueck LB 16 Isaiah Sategna WR 57 Mason Schueck LB 48 Ha Francis Sherman TE 52 Max Schmidly LS 34 Jabrian Singletary DB 3 Malachi Singleton OB 45 Aaron Smith OL 3 Malachi Singleton OB 48	30	,	
85 Jace Petty WR 32 Landon Phipps DB 49 John Paul Pickens DB 38 Anton Pierce DB 35 Mani Powell LB 18 Chris Rhodes WR 97 Quincy Rhodes Jr. DL 93 Keivie Rose DL 5 Raheim Sanders RB 20 Alex Sanford LB 16 Isaiah Sategna WR 57 Mason Schueck LB 52 Max Schmidly LS 34 Jabrae Shaw DB 44 Francis Sherman TE 15 Jaheim Singletary DB 3 Malachi Singleton QB 44 Francis Sherman TE 15 Jaheim Singletary DB 3 Malachi Singleton QB 45 Aaron Smith OL 31 Courtney Snelling DB 22 Brad Sp	70		
85 Jace Petty WR 32 Landon Phipps DB 49 John Paul Pickens DB 38 Anton Pierce DB 35 Mani Powell LB 18 Chris Rhodes WR 97 Quincy Rhodes Jr. DL 93 Keivie Rose DL 5 Raheim Sanders RB 20 Alex Sanford LB 16 Isaiah Sategna WR 57 Mason Schueck LB 52 Max Schmidly LS 34 Jabrae Shaw DB 44 Francis Sherman TE 15 Jaheim Singletary DB 3 Malachi Singleton QB 44 Francis Sherman TE 15 Jaheim Singletary DB 3 Malachi Singleton QB 45 Aaron Smith OL 31 Courtney Snelling DB 22 Brad Sp	27	Chris Paul Jr.	LB
49 John Paul Pickens DB 38 Anton Pierce DB 35 Mani Powell LB 18 Chris Rhodes WR 97 Quincy Rhodes Jr. DL 93 Keivie Rose DL 51 Raheim Sanders RB 20 Alex Sanford LB 16 Isaiah Sategna WR 57 Mason Schueck LB 52 Max Schmidly LS 34 Jabrae Shaw DB 52 Max Schmidly LS 34 Jabrae Shaw DB 52 Max Schmidly LS 34 Jabrae Shaw DB 58 Jahiachi Singletary DB 3 Malachi Singletary DB 3 Mala	85		
49 John Paul Pickens DB 38 Anton Pierce DB 35 Mani Powell LB 18 Chris Rhodes WR 97 Quincy Rhodes Jr. DL 93 Keivie Rose DL 51 Raheim Sanders RB 20 Alex Sanford LB 16 Isaiah Sategna WR 57 Mason Schueck LB 52 Max Schmidly LS 34 Jabrae Shaw DB 52 Max Schmidly LS 34 Jabrae Shaw DB 44 Francis Sherman TE 15 Jahien Singletary DB 3 Malachi Singleton QB 45 Aaron Smith OL 31 Courtney Snelling DB 22 Brad Spence LB 48 Eli Stein LS 48 Eli Stein LS 49 Jashaud Stewart	32	,	
35 Mani Powell LB 18 Chris Rhodes WR 97 Quincy Rhodes Jr. DL 93 Keivie Rose DL 5 Raheim Sanders RB 20 Alex Sanford LB 16 Isaiah Sategna WR 57 Mason Schueck LB 52 Max Schmidly LS 34 Jabrae Shaw DB 54 Francis Sherman TE 15 Jaheim Singletary DB 3 Malachi Singleton OB 65 Aaron Smith OL 31 Courtney Snelling DB 22 Brad Spence LB 48 Eli Stein LS 14 Bryce Stephens WR 58 Jashaud Stewart DL 54 Joey Su'a OL 54 Joey Su'a OL 54 Joey Su'a OL 54 Hunter Talley	49		
18 Chris Rhodes WR 97 Quincy Rhodes Jr. DL 93 Keivie Rose DL 5 Raheim Sanders RB 20 Alex Sanford LB 16 Isaiah Sategna WR 57 Mason Schueck LB 52 Max Schmidly LS 34 Jabrae Shaw DB 52 Max Schmidly LS 34 Jabrae Shaw DB 44 Francis Sherman TE 15 Jaheim Singletary DB 3 Malachi Singleton OB 65 Aaron Smith OL 65 Aaron Smith OL 2 Brad Spence LB 48 Eli Stein LS 14 Bryce Stephens WR 58 Jashaud Stewart DL 58 Jashaud Stewart DL 54 Joey Su'a OL 54 Joey Su'a OL	38	Anton Pierce	DB
18 Chris Rhodes WR 97 Quincy Rhodes Jr. DL 93 Keivie Rose DL 5 Raheim Sanders RB 20 Alex Sanford LB 16 Isaiah Sategna WR 57 Mason Schueck LB 52 Max Schmidly LS 34 Jabrae Shaw DB 52 Max Schmidly LS 34 Jabrae Shaw DB 44 Francis Sherman TE 15 Jaheim Singletary DB 3 Malachi Singleton OB 65 Aaron Smith OL 65 Aaron Smith OL 2 Brad Spence LB 48 Eli Stein LS 14 Bryce Stephens WR 58 Jashaud Stewart DL 58 Jashaud Stewart DL 54 Joey Su'a OL 54 Joey Su'a OL	35		
93 Keivie Rose DL 5 Raheim Sanders RB 20 Alex Sanford LB 16 Isaiah Sategna WR 57 Mason Schueck LB 52 Max Schmidly LS 34 Jabrae Shaw DB 44 Francis Sherman TE 15 Jaheim Singletary DB 3 Malachi Singleton OB 65 Aaron Smith OL 31 Courtney Snelling DB 22 Brad Spence LB 48 Eli Stein LS 14 Bryce Stephens WR 58 Jashaud Stewart DL 25 Kee'yon Stewart DB 67 Josh Street OL 54 Joey Su'a OL 34 Hunter Talley TE 4 Isaac TeSlaa WR 28 Jaheim Thomas LB 41 Kyle Thompson	18		
93 Keivie Rose DL 5 Raheim Sanders RB 20 Alex Sanford LB 16 Isaiah Sategna WR 57 Mason Schueck LB 52 Max Schmidly LS 34 Jabrae Shaw DB 44 Francis Sherman TE 15 Jaheim Singletary DB 3 Malachi Singleton OB 65 Aaron Smith OL 31 Courtney Snelling DB 22 Brad Spence LB 48 Eli Stein LS 14 Bryce Stephens WR 58 Jashaud Stewart DL 58 Jashaud Stewart DL 54 Joey Su'a OL	97		
20 Alex Sanford LB 16 Isaiah Sategna WR 57 Mason Schueck LB 52 Max Schmidly LS 34 Jabrae Shaw DB 34 Francis Sherman TE 15 Jaheim Singletary DB 3 Malachi Singleton OB 65 Aaron Smith OL 31 Courtney Snelling DB 22 Brad Spence LB 48 Eli Stein LS 14 Bryce Stephens WR 58 Jashaud Stewart DL 25 Kee'yon Stewart DL 54 Joey Su'a OL 34 Hunter Talley TE 4 Isaac TeSlaa WR 28 Jaheim Thomas LB 41 Kyle Thompson DL 79 Tommy Varhall OL 31 Alfahiym Walcott DB 31 Terry Wells	93		
20 Alex Sanford LB 16 Isaiah Sategna WR 57 Mason Schueck LB 52 Max Schmidly LS 34 Jabrae Shaw DB 34 Francis Sherman TE 15 Jaheim Singletary DB 3 Malachi Singleton OB 65 Aaron Smith OL 31 Courtney Snelling DB 22 Brad Spence LB 48 Eli Stein LS 14 Bryce Stephens WR 58 Jashaud Stewart DL 25 Kee'yon Stewart DL 54 Joey Su'a OL 34 Hunter Talley TE 4 Isaac TeSlaa WR 28 Jaheim Thomas LB 41 Kyle Thompson DL 79 Tommy Varhall OL 31 Alfahiym Walcott DB 31 Terry Wells	5	Raheim Sanders	RB
57 Mason Schueck. LB 52 Max Schmidly. LS 34 Jabrae Shaw DB 44 Francis Sherman. TE 15 Jaheim Singletary DB 3 Malachi Singleton. OB 65 Aaron Smith. OL 31 Courtney Snelling. DB 22 Brad Spence. LB 48 Eli Stein. LS 14 Bryce Stephens. WR 58 Jashaud Stewart. DL 58 Jashaud Stewart. DL 58 Jashaud Stewart. DL 59 Josy Street. OL 50 Josy Street. OL 54 Joey Su'a. OL 34 Hunter Talley. TE 4 Isaac TeSlaa. WR 28 Jaheim Thomas. LB 41 Kyle Thompson. DL 79 Tommy Varhall. OL 13 Alfa	20		
52 Max Schmidly	16	Isaiah Sategna	WR
34 Jabrae Shaw DB 44 Francis Sherman TE 15 Jaheim Singletary DB 3 Malachi Singleton OB 65 Aaron Smith OL 31 Courtney Snelling DB 22 Brad Spence LB 48 Eli Stein LS 14 Bryce Stephens WR 58 Jashaud Stewart DL 25 Kee'yon Stewart DB 67 Josy Street OL 54 Joey Su'a OL 34 Hunter Talley TE 4 Isaac TeSlaa WR 28 Jaheim Thomas LB 41 Kyle Thompson DL 79 Tommy Varhall OL 13 Alfahiym Walcott DB 8 Ty Washington TE 47 Braylon Watson DB 52 Donovan Whitten LB 54 Daedon Wilson	57	Mason Schueck	LB
34 Jabrae Shaw DB 44 Francis Sherman TE 15 Jaheim Singletary DB 3 Malachi Singleton OB 65 Aaron Smith OL 31 Courtney Snelling DB 22 Brad Spence LB 48 Eli Stein LS 14 Bryce Stephens WR 58 Jashaud Stewart DL 25 Kee'yon Stewart DB 67 Josy Street OL 54 Joey Su'a OL 34 Hunter Talley TE 4 Isaac TeSlaa WR 28 Jaheim Thomas LB 41 Kyle Thompson DL 79 Tommy Varhall OL 13 Alfahiym Walcott DB 8 Ty Washington TE 47 Braylon Watson DB 52 Donovan Whitten LB 54 Daedon Wilson	52	Max Schmidly	LS
15 Jaheim Singletary DB 3 Malachi Singleton OB 65 Aaron Smith OL 31 Courtney Snelling DB 22 Brad Spence LB 48 Eli Stein LS 14 Bryce Stephens WR 58 Jashaud Stewart DL 25 Kee'yon Stewart DB 67 Josh Street OL 54 Joey Su'a OL 34 Hunter Talley TE 4 Isaac TeSlaa WR 28 Jaheim Thomas LB 41 Kyle Thompson DL 79 Tommy Varhall OL 13 Alfahiym Walcott DB 8 Ty Washington TE 47 Braylon Watson DB 50 Donovan Whitten LB 56 Amaury Wiggins OL 56 Zach Williams DL 56 Zach Williams <td>34</td> <td></td> <td></td>	34		
3 Malachi Singleton OB 65 Aaron Smith OL 31 Courtney Snelling DB 22 Brad Spence LB 48 Eli Stein LS 14 Bryce Stephens WR 58 Jashaud Stewart DL 25 Kee'yon Stewart DB 67 Josh Street OL 54 Joey Su'a OL 34 Hunter Talley TE 4 Isaac TeSlaa WR 28 Jaheim Thomas LB 41 Kyle Thompson DL 79 Tommy Varhall OL 13 Alfahiym Walcott DB 8 Ty Washington TE 47 Braylon Watson DB 56 Zonovan Whitten LB 56 Amaury Wiggins OL 56 Zach Williams DL 13 Jaedon Wilson WR	44	Francis Sherman	TE
65 Aaron Smith OL 31 Courtney Snelling DB 22 Brad Spence LB 48 Eli Stein LS 14 Bryce Stephens WR 58 Jashaud Stewart DL 25 Kee'yon Stewart DB 67 Josh Street OL 34 Hunter Talley TE 4 Isaac TeSlaa WR 28 Jaheim Thomas LB 41 Kyle Thompson DL 79 Tommy Varhall OL 13 Alfahiym Walcott DB 8 Ty Washington TE 47 Braylon Watson DB 56 Zonovan Whitten LB 56 Amaury Wiggins OL 56 Zach Williams DL 13 Jaedon Wilson WR	15	Jaheim Singletary	DB
31 Courtney Snelling DB 22 Brad Spence LB 48 Eli Stein LS 14 Bryce Stephens WR 58 Jashaud Stewart DL 25 Kee'yon Stewart DB 67 Josh Street OL 34 Hunter Talley TE 4 Isaac TeSlaa WR 28 Jaheim Thomas LB 41 Kyle Thompson DL 79 Tommy Varhall OL 13 Alfahiym Walcott DB 8 Ty Washington TE 47 Braylon Watson DB 52 Donovan Whitten LB 56 Amaury Wiggins OL 56 Zach Williams DL 13 Jaedon Wilson WR	3	Malachi Singleton	QB
22 Brad Spence LB 48 Eli Stein LS 14 Bryce Stephens WR 58 Jashaud Stewart DL 25 Kee'yon Stewart DB 67 Josh Street OL 54 Joey Su'a OL 34 Hunter Talley TE 4 Isaac TeSlaa WR 28 Jaheim Thomas LB 41 Kyle Thompson DL 79 Tommy Varhall OL 13 Alfahiym Walcott DB 8 Ty Washington TE 47 Braylon Watson DB 63 Terry Wells OL 50 Donovan Whitten LB 56 Amaury Wiggins OL 56 Zach Williams DL 13 Jaedon Wilson WR	65	Aaron Smith	0L
48 Eli Stein	31	Courtney Snelling	DB
14 Bryce Stephens. WR 58 Jashaud Stewart. DL 25 Kee'yon Stewart. DB 67 Josh Street. OL 54 Joey Su'a OL 34 Hunter Talley TE 4 Isaac TeSlaa WR 28 Jaheim Thomas. LB 41 Kyle Thompson. DL 79 Tommy Varhall. OL 13 Alfahiym Walcott. DB 8 Ty Washington. TE 47 Braylon Watson. DB 63 Terry Wells. OL 52 Donovan Whitten. LB 56 Amaury Wiggins. OL 56 Zach Williams. DL 13 Jaedon Wilson. WR	22	Brad Spence	LB
58 Jashaud Stewart DL 25 Kee'yon Stewart DB 67 Josh Street OL 54 Joey Su'a OL 34 Hunter Talley TE 4 Isaac TeSlaa WR 28 Jaheim Thomas LB 41 Kyle Thompson DL 79 Tommy Varhall OL 13 Alfahiym Walcott DB 8 Ty Washington TE 47 Braylon Watson DB 63 Terry Wells OL 52 Donovan Whitten LB 56 Amaury Wiggins OL 56 Zach Williams DL 13 Jaedon Wilson WR	48	Eli Stein	LS
25 Kee'yon Stewart DB 67 Josh Street OL 54 Joey Su'a OL 34 Hunter Talley TE 4 Isaac TeSlaa WR 28 Jaheim Thomas LB 41 Kyle Thompson DL 79 Tommy Varhall OL 13 Alfahiym Walcott DB 8 Ty Washington TE 47 Braylon Watson DB 63 Terry Wells OL 52 Donovan Whitten LB 56 Amaury Wiggins OL 56 Zach Williams DL 13 Jaedon Wilson WR	14	Bryce Stephens	WR
67 Josh Street OL 54 Joey Su'a OL 34 Hunter Talley TE 4 Isaac TeSlaa WR 28 Jaheim Thomas LB 41 Kyle Thompson DL 79 Tommy Varhall OL 13 Alfahiym Walcott DB 8 Ty Washington TE 47 Braylon Watson DB 63 Terry Wells OL 52 Donovan Whitten LB 56 Amaury Wiggins OL 56 Zach Williams DL 13 Jaedon Wilson WR	58	Jashaud Stewart	DL
54 Joey Su'a OL 34 Hunter Talley TE 4 Isaac TeSlaa WR 28 Jaheim Thomas LB 41 Kyle Thompson DL 79 Tommy Varhall OL 13 Alfahiym Walcott DB 8 Ty Washington TE 47 Braylon Watson DB 63 Terry Wells OL 52 Donovan Whitten LB 56 Amaury Wiggins OL 56 Zach Williams DL 13 Jaedon Wilson WR	25	Kee'yon Stewart	DB
34 Hunter Talley	67	Josh Street	0L
4 Isaac TeSlaa WR 28 Jaheim Thomas LB 41 Kyle Thompson DL 79 Tommy Varhall OL 13 Alfahiym Walcott DB 8 Ty Washington TE 47 Braylon Watson DB 63 Terry Wells OL 52 Donovan Whitten LB 56 Amaury Wiggins OL 56 Zach Williams DL 13 Jaedon Wilson WR	54	Joey Su'a	0L
28 Jaheim Thomas. LB 41 Kyle Thompson. DL 79 Tommy Varhall. OL 13 Alfahiym Walcott DB 8 Ty Washington TE 47 Braylon Watson. DB 63 Terry Wells. OL 52 Donovan Whitten LB 56 Amaury Wiggins OL 56 Zach Williams. DL 13 Jaedon Wilson WR	34	Hunter Talley	TE
41 Kyle Thompson DL 79 Tommy Varhall OL 13 Alfahiym Walcott DB 8 Ty Washington TE 47 Braylon Watson DB 63 Terry Wells OL 52 Donovan Whitten LB 56 Amaury Wiggins OL 56 Zach Williams DL 13 Jaedon Wilson WR		Isaac TeSlaa	WR
79 Tommy Varhall	28	Jaheim Thomas	LB
13 Alfahiym Walcott DB 8 Ty Washington TE 47 Braylon Watson DB 63 Terry Wells OL 52 Donovan Whitten LB 56 Amaury Wiggins OL 56 Zach Williams DL 13 Jaedon Wilson WR	41	Kyle Thompson	DL
8 Ty Washington TE 47 Braylon Watson DB 63 Terry Wells OL 52 Donovan Whitten LB 56 Amaury Wiggins OL 56 Zach Williams DL 13 Jaedon Wilson WR	79	Tommy Varhall	0L
47 Braylon Watson DB 63 Terry Wells OL 52 Donovan Whitten LB 56 Amaury Wiggins OL 56 Zach Williams DL 13 Jaedon Wilson WR	13	Alfahiym Walcott	DB
63 Terry Wells OL 52 Donovan Whitten LB 56 Amaury Wiggins OL 56 Zach Williams DL 13 Jaedon Wilson WR	8	Ty Washington	TE
52 Donovan Whitten LB 56 Amaury Wiggins OL 56 Zach Williams DL 13 Jaedon Wilson WR	47	Braylon Watson	DB
56 Amaury Wiggins OL 56 Zach Williams DL 13 Jaedon Wilson WR			
56 Zach Williams	52	Donovan Whitten	LB
13 Jaedon WilsonWR			
	56	Zach Williams	DL
19 Dallas YoungDB	13	Jaedon Wilson	WR
	19	Dallas Young	DB

PRONUNCIATIONS

Isaiah Augustave	
Jezreel Bachert	
Taurean Carter	
Andrew Chamblee	
Malik Chavis	
Ty'Kieast Crawford	
Nico Davillier	
E'Marion Harris	eh-mary-0N
lan Geffrard	jeff-rard
Kalil Girault	juh-rault
Dylan Hasz	haz
Luke Hasz	haz
Trajan Jeffcoat	tray-J0N
Lorando Johnson	luh-ran-doh
Patrick Kutas	koo-tas
Sam Mbake	bah-KAY
Ashton Ngo	no
Mani Powell	manny
Keivie Rose	kee-vee
Isaiah Sategna	suh-TANE-ya
Jashaud Stewart	ja-shawd
Isaac TeSlaa	
Alfahiym Walcott	al-fuh-heem



2023 (JUNIOR): Rushed four times for 22 yards (5.5 yards per carry) in season opening win vs. Western Carolina ... Made first career start in game two vs. Kent State, rushing 15 times for a team-leading 82 yards (5.5 yards per carry) on the ground ... Logged first career game with multiple rushing touchdowns after recording a career high two scores on the ground vs. BYU ... Finished with nine carries for 86 yards (9.6 ypc) against the Cougars ... Had a career-long 55-yard rushing touchdown vs. BYU ... First Razorback player to rush for two touchdowns and record a tackle in the same game since RB Broderick Green accomplished the feat against Eastern Michigan in 2009 ... Had six carries for 44 yards at Alabama ... Carried the ball four times for 13 yards vs. Mississippi State.

2022 (SOPHOMORE): Played in all 13 games, rushing for a career-best 414 yards on 87 carries with three touchdowns while adding six catches for 75 yards and eight kick returns for 127 yards ... Ran for 18 yards and one kick return for 16 yards in season-opening win over Cincinnati (Sept. 3) ... Carried nine times for 43 yards and his first touchdown of the season in win over South Carolina (Sept. 10) ... Returned a kick 34 yards, his longest of the season, in victory vs. Missouri State (Sept. 17) ... Gained 36 yards on nine carries against Texas A&M (Sept. 24) ... Scored his second TD of the year as part of an 18-yard, five carry game vs. Alabama (Oct. 1) ... Ran for 14 yards on six carries at Mississispipi State (Oct. 8) ... Produced 51 rushing yards on 11 carries and 45 yards on a pair of receptions in win at BYU (Oct. 15) ... Carried the ball 10 times for 25 yards in victory at Auburn (Oct. 29) ... Gained 56 yards on six carries and 41 yards on three kick returns vs. Liberty (Nov. 5) ... Ran for 31 yards on seven carries vs. LSU (Nov. 12) ... Had 16 yards on five carries in win over Ole Miss (Nov. 19) ... Notched his first career 100-yard game in AutoZone Liberty Bowl win over Kansas (Dec. 28), running for 101 yards and a touchdown – a 20-yard run - on 13 carries to go with four catches for 30 yards.

2021 (FRESHMAN): Appeared in 12 games ... Totaled 227 yards and one touchdown on 47 rushing attempts, averaging 4.8 yards per carry ... Hauled in seven passes for 84 yards and a touchdown, averaging 12.0 yards per catch ... Recorded at least one reception in five games ... Accumulated 458 all-purpose yards during his freshman campaign ... Made his collegiate debut against Texas (Sept. 11), rushing for a career-high 67 yards and a touchdown on seven attempts ... Logged 37 yards on seven carries and caught two passes for 18 yards against Georgia Southern (Sept. 18) Had a career-long 48-yard reception, which resulted in his first collegiate receiving touchdown, against Texas A&M (Sept. 25) ... Averaged 4.7 yards per carry on six attempts at Georgia (Oct. 2) ... Rushed three times for 16 yards against Ole Miss (Oct. 9) ... Totaled 12 yards on four rushing attempts against Auburn (Oct. 16) ... Recorded a career-high nine rushing attempts for 36 yards, including a 29-yard scamper, against UAPB (Oct. 23) ... Tied career high in receptions with two at Alabama (Nov. 20) ... Totaled 26 yards on the ground, including a 17-yard run, on four attempts against Penn State (Jan. 1) in the Outback Bowl.

HIGH SCHOOL: Rated a four-star prospect by 247Sports and ESPN and a three-star prospect by Rivals ... Rated the No. 2 player in Oklahoma by 247Sports and No. 3 player in the state by ESPN ... Listed as an athlete by recruiting services ... Slotted in ESPN's Top 300 at No. 188 ... Played running back and cornerback for head coach Kirk Fridrich at Oklahoma power Union High School ... Named 6AI-2's co-MVP ... MaxPreps Preseason Oklahoma all-state ... His senior year rushed for 1,325 yards (7.8 ypc) and 19 touchdowns, leading Union to a state semifinal appearance ... During his senior season, ran for 808 yards and averaged 12.1 yards per carry over a five-game winning streak ... Scored five first half touchdowns (3 rushing, 2 receiving) in a win over Enid High School ... As a junior, rushed for 939 yards and nine touchdowns despite battling injuries ... Also competed in track and

field, recording a wind-aided 10.38 time in the 100m dash at the Class 6A state meet as a freshman ... CHOSE ARKANSAS OVER: Oklahoma, Oklahoma State, LSU, Baylor, South Carolina, Texas Tech and others.

PERSONAL: Born Oct. 23, 2002.

	Regular Season Rushing/Receiving Statistics												
RUSHING RECEIVING													
DATE	TEAM	GP	GS	NO.	YDS.	AVG.	LG	TD	NO.	YDS.	AVG.	LG	TD
2021	Arkansas	12	0	47	227	4.8	30	1	7	84	12.0	48	1
2022	Arkansas	13	0	87	412	4.7	35	3	6	75	12.5	30	0
2023	Arkansas	7	3	42	252	6.0	55	2	4	6	1.5	7	0
Totals		32	3	176	891	5.1	55	6	17	165	9.7	48	1

	Regular Season Return Statistics											
			KICKOFF	PUNT RETURNS								
DATE	TEAM	RET.	YDS.	AVG.	LG	TD	NO.	FC	YDS.	AVG.	LG	TD
2021	Arkansas	0	147	0.0	31	0	0	0	0	0.0	0	0
2022	Arkansas	0	127	0.0	34	0	0	0	0	0.0	0	0
2023	Arkansas	0	0	0.0	0	0	0	0	0	0.0	0	0
Totals		0	274	0.0	34	0	0	0	0	0.0	0	0

	SINGLE-GAME HIGHS	S: RUSHING/RECEIVING	
Rush Attempts	15 vs. Kent St., Sep 09, 2023	Receiving Yards	48 vs. Texas A&M, Sep 25, 2021
•	11 at BYU, Oct 15, 2022		45 at BYU, Oct 15, 2022
	10 at Auburn, Oct 29, 2022		20 vs. Ga. Southern, Sep 18, 2021
	9 vs. BYU, Sep 16, 2023		10 at Alabama, Nov 20, 2021
	9 at Texas A&M, Sep 24, 2022		9 vs. Texas, Sep 11, 2021
	2 more at 9.	Receiving TDs	1 vs. Texas A&M, Sep 25, 2021
Rushing Yards	86 vs. BYU, Sep 16, 2023	All-Purpose Yards	97 vs. Liberty, Nov 05, 2022
	82 vs. Kent St., Sep 09, 2023		96 at BYU, Oct 15, 2022
	67 vs. Texas, Sep 11, 2021		93 vs. BYU, Sep 16, 2023
	56 vs. Liberty, Nov 05, 2022		89 vs. Kent St., Sep 09, 2023
	51 at BYU, Oct 15, 2022		76 at Ole Miss, Oct 09, 2021
Rushing Average	9.6 vs. Texas, Sep 11, 2021		1 more at 76.
	9.6 vs. BYU, Sep 16, 2023	Kickoff Return Yards	60 at Ole Miss, Oct 09, 2021
	5.5 vs. Kent St., Sep 09, 2023		44 at LSU, Nov 13, 2021
	5.3 vs. Ga. Southern, Sep 18, 2021		41 vs. Liberty, Nov 05, 2022
	4.8 vs. South Carolina, Sep 10, 2022		34 vs. Missouri St., Sep 17, 2022
Rushing TDs	2 vs. BYU, Sep 16, 2023		31 vs. Auburn, Oct 16, 2021
	1 vs. Alabama, Oct 01, 2022		
	1 vs. South Carolina, Sep 10, 2022		
	1 vs. Texas, Sep 11, 2021		
Receptions	2 at BYU, Oct 15, 2022		
	2 at Alabama, Nov 20, 2021		

	2023 Game-By-Game Regular Season STATISTICS (Arkansas) RUSHING RECEIVING												
DATE	OPPONENT	P/S	NO.	YDS.	AVG.	LG	TD	NO.	YDS.	AVG.	LG	TD W/I	SCORE
09/02	Western Caro.	Р	4	22	5.5	9	0	0	0	0.0	0	0 W	56-13
09/09	Kent St.	S	15	82	5.5	23	0	1	7	7.0	7	0 W	28-6
09/16	BYU	S	9	86	9.6	55	2	1	7	7.0	7	0 L	31-38
09/23	at LSU	S	3	0	0.0	0	0	0	0	0.0	0	0 L	31-34
09/29	at Texas A&M	Р	1	5	5.0	5	0	0	0	0.0	0	0 L	22-34
10/06	at Ole Miss	Р	0	0	0.0	0	0	1	-3	-3.0	0	0 L	20-27
10/13	at Alabama	Р	6	44	7.3	19	0	1	-5	-5.0	0	0 L	21-24
10/20	Mississippi St.					DI	D NOT	PLAY				L	3-7
2023 to	otals	7-3	38	239	6.3	55	2	4	6	1.5	7	0 2-6	

2 vs. Ga. Southern, Sep 18, 2021 1 at Ole Miss, Oct 06, 2023

...5 more at 1.



2023 Manning Award Watch List

2023 Davey O'Brien Award Watch List

2023 Maxwell Award Watch List

2023 Preseason First-Team All-SEC (Athlon)

2023 Preseason Second-Team All-SEC (Media, Phil Steele)

2022 AutoZone Liberty Bowl MVP

2022 Outback Bowl MVP

Davey O'Brien Award Great 8 (Sept. 27 & Oct. 11, 2021)

2020 Fall SEC Academic Honor Roll

2023 (REDSHIRT SENIOR): Finished 18-for-23 with 246 yards and three passing touchdowns along with one rushing score in season opening win vs. Western Carolina ... He has now thrown and rushed for a touchdown in the same game 11 times in his career ... Completed his first 12 passes vs. Western Carolina, making him the first Razorback quarterback to complete their first 12 passes of a game since QB Brandon Allen went 14-for-14 to start against Texas A&M in 2015 ... He finished by completing 13-of-19 passes for 136 yards and two scores vs. the Golden Flashes ... Finished 24-35-1- with 247 passing yards and a passing touchdown vs. BYU ... Completed 21 of 31 passing attempts for a season-high 289 yards and three touchdowns at LSU ... Posted his 10th career game with at least three passing touchdowns at LSU ... Has thrown for a touchdown in 18 consecutive games under center ... Finished 9-for-17 with 132 yards through the air and a passing touchdown vs. Texas A&M ... Went 25-39-2 for 250 yards and two passing touchdowns vs. Ole Miss ... Is one of only three passers in Arkansas history to throw for 62 career touchdowns, along with QB Brandon Allen (64) and QB Ryan Mallett (62) 20 career games with multiple passing touchdowns ... Completed 14 of 24 passes for 150 yards and two scores at Alabama ... Had 19 completions for 97 yards and carried the ball 16 times for 38 yards vs. Mississippi State.

2022 (REDSHIRT JUNIOR): Posted another career year despite missing a pair of games due to injury as he continues his ascent up numerous all-time lists at Arkansas, starting 11 of the team's 13 games to enter the season with 26 career starts ... Passed for 2,648 yards and 24 touchdowns with five interceptions, completing 204-of-300 passes to go with 640 yards rushing and nine touchdowns on 158 carries ... Completed 68.0% of his passes, surpassing his 2021 percentage (67.3%) for second all-time at Arkansas ... Passed for at least one touchdown in each of his 11 starts, including multiple TDs in eight games with a career-high five at BYU (Oct. 16) ... Ran for a touchdown in each of the first games of the season and added a pair of two TD games on the ground against Auburn (Oct. 29) and Kansas (Dec. 28) ... Sits inside Arkansas' all-time Top 10 in completions (436 – 7th), yards (5,816 – 7th), touchdown passes (48 – 6th), 300-yard passing games (5 – 3rd), total plays (1,028 – 6th), total yards (7,245 – 5th) and touchdown responsibility (67 – 4th) ... Led team to season-opening win over Cincinnati (Sept. 3) going 18-for-26 for 223 yards and three scores to go with 62 yards rushing and another score ... Went an efficient 18-for-21 for 162 yards and a score through the air in victory vs. South Carolina (Sept. 10) with an additional score on the ground with 67 yards rushing ... Passed for a career-high 385 yards on 19-of-31 passing in win over Missouri State (Sept. 17) with a touchdown pass and one rushing TD with 40 yards on nine carries ... Topped 100 yards rushing for the first time with 105 on 18 carries vs. Texas A&M (Sept. 24), passing for two touchdowns and 171 yards on 12-of-19 ... Tossed one TD on 13-of-24 for 155 yards vs. Alabama (Oct. 1) ... Set

career-bests with five touchdown passes, 29 completions and 40 attempts with his fifth career 300-yard game going for 367 yards ... Five TD passes equaled third-most in a single game in school history and most since Brandon Allen's school record seven in 2015 ... Ran for a pair of scores and passed for a third in victory at Auburn going 16-for-24 with 234 yards passing and 45 yards rushing on 10 carries ... Played hurt vs. Liberty (Nov. 5) going 23-for-37 for 234 yards with one touchdown and a career-high two interceptions ... Threw three touchdown passes in win over Ole Miss (Nov. 19) and ran for 47 yards, passed for 168 yards on 17-of-22 ... Recorded his third straight game with 2+ touchdown passes with two at Missouri (Nov. 25), going 20-for-27 for 212 yards with 38 yards rushing and a touchdown ... Named AutoZone Liberty Bowl MVP after accounting for four total touchdowns (two rushing, two passing) and 417 total yards, including a career-high 130 yards rushing ... Passed for 287 yards on 19-of-29 on his way to earning his second straight bowl game MVP and leading Arkansas to their second consecutive bowl victory.

2021 (REDSHIRT SOPHOMORE): Started all 13 games at quarterback, completing 198-of-294 (67.3%) passes for 2,676 yards and 21 touchdowns ... Rushed for a team-leading 664 yards on 146 carries (4.5 ypc) with six scores on the ground ... His 2,676 passing yards rank ninth most in a single season in program history ... Wrote his name in the Arkansas record book in numerous places: season completions (198 - 8th), game completion percentage minimum 20 passes (.826 - 3rd), season completion percentage (.673 – 2nd), season passing yards (2,676 – 7th), game touchdown passes (4 – T8th), season TD passes (21 – 7th) ... Finished the year third in the SEC in average yards per completion (13.5) and in yards per pass attempt (9.1), ranking fourth in the league and 10th among all FBS quarterbacks in passing efficiency (164.7) ... Also ranked fourth in the league in completion percentage (67.3%), the second-best mark in a single season in Arkansas history ... Owns the highest single-season completion percentage in school history when attempting at least 250 passes ... Finished sixth in the SEC in total offense, generating 256.9 total yards of offense per game ... Finished the season as one of five FBS quarterbacks to total 20 or more touchdown passes with four or fewer interceptions ... One of eight FBS quarterbacks with 2,500+ passing yards, 20+ passing touchdowns, 500+ rushing yards and 5+ rushing scores on the season ... Totaled three games with 300+ passing yards and at least three touchdown passes, becoming the first Arkansas signal-caller to do so since Brandon Allen in 2015 ... His three 300+ yard passing games were the most for an Arkansas QB since Austin Allen produced four in 2016 ... First Razorback guarterback to have multiple games with at least two rushing touchdowns in the same season since 1997 ... Threw only four interceptions on the year and completed 171 consecutive passes without an interception, the second-longest streak in program history ... Totaled 89 yards on the ground with two rushing touchdowns in the season opener against Rice (Sept. 4), also threw for 128 yards and a touchdown on 12-of-21 (57.1%) passing ... First Arkansas player to run for at least two touchdowns and throw for a touchdown in a game since Rawleigh Williams did so against Mississippi State in 2014 ... Broke out for a career-high 366 passing yards and three touchdowns on 13 completions against Georgia Southern (Sept. 18), becoming only the fifth FBS quarterback since 2000 to throw for over 365 yards on 13 or fewer completions ... Hooked up with WR Treylon Burks for a 91-yard touchdown against Georgia Southern, the second longest touchdown pass in school history ... Completed 25-of-35 (71.4%) passes for 336 yards and three touchdowns while rushing for 85 yards and three scores in an epic performance at Ole Miss (Oct. 9) accounting for six touchdowns (3 passing, 3 rushing), the second most in program history ... Became one of only six SEC signal-callers since 2000 to have thrown for 3+ touchdowns and rushed for 3+ scores in a game, joining Texas A&M QB Johnny Manziel, Mississippi State QB Dak Prescott, Ole Miss QB Chad Kelly, LSU QB Joe Burrow and Ole Miss QB Matt Corral ... Threw for a career-best four touchdowns against UAPB (Oct. 23), completing a career-high 82.6% of his passes (19-of-23), the third-highest single-game completion percentage in school history (minimum of 20 attempts), for 191 yards and a touchdown against Mississippi State (Nov. 6) ... Connected on 14-of-19 (73.7%) passes for 98 yards against Penn State (Jan. 1) in the Outback Bowl with a careerbest 110 yards rushing and a touchdown on 20 carries, becoming the first Arkansas guarterback to rush for over 100 yards in a game since Matt Jones totaled 126 yards on the ground against Ole Miss in 2004 ... Earned Outback Bowl MVP honors for his performance, leading Arkansas to its first bowl game win since the 2016 Liberty Bowl and its first New Year's Day bowl game win since the 2000 Cotton Bowl ... Helped power the Razorbacks to a nine-win season, their most wins in a year since 2011 (10

2020 (REDSHIRT FRESHMAN): Played in five games, making one start ... Completed 20-of-41 (48.8%) passes for 295 yards and three touchdowns ... Rushed 28 times for 67 yards (2.4 ypc) and scored two touchdowns ... Saw first action of the season in the second half of the season opener against Georgia (Sept. 26), playing nine snaps and completing 1-of-2 passes for three yards and rushing for 16 yards ... Played two snaps at Mississippi State (Oct. 3) rushing twice ... Scored first rushing touchdown of the season on a 12-yard run in the fourth quarter at Florida (Nov. 14), seeing action in nine snaps ... Made his first start of the year and set multiple career marks, completing 18-of-33 passes for 274 yards with three touchdowns and also ran 13 times for 32 yards and a touchdown at Missouri (Dec. 5) ... Completed his first career touchdown pass in the first quarter, a 2-yard completion to tight end Blake Kern ... Hooked up with wide receiver Treylon Burks for a 68-yard touchdown pass, the longest

throw of his career ... Registered the most passing yards by a Razorback freshman quarterback since 2008 ... Became the first Arkansas quarterback since 2010 to throw for at least 270 yards and three touchdowns while also rushing for a score ... First Razorback quarterback to throw for two or more touchdowns and rush for a score in SEC play since 2017 ... Engineered an offense that posted 566 total yards, Arkansas' highest total since 2016 ... Played a career-high 87 snaps ... Played 21 snaps coming off the bench in the season finale against Alabama (Dec. 12), completing 1-of-6 passes for 18 yards and rushing six times for 11 yards ... According to Pro Football Focus, played 128 snaps and received a 57.1 passing grade.

2019 (FRESHMAN): Played in three games, starting one, as a true freshman for the Razorbacks in 2019 ... Appeared in games against Mississippi State (Nov. 2) and Western Kentucky (Nov. 9), before making his first collegiate start at LSU on Nov. 23 ... Made his debut against the Bulldogs and immediately made his presence known, rushing for 21 yards on his first snap ... After a 32-yard pass to Treylon Burks, Jefferson completed his first collegiate drive (four plays, 75 yards) with a five-yard touchdown run ... Saw 40 snaps against WKU, throwing for 60 yards on 6-of-15 passing, while rushing for 32 yards on 16 carries, scoring on a two-yard run ... Started against the top-ranked Tigers, going 7-of-14 for 105 yards passing in Baton Rouge ... First 100-yard passing game by an Arkansas QB since Oct. 19 against Auburn.

HIGH SCHOOL: Four-star prospect by Rivals, 247Sports and ESPN ... Rated as the fourth-ranked dual-threat quarterback in the country by 247Sports ... Slotted as the 12th overall player in the state of Mississippi by Rivals ... Placed in the Rivals Top 250 at No. 248 ... Four-year varsity letterwinner in football and basketball at North Panola High School in Sardis, Mississippi ... Helped the Cougars to the Mississippi state 3A semifinals, finishing the 2018 campaign with a 12-2 overall record ... Racked up 3,180 yards through the air on 166 of 275 passing in 14 games for a .604 completion percentage ... Averaged 227.1 yards per game, 19.2 per reception, with 37 passing touchdowns ... Second on the team in rushing by 40 yards, carrying the ball 115 times for 916 yards and seven touchdowns ... Played in the 2018 Alabama vs. Mississippi All-Star Game on Dec. 17 and set to play for USA Football in the 2019 International Bowl ... Back-to-back years throwing for 3,000+ yards, also doing so in 2017 ... Totaled 3,028 yards on 150 of 236 passing as the starting QB for the Cougars as a junior ... Tossed 36 touchdowns and three interceptions for a .636 completion percentage, averaging 216.3 yards per game ... Had a career year on the ground, rushing for 1,325 yards on 139 carries, scoring eight times with six games over 100 yards rushing ... Dropped the state semifinal game, completing 2017 with a 13-1 mark ... Completed his high school career with 40 wins, 9,582 passing yards, 2,922 rushing yards and 143 total touchdowns, including 119 passing ... CHOSE ARKANSAS OVER: Georgia, Kentucky, Mississippi State, Missouri, Ole Miss, Texas A&M, Vanderbilt, Baylor and others.

PERSONAL: Kenneth Dewayne Jefferson Jr. ... Has two dogs: Apollo and GiGi ... Enjoys shopping, shoes and cars ... Born May 20, 2001 ... Son of Katorie and James Moore ... Has one sibling, Jakaelyn.

			Reg	gular Seas	on Compa	rison: Pass	ing - Flo	rida				
DATE OPP	W/L	GP/GS	С	ATT	YDS.	AVG.	TD	LG	INT	SK	SKYD	RTG
11/14/ Razorbacks 20 @ Gators	L	Χ	0	0	0	0.0	0	0	0	1	6	0.0
Totals	0/1	1/1	0	0	0	0	0	0	0	1	6	

					Regular S	Season P	assing Sta	atistics						
DATE	TEAM	GP	GS	ATT.	CMP.	PCT.	YDS	AVG.	TD	INT.	LG	SK	LST	RATE
2019	Arkansas	0	0	31	14	45.2	197	6.4	0	1	38	5	45	52.8
2020	Arkansas	0	0	41	20	48.8	295	7.2	3	0	68	4	31	97.1
2021	Arkansas	13	13	294	198	67.3	2,676	9.1	21	4	91	27	161	114.3
2022	Arkansas	11	11	300	204	68.0	2,648	8.8	24	5	73	23	159	115.3
2023	Arkansas	7	7	219	143	65.3	1,547	7.1	14	7	65	31	222	93.9
Totals		31	31	885	579	65.4	7,363	8.3	62	17	91	90	618	106.6

				Regular Seaso	n Rushing Statistics	5		
DATE	TEAM	GP	GS	NO.	YDS.	AVG.	LG	TD
2019	Arkansas	0	0	30	58	1.9	21	2
2020	Arkansas	0	0	28	67	2.4	19	2
2021	Arkansas	13	13	146	664	4.5	49	6
2022	Arkansas	11	11	158	640	4.1	32	9
2023	Arkansas	7	7	112	200	1.8	25	1
Totals		31	31	474	1,629	3.4	49	20

					Regular	Seaso	on Pass	ing/Ru	ıshir	ig Sta	tistic	cs							
								PASSI	NG							RUS	HING		
DATE	TEAM	GP	GS	ATT.	CMP.	PCT.	YDS	AVG.	TD	INT.	LG	SK	LST	RATE	NO.	YDS.	AVG.	LG	TD
2019	Arkansas	0	0	31	14	45.2	197	6.4	0	1	38	5	45	52.8	30	58	1.9	21	2
2020	Arkansas	0	0	41	20	48.8	295	7.2	3	0	68	4	31	97.1	28	67	2.4	19	2
2021	Arkansas	13	13	294	198	67.3	2,676	9.1	21	4	91	27	161	114.3	146	664	4.5	49	6
2022	Arkansas	11	11	300	204	68.0	2,648	8.8	24	5	73	23	159	115.3	158	640	4.1	32	9
2023	Arkansas	7	7	219	143	65.3	1,547	7.1	14	7	65	31	222	93.9	112	200	1.8	25	1
Totals		31	31	885	579	65.4	7,363	8.3	62	17	91	90	618	106.6	474	1,629	3.4	49	20

	SINGLE-GAME HIG	GHS: QUARTERBACK	
Pass Completions	29 at BYU, Oct 15, 2022	Rush Attempts	20 vs. Penn St., Jan 01, 2022
	25 at Ole Miss, Oct 06, 2023		20 at Ole Miss, Oct 09, 2021
	25 at Ole Miss, Oct 09, 2021		19 vs. South Carolina, Sep 10, 2022
	24 vs. BYU, Sep 16, 2023		18 at Texas A&M, Sep 29, 2023
	23 vs. Liberty, Nov 05, 2022		18 at Texas A&M, Sep 24, 2022
Yards Passing	385 vs. Missouri St., Sep 17, 2022		2 more at 18.
	367 at BYU, Oct 15, 2022	Rushing Yards	110 vs. Penn St., Jan 01, 2022
	366 vs. Ga. Southern, Sep 18, 2021		105 at Texas A&M, Sep 24, 2022
	326 at Alabama, Nov 20, 2021		89 vs. Rice, Sep 04, 2021
	326 at Ole Miss, Oct 09, 2021		85 at Ole Miss, Oct 09, 2021
TD Passes	5 at BYU, Oct 15, 2022		73 vs. Texas, Sep 11, 2021
	4 vs. ArkPine Bluff, Oct 23, 2021	Rushing Average	9.9 vs. Rice, Sep 04, 2021
	3 at LSU, Sep 23, 2023		7.3 vs. Texas, Sep 11, 2021
	3 vs. Western Caro., Sep 02, 2023		6.3 vs. Texas A&M, Sep 25, 2021
	3 vs. Ole Miss, Nov 19, 2022		5.9 vs. Ole Miss, Nov 19, 2022
	4 more at 3.		5.8 at Texas A&M, Sep 24, 2022
Completion Percenta	ge 85.7 vs. South Carolina, Sep 10, 2022	Rushing TDs	3 at Ole Miss, Oct 09, 2021
	82.6 vs. Mississippi St., Nov 06, 2021		2 at Auburn, Oct 29, 2022
	78.9 vs. Missouri, Nov 26, 2021		2 vs. Rice, Sep 04, 2021
	78.3 vs. Western Caro., Sep 02, 2023		1 vs. Western Caro., Sep 02, 2023
	77.3 vs. Ole Miss, Nov 19, 2022		1 at Texas A&M, Sep 24, 2022
			4 more at 1.

		300-	Yard Passing Games	(5): Regular Season		
DATE	TEAM	NO.	YDS.	AVG.	LG	TD
09/18/21	GA. SOUTHERN	13	366	28.2	91	3
10/09/21	at Ole Miss	25	326	13.0	46	3
11/20/21	at Alabama	22	326	14.8	66	3
09/17/22	MISSOURI ST.	19	385	20.3	73	2
10/15/22	at BYU	29	367	12.7	39	5

			2	2023 G	ame-B	y-Gam	ie Reg	ular S	easc	n ST	ATIS	STICS (Ar	kansas	s)					
							PA	SSING	3					R	USHI	ING			
DATE	OPPONENT	P/S	ATT	CMP	YDS	PCT	Y/A	Y/C	TD	INT	LG	SK/YD	RATE	ATT	YDS	LG	TD	W/L	SCORE
09/02	Western Caro.	S	23	18	246	78.3	10.7	13.7	3	0	65	1/13	150.8	5	11	17	1	W	56-13
09/09	Kent St.	S	19	13	136	68.4	7.2	10.5	2	0	36	2/15	39.6	13	48	18	0	W	28-6
09/16	BYU	S	35	24	247	68.6	7.1	10.3	1	1	30	4/19	79.2	13	21	19	0	L	31-38
09/23	at LSU	S	31	21	289	67.7	9.3	13.8	3	2	59	4/27	87.5	16	48	25	0	L	31-34
09/29	at Texas A&M	S	17	9	132	52.9	7.8	14.7	1	1	48	7/41	79.2	18	-3	10	0	L	22-34
10/06	at Ole Miss	S	39	25	250	64.1	6.4	10.0	2	2	34	5/33	39.6	17	11	16	0	L	20-27
10/13	at Alabama	S	24	14	150	58.3	6.3	10.7	2	0	25	4/38	79.2	14	26	23	0	L	21-24
10/20	Mississippi St.							D	ID N	OT P	LAY							L	3-7
2023 to	otals	7-7	188	124	1,450	66.0	7.7	11.7	14	6	65	27/186	100.7	96	162	25	1	2-6	



2023 (REDSHIRT JUNIOR): Made first start as a Razorback and finished with two solo stops, including a tackle for a loss of seven yards, in season opening win vs. Western Carolina ... Recorded a tackle and PBU vs. Western Carolina ... Tallied one stop vs. BYU ... Totaled three stops at LSU ... Registered first career interception - a pick-six - vs. Texas A&M ... Part of a Razorback defense that has recorded three pick-sixes this season ... Also compiled two tackles vs. the Aggies ... Recorded five tackles at Ole Miss ... Had two stops at Alabama ... Racked up two tackles, including a tackle for a loss of one yard, vs. Mississippi State.

At Baylor

2022 (REDSHIRT SOPHOMORE): Played and started in 12 games, only missing the Armed Forces Bowl vs. Air Force ... Totaled 16 tackles, including 1.5 tackles for a loss with one forced fumble and five pass breakups ... Had two tackles at No. 21 BYU (9/10) ... Forced a fumble at lowa State (9/24) ... Had two tackles, including half a tackle for loss, and two pass breakups vs. No. 7 Oklahoma State (10/1) ... Had a pass breakup and a tackle at West Virginia (10/13) ... Broke up a pass vs. Kansas (10/22) ... Had three tackles in a win at Oklahoma (11/5) ... Had four tackles and a pass breakup at No. 23 Texas (11/25) ... Transferred to Arkansas following the season and went through spring practice with the Razorbacks.

2021 (REDSHIRT FRESHMAN): Played in eight games with one start in the Sugar Bowl against Ole Miss ... Missed six games due to injury after appearing in the first two games and returned for the TCU game (11/6) making four tackles with 0.5 sacks ... Recorded his first career tackle at TCU (11/6) ... Collected a solo tackle at Kansas State (11/20) ... Was credited with the half sack of his career against Texas Tech ... Notched a solo tackle against Ole Miss in the Sugar Bowl (1/1).

2020 (FRESHMAN): Redshirted during his first season at Baylor.

HIGH SCHOOL: Prepped at Lancaster High School for coach Chris Gilbert ... Led team to a 11-3 record in 2019 ... Top-ranked cornerback in the DFW area ... 2019 SportsDayHS First Team All-Area selection in 2019 after finishing his senior season with two interceptions and seven pass breakups ... Four-star prospect according to ESPN ... No. 252 nationally ... No. 41 in Texas ... No. 21 corner in the country ... 247 Sports rates as a four-star prospect ... No. 55 in Texas ... No. 28 corner nationally ... Rivals calls him a three-star recruit ... No. 52 in Texas ... Received a three-star ranking from Dave Campbell's Texas Football ... No. 58 in Texas ... Selected to DCTF 2019 Whataburger Super Team ... Dallas Morning-News ranked as No. 10 player overall in Metroplex ... Top ranked defensive back in Dallas-Forth Worth area ... Was named to the 2019 Preseason Texas All-State football team ... Named to the 2017 MaxPreps Sophomore All-America Second Team Defense ... Also competed in track & field ... Picked Baylor over 24 different schools, including Alabama, LSU, Texas A&M, TCU and Texas Tech.

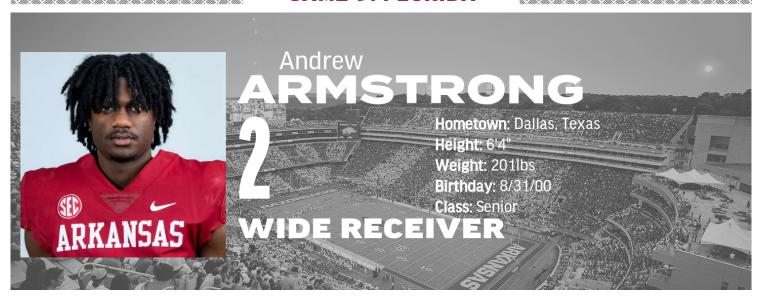
PERSONAL: Son of Stacy Johnson ... Has one sister, Raina Delee ... Nickname is Snaxx.

					Re	gul	ar Se	asor	n Def	ensi	ve St	tatist	ics												
						TAC	CKLES	S			IN	ΓERC	EPT	TON	S	(0. F	UM	В		\$	T		MI	SC
DATE	TEAM	GP	GS TK	S	ΑТ	FL	YDS	SK	YDS	QH	NO	YDS	LG	TD	PD	FF	FR	TD	YDS	TK	S /	A F	F FR	S	Α
2021	Baylor	7	0 4	3	1	0	0	0.5	3.0	0	0	0	0	0	0	0	0	0	0	0	0 (0 (0 0	0	0
2022	Baylor	12	12 16	12	4	1	1	0.0	0.0	0	0	0	0	0	5	1	0	0	0	0	0 (0 (0 0	0	0
2023	Arkansas	7	7 18	11	7	2	2	0.0	0.0	0	1	20	20	1	2	0	0	0	0	0	0 (0 (0 0	0	0
Totals		26	19 38	26	12	3	4	0.5	3.0	0	1	20	20	1	7	1	0	0	0	0	0 (0 (0 0	0	0

	SINGLE-0	SAME HIGHS: DEFENSIVE	
Total Tackles	5 at Ole Miss, Oct 06, 2023	Forced Fumbles	1 at Iowa St., Sep 24, 2022
	3 at LSU, Sep 23, 2023	Tackles For Loss	1 vs. Western Caro., Sep 02, 2023
	3 at Oklahoma, Nov 05, 2022		1 at Iowa St., Sep 24, 2022
	2 at Alabama, Oct 13, 2023	Interceptions	1 at Texas A&M, Sep 29, 2023
	2 at Texas A&M, Sep 29, 2023		
	4 more at 2.		
Solo Tackles	4 at Ole Miss, Oct 06, 2023		
	2 at Alabama, Oct 13, 2023		
	2 vs. Western Caro., Sep 02, 2023		
	2 at Oklahoma, Nov 05, 2022		
	2 more at 2.		
Sacks	0.5 vs. Texas Tech, Nov 26, 2021		
Passes Defensed	2 vs. Oklahoma St., Oct 01, 2022		
	1 at Texas A&M, Sep 29, 2023		
	1 vs. Kent St., Sep 09, 2023		
	1 vs. Kansas, Oct 22, 2022		
	1 more at 1.		

				2023		me-B CKLE	•	ame F	_		Seas 'ERC						Arkaı UMB)	S	Γ		MIS	sc		
DATE	OPPONENT	P/S	TK	S A	SK \	/DS ⁻	TFL	YDS	QH I	NO '	YDS	LG	TD	PD	FF	FR	TD Y	'DS ⁻	ΓK	S A	FF	FR	S	Α	W/L	SCORE
09/02	Western Caro.	S	2	2 0	0.0	0.0	1	1	0	0	0	0	0	0	0	0	0	0	0	0 0	0	0	0	0	W	56-13
09/09	Kent St.	S	1	0 1	0.0	0.0	0	0	0	0	0	0	0	1	0	0	0	0	0	0 0	0	0	0	0	W	28-6
09/16	BYU	S	1	0 1	0.0	0.0	0	0	0	0	0	0	0	0	0	0	0	0	0	0 0	0	0	0	0	L	31-38
09/23	at LSU	S	3	1 2	0.0	0.0	0	0	0	0	0	0	0	0	0	0	0	0	0	0 0	0	0	0	0	L	31-34
09/29	at Texas A&M	S	2	1 1	0.0	0.0	0	0	0	1	20	20	1	1	0	0	0	0	0	0 0	0	0	0	0	L	22-34
10/06	at Ole Miss	S	5	4 1	0.0	0.0	0	0	0	0	0	0	0	0	0	0	0	0	0	0 0	0	0	0	0	L	20-27
10/13	at Alabama	S	2	2 0	0.0	0.0	0	0	0	0	0	0	0	0	0	0	0	0	0	0 0	0	0	0	0	L	21-24
10/20	Mississippi St.										DID I	NOT	PL	ΑY											L	3-7
2023 to	otals	7-7	16	10 6	0.0	0.0	1	1	0	1	20	20	1	2	0	0	0	0	0	0 0	0	0	0	0	2-6	

ARKANSASRAZORBACKS.COM



2023 (REDSHIRT SENIOR): Caught a team-high five passes for 78 yards and a touchdown in Arkansas' season opening win vs. Western Carolina ... Hauled in a team-high four receptions for 21 yards and two touchdowns against Kent State ... Has caught multiple touchdown receptions in a game six times in his career ... Caught a team-high nine passes for a team-high 98 yards vs. BYU ... Reeled in six receptions for 76 yards at LSU ... Has at least one reception in his last 24 games ... Tallied a team-leading three receptions for 78 yards and a touchdown vs. Texas A&M ... Caught a team-high eight passes for 86 yards at Ole Miss ... Led team in receptions (4) and receiving yards (48) at Alabama ... Had four receptions for 35 yards vs. Mississippi State.

At Texas A&M-Commerce

2022 (REDSHIRT JUNIOR): Played in 11 games and caught a team-leading 62 passes for a team-high 1,020 yards (16.5 ypc) and a team-best 13 touchdowns ...Averaged 92.7 receiving yards per game ... Finished the season as TAMUC's first 1,000-yard receiver since 2014 ... Eclipsed the 100-yard receiving mark in six of the Lions' 11 games ... Caught a touchdown in seven of 11 games, recording multiple touchdown receptions in four games ... Recorded at least three receptions in all 11 games ... Had three catches for 134 yards and a career-best three touchdowns against Lincoln (Calif.) (Sept. 1) ... Logged six receptions for 95 yards and a score at Tennessee Tech (Sept. 10) ... Posted seven catches for 104 yards at Sam Houston (Sept. 17) ... Matched his career best with three touchdowns on four receptions for 119 yards against North American (Sept. 24) ... Hauled in eight passes for a career-high 153 yards and a pair of touchdowns at No. 20/19 Southeastern Louisiana (Oct. 8) ... Turned in his third straight game with multiple receiving touchdowns at McNeese (Oct. 15), catching a career-best nine balls for 113 yards and two scores ... Had 102 receiving yards and a touchdown on six catches against Houston Christian (Oct. 22) ... Six catches for 42 yards against No. 9/8 UIW (Oct. 29) ... Posted four receptions for 83 yards and a touchdown against Northwestern State (Nov. 5) ... Tallied five catches for 38 yards at Nicholls (Nov. 12) ... Caught four passes for 37 yards in the season finale against Tennessee State (Nov. 19) ... Transferred to Arkansas following the season and participated in spring practice.

2021 (REDSHIRT SOPHOMORE): Played in 10 games ... Recorded 15 receptions for 297 yards (19.8 ypc) and three touchdowns ... First career reception came at No. 12 CSU Pueblo (Sept. 2) ... Caught one pass for a 74-yard touchdown against Western New Mexico (Oct. 16) ... Grabbed a season-high four catches for 36 yards at West Texas A&M (Oct. 23) ... Logged his first career multi-score game against UT-Permian Basin (Oct. 30), matching his season high with four catches for a season-best 81 yards and a pair of touchdowns.

2020 (REDSHIRT FRESHMAN): No season due to the COVID-19 pandemic.

2019 (FRESHMAN): Redshirt season ... Did not appear in any games.

HIGH SCHOOL: Two-year letter winner in football at Bishop Dunne High School ... Recorded 30 catches for 450 yards and seven touchdowns in his career... Was named Honorable Mention All-District ... National Honor Society member.

PERSONAL: Son of Kaprisha and Arthur Armstrong ... Has four siblings, Adonis Armstrong, Mark'll Walker, Arthur Armstrong Jr. and Ariel Peterson ... Birthdate: Oct. 31, 2000.

				Regul	ar Season I	Rushing/R	eceiving	Statisti	cs				
					RECI	EIVING				RUS	SHING		
DATE	TEAM	GP	GS	NO.	YDS.	AVG.	LG	TD	NO.	YDS.	AVG.	LG	TD
2021	Tex. A&M- Commerce	9	3	15	297	19.8	74	3	0	0	0.0	0	0
2022	Tex. A&M- Commerce	9	9	62	1,020	16.5	96	13	0	0	0.0	0	0
2023	Arkansas	7	7	43	520	12.1	48	4	0	0	0.0	0	0
Totals		25	19	120	1,837	15.3	96	20	0	0	0.0	0	0

				Regular	Season	Return St	atistics					
			KICKOFF	RETURNS					PUNT RET	JRNS		
DATE	TEAM	RET.	YDS.	AVG.	LG	TD	NO.	FC	YDS.	AVG.	LG	TD
2021	Tex. A&M- Commerce	0	0	0.0	0	0	0	0	0	0.0	0	0
2022	Tex. A&M- Commerce	0	18	0.0	18	0	0	0	0	0.0	0	0
2023	Arkansas	0	0	0.0	0	0	0	0	0	0.0	0	0
Totals		0	18	0.0	18	0	0	0	0	0.0	0	0

	SINGLE-GAME H	HIGHS: RECEIVING	
Receptions	9 vs. BYU, Sep 16, 2023	Receiving TDs	3 vs. North American, Sep 24, 2022
	9 at McNeese, Oct 15, 2022		3 vs. Lincoln (CA), Sep 01, 2022
	8 at Ole Miss, Oct 06, 2023		2 vs. Kent St., Sep 09, 2023
	8 at Southeastern La., Oct 08, 2022		2 at McNeese, Oct 15, 2022
	7 at Sam Houston, Sep 17, 2022		2 more at 2.
Receiving Yards	153 at Southeastern La., Oct 08, 2022	All-Purpose Yards	153 at Southeastern La., Oct 08, 2022
	134 vs. Lincoln (CA), Sep 01, 2022		134 vs. Lincoln (CA), Sep 01, 2022
	119 vs. North American, Sep 24, 2022		119 vs. North American, Sep 24, 2022
	113 at McNeese, Oct 15, 2022		113 at McNeese, Oct 15, 2022
	104 at Sam Houston, Sep 17, 2022		113 at Tennessee Tech, Sep 10, 2022
Receiving Average	e 44.7 vs. Lincoln (CA), Sep 01, 2022		
	29.8 vs. North American, Sep 24, 2022		
	26.0 at Texas A&M, Sep 29, 2023		
	20.8 vs. Northwestern St., Nov 05, 2022		
	20.3 vs. Tex. Permian Basin, Oct 30, 2021		

		100-Yard Rec	eiving Games (6): Reg	gular Season		
DATE	TEAM	NO.	YDS.	AVG.	LG	TD
09/01/22	LINCOLN (CA)	3	134	44.7	96	3
09/17/22	at Sam Houston	7	104	14.9	31	0
09/24/22	NORTH AMERICAN	4	119	29.8	49	3
10/08/22	at Southeast ern La.	8	153	19.1	77	2
10/15/22	at McNeese	9	113	12.6	48	2
10/22/22	HOUSTON CHRISTIAN	6	102	17.0	45	1

			2023 Game-By-Game Regular Season STATISTICS (Arkansas) RECEIVING RUSHING											
DATE	OPPONENT	P/S	NO.	YDS.	AVG.	LG	TD	NO.	YDS.	AVG.	LG	TD \	W/L	SCORE
09/02	Western Caro.	S	5	78	15.6	29	1	0	0	0.0	0	0	W	56-13
09/09	Kent St.	S	4	21	5.3	9	2	0	0	0.0	0	0	W	28-6
09/16	BYU	S	9	98	10.9	21	0	0	0	0.0	0	0	L	31-38
09/23	at LSU	S	6	76	12.7	22	0	0	0	0.0	0	0	L	31-34
09/29	at Texas A&M	S	3	78	26.0	48	1	0	0	0.0	0	0	L	22-34
10/06	at Ole Miss	S	8	86	10.8	21	0	0	0	0.0	0	0	L	20-27
10/13	at Alabama	S	4	48	12.0	21	0	0	0	0.0	0	0	L	21-24
10/20	Mississippi St.					DI	ID NOT	PLAY					L	3-7
2023 t	otals	7-7	39	485	12.4	48	4	0	0	0.0	0	0	2-6	



2023 Bronko Nagurski Watch List

2023 Preseason First-Team All-SEC (Athlon)

2023 Preseason Second-Team All-SEC (Media, Phil Steele)

2022 Second-Team All-SEC (Coaches)

2022 Third-Team All-SEC (PFF)

2023 (SENIOR): Recorded a tackle for a loss of four yards and an interception in season opening win against Western Carolina ... Dating back to 2022 Liberty Bowl, he recorded an interception in back-to-back games ... Part of a Razorback defense that picked off four passes vs. the Catamounts ... Had three stops, a forced fumble and PBU vs. BYU ... After intercepting LSU QB Jayden Daniels, McGlothern tallied his third forced turnover of the season (2 INT, 1 FF) ... It was his seventh career interception ... Had three tackles an an interception at LSU ... Registered two tackles, including a tackle for a loss of three yards and a PBU vs. Texas A&M ... Did not play due to injury vs. Ole Miss, Alabama and Mississippi State.

2022 (JUNIOR): Made an immediate impact in his first season at Arkansas, earning Second-Team All-SEC honors from the league's coaches and third-team recognition from Pro Football Focus after leading the team and ranking second in the league with four interceptions ... Posted a career year with highs in tackles (52), interceptions (4), forced fumbles (2), fumbles recovered (1) and passes defended (10) ... Started all 13 games in the Arkansas secondary at cornerback ... Started his Razorback career with a bang, picking off a pass to go with four tackles in the season-opening win over Cincinnati (Sept. 3) ... Made it two in a row with an interception vs. South Carolina (Sept. 10), recording four tackles in the win ... Logged one stop vs. Missouri State (Sept. 17) and two vs. Texas A&M (Sept. 24) ... Intercepted his third pass in the team's first five games, picking off Alabama QB Bryce Young in the red zone vs. Crimson Tide (Oct. 1) ... Recorded three tackles and broke one pass at Mississippi State (Oct. 8) ... Forced a fumble and made five stops in win at BYU (Oct. 15) ... Broke up a pass and made seven tackles at Auburn (Oct. 29) ... Posted three tackles vs. Liberty (Nov. 5) and a pair of stops vs. his former team LSU (Nov. 12) ... Made eight stops in win over Ole Miss (Nov. 19) to go with a forced fumble and fumble recovery ... Broke up a pair of passes and recorded two tackles at Missouri (Nov. 25) ... Set a career-high with 10 tackles in AutoZone Liberty Bowl victory over Kansas (Dec. 28), picking off his fourth pass of the season in the win.

At LSU

2021 (SOPHOMORE): Played in 10 games with six starts, registering 32 tackles, six pass breakups, one forced fumble, one interception and a touchdown ... Made first collegiate start and finished with two solo tackles, including one tackle for loss against Central Michigan (Sept. 18) ... Accumulated five tackles against Mississippi State (Sept. 25) ... Finished with five unassisted stops, including one for loss, against Auburn (Oct. 2) ... Contributed one tackle and broke up a pass against Kentucky (Oct. 9) ... Picked off one pass and returned it 37 yards for a touchdown while also registering four solo tackles and three pass breakups against Florida (Oct. 16) ... Charted two tackles against Ole Miss (Oct. 23) ... Led the Tigers with a career-high eight tackles, including two for loss against Alabama (Nov. 6) ... Logged three tackles and broke up a pass against Arkansas (Nov. 13) ... Carded two tackles against Texas A&M (Nov. 27).

2020 (FRESHMAN): Played in seven games with no starts ... Came on strong at the end of the year, seeing significant action in wins over Florida and Ole Miss ... Had career-best four tackles and a pass breakup in win over Florida ... Followed that with a pair

of tackles and a pass breakup in win over Ole Miss ... Had three tackles in win over Arkansas.

HIGH SCHOOL: One of the nation's top prep prospects for the Class of 2020 ... Ranked No. 19 in the 247Sports Composite Rankings and listed as a Top 300 overall prospect ... As a senior at Klein Oak, was a two-way standout ... Recorded four interceptions on the defensive side of the ball and caught 66 passes for 1,307 yards and 18 touchdowns on offense ... Totaled 15 interceptions during his prep career ... On offense, capped his career with 2,593 receiving yards and 34 touchdowns ... Competed in the 2020 All-American Bowl in San Antonio, where he recorded two interceptions.

PERSONAL: Born Feb. 6, 2002.

			Regi	ular Seaso	on Compa	arison: Det	fensive -	Florida						
			Ţ	ACKLES									MISC	
DATE OPP	W/L	GP/GS	TOT	SOLO	ASST	SACK	YDS.	INT	TFL	PD	QH	TD	FF	FR
12/12/ Fighting 20 Tigers @ Gators	W	Х	4	3	1	0.0	0.0	0	0	1	0	0	0	0
10/16/ Fighting 21 Tigers vs. Gators	W	S	4	4	0	0.0	0.0	1	0	2	0	1	0	0
Totals	2/0	2/2	8	7	1	0.0	0.0	1	0	3	0	1	0	0

	Regular Season Defensive Statistics																							
						TAC	KLES			IN	TERC	EPT	101	IS). F	UM	В		S	T		MI	SC
DATE	TEAM	GP	GS	TK :	S A	A TFL	YDS SK	YDS	QH	NO	YDS	LG	TD	PD	FF	FR	TD	YDS	ΤK	S A	۹ FF	FR	S	Α
2020	LSU	0	0	9	8 ′	1 0	0.0	0.0	0	0	0	0	0	2	0	0	0	0	0	0 (0 0	0	0	0
2021	LSU	10	6	32 2	6 (5 2	2 0.0	0.0	1	1	37	37	1	5	1	0	0	0	0	0 (0 0	0	0	0
2022	Arkansas	13	13	52 4	3 9	9 1	1 0.0	0.0	0	4	48	51	0	10	2	1	0	0	0	0 (0 0	0	0	0
2023	Arkansas	5	4	9	9 (0 2	2 0.0	0.0	0	2	31	16	0	2	1	0	0	0	0	0 (0 0	0	0	0
Totals		28	23	102 8	6 10	5 5	5 0.0	0.0	1	7	116	51	1	19	4	1	0	0	0	0 (0 0	0	0	0

	SINGLE-GA	ME HIGHS: DEFENSIVE	
Total Tackles	8 vs. Ole Miss, Nov 19, 2022	Fumble Recoveries	1 vs. Ole Miss, Nov 19, 2022
	8 at Alabama, Nov 06, 2021	Tackles For Loss	1 at Texas A&M, Sep 29, 2023
	7 at Auburn, Oct 29, 2022		1 vs. Western Caro., Sep 02, 2023
	5 at BYU, Oct 15, 2022		1 vs. Auburn, Oct 02, 2021
	5 vs. Auburn, Oct 02, 2021		1 more at 1.
	1 more at 5.	Interceptions	1 at LSU, Sep 23, 2023
Solo Tackles	7 at Auburn, Oct 29, 2022		1 vs. Western Caro., Sep 02, 2023
	7 at Alabama, Nov 06, 2021		1 vs. Alabama, Oct 01, 2022
	6 vs. Ole Miss, Nov 19, 2022		3 more at 1.
	5 at BYU, Oct 15, 2022	Interception Return Ya	rds 51 vs. Cincinnati, Sep 03, 2022
	5 vs. Auburn, Oct 02, 2021		37 vs. Florida, Oct 16, 2021
Passes Defensed	2 vs. Florida, Oct 16, 2021		16 vs. Western Caro., Sep 02, 2023
	1 at Texas A&M, Sep 29, 2023		15 at LSU, Sep 23, 2023
	1 vs. BYU, Sep 16, 2023		
	1 vs. Ole Miss, Nov 19, 2022		
	9 more at 1.		
Forced Fumbles	1 vs. BYU, Sep 16, 2023		
	1 vs. Ole Miss, Nov 19, 2022		
	1 at BYU, Oct 15, 2022		

2023 Game-By-Game Regular Season STATISTICS (Arkansas)																										
					T	ACKL	ES.			IN.	ΓERC	EPT	101	IS). F	UM	В		S	T		MI	SC		
DATE	OPPONENT	P/S	TK	S A	SK	YDS	TFL	YDS	QH	N0	YDS	LG	TD	PD	FF	FR	TD	YDS ⁻	TK S	S A	FF	FR	S	Α	W/L	SCORE
09/02	Western Caro.	S	1	1 0	0.0	0.0	1	1	0	1	16	16	0	0	0	0	0	0	0 0	0 (0	0	0	0	W	56-13
09/09	Kent St.	S	0	0 0	0.0	0.0	0	0	0	0	0	0	0	0	0	0	0	0	0 0	0 (0	0	0	0	W	28-6
09/16	BYU	Р	3	3 0	0.0	0.0	0	0	0	0	0	0	0	1	1	0	0	0	0 0	0 (0	0	0	0	L	31-38
09/23	at LSU	S	3	3 0	0.0	0.0	0	0	0	1	15	15	0	0	0	0	0	0	0 0	0 (0	0	0	0	L	31-34
09/29	at Texas A&M	S	2	2 0	0.0	0.0	1	1	0	0	0	0	0	1	0	0	0	0	0 0	0 (0	0	0	0	L	22-34
10/06	at Ole Miss									DID	NOT	PL/	λY (INJ	UR۱	/)									L	20-27
10/13																										
10/20	Mississippi St.									DID	NOT	PLA	ΑΥ (INJ	UR۱	/)									L	3-7
2023 to	otals	5-4	9	9 0	0.0	0.0	2	2	0	2	31	16	0	2	1	0	0	0	0 0	0 (0	0	0	0	2-6	

...1 more at 1.



2023 (SENIOR): Hauled in three receptions for 66 yards and a touchdown in season opener vs. Western Carolina ... Totaled three receptions for a team-leading 51 yards against Kent State ... Caught four passes for 26 yards against BYU ... Had three receptions for 31 yards at LSU ... Had one reception vs. Texas A&M ... Logged one reception for seven yards at Ole Miss ... Finished with four receptions for 25 yards at Alabama ... Had two receptions for 11 yards against Mississippi State.

At Hillsdale College

2022 (JUNIOR): Named the Great Midwest American Conference Offensive Player of the Year and team MVP after hauling in 68 passes for 1,325 yards and 13 touchdowns ... Earned All-American Honorable Mention recognition from Don Hansen Football Committee ... Caught at least one pass in all 11 games for Hillsdale while recording seven 100-yard receiving games and averaging 120.5 yards per game ... Opened the season with seven catches for 157 yards and a pair of scores in win at Lake Erie (9/3) ... Followed up with a career game in win over Walsh (9/10), posting career-bests in receptions (8), yards (189) and touchdowns (3) ... Caught five passes for 49 yards and a score in a loss to Truman (9/17) ... Matched his career-best with eight receptions at Missouri S&T (9/24), catching a TD pass for the fourth straight game with two scores and 177 yards ... Racked up 85 yards on six catches at Kentucky Wesleyan (10/1) but was held out of the end zone for the first time during the 2022 season ... Had only one reception for 55 yards against Tiffin (10/8) ... Caught seven passes for 96 yards and a TD at Northwood (10/15) ... Posted his first of four straight 100-yard games with six receptions for 107 yards and two touchdowns against Findlay (10/22) ... Tallied six catches for 116 in win over Ashland (10/29) ... Snagged a pair of scores on six catches for 146 yards against Michigan Tech (11/5) ... Matched his career-best for the third time during the season with eight receptions for 148 yards at Ohio Dominican in season finale ... Transferred to Arkansas following the season in order to participate in spring practice.

2021 (SOPHOMORE): Had a breakout season for the Chargers, seizing a starting job in the second week of the season and finishing the year as Hillsdale's leader in receptions (45), receiving yards (698) and receiving touchdowns (7) to earn second-team all-conference ... Finished fourth in the Great Midwest American Conference in receiving yards and third in touchdown catches with fewer catches than any other player in the top eight of either category (45) ... Recorded his first career 100-yard game with 166 yards and a score on nine catches against Indianapolis (9/11) ... Earned G-MAC Offensive Player of the Week honors after hauling in three touchdown passes and recording the eighth-most receiving yards in school history with 193 yards against Findlay (10/23) ... Named the team's Outstanding Offensive Back following the 2021 season.

2020-21 (FRESHMAN): Saw action on special teams before earning a spot in the starting lineup midseason as a true freshman ... Finished second on the team in total receiving yardage (93) and led the Chargers in yards per catch (18.6) in just three games ... His 51-yard reception against Ohio Dominican (4/24) was Hillsdale's longest offensive play from scrimmage in the Spring 2021 season, and his 69 yards against the Panthers were a team best during the season.

HIGH SCHOOL: Led Unity Christian to a MHSAA Division 5 state title in 2018 and a Division 4 semifinal appearance in 2019 as the team's QB ... Also starred on the hardwood for the Crusaders, winning the 2018-19 Division 2 state championship ... Earned OK Green All-Conference honors in both 2018 and 2019, and was named first-team All-State in Division 4 in 2019 ... As a senior, ran for 1,139 yards and 14 touchdowns with 448 yards passing and 10 more touchdowns ... Won a Division 2 regional championship in the long jump in 2019, setting the Unity Christian school record with a distance of 22' 3.75" ... Graduated Summa Cum Laude from Unity Christian with a 4.0 GPA.

PERSONAL: Son of Mark and Stephanie TeSlaa ... Has three sisters - Maddie, Ellie and Josie ... Father played wide receiver at Hillsdale (1992-96), earning team MVP honors in 1996 ... The Athletic named him one of the top available transfers out of Hillsdale College ... TRANSFERRED TO ARKANSAS OVER: Arizona, Baylor, Colorado, Houston, Iowa, Iowa State, Miami, Oklahoma State, Ole Miss, Nebraska, Purdue, Texas A&M, Wisconsin, among others.

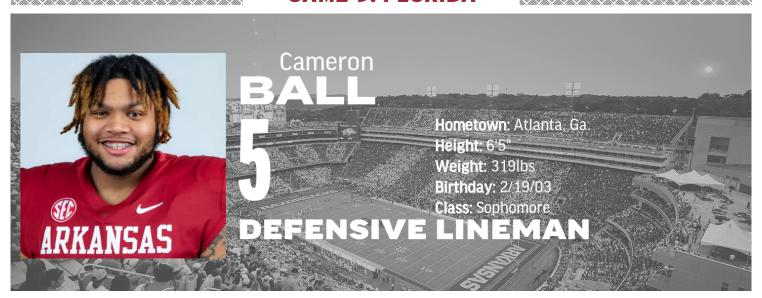
	Regular Season Rushing/Receiving Statistics													
					RECI	EIVING				RUS	SHING			
DATE	TEAM	GP	GS	NO.	YDS.	AVG.	LG	TD	NO.	YDS.	AVG.	LG	TD	
2020	Hillsdale	0	0	5	93	18.6	51	0	0	0	0.0	0	0	
2021	Hillsdale	10	9	45	698	15.5	81	6	0	0	0.0	0	0	
2022	Hillsdale	11	11	68	1,325	19.5	76	13	0	0	0.0	0	0	
2023	Arkansas	7	7	21	217	10.3	36	1	1	0	0.0	0	0	
Totals		28	27	139	2,333	16.8	81	20	1	0	0.0	0	0	

				Regular	Season	Return St	atistics					
			KICKOFF	RETURNS					PUNT RET	JRNS		
DATE	TEAM	RET.	YDS.	AVG.	LG	TD	NO.	FC	YDS.	AVG.	LG	TD
2020	Hillsdale	0	0	0.0	0	0	0	0	0	0.0	0	0
2021	Hillsdale	0	20	0.0	20	0	0	0	0	0.0	0	0
2022	Hillsdale	0	0	0.0	0	0	2	0	1	0.5	1	0
2023	Arkansas	0	0	0.0	0	0	0	0	0	0.0	0	0
Totals		0	20	0.0	20	0	2	0	1	0.5	1	0

	SINGLE-GAME HIGHS:	RUSHING/RECEIVIN	IG
Rush Attempts	1 vs. BYU, Sep 16, 2023	Receiving Average	27.7 vs. Ulndy, Sep 11, 2021
Receptions	10 at Truman St., Sep 18, 2021		24.3 vs. Michigan Tech, Nov 05, 2022
	9 at Findlay, Oct 23, 2021		23.6 vs. Walsh, Sep 10, 2022
	8 at Missouri S&T, Sep 24, 2022		22.4 at Lake Erie, Sep 03, 2022
	8 vs. Walsh, Sep 10, 2022		22.1 at Missouri S&T, Sep 24, 2022
	7 at Northwood, Oct 15, 2022	Receiving TDs	3 vs. Walsh, Sep 10, 2022
	1 more at 7.		2 vs. Michigan Tech, Nov 05, 2022
Receiving Yards	193 at Findlay, Oct 23, 2021		2 vs. Findlay, Oct 22, 2022
	189 vs. Walsh, Sep 10, 2022		2 at Missouri S&T, Sep 24, 2022
	177 at Missouri S&T, Sep 24, 2022		2 more at 2.
	166 vs. Ulndy, Sep 11, 2021	All-Purpose Yards	193 at Findlay, Oct 23, 2021
	157 at Lake Erie, Sep 03, 2022		189 vs. Walsh, Sep 10, 2022
			177 at Missouri S&T, Sep 24, 2022
			166 vs. Ulndy, Sep 11, 2021
			157 at Lake Erie, Sep 03, 2022

		100-Yard Rec	eiving Games (9): Reg	jular Season		
DATE	TEAM	NO.	YDS.	AVG.	LG	TD
09/11/21	UINDY	6	166	27.7	63	1
10/23/21	at Findlay	9	193	21.4	81	2
09/03/22	at Lake Erie	7	157	22.4	70	2
09/10/22	WALSH	8	189	23.6	53	3
09/24/22	at Missouri S&T	8	177	22.1	76	2
10/22/22		6	107	17.8	46	2
10/29/22	ASHLAND	6	116	19.3	41	0
11/05/22	MICHIGAN TECH	6	146	24.3	42	2
11/12/22	at Ohio Dominican	8	148	18.5	42	0

			2023 Game-By-Game Regular Season STATISTICS (Arkansas) RECEIVING RUSHING											
DATE	OPPONENT	P/S	NO.	YDS.	AVG.	LG	TD	NO.	YDS.	AVG.	LG	TD W/L	SCORE	
09/02	Western Caro.	S	3	66	22.0	31	1	0	0	0.0	0	0 W	56-13	
09/09	Kent St.	S	3	51	17.0	36	0	0	0	0.0	0	0 W	28-6	
09/16	BYU	S	4	26	6.5	15	0	1	0	0.0	0	0 L	31-38	
09/23	at LSU	S	3	31	10.3	17	0	0	0	0.0	0	0 L	31-34	
09/29	at Texas A&M	S	1	0	0.0	0	0	0	0	0.0	0	0 L	22-34	
10/06	at Ole Miss	S	1	7	7.0	7	0	0	0	0.0	0	0 L	20-27	
10/13	at Alabama	S	4	25	6.3	8	0	0	0	0.0	0	0 L	21-24	
10/20	Mississippi St.					DI	D NOT	PLAY				L	3-7	
2023 to	otals	7-7	19	206	10.8	36	1	1	0	0.0	0	0 2-6		



2023 (REDSHIRT SOPHOMORE): Had two tackles in season opener vs. Western Carolina ... Finished with four stops, including one solo, against Kent State ... Totaled a career high six tackles at LSU ... Made start against Texas A&M, logging two tackles ... Had two tackles after making the start at Ole Miss ... Did not play at Alabama due to injury ... Totaled four stops, including a tackle for a loss of two yards, and a forced fumble against Mississippi State.

2022 (REDSHIRT FRESHMAN): Saw action in all 13 games, including his first career start vs. Kansas in the AutoZone Liberty Bowl (Dec. 28) ... Made a pair of stops, including a solo tackle, in the season opener vs. Cincinnati (Sept. 3) ... Recorded two tackles in win over South Carolina (Sept. 10) ... Racked up two tackles for third straight game in Missouri State (Sept. 17) victory ... Made one stop vs. Alabama (Oct. 1) ... Collected a career-best five tackles at Mississippi State (Oct. 8) ... Notched his first tackle for loss at BYU (Oct. 15) as part of a three-tackle afternoon ... At Auburn (Oct. 29) made two tackles ... Recorded two tackles, including a half tackle for loss, against Liberty (Nov. 5) ... Produced four stops vs. LSU (Nov. 12) ... Made two solo tackles and three total to go with a quarterback hurry in win over Ole Miss (Nov. 19) ... Recorded two stops at Missouri (Nov. 25) ... Made three tackles, including his first career sack, to go with a forced fumble in Liberty Bowl victory over Kansas.

2021 (FRESHMAN): Redshirt season ... Played in two games ... Made collegiate debut against Georgia Southern (Sept. 18) ... Notched his first career tackle against UAPB (Oct. 23).

HIGH SCHOOL: Rated a consensus three-star prospect by 247Sports, Rivals and ESPN ... Ranked the No. 35 defensive tackle in his class by Rivals ... Rated the No. 29 overall player in Georgia by 247Sports ... Played for head coach Cuevas Dargan at Tri-Cities High School ... Played in six games as a senior making 42 tackles with 6.0 tackles for loss and 4.0 sacks ... Also broke up three passes, recovered two fumbles and forced one fumble ... As a junior played in six games, making 30 tackles with 3.0 tackles for loss and 2.0 sacks ... Also recovered one fumble and forced two fumbles ... CHOSE ARKANSAS OVER: Arizona State, Georgia Tech, Duke, Minnesota, Boston College and others.

PERSONAL: Born Feb. 19, 2003.

						R	Regul	ar Se	asoı	n Def	ensi	ve S	tatist	ics													
							TAC	CKLES	S			IN	TERC	EPT	101	IS	l	0. F	UM	В			ST			MIS	SC
DATE	TEAM	GP	GS 1	ГК	S	Α	TFL	YDS	SK	YDS	QH	NO	YDS	LG	TD	PD	FF	FR	TD	YDS	TK	S.	ΑI	FF	FR	S	Α
2021	Arkansas	3	0	1	0	1	0	0	0.0	0.0	1	0	0	0	0	0	0	0	0	0	0	0	0	0	0	0	0
2022	Arkansas	13	1 3	31	9	22	2	2	1.0	4.0	1	0	0	0	0	0	1	0	0	0	0	0	0	0	0	0	0
2023	Arkansas	6	2 2	21	3	18	1	1	0.5	0.0	0	0	0	0	0	0	1	0	0	0	0	0	0	0	0	0	0
Totals		22	3 !	53	12	41	3	4	1.5	4.0	2	0	0	0	0	0	2	0	0	0	0	0	0	0	0	0	0

SINGLE-GAME HIGHS: DEFENSIVE

Total Tackles 6 at LSU, Sep 23, 2023

5 at Mississippi St., Oct 08, 2022

4 vs. Kent St., Sep 09, 2023

4 vs. LSU, Nov 12, 2022 3 vs. Ole Miss, Nov 19, 2022

...1 more at 3.

Solo Tackles 2 vs. Ole Miss, Nov 19, 2022

> 2 at BYU, Oct 15, 2022 1 at LSU, Sep 23, 2023 1 vs. Kent St., Sep 09, 2023

...2 more at 1.

Sacks 0.5 at LSU, Sep 23, 2023 **Tackles For Loss** 1 at BYU, Oct 15, 2022

			2	.023 Ga	ıme-l	By-Ga	ame F	Regu	lar	Seaso	on S	STA	TIS	TIC	S (/	Arka	ınsas	s)							
				TA	CKL	ES			INT	ERCE	PT	ION	S	(). F	UMI	В		S	T		MI	SC		
DATE	OPPONENT	P/S	TK S	A SK	YDS	TFL	YDS	QH I	NO	YDS I	LG	TD I	PD	FF	FR	TD '	YDS	TK	S A	FF	FR	S	Α	W/L	SCORE
09/02	Western Caro.	Р	2 0	2 0.0	0.0	0	0	0	0	0	0	0	0	0	0	0	0	0	0 0	0	0	0	0	W	56-13
09/09	Kent St.	Р	4 1	3 0.0	0.0	0	0	0	0	0	0	0	0	0	0	0	0	0	0 0	0	0	0	0	W	28-6
09/16	BYU	Р	1 0	1 0.0	0.0	0	0	0	0	0	0	0	0	0	0	0	0	0	0 (0 (0	0	0	L	31-38
09/23	at LSU	Р	6 1	5 0.5	0.0	0	0	0	0	0	0	0	0	0	0	0	0	0	0 (0 (0	0	0	L	31-34
09/29	at Texas A&M	S	2 0	2 0.0	0.0	0	0	0	0	0	0	0	0	0	0	0	0	0	0 0	0	0	0	0	L	22-34
10/06	at Ole Miss	S	2 0	2 0.0	0.0	0	0	0	0	0	0	0	0	0	0	0	0	0	0 0	0 (0	0	0	L	20-27
10/13	at Alabama							D	ID N	NOT F	LA	Y (II	NJl	JRY)									L	21-24
10/20	Mississippi St.									DID N	TOI	PL	ΑY											L	3-7
2023 to	otals	6-2	17 2	15 0.5	0.0	0	0	0	0	0	0	0	0	0	0	0	0	0	0 (0 (0	0	0	2-6	



2023 Walter Camp Award Watch List

2023 Doak Walker Award Watch List

2023 Maxwell Award Watch List

2023 Preseason First-Team All-SEC (Athlon, Phil Steele, Media)

2023 Preseason Second-Team All-American (Phil Steele)

2022 First-Team All-SEC (AP, USA Today)

2022 Second-Team All-SEC (Coaches, PFF)

2022 Fall SEC Academic Honor Roll

2021 SEC All-Freshman (Coaches)

2021 First-Year SEC Academic Honor Roll

2023 (JUNIOR): Recorded his sixth career game with multiple rushing touchdowns after finishing with 15 carries for 42 yards and two scores in season opener vs. Western Carolina ... Did not play vs. Kent State, BYU and LSU due to injury ... Returned to action vs. Texas A&M with 11 carries for 34 yards ... Also caught two passes for 36 yards, including a season-long 38-yard reception from QB KJ Jefferson vs. the Aggies ... Made start vs. Ole Miss and filed eight carries for 15 yards ... Also had three receptions for 26 yards at Ole Miss ... Did not play vs. Alabama and Mississippi State due to injury.

2022 (SOPHOMORE): Started all 13 games, emerging as one of the nation's premiere running backs with 1,443 yards rushing and 10 touchdowns to go with 28 receptions for 271 yards and two scores ... His 1,443 rushing yards are the fourth-most by a Razorback all time and ranked second in the SEC and 13th nationally ... One of just 20 players at the FBS level to average of 100 yards rushing per game, averaging 111.0 yards per game ... His 6.50 yards per carry ranks fifth in school history and is the best since Felix Jones set the school record in 2007 ... 222 carries ranks 10th all time at Arkansas for a single season ... His seven 100-yard games are tied for the third-most in a season in school history and his eight 100-yard games in his career already put him 11th all time at Arkansas in just 26 career games ... Proved to be versatile out of the backfield, catching at least one pass in 11 of 13 games (is the team's leading returning receiver in receptions, yards and touchdowns) ... Ran for 117 yards on 20 carries with three catches for 12 yards in season-opening win over Cincinnati (Sept. 3) ... Scored twice and rolled to 156 yards on 24 carries to go with three more receptions and 30 yards in victory vs. South Carolina (Sept. 10) ... Found the end zone twice in win over Missouri State (Sept. 17), taking a shovel pass 73 yards for a score and rushing for 167 yards on 22 carries with another touchdown for a total of 242 yards, making him one of just two SEC players (Florida's Percy Harvin) in history since 2000 to record 150+ rushing yards with a rushing TD and 70+ receiving yards with a receiving TD ... Held under 100 yards for the first time during the season with 68 yards on 17 carries vs. Texas A&M (Sept. 24) ... Became just the sixth Razorback – first since Rakeem Boyd in 2018 - to rush for 100+ yards against Alabama (Oct. 1), gaining 101 yards on 22 carries with a touchdown ... Ran for 86 yards and a score on 20 carries with four receptions for 49 yards at Mississippi State (Oct. 8) ... Posted back-to-back games with 170+ yards rushing, going for 175 yards and two TDs on 15 carries in win at BYU (Oct. 15) and followed up with 171 vards on 16 carries in win at Auburn (Oct. 29) ... Performance at Auburn garnered him his first SEC Offensive Player of the Week accolade ... Gained 60 yards on 17 carries vs. Liberty (Nov. 5) ... Rushed for 46 yards on 12 carries vs. LSU (Nov. 5) ... Recorded a career-best 232 yards - fifth-most in Arkansas history - with a career-high three touchdowns on 24 carries in bowl-clinching win

over Ole Miss (Nov. 19) to earn his second SEC Offensive Player of the Week honor of the season ... Caught three passes for 22 yards and a score to go with 47 yards rushing on 10 carries at Missouri (Nov. 25) ... Injured early in AutoZone Liberty Bowl victory vs. Kansas (Dec. 28), rushing for just 17 yards on three carries.

2021 (FRESHMAN): Earned SEC All-Freshman honors from the league's coaches after playing in all 13 games finishing with 578 rushing yards (5.2 ypc) and five touchdowns on the ground while also contributing 11 receptions for 109 yards and a score ... Part of a Razorback rushing attack that saw four different Hogs gain over 500 yards for the first time since 1975 ... Tallied 706 all-purpose yards on the year ... Ranked second on the team in rushing yards ... Registered one 100-yard rushing game (at Ole Miss), logging three runs of 20+ yards on the season ... Had two games with multiple rushing touchdowns on the year ... In his collegiate debut, ran the ball seven times for 44 yards against Rice (Sept. 4) ... Rushed eight times for 50 yards while scoring his first collegiate touchdown against Texas (Sept. 11) ... Carried the ball 10 times for 43 yards against Georgia Southern (Sept. 18) ... Rushed the ball six times for 27 yards against Texas A&M (Sept. 25) ... Registered 21 rushing yards on six attempts and recorded his first collegiate reception for 22 yards at Georgia (Oct. 2) ... Went for a career-high 139 yards on 17 rushing attempts (8.2 ypc) with a long of 42 yards and added a career-best three receptions for 26 yards at Ole Miss (Oct. 9) ... His 139 rushing yards were the most by an Arkansas rusher during the season ... Racked up 64 yards on 16 carries and hauled in one reception for seven yards against Auburn (Oct. 16) ... Rushed for 46 yards on nine attempts against UAPB (Oct. 23) ... Tallied 26 yards on eight carries while tying his career high in receptions with three for 41 yards, including a long of 24 yards, against Mississippi State (Nov. 6) ... Had one reception at LSU (Nov. 13) ... Rushed the ball six times for 18 yards and carded two receptions for 16 yards and a score at Alabama (Nov. 20) ... Carried the ball eight times for 21 yards and a season high two touchdowns in victory against Missouri (Nov. 26) ... Charted 79 yards on 13 carries in bowl win over Penn State (Jan. 1).

HIGH SCHOOL: Rated a four-star prospect by 247Sports and Rivals and a three-star prospect by ESPN ... Rated the No. 19 player in Florida by 247Sports and No. 8 athlete in the country ... Slotted at No. 160 in the Top247 list ... Ranked No. 250 in Rivals250 ... Played running back, wide receiver and linebacker for head coach Wayne Younger at Rockledge High School ... As a senior, rushed for 317 yards (15.9 ypc) and four touchdowns while making 24 catches for 391 yards (16.3 ypc) with four touchdowns ... Also totaled 237 kick return yards with a touchdown ... As a junior rushed for 33 yards (6.6 ypc) and a touchdown, made 15 catches for 368 yards (24.5 ypc) with two scores and registered 225 kickoff return yards ... Defensively, made 24 tackles in his high school career, totaling 8.0 tackles for loss and 6.0 sacks as a junior ... Made a career-high six catches for 165 yards and two touchdowns in a win over Bayside High School ... Appeared in the state playoffs each of the last two seasons, finishing with a 7-2 record as a senior and an 8-2 record as a junior ... Also, played basketball and competed in track and field at Rockledge ... Averaged 9.5 points and 5.7 rebounds as a junior ... CHOSE ARKANSAS OVER: Oklahoma, Auburn, Miami (Fla.), Florida State, UCF and others.

PERSONAL: Born June 8, 2002 ... Has a son, Raheim Jr. ... Impressed in the weight room during the offseason, bench pressing 365 pounds and squatting 515 pounds to be among the team's best.

				Regul	ar Season	Rushing/R	eceiving	Statisti	cs				
					RUS	HING				REC	EIVING		
DATE	TEAM	GP	GS	NO.	YDS.	AVG.	LG	TD	NO.	YDS.	AVG.	LG	TD
2021	Arkansas	13	0	114	578	5.1	42	5	11	109	9.9	24	1
2022	Arkansas	13	13	222	1,443	6.5	76	10	28	271	9.7	73	2
2023	Arkansas	3	2	34	91	2.7	14	2	7	58	8.3	38	0
Totals		29	15	370	2,112	5.7	76	17	46	438	9.5	73	3

				ricgulai	ocuson	itetuiii ot	atiotics					
			KICKOFF	RETURNS					PUNT RET	URNS		
DATE	TEAM	RET.	YDS.	AVG.	LG	TD	NO.	FC	YDS.	AVG.	LG	TD
2021	Arkansas	0	19	0.0	19	0	0	0	0	0.0	0	0
2022	Arkansas	0	0	0.0	0	0	0	0	0	0.0	0	0
2023	Arkansas	0	0	0.0	0	0	0	0	0	0.0	0	0
Totals		0	19	0.0	19	0	0	0	0	0.0	0	0

Regular Season Return Statistics

SINGLE-GAME HIGHS: RUSHING/RECEIVING

	SINGLE-GAME HIG	GHS: RUSHING/RECEIVING	3
Rush Attempts	24 vs. Ole Miss, Nov 19, 2022	Receiving Yards	75 vs. Missouri St., Sep 17, 2022
	24 vs. South Carolina, Sep 10, 2022		49 at Mississippi St., Oct 08, 2022
	22 vs. Alabama, Oct 01, 2022		41 vs. Mississippi St., Nov 06, 2021
	22 vs. Missouri St., Sep 17, 2022		36 at Texas A&M, Sep 29, 2023
	20 at Mississippi St., Oct 08, 2022		30 vs. South Carolina, Sep 10, 2022
	1 more at 20.	Receiving Average	13.7 vs. Mississippi St., Nov 06, 2021
Rushing Yards	232 vs. Ole Miss, Nov 19, 2022		12.3 at Mississippi St., Oct 08, 2022
	175 at BYU, Oct 15, 2022		10.0 vs. South Carolina, Sep 10, 2022
	171 at Auburn, Oct 29, 2022		8.7 at Ole Miss, Oct 09, 2021
	167 vs. Missouri St., Sep 17, 2022		5.8 vs. Ole Miss, Nov 19, 2022
	156 vs. South Carolina, Sep 10, 2022	Receiving TDs	1 vs. Missouri St., Sep 17, 2022
Rushing Average	11.7 at BYU, Oct 15, 2022		1 at Alabama, Nov 20, 2021
	10.7 at Auburn, Oct 29, 2022	All-Purpose Yards	261 vs. Ole Miss, Nov 19, 2022
	9.7 vs. Ole Miss, Nov 19, 2022		242 vs. Missouri St., Sep 17, 2022

186 vs. South Carolina, Sep 10, 2022

179 at BYU, Oct 15, 2022

Kickoff Return Yards 19 vs. Texas, Sep 11, 2021

177 at Auburn, Oct 29, 2022

7.6 vs. Missouri St., Sep 17, 2022 Rushing TDs 3 vs. Ole Miss, Nov 19, 2022

2 vs. Western Caro., Sep 02, 2023

8.2 at Ole Miss, Oct 09, 2021

2 at BYU, Oct 15, 2022

2 vs. South Carolina, Sep 10, 2022

...2 more at 2.

Receptions 5 vs. Ole Miss, Nov 19, 2022

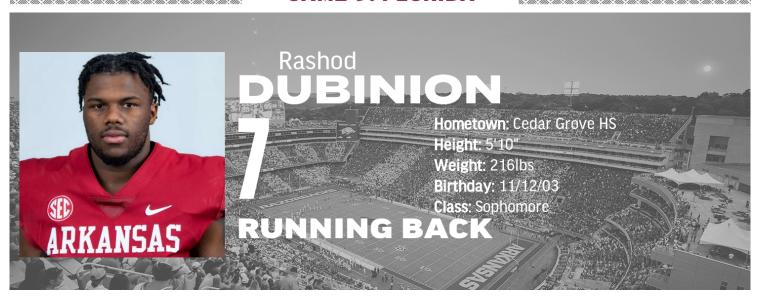
4 at Mississippi St., Oct 08, 2022 3 vs. South Carolina, Sep 10, 2022 3 vs. Cincinnati, Sep 03, 2022 3 vs. Mississippi St., Nov 06, 2021

...1 more at 3.

			hing Games (8): Regu			
DATE	TEAM	ATT.	YDS.	AVG.	LG	TD
10/09/21	at Ole Miss	17	139	8.2	42	0
09/03/22	CINCINNATI	20	117	5.9	37	0
09/10/22	SOUTH	24	156	6.5	47	2
	CAROLINA					
09/17/22	MISSOURI	22	167	7.6	43	1
	ST.					
10/01/22	ALABAMA	22	101	4.6	26	1
10/15/22	at BYU	15	175	11.7	64	2
10/29/22	at Auburn	16	171	10.7	76	0
11/19/22	OLE MISS	24	232	9.7	68	3

ARKANSASRAZORBACKS.COM

			2023	Game-By RU S	-Game Re SHING	egular Se	eason S	TATISTIC		isas) E EIVING				
DATE	OPPONENT	P/S	NO.	YDS.	AVG.	LG	TD	NO.	YDS.	AVG.	LG	TD	W/L	SCORE
09/02	Western Caro.	Р	15	42	2.8	14	2	2	-4	-2.0	0	0	W	56-13
09/09	Kent St.					DID NO	T PLAY	' (INJUR	Y)				W	28-6
09/16	BYU					DID NO	T PLAY	' (INJUR	Y)				L	31-38
09/23	at LSU					DID NO	T PLAY	' (INJUR	Y)				L	31-34
09/29	at Texas A&M	S	11	34	3.1	9	0	2	36	18.0	38	0	L	22-34
10/06	at Ole Miss	S	8	15	1.9	5	0	3	26	8.7	20	0	L	20-27
10/13	at Alabama					DID NO	T PLAY	' (INJUR	Y)				L	21-24
10/20	Mississippi St.					DID NO	T PLAY	' (INJUR	Y)				L	3-7
2023 to	otals	3-2	34	91	2.7	14	2	7	58	8.3	38	0	2-6	



2023 (SOPHOMORE): Carded 10 carries for 34 yards (3.4 yards per touch) and a score vs. Kent State ... Set career highs in rushing attemps (13) and rushing yards (47) vs. BYU ... Charted a career high 15 rushing attempts for 78 yards (5.2 ypc) ... Had six carries for three yards vs. Texas A&M ... Recorded four carries for 10 yards and caught two passes for 15 yards at Ole Miss ... Ran the ball 14 times for 26 yards at Alabama ... Also carded two receptions for 14 yards and a touchdown vs. the Crimson Tide ... Rushed 14 times for 47 yards (3.4 avg) vs. Mississisppi State.

2022 (FRESHMAN): Played in all 13 games as a true freshman, starting the AutoZone Liberty Bowl victory over Kansas (Dec. 28) ... Ran for 293 yards (fourth on the team) and five touchdowns (third-most on team) on 71 carries ... Added 12 catches for 108 yards and a score ... Made his collegiate debut in win over Cincinnati (Sept. 3) with two carries for 16 yards and a reception for 29 yards ... Carried the ball eight times for 15 yards and his first career touchdown, a one-yard run in win vs. South Carolina (Sept. 10) ... Ran for five yards on two carries in victory vs. Missouri State (Sept. 17) ... Ran for 17 yards on two carries vs. Texas A&M (Sept. 24) ... Gained 10 yards on four carries and hauled in one pass for 14 yards vs. Alabama (Oct. 1) ... Ran for a then career-best 28 yards on seven carries at Mississippi State (Oct. 8) ... Caught a career-best four passes for 40 yards and his first career receiving touchdown in win at BYU (Oct. 15), adding 16 yards rushing on four carries ... Scored twice on just five carries and 11 yards in win at Auburn (Oct. 29) ... Ran for 40 yards on six carries in win vs. Ole Miss (Nov. 19) ... Gained 26 yards on six carries at Missouri (Nov. 25) ... Produced his best game of the season in win over Kansas, running for 112 yards and two touchdowns on 20 carries to go with three receptions for 19 yards.

HIGH SCHOOL: Enrolled early at Arkansas and participated in spring practices ... Rated a four-star prospect by Rivals and a three-star prospect by 247Sports and ESPN ... The No. 37 player in Georgia and No. 21 athlete in the nation according to 247Sports ... Played for head coach John Adams at Cedar Grove High School ... Won a state championship, helping the team to a 12-3 record as a senior ... Ran 180 times for 1,565 yards (8.7 ypc) and 22 touchdowns and added 10 catches for 149 yards (14.9 ypc) with a touchdown ... Contributed three kick-off returns for 205 yards (68.3 ypr) and a touchdown ... As a junior rushed 72 times for 536 yards (7.4 ypc) and nine touchdowns and caught eight passes for 129 yards (16.1 ypc) and three touchdowns ... As a freshman, played for head coach Jimmy Smith at Cedar Grove, who is now Arkansas' running backs coach ... Totaled 61 rushes for 501 yards (8.2 ypc) and seven touchdowns and returned two punts for touchdowns on a 14-1 team that won the state championship ... CHOSE ARKANSAS OVER: Georgia, Baylor, Florida, Auburn, Ole Miss and others.

PERSONAL: Son of Byron Scott and Lawanda Dubinion ... Has two brothers, Jaquez and Armond, and two sisters, Arkeyviondra and Neeoriyah ... Born November 12, 2003.

				Regul	ar Season	Rushing/R	eceiving	J Statisti	cs				
					RUS	SHING				REC	EIVING		
DATE	TEAM	GP	GS	NO.	YDS.	AVG.	LG	TD	NO.	YDS.	AVG.	LG	TD
2022	Arkansas	13	1	71	293	4.1	26	5	12	108	9.0	29	1
2023	Arkansas	7	1	79	260	3.3	15	1	13	83	6.4	26	1
Totals		20	2	150	553	3.7	26	6	25	191	7.6	29	2

				Regular	Season	Return St	tatistics					
			KICKOFF	RETURNS					PUNT RET	JRNS		
DATE	TEAM	RET.	YDS.	AVG.	LG	TD	NO.	FC	YDS.	AVG.	LG	TD
2022	Arkansas	0	0	0.0	0	0	1	0	3	3.0	3	0
2023	Arkansas	0	0	0.0	0	0	0	0	0	0.0	0	0
Totals		0	0	0.0	0	0	1	0	3	3.0	3	0

			-
	SINGLE-GAME HIGH	S: RUSHING/RECEIVIN	G
Rush Attempts	15 at LSU, Sep 23, 2023	Receiving Yards	40 at BYU, Oct 15, 2022
	14 at Alabama, Oct 13, 2023		35 at LSU, Sep 23, 2023
	13 vs. BYU, Sep 16, 2023		29 vs. Cincinnati, Sep 03, 2022
	10 vs. Kent St., Sep 09, 2023		15 at Ole Miss, Oct 06, 2023
	8 vs. South Carolina, Sep 10, 2022		14 at Alabama, Oct 13, 2023
Rushing Yards	78 at LSU, Sep 23, 2023		1 more at 14.
	47 vs. BYU, Sep 16, 2023	Receiving Average	11.7 at LSU, Sep 23, 2023
	40 vs. Ole Miss, Nov 19, 2022		10.0 at BYU, Oct 15, 2022
	34 vs. Kent St., Sep 09, 2023	Receiving TDs	1 at Alabama, Oct 13, 2023
	28 at Mississippi St., Oct 08, 2022		1 at BYU, Oct 15, 2022
Rushing Average	5.2 at LSU, Sep 23, 2023	All-Purpose Yards	113 at LSU, Sep 23, 2023
	4.0 at Mississippi St., Oct 08, 2022		56 at BYU, Oct 15, 2022
	3.6 vs. BYU, Sep 16, 2023		54 vs. BYU, Sep 16, 2023
	3.4 vs. Kent St., Sep 09, 2023		45 vs. Cincinnati, Sep 03, 2022
	1.9 vs. South Carolina, Sep 10, 2022		40 at Alabama, Oct 13, 2023
	1 more at 1.9.		
Rushing TDs	2 at Auburn, Oct 29, 2022		
	1 vs. Kent St., Sep 09, 2023		
	1 vs. South Carolina, Sep 10, 2022		
Receptions	4 at BYU, Oct 15, 2022		
	3 at LSU, Sep 23, 2023		
	2 at Ole Miss, Oct 06, 2023		
	1 at Alabama, Oct 13, 2023		
	1 vs. BYU, Sep 16, 2023		
	5 more at 1.		

		100-Y	ard Rushing Games (1)): Regular Season		
DATE	TEAM	ATT.	YDS.	AVG.	LG	TD
12/28/22	at Arkansas	20	112	5.6	26	2

			2023	•	-Game Re SHING	gular Se	eason S	TATISTIC		isas) EIVING				
DATE	OPPONENT	P/S	NO.	YDS.	AVG.	LG	TD	NO.	YDS.	AVG.	LG	TD	W/L	SCORE
09/02	Western Caro.	Р	3	15	5.0	7	0	1	1	1.0	1	0	W	56-13
09/09	Kent St.	Р	10	34	3.4	9	1	0	0	0.0	0	0	W	28-6
09/16	BYU	Р	13	47	3.6	15	0	1	7	7.0	7	0	L	31-38
09/23	at LSU	Р	15	78	5.2	15	0	3	35	11.7	26	0	L	31-34
09/29	at Texas A&M	Р	6	3	0.5	5	0	0	0	0.0	0	0	L	22-34
10/06	at Ole Miss	Р	4	10	2.5	11	0	2	15	7.5	16	0	L	20-27
10/13	at Alabama	S	14	26	1.9	5	0	1	14	14.0	14	1	L	21-24
10/20	Mississippi St.					D	D NOT	PLAY					L	3-7
2023 t	otals	7-1	65	213	3.3	15	1	8	72	9.0	26	1	2-6	



2023 Preseason Fourth-Team All-SEC (Phil Steele) 2020 First-Team All-SEC (AP, Coaches) 2020, 2021 SEC Academic Honor Roll

2023 (REDSHIRT SENIOR): Carded three tackles with 2.0 tackles for loss (-11), including 1.5 sacks for a loss of nine yards, in win against Kent State ... Recorded a career high 1.5 sacks in the win ... Named SEC Defensive Lineman of the Week (Sept. 11) ... Had two tackles for a loss of five yards vs. BYU ... Posted one tackle and a QB hurry vs. Texas A&M ... Tied his single game high in tackles for loss with three at Ole Miss ... Totaled four stops, including three tackles for loss, a sack and a QB hurry at Ole Miss ... Had one tackle at Alabama ... Recorded a QB hurry vs. Mississippi State.

At Missouri

2022 (REDSHIRT SENIOR): Saw action in all 13 games, making 11 starts, to run his total to 47 games in his career for the Tigers ... Finished the regular season with 21 total tackles, 2.5 TFLs and a sack ... Made three tackles and 0.5 tackles for loss at Auburn (Sept. 24) ... Had three tackles, 1.5 tackles for loss and a sack against Georgia (Oct. 1) ... Recorded three tackles against Kentucky (Nov. 5) ... Transferred to Arkansas following the season and participated in spring practice.

2021 (REDSHIRT JUNIOR): Started all 13 games on the defensive line with 34 tackles, 23 of which were solo stops ... Racked up 10 tackles for loss for 56 yards ... Had 3.5 sacks and tied for the team lead with four QB hurries ... Forced a fumble in the season opener against Central Michigan (Sept. 4) and recovered a fumble against South Carolina (Nov. 13) ... Recorded 3.5 TFL against Florida (Nov. 20) to earn SEC Defensive Lineman of the Week honors.

2020 (REDSHIRT SOPHOMORE): First-team All-SEC selection by the Associated Press and the league's coaches ... Recorded 23 tackles, 6.0 TFL, 6.0 sacks, seven quarterback hurries and a forced fumble ... His 6.0 sacks led the team and 6.0 TFL ranked third on the squad ... Recorded sacks in six of 10 games ... Made three tackles and notched a sack in first action vs. No. 2 Alabama (Sept. 26) ... Made three tackles and had 1.0 sack at No. 20 Tennessee (Oct. 3) ... Registered 1.0 sack, three tackles and four quarterback hurries vs. No. 17/16 LSU (Oct. 10) ... Recorded four tackles and 1.0 sack against No. 12/10 Georgia (Dec. 12) ... Had a career-high five tackles and 1.0 sack vs. Arkansas (Dec. 5).

2019 (SOPHOMORE): Redshirted during his second season at Missouri.

2018 (FRESHMAN): Saw action in all 13 games ... Totaled seven tackles, including one quarterback sack, which came in the regular-season finale against Arkansas (Nov. 23) as the Tigers pitched their first conference shutout (38-0) since 2010 ... Made two tackles in Mizzou's Homecoming win over Memphis (Oct. 20).

HIGH SCHOOL: Rivals.com rated him as a three-star prospect at DE and the No. 19 prospect in the state of South Carolina ... 247Sports.com rated him a two-star prospect ... Participated in the South Carolina Shrine Bowl ... Guided Irmo to its first six-win season since 2013 as a senior in 2017 ... Led the team with 13.0 sacks and 23 additional quarterback hurries ... Finished third on the team with 72 tackles from his defensive end spot ... Forced three fumbles as a senior.

PERSONAL: Son of Tawanna Jeffcoat and Chatric Darby ... Has two siblings, Raniyah Williams and Fa'Quon Jeffcoat.

ARKANSASRAZORBACKS.COM

			Regi	ular Seasc	on Compa	rison: Def	ensive -	Florida						
			T	ACKLES								1	MISC	
DATE OPP	W/L	GP/GS	TOT	SOLO	ASST	SACK	YDS.	INT	TFL	PD	QH	TD	FF	FR
11/2/1 Tigers @ 8 Gators	W	Χ	0	0	0	0.0	0.0	0	0	0	2	0	0	0
10/31/ Tigers @ 20 Gators	L	Χ	2	1	1	0.0	0.0	0	0	0	2	0	0	0
11/20/ Tigers vs. 21 Gators	W	S	4	3	1	1.0	8.0	0	3	0	1	0	0	0
10/8/2 Tigers @ 2 Gators	L	S	1	1	0	0.0	0.0	0	0	0	0	0	0	0
Totals	2/2	4/4	7	5	2	1.0	8.0	0	3	0	5	0	0	0

						R	egul	lar Sea	ason	Defe	nsive	e Sta	itistic	S												
							TA	CKLE	S			INT	ΓERCE	PΤ	101	IS	(0. F	UMB			S			MI	SC
DATE	TEAM	GP	GS	ΤK	S	Α	TFL	YDS	SK	YDS	QH	NO	YDS I	LG	TD	PD	FF	FR	TD YC	S	TK S	S A	FF	FR	S	Α
2018	Missouri	0	0	7	6	1	1	1	1.0	2.0	3	0	0	0	0	0	0	0	0	0	0 0	0 (0	0	0	0
2020	Missouri	0	0	23	18	5	6	6	6.0	32.0	7	0	0	0	0	0	1	0	0	0	0 0	0 (0	0	0	0
2021	Missouri	12	12	34	23	11	9	10	3.5	37.0	4	0	0	0	0	1	1	1	2	0	0 0	0 (0	0	0	0
2022	Missouri	13	11	21	14	7	1	2	1.0	5.0	3	0	0	0	0	0	0	0	0	0	0 0	0 (0	0	0	0
2023	Arkansas	7	7	11	6	5	6	7	2.5	14.0	3	0	0	0	0	0	0	0	0	0	0 0	0 (0	0	0	0
Totals		32	30	96	67	29	23	26.5	14.0	90.0	20	0	0	0	0	1	2	1	2	0	0 (0 (0	0	0	0

	SINGLE-GAME HI	GHS: DEFENSIVE	
Total Tackles	5 at Arkansas, Nov 26, 2021	Forced Fumbles	1 vs. Central Mich., Sep 04, 2021
	4 at Ole Miss, Oct 06, 2023	Fumble Recoveries	1 vs. South Carolina, Nov 13, 2021
	4 vs. Florida, Nov 20, 2021	Tackles For Loss	3 at Ole Miss, Oct 06, 2023
	3 vs. Kent St., Sep 09, 2023		3 vs. Florida, Nov 20, 2021
	3 vs. Kentucky, Nov 05, 2022		2 vs. BYU, Sep 16, 2023
	8 more at 3.		1 vs. Kent St., Sep 09, 2023
Solo Tackles	3 at Ole Miss, Oct 06, 2023		1 vs. Georgia, Oct 01, 2022
	3 vs. Florida, Nov 20, 2021		9 more at 1.
	3 at Boston College, Sep 25, 2021		
	1 more at 3.		
Sacks	1.5 vs. Kent St., Sep 09, 2023		
	1.0 at Ole Miss, Oct 06, 2023		
	1.0 vs. Georgia, Oct 01, 2022		
	1.0 vs. Florida, Nov 20, 2021		
	5 more at 1.0.		
Passes Defensed	1 vs. North Texas, Oct 09, 2021		

			2023 G	ame-E	•	ame l	_		Seas ERC E						Arka U MB)	Sī			MIS	sc.		
DATE	OPPONENT	P/S	TK S A SK			YDS (ΓK S						W/L	SCORE
09/02	Western Caro.	S	0 0 0 0.0	0.0	0	0	0	0	0	0	0	0	0	0	0	0	0 0	0	0	0	0	0	W	56-13
09/09	Kent St.	S	3 1 2 1.5	9.0	1	2	0	0	0	0	0	0	0	0	0	0	0 0	0	0	0	0	0	W	28-6
09/16	BYU	S	2 2 0 0.0	0.0	2	2	0	0	0	0	0	0	0	0	0	0	0 0	0 (0	0	0	0	L	31-38
09/23	at LSU	S	0.0 0 0.0	0.0	0	0	0	0	0	0	0	0	0	0	0	0	0 0	0 (0	0	0	0	L	31-34
09/29	at Texas A&M	S	1 0 1 0.0	0.0	0	0	1	0	0	0	0	0	0	0	0	0	0 0	0	0	0	0	0	L	22-34
10/06	at Ole Miss	S	4 3 1 1.0	5.0	3	3	1	0	0	0	0	0	0	0	0	0	0 0	0 (0	0	0	0	L	20-27
10/13	at Alabama	S	1 0 1 0.0	0.0	0	0	0	0	0	0	0	0	0	0	0	0	0 0	0 (0	0	0	0	L	21-24
10/20	Mississippi St.								DID I	TOP	PL	ΑY											L	3-7
2023 to	otals	7-7	11 6 5 2.5	14.0	6	7	2	0	0	0	0	0	0	0	0	0	0 0	0	0	0	0	0	2-6	



2023 (JUNIOR): Totaled five tackles (four solo), one forced fumble and one interception in season opener vs. Western Carolina ... Part of a Razorback defense that picked off four passes vs. the Catamounts ... Had eight tackles (three solo) and 0.5 tackle for loss vs. Kent State ... Recorded three tackles at LSU ... Charted five tackles vs. Texas A&M ... Set a career high in tackles after leading the Hogs with 11 (four solo) at Ole Miss ... His 11-tackle performance was also his first double-digit tackle game ... Had three tackles and two PBUs at Alabama ... Posted five tackles, including a tackle for a loss of four yards, vs. Mississsippi State.

2022 (SOPHOMORE): Played in 12 games with seven starts, making a career-best 35 tackles with 2.5 tackles for loss and a forced fumble ... Recorded a pair of tackles in season-opening win over Cincinnati (Sept. 3) ... Earned his first start of the season vs. South Carolina (Sept. 10), making three tackles, including a sack, to go with a forced fumble in the victory ... Tallied a career-best 1.5 tackles for loss as part of five-tackle game vs. Missouri State (Sept. 17) ... Recorded six stops vs. Texas A&M (Sept. 24) ... Made three tackles vs. Alabama (Oct. 1) ... Logged a pair of tackles at Mississippi State (Oct. 8) ... Posted a career-high eight tackles vs. LSU (Nov. 12) ... Finished the season with three tackles at Missouri (Nov. 25) and one stop in victory over Kansas in the AutoZone Liberty Bowl (Dec. 28).

2021 (FRESHMAN): Appeared in 11 games with three starts as a true freshman ... Finished with 24 tackles with nine being solo and 15 being assisted stops ... Totaled two tackles for loss ... According to Pro Football Focus, saw action in 337 snaps with 269 coming on defense and 68 on special teams ... Registered six games with multiple tackles ... Recorded first career tackle in season opening win over Rice (Sept. 4) ... Finished with two stops including a tackle for loss against Georgia Southern (Sept. 18) ... Compiled four tackles, including a tackle for a loss at Georgia (Oct. 2) ... Made one solo stop against Ole Miss (Oct. 9) ... Filed one assisted tackle versus Auburn (Oct. 16) ... Made first career start, tallying two assisted stops in win over UAPB (Oct. 23) ... Logged second straight start and totaled three tackles in win over Mississippi State (Nov. 6) ... Recorded third consecutive start, finishing with a career high six tackles in road win at LSU (Nov. 13) ... Charted three stops at Alabama (Nov. 20) ... Totaled one solo stop in Outback Bowl win over Penn State (Jan. 1).

HIGH SCHOOL: Consensus three-star prospect by 247Sports, Rivals and ESPN ... Rated the No. 44 safety in the country by ESPN ... Played on both sides of the ball, seeing time at quarterback, wide receiver, running back, cornerback and safety for head coach Jamie Abrams at Cedartown High School ... Named the No. 26 player in Georgia by 247Sports ... As a senior, rushed 48 times for 347 yards (7.2 ypc) and five touchdowns, made 17 receptions for 336 yards (19.8 ypc) and three touchdowns, while also adding 17 tackles, three interceptions, a pass deflection, a forced fumble and a fumble recovery ... As a senior, won a Region 7A-4 Conference championship ... CHOSE ARKANSAS OVER: South Carolina, Georgia Tech, Oklahoma, Kansas State, Virginia and others.

PERSONAL: Born July 22, 2003

						Re	egula	ır Sea	son	Defe	nsiv	e St	atisti	cs													
							TAC	KLES	8			IN.	TERC	EPT	101	IS	(0. F	UM	В		;	ST			MIS	SC
DATE	TEAM	GP	GS	TK	S	Α	TFL	YDS	SK	YDS	QH	NO	YDS	LG	TD	PD	FF	FR	TD	YDS	TK	S	A F	F	R	S	Α
2021	Arkansas	11	3	24	9	15	2	2	0.0	0.0	0	0	0	0	0	0	0	0	0	0	0	0	0	0	0	0	0
2022	Arkansas	12	7	35	18	17	2	2	1.5	8.0	3	0	0	0	0	0	1	0	0	0	0	0	0	0	0	0	0
2023	Arkansas	7	5	42	20	22	1	1	0.0	0.0	0	1	0	0	0	2	1	0	0	0	0	0	0	0	0	0	0
Totals		30	15	101	47	54	5	6	1.5	8.0	3	1	0	0	0	2	2	0	0	0	0	0	0	0	0	0	0

	SINGLE-GAM	IE HIGHS: DEFENSIVE	
Total Tackles	11 at Ole Miss, Oct 06, 2023	Forced Fumbles	1 vs. Western Caro., Sep 02, 2023
	8 vs. Kent St., Sep 09, 2023		1 vs. South Carolina, Sep 10, 2022
	8 vs. LSU, Nov 12, 2022	Tackles For Loss	1 vs. Missouri St., Sep 17, 2022
	6 at Texas A&M, Sep 24, 2022		1 vs. South Carolina, Sep 10, 2022
	6 at LSU, Nov 13, 2021		1 at Georgia, Oct 02, 2021
Solo Tackles	4 at Ole Miss, Oct 06, 2023		1 more at 1.
	4 vs. Western Caro., Sep 02, 2023	Interceptions	1 vs. Western Caro., Sep 02, 2023
	3 vs. Kent St., Sep 09, 2023		
	3 vs. LSU, Nov 12, 2022		
	2 more at 3.		
Sacks	1.0 vs. South Carolina, Sep 10, 2022		
	0.5 vs. Missouri St., Sep 17, 2022		
Passes Defensed	2 at Alabama, Oct 13, 2023		

				20	023 Gai		•	ime R	_)	_						
						CKLI					ERCI						UME			S			MIS			
DATE	OPPONENT	P/S	TK	S	A SK	YDS	TFL	YDS	QH I	NO	YDS I	LG	TD I	PD	FF	FR	TD Y	'DS	TK	S A	FF	FR	S	Α	W/L	SCORE
09/02	Western Caro.	S	5	4	1 0.0	0.0	0	0	0	1	0	0	0	0	1	0	0	0	0	0 0	0	0	0	0	W	56-13
09/09	Kent St.	S	8	3	5 0.0	0.0	0	0	0	0	0	0	0	0	0	0	0	0	0	0 0	0	0	0	0	W	28-6
09/16	BYU	Р	2	1	1 0.0	0.0	0	0	0	0	0	0	0	0	0	0	0	0	0	0 0	0	0	0	0	L	31-38
09/23	at LSU	S	3	1	2 0.0	0.0	0	0	0	0	0	0	0	0	0	0	0	0	0	0 0	0	0	0	0	L	31-34
09/29	at Texas A&M	Р	5	2	3 0.0	0.0	0	0	0	0	0	0	0	0	0	0	0	0	0	0 0	0	0	0	0	L	22-34
10/06	at Ole Miss	S	11	4	7 0.0	0.0	0	0	0	0	0	0	0	0	0	0	0	0	0	0 0	0	0	0	0	L	20-27
10/13	at Alabama	S	3	1	2 0.0	0.0	0	0	0	0	0	0	0	2	0	0	0	0	0	0 0	0	0	0	0	L	21-24
10/20	Mississippi St.									[OID N	0T	PLA	λY											L	3-7
2023 to	otals	7-5	37	16	21 0.0	0.0	0	0	0	1	0	0	0	2	1	0	0	0	0	0 0	0	0	0	0	2-6	



2023 (REDSHIRT FRESHMAN): Burst onto the scene at Ole Miss, setting new career-highs in receptions (7), receiving yards (90), and receiving touchdowns (2) ... He hauled in five receptions for 56 yards on the Razorbacks' opening drive of the game ... He capped off the drive with a three-yard touchdown catch, the second of his career and his first since against Kansas in the 2022 Liberty Bowl ... He is the third Arkansas player with multiple receiving touchdowns in a game this season, along with WR Andrew Armstrong (2 TD vs. Kent State) and TE Luke Hasz (2 TD at LSU) ... Had one reception for 24 yards in start vs. Alabama ... Caught one pass for 19 yards vs. Mississippi State.

2022 (FRESHMAN): Played in five games and preserved his redshirt with new NCAA rule allowing bowl games to not count towards redshirt rules ... Saw action in each of the team's first four games, primarily on special teams ... Caught his one and only pass of the season in the AutoZone Liberty Bowl victory over Kansas (Dec. 28), a 17-yard touchdown in the first quarter.

HIGH SCHOOL: Enrolled early at Arkansas and participated in spring practices ... A consensus three-star prospect according to 247Sports, Rivals and ESPN ... Rated the No. 55 player in Georgia and the No. 29 tight end in the country by Rivals ... Played tight end and was a three-year starter for head coach Dean Fabrizio at Lee County High School ... Hauled in 22 receptions for 307 yards (14.0 ypc) and five touchdowns as a senior ... Named first team in Region 1-6A and helped the team to an 11-2 record and state quarterfinal appearance ... As a junior, made 17 catches for 258 yards (15.2 ypc) and 11 touchdowns ... Member of a 12-2 team that reached the state title game ... CHOSE ARKANSAS OVER: South Carolina, Tennessee, Nebraska, UCF, Georgia Tech and others.

PERSONAL: Son of Donta and Vanessa Washington ... Has one sister, Aiya ... Born June 8, 2004.

				Regular	Season	Return St	atistics					
			KICKOFF	RETURNS					PUNT RET	JRNS		
DATE	TEAM	RET.	YDS.	AVG.	LG	TD	NO.	FC	YDS.	AVG.	LG	TD
2022	Arkansas	0	0	0.0	0	0	0	0	0	0.0	0	0
2023	Arkansas	0	0	0.0	0	0	0	0	0	0.0	0	0
Totals		0	0	0.0	0	0	0	0	0	0.0	0	0

SINGLE-GAME HIGHS: RECEIVING

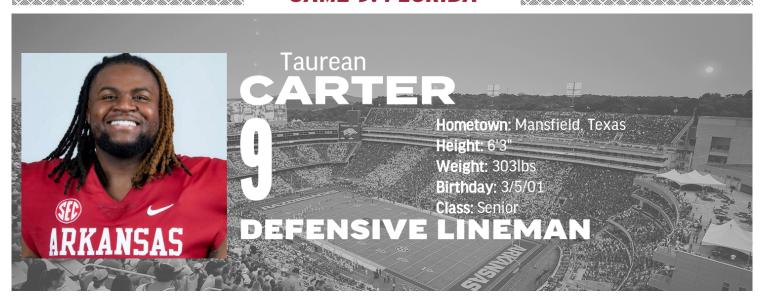
Receptions 7 at Ole Miss, Oct 06, 2023 Receiving TDs 2 at Ole Miss, Oct 06, 2023

1 at Alabama, Oct 13, 2023 All-Purpose Yards 90 at Ole Miss, Oct 06, 2023 Receiving Yards 90 at Ole Miss, Oct 06, 2023 24 at Alabama, Oct 13, 2023

Yards 90 at Ole Miss, Oct 06, 2023 24 at Alabama, Oct 13, 2023 24 at Alabama, Oct 13, 2023

Receiving Average 12.9 at Ole Miss, Oct 06, 2023

			2023	•	-Game Re EIVING	gular Se	eason S	TATISTIC		sas) SHING				
DATE	OPPONENT	P/S	NO.	YDS.	AVG.	LG	TD	NO.	YDS.	AVG.	LG	TD	W/L	SCORE
09/02	Western Caro.	Р	0	0	0.0	0	0	0	0	0.0	0	0	W	56-13
09/09	Kent St.					DI	D NOT	PLAY					W	28-6
09/16	BYU	Р	0	0	0.0	0	0	0	0	0.0	0	0	L	31-38
09/23	at LSU	Р	0	0	0.0	0	0	0	0	0.0	0	0	L	31-34
09/29	at Texas A&M	Р	0	0	0.0	0	0	0	0	0.0	0	0	L	22-34
10/06	at Ole Miss	Р	7	90	12.9	34	2	0	0	0.0	0	0	L	20-27
10/13	at Alabama	S	1	24	24.0	24	0	0	0	0.0	0	0	L	21-24
10/20	Mississippi St.					DI	D NOT	PLAY					L	3-7
2023 to	otals	6-1	8	114	14.3	34	2	0	0	0.0	0	0	2-6	



2020, 2021, 2022 Fall SEC Academic Honor Roll

2023 (REDSHIRT SENIOR): Made three tackles, including a sack for a loss of four yards, and had a QB hurry in season opener vs. Western Carolina ... Had four tackles and a 0.5 tackle for a loss of a yard against Kent State ... Totaled four tackles and a 0.5 tackle for loss against BYU ... Registered one tackle at LSU ... Had a tackle vs. Texas A&M ... Had one tackle at Ole Miss ... Registered a tackle vs. Mississippi State.

2022 (REDSHIRT JUNIOR): Missed the entire season after enduring a knee injury near the end of spring practice.

2021 (REDSHIRT SOPHOMORE): Appeared in all 13 games totaling 24 tackles, three tackles for loss, one sack and one pass break-up ... Registered five games with multiple tackles ... According to Pro Football Focus, played in 262 snaps with 244 at defensive line and 18 on special teams ... Made a career high six tackles and 0.5 tackles for loss in season opening win over Rice (Sept. 4) ... Made one assisted stop and broke up one pass in win against Texas (Sept. 11) ... Collected four tackles in victory versus Georgia Southern (Sept. 18) ... Recorded one stop in win over Texas A&M (Sept. 25) ... Made two stops against Georgia (Oct. 2) ... Filed one assisted stop at Ole Miss (Oct. 09) ... Logged one solo stop against Auburn (Oct. 16) ... Finished with three tackles in win over UAPB (Oct. 23) ... Made first career sack in road victory over LSU (Nov. 13) ... Totaled one tackle for loss at Alabama (Nov. 20) ... Posted three assisted stops in win against Missouri (Nov. 26).

strong>REDSHIRT FRESHMAN (2020): Played in eight games and made one start against LSU (Nov. 21) ... Totaled 11 tackles (four solo) and one pass broken up ... Made two stops in the season opener and broke up a pass against Georgia (Sept. 26) ... Had one tackle at Texas A&M (Oct. 31) ... Totaled a career-high three tackles in the win against Tennessee (Nov. 7) ... Wrapped up one tackle at Florida (Nov. 14) ... Tied career-high with three stops against LSU (Nov. 21) ... Registered one tackle in the season finale against Alabama (Dec. 12) ... According to Pro Football Focus, played in 155 defensive and 10 special teams snaps ... Posted a season-best defensive game grade of 71.1 against Georgia ... Recorded three games with a tackling grade over 70.

FRESHMAN (2019): Did not play during the 2019 season.

HIGH SCHOOL: Three-star prospect by Rivals, 247Sports and ESPN ... Rated as the No. 30 defensive tackle in the country by Rivals ... Ranked No. 51 overall in the state of Texas by 247Sports ... Four-year varsity letterwinner at Mansfield Legacy High School in Mansfield, Texas ... Tallied 28 total tackles, eight for loss with four sacks, 15 quarterback hurries and a forced fumble in 2018 ... Invited to play in the Offense-Defense All-American Bowl on Dec. 31 ... Racked up 63 total tackles, 38 solo, with 14 for loss as a junior in 2017 ... Posted seven sacks with a forced fumble, helping the Broncos to a 10-3 overall record and a berth in the Texas High School Football 5A-II semifinals ... Had 66 tackles, 39 solo, with six for loss, all sacks, and seven QBH as a sophomore on the 11-3 state quarterfinal Mansfield Legacy squad ... CHOSE ARKANSAS OVER: Florida, Michigan State, Oklahoma State, Purdue, TCU, Texas, Texas Tech, Wisconsin and others.

PERSONAL: Taurean Carter (tour-ee-an) ... Born March 5, 2001 ... Son of Chantal Brown and Taurean Carter Sr. ... Has four siblings, Z'Kharyah, Anthony, Don and Natilya.

			Reg	ular Seasc	on Compa	rison: Det	fensive -	Florida						
			1	ACKLES								1	MISC	
DATE OPP	W/L	GP/GS	TOT	SOLO	ASST	SACK	YDS.	INT	TFL	PD	QH	TD	FF	FR
11/14/ Razorbacks 20 @ Gators	L	Х	1	1	0	0.0	0.0	0	0	0	0	0	0	0
Totals	0/1	1/1	1	1	0	0.0	0.0	0	0	0	0	0	0	0

						F	Regul	ar Se	asoı	n Def	ensi	ve St	tatisti	cs												
							TAC	CKLE	S			IN	ΓERC	EP1	ION	IS	(0. F	UMI	В		S	T		MI	SC
DATE	TEAM	GP	GS T	ГК	S	Α	TFL	YDS	SK	YDS	QH	NO	YDS	LG	TD	PD	FF	FR	TD	YDS	TK	S A	A FF	FR	S	Α
2020	Arkansas	0	0 1	11	4	7	0	0	0.0	0.0	0	0	0	0	0	1	0	0	0	0	0	0 () (0	0	0
2021	Arkansas	13	0 2	24	6	18	2	3	1.0	2.0	0	0	0	0	0	1	0	0	0	0	0	0 () (0	0	0
2022	Arkansas	1	0	0	0	0	0	0	0.0	0.0	0	0	0	0	0	0	0	0	0	0	0	0 () (0 (0	0
2023	Arkansas	7	4 1	15	4	11	1	2	1.0	4.0	1	0	0	0	0	0	0	0	0	0	0	0 () (0 (0	0
Totals		21	4 5	50	14	36	3	5	2.0	6.0	1	0	0	0	0	2	0	0	0	0	0	0 () (0	0	0

SINGLE-GAME HIGHS: DEFENSIVE

Total Tackles 6 vs. Rice, Sep 04, 2021

4 vs. BYU, Sep 16, 2023

4 vs. Kent St., Sep 09, 2023

4 vs. Ga. Southern, Sep 18, 2021

3 vs. Western Caro., Sep 02, 2023

...2 more at 3.

Solo Tackles 2 vs. Western Caro., Sep 02, 2023

1 at Texas A&M, Sep 29, 2023

1 vs. BYU, Sep 16, 2023

1 at LSU, Nov 13, 2021

...5 more at 1.

Sacks 1.0 vs. Western Caro., Sep 02, 2023

1.0 at LSU, Nov 13, 2021

Passes Defensed 1 vs. Texas, Sep 11, 2021

1 vs. Georgia, Sep 26, 2020

Tackles For Loss 1 vs. Western Caro., Sep 02, 2023

1 at LSU, Nov 13, 2021

1 vs. Ark.-Pine Bluff, Oct 23, 2021

			2	2023 Ga		-	ame F	_)	•	_			20		
DATE	OPPONENT	D/C	TV C	A SK	VDC		VDC (ERCI						UME		ΓV	S '	-		MI:		\A/ /I	SCORE
DATE		P/S	11/2	A SK	נעו	ILL	ו פעז	י חג	NU	וטטו	LG	וטו	עץ	ГГ	ГΚ	ו עו	ו טעו	ıĸ	o A	FF	ГΚ	<u></u>	Α	W/L	
09/02	Western	S	3 2	1 1.0	4.0	1	1	1	0	0	0	0	0	0	0	0	0	0	0 0	0	0	0	0	W	56-13
	Caro.																								
09/09	Kent St.	S	4 0	4 0.0	0.0	0	0	0	0	0	0	0	0	0	0	0	0	0	0 0	0	0	0	0	W	28-6
09/16	BYU	S	4 1	3 0.0	0.0	0	0	0	0	0	0	0	0	0	0	0	0	0	0 0	0	0	0	0	L	31-38
09/23	at LSU	S	1 0	1 0.0	0.0	0	0	0	0	0	0	0	0	0	0	0	0	0	0 0	0	0	0	0	L	31-34
09/29	at Texas	Р	11	0.00	0.0	0	0	0	0	0	0	0	0	0	0	0	0	0	0 0	0	0	0	0	L	22-34
•	A&M																								-
10/06	at Ole Miss	Р	1 0	1 0.0	0.0	0	0	0	0	0	0	0	0	0	0	0	0	0	0 0	0	0	0	0	L	20-27
10/13	at Alabama	Р	0 0	0.0	0.0	0	0	0	0	0	0	0	0	0	0	0	0	0	0 0	0	0	0	0	L	21-24
10/20	Mississippi									DID N	TO	PL	ΑY											L	3-7
	St.																								
2023 to	otals	7-4	14 4	10 1.0	4.0	1	2	1	0	0	0	0	0	0	0	0	0	0	0 0	0	0	0	0	2-6	



2023 (FRESHMAN): Recorded three tackles and a PBU vs. Western Carolina ... Making his first career start, compiled two stops and a PBU vs. BYU ... Had three tackles in start vs. Texas A&M ... Made start at Ole Miss, posting three tackles and two PBUs ... Did not play vs. Alabama due to injury ... Filed two tackles vs. Mississippi State.

High School: A consensus four-star prospect according to 247Sports, Rivals, ESPN and On3 ... No. 141 prospect in Top247 rankings ... No. 217 prospect in ESPN 300 rankings ... No. 208 prospect in Rivals250 rankings ... Rated the No. 8 cornerback nationally and the No. 9 player in Texas by On3 ... Rated the No. 12 cornerback in the country and the No. 26 player in Texas by 247Sports ... Played on both sides of the ball for Jeff Rayburn at Lone Star High School in Frisco, Texas ... As a sophomore on the varsity squad, caught one pass for a 23-yard touchdown ... Racked up 20 tackles, recorded a pair of interceptions and totaled seven pass breakups ... Returned nine kickoffs for 275 yards (30.6 avg), including a season-long 82-yard touchdown return ... As a junior, totaled 38 receptions for 467 yards (12.3 ypc) and two touchdowns ... As a senior, caught 41 passes for 566 yards (13.8 ypc) and six touchdowns ... Also completed one pass for a 10-yard touchdown ... Totaled 27 tackles, including 1.0 tackle for loss ... Recorded 10 pass breakups and five interceptions ... Blocked one field goal ... Returned eight punts for 99 yards and a touchdown ... Had one kick return for 55 yards ... Son of Ronnie and Brandy Braxton ... Has two siblings, Braylon and Kaylah ... Brother, Braylon, plays football at Tulsa ... Birthdate: March 25, 2004 ... CHOSE ARKANSAS OVER: Baylor, Boston College, Cal, Colorado, Illinois, Kansas, Kansas State, LSU, Maryland Miami (FL), Michigan State, Nebraska, Northwestern, Oklahoma State, Ole Miss, Oregon State, Penn State, SMU, Stanford, TCU, Tennessee, Utah, Vanderbilt and others.

	Regular Season Defensive Statistics																										
				TACKLES							INTERCEPTIONS						O. FUMB					ST				MISC	
DATE	TEAM	GP	GS	TK	S A	TFL	YDS	SK	YDS	QH	NO	YDS	LG	TD	PD	FF	FR	TD	YDS	TK	S	Α	FF	FR	S	Α	
2023	Arkansas	5	3	13	6 7	0	0	0.0	0.0	0	0	0	0	0	5	0	0	0	0	0	0	0	0	0	0	0	
Totals		5	3	13	6 7	0	0	0.0	0.0	0	0	0	0	0	5	0	0	0	0	0	0	0	0	0	0	0	

SINGLE-GAME HIGHS: DEFENSIVE

Total Tackles 3 at Ole Miss, Oct 06, 2023

3 at Texas A&M, Sep 29, 2023 3 vs. Western Caro., Sep 02, 2023

2 vs. BYU, Sep 16, 2023

Solo Tackles 2 at Texas A&M, Sep 29, 2023

2 vs. Western Caro., Sep 02, 2023

1 at Ole Miss, Oct 06, 2023

1 vs. BYU, Sep 16, 2023

Passes Defensed 2 at Ole Miss, Oct 06, 2023

1 at LSU, Sep 23, 2023 1 vs. BYU, Sep 16, 2023

1 vs. Western Caro., Sep 02, 2023

				2023 Game-By-Game F TACKLES						Regular Season STATIS INTERCEPTIONS						STICS (Arkansas) 0. FUMB					MI:	sc		
DATE	OPPONENT	P/S	TK S A SH	YDS	TFL	YDS	QH I	NO	YDS	LG	TD I	PD	FF	FR	TD '	YDS ⁻	TK S	Ā	FF	FR	S	Α	W/L	SCORE
10/13	at Alabama							OID	NOT	PLA	·Υ (Ι	NJ	URY	′)									L	21-24
10/06	at Ole Miss	S	3 1 2 0.0	0.0	0	0	0	0	0	0	0	2	0	0	0	0	0 0	0	0	0	0	0	L	20-27
10/20	Mississippi St.								DID	NOT	PL	AY.											L	3-7
09/02	Western Caro.	Р	3 2 1 0.0	0.0	0	0	0	0	0	0	0	1	0	0	0	0	0 0	0	0	0	0	0	W	56-13
09/09	Kent St.								DID	NOT	PL	AY.											W	28-6
09/16	BYU	S	2 1 1 0.0	0.0	0	0	0	0	0	0	0	1	0	0	0	0	0 0	0	0	0	0	0	L	31-38
09/23	at LSU	Р	0.0 0 0.0	0.0	0	0	0	0	0	0	0	1	0	0	0	0	0 0	0	0	0	0	0	L	31-34
09/29	at Texas A&M	S	3 2 1 0.0	0.0	0	0	0	0	0	0	0	0	0	0	0	0	0 0	0	0	0	0	0	L	22-34
2023 to	otals	5-3	11 6 5 0.0	0.0	0	0	0	0	0	0	0	5	0	0	0	0	0 0	0	0	0	0	0	2-6	



2023 (REDSHIRT SENIOR): Totaled two tackles and a PBU vs. Kent State ... Had three stops vs. BYU ... Logged a season high eight stops at LSU ... Had five tackles vs. Texas A&M ... Tallied seven tackles (three solo) at Ole Miss ... Recorded four tackles at Alabama ... Recorded five tackles and an interception vs. Mississippi State.

At Baylor

2022 (REDSHIRT SENIOR): Earned Second-Team All-Big 12 honors from the Associated Press and Pro Football Network ... Also named Fourth-Team All-Big 12 by Phil Steele and earned honorable mention all-league honors from the league's coaches ... Played in all 13 games with 12 starts at the STAR position ... Played several early season games with a hard cast on his hand ... Finished the year ranked second on the team with 82 tackles, including 10 tackles for a loss and two sacks to go with three forced fumbles, one interception and four pass breakups ... Had two games with 10-plus tackles ... Opened the year with four stops and a breakup vs. Albany (9/3) ... Had four tackles and half a tackle for a loss at No. 21 BYU (9/10), also breaking up a pass ... Had nine tackles and forced a fumble in a win over Texas State (9/17) ... Went for seven stops and a tackle for a loss in a win at lowa State (9/24) ... Had seven tackles and 1.5 for a loss vs. No. 7 Oklahoma State (10/1) ... Finished with five tackles at West Virginia (10/13) ... Had four stops, including a sack and a pass breakup, in a win over Kansas (10/22) ... Had eight tackles, a tackle for a loss and an interception in a win at Texas Tech (10/29) ... Had seven tackles and a breakup in a win at Oklahoma (11/5) ... Totaled a season-best 11 tackles with two for a loss vs. No. 19 Kansas State (11/12) ... Had four tackles vs. No. 4 TCU (11/19) ... Recorded a 17-yard sack and forced two fumbles to go with 10 tackles at No. 23 Texas (11/25) ... Had two stops vs. Air Force in the Armed Forces Bowl (12/22) ... Was named preseason Fourth-Team All-Big 12 selection by Athlon.

2021 (REDSHIRT JUNIOR): Played 12 games starting the final eight games in 2021 ... Finished seventh on the team with 30 tackles ... Set a Sugar Bowl Record with a 96-yard interception return for a touchdown against Ole Miss ... Had one tackle in his season debut at Kansas (9/18) ... Notched six solo tackles including a tackle for loss and a pass breakup against lowa State (9/25) ... Recorded four solo tackles in his career-first start at Oklahoma State (10/2) ... Tallied five tackles against West Virginia (10/9) ... Had a pass breakup against BYU (10/16) ... Notched six tackles and a pass breakup against Texas (10/30) ... Recorded a pass breakup at TCU (11/6) ... Collected his first interception along with two tackles in an upset win over Oklahoma (11/13) ... Grabbed his second interception of the season and had one tackle at Kansas State (11/20) ... Made one tackle against Texas Tech (11/27) ... Contributed four tackles in a Big 12 Championship Game victory over Oklahoma State (12/4) ... Scored his career-first touchdown on the second-longest interception return in Baylor history (96 yards) against Ole Miss in the Sugar Bowl (1/1).

2020 (REDSHIRT SOPHOMORE): Played eight games, primarily on special teams ... Totaled three tackles on the year ... Made the first tackle of his Baylor career at Oklahoma (12/5) ... Tallied two tackles in the season finale vs. Oklahoma State (12/12).

At Butler CC

2019 (REDSHIRT FRESHMAN): Played one season at Butler (Kan.) Community College for coach Tim Schaffner ... Appeared in 13 games ... Helped team to 10-3 record and win over Trinity Valley CC in the Midwest Classic Bowl ... Tallied 70 tackles (52 solo) with three interceptions ... Added 3.0 tackles for loss and two forced fumbles ... Finished with 14 pass breakups ... Honorable Mention All-Jayhawk Conference ... Top game came on Aug. 31 against Snow College where he finished with eight tackles, an interception and a forced fumble ... Against Dodge City, totaled nine tackles with six solo stops, an interception and

ARKANSASRAZORBACKS.COM

two pass breakups.

2018 (FRESHMAN): Redshirted 2018 season.

HIGH SCHOOL: Prepped at Laney High School in Wilmington, N.C. for coach Ashaad Yeoman ... Had 20 carries for 146 yards and two touchdowns as a senior ... Added 21 receptions for 349 yards and two touchdowns ... Three-star prospect ... No. 14 Junior College defensive back prospect according to 247Sports ... No. 123 on 247Sports' JUCO list ... No. 28 player in North Carolina ... ESPN's No. 15 junior college corner nationally ... Selected Baylor over Auburn.

PERSONAL: Son of Jocelyn Crawford.

						Re	egula	r Sea	son	Defe	nsiv	e St	atisti	cs												
							TAC	KLES	3			IN ⁻	TERC	EP1	101	IS		0. F	UM	В		5	T		MI	SC
DATE	TEAM	GP	GS	TK	S	Α	TFL	YDS	SK	YDS	QH	NO	YDS	LG	TD	PD	FF	FR	TD	YDS	ΤK	S	A FF	FR	S	Α
2020	Baylor	1	0	3	2	1	0	0	0.0	0.0	0	0	0	0	0	0	0	0	0	0	0	0	0 (0	0	0
2021	Baylor	11	7	30	27	3	1	1	0.0	0.0	0	3	101	96	1	5	0	0	0	0	0	0	0 0	0	0	0
2022	Baylor	13	12	82	43	39	8	10	2.0	20.0	0	1	4	4	0	4	3	0	0	0	0	0	0 0	0	0	0
2023	Arkansas	7	4	37	21	16	0	0	0.0	0.0	0	1	0	0	0	1	0	0	0	0	0	0	0 0	0	0	0
Totals		32	23	152	93	59	9	11	2.0	20.0	0	5	105	96	1	10	3	0	0	0	0	0	0 (0	0	0

	SINGLE-GAME H	IGHS: DEFENSIVE	
Total Tackles	11 vs. Kansas St., Nov 12, 2022	Forced Fumbles	1 vs. Texas St., Sep 17, 2022
	9 vs. Texas St., Sep 17, 2022	Tackles For Loss	2 vs. Kansas St., Nov 12, 2022
	8 at LSU, Sep 23, 2023		1 at Texas Tech, Oct 29, 2022
	8 at Texas Tech, Oct 29, 2022		1 vs. Kansas, Oct 22, 2022
	7 at Ole Miss, Oct 06, 2023		1 vs. Oklahoma St., Oct 01, 2022
	3 more at 7.		3 more at 1.
Solo Tackles	7 vs. Kansas St., Nov 12, 2022	Interceptions	1 at Texas Tech, Oct 29, 2022
	6 vs. Iowa St., Sep 25, 2021		1 at Ole Miss, Jan 01, 2022
	5 at LSU, Sep 23, 2023		1 at Kansas St., Nov 20, 2021
	5 at Texas Tech, Oct 29, 2022		1 more at 1.
	5 vs. Texas, Oct 30, 2021	Interception Return Yards	96 at Ole Miss, Jan 01, 2022
Sacks	1.0 vs. Kansas, Oct 22, 2022		5 at Kansas St., Nov 20, 2021
Passes Defensed	1 vs. Kent St., Sep 09, 2023		4 at Texas Tech, Oct 29, 2022
	1 at Oklahoma, Nov 05, 2022		
	1 vs. Kansas, Oct 22, 2022		
	7 more at 1.		

				20)23 Gai	ne-E CKL	•	me F	Regul	lar Se							krkans UMB	sas)	ST			MIS	sc.		
DATE	OPPONENT	P/S	TK	S	A SK			YDS	QH									os i	TK S						W/L	SCORE
09/02	Western Caro.	S	3	2	1 0.0	0.0	0	0	0	0	0	0	0	0	0	0	0	0	0 0	0	0	0	0	0	W	56-13
09/09	Kent St.	S	2	1	1 0.0	0.0	0	0	0	0	0	0	0	1	0	0	0	0	0 0	0	0	0	0	0	W	28-6
09/16	BYU	S	3	2	1 0.0	0.0	0	0	0	0	0	0	0	0	0	0	0	0	0 0	0	0	0	0	0	L	31-38
09/23	at LSU	Р	8	5	3 0.0	0.0	0	0	0	0	0	0	0	0	0	0	0	0	0 0	0	0	0	0	0	L	31-34
09/29	at Texas A&M	Р	5	3	2 0.0	0.0	0	0	0	0	0	0	0	0	0	0	0	0	0 0	0	0	0	0	0	L	22-34
10/06	at Ole Miss	S	7	3	4 0.0	0.0	0	0	0	0	0	0	0	0	0	0	0	0	0 0	0	0	0	0	0	L	20-27
10/13	at Alabama	Р	4	4	0.0	0.0	0	0	0	0	0	0	0	0	0	0	0	0	0 0	0	0	0	0	0	L	21-24
10/20	Mississippi St.									DI	ID N	ОТ	PL <i>F</i>	Υ											L	3-7
2023 to	otals	7-4	32	20	12 0.0	0.0	0	0	0	0	0	0	0	1	0	0	0	0	0 0	0	0	0	0	0	2-6	



2023 (SOPHOMORE): Made first start as a Razorback in season opener vs. Western Carolina, carding six stops (four solo), including 0.5 tackle for a loss of one yard ... Had a tackle vs. Kent State ... Had one stop and a 0.5 tackle for a loss of two yards vs. BYU ... Also posted a career high two PBUs vs. the Cougars ... Recorded three tackles and a PBU at LSU ... Totaled three tackles vs. Texas A&M ... Carded one tackle and a PBU at Alabama.

At Georgia

2022 (FRESHMAN): Redshirt season ... Played in three games as a true freshman but did not record any stats ... Made his collegiate debut against Samford (Sept. 10).

HIGH SCHOOL: Played for head coach O.J. Small at Riverside High School in Jacksonville, Fla. ... Selected to play in 2022 Under Armour All-American Game ... 247Sports.com four-star prospect ... Ranked as the No. 8 cornerback prospect nationally, the No. 8 prospect in Florida and the No. 66 prospect nationally ... PrepStar Magazine five-star prospect, No. 5 CB prospect, No. 3 prospect in Florida and No. 18 prospect nationally ... ESPN.com four-star prospect, No. 2 CB prospect, No. 5 prospect in Florida and No. 20 prospect nationally ... Rivals.com five-star prospect, No. 2 CB prospect, No. 2 prospect in Florida and No. 10 prospect nationally ... Helped lead Riverside HS to a 10-2 record and FHSAA Class 6A regional semifinals in his 2021 senior season ... Finished his senior season with Generals with 28 total tackles, 21 solo tackles, with seven passes defended and four interceptions ... Registered 18 tackles, 15 solo stops, with six passes defended and three interceptions in 2020 junior season ... Notched 47 total tackles, 37 solo and 11 assists in 2019 sophomore season ... Posted 27 tackles, 24 solo, with six passes defended and seven interceptions in 2018 freshman season.

						Reg	ular S	Seas	on De	efens	sive	Statis	stics	5												
						TA	CKL	ES			IN.	TERC	EP1	ION	S		0. F	UMI	В			ST			MI:	SC
DATE	TEAM	GP	GS	TK	S A	TFL	YDS	SK	YDS	QH	NO	YDS	LG	TD	PD	FF	FR	TD	YDS	ΤK	S	Α	FF	FR	S	Α
2022	Georgia	2	0	0	0 0	0	0	0.0	0.0	0	0	0	0	0	0	0	0	0	0	0	0	0	0	0	0	0
2023	Arkansas	7	3	14	9 5	0	0	0.0	0.0	0	0	0	0	0	4	0	0	0	0	0	0	0	0	0	0	0
Totals		9	3	14	9 5	0	0.5	0.0	0.0	0	0	0	0	0	4	0	0	0	0	0	0	0	0	0	0	0

SINGLE-GAME HIGHS: DEFENSIVE

Total Tackles 6 vs. Western Caro., Sep 02, 2023

3 at Texas A&M, Sep 29, 2023

3 at LSU, Sep 23, 2023

1 vs. Kent St., Sep 09, 2023

Solo Tackles 4 vs. Western Caro., Sep 02, 2023

2 at Texas A&M, Sep 29, 2023

2 at LSU, Sep 23, 2023

Passes Defensed 2 vs. BYU, Sep 16, 2023 1 at LSU, Sep 23, 2023

				20				ame	Reg		r Seas				STIC	CS (Ark	ansa	s)							
					T	ACKL	ES.			IN	ΓERC	EPT	ION	IS		D. F	UM	В		S.	T		MI:	SC		
DATE	OPPONENT	P/S	TK:	S A	SK	YDS	TFL	YDS	QH	NO	YDS	LG	TD	PD	FF	FR	TD	YDS	TK	S A	FF	FR	S	Α	W/L	SCORE
09/02	Western Caro.	S	6	4 2	0.0	0.0	0	0	0	0	0	0	0	0	0	0	0	0	0	0 0	0	0	0	0	W	56-13
09/09	Kent St.	S	1	0 1	0.0	0.0	0	0	0	0	0	0	0	0	0	0	0	0	0	0 0	0	0	0	0	W	28-6
09/16	BYU	Р	0	0 0	0.0	0.0	0	0	0	0	0	0	0	2	0	0	0	0	0	0 0	0	0	0	0	L	31-38
09/23	at LSU	S	3	2 1	0.0	0.0	0	0	0	0	0	0	0	1	0	0	0	0	0	0 0	0	0	0	0	L	31-34
09/29	at Texas A&M	Р	3	2 1	0.0	0.0	0	0	0	0	0	0	0	0	0	0	0	0	0	0 0	0	0	0	0	L	22-34
10/06	at Ole Miss	Р	0	0 0	0.0	0.0	0	0	0	0	0	0	0	0	0	0	0	0	0	0 0	0	0	0	0	L	20-27
10/13	at Alabama	Р	1	1 0	0.0	0.0	0	0	0	0	0	0	0	1	0	0	0	0	0	0 0	0	0	0	0	L	21-24
10/20	Mississippi St.										DID	NO ⁻	ΓPL	_AY	•										L	3-7
2023 to	otals	7-3	14	9 5	0.0	0.0	0	0	0	0	0	0	0	4	0	0	0	0	0	0 0	0	0	0	0	2-6	



2023 (REDSHIRT FRESHMAN): Caught two passes for 15 yards in season opener vs. Western Carolina ... Was Arkansas' primary punt and kickoff returner ... Returned two punts for 51 yards, including a 39-yard long return ... Totaled 46 yards after returning two kickoffs ... Tallied a team-best 111 all-purpose yards in Week 1 ... Had an 88-yard punt return in the first quarter vs. BYU, making him the first Razorback to return a punt for a touchdown since Bryce Stephens' 82-yard return vs. Missouri State in 2022 ... Longest punt return touchdown since Joe Adams' 97-yard return vs. Ole Miss in 2010 ... Recorded a career high 149 all-purpose yards (95 punt return, 49 kickoff return) vs. BYU ... Had a career-long 39-yard kickoff return vs. Texas A&M ... Filed 87 all-purpose yards (82 kickoff return yards) vs. the Aggies ... Caught two passes for 19 yards and hauled in his first career receiving touchdown at Alabama.

2022 (FRESHMAN): Redshirted in first season.

HIGH SCHOOL: Consensus four-star prospect by 247Sports, Rivals and ESPN ... Member of Rivals250, coming in as the No. 159 overall prospect in the nation ... Top-rated prospect in the state of Arkansas and No. 29 wide receiver according to 247Sports ... No. 1 overall prospect in Arkansas and No. 24 wide receiver in the country by Rivals ... Played wide receiver for head coach and former Arkansas QB Casey Dick at Fayetteville High School ... 172 receptions for 3,261 yards and 25 touchdowns during his high school career, including 100 catches for a nation-leading 1,908 yards and 17 touchdowns as a senior for state runner-up Bulldogs ... Totaled six rushing attempts for 157 yards and three touchdowns on the ground in his career ... Also returned kickoffs, accumulating 484 total return yards (24.2 avg.) with one kickoff return touchdown during his high school career ... Competed in track & field at Fayetteville, checking in as the No. 4 prospect in the nation for the 2022 class by MileSplit ... Named 2021-22 Gatorade Arkansas Boys Track & Field Player of the Year ... CHOSE ARKANSAS OVER: Auburn, Baylor, Cincinnati, Colorado, Florida State, Oregon and others.

PERSONAL: Son of Mario and Dahlia Sategna ... Has one sister, Isabella ... Born July 11, 2003.

				Regul	ar Season	Rushing/R	Receiving	g Statisti	cs				
					REC	EIVING				RUS	SHING		
DATE	TEAM	GP	GS	NO.	YDS.	AVG.	LG	TD	NO.	YDS.	AVG.	LG	TD
2022	Arkansas	4	0	2	12	6.0	10	0	0	0	0.0	0	0
2023	Arkansas	7	0	8	33	4.1	14	1	0	0	0.0	0	0
Totals		11	0	10	45	4.5	14	1	0	0	0.0	0	0

				Regula	r Season	Return S	tatistics					
			KICKOF	F RETURNS	;				PUNT RET	URNS		
DATE	TEAM	RET.	YDS.	AVG.	LG	TD	NO.	FC	YDS.	AVG.	LG	TD
2022	Arkansas	0	0	0.0	0	0	0	0	0	0.0	0	0
2023	Arkansas	0	298	0.0	36	0	10	0	164	16.4	88	1
Totals		0	298	0.0	36	0	10	0	164	16.4	88	1

	SINGLE-GAME HIGHS:	RUSHING/RECEIVING	
Receptions	2 at Alabama, Oct 13, 2023 2 vs. Western Caro., Sep 02, 2023 1 at Texas A&M, Sep 29, 2023 1 vs. BYU, Sep 16, 2023	Punt Return Yards	95 vs. BYU, Sep 16, 2023 51 vs. Western Caro., Sep 02, 2023 8 vs. Kent St., Sep 09, 2023 3 at Texas A&M, Sep 29, 2023
Receiving Yards	1 more at 1. 19 at Alabama, Oct 13, 2023 14 vs. Western Caro., Sep 02, 2023 10 at Auburn, Oct 29, 2022 5 vs. BYU, Sep 16, 2023 2 at Texas A&M, Sep 29, 2023	Punt Returns	2 at Ole Miss, Oct 06, 2023 3 vs. BYU, Sep 16, 2023 2 vs. Western Caro., Sep 02, 2023 1 at Ole Miss, Oct 06, 2023 1 at Texas A&M, Sep 29, 2023 1 vs. Kent St., Sep 09, 2023
Receiving TDs	1 at Alabama, Oct 13, 2023	Punt Return TDs	1 vs. BYU, Sep 16, 2023
All-Purpose Yards	174 vs. BYU, Sep 16, 2023 111 vs. Western Caro., Sep 02, 2023 87 at Texas A&M, Sep 29, 2023 60 at Alabama, Oct 13, 2023 25 vs. Kent St., Sep 09, 2023	Punt Return Average	31.7 vs. BYU, Sep 16, 2023
Kickoff Return Yards	82 at Texas A&M, Sep 29, 2023 74 vs. BYU, Sep 16, 2023 46 vs. Western Caro., Sep 02, 2023 36 at Alabama, Oct 13, 2023 19 at LSU, Sep 23, 2023		

			2023	•	-Game Re EIVING	gular Se	eason S	TATISTIC		sas) SHING			
DATE	OPPONENT	P/S	NO.	YDS.	AVG.	LG	TD	NO.	YDS.	AVG.	LG	TD W/L	SCORE
09/02	Western Caro.	Р	2	14	7.0	13	0	0	0	0.0	0	0 W	56-13
09/09	Kent St.	Р	0	0	0.0	0	0	0	0	0.0	0	0 W	28-6
09/16	BYU	Р	1	5	5.0	5	0	0	0	0.0	0	0 L	31-38
09/23	at LSU	Р	0	0	0.0	0	0	0	0	0.0	0	0 L	31-34
09/29	at Texas A&M	Р	1	2	2.0	2	0	0	0	0.0	0	0 L	22-34
10/06	at Ole Miss	Р	0	0	0.0	0	0	0	0	0.0	0	0 L	20-27
10/13	at Alabama	Р	2	19	9.5	14	1	0	0	0.0	0	0 L	21-24
10/20	Mississippi St.					DI	D NOT	PLAY				L	3-7
2023 to	otals	7-0	6	40	6.7	14	1	0	0	0.0	0	0 2-6	

					y-Game RETUR I	_	r Seaso	n STAT		(Arkans UNT RE					
DATE	OPPONENT	P/S	RET	YDS	AVG	LG	TD	NO	FC	YDS	AVG	LG	TD	W/L	SCORE
09/02	Western Caro.	Р	0	46	0.0	28	0	2	0	51	25.5	39	0	W	56-13
09/09	Kent St.	Р	0	17	0.0	17	0	1	0	8	8.0	8	0	W	28-6
09/16	BYU	Р	0	74	0.0	29	0	3	0	95	31.7	88	1	L	31-38
09/23	at LSU	Р	0	19	0.0	19	0	0	0	0	0.0	0	0	L	31-34
09/29	at Texas A&M	Р	0	82	0.0	36	0	1	0	3	3.0	3	0	L	22-34
10/06	at Ole Miss	Р	0	0	0.0	0	0	1	0	2	2.0	2	0	L	20-27
10/13	at Alabama	Р	0	36	0.0	21	0	2	0	5	2.5	4	0	L	21-24
10/20	Mississippi St.						DID N	OT PLA	Υ					L	3-7
2023 to	otals	7-0	0	274	0.0	36	0	10	0	164	16.4	88	1	2-6	



2023 NFF Hampshire Honor Society Member

2022 First-Team All-SEC (USA Today)

2022 Burlsworth Trophy Nominee

2022 Jim Thorpe Award Player of the Week

2022 Fall Dean's List - Walton College of Business

2020 SEC Freshman of the Week

2020 Jim Thorpe Award Player of the Week

2020, 2021, 2022 Fall SEC Academic Honor Roll

2023 (REDSHIRT SENIOR): Compiled two solo stops, including one tackle for a loss of five yards, and intercepted a pass in season opening win vs. Western Carolina ...Part of a Razorback defense that picked off four passes vs. the Catamounts ... Logged two tackles, one fumble recovery and a PBU vs. BYU ... Recorded eight tackles at LSU ... Had six tackles and a PBU vs. Texas A&M ... Registered four stops, including a tackle for a loss of four yards, at Ole Miss ... Finished with five tackles, including a 0.5 tackle for a loss of three yards, at Alabama ... Had five tackles and a QB hurry vs. Mississippi State.

2022 (REDSHIRT JUNIOR): Posted career bests in games (13), starts (10) and tackles (67) while seeing playing time and starting in multiple positions in the secondary while earning first-team All-SEC honors from USA Today ... Former walk-on nominated for Burlsworth Trophy ... His 67 tackles ranked fourth on the team with his 11 pass breakups leading the team ... His two forced fumbles and two fumble recoveries were tied for the team lead ... Made three tackles, forced a fumble and broke up a pass in season-opening win over Cincinnati (Sept. 3) ... Recovered a fumble and made three tackles with pass breakup in win over South Carolina (Sept. 10) ... Broke up a pass and made one tackle vs. Texas A&M (Sept. 24) ... Recorded his first tackle for loss of the season against Alabama (Oct. 1) to go with three stops and a forced fumble ... Saw his first significant action at safety at Mississippi State (Oct. 18), making eight tackles and break up three passes ... Enjoyed a monster performance in win at BYU (Oct. 15), earning SEC Defensive Player of the Week and Paycom Jim Thorpe Award Player of the Week honors after recording a career-best 11 tackles, recovering a fumble and picking off a pass to set up a touchdown before halftime ... Made four tackles, including one for loss, in win at Auburn (Oct. 29) ... Recorded seven tackles vs. Liberty (Nov. 5) ... Broke up a pair of passes and made nine tackles vs. LSU (Nov. 12) ... Notched eight stops in win over Ole Miss (Nov. 19) ... Logged a career-best two tackles for loss as part of his four stops at Missouri (Nov. 25) ... Made four tackles in AutoZone Liberty Bowl victory vs. Kansas (Dec. 28).

2021 (REDSHIRT SOPHOMORE): Played in 12 games with four starts ... Finished with 22 tackles, one tackle for loss and one pass breakup ... According to Pro Football Focus, played in 545 snaps with 392 on defense and 153 on special teams ... Recorded nine games with at least one tackleTotaled five games with multiple tackles ... Recorded one assisted stop in win over Texas (Sept. 11) ... Logged one solo tackle in win against Texas A&M (Sept. 25) ... Registered two stops at Georgia (Oct. 2) ... Made one solo tackle at Ole Miss (Oct. 9) ... Logged first start of the season against Auburn, filing three tackles against the Tigers (Oct. 16) ... Carded his second game of the season with three tackles in win over Mississippi State (Nov. 6) ... Recorded one solo stop in road victory at LSU (Nov. 13) ... Tied his career high in tackles with seven and a tackle for loss in win over Missouri (Nov. 26) ... Finished with three tackles and a pass breakup in Outback Bowl win against Penn State (Jan. 1).

2020 (REDSHIRT FRESHMAN): Played in eight games and made seven starts at cornerback as a walk-on ... Team's fifth-leading tackler, posting 47 stops (32 solo) and tied for the team lead making three interceptions ... Tied for fifth on the team breaking up three passes ... Saw his first collegiate action in the win at Mississippi State (Oct. 3), playing 49 snaps and making two tackles ... Earned his first career start the following week at Auburn (Oct. 10), making seven tackles, all solo, with a pass broken up ... Turned in a career performance against Ole Miss (Oct. 17), registering five tackles and three interceptions in the win ... He tied the school record for second-most picks in a single-game and tied for third in the SEC record book ... First freshman in Arkansas history to intercept three passes in the same game and first SEC freshman since Mississippi State's Darren Williams in 2003 against Troy ... Earned SEC co-Freshman of the Week, Jim Thorpe Award Player of the Week and PFF College MVP for his performance against the Rebels ... Registered nine tackles at Texas A&M (Oct. 31), wrapping up seven solo stops ... Broke up his second pass of the year and made three tackles in the win over Tennessee (Nov. 7) ... Logged seven tackles at Florida (Nov. 14) ... Totaled first double-digit tackle game, making a career-high 10 stops with his first career tackle for loss at Missouri (Dec. 5) ... Did not play in the season finale against Alabama (Dec. 12) ... During the season, head coach Sam Pittman announced on SEC Network that Clark will receive a scholarship in January ... According to Pro Football Focus, saw action in 592 defensive and 53 special teams snaps ... Recorded a season-high defensive grade of 81.7 against Ole Miss.

2019 (FRESHMAN): Did not play during the 2019 season.

HIGH SCHOOL: Four-year letterwinner at Highland Park High School in Dallas, Texas, winning three 5A state championships ... First team all-state selection as a senior and first team all-district all-district as a senior and junior ... 31-1 as a varsity starter for his career, losing only his first start ... Tabbed academic all-state in 2015 and 2016 ... Team captain as a senior for the Scots, helping the team to a spotless 16-0 record and the program's third consecutive 5A State Championship ... Finished the year with 40 tackles, 31 solo, three for loss and nine interceptions ... Earned Dave Campbell's Texas Football Player to Watch and Dallas Morning News Player of the Week in senior season ... Posted 55 total stops as a junior in 2017, with 46 unassisted, along with 14 passes defended, two interceptions, two fumbles recovered and a fumble forced, pushing Highland Park to a 15-1 overall mark ... A three-sport athlete, also lettering in basketball and track and field as a junior and senior.

PERSONAL: Born Feb. 17, 2001 ... Son of Travis and Jennifer Clark, both graduates of the University of Arkansas ... Dad, Travis, works for the Dallas Cowboys as Senior Director of Suites & Events ... Grandfather, Ronnie Clark, is in the Arkansas High School Coaches Association Hall of Fame after a 27-year tenure as head football coach of Berryville ... Graduated Magna Cum Laude in the Fall of 2022 with a degree in finance and a minor in marketing ... Pursuing his MBA in finance at the Walton College of Business.

			Regi	ılar Seasc	on Compa	rison: Def	fensive -	Florida						
			T	ACKLES								1	/ISC	
DATE OPP	W/L	GP/GS	TOT	SOLO	ASST	SACK	YDS.	INT	TFL	PD	QH	TD	FF	FR
11/14/ Razorbacks 20 @ Gators	L	Χ	7	5	2	0.0	0.0	0	0	0	0	0	0	0
Totals	0/1	1/1	7	5	2	0.0	0.0	0	0	0	0	0	0	0

						Re	egula	r Sea	son	Defe	nsiv	e St	atisti	cs												
							TAC	KLES				IN	ΓERC	EPT	101	IS	(). F	UM	В		S	T		MI	SC
DATE	TEAM	GP	GS	TK	S	Α	TFL	YDS	SK	YDS	QH	NO	YDS	LG	TD	PD	FF	FR	TD	YDS	TK	S A	A FF	FR	S	Α
2020	Arkansas	0	0	47	32	15	1	1	0.0	0.0	0	3	18	18	0	3	0	0	0	0	0	0 () (0	0	0
2021	Arkansas	12	4	22	9	13	1	1	0.0	0.0	0	0	0	0	0	1	0	0	0	0	0	0 () (0	0	0
2022	Arkansas	13	10	67	33	34	4	4	0.0	0.0	0	1	0	0	0	11	2	2	0	-5	0	0 () (0	0	0
2023	Arkansas	7	4	33	21	12	2	2	0.5	3.0	1	1	0	0	0	2	0	1	0	1	0	0 () (0	0	0
Totals		32	18	169	95	74	8	8.5	0.5	3.0	1	5	18	18	0	17	2	3	0	-4	0	0 () (0	0	0

	SINGLE-GAM	E HIGHS: DEFENSIVE	
Total Tackles	11 at BYU, Oct 15, 2022	Tackles For Loss	1 at Ole Miss, Oct 06, 2023
	9 vs. LSU, Nov 12, 2022		1 vs. Western Caro., Sep
	8 at LSU, Sep 23, 2023		02, 2023
	8 vs. Ole Miss, Nov 19, 2022		1 at Auburn, Oct 29, 2022
	8 at Mississippi St., Oct 08, 2022		2 more at 1.
Solo Tackles	7 at Auburn, Oct 10, 2020	Interceptions	3 vs. Ole Miss, Oct 17,
	5 at Texas A&M, Sep 29, 2023		2020
	5 at LSU, Sep 23, 2023		1 vs. Western Caro., Sep
	4 at Alabama, Oct 13, 2023		02, 2023
	4 at Auburn, Oct 29, 2022	Interception Detum Vande	1 at BYU, Oct 15, 2022
	1 more at 4.	Interception Return Yards	18 vs. Ole Miss, Oct 17, 2020
Sacks	0.5 at Alabama, Oct 13, 2023	Longest Opponent's Fumble Retur	
Passes Defensed	3 at Mississippi St., Oct 08, 2022	Longest Own Fumble Return	1 vs. BYU, Sep 16, 2023
	2 vs. LSU, Nov 12, 2022	zongest own rumble netum	1 10. B10, 0cp 10, 2020
	1 at Texas A&M, Sep 29, 2023		
	1 vs. BYU, Sep 16, 2023		
	1 at Auburn, Oct 29, 2022		
	6 more at 1.		
Forced Fumbles	1 vs. Alabama, Oct 01, 2022		
	1 vs. Cincinnati, Sep 03, 2022		
Fumble Recoveries	1 vs. BYU, Sep 16, 2023		
	1 at BYU, Oct 15, 2022		

				202	3 Ga	me-l	By-Ga	ame F	Regu	ılar	Seas	on S	STA	TIS	TIC	S (A	٩rka	insas	(3)							
					TA	CKL	ES			INT	ERCI	EPT	ION	IS	(). F	UMI	В		S	Ī		MIS	SC		
DATE	OPPONENT	P/S	TK	S A	SK	YDS	TFL	YDS	QH I	NO	YDS	LG	TD	PD	FF	FR	TD '	YDS '	TK S	A	FF	FR	S	Α	W/L	SCORE
09/02	Western Caro.	Р	2	2 0	0.0	0.0	1	1	0	1	0	0	0	0	0	0	0	0	0 0	0	0	0	0	0	W	56-13
09/09	Kent St.	Р	1	0 1	0.0	0.0	0	0	0	0	0	0	0	0	0	0	0	0	0 0	0	0	0	0	0	W	28-6
09/16	BYU	Р	2	2 0	0.0	0.0	0	0	0	0	0	0	0	1	0	1	0	1	0 0	0	0	0	0	0	L	31-38
09/23	at LSU	S	8	5 3	0.0	0.0	0	0	0	0	0	0	0	0	0	0	0	0	0 0	0	0	0	0	0	L	31-34
09/29	at Texas A&M	S	6	5 1	0.0	0.0	0	0	0	0	0	0	0	1	0	0	0	0	0 0	0	0	0	0	0	L	22-34
10/06	at Ole Miss	S	4	2 2	0.0	0.0	1	1	0	0	0	0	0	0	0	0	0	0	0 0	0	0	0	0	0	L	20-27
10/13	at Alabama	S	5	4 1	0.5	3.0	0	0	0	0	0	0	0	0	0	0	0	0	0 0	0	0	0	0	0	L	21-24
10/20	Mississippi St.										DID N	TOI	PL	ΑY											L	3-7
2023 to	otals	7-4	28	20 8	0.5	3.0	2	2	0	1	0	0	0	2	0	1	0	1	0 0	0	0	0	0	0	2-6	

1 vs. South Carolina, Sep 10, 2022



2023 (REDSHIRT SOPHOMORE): Made five stops in season opener vs. Western Carolina ... Posted five tackles, including a sack for a loss of six yards, against Kent State after missing the entire first half due to a targeting call in Week 1 ... Logged seven tackles and 1.5 tackles for a loss of six yards vs. BYU ... Registered eight tackles at LSU ... Charted a team-high nine tackles (seven solo), including a tackle for a loss of one yard, vs. Texas A&M ... Had three tackles and a PBU at Ole Miss ... Did not play at Alabama due to injury ... Led Arkansas in tackles vs. Mississippi State, tying his career high with 12, including a tackle for a loss of two yards.

2022 (REDSHIRT FRESHMAN): Produced an outstanding season, earning Second-Team Freshman All-American from College Football News and The Athletic and Freshman All-SEC honors from the league's coaches ... Played in all 13 games, starting the final two games of the season, making 62 tackles along with eight tackles for loss, four sacks, one forced fumble and one fumble recovery... His eight tackles for loss ranked third on the team with his four sacks ranking fourth on the squad ... Made five tackles in season-opening win over Cincinnati (Sept. 3) ... Followed up with a career-best two tackles for loss, including a sack, as part of a five-tackle performance with a forced fumble and fumble recovery in South Carolina (Sept. 10) victory ... Picked up two more tackles in win over Missouri State (Sept. 17) ... Made one stop vs. Texas A&M (Sept. 24) and added two more vs. Alabama (Oct. 1) ... Recorded five stops at Mississippi State (Oct. 8) ... Logged three tackles, including a tackle for loss, at BYU (Oct. 15) ... Notched his second sack of the season in win at Auburn (Oct. 29) as part of a five-tackle game ... Made two tackles vs. Liberty (Nov. 5) ... Matched his career-best with two tackles for loss and set a career-high with a pair of sacks vs. LSU (Nov. 12) ... Recorded a TFL for the second straight game, making seven stops in win over Ole Miss (Nov. 19) ... Earned his first career start and made it three straight games with a tackle for loss at Missouri (Nov. 25), led the team with nine tackles ... Collected a career-high 12 tackles in AutoZone Liberty Bowl victory over Kansas (Dec. 28).

2021 (FRESHMAN): Redshirted during his first season ... Appeared in four games, seeing time against Georgia Southern (Sept. 18), against UAPB (Oct. 23), against Missouri (Nov. 26) and against Penn State (Jan. 1) in the Outback Bowl win ... Made first collegiate appearance against Georgia Southern ... Credited with his first career tackle and tackle for loss against UAPB.

HIGH SCHOOL: Rated a consensus three-star prospect by 247Sports, Rivals and ESPN ... Rated the No. 22 inside linebacker in his class ... Ranked the No. 61 player in Georgia by Rivals ... Played linebacker and running back for head coach Brad Barber at Crisp County High School ... As a senior, made 91 total tackles in 11 games and added 20.0 tackles for loss and 2.5 sacks ... Also forced one fumble and blocked one punt ... Offensively, rushed eight times for 67 yards (8.4 ypc) and a touchdown and made four grabs for 57 yards (14.3 ypc) and a touchdown ... As a junior, made 157 tackles with 10.0 tackles for loss and 4.5 sacks, leading Crisp County to an 11-4 record ... He also rushed 13 times for 113 yards (8.7 ypc) and three touchdowns and also made 10 catches for 112 yards (11.2 ypc) and two touchdowns ... As a sophomore, recorded 92 tackles, 12.0 tackles for loss and 6.5 sacks, while reaching the state championship game ... CHOSE ARKANSAS OVER: Nebraska, Cincinnati, Louisville, Tennessee and others.

PERSONAL: Born Nov. 4, 2002 ... Son of Velieka and Chris Paul Sr. ... Father is a United States Navy veteran ... Has six older sisters and one younger brother.

						Re	egula	ır Seas	son	Defe	nsiv	e St	atisti	cs												
							TAC	KLES				IN	ΓERC	EPT	101	IS	(0. F	UM	В		5	ST		MI	SC
DATE	TEAM	GP	GS	TK	S	Α	TFL	YDS :	SK	YDS	QH	NO	YDS	LG	TD	PD	FF	FR	TD	YDS	TK	S	A F	F FF	S	Α
2021	Arkansas	5	0	1	0	1	0	0 0	0.0	0.0	0	0	0	0	0	0	0	0	0	0	0	0	0	0 0	0	0
2022	Arkansas	13	2	62	38	24	8	8 4	1.0	31.0	3	0	0	0	0	0	1	1	0	0	0	0	0	0 0	0	0
2023	Arkansas	6	4	49	20	29	2	4 1	1.0	6.0	0	0	0	0	0	1	0	0	0	0	0	0	0	0 (0 (0
Totals		24	6	112	58	54	10	13 5	5.0	37.0	3	0	0	0	0	1	1	1	0	0	0	0	0	0 0	0	0

	SINCLECAN	IE HICHO: DEEENGIVE	
	SINGLE-GAIV	IE HIGHS: DEFENSIVE	
Total Tackles	9 at Texas A&M, Sep 29, 2023	Forced Fumbles	1 vs. South Carolina, Sep 10, 2022
	8 at LSU, Sep 23, 2023	Fumble Recoveries	1 vs. South Carolina, Sep 10, 2022
	7 vs. BYU, Sep 16, 2023	Tackles For Loss	2 vs. LSU, Nov 12, 2022
	7 vs. Ole Miss, Nov 19, 2022		2 vs. South Carolina, Sep 10, 2022
	5 vs. Kent St., Sep 09, 2023		1 at Texas A&M, Sep 29, 2023
	5 more at 5.		1 vs. BYU, Sep 16, 2023
Solo Tackles	7 at Texas A&M, Sep 29, 2023		3 more at 1.
	5 vs. Ole Miss, Nov 19, 2022		
	5 vs. South Carolina, Sep 10, 2022		
	4 at Auburn, Oct 29, 2022		
	3 at LSU, Sep 23, 2023		
	4 more at 3.		
Sacks	2.0 vs. LSU, Nov 12, 2022		
	1.0 vs. Kent St., Sep 09, 2023		
	1.0 at Auburn, Oct 29, 2022		
	1.0 vs. South Carolina, Sep 10, 2022		
Passes Defensed	1 at Ole Miss, Oct 06, 2023		

				20)23 Gai	ne-B	y-Ga	me R	egul	ar S	easo	n S	TAT	ΓIS	TIC	S (A	۱rka	nsas)							
					TA	CKLE	S			INT	ERCE	PΤ	ION	IS	(). F	UMI	В		S	Ī		MIS	SC		
DATE	OPPONENT	P/S	TK	S	A SK	YDS	TFL	YDS	1 HQ	' 0 <i>ا</i>	YDS I	_G	TD I	PD	FF	FR	TD '	YDS ⁻	TK	S A	FF	FR	S	Α	W/L	SCORE
09/02	Western Caro.	Р	5	1	4 0.0	0.0	0	0	0	0	0	0	0	0	0	0	0	0	0	0 0	0	0	0	0	W	56-13
09/09	Kent St.	Р	5	3	2 1.0	6.0	0	1	0	0	0	0	0	0	0	0	0	0	0	0 0	0	0	0	0	W	28-6
09/16	BYU	S	7	3	4 0.0	0.0	1	1	0	0	0	0	0	0	0	0	0	0	0	0 0	0	0	0	0	L	31-38
09/23	at LSU	S	8	3	5 0.0	0.0	0	0	0	0	0	0	0	0	0	0	0	0	0	0 0	0	0	0	0	L	31-34
09/29	at Texas A&M	S	9	7	2 0.0	0.0	1	1	0	0	0	0	0	0	0	0	0	0	0	0 0	0	0	0	0	L	22-34
10/06	at Ole Miss	S	3	0	3 0.0	0.0	0	0	0	0	0	0	0	1	0	0	0	0	0	0 0	0	0	0	0	L	20-27
10/13	at Alabama								DI	DΝ	OT P	LA'	Y (IN	IJU	JRY))									L	21-24
10/20	Mississippi St.										ID N	0T	PL/	۱Y											L	3-7
2023 to	otals	6-4	37	17	20 1.0	6.0	2	3	0	0	0	0	0	1	0	0	0	0	0	0 0	0	0	0	0	2-6	



2023 (REDSHIRT JUNIOR): Started in season opening win vs. Western Carolina, totaling a team-high eight stops (four solo), including 1.5 tackles for a loss of eight yards, and broke up a pass ... Led all Razorbacks and tallied a career high 12 tackles with 2.0 tackles for a loss of eight yards and a sack vs. Kent State ... Finished with nine stops and a QB hurry vs. BYU ... Compiled 13 stops, including a 0.5 sack, at LSU ... Tallied his fourth career game with double-digit tackles and third of the season at LSU ... Recorded five tackles and a PBU vs. Texas A&M ... Totaled 11 stops (5 solo), including a tackle for loss, at Ole Miss ... Also recorded a career high three QB hurries against the Rebels ... Has registered 10+ tackles in five of seven games this season ... Posted his sixth career double-digit tackles performance after racking up 10 tackles, including a 0.5 tackle for a loss of three yards, at Alabama ... Carded five tackles vs. Mississippi State ...Ranks third in the SEC in total tackles this season (74).

At Cincinnati

2022 (REDSHIRT SOPHOMORE): Breakout redshirt season for the Bearcats ... Third on the team with 70 total tackles and second with 6.5 tackles for loss to go along with two sacks... Appeared in all 13 games, rotating with the first team at linebacker ... Filed a half-tackle for loss in each of first three games ... Opened the season with seven stops (five solo) and a half-tackle for loss at Arkansas (Sept. 3) ... Recorded nine tackles, a half-tackle for a loss of one yard and a quarterback hurry vs. Kennesaw State (Sept. 10) ... Made three stops and a half-tackle for loss vs. Indiana (Sept. 24) ... Had seven tackles (three solo) and two sacks for a loss of 17 yards at SMU (Oct. 22) Tallied five tackles against Navy (Nov. 5) and six stops against ECU (Nov. 11) ... Made six tackles, including two tackles for a loss of two yards, at Temple (Nov. 19) ... Notched a career high 11 tackles against Tulane (Nov. 25) ... Capped season with eight tackles and one tackle for a loss of a yard against Louisville (Dec. 17) in the Wasabi Fenway Bowl.

2021 (REDSHIRT FRESHMAN): Appeared in 12 games with one start ... Tallied 23 tackles (nine solo), a half-sack and a quarterback hurry on the year ... Compiled two tackles in back-to-back games against Miami (Sept. 4) and Murray State (Sept. 11) to open the season ... Made a solo stop vs. Indiana (Sept. 18) ... Had career-high seven stops against UCF (Oct. 16) ... In first career career start against Tulane (Oct. 30), had four tackles and a half-sack ... Finished with three stops against Houston (Dec. 4) in the AAC Championship... Appeared in College Football Playoff Semifinals against No. 1 Alabama (Dec. 31) at the 86th Goodyear Cotton Bowl Classic.

2020 (FRESHMAN): Redshirt season ... Saw action in four games as a true freshman ... Made his collegiate debut against Austin Peay (Sept. 19) ... Totaled two tackles, with one stop apiece against Austin Peay and USF (Oct. 3).

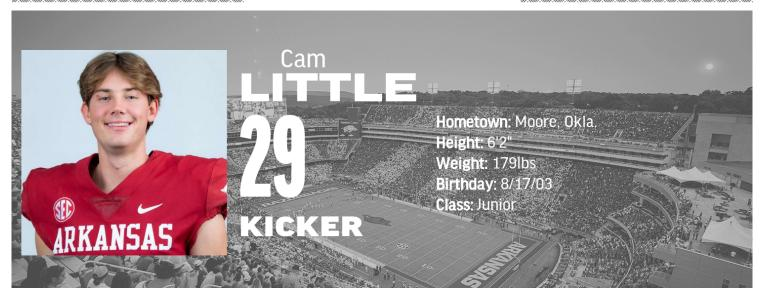
HIGH SCHOOL: Four-star recruit out of Cincinnati's Princeton High School ... Ranked as the No. 5 recruit in Ohio by 247sports.com and the No. 22 outside linebacker nationally ... Had 73 tackles, including 46 solo, as a senior ... Finished with 6.5 sacks, one forced fumble, one fumble recovery and one interception during 2019 season ... Chose Cincinnati over Michigan State, Tennessee, Kentucky, LSU, Maryland and Louisville.

						Re	gular	Seas	on I	Defen	sive	Sta	tistic	S												
							TAC	KLES				IN	TERC	EPT	ION	S	(). F	UMI	В		S	T		MI	SC
DATE	TEAM	GP	GS	TK	S	Α	TFL	YDS	SK	YDS	QH	NO	YDS	LG	TD	PD	FF	FR	TD '	YDS	TK	S A	\ FF	FR	S	Α
2020	Cincinnati	0	0	2	0	2	0	0	0.0	0.0	0	0	0	0	0	0	0	0	0	0	0	0 (0 (0	0	0
2021	Cincinnati	9	0	23	9	14	0	0	0.5	3.0	1	0	0	0	0	0	0	0	0	0	0	0 (0 (0	0	0
2022	Cincinnati	13	0	70	25	45	4	6	2.0	17.0	1	0	0	0	0	0	0	0	0	0	0	0 (0 (0	0	0
2023	Arkansas	7	7	74	31	43	4	6	3.5	15.0	4	0	0	0	0	2	0	0	0	0	0	0 (0 (0	0	0
Totals		29	7	169	65	104	8	13.5	6.0	35.0	6	0	0	0	0	2	0	0	0	0	0	0 (0 (0	0	0

		SINGLE-GAME HIGHS: DEFENSIVE	
Total Tackles	13 at LSU, Sep 23, 2023	Passes Defensed	1 at Texas A&M, Sep 29, 2023
	12 vs. Kent St., Sep 09, 2023		1 vs. Western Caro., Sep 02, 2023
	11 at Ole Miss, Oct 06, 2023	Tackles For Loss	2 at SMU, Oct 22, 2022
	10 at Alabama, Oct 13, 2023		1 at Ole Miss, Oct 06, 2023
	10 vs. BYU, Sep 16, 2023		1 vs. BYU, Sep 16, 2023
Solo Tackles	7 vs. BYU, Sep 16, 2023		1 vs. Kent St., Sep 09, 2023
	6 at Alabama, Oct 13, 2023		2 more at 1.
	5 at Ole Miss, Oct 06, 2023		
	5 at Arkansas, Sep 03, 2022		
	4 at Texas A&M, Sep 29, 2023		
	1 more at 4.		
Sacks	2.0 at SMU, Oct 22, 2022		
	1.5 vs. Kent St., Sep 09, 2023		
	1.0 vs. BYU, Sep 16, 2023		
	0.5 at Alabama, Oct 13, 2023		
	0.5 at LSU, Sep 23, 2023		
	1 more at 0.5.		

2023 Game-By-Game Regular Season STATISTICS (Arkansas)																										
					TA	CKL	ES			INT	ERCI	EPT	ION	IS	(). F	UMB	}		S	Ī		MI:	SC		
DATE	OPPONENT	P/S	TK	S	A SK	YDS	TFL	YDS	QH	NO \	/DS	LG	TD I	PD	FF	FR	TD Y	DS	ΤK	S A	FF	FR	S	Α	W/L	SCORE
09/02	Western Caro.	S	8	4	4 0.0	0.0	1	1	0	0	0	0	0	1	0	0	0	0	0	0 0	0	0	0	0	W	56-13
09/09	Kent St.	S	12	3	9 1.5	8.0	1	2	0	0	0	0	0	0	0	0	0	0	0	0 0	0	0	0	0	W	28-6
09/16	BYU	S	10	7	3 1.0	3.0	1	1	1	0	0	0	0	0	0	0	0	0	0	0 0	0	0	0	0	L	31-38
09/23	at LSU	S	13	2	11 0.5	1.0	0	0	0	0	0	0	0	0	0	0	0	0	0	0 0	0	0	0	0	L	31-34
09/29	at Texas A&M	S	5	4	1 0.0	0.0	0	0	0	0	0	0	0	1	0	0	0	0	0	0 0	0	0	0	0	L	22-34
10/06	at Ole Miss	S	11	5	6 0.0	0.0	1	1	3	0	0	0	0	0	0	0	0	0	0	0 0	0	0	0	0	L	20-27
10/13	at Alabama	S	10	6	4 0.5	3.0	0	0	0	0	0	0	0	0	0	0	0	0	0	0 0	0	0	0	0	L	21-24
10/20	Mississippi St.									D	ID N	OT	PLA	Υ											L	3-7
2023 to	otals	7-7	69	31	38 3.5	15.0	4	6	4	0	0	0	0	2	0	0	0	0	0	0 0	0	0	0	0	2-6	





2023 Wuerffel Trophy Watch List

2023 Preseason Fourth-Team All-SEC (Athlon)

2023 Preseason Fourth-Team All-SEC (Phil Steele)

2022 Preseason Third-Team All-SEC (Phil Steele)

2022 SEC Community Service Team

2022 Fall SEC Academic Honor Roll

2021 Freshman All-American (PFF, FWAA, The Athletic)

2021 SEC All-Freshman Team (Coaches)

2021 First-Year SEC Academic Honor Roll

2023 (JUNIOR): Went 8-for-8 on PATs vs. Western Carolina ... Assumed primary kickoff duties vs. the Catamounts ... 4-for-4 on PATs vs. Kent State ... For his career, Little has connected on 42-of-50 field goals (84 percent) ... His career field goal percentage (84 percent) ranks first in Arkansas history (min. 20 field goals) ... Made a season high three field goals at LSU ... Connected on a 40-yard field goal at LSU ... Tied season high in field goals made after connecting on three field goals vs. Texas A&M ... After connecting on a pair of field goals from 52 and 50 yards out vs. Texas A&M, he became the first Arkansas player to make two field goals of 50+ yards in a single game since Steve Little did vs. Oklahoma State in 1976 (53 & 57) ... Hit a 52-yard field goal vs. Texas A&M ... Kicked a career-long 56-yard field goal at Ole Miss, which is the longest by a Razorback kicker since K Kendall Trainor's 58-yard make vs. Miami in 1988 ... His 56-yard field goal is the seventh-longest field goal in program history ... Is a perfect 17-of-17 (100%) from inside 30 yards in his career ... For his career, Little is 6-of-7 (85.7%) on field goals over 50 yards ... With his 55-yard field goal in the first quarter at Alabama, he is 4-for-4 on 50+ yard field goal attempts this season ... Little finished 2-for-2 against the Crimson Tide, drilling field goals from 55 and 49 yards out ... Improved to 18-for-18 (100%) from 20-29 yards for his career with his 24-yard field goal in the first quarter vs. Mississippi State ... Leads SEC and ties for nationally lead in field goals made from 50+ yards out this season (4).

2022 (SOPHOMORE): Backed up a Freshman-All-America campaign with another outstanding season, scoring a team-high 89 points on 50-of-50 PATs and 13-of-16 field goals ... Named to the SEC Community Service Team for his work with Down Syndrome Connection of Northwest Arkansas, donating money for all of his made field goals ... He was featured on Good Morning America for his work with the organization ... His 50 PAT attempts rank seventh in a single season in school history with his 50 made PATs matching Bill McClard for sixth on the single season all-time list ... His 89 points cracked the single season Top 10, ranking 10th in school history ... He has already moved into the career Top 10 in PAT attempts (96 – 8th), PATs made (96 – 8th) and points (195 – T-10th) ... Connected on a 32-yard field goal in the third quarter of season-opening win over Cincinnati (Sept. 3) ... Capped a 14-play drive a field goal in third quarter of win over Missouri State (Sept. 17) ... Made a pair of field goals for the first time of 2022 season, booting kicks of 22 and 34 yards vs. Alabama (Oct. 1) ... Matched his career-best with a 51-yard field goal at Mississippi State (Oct. 8) ... Made his fourth straight field goal with a 34-yarder in win at BYU (Oct. 15) ... Matched his season-best with a pair of field goals in victory at Auburn (Oct. 29), connecting from 27 and 37 yards ... Kicked his second 50-yard field goal of the season with a 50-yarder vs. Liberty (Nov. 5) ... Extended his streak to eight straight made field goals with a 28-yard boot vs. LSU (Nov. 12) ... Made two field goals in a game for the third time during the season,

connecting from 46 yards and 20 yards at Missouri (Nov. 25) ... Nailed his final field goal attempt of the season with a 37-yarder in AutoZone Liberty Bowl win over Kansas (Dec. 28).

2021 (FRESHMAN): Enjoyed a stellar freshman campaign, earning Freshman All-America honors from the FWAA, Pro Football Focus and The Athletic while also being named to the SEC All-Freshman Team ... Filed Lou Groza Award Star of the Week after making four field goals against Mississippi State ... Collected two SEC Freshman of the Week honors, one for his performance against Texas and the other for his outing against Mississippi State ... Earned SEC Special Teams Player of the Week for his game-winning field goal in overtime at LSU ... Logged five games with multiple field goals ... Appeared in all 13 games connecting on 20 of his 24 field goal attempts, the third-most makes in a single season by a Razorback kicker ... Drilled all 46 of his point after attempts to match the seventh-most in a single-season in program history and most since 2015 Charted the fifth-best single season field goal percentage (83.3 percent) in school history and the best by an Arkansas kicker since 2013 ... Hit his first career collegiate field goal in the season opener against Rice (Sept. 4) ... Earned SEC Freshman of the Week after nailing a career-best four field goals (4-for-4) against Texas (Sept. 11) ... Totaled nine points after hitting a 25-yard field goal and going 4-for-4 on PATs against Georgia Southern (Sept. 18) ... Made both field goals, including a 46-yarder, while adding two made PATs against Texas A&M (Sept. 25) ... Converted on all six PATs and connected on a 31-yard field goal against Ole Miss (Oct. 9) ... Contributed five points against Auburn (Oct. 16) thanks to a pair of PATs and a 44-yard field goal ... Secured second SEC Freshman of the Week honor after being responsible for 11 of the Hogs' 31 points against Mississippi State (Nov. 6), hitting field goals from 46, 48 and a career-long 51 yards away ... Named SEC Special Teams Player of the Week after kicking a 37-yard game-winning field goal in overtime at LSU (Nov. 13) and finishing the game with 10 points thanks to three made field goals from 48, 27 and 37 yards and a made PAT ... Made all five PATs vs. Alabama (Nov. 20) ... Registered 10 points against Missouri (Nov. 26) after notching two made field goals and all four PATs ... Called on for one field goal from 36 yards to go with three made PATs against Penn State (Jan. 1) in Outback Bowl win.

HIGH SCHOOL: According to Kohl's Kicking, rated a five-star punter and kicker and is the No. 2 kicker and No. 5 punter in his class ... Consensus three-star prospect by 247Sports, Rivals and ESPN ... Ranked as the No. 1 kicker in his class by 247Sports ... Handled place kicking, kickoff and punting duties for head coach Josh Norman at Southmoore High School ... As a senior was named Central Oklahoma Athletic Conference Special Teams Player of the Year ... Selected an Adidas All-American and named to the Under Armour All-American Game roster ... USA Today Preseason Second Team All-American ... As a junior was named to the Tulsa World All-State Second Team and Oklahoman Big All-City Second Team ... Was also named Central Oklahoma Athletic Conference Special Teams Player of the Year and Oklahoman All-State Honorable Mention ... As a senior, made 6-of-10 field goals with a long of 49 yards and made 24-of-24 point after tries ... Punted 41 times, placing nine inside the 20-yard line ... CHOSE ARKANSAS OVER: Colorado, Oklahoma State, Nevada, Air Force, Navy, Army and others.

PERSONAL: Born August 17, 2003 ... Son of Ronda and Todd Little.

				Regula	ır Season Ki	icking Sta	tistics				
DATE	TEAM	GP	FGM	FGA	PCT.	LG	ХP	XPA	PCT.	BLK	PTS
2021	Arkansas	13	20	24	83.3	51	46	46	100.0	0	106
2022	Arkansas	13	13	16	81.3	51	50	50	100.0	0	89
2023	Arkansas	7	12	13	92.3	56	22	22	100.0	0	58
Totals		33	45	53	84.9	56	118	118	100.0	0	253

			Reg	ular Seasor	FIELD-GO	AL ACCURA	CY Statistic	es			
DATE	TEAM	1-19	PCT.	20-29	PCT.	30-39	PCT.	40-49	PCT.	50+	PCT.
2021	Arkansas	0-0	0.0	7-7	100.0	6-7	85.7	6-7	85.7	1-3	33.3
2022	Arkansas	0-0	0.0	5-5	100.0	5-5	100.0	1-3	33.3	2-3	66.7
2023	Arkansas	0-0	0.0	6-6	100.0	0-0	0.0	2-3	66.7	4-4	100.0
Totals		0-0	0.0	18-18	100.0	11-12	91.7	9-13	69.2	7-10	70.0

	SINGLE-GAME	HIGHS: KICKER	
Field Goals Made	4 vs. Texas, Sep 11, 2021	Points	16 vs. Texas, Sep 11, 2021
	3 at Texas A&M, Sep 29, 2023		11 at LSU, Sep 23, 2023
	3 at LSU, Sep 23, 2023		11 at Auburn, Oct 29, 2022
	3 at LSU, Nov 13, 2021 1 more at 3.		11 vs. Mississippi St., Nov 06, 2021
Field Goal Attempts	4 vs. Mississippi St., Nov 06, 2021 4 vs. Texas, Sep 11, 2021		10 at Texas A&M, Sep 29, 2023
	3 at Texas A&M, Sep 29, 2023		3 more at 10.
	3 at LSU, Sep 23, 2023	Kickoff Average	65.0 at Alabama, Oct 13, 2023
	1 more at 3.		65.0 at Ole Miss, Oct 06, 2023
Longest Field Goals Mad	de 56 at Ole Miss, Oct 06, 2023		65.0 at Texas A&M, Sep 29, 2023
	55 at Alabama, Oct 13, 2023 52 at Texas A&M, Sep 29, 2023		3 more at 65.0.
	51 at Mississippi St., Oct 08, 2022	Extra Point Attempt Percentage	e 100.0 vs. Western Caro., Sep 02, 2023
	51 vs. Mississippi St., Nov 06, 2021		100.0 vs. Ole Miss, Nov 19,
PATs Made	8 vs. Western Caro., Sep 02, 2023		2022
	7 at BYU, Oct 15, 2022 6 vs. Ole Miss, Nov 19, 2022		100.0 at Auburn, Oct 29, 20228 more at 100.0.
	6 vs. South Carolina, Sep 10, 2022	Field Goal Percentage	100.0 vs. Texas, Sep 11, 2021
	6 vs. ArkPine Bluff, Oct 23, 2021 2 more at 6.	Held Goal Felcentage	75.0 vs. Mississippi St., Nov 06, 2021
PAT Attempts	8 vs. Western Caro., Sep 02, 2023	Touchbacks	7 at LSU, Sep 23, 2023
	7 at BYU, Oct 15, 2022	Touchbacks	5 at Alabama, Oct 13, 2023
	6 vs. Ole Miss, Nov 19, 2022		5 at Ole Miss, Oct 06, 2023
	6 vs. South Carolina, Sep 10, 2022		5 at Texas A&M, Sep 29, 2023
	6 vs. ArkPine Bluff, Oct 23, 2021		2 more at 5.
	2 more at 6.		

				ame-By-G F IELD GO	ame Regul ALS	ar Seas	on STAT		rkansas) RA POINTS	;			
DATE	OPPONENT		FGM	FGA	PCT	LG	ΧP	XPA	PCT	BLK	PTS V	V/L	SCORE
09/02	Western Caro.	Р	0	0	0.0	0	8	8	100.0	0	8	W	56-13
09/09	Kent St.	Р	0	0	0.0	0	4	4	100.0	0	4	W	28-6
09/16	BYU	Р	1	2	50.0	26	4	4	100.0	0	7	L	31-38
09/23	at LSU	Р	3	3	100.0	40	2	2	100.0	0	11	L	31-34
09/29	at Texas A&M	Р	3	3	100.0	52	1	1	100.0	0	10	L	22-34
10/06	at Ole Miss	Р	2	2	100.0	56	2	2	100.0	0	8	L	20-27
10/13	at Alabama	Р	2	2	100.0	55	1	1	100.0	0	7	L	21-24
10/20	Mississippi St.					DID N	OT PLA	Υ				L	3-7
2023 to	otals	7	11	12	91.7	56	22	22	100.0	0	55 2	2-6	

ARKANSASRAZORBACKS.COM



2023 (JUNIOR): Registered four tackles (two solo), including 1.5 tackles for a loss of 12 yards in season opener vs. Western Carolina ... Had two stops, including 1.5 sacks for a loss of 17 yards vs. Kent State ... Registered 1.5 sacks and a career high 3.5 tackles for loss vs. BYU ... Finished with five tackles (four solo) against the Cougars ... Made one tackle at LSU. ... Tallied three tackles, including a tackle for a loss of a yard, vs. Texas A&M ... Had five stops and a QB hurry at Ole Miss ... Set career highs in tackles (11), tackles for loss (3.5) and sacks (3.5) at Alabama for his first career game with 10+ tackles ... Jackson's 3.5 sacks are the most sacks by a Razorback defender against Alabama since Antwain Robinson finished with 2.5 sacks against Alabama in 2006 ... Only SEC player with 3.5 sacks in a single game this season ... Had four tackles, a PBU and QB hurry vs. Mississippi State.

2022 (SOPHOMORE): Played in all 13 games, starting seven, while collecting 23 total tackles with three sacks, 3.5 tackles for loss and one forced fumble ... Three sacks ranked fifth on the team and ranks third among returners ... Made his Arkansas debut with a five-tackle game with a half sack in win over Cincinnati (Sept. 3) ... Recorded a sack as part of three-tackle performance in win vs. Missouri State (Sept. 17) ... Made it two games in a row with a sack with one vs. Texas A&M (Sept. 24), made three total tackles and forced a fumble ... Logged a pair of stops vs. Alabama (Oct. 1) ... Made three tackles at Mississippi State (Oct. 8) ... Blocked a field goal attempt at Auburn (Oct. 29) ... Chipped in three tackles vs. Liberty (Nov. 5) ... Made one stop vs. LSU (Nov. 12), including a half sack ... Made two tackles, including a half tackle for loss, in AutoZone Liberty Bowl victory over Kansas (Dec. 28).

At LSU

2021 (FRESHMAN): Played in five games, seeing all his action on special teams ... Did not record any statistics ... Joined the program as an early enrollee, graduating from high school in December and enrolling at LSU in January 2021.

HIGH SCHOOL: Consensus four-star prospect by 247Sports, Rivals and ESPN ... Rated the No. 7 defensive lineman nationally and the No. 19 prospect in the state of Texas by 247Sports ... Ranked the nation's No. 76 prospect in the class of 2021 by ESPN ... Played on the defensive line for head coach Josh Gibson at Pleasant Grove High School ... Racked up over 45 sacks in his high school career, including 17.0 in 2019 as a junior... As a junior, named the Texas Sports Writers Association 4A Defensive Player of the Year, MaxPreps First-Team All-American as he helped Pleasant Grove to a Texas 4A D-II state championship ... As a sophomore, unanimous first team all-district selection ... As a freshman, was named Texas District 7-4A-II Defensive Newcomer of the Year and helped Pleasant Grove to a state championship ... Sports Illustrated All-American candidate ... CHOSE LSU OVER: Alabama, Arizona, Arkansas, Baylor, Florida State, Tennessee and others.

PERSONAL: Son of Katie Peek and Larry Jackson ... Has two brothers, Lance Jackson and Bronx Peek, and one sister, Kensington Peek ... Born January 2, 2003.

						R	legul	ar Se	aso	n Def	ensi	ve St	atisti	cs													
							TA	CKLE	S			IN ⁻	ΓERC	EPT	101	IS		0. F	UM	В		,	ST			MIS	SC
DATE	TEAM	GP	GS ⁻	TK	S	Α	TFL	YDS	SK	YDS	QH	NO	YDS	LG	TD	PD	FF	FR	TD	YDS	TK	S	ΑI	FF	FR	S	Α
2021	LSU	6	0	0	0	0	0	0	0.0	0.0	0	0	0	0	0	0	0	0	0	0	0	0	0	0	0	0	0
2022	Arkansas	13	7 :	23	9	14	1	3	3.0	23.0	2	0	0	0	0	1	1	0	0	0	0	0	0	0	0	0	0
2023	Arkansas	7	7 :	34	19	15	9	10	5.5	48.0	2	0	0	0	0	1	0	0	0	0	0	0	0	0	0	0	0
Totals		26	14	57	28	29	10	14	8.5	71.0	4	0	0	0	0	2	1	0	0	0	0	0	0	0	0	0	0

SINGLE-GAME HIGHS: DEFENSIVE

Total Tackles	11 at Alabama, Oct 13, 2023	Passes Defensed
	5 at Ole Miss, Oct 06, 2023	Forced Fumbles
	5 vs. Cincinnati, Sep 03, 2022	Tackles For Loss
	4 vs. BYU, Sep 16, 2023	
	4 vs. Western Caro., Sep 02, 2023	
	1 more at 4.	
Solo Tackles	7 at Alabama, Oct 13, 2023	
	4 vs. BYU, Sep 16, 2023	
	2 at Texas A&M, Sep 29, 2023	
	2 vs. Western Caro., Sep 02, 2023	

2 at Texas A&M, Sep 24, 2022

3.5 at Alabama, Oct 13, 20231.0 vs. BYU, Sep 16, 20231.0 vs. Kent St., Sep 09, 20231.0 at Texas A&M, Sep 24, 2022

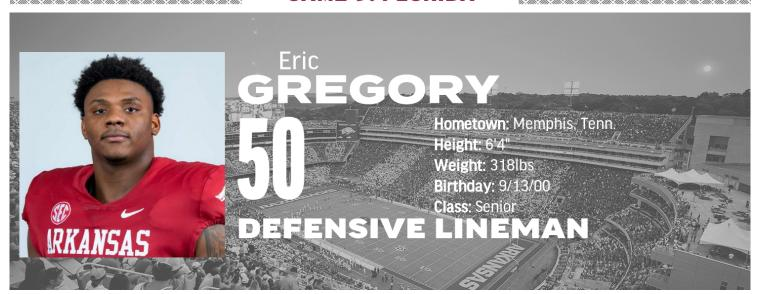
...2 more at 2.

...1 more at 1.0.

Sacks

1 at Mississippi St., Oct 08, 2022 1 at Texas A&M, Sep 24, 2022 3 at Alabama, Oct 13, 2023 3 vs. BYU, Sep 16, 2023 1 at Texas A&M, Sep 29, 2023 1 vs. Kent St., Sep 09, 2023 ...2 more at 1.

				20)23 Ga	me-B	v-Ga	me R	eau	ar Se	easo	n S	TAT	TIST	TICS	S (A	rkan	sas)							
						CKLE	•		- 3 -	INT							UMB			S	T		MI	sc		
DATE	OPPONENT	P/S	TK	S	A SK	YDS	TFL	YDS	QH	NO Y	DS I	LG	TD I	PD	FF	FR	TD Y	DS ⁻	ΓK :	S A	FF	FR	S	Α	W/L	SCORE
09/02	Western Caro.	S	4	2	2 0.0	0.0	1	1	0	0	0	0	0	0	0	0	0	0	0	0 0	0	0	0	0	W	56-13
09/09	Kent St.	S	2	1	1 1.0	15.0	1	1	0	0	0	0	0	0	0	0	0	0	0	0 0	0	0	0	0	W	28-6
09/16	BYU	S	4	4	0 1.0	9.0	3	3	0	0	0	0	0	0	0	0	0	0	0	0 0	0	0	0	0	L	31-38
09/23	at LSU	S	1	0	1 0.0	0.0	0	0	0	0	0	0	0	0	0	0	0	0	0	0 0	0	0	0	0	L	31-34
09/29	at Texas A&M	S	3	2	1 0.0	0.0	1	1	0	0	0	0	0	0	0	0	0	0	0	0 0	0	0	0	0	L	22-34
10/06	at Ole Miss	S	5	1	4 0.0	0.0	0	0	1	0	0	0	0	0	0	0	0	0	0	0 0	0	0	0	0	L	20-27
10/13	at Alabama	S	11	7	4 3.5	24.0	3	3	0	0	0	0	0	0	0	0	0	0	0	0 0	0	0	0	0	L	21-24
10/20	Mississippi St.									D	ID N	OT	PLA	·Υ											L	3-7
2023 to	otals	7-7	30	17	13 5.5	48.0	9	10	1	0	0	0	0	0	0	0	0	0	0	0 0	0	0	0	0	2-6	



2021, 2022 Fall SEC Academic Honor Roll

2023 (REDSHIRT SENIOR): Registered two tackles at LSU ... Finished with three tackles, including a tackle for a loss of a yard, and a QB hurry vs. Texas A&M ... Had two tackles, a PBU and a QB hurry ... Posted one tackle at Alabama.

2022 (REDSHIRT JUNIOR): Started a career-best nine games, playing in all 13 and recording 19 tackles, including four tackles for loss and two sacks ... Earned the start in the season opening win vs. Cincinnati (Sept. 3), recording two quarterback hurries ... Made one tackle in win over South Carolina (Sept. 10) ... Picked up his first sack and two tackles for loss of the season as part of a three-tackle performance vs. Texas A&M (Sept. 24) ... Made three stops vs. Alabama (Oct. 1) ... Registered two tackles and a QB hurry in win at BYU (Oct. 15) ... Had a half tackle for loss as part of a three-tackle game vs. Liberty (Nov. 5) ... Logged his second sack of the season against LSU (Nov. 12) ... Made three tackles, including a half tackle for loss, in win over Ole Miss (Nov. 19) ... Recorded three solo stops at Missouri (Nov. 25).

2021 (REDSHIRT SOPHOMORE): Played in all 13 games with three starts ... Recorded 27 tackles with 4.0 tackles for loss ... Posted one sack and three QB hurries ... Carded one pass breakup on the year ... Notched three assisted tackles, including 0.5 tackles for loss, in season opener against Rice (Sept. 4) ... Made two tackles against Texas (Sept. 11) ... Charted a solo stop against Georgia Southern (Sept. 18) ... Turned in a three-tackle effort at Georgia (Oct. 2) ... Totaled three tackles for the second straight week at Ole Miss (Oct. 9) ... Made first start of the season against Auburn (Oct. 16), carding three total tackles for the third consecutive week along with a pass breakup ... Finished with two assisted stops in the win over UAPB (Oct. 23) ... Registered one tackle against Mississippi State (Nov. 6) ... Made second start of the season at LSU (Nov. 13) and recorded a season-high four total tackles ... Accounted for two tackles for loss at Alabama (Nov. 20) ... Accumulated three tackles, including 1.5 tackles for loss, against Penn State (Jan. 1) in Outback Bowl win.

2020 (REDSHIRT FRESHMAN): Played in nine games and made seven starts at defensive end ... Totaled 27 tackles and 3.0 tackles for loss ... Led the team with 2.5 sacks and also had one quarterback hurry and one interception ... Made three tackles with his first career quarterback hurry in the season opener against Georgia (Sept. 26) ... Recorded three tackles for the second straight week and tallied first sack of the year in his first career start in the win at Mississippi State (Oct. 3) ... Tallied a career-high six tackles with half-a-sack, recording a stop behind the line for the second week in a row, at Auburn (Oct. 10) ... Registered one tackle against Ole Miss (Oct. 17) and did not record any statistics at Texas A&M (Oct. 31) ... Totaled five tackles and 0.5 tackles for loss in the win over Tennessee (Nov. 7) and recorded his first career interception, picking off QB Harrison Bailey in the fourth quarter ... First interception by an Arkansas defensive lineman since JaMichael Winston in 2013 against Louisiana ... Logged four stops at Florida (Nov. 14) and sacked QB Kyle Trask for a 10-yard loss in the third quarter ... Did not play against LSU (Nov. 21) ... Started the final two games of the year, logging two tackles at Missouri (Dec. 5) and three against Alabama (Dec. 12) ... According to Pro Football Focus, saw action in 396 defensive and 42 special teams plays ... Posted highest defensive game grade of 70.8 against Tennessee ... Totaled five games with tackle grades of 70-plus, with a season-high of 77.1 against Tennessee.

2019 (FRESHMAN): Played in two games as a freshman in 2019, appearing against Auburn (Oct. 19) and Mississippi State (Nov. 2) ... Totaled 27 snaps, 25 on the defensive line, according to Pro Football Focus ... Recorded four tackles, with two coming against Auburn and two against Mississippi State.

ARKANSASRAZORBACKS.COM

HIGH SCHOOL: Four-star prospect by Rivals and ESPN ... Rated as the No. 32 strongside defensive end in the country and 38th overall player in the state of Florida by Rivals ... Three-year varsity letterwinner, playing his final high school season at IMG Academy in Bradenton, Florida ... Totaled 17 tackles, 10 solo, along with 3.5 tackles for loss, including 1.5 sacks as a senior ... Helped IMG Academy to a 7-1 record in 2018 ... Racked up 56 tackles, 16 for loss, with 12 sacks as a junior at Memphis Central High School in 2017 ... CHOSE ARKANSAS OVER: Auburn, LSU, Mississippi State, Ole Miss, South Carolina, Tennessee, Memphis and others.

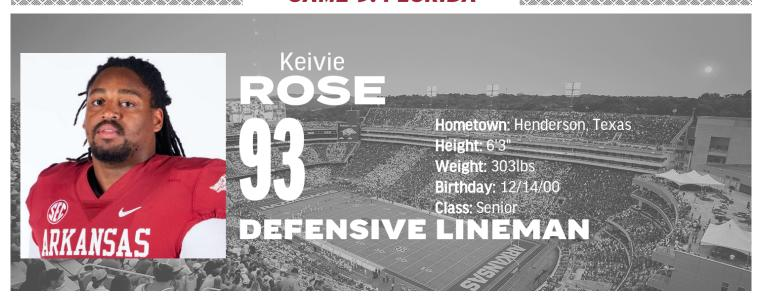
PERSONAL: Born Sept. 13, 2000 ... Son of Aneesah Wallace ... Has one sibling, Aariona.

			Regi	ular Seasc	on Compa	rison: Det	fensive -	Florida						
			1	ACKLES								1	MISC	
DATE OPP	W/L	GP/GS	TOT	SOLO	ASST	SACK	YDS.	INT	TFL	PD	QH	TD	FF	FR
11/14/ Razorbacks 20 @ Gators	L	Χ	4	2	2	1.0	10.0	0	1	0	0	0	0	0
Totals	0/1	1/1	4	2	2	1.0	10.0	0	1	0	0	0	0	0

					Regu	lar Sea	asor	Defe	ensiv	e St	atisti	cs												
					TA	CKLES	S			IN	ΓERC	EPT	ION	S		0. F	UMB			S	Т		MI	SC
DATE	TEAM	GP	GS TK	S	A TFL	YDS	SK	YDS	QH	NO	YDS	LG	TD	PD	FF	FR	TD Y	DS	TK	S A	۱ FI	FR	S	Α
2019	Arkansas	0	0 4	1	3 0	0	0.0	0.0	0	0	0	0	0	0	0	0	0	0	0	0 () (0	0	0
2020	Arkansas	0	0 27	12 1	5 2	3	2.5	21.0	1	1	0	0	0	0	0	0	0	0	0	0 () (0 (0	0
2021	Arkansas	13	3 27	7 2	20 3	4	1.0	9.0	3	0	0	0	0	1	0	0	0	0	0	0 () (0	0	0
2022	Arkansas	13	10 19	8 1	1 3	4	2.0	11.0	4	0	0	0	0	0	0	0	0	0	0	0 () (0 (0	0
2023	Arkansas	7	7 12	5	7 1	1	0.0	0.0	5	0	0	0	0	1	0	0	0	0	0	0 () (0	0	0
Totals		33	20 89	33 5	6 9	12.5	5.5	41.0	13	1	0	0	0	2	0	0	0	0	0	0 () () (0	0

		SINGLE-GAME HIGHS: DEFENSIVE	
Total Tackles	6 at Auburn, Oct 10, 2020	Passes Defensed	1 at Ole Miss, Oct 06, 2023
	4 at LSU, Nov 13, 2021 3 vs. Kent St., Sep 09, 2023	Tackles For Loss	1 vs. Auburn, Oct 16, 2021 2 at Texas A&M, Sep 24, 2022
	3 vs. Ole Miss, Nov 19, 2022 3 vs. Liberty, Nov 05, 2022		2 at Alabama, Nov 20, 2021 1 at Texas A&M, Sep 29, 2023
Cala Taaklaa	9 more at 3.		1 vs. LSU, Nov 12, 2022
Solo Tackles	4 at Auburn, Oct 10, 2020 2 at Texas A&M, Sep 29, 2023		2 more at 1.
	2 at Texas A&M, Sep 24, 2022 2 vs. Penn St., Jan 01, 2022 1 more at 2.		
Sacks	1.0 vs. LSU, Nov 12, 2022 1.0 at Texas A&M, Sep 24, 2022 1.0 at Alabama, Nov 20, 2021 1 more at 1.0.		

				,	202		ame ACKL		Same	Reg		r Seas TERC					•	Ark UM	ansas R	;)	S	Т		MI	sc		
DATE	OPPONENT	P/S	TK	S	Α				YDS	QH									- YDS 1	ΓK S						W/L	SCORE
09/02	Western Caro.	S	1	1	0	0.0	0.0	0	0	0	0	0	0	0	0	0	0	0	0	0 (0 (0	0	0	0	W	56-13
09/09	Kent St.	S	3	1	2	0.0	0.0	0	0	1	0	0	0	0	0	0	0	0	0	0 (0 (0	0	0	0	W	28-6
09/16	BYU	S	1	0	1	0.0	0.0	0	0	1	0	0	0	0	0	0	0	0	0	0 (0 (0	0	0	0	L	31-38
09/23	at LSU	S	2	0	2	0.0	0.0	0	0	1	0	0	0	0	0	0	0	0	0	0 (0 (0	0	0	0	L	31-34
09/29	at Texas A&M	S	2	2 2	0	0.0	0.0	1	1	1	0	0	0	0	0	0	0	0	0	0 (0 (0	0	0	0	L	22-34
10/06	at Ole Miss	S	2	1	1	0.0	0.0	0	0	1	0	0	0	0	1	0	0	0	0	0 (0 (0	0	0	0	L	20-27
10/13	at Alabama	S	1	0	1	0.0	0.0	0	0	0	0	0	0	0	0	0	0	0	0	0 (0 (0	0	0	0	L	21-24
10/20	Mississippi St.											DID	NO ⁻	ΓPL	_AY											L	3-7
2023 to	otals	7-7	12	5	7	0.0	0.0	1	1	5	0	0	0	0	1	0	0	0	0	0 (0 (0	0	0	0	2-6	



2022 First-Team All-Conference USA 2021 Honorable Mention All-Conference USA 2020 C-USA Commissioner's Honor Roll

2023 (REDSHIRT SENIOR): Made two stops, including 1.5 tackles for a loss of eight yards in season opener vs. Western Carolina ... Had sack for a loss of seven yards vs. the Catamounts ... Had three tackles with 0.5 tackle for a loss of six yards vs. Kent State ... Recorded a sack for a loss of eight yards at LSU ... Registered a solo stop vs. Texas A&M ... Had one tackle at Ole Miss ... Totaled one tackle against Mississippi State.

At Louisiana Tech

2022 (REDSHIRT JUNIOR): Started in all 12 games at defensive tackle ... Picked up First-Team All-Conference USA honors ... Posted 24 total tackles, including 18 solo stops, with 4.0 tackles for loss and two sacks ... Forced two fumbles ... Registered three quarterback hurries ... Tallied a quarterback hurry in back-to-back games against SFA (Sept. 10) and Clemson (Sept. 17) ... Recorded first career forced fumble vs. Rice (Oct. 22) ... Had a dominant outing vs. Middle Tennessee (Nov. 5), compiling two tackles, include one sack for a loss of seven yards, while forcing a fumble ... Made a season high four tackles and one sack vs. Charlotte (Nov. 19) ... Notched at least one tackle in 11 of 12 games ... Registered five games with multiple stops.

2021 (REDSHIRT SOPHOMORE): Started in all 12 games at defensive tackle ... Filed 25 total tackles, including 11 solo stops with 4.0 tackles for loss and a sack ... Recorded four quarterback hurries and two pass breakups ... Had a tackle in nine of 12 games ... Registered four tackles in four games ... Posted four tackles, including two tackles for loss, and a sack vs. Rice (Nov. 27).

2020 (REDSHIRT FRESHMAN): Saw action in all 10 games and made eight starts at defensive tackle ... Recorded 23 total tackles, including eight solo stops, 1.5 tackles for loss and one pass breakup ... Totaled a season high five tackles in back-to-back games at UTSA (Oct. 24) and UAB (Oct. 31) ... Registered at least one tackle in eight of 10 games.

2019 (FRESHMAN): Redshirted in his first season, playing in just one game ... Made his collegiate debut at Texas (Aug. 31).

HIGH SCHOOL: Rated a three-star prospect by 247Sports out of Henderson High School in Henderson, Texas ... Helped lead Henderson to a 9-5 record and a quarterfinal appearance in state playoffs as a senior ... Named all-district as a senior in 2018.

PERSONAL: Del'Keiveon Ke'Unta Rose ... Nickname is "Keivie" ... Son of Lakeyshia Medford ... Has two siblings, Missy and Jay ... Birthdate: Dec. 14, 2000.

					R	egul	ar Se	asor	n Defe	ensiv	e St	atistic	cs												
						TAC	CKLE	S			IN	FERC	EPT	ION	S		0. F	UMB			S	Т		MI	SC
DATE	TEAM	GP	GS TK	S	Α	TFL	YDS	SK	YDS	QH	NO	YDS	LG	TD	PD	FF	FR	TD Y	DS	TK	S A	FF	FR	S	Α
2019	Louisiana Tech	0	0 (0	0	0	0	0.0	0.0	0	0	0	0	0	0	0	0	0	0	0	0 0	0	0	0	0
2020	Louisiana Tech	2	2 22	2 6	16	0	1	0.5	1.0	0	0	0	0	0	1	0	0	0	0	0	0 0	0	0	0	0
2021	Louisiana Tech	11	11 26	11	15	3	4	1.0	1.0	4	0	0	0	0	2	0	0	0	0	0	0 0	0	0	0	0
2022	Louisiana Tech	12	12 24	18	6	4	4	2.0	11.0	3	0	0	0	0	0	2	0	0	0	0	0 0	0	0	0	0
2023	Arkansas	7	1 10	5	5	2	3	2.5	21.0	0	0	0	0	0	0	0	0	0	0	0	0 0	0	0	0	0
Totals		32	26 82	40	42	9	13.5	6.0	34.0	7	0	0	0	0	3	2	0	0	0	0	0 0	0	0	0	0

SINGLE-GAME HIGHS: DEFENSIVE

Total Tackles 5 at Old Dominion, Oct 30, 2021 Passes Defensed 1 at Old Dominion, Oct 30, 2021

> 5 vs. UAB, Oct 31, 2020 5 at UTSA, Oct 24, 2020 4 vs. Charlotte, Nov 13, 2021

...1 more at 4.

Solo Tackles 3 at UTSA, Oct 24, 2020

2 vs. Kent St., Sep 09, 2023 2 at UTSA, Nov 12, 2022 2 at FIU, Oct 28, 2022

...2 more at 2.

Sacks 1.0 at LSU, Sep 23, 2023

> 1.0 vs. Western Caro., Sep 02, 2023 1.0 vs. Middle Tenn., Nov 05, 2022 0.5 vs. Kent St., Sep 09, 2023

1 at NC State, Oct 02, 2021

1 vs. Houston Christian, Sep 26, 2020

Forced Fumbles 1 vs. Middle Tenn., Nov 05, 2022

1 vs. Rice, Oct 22, 2022

Tackles For Loss 1 at LSU, Sep 23, 2023

1 vs. Western Caro., Sep 02, 2023

1 at UTSA, Nov 12, 2022

...2 more at 1.

			2023 G T /	ame-		ame			Seas ERC I						Arka U M E)	ST			MIS	sc		
DATE	OPPONENT	P/S	TK S A SK	YDS	TFL	YDS	QH I	NO	YDS	LG [·]	TD	PD	FF	FR	TD \	YDS 1	TK S	A	FF	FR	S	Α	W/L	SCORE
09/02	Western Caro.	Р	2 1 1 1.0	7.0	1	1	0	0	0	0	0	0	0	0	0	0	0 0	0	0	0	0	0	W	56-13
09/09	Kent St.	Р	3 2 1 0.5	6.0	0	0	0	0	0	0	0	0	0	0	0	0	0 0	0	0	0	0	0	W	28-6
09/16	BYU	Р	1 0 1 0.0	0.0	0	0	0	0	0	0	0	0	0	0	0	0	0 0	0	0	0	0	0	L	31-38
09/23	at LSU	Р	1 1 0 1.0	8.0	1	1	0	0	0	0	0	0	0	0	0	0	0 0	0	0	0	0	0	L	31-34
09/29	at Texas A&M	Р	1 1 0 0.0	0.0	0	0	0	0	0	0	0	0	0	0	0	0	0 0	0	0	0	0	0	L	22-34
10/06	at Ole Miss	Р	1 0 1 0.0	0.0	0	0	0	0	0	0	0	0	0	0	0	0	0 0	0	0	0	0	0	L	20-27
10/13	at Alabama	S	0.0 0.0	0.0	0	0	0	0	0	0	0	0	0	0	0	0	0 0	0	0	0	0	0	L	21-24
10/20	Mississippi St.								DID	NOT	PL	AY.											L	3-7
2023 to	otals	7-1	9 5 4 2.5	21.0	2	3	0	0	0	0	0	0	0	0	0	0	0 0	0	0	0	0	0	2-6	

GAME 1 | | | WESTERN CAROLINA

RV/RV Arkansas (1-0).....

SCORING SUMMARY Final 1st 2nd 3rd 4th Western Carolina 3 0 7 3 13 Arkansas 21 14 56 QTR. TEAM SCORING PLAY ARK J.Wilson 65 yd pass from K.Jefferson (C.Little kick), 2-79, 00:36 ARK R.Sanders 3 yd rush (C.Little kick), 7-47, 03:26 ARK I.TeSlaa 31 yd pass from K.Jefferson (C.Little kick), 1-31, 00:07 WCU R.McCollum 34 yd FG, 8-59, 02:41 2nd ARK K.Jefferson 17 yd rush (C.Little kick), 5-32, 02:18 ARK R.Sanders 1 yd rush (C.Little kick), 8-47, 02:44 3rd WCU D.Reid 2 yd rush (R.McCollum kick), 6-53, 02:12 ARK A.Armstrong 16 yd pass from K.Jefferson (C.Little kick), 9-69, 04:39 4th D.Dozier 14 yd pass from J.Criswell (C.Little kick), 7-48, 03:51 ARK ARK B.Spence 85 yd interception return (C.Little kick), 03:36 WCU R.McCollum 33 yd FG, 13-60, 04:19

TEAM	STATISTICS	
	W. CAROLINA	ARKANSAS
FIRST DOWNS	18	21
RUSHES-YARDS (NET)		
PASSING YDS (NET)	227	274
Passes Comp-Att-Int	25-40-4	20-25-0
TOTAL OFFENSE PLAYS-YARDS	70-291	61-379
Fumble Returns-Yards	0-0	1-0
Punt Returns-Yards	2-1	2-51
Kickoff Returns-Yards	2-37	2-46
Interception Returns-Yards	0-0	4-101
Punts (Number-Avg)	5-44.4	5-49.0
Fumbles-Lost	1-1	2-0
Penalties-Yards	3-30	7-86
Possession Time	30:43	29:17
Third-Down Conversions	4-15	6-13
Fourth-Down Conversions	1-2	2-2
Red-Zone Scores-Chances	3-4	5-5
Sacks By: Number-Yards	1-13	2-11



QB KJ JEFFERSON accounted for four scores in the season-opening win over Western Carolina, throwing for three and running for one to move into second all-time on the school touchdown responsibility list with 71.

FIELD GOALS

Made

Att.

Long

September 2, 2023 | Little Rock, Ark. War Memorial Stadium | Time: Noon | Attendance: 44,397 TV: SECN+ > Eric Frede (PBP), Jordan Reid (Analyst)

IV. SECINT / EIIC FIEU	e (FDF), JC	nuan ken	u (Allaiys	l)			
WESTERN CAR RUSHING Branson Adams Markel Townsend Brody Palhegyi Desmond Reid Camury Reid Marlin Cochran TEAM Cole Gonzales Totals:	OLINA Att. 4 6 3 11 1 1 1 3 30	Gain 38 20 14 21 3 3 0 0 99	Lost 0 0 0 10 0 12 13 35	Net 38 20 14 11 3 3 -12 -13 64	TD 0 0 0 1 0 0 0 0 1 1	22 7 10 8 3 3 0 0	9.5 3.3 4.7 1.0 3.0 3.0 -12.0 -4.3 2.1
PASSING Charlie Dean Cole Gonzales Brody Palhegyi Totals:	Comp. 15 9 1 25	23 14 3 40	Int 3 1 0 4	Yds 98 118 11 227	TDs 0 0 0 0 0	24 40 11 40	Sack 0 2 0 2
RECEIVING Calvin Jones Censere Lee Corey Washington Desmond Reid Branson Adams David White Ajay Belanger De'Andre Tamarez Zion Booker Markel Townsend Camury Reid Marlin Cochran Totals:	No. 4 3 3 3 2 2 1 1 1 1 25	Yds 32 41 39 35 -4 18 15 21 13 11 6 0 227	YAC 17 4 4 31 6 9 5 3 0 14 8 6 107	TD 0 0 0 0 0 0 0 0 0 0 0 0 0 0 0 0 0 0 0	15 40 24 23 7 15 9 21 13 11 6 0 40		
PUNTING	No.	Yds	Avg.	Long	120	ТВ	
Stephen Brantley	5	222	44.4	52	2	0	
		222 Att. 2	44.4 Long 34	52 Kicks 34,33	2	0	
Stephen Brantley FIELD GOALS	5 Made	Att.	Long	Kicks	TD 2 0 0 0 0 1 0 0 3	0 Long 14 9 8 7 7 17 0 0	Avg. 2.8 5.5 5.0 4.7 2.2 0.0 -19.0 2.9
FIELD GOALS Richard McCollum ARKANSAS RUSHING Raheim Sanders AJ Green Isaiah Augustave Rashod Dubinion Dominique Johnson KJ Jefferson Jacolby Criswell TEAM	5 Made 2 Att. 15 4 4 3 3 5 1 1	Att. 2 Gain 53 22 20 15 14 24 0 0 0	Long 34 Lost 11 0 0 0 0 0 13 0	Kicks 34,33 Net 42 22 20 15 14 11 0 -19	TD 2 0 0 0 0 1 0 0 0 0	Long 14 9 8 7 7 17 0	2.8 5.5 5.0 5.0 4.7 2.2 0.0 -19.0
Stephen Brantley FIELD GOALS Richard McCollum ARKANSAS RUSHING Raheim Sanders AJ Green Isaiah Augustave Rashod Dubinion Dominique Johnson KJ Jefferson Jacolby Criswell TEAM Totals: PASSING KJ Jefferson Jacolby Criswell	5 Made 2 Att. 15 4 4 3 3 5 1 1 36 Comp. 18 2	Att. 2 Gain 53 22 20 15 14 24 0 0 148 Att. 23 2	Long 34 Lost 11 0 0 0 13 0 19 43 Int 0 0	Kicks 34,33 Net 42 22 20 15 14 11 0 -19 105 Yds 246 28	TD 2 0 0 0 0 1 0 0 3 TDs 3 1	Long 14 9 8 7 7 17 0 0 17 Long 65 14	2.8 5.5 5.0 5.0 4.7 2.2 0.0 -19.0 2.9 Sack
Stephen Brantley FIELD GOALS Richard McCollum ARKANSAS RUSHING Raheim Sanders AJ Green Isaiah Augustave Rashod Dubinion Dominique Johnson KJ Jefferson Jacolby Criswell TEAM Totals: PASSING KJ Jefferson Jacolby Criswell Totals: RECEIVING Andrew Armstrong Jaedon Wilson Isaac TeSlaa Luke Hasz Isaiah Sategna Raheim Sanders Davion Dozier Tyrone Broden Rashod Dubinion	5 Made 2 Att. 15 4 4 3 3 5 1 1 36 Comp. 18 2 20 No. 5 3 3 2 2 2 1 1 1 1	Att. 2 Gain 53 22 20 15 14 24 0 148 Att. 23 2 25 Yds 78 83 666 19 14 -4 14 3 1	Long 34 Lost 11 0 0 0 0 13 0 19 43 Int 0 0 0 YAC 12 75 10 2 5 4 0 5 5	Kicks 34,33 Net 42 22 20 15 14 11 0 -19 105 Yds 246 28 274 TD 1 1 0 0 0 0 1 0 0	TD 2 0 0 0 0 1 0 0 3 3 TDs 3 1 4 4 Long 29 65 31 14 13 0 1 14 3 1	Long 14 9 8 7 7 17 0 0 17 Long 65 14	2.8 5.5 5.0 5.0 4.7 2.2 0.0 -19.0 2.9 Sack

Kicks

GAME 2 ||| KENT STATE

Kent State (0-2) RV/RV Arkansas (2-0)

SCORING SUMMARY 1st 2nd 4th Final Kent State 3 3 0 0 6 28 Arkansas 7 QTR. TEAM SCORING PLAY KSU A.Glass 48 yd FG, 11-51, 06:52 ARK A.Grier 25 yd interception return (C.Little kick), 00:08 KSU A.Glass 38 yd FG, 10-52, 05:48 2nd ARK A.Armstrong 5 yd pass from K.Jefferson (C.Little kick), 8-75, 04:09 3rd ARK R.Dubinion 1 yd rush (C.Little kick), 12-91, 06:28 ARK A.Armstrong 9 yd pass from K.Jefferson (C.Little kick), 15-73, 07:54 4th

TEAM	STATISTICS	
FIRST DOWNS	KENT STATE	ARKANSAS
FIRST DOWNS	14	الالا 152-مار
RUSHES-YARDS (NET)PASSING YDS (NET)		176
Passes Comp-Att-Int	11-17-1	13-19-1
TOTAL OFFENSE PLAYS-YARDS	200	308
Fumble Returns-Yards		
Punt Returns-Yards	0-0	1-8
Punt Returns-YardsKickoff Returns-Yards	0-0	1-17
Interception Returns-Yards	0-0	1-25
Punts (Number-Ava)	5-36.4	3-44.7
Fumbles-Lost	0-0	1-0
Penalties-Yards	5-39	4-34
Possession Time	27:44	32:16
Third-Down Conversions	4-12	9-14
Fourth-Down Conversions	0-1	1-2
Red-Zone Scores-Chances	1-2	3-3
Sacks By: Number-Yards	2-15	7-50



LB JAHEIM THOMAS stuffed the stat sheet in the home opener with a career-high 12 tackles and 1.5 sacks as part of the Razorbacks' seven sacks in the win.

September 9, 2023 | Fayetteville, Ark.

Donald W. Reynolds Razorback Stadium | Time: 3 p.m. | Attendance: 73,173 TV: SECN > Dave Neal (PBP), Derek Mason (Analyst), Taylor Davis (Sideline)

KENT STATE

KENT STATE							
RUSHING	Att.	Gain	Lost	Net	TD	Long	Avg.
Gavin Garcia	18	73	5	68	0	15	3.8
Xavier Williams	2	3	0	3	0	3	1.5
Jaylen Thomas	5	5	4	1	0	4	0.2
Michael Alaimo	11	4	50	-46	0	2	-4.2
Totals:	36	85	59	26	0	15	0.7
PASSING	Comp.	Att.	Int	Yds	TDs	Long	Sack
Michael Alaimo	11	17	1	174	0	36	7
RECEIVING	No.	Yds	YAC	TD	Long		
Trell Harris	4	78	28	0	36		
Justin Holmes	4	49	39	0	13		
Luke Floriea	2	14	4	0	8		
	1		-	_			
Chrishon McCray	•	33	28	0	33		
Totals:	11	174	99	0	36		
PUNTING	No.	Yds	Avg.	Long	120	ТВ	
Josh Smith	5	182	36.4	41	2	0	
FIELD GOALS	Made	Att.	Long	Kicks			
Andrew Glass	2	2	48	48,38			
ARKANSAS							
RUSHING	Att.	Gain	Lost	Net	TD	Long	Avg.
AJ Green	15	84	2	82	0	23	5.5
KJ Jefferson	13	63	15	48	0	18	3.7
Rashod Dubinion	10	36	2	34	1	9	3.4
Dominique Johnson	7	15	7	8	0	4	1.1
Totals:	45	198	26	172	1	23	3.8
PASSING	Comp.	Att.	Int	Yds	TDs	Long	Sack
KJ Jefferson	13	19	0	136	2	36	2
RECEIVING	No.	Yds	YAC	TD	Long		
Andrew Armstrong	4	21	13	2	9		
Isaac TeSlaa	3	51	10	0	36		
Luke Hasz	3	26	7	0	10		
Jaedon Wilson	2	31	9	0	31		
AJ Green	1	7	13	0	7		
Totals:	13	136	52	2	36		
PUNTING	No.	Yds	Avg.	Long	120	TB	
Max Fletcher	3	134	44.7	47	1	0	
FIELD GOALS	Made	Att.	Long	Kicks			

GAME 3 ||| BYU

BYU (3-0)	38
RV/RV Arkansas (2-1)	31

	-			MARY		
		1st	2nd	3rd	4th	Final
BYU		14	7	10	7	38
Arkar	ısas	14	10	7	0	31
QTR.	TEAM	SCORING PLAY				
1st	ARK	A.Green 55 yd rush (C.	Little kick), 4	-75, 01:39		
	ARK	I.Sategna 88 yd punt i	eturn (C.Littl	e kick), 01:48		
	BYU	D.Smith 37 yd pass fro	m P.Kingstor	ı (#44 W.Ferri	in kick), 2-53	, 00:52
	BYU	L.Martin 45 yd rush (V	/.Ferrin kick),	1-45, 00:10		
2nd	BYU	L.Martin 1 yd rush (W.F	errin kick), 10	0-70, 03:20		
	ARK	L.Hasz 19 yd pass fron	n K.Jefferson	(C.Little kick), 10-70, 05:3	32
	ARK	C.Little 26 yd FG, 5-36,	01:34			
3rd	ARK	A.Green 7 yd rush (C.L	ittle kick), 4-	53, 01:57		
	BYU	W.Ferrin 43 yd FG, 6-24	1, 02:31			
	BYU	P.Kingston 20 yd pass	from K.Slovis	s (W.Ferrin kid	ck), 1-20, 00:	10
	BYU	C.Roberts 7 yd pass fr	1/ 0/ 1/	M. Francis (d. 18	0.00.04.44	,

	BYU	ARKANSAS
FIRST DOWNS		
RUSHES-YARDS (NET)	31-77	39-177
PASSING YDS (NET)	204	247
Passes Comp-Att-Int	14-26-0	24-35-1
TOTAL OFFENSE PLAYS-YARDS	57-281	74-424
Fumble Returns-Yards	1-0	1-1
Punt Returns-Yards		
Kickoff Returns-Yards	2-56	3-49
Interception Returns-Yards	1-24	0-C
Punts (Number-Ava)	7-45.4	6-39.8
Fumbles-Lost	2-1	2-
Fumbles-Lost	7-45	14-125
Possession Time	24:50	35:10
Third-Down Conversions		
Fourth-Down Conversions		
Red-Zone Scores-Chances		
Sacks By: Number-Yards		



WR ISAIAH SATEGNA returned a punt 88 yards for a touchdown in the first quarter for his first career TD.

September 16, 2023 | Fayetteville, Ark.

Donald W. Reynolds Razorback Stadium | Time: 6:30 p.m. | Attendance: 74,821 TV: ESPN2 > Brian Custer (PBP), Rod Gilmore (Analyst), Lauren Sisler (Sideline)

RUSHING	Att.	Gain	Lost	Net	TD	Long	Avg.
LJ Martin	23	92	15	77	2	45	3.3
Deion Smith	2	5	0	5	0	5	2.5
Parker Kingston	1	3	0	3	0	3	3.0
Kody Epps	1	2	0	2	0	2	2.0
Kedon Slovis	4	8	18	-10	0	8	-2.5
Totals:	31	110	33	77	2	45	2.5
PASSING	Comp.	Att.	Int	Yds	TDs	Long	Sack
Kedon Slovis	13	25	0	167	2	37	3
Parker Kingston	1	1	0	37	1	37	0
Totals:	14	26	0	204	3	37	3
RECEIVING	No.	Yds	YAC	TD	Long		
Isaac Rex	NO. 4	7 us 57	35	TD 0	Long 26		
	3	46	34	1	20		
Parker Kingston	3 2	46 12	54 5	1	20 7		
Chase Roberts LJ Martin	2	11	5 17	0	1 11		
Keelan Marion	1	37	8	0	37		
Deion Smith	1	37	7	1	37		
Mata'ava Ta'ase	1	4	5	0	4		
Totals:	14	204	111	3	37		
PUNTING	No.	Yds	Avg.	Long	120	ТВ	
Ryan Rehkow	7	318	45.4	54	1	0	
FIELD GOALS	Made	Att.	Long	Kicks			
Will Ferrin	1	2	43	43,x50			
ARKANSAS							
RUSHING	Att.	Gain	Lost	Net	TD	Long	Avg.
AJ Green	9	89	3	86	2	55	9.6
Rashod Dubinion	13	47	0	47	0	15	3.6
KJ Jefferson	13	40	19	21	0	19	1.6
KJ Jefferson Dominique Johnson	13 2	40 14	19 0	21 14	0	19 13	7.0
Dominique Johnson	2	14	0	14	0	13	7.0
Dominique Johnson Tyrone Broden	2	14 9	0	14 9	0	13 9	7.0 9.0
Dominique Johnson Tyrone Broden Isaac TeSlaa	2 1 1 39	14 9 0 199	0 0	14 9 0	0 0	13 9 0 55	7.0 9.0 0.0
Dominique Johnson Tyrone Broden Isaac TeSlaa Totals:	2 1 1	14 9 0	0 0 0 0 22	14 9 0 177	0 0 0 2	13 9 0	7.0 9.0 0.0 4.5
Dominique Johnson Tyrone Broden Isaac TeSlaa Totals: PASSING KJ Jefferson	2 1 1 39 Comp. 24	14 9 0 199 Att. 35	0 0 0 22 Int	14 9 0 177 Yds 247	0 0 0 2 TDs	13 9 0 55 Long	7.0 9.0 0.0 4.5
Dominique Johnson Tyrone Broden Isaac TeSlaa Totals: PASSING KJ Jefferson	2 1 1 39	14 9 0 199 Att. 35 Yds	0 0 0 22 Int 1	14 9 0 177 Yds 247	0 0 0 2 TDs 1	13 9 0 55 Long	7.0 9.0 0.0 4.5
Dominique Johnson Tyrone Broden Isaac TeSlaa Totals: PASSING KJ Jefferson RECEIVING Andrew Armstrong	2 1 1 39 Comp. 24 No. 9	14 9 0 199 Att. 35 Yds 98	0 0 0 22 Int 1 YAC 41	14 9 0 177 Yds 247 TD 0	0 0 0 2 TDs 1 Long 21	13 9 0 55 Long	7.0 9.0 0.0 4.5
Dominique Johnson Tyrone Broden Isaac TeSlaa Totals: PASSING KJ Jefferson RECEIVING Andrew Armstrong Luke Hasz	2 1 1 39 Comp. 24	14 9 0 199 Att. 35 Yds 98 78	0 0 0 22 Int 1 YAC 41 15	14 9 0 177 Yds 247	0 0 0 2 TDs 1 Long 21 30	13 9 0 55 Long	7.0 9.0 0.0 4.5
Dominique Johnson Tyrone Broden Isaac TeSlaa Totals: PASSING KJ Jefferson RECEIVING Andrew Armstrong Luke Hasz Isaac TeSlaa	2 1 1 39 Comp. 24 No. 9 4	14 9 0 199 Att. 35 Yds 98 78 26	0 0 0 22 Int 1 YAC 41 15 21	14 9 0 177 Yds 247 TD 0 1	0 0 0 2 TDs 1 Long 21 30 15	13 9 0 55 Long	7.0 9.0 0.0 4.5
Dominique Johnson Tyrone Broden Isaac TeSlaa Totals: PASSING KJ Jefferson RECEIVING Andrew Armstrong Luke Hasz Isaac TeSlaa Jaedon Wilson	2 1 1 39 Comp. 24 No. 9 4	14 9 0 199 Att. 35 Yds 98 78 26 16	0 0 0 22 Int 1 YAC 41 15 21 3	14 9 0 177 Yds 247 TD 0 1	0 0 0 2 TDs 1 Long 21 30 15	13 9 0 55 Long	7.0 9.0 0.0 4.5
Dominique Johnson Tyrone Broden Isaac TeSlaa Totals: PASSING KJ Jefferson RECEIVING Andrew Armstrong Luke Hasz Isaac TeSlaa Jaedon Wilson Tyrone Broden	2 1 1 39 Comp. 24 No. 9 4 4 2	14 9 0 199 Att. 35 Yds 98 78 26 16 12	0 0 0 22 Int 1 YAC 41 15 21 3 2	14 9 0 177 Yds 247 TD 0 1 0 0	0 0 2 TDs 1 Long 21 30 15 13	13 9 0 55 Long	7.0 9.0 0.0 4.5
Dominique Johnson Tyrone Broden Isaac TeSlaa Totals: PASSING KJ Jefferson RECEIVING Andrew Armstrong Luke Hasz Isaac TeSlaa Jaedon Wilson Tyrone Broden AJ Green	2 1 1 39 Comp. 24 No. 9 4 4 4 2	14 9 0 199 Att. 35 Yds 98 78 26 16 12 7	0 0 0 22 Int 1 YAC 41 15 21 3 2 6	14 9 0 177 Yds 247 TD 0 1 0 0 0	0 0 2 TDs 1 Long 21 30 15 13 12 7	13 9 0 55 Long	7.0 9.0 0.0 4.5
Dominique Johnson Tyrone Broden Isaac TeSlaa Totals: PASSING KJ Jefferson RECEIVING Andrew Armstrong Luke Hasz Isaac TeSlaa Jaedon Wilson Tyrone Broden AJ Green Rashod Dubinion	2 1 1 39 Comp. 24 No. 9 4 4 2 1 1	14 9 0 199 Att. 35 Yds 98 78 26 16 12 7	0 0 0 22 Int 1 YAC 41 15 21 3 2 6 3	14 9 0 177 Yds 247 TD 0 1 0 0 0 0	0 0 0 2 TDs 1 Long 21 30 15 13 12 7	13 9 0 55 Long	7.0 9.0 0.0 4.5
Dominique Johnson Tyrone Broden Isaac TeSlaa Totals: PASSING KJ Jefferson RECEIVING Andrew Armstrong Luke Hasz Isaac TeSlaa Jaedon Wilson Tyrone Broden AJ Green Rashod Dubinion Isaiah Sategna	2 1 1 39 Comp. 24 No. 9 4 4 2 1 1 1	14 9 0 199 Att. 35 Yds 98 78 26 16 12 7 7	0 0 0 22 Int 1 1 YAC 41 15 21 3 2 6 3 0	14 9 0 177 Yds 247 TD 0 1 0 0 0 0	0 0 0 2 TDs 1 Long 21 30 15 13 12 7 7	13 9 0 55 Long	7.0 9.0 0.0 4.5
Dominique Johnson Tyrone Broden Isaac TeSlaa Totals: PASSING KJ Jefferson RECEIVING Andrew Armstrong Luke Hasz Isaac TeSlaa Jaedon Wilson Tyrone Broden AJ Green Rashod Dubinion	2 1 1 39 Comp. 24 No. 9 4 4 2 1 1	14 9 0 199 Att. 35 Yds 98 78 26 16 12 7	0 0 0 22 Int 1 YAC 41 15 21 3 2 6 3	14 9 0 177 Yds 247 TD 0 1 0 0 0 0	0 0 0 2 TDs 1 Long 21 30 15 13 12 7	13 9 0 55 Long	7.0 9.0 0.0 4.5
Dominique Johnson Tyrone Broden Isaac TeSlaa Totals: PASSING KJ Jefferson RECEIVING Andrew Armstrong Luke Hasz Isaac TeSlaa Jaedon Wilson Tyrone Broden AJ Green Rashod Dubinion Isaiah Sategna Dominique Johnson Totals:	2 1 39 Comp. 24 No. 9 4 4 2 1 1 1 1 1 24	14 9 0 199 Att. 35 Yds 98 78 26 16 12 7 7 5 -2 247	0 0 0 22 Int 1 1 YAC 41 15 21 3 2 6 3 0 3 94	14 9 0 177 Yds 247 TD 0 0 0 0 0 0	0 0 0 2 TDs 1 Long 21 30 15 13 12 7 7 5 0 30	13 9 0 55 Long 30	7.0 9.0 0.0 4.5
Dominique Johnson Tyrone Broden Isaac TeSlaa Totals: PASSING KJ Jefferson RECEIVING Andrew Armstrong Luke Hasz Isaac TeSlaa Jaedon Wilson Tyrone Broden AJ Green Rashod Dubinion Isaiah Sategna Dominique Johnson	2 1 39 Comp. 24 No. 9 4 4 2 1 1 1	14 9 0 199 Att. 35 Yds 98 78 26 16 12 7 7 5 5	0 0 0 22 Int 1 YAC 41 15 21 3 2 6 3 0 3	14 9 0 177 Yds 247 TD 0 1 0 0 0 0 0	0 0 0 2 TDs 1 Long 21 30 15 13 12 7 7 5	13 9 0 55 Long	7.0 9.0 0.0 4.5
Dominique Johnson Tyrone Broden Isaac TeSlaa Totals: PASSING KJ Jefferson RECEIVING Andrew Armstrong Luke Hasz Isaac TeSlaa Jaedon Wilson Tyrone Broden AJ Green Rashod Dubinion Isaiah Sategna Dominique Johnson Totals: PUNTING Max Fletcher	2 1 39 Comp. 24 No. 9 4 4 2 1 1 1 1 24 No. 6	14 9 0 199 Att. 35 Yds 98 78 26 16 12 7 7 5 -2 247 Yds	0 0 0 22 Int 1 1 YAC 41 15 21 3 2 6 3 0 3 94 Avg. 39.8	14 9 0 177 Yds 247 TD 0 0 0 0 0 1 Long 54	0 0 0 2 TDs 1 Long 21 30 15 13 12 7 7 5 0 30	13 9 0 55 Long 30	7.0 9.0 0.0 4.5
Dominique Johnson Tyrone Broden Isaac TeSlaa Totals: PASSING KJ Jefferson RECEIVING Andrew Armstrong Luke Hasz Isaac TeSlaa Jaedon Wilson Tyrone Broden AJ Green Rashod Dubinion Isaiah Sategna Dominique Johnson Totals:	2 1 1 39 Comp. 24 No. 9 4 4 2 1 1 1 1 1 24 No.	14 9 0 199 Att. 35 Yds 98 78 26 16 12 7 7 5 -2 247 Yds	0 0 0 22 Int 1 1 YAC 41 15 21 3 2 6 3 0 3 94	14 9 0 177 Yds 247 TD 0 1 0 0 0 0 1 Long	0 0 0 2 TDs 1 Long 21 30 15 13 12 7 7 5 0 30	13 9 0 55 Long 30	7.0 9.0 0.0 4.5

GAME 4 ||| at LSU

NR/RV Arkansas (2-2, 0-1)	31
12/13 LSU (3-1, 1-0)	34

SCORING SUMMARY 1st 2nd 4th Final Arkansas 3 10 3 15 31 LSU 0 10 14 10 34 QTR. TEAM SCORING PLAY ARK C.Little 23 yd FG, 12-51, 06:53 1st ARK C.Little 23 yd FG, 12-75, 06:51 2nd LSU D.Ramos 24 yd FG, 8-68, 02:31 ARK T.Broden 19 yd pass from K.Jefferson (C.Little kick), 8-75, 03:14 B.Thomas Jr. 49 yd pass from J.Daniels (D.Ramos kick), 3-75, 00:18 LSU 3rd LSU B.Thomas Jr. 49 yd pass from J.Daniels (D.Ramos kick), 3-75, 01:00 ARK C.Little 40 yd FG, 15-53, 08:16 M.Nabers 8 yd pass from J.Daniels (D.Ramos kick), 9-75, 04:04 LSU 4th ARK L.Hasz 59 yd pass from K.Jefferson (L.Hasz pass from K.Jefferson), 6-75, 02:29 LSU M.Nabers 20 yd pass from J.Daniels (D.Ramos kick), 10-75, 04:28 ARK L.Hasz 11 yd pass from K.Jefferson (C.Little kick), 10-75, 04:37 LSU D.Ramos 20 yd FG, 9-72, 05:01

	ARKANSAS	LSU
FIRST DOWNS	25	26
RUSHES-YARDS (NET)	37-137	29-189
PASSING YDS (NET)	289	320
Passes Comp-Att-Int	21-31-2	20-29-1
TOTAL OFFENSE PLAYS-YARDS	68-426	58-509
Fumble Returns-Yards	0-0	0-0
Punt Returns-Yards	0-0	0-0
Kickoff Returns-Yards	2-19	0-0
Interception Returns-Yards	1-15	2-0
Punts (Number-Avg)	1-53.0	2-38.0
Fumbles-Lost	2-0	0-C
Penalties-Yards	11-69	5-51
Penalties-YardsPossession Time	34:22	25:38
Third-Down Conversions		
Fourth-Down Conversions	1-1	0-C
Red-Zone Scores-Chances	5-5	4-4
Sacks By: Number-Yards	2-9	4-27



TE LUKE HASZ became the first Arkansas tight end to go over 100 yards receiving in a game since Hunter Henry in 2015. Hasz's two TD, 100-yard effort was the first by a Razorback freshman since 2012.

September 23, 2023 | Baton Rouge, La.

Tiger Stadium | Time: 6 p.m. | Attendance: 99,648

TV: ESPN > Chris Fowler (PBP), Kirk Herbstreit (Analyst), Holly Rowe (Sideline)

ARKANSAS							
RUSHING	Att.	Gain	Lost	Net	TD	Long	Avg.
Rashod Dubinion	15	84	6	78	0	15	5.2
KJ Jefferson	16	75	27	48	0	25	3.0
Max Fletcher	1	8	0	8	0	8	8.0
Dominique Johnson	2	3	0	3	0	2	1.5
AJ Green	3	0	0	0	0	0	0.0
Totals:	37	170	33	137	0	25	3.7
PASSING	Comp.	Att.	Int	Yds	TDs	Long	Sack
KJ Jefferson	21	31	2	289	3	59	4
RECEIVING	No.	Yds	YAC	TD	Long		
Luke Hasz	6	116	43	2	59		
Andrew Armstrong	6	76	31	0	22		
Rashod Dubinion	3	35	37	0	26		
Tyrone Broden	3	31	2	1	19		
Isaac TeSlaa	3	31	4	0	17		
Totals:	21	289	117	3	59		
PUNTING	No.	Yds	Avg.	Long	120	ТВ	
Max Fletcher	1	53	53.0	53	1	0	
FIELD GOALS	Made	Att.	Long	Kicks			
Cam Little	3	3	40	23,23,4	0		
LSU							
RUSHING	Att.	Gain	Lost	Net	TD	Long	Avg.
Logan Diggs	14	97	0	97	0	21	6.9
Josh Williams	1	41	0	41	0	41	41.0
Jayden Daniels	10	45	9	36	0	12	3.6
Kaleb Jackson	2	12	0	12	0	8	6.0
John Emery Jr.	2	3	0	3	0	3	1.5
Totals:	29	198	9	189	0	41	6.5
PASSING	Comp.	Att.	Int	Yds	TDs	Long	Sack
Jayden Daniels	20	29	1	320	4	49	2
RECEIVING	No.	Yds	YAC	TD	Long		
Malik Nabers	8	130	19	2	36		
Brian Thomas Jr.	5	133	38	2	49		
Mason Taylor	3	33	27	0	20		
Aaron Anderson	2	14	9	0	9		
Josh Williams	1	7	8	0	7		
Logan Diggs	1	3	4	0	3		
Totals:	20	320	105	4	49		
PUNTING	No.	Yds	Avg.	Long	120	ТВ	
Jay Bramblett	2	76	38.0	40	0	1	
FIELD GOALS	Made	Att.	Long	Kicks			

GAME 5 || vs. Texas A&M

RV/RV Texas A&M (4-1, 2-0)34	1
NR/NR Arkansas (2-3, 0-2)	2

SCORING SUMMARY 1st 2nd 4th Final Texas A&M 7 10 10 34 3 10 22 Arkansas 6 QTR. TEAM SCORING PLAY ARK C.Little 52 yd FG, 15-42, 08:15 A&M E.Stewart 32 yd pass from M.Johnson (R.Bond kick), 8-75, 04:09 ARK C.Little 25 yd FG, 10-69, 04:30 2nd A&M R.Bond 42 yd FG, 8-51, 02:34 E.Crownover 2 yd pass from #14 M.Johnson (R.Bond kick), 8-39, 02:36 A&M 3rd ARK L.Johnson 20 yd interception return (C.Little kick), 00:06 A&M R.Bond 34 yd FG, 8-58, 03:43 ARK C.Little 50 yd FG, 4-3, 00:44 A&M C.Russell Jr. 16 yd interception return (R.Bond kick), 00:36 4th A&M A.Smith 82 yd punt return (R.Bond kick), 02:19 ARK A.Armstrong 48 yd pass from K.Jefferson (I.Sategna rush failed), 4-64, 01:05

	TEXAS A&M	ARKANSAS
FIRST DOWNS		
RUSHES-YARDS (NET)	39-204	39-42
PASSING YDS (NET)	210	132
Passes Comp-Att-Int	17-28-1	9-17-1
TOTAL OFFENSE PLAYS-YARDS	67-414	56-174
Fumble Returns-Yards	0-0	0-0
Punt Returns-Yards	3-131	1-3
Kickoff Returns-Yards	0-0	3-82
Interception Returns-Yards	1-16	1-20
Punts (Number-Ava)	2-52.5	6-54.7
Fumbles-Lost	3-2	2-0
Penalties-YardsPossession Time	6-40	0-0
Possession Time	30:33	29:27
Third-Down Conversions	8-15	5-15
Fourth-Down Conversions	0-1	0-1
Red-Zone Scores-Chances	2-3	1-1
Sacks By: Number-Yards	7-41	0-0



K CAM LITTLE booted a pair of 50+ yard field goals to become the first Razorback since 1976 to make two 50+ yard field goals in a game. His 52-yard kick established a new career long.

September 30, 2023 | Arlington, Texas

AT&T Stadium | Time: 11 a.m. | Attendance: 59,437

TV: SECN > Dave Neal (PBP), Matt Stinchcomb (Analyst), Alyssa Lang (Sideline)

TEXAS A	&M
----------------	----

TEXAS A&M							
RUSHING	Att.	Gain	Lost	Net	TD	Long	Avg.
Le'Veon Moss	17	108	1	107	0	30	6.3
Max Johnson	9	61	4	57	0	32	6.3
Amari Daniels	10	37	1	36	0	14	3.6
Rueben Owens	2	7	0	7	0	4	3.5
Evan Stewart	1	0	3	-3	0	0	-3.0
Totals:	39	213	9	204	0	32	5.2
PASSING	Comp.	Att.	Int	Yds	TDs	Long	Sack
Max Johnson	17	28	1	210	2	32	0
RECEIVING	No.	Yds	YAC	TD	Long		
Ainias Smith	4	71	27	0	29		
Le'Veon Moss	3	27	24	0	12		
Evan Stewart	2	50	8	1	32		
Jake Johnson	2	21	2	0	15		
Max Wright	2	20	10	0	13		
Moose Muhammad III	1	10	11	0	10		
Noah Thomas	1	6	2	0	6		
Amari Daniels	1	3	1	0	3		
Earnest Crownover	1	2	1	1	2		
Totals:	17	210	86	2	32		
Totals.	11	210	00	L	32		
PUNTING	No.	Yds	Avg.	Long	120	ТВ	
Nik Constantinou	2	105	52.5	53	2	0	
Wik Constantinoa	L	103	32.3	33		O	
FIELD GOALS	Made	Att.	Long	Kicks			
Randy Bond	2	4	42	42,x49,	3/L v//8		
Ranay Dona	L	7	72	76,877,	J 1 ,710		
ARKANSAS							
RUSHING	Att.	Gain	Lost	Net	TD	Long	Avg.
Raheim Sanders	11	37	3	34	0	9	3.1
AJ Green	1	5	0	5	0	5	5.0
Rashod Dubinion		J	U	J	U	J	0.5
	6	11	Ω	2	Λ	5	
	6	11	8	3	0	5	
Dominique Johnson	1	2	0	2	0	2	2.0
Dominique Johnson Isaiah Augustave	1 2	2	0	2	0	2	2.0
Dominique Johnson Isaiah Augustave KJ Jefferson	1 2 18	2 1 41	0 0 44	2 1 -3	0 0 0	2 1 10	2.0 0.5 -0.2
Dominique Johnson Isaiah Augustave	1 2	2	0	2	0	2	2.0
Dominique Johnson Isaiah Augustave KJ Jefferson Totals:	1 2 18 39	2 1 41 97	0 0 44 55	2 1 -3 42	0 0 0 0	2 1 10 10	2.0 0.5 -0.2 1.1
Dominique Johnson Isaiah Augustave KJ Jefferson Totals:	1 2 18 39 Comp.	2 1 41 97	0 0 44 55	2 1 -3 42 Yds	0 0 0 0	2 1 10 10	2.0 0.5 -0.2 1.1
Dominique Johnson Isaiah Augustave KJ Jefferson Totals:	1 2 18 39	2 1 41 97	0 0 44 55	2 1 -3 42	0 0 0 0	2 1 10 10	2.0 0.5 -0.2 1.1
Dominique Johnson Isaiah Augustave KJ Jefferson Totals: PASSING KJ Jefferson	1 2 18 39 Comp. 9	2 1 41 97 Att.	0 0 44 55 Int	2 1 -3 42 Yds 132	0 0 0 0 TDs	2 1 10 10	2.0 0.5 -0.2 1.1
Dominique Johnson Isaiah Augustave KJ Jefferson Totals: PASSING KJ Jefferson	1 2 18 39 Comp. 9	2 1 41 97 Att. 17	0 0 44 55 Int 1	2 1 -3 42 Yds 132	0 0 0 0 TDs 1	2 1 10 10	2.0 0.5 -0.2 1.1
Dominique Johnson Isaiah Augustave KJ Jefferson Totals: PASSING KJ Jefferson RECEIVING Andrew Armstrong	1 2 18 39 Comp. 9 No. 3	2 1 41 97 Att. 17 Yds	0 0 44 55 Int 1 YAC	2 1 -3 42 Yds 132 TD	0 0 0 0 TDs 1	2 1 10 10	2.0 0.5 -0.2 1.1
Dominique Johnson Isaiah Augustave KJ Jefferson Totals: PASSING KJ Jefferson RECEIVING Andrew Armstrong Raheim Sanders	1 2 18 39 Comp. 9 No. 3 2	2 1 41 97 Att. 17 Yds 78 36	0 0 44 55 Int 1 YAC 13 40	2 1 -3 42 Yds 132 TD 1 0	0 0 0 0 TDs 1 Long 48 38	2 1 10 10	2.0 0.5 -0.2 1.1
Dominique Johnson Isaiah Augustave KJ Jefferson Totals: PASSING KJ Jefferson RECEIVING Andrew Armstrong Raheim Sanders Luke Hasz	1 2 18 39 Comp. 9 No. 3 2 1	2 1 41 97 Att. 17 Yds 78 36 14	0 0 44 55 Int 1 YAC 13 40 9	2 1 -3 42 Yds 132 TD 1 0	0 0 0 0 TDs 1 Long 48 38	2 1 10 10	2.0 0.5 -0.2 1.1
Dominique Johnson Isaiah Augustave KJ Jefferson Totals: PASSING KJ Jefferson RECEIVING Andrew Armstrong Raheim Sanders Luke Hasz Isaiah Sategna	1 2 18 39 Comp. 9 No. 3 2 1 1	2 1 41 97 Att. 17 Yds 78 36 14 2	0 0 44 55 Int 1 YAC 13 40 9	2 1 -3 42 Yds 132 TD 1 0 0	0 0 0 0 TDs 1 Long 48 38 14 2	2 1 10 10	2.0 0.5 -0.2 1.1
Dominique Johnson Isaiah Augustave KJ Jefferson Totals: PASSING KJ Jefferson RECEIVING Andrew Armstrong Raheim Sanders Luke Hasz Isaiah Sategna Var'Keyes Gumms	1 2 18 39 Comp. 9 No. 3 2 1 1 1 1	2 1 41 97 Att. 17 Yds 78 36 14 2	0 0 44 55 Int 1 YAC 13 40 9 4 6	2 1 -3 42 Yds 132 TD 1 0 0 0	0 0 0 0 TDs 1 Long 48 38 14 2	2 1 10 10	2.0 0.5 -0.2 1.1
Dominique Johnson Isaiah Augustave KJ Jefferson Totals: PASSING KJ Jefferson RECEIVING Andrew Armstrong Raheim Sanders Luke Hasz Isaiah Sategna Var'Keyes Gumms Isaac TeSlaa	1 2 18 39 Comp. 9 No. 3 2 1 1 1 1 1 1	2 1 41 97 Att. 17 Yds 78 36 14 2 2	0 0 44 55 Int 1 YAC 13 40 9 4 6	2 1 -3 42 Yds 132 TD 1 0 0 0 0	0 0 0 0 TDs 1 Long 48 38 14 2 2	2 1 10 10	2.0 0.5 -0.2 1.1
Dominique Johnson Isaiah Augustave KJ Jefferson Totals: PASSING KJ Jefferson RECEIVING Andrew Armstrong Raheim Sanders Luke Hasz Isaiah Sategna Var'Keyes Gumms	1 2 18 39 Comp. 9 No. 3 2 1 1 1 1	2 1 41 97 Att. 17 Yds 78 36 14 2	0 0 44 55 Int 1 YAC 13 40 9 4 6	2 1 -3 42 Yds 132 TD 1 0 0 0	0 0 0 0 TDs 1 Long 48 38 14 2	2 1 10 10	2.0 0.5 -0.2 1.1
Dominique Johnson Isaiah Augustave KJ Jefferson Totals: PASSING KJ Jefferson RECEIVING Andrew Armstrong Raheim Sanders Luke Hasz Isaiah Sategna Var'Keyes Gumms Isaac TeSlaa Totals:	1 2 18 39 Comp. 9 No. 3 2 1 1 1 9	2 1 41 97 Att. 17 Yds 78 36 14 2 2 0 132	0 0 44 55 Int 1 YAC 13 40 9 4 6 1 73	2 1 -3 42 Yds 132 TD 1 0 0 0 0	0 0 0 0 TDs 1 Long 48 38 14 2 2 0 48	2 1 10 10 Long 48	2.0 0.5 -0.2 1.1
Dominique Johnson Isaiah Augustave KJ Jefferson Totals: PASSING KJ Jefferson RECEIVING Andrew Armstrong Raheim Sanders Luke Hasz Isaiah Sategna Var'Keyes Gumms Isaac TeSlaa Totals:	1 2 18 39 Comp. 9 No. 3 2 1 1 1 9 No.	2 1 41 97 Att. 17 Yds 78 36 14 2 2 0 132 Yds	0 0 44 55 Int 1 YAC 13 40 9 4 6 1 73	2 1 -3 42 Yds 132 TD 1 0 0 0 0	0 0 0 0 TDs 1 Long 48 38 14 2 2 0 48	2 1 10 10 Long 48	2.0 0.5 -0.2 1.1
Dominique Johnson Isaiah Augustave KJ Jefferson Totals: PASSING KJ Jefferson RECEIVING Andrew Armstrong Raheim Sanders Luke Hasz Isaiah Sategna Var'Keyes Gumms Isaac TeSlaa Totals:	1 2 18 39 Comp. 9 No. 3 2 1 1 1 9	2 1 41 97 Att. 17 Yds 78 36 14 2 2 0 132	0 0 44 55 Int 1 YAC 13 40 9 4 6 1 73	2 1 -3 42 Yds 132 TD 1 0 0 0 0	0 0 0 0 TDs 1 Long 48 38 14 2 2 0 48	2 1 10 10 Long 48	2.0 0.5 -0.2 1.1
Dominique Johnson Isaiah Augustave KJ Jefferson Totals: PASSING KJ Jefferson RECEIVING Andrew Armstrong Raheim Sanders Luke Hasz Isaiah Sategna Var'Keyes Gumms Isaac TeSlaa Totals: PUNTING Max Fletcher	1 2 18 39 Comp. 9 No. 3 2 1 1 1 9 No. 6	2 1 41 97 Att. 17 Yds 36 14 2 2 0 132 Yds 328	0 0 44 55 Int 1 YAC 13 40 9 4 6 1 73	2 1 -3 42 Yds 132 TD 1 0 0 0 0 1 Long	0 0 0 0 TDs 1 Long 48 38 14 2 2 0 48	2 1 10 10 Long 48	2.0 0.5 -0.2 1.1
Dominique Johnson Isaiah Augustave KJ Jefferson Totals: PASSING KJ Jefferson RECEIVING Andrew Armstrong Raheim Sanders Luke Hasz Isaiah Sategna Var'Keyes Gumms Isaac TeSlaa Totals:	1 2 18 39 Comp. 9 No. 3 2 1 1 1 9 No.	2 1 41 97 Att. 17 Yds 78 36 14 2 2 0 132 Yds	0 0 44 55 Int 1 YAC 13 40 9 4 6 1 73	2 1 -3 42 Yds 132 TD 1 0 0 0 0	0 0 0 0 7 TDs 1 Long 48 38 14 2 2 0 48	2 1 10 10 Long 48	2.0 0.5 -0.2 1.1

GAME 6 ||| at Ole Miss

NR/NR Arkansas (2-4, 0-3)......20

		1st	2nd	3rd	4th	Final
Arkar	ısas	7	0	6	7	20
Ole M	iss	10	7	0	10	27
QTR.	TEAM	SCORING PLAY				
1st	ARK	T.Washington 3 yd pas	s from K.Jeff	erson (C.Littl	e kick), 15-80	0, 07:46
	OM	C.Davis 27 yd FG, 10-66	5, 03:21			
	OM	Q.Judkins 1 yd rush (C	.Davis kick), 4	1-3, 01:45		
2nd	OM	D.Wade 6 yd pass fron	n J.Dart (C.Da	vis kick), 5-50	0, 01:02	
3rd	ARK	C.Little 56 yd FG, 10-37	, 04:53			
	ARK	C.Little 26 yd FG, 11-31,	05:12			
4th	ARK	T.Washington 17 yd pa	ss from K.Jef	ferson (C.Litt	le kick), 6-72	2, 02:52
	OM	U.Bentley IV 7 yd rush	(C.Davis kick), 12-75, 05:22	2	
	OM	C.Davis 22 vd FG, 8-63	03:01			

TEAM STATISTICS					
	ARKANSAS	OLE MISS			
FIRST DOWNS					
RUSHES-YARDS (NET)	29-36	45-196			
PASSING YDS (NET)	250	153			
Passes Comp-Att-Int	25-39-2	16-25-0			
TOTAL OFFENSE PLAYS-YARDS	68-286	70-349			
Fumble Returns-Yards	0-0	0-0			
Punt Returns-Yards	2-2	2-11			
Kickoff Returns-Yards					
Interception Returns-Yards					
Punts (Number-Ava)	5-44.6	4-46.8			
Fumbles-Lost	2-0	1-0			
Penalties-Yards	10-70	5-44			
Possession Time					
Third-Down Conversions					
Fourth-Down Conversions	1-1	2-3			
Red-Zone Scores-Chances	3-3	5-5			
Sacks By: Number-Yards	2-16	5-33			



TE TY WASHINGTON caught a career-best seven passes for 90 yards and two touchdowns. Washington joined Andrew Armstrong and Luke Hasz with two-TD games this season.

October 7, 2023 | Oxford, Miss.

Vaught-Hemingway Stadium | Time: 6:30 p.m. | Attendance: 65,478 TV: SECN > Tom Hart (PBP), Cole Cubelic (Analyst), Alyssa Lang (Sideline)

RUSHING	Att.	Gain	Lost	Net	TD	Long	Avg.
Raheim Sanders	8	15	0	15	0	5	1.9
KJ Jefferson	17	47	36	11	0	16	0.6
Rashod Dubinion	4	15	5	10	0	11	2.5
Totals:	29	77	41	36	0	16	1.2
PASSING	Comp.	Att.	Int	Yds	TDs	Long	Sack
KJ Jefferson	25	39	2	250	2	34	5
RECEIVING	No.	Yds	YAC	TD	Long		
Andrew Armstrong	8	86	40	0	21		
Ty Washington	7	90	38	2	34		
Raheim Sanders	3	26	37	0	20		
Tyrone Broden	2	23	0	0	16		
Rashod Dubinion	2	15	12	0	16		
Isaac TeSlaa	1	7	1	0	7		
Jaedon Wilson	1	6	0	0	6		
AJ Green	1	-3	3	0	0		
Totals:	25	250	131	2	34		
PUNTING	No.	Yds	Avg.	Long	120	ТВ	
Max Fletcher	5	223	44.6	56	0	1	
max ricteries	J	LLJ	11.0	30	O		
FIELD GOALS	Made	Att.	Long	Kicks			
Cam Little	2	2	56	56,26			
OLE MISS							
RUSHING	Att.	Gain	Lost	Net	TD	Long	Avg.
Ulysses Bentley IV	13	94	0	94	1	32	7.2
Quinshon Judkins	18	79	14	65	1	34	3.6
Jaxson Dart	12	50	17	33	0	17	2.8
Dayton Wade	1	5	0	5	0	5	5.0
TEAM	1	0	1	-1	0	0	-1.0
Totals:	45	228	32	196	2	34	4.4
P. COLVIO							
PASSING	Comp.	Att.	Int	Yds	TDs	Long	Sack
Jaxson Dart	16	25	0	153	1	26	2
RECEIVING	No.	Yds	YAC	TD	Long		
Jordan Watkins	7	86	23	0	19		
Dayton Wade				1	17		
Dayton Wade Quinshon Judkins	4	23	18	•	17 11		
Quinshon Judkins		23 18	18 9	1 0 0	11		
Quinshon Judkins Tre Harris	4 3	23	18	0			
Quinshon Judkins	4 3 1	23 18 26	18 9 13	0	11 26		
Quinshon Judkins Tre Harris Ulysses Bentley IV	4 3 1 1	23 18 26 0	18 9 13 4	0 0 0	11 26 0		
Quinshon Judkins Tre Harris Ulysses Bentley IV	4 3 1 1	23 18 26 0	18 9 13 4	0 0 0	11 26 0	ТВ	
Quinshon Judkins Tre Harris Ulysses Bentley IV Totals:	4 3 1 1 16	23 18 26 0 153	18 9 13 4 67	0 0 0 1	11 26 0 26	TB 0	
Quinshon Judkins Tre Harris Ulysses Bentley IV Totals: PUNTING Fraser Masin	4 3 1 1 16 No. 4	23 18 26 0 153 Yds	18 9 13 4 67 Avg. 46.8	0 0 0 1 Long	11 26 0 26		
Quinshon Judkins Tre Harris Ulysses Bentley IV Totals:	4 3 1 1 16 No.	23 18 26 0 153	18 9 13 4 67 Avg.	0 0 0 1	11 26 0 26 120		

GAME 7 ||| at Alabama

NR/NR Arkansas (2-5, 0-4)..... 11/10 Alabama (6-1, 4-0).....

SCORING SUMMARY 1st 2nd 4th Final Arkansas 6 0 8 21 Alabama 0 24 3 QTR. TEAM SCORING PLAY 1st ARK C.Little 55 yd FG, 7-27, 02:22 3-0 ARK C.Little 49 yd FG, 8-49, 04:15 6-0 ALA K.Prentice 79 yd pass from J.Milroe (W.Reichard kick), 3-75, 01:07 2nd ALA J.Milroe 1 yd rush (W.Reichard kick), 10-83, 05:13 6-14 ALA A.Niblack 29 yd pass from J.Milroe (W.Reichard kick), 5-64, 02:01 3rd ALA W.Reichard 30 yd FG, 7-77, 03:15 ARK I.Sategna 5 yd pass from K.Jefferson (C.Little kick), 10-77, 04:22 4th ARK RDubinion 14 yd pass from K.Jefferson (A.Armstrong pass from K.Jefferson), 9-69, 02:59

	ARKANSAS	
FIRST DOWNS	13	18
RUSHES-YARDS (NET)	36-100	42-177
PASSING YDS (NET)	150	238
Passes Comp-Att-Int	14-24-0	10-21-0
TOTAL OFFENSE PLAYS-YARDS	60-250	63-215
Fumble Returns-Yards	0-0	0-0
Punt Returns-Yards	2-5	1-1
Kickoff Returns-Yards	2-36	0-0
Interception Returns-Yards	0-0	0-0
Punts (Number-Avg)Fumbles-Lost	7-53.9	7-49.9
Fumbles-Lost	0-0	1-0
Penalties-Yards	2-13	5-45
Possession Time	30:11	29:49
Third-Down Conversions	4-14	6-14
Fourth-Down Conversions		
Red-Zone Scores-Chances		
Sacks By: Number-Yards	5-34	4-38



DL LANDON JACKSON'S 3.5 sacks at Alabama are the most by a Razorback in a single game since Trey Flowers recorded 3.5 sacks vs. Auburn in 2012.

October 14, 2023 | Tuscaloosa, Ala.

Bryant-Denny Stadium | Time: 11 a.m. | Attendance: 100,077

TV: ESPN > Dave Pasch (PBP), Dusty Dvoracek (Analyst), Tom Luginbill (Sideline)

Δ	R	K	Δ	N	S	Δ	S	
m	п	n	m	IN	J	m		

ARKANSAS							
RUSHING	Att.	Gain	Lost	Net	TD	Long	Avg.
AJ Green	6	44	0	44	0	19	7.3
Rashod Dubinion	14	29	3	26	0	5	1.9
KJ Jefferson	14	64	38	26	0	23	1.9
Dominique Johnson	2	4	0	4	0	4	2.0
Totals:	36	141	41	100	0	23	2.8
PASSING	Comp.	Att.	Int	Yds	TDs	Long	Sack
KJ Jefferson	14	24	0	150	2	25	4
RECEIVING	No.	Yds	YAC	TD	Long		
Andrew Armstrong	4	48	37	0	21		
Isaac TeSlaa	4	25	36	0	8		
Isaiah Sategna	2	19	17	1	14		
Var'Keyes Gumms	1	25	23	0	25		
Ty Washington	1	24	11	0	24		
Rashod Dubinion	1	14	0	1	14		
AJ Green	1	-5	0	0	0		
Totals:	14	150	124	2	25		
PUNTING	No.	Yds	Avg.	Long	120	ТВ	
Max Fletcher	7	377	53.9	70	4	0	
FIELD GOALS	Made	Att.	Long	Kicks			
Cam Little	2	2	55	55,49			
ALABAMA							
RUSHING	Att.	Gain	Lost	Net	TD	Long	Avg.
RUSHING Jase McClellan	Att. 16	Gain 83	Lost 0	Net 83	TD 0	Long 18	Avg. 5.2
						-	-
Jase McClellan	16	83	0	83	0	18	5.2
Jase McClellan Roydell Williams	16 7	83 68	0	83 68	0	18 35	5.2 9.7
Jase McClellan Roydell Williams Jamarion Miller	16 7 4	83 68 40	0 0 0	83 68 40	0 0 0	18 35 19	5.2 9.7 10.0
Jase McClellan Roydell Williams Jamarion Miller Justice Haynes	16 7 4 2	83 68 40 11	0 0 0 0	83 68 40 11	0 0 0	18 35 19 10	5.2 9.7 10.0 5.5
Jase McClellan Roydell Williams Jamarion Miller Justice Haynes TEAM	16 7 4 2 2	83 68 40 11 0	0 0 0 0 6	83 68 40 11 -6	0 0 0 0	18 35 19 10 0	5.2 9.7 10.0 5.5 -3.0
Jase McClellan Roydell Williams Jamarion Miller Justice Haynes TEAM Jalen Milroe	16 7 4 2 2	83 68 40 11 0	0 0 0 0 6 34	83 68 40 11 -6 -19	0 0 0 0 0	18 35 19 10 0 7	5.2 9.7 10.0 5.5 -3.0 -1.7
Jase McClellan Roydell Williams Jamarion Miller Justice Haynes TEAM Jalen Milroe Totals:	16 7 4 2 2 11 42	83 68 40 11 0 15 217	0 0 0 0 6 34 40	83 68 40 11 -6 -19	0 0 0 0 0 1 1	18 35 19 10 0 7 35	5.2 9.7 10.0 5.5 -3.0 -1.7 4.2
Jase McClellan Roydell Williams Jamarion Miller Justice Haynes TEAM Jalen Milroe Totals: PASSING	16 7 4 2 2 11 42 Comp.	83 68 40 11 0 15 217	0 0 0 0 6 34 40	83 68 40 11 -6 -19 177	0 0 0 0 0 1 1	18 35 19 10 0 7 35	5.2 9.7 10.0 5.5 -3.0 -1.7 4.2
Jase McClellan Roydell Williams Jamarion Miller Justice Haynes TEAM Jalen Milroe Totals: PASSING Jalen Milroe	16 7 4 2 2 11 42 Comp.	83 68 40 11 0 15 217 Att.	0 0 0 0 6 34 40 Int	83 68 40 11 -6 -19 177 Yds 238	0 0 0 0 0 1 1 1 TDs	18 35 19 10 0 7 35	5.2 9.7 10.0 5.5 -3.0 -1.7 4.2
Jase McClellan Roydell Williams Jamarion Miller Justice Haynes TEAM Jalen Milroe Totals: PASSING Jalen Milroe RECEIVING	16 7 4 2 2 11 42 Comp. 10 No. 2 2	83 68 40 11 0 15 217 Att. 21	0 0 0 0 6 34 40 Int 0	83 68 40 11 -6 -19 177 Yds 238	0 0 0 0 0 1 1 TDs 2	18 35 19 10 0 7 35	5.2 9.7 10.0 5.5 -3.0 -1.7 4.2
Jase McClellan Roydell Williams Jamarion Miller Justice Haynes TEAM Jalen Milroe Totals: PASSING Jalen Milroe RECEIVING Kobe Prentice	16 7 4 2 2 11 42 Comp. 10	83 68 40 11 0 15 217 Att. 21 Yds 93	0 0 0 0 6 34 40 Int 0 YAC	83 68 40 11 -6 -19 177 Yds 238	0 0 0 0 0 1 1 1 TDs 2 Long	18 35 19 10 0 7 35	5.2 9.7 10.0 5.5 -3.0 -1.7 4.2
Jase McClellan Roydell Williams Jamarion Miller Justice Haynes TEAM Jalen Milroe Totals: PASSING Jalen Milroe RECEIVING Kobe Prentice Jermaine Burton	16 7 4 2 2 11 42 Comp. 10 No. 2 2	83 68 40 11 0 15 217 Att. 21 Yds 93 60	0 0 0 0 6 34 40 Int 0 YAC 43 6	83 68 40 11 -6 -19 177 Yds 238 TD 1	0 0 0 0 1 1 1 TDs 2 Long 79	18 35 19 10 0 7 35	5.2 9.7 10.0 5.5 -3.0 -1.7 4.2
Jase McClellan Roydell Williams Jamarion Miller Justice Haynes TEAM Jalen Milroe Totals: PASSING Jalen Milroe RECEIVING Kobe Prentice Jermaine Burton Amari Niblack	16 7 4 2 2 11 42 Comp. 10 No. 2 2 2	83 68 40 11 0 15 217 Att. 21 Yds 93 60 43	0 0 0 0 6 34 40 Int 0 YAC 43 6 0	83 68 40 11 -6 -19 177 Yds 238 TD 1 0	0 0 0 0 1 1 1 TDs 2 Long 79 44 29	18 35 19 10 0 7 35	5.2 9.7 10.0 5.5 -3.0 -1.7 4.2
Jase McClellan Roydell Williams Jamarion Miller Justice Haynes TEAM Jalen Milroe Totals: PASSING Jalen Milroe RECEIVING Kobe Prentice Jermaine Burton Amari Niblack Ja'Corey Brooks	16 7 4 2 2 11 42 Comp. 10 No. 2 2 2	83 68 40 11 0 15 217 Att. 21 Yds 93 60 43 25	0 0 0 0 6 34 40 Int 0 YAC 43 6 0	83 68 40 11 -6 -19 177 Yds 238 TD 1 0	0 0 0 0 1 1 TDs 2 Long 79 44 29 25	18 35 19 10 0 7 35	5.2 9.7 10.0 5.5 -3.0 -1.7 4.2
Jase McClellan Roydell Williams Jamarion Miller Justice Haynes TEAM Jalen Milroe Totals: PASSING Jalen Milroe RECEIVING Kobe Prentice Jermaine Burton Amari Niblack Ja'Corey Brooks Isaiah Bond Jase McClellan Malik Benson	16 7 4 2 2 11 42 Comp. 10 No. 2 2 2 1	83 68 40 11 0 15 217 Att. 21 Yds 93 60 43 25 8	0 0 0 0 6 34 40 Int 0 YAC 43 6 0 2 4 10	83 68 40 11 -6 -19 177 Yds 238 TD 1 0 0 0	0 0 0 0 1 1 1 TDs 2 Long 79 44 29 25 8 5 4	18 35 19 10 0 7 35	5.2 9.7 10.0 5.5 -3.0 -1.7 4.2
Jase McClellan Roydell Williams Jamarion Miller Justice Haynes TEAM Jalen Milroe Totals: PASSING Jalen Milroe RECEIVING Kobe Prentice Jermaine Burton Amari Niblack Ja'Corey Brooks Isaiah Bond Jase McClellan	16 7 4 2 2 11 42 Comp. 10 No. 2 2 2 2	83 68 40 11 0 15 217 Att. 21 Yds 93 60 43 25 8 5	0 0 0 0 6 34 40 Int 0 YAC 43 6 0 2 4	83 68 40 11 -6 -19 177 Yds 238 TD 1 0 0	0 0 0 0 1 1 1 TDs 2 Long 79 44 29 25 8 5	18 35 19 10 0 7 35	5.2 9.7 10.0 5.5 -3.0 -1.7 4.2
Jase McClellan Roydell Williams Jamarion Miller Justice Haynes TEAM Jalen Milroe Totals: PASSING Jalen Milroe RECEIVING Kobe Prentice Jermaine Burton Amari Niblack Ja'Corey Brooks Isaiah Bond Jase McClellan Malik Benson Totals:	16 7 4 2 2 11 42 Comp. 10 No. 2 2 1 1 1 1 1 1 No.	83 68 40 11 0 15 217 Att. 21 Yds 93 60 43 25 8 5 4 238	0 0 0 0 6 34 40 Int 0 YAC 43 6 0 2 4 10 0 65 Avg.	83 68 40 11 -6 -19 177 Yds 238 TD 1 0 0 0 2 Long	0 0 0 0 1 1 1 TDs 2 Long 79 44 29 25 8 5 4 79	18 35 19 10 0 7 35 Long 79	5.2 9.7 10.0 5.5 -3.0 -1.7 4.2
Jase McClellan Roydell Williams Jamarion Miller Justice Haynes TEAM Jalen Milroe Totals: PASSING Jalen Milroe RECEIVING Kobe Prentice Jermaine Burton Amari Niblack Ja'Corey Brooks Isaiah Bond Jase McClellan Malik Benson Totals:	16 7 4 2 2 11 42 Comp. 10 No. 2 2 2 1 1 1 1	83 68 40 11 0 15 217 Att. 21 Yds 93 60 43 25 8 5 4 238	0 0 0 0 6 34 40 Int 0 YAC 43 6 0 2 4 10 0 65	83 68 40 11 -6 -19 177 Yds 238 TD 1 0 0 0 0	0 0 0 0 1 1 1 TDs 2 Long 79 44 29 25 8 5 4 79	18 35 19 10 0 7 35 Long 79	5.2 9.7 10.0 5.5 -3.0 -1.7 4.2
Jase McClellan Roydell Williams Jamarion Miller Justice Haynes TEAM Jalen Milroe Totals: PASSING Jalen Milroe RECEIVING Kobe Prentice Jermaine Burton Amari Niblack Ja'Corey Brooks Isaiah Bond Jase McClellan Malik Benson Totals:	16 7 4 2 2 11 42 Comp. 10 No. 2 2 1 1 1 1 1 1 No.	83 68 40 11 0 15 217 Att. 21 Yds 93 60 43 25 8 5 4 238	0 0 0 0 6 34 40 Int 0 YAC 43 6 0 2 4 10 0 65 Avg.	83 68 40 11 -6 -19 177 Yds 238 TD 1 0 0 0 2 Long	0 0 0 0 1 1 1 TDs 2 Long 79 44 29 25 8 5 4 79	18 35 19 10 0 7 35 Long 79	5.2 9.7 10.0 5.5 -3.0 -1.7 4.2

GAME 8 | | MISSISSIPPI STATE

NR/NR Mississippi State (4-3, 1-3)..... NR/NR Arkansas (2-6, 0-5).....

SCORING SUMMARY 1st 2nd 4th Final Mississippi State 0 7 0 0

0

0

0

3

QTR. TEAM SCORING PLAY

Red-Zone Scores-Chances. Sacks By: Number-Yards.

Arkansas

Ark C.Little 24 yd FG, 6-29, 01:55 MSU J.Marks 2 yd pass from M.Wright (#80 K.Ferrie kick), 9-69, 04:32 2nd


3

TEAM STATISTICS MISSISSIPPI STATE **ARKANSAS** FIRST DOWNS. RUSHES-YARDS (NET). 36-120.. 37-103 PASSING YDS (NET).. . 85. ...97 Passes Comp-Att-Int.. 19-31-1 TOTAL OFFENSE PLAYS-YARDS. 48-205. 68-200 Fumble Returns-Yards. ..0-0.. .0-0 .0-0 Punt Returns-Yards.. .2-128. 2-130 Kickoff Returns-Yards Interception Returns-Yards. ... 1-3... ...1-0 Punts (Number-Avg)... 8-369 6-47.8 Fumbles-Lost.. ...2-1 .5-60 Penalties-Yards.. ..8-49.. Possession Time..... 28:35. 31:25 Third-Down Conversions.. ..1-10.. . 5-17 Fourth-Down Conversions

0-0

4-36

.1-4



LB CHRIS PAUL JR. made a career-high 12 tackles, including one tackle for loss, against Mississippi State.

October 21, 2023 | Fayetteville, Ark.

Donald W. Reynolds Razorback Stadium | Time: 11 a.m. | Attendance: 71,505 TV: ESPN > Mark Jones (PBP), Louis Riddick (Analyst), Quint Kessenich (Sideline)

MISSISSIPPI STATE

MISSISSIPPI S	TATE						
RUSHING	Att.	Gain	Lost	Net	TD	Long	Avg.
Mike Wright	11	74	14	60	0	26	5.5
Jo'quavious Marks	17	46	4	42	0	9	2.5
Seth Davis	3	16	2	14	0	9	4.7
Lideatrick Griffin	2	6	0	6	0	5	3.0
Jeffery Pittman	2	2	0	2	0	2	1.0
Zavion Thomas	1	0	4	-4	0	0	-4.0
Totals:	36	144	24	120	0	26	3.3
Totals.	30	144	24	120	U	20	3.3
PASSING	Comp.	Att.	Int	Yds	TDs	Long	Sack
Mike Wright	8	12	1	85	1	30	1
RECEIVING	No.	Yds	YAC	TD	Long		
Lideatrick Griffin	3	20	22	0	10		
Justin Robinson	2	40	2	0	30		
Zavion Thomas	2	23	19	0	12		
Jo'quavious Marks	1	2	4	1	2		
Totals:	8	85	47	1	30		
PUNTING	No.	Yds	Avg.	Long	120	ТВ	
Keelan Crimmins	6	226	37.7	43	2	0	
Andrew Osteen	2	69	34.5		1	0	
	_			35	•	-	
Totals:	8	295	36.9	43	3	0	
FIELD GOALS	Made	Att.	Long	Kicks			
Kyle Ferrie	0	1		x29			
ARKANSAS							
RUSHING	Att.	Gain	Lost	Net	TD	Long	Avg.
Rashod Dubinion	14	47	0	47	0	8	3.4
KJ Jefferson	16	74	36	38	0	13	2.4
AJ Green	4	13	0	13	0	6	3.2
Dominique Johnson	3	5	0	5	0	3	1.7
Totals:	37	139	36	103	0	13	2.8
PASSING	Comp.	Att.	Int	Yds	TDs	Long	Sack
KJ Jefferson	19	31	1	97	0	19	4
	.,	0.	·			.,	·
RECEIVING	No.	Yds	YAC	TD	Long		
Rashod Dubinion	5	11	18	0	8		
Andrew Armstrong	4	35	16	0	19		
Tyrone Broden	2	15	12	0	9		
Isaac TeSlaa	2	11	4	0	7		
Jaedon Wilson	2	7	9	0	4		
Isaiah Sategna	2	-7	1	0	0		
Ty Washington	1	19	2	0	19		
Dominique Johnson	1	6	2	0	6		
Totals:	19	97	64	0	19		
iotuis.	17	71	UH	U	17		
PUNTING	No.	Yds	Avg.	Long	120	ТВ	
Max Fletcher	6	287	47.8	62	4	0	
FIELD GOALS	Made	Att.	Long	Kicks			
Cam Little	maue 1	1	24	24			
Guill Littic	1	- 1	4	4			

TEAM **STATISTICS**

	ARK	OPP
Scoring	212	183
Points per game	26.5	22.9
Points Off Turnovers	57	21
First Downs	138	143
Rushing	60	57
Passing	67	68
Penalty	11	18
Rushing Yardage	872	1053
Yards gained rushing	1169	1294
Yards lost rushing	297	241
Rushing attempts	298	288
Average per rush	2.9	3.7
Average per game	109.0	131.6
TDs Rushing	6	6
Passing Yardage	1575	1611
Comp-Att-Int	145-221-7	121-198-8
Average per pass	7.1	8.1
Average per catch	10.9	13.3
Average per game	196.9	201.4
TDs Passing	15	13
Total offense	2447	2664
Total plays	519	486
Average per play	4.7	5.5
Average per game	305.9	333.0
Kick returns: #-Yards	13-298	4-93
Punt returns: #-Yards	10-164	11-196
Int returns: #-Yards	8-161	7-81
	22.9	23.3
Kick return average	16.4	17.8
Punt return average	20.1	11.6
Int return average		
Fumbles-Lost	13-2	9-4
Penalties-Yards	53-457	44-343
Average per game	57.1	42.9
Punts-Yards	39-1886	40-1734
Average per punt	48.4	43.4
Net punt average	42.3	38.7
Kickoffs-Yards	42-2712	40-2504
Average per kick	64.6	62.6
Net kick average	40.0	40.0
Time of possession / game	31:50	28:10
3rd-down conversion	46/115	37/103
3rd-down pct	40%	36%
4rd-down conversion	7/13	3/7
4rd-down pct	54%	43%
Sacks by-Yards	22-142	31-228
Misc Yards	0	0
Touchdowns scored	25	21
Field goals - attempts	12-13	12-17
On-Side kicks	0-1	0-0
Red-zone scores	(23-24) 96%	(22-26) 85%
Red-zone touchdowns	(16-24) 67%	(12-26) 46%
PAT-attempts	(22-22) 100%	(21-21) 100%
2-point conversion-attempts	(22-22) 100%	
Attendance	263896	265473
Games / Avg per game	4/65974	3/88491
Neutral site games	-	1/5943

Score by Periods

Team	1st	2nd	3rd	4th	ОТ	тот
Arkansas	64	44	47	57	0	212
Opponents	44	58	44	37	0	183

ARKANSAS GAME-BY-GAME STATISTICS

		I	Rushin	ıg		ı	Receivi	ing		Pas	ssing			Kic	k Re	turı	ns	Pur	nt Re	tur	ns	tot
Date	Opponent	no.	yds	td	lg	no.	yds	td	lg	cmp-att-int	yds	td	lg	no.	yds	td	lg	no.	yds	td	lg	off
09/02/2023	Western Caro.	36	105	3	17	20	274	4	65	20-25-0	274	4	65	2	46	0	28	2	51	0	39	379
09/09/2023	Kent St.	45	172	1	23	13	136	2	36	13-19-0	136	2	36	1	17	0	17	1	8	0	8	308
09/16/2023	BYU	39	177	2	55	24	247	1	30	24-35-1	247	1	30	3	74	0	29	3	95	1	88	424
09/23/2023	at LSU	37	137	0	25	21	289	3	59	21-31-2	289	3	59	1	19	0	19	0	0	0	0	426
09/30/2023	vs Texas A&M	39	42	0	10	9	132	1	48	9-17-1	132	1	48	3	82	0	36	1	3	0	3	174
10/07/2023	at Ole Miss	29	36	0	16	25	250	2	34	25-39-2	250	2	34	0	0	0	0	1	2	0	2	286
10/14/2023	at Alabama	36	100	0	23	14	150	2	25	14-24-0	150	2	25	2	36	0	21	2	5	0	4	250
10/21/2023	Mississippi St.	37	103	0	13	19	97	0	19	19-31-1	97	0	19	1	24	0	24	0	0	0	0	200
Arkansas		298	872	6	55	145	1575	15	65	145-221-7	1575	15	65	13	298	0	36	10	164	1	88	2447
Opponents		288	1053	6	45	121	1611	13	79	121-198-8	1611	13	79	4	93	0	46	11	196	1	76	2664

Arkansas Averages

Gan	nes	Avg/ rush	Avg/ catch	Pass effic	KR avg	PR avg	All purpose avg/game	Total offense avg/game
	8	2.9	10.9	141.5	22.9	16.4	383.8	305.9

			Т	ackle	s	Sacks	Fι	ımble	Pass I	Defe	nse	blkd	PAT a	ttemp	ts		off	
Date	Opponent	ua	a	total	tfl-yds	no-yds	ff	fr-yds	int-yds	qbh	brup	kick	kick	rush	rcv	saf	t/o	pts
09/02/2023	Western Caro.	36	36	72	10.0-50	2-11	1	1-0	4-101	1	2	0	8-8	0	0	0	28	56
09/09/2023	Kent St.	21	44	65	11.0-59	7-50	0	0-0	1-25	1	2	0	4-4	0	0	0	7	28
09/16/2023	BYU	33	22	55	9.0-33	3-18	2	1-1	0-0	4	5	0	4-4	0	0	0	3	31
09/23/2023	at LSU	24	36	60	2.0-9	2-9	0	0-0	1-15	1	2	0	2-2	0	1	0	0	31
09/30/2023	vs Texas A&M	39	24	63	4.0-6	0-0	1	2-0	1-20	2	4	0	1-1	0	0	0	16	22
10/07/2023	at Ole Miss	29	50	79	8.0-35	2-16	0	0-0	0-0	6	4	0	2-2	0	0	0	0	20
10/14/2023	at Alabama	36	24	60	5.0-34	5-34	0	0-0	0-0	1	3	0	1-1	0	1	0	0	21
10/21/2023	Mississippi St.	14	38	52	6.0-14	1-4	1	0-0	1-0	3	1	0	0-0	0	0	0	3	3
Arkansas		232	274	506	55.0-240	22-142	5	4-1	8-161	19	23	0	22-22	0	2	0	57	212
Opponents		245	352	597	61.0-312	31-228	9	2-0	7-81	19	20	0	21-21	0	0	0	21	183

					Punt	ing					Field	l Goa	ls		Kic	koffs		
Date	Opponent	no.	yds	avg	long	blkd	tb	fc	50+	i20	md-att	long	blkd	no.	yds	avg	tb	ob
09/02/2023	Western Caro.	5	245	49.0	52	0	0	2	3	2	0-0	0	0	8	513	64.1	6	0
09/09/2023	Kent St.	3	134	44.7	47	0	0	3	0	1	0-0	0	0	5	325	65.0	5	0
09/16/2023	BYU	6	239	39.8	54	0	0	2	2	1	1-2	26	0	5	314	62.8	3	0
09/23/2023	at LSU	1	53	53.0	53	0	0	1	1	1	3-3	40	0	7	455	65.0	7	0
09/30/2023	vs Texas A&M	6	328	54.7	64	0	1	1	4	0	3-3	52	0	5	325	65.0	5	0
10/07/2023	at Ole Miss	5	223	44.6	56	0	1	0	2	0	2-2	56	0	5	325	65.0	5	0
10/14/2023	at Alabama	7	377	53.9	70	0	0	1	4	4	2-2	55	0	5	325	65.0	5	0
10/21/2023	Mississippi St.	6	287	47.8	62	0	0	1	2	4	1-1	24	0	2	130	65.0	2	0
Arkansas		39	1886	48.4	70	0	2	11	18	13	12-13	56	0	42	2712	64.6	38	0
Opponents		40	1734	43.4	59	0	2	16	13	13	12-17	48	0	40	2504	62.6	23	1

OPPONENT GAME-BY-GAME STATISTICS

			Rushin	ıg		ı	Receivi	ing		Pas	ssing			Kic	k Re	tur	ns	Pu	nt Re	tur	'ns	tot
Date	Opponent	no.	yds	td	lg	no.	yds	td	lg	cmp-att-int	yds	td	lg	no.	yds	td	lg	no.	yds	td	lg	off
09/02/2023	Western Caro.	30	64	1	22	25	227	0	40	25-40-4	227	0	40	2	37	0	20	2	1	0	1	291
09/09/2023	Kent St.	36	26	0	15	11	174	0	36	11-17-1	174	0	36	0	0	0	0	0	0	0	0	200
09/16/2023	BYU	31	77	2	45	14	204	3	37	14-26-0	204	3	37	2	56	0	46	2	11	0	7	281
09/23/2023	at LSU	29	189	0	41	20	320	4	49	20-29-1	320	4	49	0	0	0	0	0	0	0	0	509
09/30/2023	vs Texas A&M	39	204	0	32	17	210	2	32	17-28-1	210	2	32	0	0	0	0	3	131	1	76	414
10/07/2023	at Ole Miss	45	196	2	34	16	153	1	26	16-25-0	153	1	26	0	0	0	0	2	11	0	13	349
10/14/2023	at Alabama	42	177	1	35	10	238	2	79	10-21-0	238	2	79	0	0	0	0	1	11	0	11	415
10/21/2023	Mississippi St.	36	120	0	26	8	85	1	30	8-12-1	85	1	30	0	0	0	0	1	31	0	31	205
Opponents	1	288	1053	6	45	121	1611	13	79	121-198-8	1611	13	79	4	93	0	46	11	196	1	76	2664
Arkansas		298	872	6	55	145	1575	15	65	145-221-7	1575	15	65	13	298	0	36	10	164	1	88	2447

Opponents Averages

Games	Avg/ rush	Avg/ catch	Pass effic	KR avg	PR avg	All purpose avg/game	Total offense avg/game
8	3.7	13.3	143.0	23.3	17.8	379.3	333.0

			Т	ackle	·S	Sacks	Fι	ımble	Pass I	Defe	nse	blkd	PAT at	ttempts		off	
Date	Opponent	ua	a	total	tfl-yds	no-yds	ff	fr-yds	int-yds	qbh	brup	kick	kick	rush rcv	saf	t/o	pts
09/02/2023	Western Caro.	31	40	71	4.0-28	1-13	1	0-0	0-0	1	1	0	1-1	0 0	0	0	13
09/09/2023	Kent St.	27	50	77	6.0-26	2-15	0	0-0	0-0	0	1	0	0-0	0 0	0	0	6
09/16/2023	BYU	31	50	81	6.0-30	4-25	2	1-0	1-24	1	3	0	5-5	0 0	0	7	38
09/23/2023	at LSU	30	52	82	6.0-33	4-27	2	0-0	2-0	4	3	0	4-4	0 0	0	0	34
09/30/2023	vs Texas A&M	32	34	66	15.0-57	7-41	2	0-0	1-16	2	4	0	4-4	0 0	0	7	34
10/07/2023	at Ole Miss	23	54	77	10.0-44	5-33	1	0-0	2-38	6	4	0	3-3	0 0	0	7	27
10/14/2023	at Alabama	35	32	67	7.0-46	4-38	0	0-0	0-0	4	1	0	3-3	0 0	0	0	24
10/21/2023	Mississippi St.	36	40	76	7.0-48	4-36	1	1-0	1-3	1	3	0	1-1	0 0	0	0	7
Opponents	}	245	352	597	61.0-312	31-228	9	2-0	7-81	19	20	0	21-21	0 0	0	21	183
Arkansas		232	274	506	55.0-240	22-142	5	4-1	8-161	19	23	0	22-22	0 2	0	57	212

					Punt	ing					Field	l Goa	ıls		Kic	koffs		
Date	Opponent	no.	yds	avg	long	blkd	tb	fc	50+	i20	md-att	long	blkd	no.	yds	avg	tb	ob
09/02/2023	Western Caro.	5	222	44.4	52	0	0	2	2	2	2-2	34	0	3	192	64.0	1	0
09/09/2023	Kent St.	5	182	36.4	41	0	0	3	0	2	2-2	48	0	3	195	65.0	2	0
09/16/2023	BYU	7	318	45.4	54	0	0	2	3	1	1-2	43	0	7	452	64.6	4	0
09/23/2023	at LSU	2	76	38.0	40	0	1	0	0	0	2-2	24	0	7	403	57.6	4	0
09/30/2023	vs Texas A&M	2	105	52.5	53	0	0	0	2	2	2-4	42	0	7	421	60.1	2	1
10/07/2023	at Ole Miss	4	187	46.8	51	0	0	1	1	1	2-3	27	0	6	390	65.0	6	0
10/14/2023	at Alabama	7	349	49.9	59	0	1	2	5	2	1-1	30	0	5	323	64.6	3	0
10/21/2023	Mississippi St.	8	295	36.9	43	0	0	6	0	3	0-1	0	0	2	128	64.0	1	0
Opponents	}	40	1734	43.4	59	0	2	16	13	13	12-17	48	0	40	2504	62.6	23	1
Arkansas		39	1886	48.4	70	0	2	11	18	13	12-13	56	0	42	2712	64.6	38	0

TEAM COMPARISON GAME-BY-GAME STATISTICS

			First D	owns		Rushing	Passing		Total Offense	Return	Turn-
Opponent	Score	Total	Rush	Pass	Pen	Number-Yards	Comp-AttInt	Yards	Plays-Yards	Yards	Overs
Western Caro.	56-13	21 / 18	8/3	12 / 10	1/5	36-105 / 30-64	20-25-0 / 25-40-4	274 / 227	61-379 / 70-291	198 / 38	0/5
Kent St.	28-6	19 / 14	11 / 4	6/8	2/2	45-172 / 36-26	13-19-0 / 11-17-1	136 / 174	64-308 / 53-200	50 / 0	0/1
BYU	31-38	21 / 17	9/4	11 / 10	1/3	39-177 / 31-77	24-35-1 / 14-26-0	247 / 204	74-424 / 57-281	170 / 91	2/1
LSU	31-34	25 / 26	9/9	13 / 14	3/3	37-137 / 29-189	21-31-2 / 20-29-1	289 / 320	68-426 / 58-509	34 / 0	2/1
Texas A&M	22-34	10 / 19	4/10	5/9	1/0	39-42 / 39-204	9-17-1 / 17-28-1	132 / 210	56-174 / 67-414	105 / 147	1/3
Ole Miss	20-27	17 / 21	5/11	11 / 7	1/3	29-36 / 45-196	25-39-2 / 16-25-0	250 / 153	68-286 / 70-349	2 / 49	2/0
Alabama	21-24	13 / 18	5/11	6/7	2/0	36-100 / 42-177	14-24-0 / 10-21-0	150 / 238	60-250 / 63-415	41 / 11	0/0
Mississippi St.	3-7	12 / 10	9/5	3/3	0/2	37-103 / 36-120	19-31-1 / 8-12-1	97 / 85	68-200 / 48-205	24 / 34	2/1
Totals	212-183	138 / 143	60 / 57	67 / 68	11 / 18	298-872 / 288-1053	145-221-7 / 121-198-8	1575 / 1611	519-2447 / 486-2664	624 / 370	9 / 12

	3rd Down	4th Down	Time of	TOP	Avg	Avg	Avg	Punting	Penalties	
Opponents	Conversion	Conversion	Possession	Margin	Yds/Rush	Yds/Pass	Yds/Play	Number-Avg	Number-Yards	Sacks
Western Caro.	6-13 / 4-15	2-2 / 1-2	29:17 / 30:43	-01:26	2.9 / 2.1	11.0 / 5.7	6.2 / 4.2	5-49.0 / 5-44.4	7-86.0 / 3-30.0	2/1
Kent St.	9-14 / 4-12	1-2 / 0-1	32:16 / 27:44	04:32	3.8 / 0.7	7.2 / 10.2	4.8 / 3.8	3-44.7 / 5-36.4	4-34.0 / 5-39.0	7/2
BYU	2-13 / 4-13	1-2 / 0-0	35:10 / 24:50	10:20	4.5 / 2.5	7.1 / 7.8	5.7 / 4.9	6-39.8 / 7-45.4	14-125.0 / 7-45.0	3 / 4
LSU	8-13 / 6-10	1-1 / 0-0	34:22 / 25:38	08:44	3.7 / 6.5	9.3 / 11.0	6.3 / 8.8	1-53.0 / 2-38.0	11-69.0 / 5-51.0	2/4
Texas A&M	5-15 / 8-15	0-1 / 0-1	29:27 / 30:33	-01:06	1.1 / 5.2	7.8 / 7.5	3.1 / 6.2	6-54.7 / 2-52.5	0-0.0 / 6-40.0	0/7
Ole Miss	7-16 / 4-14	1-1 / 2-3	32:32 / 27:28	05:04	1.2 / 4.4	6.4 / 6.1	4.2 / 5.0	5-44.6 / 4-46.8	10-70.0 / 5-44.0	2/5
Alabama	4-14 / 6-14	0-0 / 0-0	30:11 / 29:49	00:22	2.8 / 4.2	6.3 / 11.3	4.2 / 6.6	7-53.9 / 7-49.9	2-13.0 / 5-45.0	5/4
Mississippi St.	5-17 / 1-10	1-4 / 0-0	31:25 / 28:35	02:50	2.8 / 3.3	3.1 / 7.1	2.9 / 4.3	6-47.8 / 8-36.9	5-60.0 / 8-49.0	1/4
Totals	46-115 / 37-103	7-13 / 3-7	254:40 / 225:20	29:20	2.9 / 3.7	7.1 / 8.1	4.7 / 5.5	39-48.4 / 40-43.4	53-457.0 / 44-343.0	22 / 31

Note: Game totals are displayed in the format TEAM/OPPONENT for each category

ARKANSAS INDIVIDUAL STATISTICS

Rushing Player att gain loss avg td lg avg/g gp net Rashod Dubinion 8 79 284 24 260 3.3 1 15 32.5 AJ Green 6.0 2 55 8 42 257 5 252 31.5 KJ Jefferson 8 112 428 228 200 1.8 1 25 25.0 3 2.7 2 14 30.3 Raheim Sanders 34 105 14 91 Dominique Johnson 7 20 57 7 50 2.5 0 13 7.1 8 Isaiah Augustave 6 21 0 21 3.5 0 2.6 Tyrone Broden 1 9.0 0 9 1.1 0 Max Fletcher 8 1 0 8 8.0 0 8 1.0 8 8 0 0.0 Isaac TeSlaa 1 0 0 0 0.0 1 0 Jacolby Criswell 1 0 0.0 0.0 0 0

Team	8	1	0	19	-19	-19.0	0	0	-2.4
Total	8	298	1169	297	872	2.9	6	55	109.0
Opponents	8	288	1294	241	1053	3.7	6	45	131.6
Passing									

rassing								
Player	gp	effic	comp-att-int	pct	yds	td	lg	avg/g
KJ Jefferson	8	139.3	143-219-7	65.3	1547	14	65	193.4
Jacolby Criswell	1	382.6	2-2-0	100.0	28	1	14	28.0
Total	8	141.5	145-221-7	65.6	1575	15	65	196.9
Opponents	8	143.0	121-198-8	61.1	1611	13	79	201.4

Receiving							
Player	gp	no.	yds	avg	td	lg	avg/g
Andrew Armstrong	8	43	520	12.1	4	48	65.0
Isaac TeSlaa	8	21	217	10.3	1	36	27.1
Luke Hasz	5	16	253	15.8	3	59	50.6
Rashod Dubinion	8	13	83	6.4	1	26	10.4
Jaedon Wilson	8	10	143	14.3	1	65	17.9
Tyrone Broden	8	9	84	9.3	1	19	10.5
Ty Washington	8	9	133	14.8	2	34	16.6
Isaiah Sategna	8	8	33	4.1	1	14	4.1
Raheim Sanders	3	7	58	8.3	0	38	19.3
AJ Green	8	4	6	1.5	0	7	0.8
Dominique Johnson	7	2	4	2.0	0	6	0.6
Var'Keyes Gumms	7	2	27	13.5	0	25	3.9
Davion Dozier	1	1	14	14.0	1	14	14.0
Total	8	145	1575	10.9	15	65	196.9
Opponents	8	121	1611	13.3	13	79	201.4

ARKANSAS INDIVIDUAL STATISTICS

Scoring

Scoring				PAT	-				
Player	td	fg	kick			pass	dxp	saf	pts
Cam Little	-	12-13	22-22	-	-	-	-	-	58
Andrew Armstrong	4	-	-	-	1	-	-	-	26
Luke Hasz	3	-	-	-	1	-	-	-	20
AJ Green	2	-	-	-	-	-	-	-	12
Raheim Sanders	2	-	-	-	-	-	-	-	12
Rashod Dubinion	2	-	-	-	-	-	-	-	12
Ty Washington	2	-	-	-	-	-	-	-	12
Isaiah Sategna	2	-	-	-	-	-	-	-	12
KJ Jefferson	1	-	-	-	-	2	-	-	6
Tyrone Broden	1	-	-	-	-	-	-	-	6
Antonio Grier	1	-	-	-	-	-	-	-	6
Isaac TeSlaa	1	-	-	-	-	-	-	-	6
Lorando Johnson	1	-	-	-	-	-	-	-	6
Jaedon Wilson	1	-	-	-	-	-	-	-	6
Davion Dozier	1	-	-	-	-	-	-	-	6
Brad Spence	1	-	-	-	-	-	-	-	6
Total	25	12-13	22-22	0	2	2	0	0	212
Opponents	21	12-17	21-21	0	0	0	0	0	183

Field Goals

Player	fg	pct.	01-19	20-29	30-39	40-49	50-99	lg b	λlk
Cam Little	12-13	92.3	0-0	6-6	0-0	2-3	4-4	56	0
Opponents	12-17	70.6	0-0	4-5	5-5	3-6	0-1	48	0

FG Sequence

Team Name	Arkansas	Opponents
BYU	(26),49	(43),50
LSU	(23),(23),(40)	(24),(20)
Texas A&M	(52),(25),(50)	(42),49,(34),48
Ole Miss	(56),(26)	(27),49,(22)
Alabama	(55),(49)	(30)
Mississippi St.	(24)	29
Western Caro.		(34),(33)
Kent St.		(48),(38)

Numbers in (parentheses) indicate field goal was made

Total Offense

Player	g	plays	rush	pass	total	avg/g
KJ Jefferson	8	331	200	1547	1747	218.4
Rashod Dubinion	8	79	260	0	260	32.5
AJ Green	8	42	252	0	252	31.5
Raheim Sanders	3	34	91	0	91	30.3
Dominique Johnson	7	20	50	0	50	7.1
Jacolby Criswell	1	3	0	28	28	28.0
Isaiah Augustave	8	6	21	0	21	2.6
Tyrone Broden	8	1	9	0	9	1.1
Max Fletcher	8	1	8	0	8	1.0
Team	8	0	-19	0	-19	-2.4
Total	8	519	872	1575	2447	305.9
Opponents	8	486	1053	1611	2664	333.0

Punting

Player	no.	yds	avg	lg	tb	fc	i20	50+	blk
Max Fletcher	39	1886	48.4	70	2	11	13	18	0
Total	39	1886	48.4	70	2	11	13	18	0
Opponents	40	1734	43.4	59	2	16	13	13	0

Kickoffs

Player	no.	yds	avg	tb	ob	retn	net	ydln
Cam Little	40	2582	64.6	36	0			
Blake Ford	2	130	65.0	2	0			
Total	42	2712	64.6	38	0	4	40	25
Opponents	40	2504	62.6	23	1	14	40	25

GAME-BY-GAME OFFENSIVE LINE SNAPS													
Player	Total	WCU	KENT	BYU	LSU	TAMU	MISS	ALA	MSU	FLA	AUB	FIU	MIZ
Beaux Limmer	529	55	65	79	71	58	69	63	69				
Patrick Kutas	526	55	65	76	71	58	69	63	69				
Josh Braun	510	55	46	79	71	58	69	63	69				
Brady Latham	474	-	65	79	71	58	69	63	69				
Andrew Chamblee	346	49	42	72	17	16	69	63	28				
Devon Manuel	191	31	23	-	54	42	-	-	41				
Ty'Kieast Crawford	75	55	20	0	0	0	-	-	-				
E'Marion Harris	17	7	-	10	-	-	0	0	0				
Amaury Wiggins	8	8	-	-	-	-	-	-	-				
Josh Street	7	7	-	0	0	0	0	0	0				

ARKANSAS INDIVIDUAL STATISTICS

All Purpose

Player	g	rush	rcv	pr	kr	ir	total	avg/g
Andrew Armstrong	8	0	520	0	0	0	520	65.0
Isaiah Sategna	8	0	33	164	298	0	495	61.9
Rashod Dubinion	8	260	83	0	0	0	343	42.9
AJ Green	8	252	6	0	0	0	258	32.3
Luke Hasz	5	0	253	0	0	0	253	50.6
Isaac TeSlaa	8	0	217	0	0	0	217	27.1
KJ Jefferson	8	200	0	0	0	0	200	25.0
Raheim Sanders	3	91	58	0	0	0	149	49.7
Jaedon Wilson	8	0	143	0	0	0	143	17.9
Ty Washington	8	0	133	0	0	0	133	16.6
Tyrone Broden	8	9	84	0	0	0	93	11.6
Brad Spence	8	0	0	0	0	85	85	10.6
Dominique Johnson	7	50	4	0	0	0	54	7.7
Dwight McGlothern	5	0	0	0	0	31	31	6.2
Var'Keyes Gumms	7	0	27	0	0	0	27	3.9
Antonio Grier	7	0	0	0	0	25	25	3.6
Isaiah Augustave	8	21	0	0	0	0	21	2.6
Lorando Johnson	8	0	0	0	0	20	20	2.5
Davion Dozier	1	0	14	0	0	0	14	14.0
Max Fletcher	8	8	0	0	0	0	8	1.0
Team	8	-19	0	0	0	0	-19	-2.4
Total	8	872	1575	164	298	161	3070	383.8
Opponents	8	1053	1611	196	93	81	3034	379.3

Punt Returns

Player	no.	yds	avg	td	lg
Isaiah Sategna	10	164	16.4	1	88
Total	10	164	16.4	1	88
Opponents	11	196	17.8	1	76

Interceptions

Player	no.	yds	avg	td	lg
Dwight McGlothern	2	31	15.5	0	16
Hudson Clark	1	0	0.0	0	0
Antonio Grier	1	25	25.0	1	25
Lorando Johnson	1	20	20.0	1	20
Alfahiym Walcott	1	0	0.0	0	0
Jayden Johnson	1	0	0.0	0	0
Brad Spence	1	85	85.0	1	85
Total	8	161	20.1	3	85
Opponents	7	81	11.6	1	28

Kick Returns

Player	no.	yds	avg	td	lg
Isaiah Sategna	13	298	22.9	0	36
Total	13	298	22.9	0	36
Opponents	4	93	23.3	0	46

Fumble Returns

i dilibic neti	41113				
Player	no.	yds	avg	td	lg
Hudson Clark	1	1	1.0	0	1
Antonio Grier	1	0	0.0	0	0
TJ Metcalf	1	0	0.0	0	0
Brad Spence	1	0	0.0	0	0
Total	4	1	0.3	0	1
Opponents	2	0	0.0	0	0

ARKANSAS DEFENSIVE STATISTICS

				Ta	ckles		Sacks	Pass	defen	se	Fumbl	es	blk	(d
##	Player	gp	ua	а	tot	tfl/yds	no-yds	int-yds	brup	qbh	fr-yds	ff	kick	saf
28	Jaheim Thomas	8	31	43	74	6.5-24	3.5-15		2	4				
27	Chris Paul Jr.	7	20	29	49	4.5-15	1-6		1					
8	Jayden Johnson	8	20	22	42	1.5-4		1-0	2			1		
13	Alfahiym Walcott	8	21	16	37			1-0	1					
40	Landon Jackson	8	19	15	34	10.5-67	5.5-48		1	2				
17	Hudson Clark	8	21	12	33	2.5-12	0.5-3	1-0	2	1	1-1			
5	Cameron Ball	7	3	18	21	1.5-2	0.5-0					1		
1	Lorando Johnson	8	11	7	18	2-8		1-20	2					
3	Antonio Grier	7	5	12	17			1-25			1-0			
9	Taurean Carter	8	4	11	15	2-5	1-4			1				
36	Jordan Crook	8	4	11	15					1		1		
15	Jaheim Singletary	8	9	5	14	0.5-1			4					
22	Brad Spence	8	5	9	14	0.5-1		1-85			1-0			
11	Jaylon Braxton	7	6	7	13				5					
50	Eric Gregory	8	5	7	12	1.5-2			1	5				
7	Trajan Jeffcoat	8	6	5	11	7-29	2.5-14			3				
93	Keivie Rose	8	5	5	10	3.5-22	2.5-21							
2	Dwight McGlothern	5	9		9	2-7		2-31	2			1		
18	TJ Metcalf	8	6	1	7						1-0			
10	Anthony Booker Jr.	7	2	5	7	1.5-1	0.5-0							
58	Jashaud Stewart	4	2	5	7	2-8	0.5-4			2				
25	Kee'yon Stewart	6	5	1	6									
56	Zach Williams	8	1	4	5									
6	John Morgan III	7	2	3	5	2-12	2-12					1		
0	Nico Davillier	8	2	3	5	2.5-9	1-4							
35	Mani Powell	6	2	2	4									
94	Jon Hill	1		4	4									
4	Malik Chavis	4	1	3	4	1-11	1-11							
95	lan Geffrard	4		2	2									
75	Patrick Kutas	8	2		2									
21	Jaylen Lewis	1		2	2									
41	Kyle Thompson	1		2	2									
17	Tyrone Broden	8	1		1									
24	LaDarrius Bishop	7		1	1									
0	AJ Green	8	1		1									
33	Dylan Hasz	8		1	1									
97	Quincy Rhodes Jr.	5	1		1									
48	Eli Stein	8		1	1									
	Totals	8	232	274	506	55-240	22-142	8-161	23	19	4-1	5	0	0
	Opponents	8	245	352	597	61-312	31-228	7-81	20	19	2-0	9	0	0

ARKANSAS INDIVIDUAL GAME HIGHS

RUSHES	18	KJ Jefferson vs Texas A&M (N) (09/30/2023)
YARDS RUSHING	86	AJ Green vs BYU (09/16/2023)
TD RUSHES	2	AJ Green vs BYU (09/16/2023)
	2	Raheim Sanders vs Western Caro. (09/02/2023)
LONG RUSH	55	AJ Green vs BYU (09/16/2023)
PASS ATTEMPTS	39	KJ Jefferson at Ole Miss (10/07/2023)
PASS COMPLETIONS	25	KJ Jefferson at Ole Miss (10/07/2023)
YARDS PASSING	289	KJ Jefferson at LSU (09/23/2023)
TD PASSES	3	KJ Jefferson at LSU (09/23/2023)
	3	KJ Jefferson vs Western Caro. (09/02/2023)
LONG PASS	65	KJ Jefferson vs Western Caro. (09/02/2023)
RECEPTIONS	9	Andrew Armstrong vs BYU (09/16/2023)
YARDS RECEIVING	116	Luke Hasz at LSU (09/23/2023)
TD RECEPTIONS	2	Ty Washington at Ole Miss (10/07/2023)
	2	Luke Hasz at LSU (09/23/2023)
	2	Andrew Armstrong vs Kent St. (09/09/2023)
LONG RECEPTION	65	Jaedon Wilson vs Western Caro. (09/02/2023)
PUNTS	7	Max Fletcher at Alabama (10/14/2023)
PUNTING AVG	54.7	Max Fletcher vs Texas A&M (N) (09/30/2023)
LONG PUNT	70	Max Fletcher at Alabama (10/14/2023)
PUNTS INSIDE 20	4	Max Fletcher vs Mississippi St. (10/21/2023)
	4	Max Fletcher at Alabama (10/14/2023)
LONG PUNT RETURN	88	Isaiah Sategna vs BYU (09/16/2023)
LONG KICKOFF RETURN	36	Isaiah Sategna vs Texas A&M (N) (09/30/2023)
TACKLES	13	Jaheim Thomas at LSU (09/23/2023)
SACKS	3.5	Landon Jackson at Alabama (10/14/2023)
TACKLES FOR LOSS	3.5	Landon Jackson at Alabama (10/14/2023)

ARKANSAS TEAM GAME HIGHS

RUSHES	45	Kent St. (09/09/2023)
YARDS RUSHING	177	BYU (09/16/2023)
YARDS PER RUSH	4.5	BYU (09/16/2023)
TD RUSHES	3	Western Caro. (09/02/2023)
PASS ATTEMPTS	39	at Ole Miss (10/07/2023)
PASS COMPLETIONS	25	at Ole Miss (10/07/2023)
YARDS PASSING	289	at LSU (09/23/2023)
YARDS PER PASS	11.0	Western Caro. (09/02/2023)
TD PASSES	4	Western Caro. (09/02/2023)
TOTAL PLAYS	74	BYU (09/16/2023)
TOTAL OFFENSE	426	at LSU (09/23/2023)
YARDS PER PLAY	6.3	at LSU (09/23/2023)
POINTS	56	Western Caro. (09/02/2023)
SACKS BY	7	Kent St. (09/09/2023)
FIRST DOWNS	25	at LSU (09/23/2023)
PENALTIES	14	BYU (09/16/2023)
PENALTY YARDS	125	BYU (09/16/2023)
TURNOVERS	2	Mississippi St. (10/21/2023)
	2	at Ole Miss (10/07/2023)
	2	at LSU (09/23/2023)
	2	BYU (09/16/2023)
PUNTS	7	at Alabama (10/14/2023)
PUNTING AVG	54.7	vs Texas A&M (N) (09/30/2023)
LONG PUNT	70	at Alabama (10/14/2023)
PUNTS INSIDE 20	4	Mississippi St. (10/21/2023)
	4	at Alabama (10/14/2023)
LONG PUNT RETURN	88	BYU (09/16/2023)

OPPONENT INDIVIDUAL GAME HIGHS

The state of the s		MENT INDIVIDUAL CAME
RUSHES	23	LJ Martin vs BYU (09/16/2023)
YARDS RUSHING	107	Le'Veon Moss vs Texas A&M (N) (09/30/2023)
TD RUSHES	2	LJ Martin vs BYU (09/16/2023)
LONG RUSH	45	LJ Martin vs BYU (09/16/2023)
PASS ATTEMPTS	29	Jayden Daniels at LSU (09/23/2023)
PASS COMPLETIONS	20	Jayden Daniels at LSU (09/23/2023)
YARDS PASSING	320	Jayden Daniels at LSU (09/23/2023)
TD PASSES	4	Jayden Daniels at LSU (09/23/2023)
LONG PASS	79	Jalen Milroe at Alabama (10/14/2023)
RECEPTIONS	8	Malik Nabers at LSU (09/23/2023)
YARDS RECEIVING	133	Brian Thomas Jr. at LSU (09/23/2023)
TD RECEPTIONS	2	Brian Thomas Jr. at LSU (09/23/2023)
	2	Malik Nabers at LSU (09/23/2023)
LONG RECEPTION	79	Kobe Prentice at Alabama (10/14/2023)
FIELD GOALS	2	Caden Davis at Ole Miss (10/07/2023)
	2	Randy Bond vs Texas A&M (N) (09/30/2023)
	2	Damian Ramos at LSU (09/23/2023)
	2	Andrew Glass vs Kent St. (09/09/2023)
		Richard McCollum vs Western Caro. (09/02/2023)
LONG FIELD GOALS	48	Andrew Glass vs Kent St. (09/09/2023)
PUNTS		James Burnip at Alabama (10/14/2023)
	7	Ryan Rehkow vs BYU (09/16/2023)
PUNTING AVG	52.5	Nik Constantinou vs Texas A&M (N) (09/30/2023)
LONG PUNT	59	James Burnip at Alabama (10/14/2023)
PUNTS INSIDE 20	2	Keelan Crimmins vs Mississippi St. (10/21/2023)
	2	James Burnip at Alabama (10/14/2023)
		Nik Constantinou vs Texas A&M (N) (09/30/2023)
	1	Josh Smith vs Kent St. (09/09/2023)
		Stephen Brantley vs Western Caro. (09/02/2023)
LONG PUNT RETURN		Ainias Smith vs Texas A&M (N) (09/30/2023)
LONG KICKOFF RETURN		Parker Kingston vs BYU (09/16/2023)
TACKLES		Nathaniel Watson vs Mississippi St. (10/21/2023)
SACKS		Nathaniel Watson vs Mississippi St. (10/21/2023)
TACKLES FOR LOSS		Walter Nolen vs Texas A&M (N) (09/30/2023)
INTERCEPTIONS		Shawn Preston Jr. vs Mississippi St. (10/21/2023)
		John Saunders Jr. at Ole Miss (10/07/2023)
	1	Ashanti Cistrunk at Ole Miss (10/07/2023)
	1	Chris Russell Jr. vs Texas A&M (N) (09/30/2023)
	1	Andre Sam at LSU (09/23/2023)
		Zy Alexander at LSU (09/23/2023)
	1	Max Tooley vs BYU (09/16/2023)

OPPONENT TEAM GAME HIGHS

RUSHES	45	at Ole Miss (10/07/2023)
YARDS RUSHING	204	vs Texas A&M (N) (09/30/2023)
YARDS PER RUSH	6.5	at LSU (09/23/2023)
TD RUSHES	2	at Ole Miss (10/07/2023)
	2	BYU (09/16/2023)
PASS ATTEMPTS	40	Western Caro. (09/02/2023)
PASS COMPLETIONS	25	Western Caro. (09/02/2023)
YARDS PASSING	320	at LSU (09/23/2023)
YARDS PER PASS	11.3	at Alabama (10/14/2023)
TD PASSES	4	at LSU (09/23/2023)
TOTAL PLAYS	70	at Ole Miss (10/07/2023)
	70	Western Caro. (09/02/2023)
TOTAL OFFENSE	509	at LSU (09/23/2023)
YARDS PER PLAY	8.8	at LSU (09/23/2023)
POINTS	38	BYU (09/16/2023)
SACKS BY	7	vs Texas A&M (N) (09/30/2023)
FIRST DOWNS	26	at LSU (09/23/2023)
PENALTIES	8	Mississippi St. (10/21/2023)
PENALTY YARDS	51	at LSU (09/23/2023)
TURNOVERS	5	Western Caro. (09/02/2023)
PUNTS	8	Mississippi St. (10/21/2023)
PUNTING AVG	52.5	vs Texas A&M (N) (09/30/2023)
LONG PUNT	59	at Alabama (10/14/2023)
PUNTS INSIDE 20	3	Mississippi St. (10/21/2023)
LONG PUNT RETURN	76	vs Texas A&M (N) (09/30/2023)

ARKANSAS 3RD-DOWN CONVERSIONS

Date	Opponent		Score	Over	all	1st	Qtr	2nd	Qtr	3rd (Qtr	4th	Qtr	Over	time
09/02/2023	Western Caro.	W	56-13	6-13	46.2	2-3	66.7	1-5	20.0	2-3	66.7	1-2	50.0	0-0	0.0
09/09/2023	Kent St.	W	28-6	9-14	64.3	1-3	33.3	2-3	66.7	4-5	80.0	2-3	66.7	0-0	0.0
09/16/2023	BYU	L	31-38	2-13	15.4	0-4	0.0	0-2	0.0	2-3	66.7	0-4	0.0	0-0	0.0
09/23/2023	at LSU	L	31-34	8-13	61.5	2-4	50.0	2-3	66.7	1-3	33.3	3-3	100.0	0-0	0.0
09/30/2023	vs Texas A&M	L	22-34	5-15	33.3	4-5	80.0	0-3	0.0	0-3	0.0	1-4	25.0	0-0	0.0
10/07/2023	at Ole Miss	L	20-27	7-16	43.8	2-4	50.0	1-5	20.0	3-5	60.0	1-2	50.0	0-0	0.0
10/14/2023	at Alabama	L	21-24	4-14	28.6	2-5	40.0	0-3	0.0	0-3	0.0	2-3	66.7	0-0	0.0
10/21/2023	Mississippi St.	L	3-7	5-17	29.4	1-4	25.0	1-3	33.3	1-3	33.3	2-7	28.6	0-0	0.0
	Arkansas		,	46-115	40.0	14-32	43.8	7-27	25.9	13-28	46.4	12-28	42.9	0-0	0.0
	Opponents			37-103	35.9	7-25	28.0	11-26	42.3	2-18	11.1	17-34	50.0	0-0	0.0

A DIZABIOAC	AMERICA DISTRICT	ALILIEDGIALIA
ARKANSAS	VIH-NUMM L.	INVEDSIONS
AINNANJAJ		

Date	Opponent		Score	Ove	erall	1s ⁻	t Qtr	2nd	d Qtr	3rc	d Qtr	4tl	n Qtr	Over	time
09/02/2023	Western Caro.	W	56-13	2-2	100.0	0-0	0.0	2-2	100.0	0-0	0.0	0-0	0.0	0-0	0.0
09/09/2023	Kent St.	W	28-6	1-2	50.0	0-0	0.0	0-0	0.0	0-1	0.0	1-1	100.0	0-0	0.0
09/16/2023	BYU	L	31-38	1-2	50.0	0-0	0.0	0-0	0.0	0-1	0.0	1-1	100.0	0-0	0.0
09/23/2023	at LSU	L	31-34	1-1	100.0	0-0	0.0	0-0	0.0	1-1	100.0	0-0	0.0	0-0	0.0
09/30/2023	vs Texas A&M	L	22-34	0-1	0.0	0-0	0.0	0-1	0.0	0-0	0.0	0-0	0.0	0-0	0.0
10/07/2023	at Ole Miss	L	20-27	1-1	100.0	1-1	100.0	0-0	0.0	0-0	0.0	0-0	0.0	0-0	0.0
10/14/2023	at Alabama	L	21-24	0-0	0.0	0-0	0.0	0-0	0.0	0-0	0.0	0-0	0.0	0-0	0.0
10/21/2023	Mississippi St.	L	3-7	1-4	25.0	0-0	0.0	0-0	0.0	0-1	0.0	1-3	33.3	0-0	0.0
	Arkansas			7-13	53.8	1-1	100.0	2-3	66.7	1-4	25.0	3-5	60.0	0-0	0.0
	Opponents			3-7	42.9	1-1	100.0	0-0	0.0	1-3	33.3	1-3	33.3	0-0	0.0

	ANSA	S TIM	- 7 -	/ ~/ ~/ =	SSION
$\Delta \bowtie \Lambda$	$\Delta N > \Delta$	> 11M			III III
	_	~		~~,	~~1

Date	Opponent		Score	Overall	1st Qtr	2nd Qtr	3rd Qtr	4th Qtr	Overtime
09/02/2023	Western Caro.	W	56-13	29:17	06:37	09:48	06:35	06:17	00:00
09/09/2023	Kent St.	W	28-6	32:16	03:25	06:31	08:21	13:59	00:00
09/16/2023	BYU	L	31-38	35:10	09:40	09:04	08:10	08:16	00:00
09/23/2023	at LSU	L	31-34	34:22	08:20	10:35	08:16	07:11	00:00
09/30/2023	vs Texas A&M	L	22-34	29:27	08:21	08:20	05:11	07:35	00:00
10/07/2023	at Ole Miss	L	20-27	32:32	08:19	08:10	10:05	05:58	00:00
10/14/2023	at Alabama	L	21-24	30:11	07:58	06:47	07:47	07:39	00:00
10/21/2023	Mississippi St.	L	3-7	31:25	06:28	06:58	09:33	08:26	00:00
	Arkansas		Total	254:40	59:08	66:13	63:58	65:21	00:00
			Avg.	31:50	07:24	08:17	08:00	08:10	00:00
	Opponents		Total	225:20	48:40	65:59	41:00	69:41	00:00
			Avg.	28:10	06:05	08:15	05:08	08:43	00:00

ARKANSAS PASSING GAME-BY-GAME STATISTICS

#1 KJ Jefferson	Comp	Att	Int	Pct	Yards	TD	Long	Sacked	Effic.
Western Caro.	18	23	0	78.3	246	3	65	1-13	211.1
Kent St.	13	19	0	68.4	136	2	36	2-15	163.3
BYU	24	35	1	68.6	247	1	30	4-19	131.6
LSU	21	31	2	67.7	289	3	59	4-27	165.1
Texas A&M	9	17	1	52.9	132	1	48	7-41	125.8
Ole Miss	25	39	2	64.1	250	2	34	5-33	124.6
Alabama	14	24	0	58.3	150	2	25	4-38	138.3
Mississippi St.	19	31	1	61.3	97	0	19	4-36	81.1
Totals	143	219	7	65.3	1547	14	65	31-222	139.3

#6 Jacolby Criswell	Comp	Att	Int	Pct	Yards	TD	Long	Sacked	Effic.
Western Caro.	2	2	0	100.0	28	1	14	0-0	382.6
Totals	2	2	0	100.0	28	1	14	0-0	382.6

ARKANSAS RUSHING/RECEIVING GAME-BY-GAME STATISTICS

Player	No-Yds/TD	wcu	KentSt	BYU	LSU	TA&M	ОМ	Bama	MSU
KJ Jefferson	112-200/1	5-11/1	13-48/0	13-21/0	16-48/0	183/0	17-11/0	14-26/0	16-38/0
Rashod Dubinion	79-260/1	3-15/0	10-34/1	13-47/0	15-78/0	6-3/0	4-10/0	14-26/0	14-47/0
AJ Green	42-252/2	4-22/0	15-82/0	9-86/2	3-0/0	1-5/0	-	6-44/0	4-13/0
Raheim Sanders	34-91/2	15-42/2	DNP	DNP	DNP	11-34/0	8-15/0	DNP	DNP
Dominique Johnson	20-50/0	3-14/0	7-8/0	2-14/0	2-3/0	1-2/0	DNP	2-4/0	3-5/0
Isaiah Augustave	6-21/0	4-20/0	-	-	-	2-1/0	-	-	-
Tyrone Broden	1-9/0	-	-	1-9/0	-	-	-	-	-
Max Fletcher	1-8/0	-	-	-	1-8/0	-	-	-	-
Isaac TeSlaa	1-0/0	-	-	1-0/0	-	-	-	-	-
Jacolby Criswell	1-0/0	1-0/0	DNP						

Receiving

Player	No-Yds/TD	wcu	KentSt	BYU	LSU	TA&M	ОМ	Bama	MSU
Andrew Armstrong	43-520/4	5-78/1	4-21/2	9-98/0	6-76/0	3-78/1	8-86/0	4-48/0	4-35/0
Isaac TeSlaa	21-217/1	3-66/1	3-51/0	4-26/0	3-31/0	1-0/0	1-7/0	4-25/0	2-11/0
Luke Hasz	16-253/3	2-19/0	3-26/0	4-78/1	6-116/2	1-14/0	DNP	DNP	DNP
Rashod Dubinion	13-83/1	1-1/0	-	1-7/0	3-35/0	-	2-15/0	1-14/1	5-11/0
Jaedon Wilson	10-143/1	3-83/1	2-31/0	2-16/0	-	-	1-6/0	-	2-7/0
Ty Washington	9-133/2	-	-	-	-	-	7-90/2	1-24/0	1-19/0
Tyrone Broden	9-84/1	1-3/0	-	1-12/0	3-31/1	-	2-23/0	-	2-15/0
Isaiah Sategna	8-33/1	2-14/0	-	1-5/0	-	1-2/0	-	2-19/1	27/0
Raheim Sanders	7-58/0	24/0	DNP	DNP	DNP	2-36/0	3-26/0	DNP	DNP
AJ Green	4-6/0	-	1-7/0	1-7/0	-	-	13/0	15/0	-
Var'Keyes Gumms	2-27/0	-	-	-	-	1-2/0	DNP	1-25/0	-
Dominique Johnson	2-4/0	-	-	12/0	-	-	DNP	-	1-6/0
Davion Dozier	1-14/1	1-14/1	DNP	DNP	DNP	DNP	DNP	DNP	DNP

ARKANSAS RETURNS GAME-BY-GAME STATISTICS

Punt Returns

Player	No-Yds	WCU	KentSt	BYU	LSU	TA&M	ОМ	Bama	MSU
Isaiah Sategna	10-164	2-51	1-8	3-95	-	1-3	1-2	2-5	-

Kick Returns

Player	No-Yds	wcu	KentSt	BYU	LSU	TA&M	ОМ	Bama	MSU
Isaiah Sategna	13-298	2-46	1-17	3-74	1-19	3-82	-	2-36	1-24

Interceptions Returns

Player	No-Yds	wcu	KentSt	BYU	LSU	TA&M	ОМ	Bama	MSU
Dwight McGlothern	2-31	1-16	-	-	1-15	-	DNP	DNP	DNP
Brad Spence	1-85	1-85	-	-	-	-	-	-	-
Antonio Grier	1-25	DNP	1-25	-	-	-	-	-	-
Lorando Johnson	1-20	-	-	-	-	1-20	-	-	-
Jayden Johnson	1-0	1-0	-	-	-	-	-	-	-
Alfahiym Walcott	1-0	-	-	-	-	-	-	-	1-0
Hudson Clark	1-0	1-0	-	-	-	-	-	-	-

Fumble Returns

Player	No-Yds	WCU	KentSt	BYU	LSU	TA&M	ОМ	Bama	MSU
Hudson Clark	1-1	-	-	1-1	-	-	-	-	-
Antonio Grier	1-0	DNP	-	-	-	1-0	-	-	-
TJ Metcalf	1-0	1-0	-	-	-	-	-	-	-
Brad Spence	1-0	-	-	-	-	1-0	-	-	-

ARKANSAS TACKLES FOR LOSS GAME-BY-GAME STATISTICS

Player	UA-A	Total	WCU	KentSt	BYU	LSU	TA&M	ОМ	Bama	MSU
Landon Jackson	9-3	10.5	1.5-12	1.5-17	3.0-13	-	1.0-1	-	3.5-24	-
Trajan Jeffcoat	6-2	7.0	-	2.0-11	2.0-5	-	-	3.0-13	-	-
Jaheim Thomas	4-5	6.5	1.5-8	2.0-8	1.0-3	0.5-1	-	1.0-1	0.5-3	-
Chris Paul Jr.	2-5	4.5	-	1.0-6	1.5-6	-	1.0-1	-	DNP	1.0-2
Keivie Rose	2-3	3.5	1.5-8	0.5-6	-	1.0-8	-	-	-	0.5-0
Nico Davillier	2-1	2.5	-	-	-	-	-	1.5-5	-	1.0-4
Hudson Clark	2-1	2.5	1.0-5	-	-	-	-	1.0-4	0.5-3	-
Lorando Johnson	2-0	2.0	1.0-7	-	-	-	-	-	-	1.0-1
Dwight McGlothern	2-0	2.0	1.0-4	-	-	-	1.0-3	DNP	DNP	DNP
John Morgan III	2-0	2.0	-	1.0-6	1.0-6	-	-	DNP	-	-
Taurean Carter	1-2	2.0	1.0-4	0.5-1	0.5-0	-	-	-	-	-
Jashaud Stewart	1-2	2.0	DNP	1.0-3	-	DNP	DNP	DNP	0.5-4	0.5-1
Cameron Ball	1-1	1.5	-	-	-	0.5-0	-	-	DNP	1.0-2
Jayden Johnson	1-1	1.5	-	0.5-0	-	-	-	-	-	1.0-4
Anthony Booker Jr.	1-1	1.5	1.0-1	0.5-0	-	DNP	-	-	-	-
Eric Gregory	1-1	1.5	-	0.5-1	-	-	1.0-1	-	-	-
Malik Chavis	1-0	1.0	DNP	DNP	DNP	DNP	-	1.0-11	-	-
Jaheim Singletary	0-1	0.5	0.5-1	-	-	-	-	-	-	-
Brad Spence	0-1	0.5	-	-	-	-	-	0.5-1	-	-

ARKANSAS SACKS GAME-BY-GAME STATISTICS

Player	UA-A	Total	wcu	KentSt	BYU	LSU	TA&M	ОМ	Bama	MSU
Landon Jackson	5-1	5.5	-	1-15	1-9	-	-	-	3.5-24	-
Jaheim Thomas	2-3	3.5	-	1.5-8	1-3	0.5-1	-	-	0.5-3	-
Trajan Jeffcoat	2-1	2.5	-	1.5-9	-	-	-	1-5	-	-
Keivie Rose	2-1	2.5	1-7	0.5-6	-	1-8	-	-	-	-
John Morgan III	2-0	2	-	1-6	1-6	-	-	DNP	-	-
Nico Davillier	1-0	1	-	-	-	-	-	-	-	1-4
Malik Chavis	1-0	1	DNP	DNP	DNP	DNP	-	1-11	-	-
Taurean Carter	1-0	1	1-4	-	-	-	-	-	-	-
Chris Paul Jr.	0-2	1	-	1-6	-	-	-	-	DNP	-
Cameron Ball	0-1	0.5	-	-	-	0.5-0	-	-	DNP	-
Anthony Booker Jr.	0-1	0.5	-	0.5-0	-	DNP	-	-	-	-
Hudson Clark	0-1	0.5	-	-	-	-	-	-	0.5-3	-
Jashaud Stewart	0-1	0.5	DNP	-	-	DNP	DNP	DNP	0.5-4	-

ARKANSAS TOTAL TACKLES GAME-BY-GAME STATISTICS

Player	S-A	Total	wcu	KentSt	BYU	LSU	TA&M	ОМ	Bama	MSU
Jaheim Thomas	31-43	74	4-4	3-9	7-3	2-11	4-1	5-6	6-4	0-5
Chris Paul Jr.	20-29	49	1-4	3-2	3-4	3-5	7-2	0-3	DNP	3-9
Jayden Johnson	20-22	42	4-1	3-5	1-1	1-2	2-3	4-7	1-2	4-1
Alfahiym Walcott	21-16	37	2-1	1-1	2-1	5-3	3-2	3-4	4-0	1-4
Landon Jackson	19-15	34	2-2	1-1	4-0	0-1	2-1	1-4	7-4	2-2
Hudson Clark	21-12	33	2-0	0-1	2-0	5-3	5-1	2-2	4-1	1-4
Cameron Ball	3-18	21	0-2	1-3	0-1	1-5	0-2	0-2	DNP	1-3
Lorando Johnson	11-7	18	2-0	0-1	0-1	1-2	1-1	4-1	2-0	1-1
Antonio Grier	5-12	17	DNP	1-2	-	-	1-1	1-4	2-5	-
Taurean Carter	4-11	15	2-1	0-4	1-3	0-1	1-0	0-1	-	0-1
Jordan Crook	4-11	15	1-1	0-1	-	-	2-3	1-3	0-2	0-1
Jaheim Singletary	9-5	14	4-2	0-1	-	2-1	2-1	-	1-0	-
Brad Spence	5-9	14	0-2	1-2	1-0	-	2-2	0-2	1-1	-
Jaylon Braxton	6-7	13	2-1	-	1-1	-	2-1	1-2	DNP	0-2
Eric Gregory	5-7	12	1-0	1-2	0-1	0-2	2-0	1-1	0-1	-
Trajan Jeffcoat	6-5	11	-	1-2	2-0	-	0-1	3-1	0-1	-
Keivie Rose	5-5	10	1-1	2-1	0-1	1-0	1-0	0-1	-	0-1
Dwight McGlothern	9-0	9	1-0	-	3-0	3-0	2-0	DNP	DNP	DNP
TJ Metcalf	6-1	7	4-0	-	1-0	-	-	-	1-1	-
Anthony Booker Jr.	2-5	7	1-0	0-1	0-1	DNP	-	0-3	1-0	-
Jashaud Stewart	2-5	7	DNP	1-1	1-1	DNP	DNP	DNP	0-1	0-2
Kee'yon Stewart	5-1	6	DNP	1-0	0-1	DNP	-	-	4-0	-
Nico Davillier	2-3	5	0-1	0-1	-	-	-	1-1	-	1-0
John Morgan III	2-3	5	0-1	1-1	1-0	-	0-1	DNP	-	-
Zach Williams	1-4	5	-	0-2	-	-	-	0-1	1-0	0-1
Mani Powell	2-2	4	-	-	1-1	DNP	0-1	DNP	1-0	-
Malik Chavis	1-3	4	DNP	DNP	DNP	DNP	-	1-1	0-1	0-1
Jon Hill	0-4	4	0-4	DNP	DNP	DNP	DNP	DNP	DNP	DNP
Patrick Kutas	2-0	2	-	-	1-0	-	-	1-0	-	-
Jaylen Lewis	0-2	2	0-2	DNP	DNP	DNP	DNP	DNP	DNP	DNP
Kyle Thompson	0-2	2	0-2	DNP	DNP	DNP	DNP	DNP	DNP	DNP
Ian Geffrard	0-2	2	0-2	DNP	DNP	-	-	-	DNP	DNP
AJ Green	1-0	1	-	-	1-0	-	-	-	-	-
Tyrone Broden	1-0	1	1-0	-	-	-	-	-	-	-
Quincy Rhodes Jr.	1-0	1	1-0	DNP	DNP	DNP	-	-	-	-
LaDarrius Bishop	0-1	1	0-1	-	-	-	-	-	-	DNP
Dylan Hasz	0-1	1	0-1	-	-	-	-	-	-	-
Eli Stein	0-1	1	-	-	0-1	-	-	-	-	-

ARKANSAS FUMBLES GAME-BY-GAME STATISTICS

Fumbles

Player	No-Lost	WCU	KentSt	BYU	LSU	TA&M	ОМ	Bama	MSU
KJ Jefferson	9-1	1-0	-	2-0	2-0	-	2-0	-	2-1
Isaiah Sategna	2-0	-	-	-	-	2-0	-	-	-

Fumbles Forced

Player	Number	wcu	KentSt	BYU	LSU	TA&M	ОМ	Bama	MSU
Dwight McGlothern	1	-	-	1	-	-	DNP	DNP	DNP
Cameron Ball	1	-	-	-	-	-	-	DNP	1
John Morgan III	1	-	-	1	-	-	DNP	-	-
Jayden Johnson	1	1	-	-	-	-	-	-	-
Jordan Crook	1	-	-	-	-	1	-	-	-

Fumbles Recovered

Player	Number	WCU	KentSt	BYU	LSU	TA&M	ОМ	Bama	MSU
Antonio Grier	1	DNP	-	-	-	1	-	-	-
Hudson Clark	1	-	-	1	-	-	-	-	-
TJ Metcalf	1	1	-	-	-	-	-	-	-
Brad Spence	1	-	-	-	-	1	-	-	-

WEEKLY MEDIA SCHEDULE: FLORIDA

No media availability

Presser: Coach Pittman

TUES

Zoom: Student-Athletes

WED

10:40 a.m. SEC Teleconference: Coach Pittman

2 p.m. Zoom: Coach Pittman

Sam Pittman Live

THUR

No media availability

FRI

No media availability

SAT

Gameday at Florida Kickoff - 11 a.m. TV - ESPN2

Postgame Presser Coach Pittman & Student-Athletes

ARKANSAS COMMUNICATIONS



KYLE PARKINSON Associate AD/Communications

Cell(479) 387-4753 Email.....kparkin@uark.edu Twitter......@TheOtherKP



OLIVER GRIGG Assistant Director/Communications Cell (479) 502-6577

Email.....ogrigg@uark.edu Twitter.....@Oliver Grigg



GRACE TAFOLLA Assistant Director/Communications

Cell(319) 310-4576 Email.....gtafolla@uark.edu Twitter.....@GraceTafolla

Office: (479) 575-2751 Fax: (479) 575-7481

Fayetteville Press Box: (479) 575-6622 Little Rock Press Box: (501) 663-0514

Mailing Address:

Arkansas Communications P.O. Box 7777 Fayetteville, AR 72701

Overnight/Physical Address:

University of Arkansas **Arkansas Communications** 350 N Razorback Road Fayetteville, AR 72701

GAME CREDENTIAL REQUESTS

All requests for media and/or photo credentials must be made online at SportsSystems.com/Arkansas. Requests should be made at least 10 days in advance. Credentials must be requested and will be granted on a game-by-game basis only. No multi-game or full season credentials will be issued.

Credentials will not be mailed. They may be picked up beginning three hours prior to kickoff at the media will call station at the base of the elevator at both Donald W. Reynolds Razorback Stadium in Fayetteville and War Memorial Stadium in Little Rock. Photo identification is required when picking up credentials

ARKANSAS FTP SITE

An FTP site is available for members of the media. For more information concerning the FTP site, contact Michelle Glover (mlglover@uark.edu).

SEC COACHES TELECONFERENCE

In conjunction with the Southeastern Conference, head coach Sam Pittman will participate each week in the league's teleconference of football coaches. The teleconferences will be conducted each Wednesday from Aug. 30 to Nov. 15 from 10 a.m. CT to 12:10 p.m. CT.

Accredited media members only may access the broadcast-quality teleconference. Callers may participate in the question-and-answer session with an individual coach or all SEC coaches. For more information and the teleconference number, contact the SEC Media Relations Office at (205) 458-3000.

10:00 a.m	Brian Kelly, LSU
10:10 a.m	Kirby Smart, Georgia
10:20 a.m	Billy Napier, Florida
10:30 a.m	OPEN
10:40 a.m	Sam Pittman, Arkansas
10:50 a.m	Josh Heupel, Tennessee
11:00 a.m	Nick Saban, Alabama
11:10 a.m	Shane Beamer, South Carolina
11:20 a.m	Eliah Drinkwitz, Missouri
	Jimbo Fisher, Texas A&M
11:40 a.m	Mark Stoops, Kentucky
11:50 a.m	Zach Arnett, Mississippi State
Noon	Lane Kiffin, Ole Miss
12:10 p.m	Hugh Freeze, Auburn
12:20 p.m	Clark Lea, Vanderbilt

SAM PITTMAN LIVE

"Sam Pittman Live," Coach Pittman's weekly radio show presented by Lindsey and Westrock Coffee Company airs on Wednesday nights starting at 7 p.m. For the 14th straight year, the one-hour radio show will be broadcast live from the Catfish Hole.

The show will be carried throughout the state of Arkansas on the Razorback Sports Network and locally in Fayetteville on 105.3 FM, 99.5 FM, 92.1 FM and 1290 AM.

RAZORBACK FOOTBALL WITH SAM PITTMAN

"Razorback Football with Sam Pittman" is the official television coach's show of Razorback football. The one-hour show will air statewide and throughout the region on numerous television affiliates.

A total of 12 shows will air throughout the season on the following stations: KATV (Sunday at 10:30 p.m.), KFSM (Sunday at 10:30 p.m.) and KNXW (Sunday at 9:30

RADIO AFFILIATES

Batesville	KWOZ-FM	103.3
Camden	KCXY-FM	95.3
Camden	KAMD-FM	97.1
Crossett	KAGH-FM	104.9
Crossett	KAGH-AM	800
DeQueen	KDQN-FM	92.1
DeWitt	KDEW-FM	97.3
El Dorado	KMRX-FM	96.1
Fayetteville	KQSM-FM	92.1
Fayetteville	KAKS-FM	99.5
Fayetteville	K237GR	95.3
Forrest City	KBFC-FM	93.5
Fort Smith	KERX-FM	95.3
Glenwood	KHGZ-FM	98.9
Glenwood	KHGZ-AM	670
Hot Springs/Mena	KTTG-FM	96.3
Jonesboro	KEGI-FM	100.5
Joplin, Mo	KHST-FM	101.7
Little Rock	KABZ-FM	103.7
Magnolia	KZHE-FM	100.5
Marshall	KBCN-FM	104.3
Mena	KENA-FM	104.1
Monett, Mo	KKBL-FM	95.9
Monticello	KGPQ-FM	99.9
Morrilton	KCON-FM	99.3
Mountain Home	KOMT-FM	93.5
Ozark	KDYN-FM	96.7
Ozark	KDYN-AM	1540
Searcy	KRZS-FM	99.1
Texarkana	KKTK-AM	1400
Tulsa, Okla	KYAL-FM	99.9
Tulsa, Okla	KYAL-AM	1550
Wynne	KWYN-FM	92.5