

Saturday, Nov. 11, 2023 • 3 p.m. • SEC Network • Donald W. Reynolds Razorback Stadium (76,000) • Fayetteville, Ark.

SEC NETWORK

Dave Neal (play-by-play) Derek Mason (analyst) Alex Chappell (reporter)

RAZORBACK/LEARFIELD RADIO NETWORK

Chuck Barrett (play-by-play) Quinn Grovey (analyst) Geno Bell (reporter)

SIRIUS XM RADIO

Channel 137 or 190 App 961

COACHING STAFF

ON THE FIELD (Year at Arkansas)

Sam Pittman - Head Coach (4th) Jimmy Smith - Associate Head Coach/Running Backs (4th) Scott Fountain - Assistant Head Coach/Special Teams (4th) Marcus Woodson - Co-Defensive Coordinator (1st) Deke Adams - Defensive Line (2nd) Cody Kennedy - Offensive Line (3rd) Derek Kief - Interim Wide Receivers (1st) Morgan Turner - Tight Ends (1st) Deron Wilson - Secondary (1st)

IN THE BOOTH

Kenny Guiton - Interim Offensive Coordinator/QBs (3rd) Travis Williams - Defensive Coordinator (1st)

FOUR DOWNS

>>>>>

Through nine games, Arkansas has scored a nation-leading four defensive touchdowns, including an SEC-best three interception return touchdowns as well as one fumble return touchdown.

QB KJ Jefferson's 64 career passing touchdowns are tied with QB Brandon Allen's 64 touchdown passes for most by a Razorback. His next touchdown pass will give him the outright school record.

QB KJ Jefferson sits alone atop the Hogs' career touchdown responsibility list with 85 (64 passing, 21 rushing). He surpassed >>>>> QB Matt Jones' mark of 77 (53 passing, 24 rushing) in nine fewer games.

The Razorbacks rank second in the SEC and fourth nationally in red zone offense, converting 27 of their 28 (96.4%) - 18 touchdowns and nine field goals - red zone opportunities this season.











\$E ====





AUBURN VS. ARKANSAS



AUBURN TIGERS (5-4, 2-4 SEC)

AP/Coaches: NR/NR

Head Coach: Hugh Freeze (Southern Miss, '92)

Career Record: 80-52 (13th season) Record at Auburn: 5-4 (1st season)

ARKANSAS RAZORBACKS (3-6, 1-5 SEC)

AP/Coaches: NR/NR

Head Coach: Sam Pittman (Pittsburg State, '86)

Career Record: 22-23 (4th season) Record at Arkansas: Same

THE RUNDOWN

- After snapping a six-game losing streak by earning their first-ever win against Florida in Gainesville, the Hogs make their return to the friendly confines of Donald W. Reynolds Razorback Stadium for a three-game homestand to close out the 2023 regular season. Kickoff between Arkansas and Auburn is set for 3 p.m. Saturday, Nov. 11, on SEC Network.
- This weekend's meeting (Nov. 11) between the Razorbacks and Tigers is the latest that the two programs have squared off since 1984, when Arkansas and Auburn clashed for the first time in history in the Liberty Bowl on Dec. 27.
- QB KJ Jefferson has completed 163-of-250 passes (65.2%) for 1,802 yards and 16 touchdowns while also rushing for 292 yards and two touchdowns through nine games this season. The three-time Razorback captain turned in a three-touchdown performance in the Hogs' win at Florida (Nov. 4), throwing for a pair of touchdowns and adding a score on the ground. Jefferson, who ranks first on Arkansas' career touchdown responsibility list with 85 (64 passing touchdowns, 21 rushing touchdowns), is just one passing touchdown away from the outright school record.
- · RB Raheim "Rocket" Sanders looked like his old self in the win at Florida (Nov. 4), rushing for a season-high 103 yards on 18 carries (5.7 ypc) to become Arkansas' first 100-yard rusher of the 2023 campaign. Sanders, who has missed five of the Razorbacks' nine games due to injury, has totaled 194 yards and two touchdowns on the ground to go along with nine receptions for 72 yards this season.
- WR Andrew Armstrong has solidified himself as QB KJ Jefferson's go-to receiver this season, leading the Hogs with 46 receptions for 623 yards and four touchdowns through nine games. The Texas A&M-Commerce transfer, who is in his first year at Arkansas, has at least three catches in all nine of the Razorbacks' games this season and has recorded at least one catch in 25 consecutive games dating back to his 2021 campaign at TAMUC.
- LB Jaheim Thomas is the SEC's fourth-leading tackler this season, racking up 79 total stops with 6.5 tackles for loss, including 3.5 sacks. The transfer from Cincinnati has recorded a team-leading five double-digit tackle games this year and has six double-digit tackle games for his career.



PASSING 163/250 (65.2%) 1,802 YDS 16 TD/8 INT



RUSHING

52 ATT

194 YDS


2 TD

RECEIVING

46 REC

623 YDS

4 TD





TACKLES

79 TOTAL

6.5 TFL

3.5 SACKS











THE GAME: ARKANSAS vs. AUBURN

INSIDE THE SERIES

All-Time Record: Auburn leads, 19-12-1 In Fayetteville: Auburn leads, 9-5 In Auburn: Auburn leads, 9-6-1 In Little Rock: Arkansas leads, 1-0 In Memphis: Auburn leads, 1-0 Most points scored by Arkansas: 54 (2015) Most points scored by Auburn: 65 (2010)

Largest margin of victory by Arkansas: 25 (2001) Largest margin of victory by Arkansas: 53 (2016) Largest win streak by Arkansas: 2 (1998-99) Largest win streak by Auburn: 6 (2016-21)

SERIES HISTORY

SERIES	nis i ok i		
Date	UA/Opp Rank	Site	Result
Dec. 27, 1984	NR/11	Memphis, Tenn.	L, 21-15
Oct. 31, 1992		Auburn, Ala.	T, 24-24
Oct. 30, 1993		Fayetteville, Ark.	L, 31-21
Oct. 29, 1994	NR/4	Auburn, Ala.	L, 31-14
Oct. 28, 1995	NR/11	Little Rock, Ark.	W, 30-28
Nov. 2, 1996		Auburn, Ala.	L, 28-7
Oct. 25, 1997	NR/11	Fayetteville, Ark.	L, 26-21
Oct. 31, 1998	14/NR	Auburn, Ala	W, 24-21
Oct. 30, 1999		Fayetteville, Ark.	W, 34-10
Oct. 28, 2000	NR/25	Auburn, Ala.	L, 21-19
Oct. 27, 2001	NR/17	Fayetteville, Ark.	W, 42-17
Oct. 12, 2002	NR/24	Auburn, Ala.	W, 38-17
Oct. 11, 2003	7/NR	Fayetteville, Ark.	L, 10-3
Oct. 16, 2004	NR/4	Auburn, Ala.	L, 38-20
Oct. 15, 2005	NR/21	Fayetteville, Ark.	L, 34-17
Oct. 7, 2006	NR/2	Auburn, Ala.	W, 27-10
Oct. 13, 2007	NR/22	Fayetteville, Ark.	L, 9-7
Oct. 11, 2008	NR/20	Auburn, Ala.	W, 25-22
Oct. 10, 2009	NR/17	Fayetteville, Ark.	W, 44-23
Oct. 16, 2010	12/7	Auburn, Ala.	L, 65-43
Oct. 8, 2011	10/15	Fayetteville, Ark.	W, 38-14
Oct. 6, 2012		Auburn, Ala.	W, 24-7
Nov. 2, 2013	NR/8	Fayetteville, Ark.	L, 35-17
Aug. 30, 2014	NR/6	Auburn, Ala.	L, 45-21
Oct. 24, 2015		Fayetteville, Ark.	W, 54-46 (40T)
Oct. 22, 2016	17/21	Auburn, Ala.	L, 56-3
Oct. 21, 2017	NR/21	Fayetteville, Ark.	L, 52-20
Sept. 22, 2018	NR/7	Auburn, Ala.	L, 34-3
Oct. 19, 2019	NR/11	Fayetteville, Ark.	L, 51-10
Oct. 10, 2020	NR/13	Auburn, Ala.	L, 30-28
Oct. 16, 2021	17/NR	Fayetteville, Ark.	L, 38-23
Oct. 29, 2022		Auburn, Ala.	W, 41-27

100-YARD RUSHING GAMES (12)

Player	Date	Rushes	Yards	TDs
Raheim Sanders	10/29/22	16	171	0
Alex Collins	10/24/15	25	105	1
Jonathan Williams	11/2/13	15	104	0
Michael Smith	10/10/09	18	145	1
Michael Smith	10/11/08	35	176	1
Darren McFadden	10/7/06	28	145	1
Felix Jones	10/7/06	13	104	1
Darren McFadden	10/15/05	13	108	2
Fred Talley	10/12/02	21	241	1
Fred Talley	10/28/00	26	161	1
Chrys Chukwuma	10/30/99	19	115	1
Madre Hill	10/28/95	45	186	1

300-YARD PASSING GAMES (3)

Player	Date	C-A	Yards	TDs
Feleipe Franks	10/10/20	22-30	318	4
Tyler Wilson	10/16/10	25-34	332	4
Clint Stoerner	10/25/97	20-43	325	2

100-YARD RECEIVING GAMES (5)

Player	Date	Rec.	Yards	TDs
Matt Landers	10/29/22	4	115	0
Treylon Burks	10/16/21	9	109	2
Greg Childs	10/16/10	9	164	2
Anthony Eubanks	10/25/97	9	167	1
Anthony Eubanks	10/28/95	8	108	1

TOTALS

100-Yard Rushing Games (Players): 12 (9) 300-Yard Passing Games (Players): 3 (3) 100-Yard Receiving Games (Players): 5(4)

STATISTICAL BREAKDOWN: ARKANSAS vs. AUBURN

Arkansas	Rank: SEC (FB		Auburn	Rank: SEC (FBS)
27.9	10 (64)	Scoring Offense	27.2	11 (68)
24.3	9 (55)	Scoring Defense	21.7	5 (38)
325.3	14 (106)	Total Offense	355.4	10 (89)
339.8	5 (39)	Total Defense	357.0	9 (51)
122.0	12 (102)	Rushing Offense	190.9	3 (25)
129.4	7 (43)	Rushing Defense	154.2	12 (81)
203.3	12 (94)	Passing Offense	164.6	14 (115)
210.3	6 (47)	Passing Defense	202.8	3 (35)
22.9	6 (32)	Kickoff Return Avg.	24.9	1 (14)
15.1	2 (13)	Punt Return Avg.	7.4	12 (78)
31:36	3 (32)	Time of Possession	28:55	8 (90)
.406	7 (60)	3rd Down Conv. Pct.	.322	13 (117)
.375	8 (57)	3rd Down Conv. Pct. Defense	.312	3 (17)
40.9	6 (27)	Net Punting	40.7	7 (29)
+2	6 (44)	Turnover Margin	+4	4 (32)
5 3	1 (55)	Fumbles Recovered	4	2 (73)
	4 (20)	Fumbles Lost	4	7 (39)
8	7 (47)	Passes Intercepted	11	1 (13)
13	4 (52)	Turnovers Gained	15	1 (29)
11	10 (45)	Turnovers Lost	11	10 (45)
142.4	10 (50)	Passing Efficiency	130.7	12 (73)
142.8	10 (101)	Pass Efficiency Defense	123.6	3 (37)
6.6	8 (92)	Fewest Penalties Per Game	5.7	3 (47)
55.8	11 (84) F	ewest Yards Penalized Per Game	46.8	4 (43)
2.8	6 (21)	Sacks	2.3	8 (49)
4.0	12 (122)	Sacks Allowed	2.4	10 (92)
6.8	4 (23)	Tackles for Loss	6.0	7 (49)
7.4	13 (117)	Tackles for Loss Allowed	6.8	11 (103)
161	12 (102)	First Downs	159	13 (104)
163	7 (35)	First Downs Allowed	154	4 (22)
.964	2 (4)	Red Zone Offense	.821	11 (79)
.862	8 (87)	Red Zone Defense	.750	1 (19)

INDIVIDUAL STATS

			1145	<i>)</i> V	יוטכו	ALSIAIS					
ARKANSAS						AUBURN					
Rushing	Att.	Yds.	Avg.		TD	Rushing	Att.	Yds.	Avg.		TD
KJ Jefferson	129	292	3.3		2	Jarquez Hunter	108	636	5.9		7
AJ Green	52	286	5.5		2	Payton Thorne	81	337	4.2		2 5
Rashod Dubinion	79	260	3.3		1	Robby Ashford	42	188	4.5		5
Raheim Sanders	52	194	3.7		2						
						Passing	Comp.	Att.	Yds.	TD/	/INT
Passing	Comp.	Att.	Yds.	Т	D/INT	Payton Thorne	117	183	1,269		10/6
KJ Jefferson	163	250	1,802		16/8	,					
						Receiving	Rec.	Yds.	Avg.		TD
Receiving	Rec.	Yds.	Avg.		TD	Jay Fair	28	284	10.1		2
Andrew Armstrong	46	623	13.5		4	Rivaldo Fairweather	27	277	10.3		3
Isaac TeSlaa	25	248	9.9		1	Jarquez Hunter	11	94	8.5		0
Luke Hasz	16	253	15.8		3	Ja'Varrius Johnson	10	172	17.2		1
Rashod Dubinion	13	83	6.4		1	Shane Hooks	9	133	14.8		2
Punting	No.	Yds.	Avg.		Long	Punting	No.	Yds.	Avg.	L	Long
Max Fletcher	42	2.032	48.4		70	Oscar Chapman	47	2,102	44.7		71
		,						, -			
Punt Returns	No.	Yds.	Avg.	TD	Long	Punt Returns	No.	Yds.	Avg.	TD L	Long
Isaiah Sategna	12	181	15.1	1	88	Keionte Scott	7	91	13.0	0	56
,											
Kickoff Returns	No.	Yds.	Avg.	TD	Long	Kickoff Returns	No.	Yds.	Avg.	TD L	Long
Isaiah Sategna	16	367	22.9	0	36	Brian Battie	17	428	25.2	0	39
,											· · ·
Scoring	TD	FG	PAT		Total	Scoring	TD	FG	PAT	Po	ints
Cam Little	-	16-18	25-25		73	Alex McPherson	-	9-9	29-29		56
Andrew Armstrong	4	-	-		26	Jarquez Hunter	7	-	-		42
Tackles	UT-AT	TT	TFL		Other	Tackles	UT-AT	TT	TFL	01	ther
Jaheim Thomas	35-44	79	6.5-24	3.5 Sł	K, 2 PBU	Eugene Asante	42-25	67	7.5-38	4.5 SK, 1	1 PBU
Chris Paul Jr.	21-33	54	5.5-17	2.0 SI	K,1PBU	Larry Nixon III	21-18	39	1.5-11	1	QBH
Jayden Johnson	22-23	45			PBU,1FF	Marcus Harris	18-17	35	8.0-30		
Alfahiym Walcott	25-17	42			2 PBU	Jaylin Simpson	21-10	31		4 INT, 3	
,	== //			,		· · / ···· - ···· p · ·				, •	

LAST MEETING: ARKANSAS 41, AUBURN 27



Scoring Summary report Arkansas vs Auburn (Oct 29, 2022) Arkansas (5-3, 2-3) vs Auburn (3-5, 1-4)

SCORE BY QUARTERS

Team	1st	2nd	3rd	4th	Total
Arkansas	7	10	14	10	41
Auburn	3	10	0	14	27

SCORING SUMMARY

Qtr	Time	Scoring Play	V-H
1st	05:55	Aubum - #26 A.Carlson 46 yd FG, 7-18, 03:12	0-3
1st	03:10	ARK - #1 K.Jefferson 1 yd rush (#29 C.Little kick), 8-75, 02:45	7-3
2nd	10:27	ARK - #1 K.Jefferson 13 yd rush (#29 C.Little kick), 11-80, 04:52	14-3
2nd	03:43	Aubum - #4 T.Bigsby 41 yd rush (#26 A.Carlson kick), 5-93, 01:35	14-10
2nd	02:25	ARK - #29 C.Little 27 yd FG, 5-56, 01:18	17-10
2nd	00:03	Aubum - #26 A.Carlson 24 yd FG, 7-52, 00:47	17-13
3rd	06:02	ARK - #9 J.Haselwood 11 yd pass from #1 K.Jefferson (#29 C.Little kick), 9-64, 02:35	24-13
3rd	00:44	ARK - #6 R.Dubinion 2 yd rush (#29 C.Little kick), 7-94, 03:26	31-13
4th	07:35	ARK - #6 R.Dubinion 2 yd rush (#29 C.Little kick), 10-84, 06:38	38-13
4th	05:28	Aubum - #17 C.Brown 9 yd pass from #9 R.Ashford (#26 A.Carlson kick), 7-75, 02:07	38-20
4th	01:55	ARK - #29 C.Little 37 yd FG, 8-23, 03:27	41-20
4th	00:04	Aubum - #27 J.Hunter 1 yd rush (#26 A.Carlson kick), 7-75, 01:51	41-27

TIME DETAILS

Kickoff time: 11:03 AM End of Game: 02:34 PM Total elapsed: 03:30

OFFICIALS

Referee: Steve Marlowe
Umpire: Rodney Lawary
Linesman: Ralph Green
Line judge: Marc Bovos
Back judge: Wayne Gautney
Field judge: Raymond Tate III
Side judge: Justin Larrew
Center judge: Marc Curles
Replay Official: David Almand



FULL GAME

RUSHING	No	. G	ain	Loss	Ne	t '	TD	Lg	Avg
Raheim Sanders	16	3 1	74	3	17	1	0	76	10.7
KJ Jefferson	10)	63	18	45		2	25	4.5
AJ Green	10) :	28	3	25		0	8	2.5
Ketron Jackson Jr.	1		19	0	19	1	0	19	19.0
Rashod Dubinion	5		11	0	11	Т	2	5	2.2
James Jointer	3		9	0	9		0	4	3.0
Malik Hornsby	1		0	0	0	Т	0	0	0.0
TEAM	1		0	4	-4		0	0	-4.0
Totals	: 47	7 3	104	28	27	6	4	76	5.9
PASSING		C-A	-I	Yds	TE)	Lor	ng	Sack
KJ Jefferson		16-2	4-0	234	1	Т	56	ŝ	3
Malik Hornsby		1-1-	-0	10	0		10)	0
Tota	ls:	17-2	5-0	244	1	Т	56	6	3
RECEIVING	_ 1	AR	No	Yard	ls '	YA	c :	TD .	Long
Jadon Haselwood		6	5	61	П	27	7	1	20
Matt Landers		5	4	115	,	44		0	56
Bryce Stephens		2	2	11		11		0	8
Warren Thompson		2	1	29		12	:	0	29
Isaiah Sategna		1	1	10		14		0	10
Ketron Jackson Jr.		5	1	7		2		0	7
Raheim Sanders		1	1	6		11		0	6
Hudson Henry		1	1	5		6		0	5
Trey Knox		2	1	0		1		0	0
Total	ls:	25	17	244	ı	128	В	1	56
PUNTING	1	٧o.	Yds			.on	g	ln20	TB
Reid Bauer		3	129		_	78		1	0
Total		3	129	1		78		1	0
	ount			Kicko	ff			nterc	
	Yds	Lg	No	Yds	Lç	3	No	Yd:	Lg Lg
Totals: 0	0	0	0	0	0		0	0	0
FIELD GOALS		Qtr		Time	_	Dis	t	_	sult
Cam Little		2nd		02:25		27			OOD
Cam Little		4th		01:55	1	37		GC	OOD

KICKOFFS	No.	Yard	s	Avg	TB	OB
Jake Bates	8	520		65.0	8	0
ALL-PURPOSE	Rush	Rcv	KR	PR	IR	Total
Raheim Sanders	171	6	0	0	0	177
Matt Landers	0	115	0	0	0	115
Jadon Haselwood	0	61	0	0	0	61
KJ Jefferson	45	0	0	0	0	45
FUMBLES						

RUSHING	No.	Gain	Loss	Net	TD	Lg	Avg
Robby Ashford	19	102	15	87	0	34	4.6
Tank Bigsby	11	67	4	63	1	41	5.7
Jarquez Hunter	6	18	0	18	1	6	3.0
Damari Alston	2	15	0	15	0	11	7.5
Totals:	38	202	19	183	2	41	4.8

PASSING C-A-I Yds TD Long Sack

Robby Ashford			24-3	3-0	285	Г	1	49	П	3
Totals:		24-3	3-0 285		1		49		3	
RECEIVING			TAR	No.	Yan	ds	YAC	: т	D	Long
Tank Bigsby			6	6	37	7	39	Т	0	14
Camden Brown			4	4	83	3	13	1	1	49
Jarquez Hunter			4	4	12	2	11		0	11
Ja'Varrius Johnson			6	3	64		17	1	0	36
Shedrick Jackson			3	2	29	9	14	1	0	16
Koy Moore			3	2	28	3	18	1	0	17
John Samuel Shenker			2	2	24		12	1	0	15
Dazalin Worsham			1	1	8		2	1	0	8
Jay Fair			1	0	0		0	1	0	0
	Tot	als:	30	24	28	5	126		1	49
PUNTING			No.	Yds	Av	9	Long	j li	120	TB
Oscar Chapman			5	206	41.	2	55	Т	3	0
	Tot	als:	5	206	41.			3		0
RETURNS		Pur	ıt		Kickoff			In	ept	
	No	Yds	s Lg	Lg No		Yds L		No Yo		s Lg
Totals:	0	0	0	0	0		0	0	0	0
FIELD GOALS			Qtr	Tir	ne	Di	ist Result			
Anders Carlson			1st	10	:06	4	6	M	ISS	ED
Anders Carlson			1st	05	:55	4	6	(300	DD
Anders Carlson			2nd	00	:03	2	4	(300	D
Anders Carlson			3rd	08	:37	5	2	BL	OCI	KED
KICKOFFS			No.	Ya	rds	-	Avg	Т	В	ОВ
Anders Carlson			5	2	31		16.2	1		2
ALL-PURPOSE			Rush	Ro	v K	R	PR	IF	3	Total
Tank Bigsby			63	3	7	0	0	C	١T	100
Robby Ashford			87	0	1	0	0	C)	87
Camden Brown			0	83	3	0	0	C	1	83
Ja'Varrius Johnson			0	6	4	0	0	C)	64

Team Statistics report Arkansas vs Auburn (Oct 29, 2022)

FULL GAME	ARK	Auburn
FIRST DOWNS	23	20
Rushing	10	9
Passing	11	11
Penalty	2	0
NET YARDS RUSHING	276	183
Rushing Attempts	47	38
Average Per Rush	5.9	4.8
Rushing Touchdowns	4	2
Yards Gained Rushing	304	202
Yards Lost Rushing	28	19
NET YARDS PASSING	244	285
Completions-Attempts-Int	17-25-0	24-33-0
Average Per Attempt	9.8	8.6
Average Per Completion	14.4	11.9
Passing Touchdowns	1	1
TOTAL OFFENSE YARDS	520	468
Total offense plays	72	71
Average Gain Per Play	7.2	6.6
Fumbles: Number-Lost	1-1	0-0
Penalties: Number-Yards	10-53	7-55
PUNTS-YARDS	3-129	5-206
Average Yards Per Punt	43.0	41.2
Net Yards Per Punt	43	41.2
Inside 20	1	3
50+ Yards	1	2
Touchbacks	0	0
Fair catch	0	2
KICKOFF-YARDS	8-520	5-231
Average Yards Per Kickoff	65.0	46.2
Net Yards Per Kickoff	40	30
Touchbacks	8	1
Fair Catch Yards	0	21
Punt returns: Number-Yards-TD	0-0-0	0-0-0
Average Per Return	0.0	0.0
Average Per Heturn Kickoff returns: Number-Yds-TD	0.0	0.0
Average Per Return	0.0	0.0
	0.0	0.0
Interceptions: Number-Yds-TD Fumble Returns: Number-Yds-TD	0-0-0	0-0-0
Miscellaneous Yards	0	-1
Possession Time	29:50	30:10
1st Quarter	05:33	09:27
2nd Quarter	08:01	06:59
3rd Quarter	06:01	08:59
4th Quarter	10:15	04:45
Third-Down Conversions	8-14	11-19
Fourth-Down Conversions	0-0	0-0
Red-Zone Scores-Chances	7-7	3-4
Touchdowns	5-7	2-4
Field goals	2-7	1-4
Sacks By: Number-Yards	3-15	3-18
PAT Kicks	5-5	3-3
2Pts Conversions	0-0	0-0
Field Goals	2-2	2-4
Points off Turnover	0	3



Defensive Statistics report Arkansas vs Auburn (Oct 29, 2022)

FULL GAME ARKANSAS

#	Name	So	lo A	ist T	otal	Sacks-Yds	TFL-Yds	FF	FR-Yds	Int-Yds	BrUp	Blks	QBH
7	Latavious Brini	7		0	7	0.0-0	2.0-4	0	0-0	0-0	0	0	0
3	Dwight McGlothern	7		0	7	0.0-0	0.0-0	0	0-0	0-0	1	0	0
19	Khari Johnson	4		2	6	0.0-0	0.0-0	0	0-0	0-0	0	0	0
10	Bumper Pool	3		3	6	0.0-0	0.0-0	0	0-0	0-0	0	0	0
27	Chris Paul Jr.	4		1	5	1.0-7	1.0-7	0	0-0	0-0	0	0	1
2	Myles Slusher	4		1	5	1.0-1	1.0-1	0	0-0	0-0	0	0	1
15	Simeon Blair	4		0	4	0.0-0	0.0-0	0	0-0	0-0	1	0	0
17	Hudson Clark	4		0	4	0.0-0	1.0-2	0	0-0	0-0	1	0	0
99	Terry Hampton	2		1	3	0.0-0	0.0-0	0	0-0	0-0	0	0	0
42	Drew Sanders	2		0	2	0.0-0	0.0-0	0	0-0	0-0	0	0	0
36	Jordan Crook	2		0	2	0.0-0	0.0-0	0	0-0	0-0	0	0	0
18	Trent Gordon	2		0	2	0.0-0	0.0-0	0	0-0	0-0	0	0	0
5	Cameron Ball	1		1	2	0.0-0	0.0-0	0	0-0	0-0	0	0	0
23	Dorian Gerald	1		0	1	0.0-0	0.0-0	0	0-0	0-0	0	0	0
33	Isaiah Nichols	1		0	1	0.0-0	0.0-0	0	0-0	0-0	0	0	0
14	Jordan Domineck	1		0	1	1.0-7	1.0-7	0	0-0	0-0	0	0	0
45	Jackson Woodard	1		0	1	0.0-0	0.0-0	0	0-0	0-0	0	0	0
56	Zach Williams	0		1	1	0.0-0	0.0-0	0	0-0	0-0	0	0	0
40	Landon Jackson	0		0	0	0.0-0	0.0-0	0	0-0	0-0	0	1	0
	To	otals 5	0 1	10	60	3.0-15	6.0-21	0	0-0	0-0	3	1	2
AUI	BURN												

AU	BURN											
#	Name	Solo	Ast	Total	Sacks-Yds	TFL-Yds	FF	FR-Yds	Int-Yds	BrUp	Blks	QBH
25	Colby Wooden	7	1	8	1.0-3	2.0-6	0	0-0	0-0	0	0	1
0	Owen Pappoe	4	3	7	1.0-13	1.0-13	0	0-0	0-0	0	0	0
36	Jaylin Simpson	4	2	6	0.0-0	0.0-0	0	0-0	0-0	0	0	0
29	Derick Hall	4	2	6	1.0-2	1.0-2	0	1-0	0-0	0	0	0
1	Donovan Kaufman	3	3	6	0.0-0	0.0-0	0	0-0	0-0	0	0	0
18	Nehemiah Pritchett	4	- 1	5	0.0-0	1.0-3	0	0-0	0-0	2	0	0
10	Zion Puckett	4	1	5	0.0-0	0.0-0	1	0-0	0-0	0	0	0
30	Desmond Tisdol	2	3	5	0.0-0	0.0-0	0	0-0	0-0	0	0	0
32	Wesley Steiner	1	3	4	0.0-0	0.0-0	0	0-0	0-0	0	0	0
4	DJ James	2	0	2	0.0-0	0.0-0	0	0-0	0-0	1	0	0
23	J.D. Rhym	2	0	2	0.0-0	0.0-0	0	0-0	0-0	0	0	0
6	Keionte Scott	2	0	2	0.0-0	0.0-0	0	0-0	0-0	0	0	0
50	Marcus Harris	2	0	2	0.0-0	0.0-0	0	0-0	0-0	0	0	0
92	Marquis Burks	1	1	2	0.0-0	0.0-0	0	0-0	0-0	0	0	0
99	Jayson Jones	0	2	2	0.0-0	0.0-0	0	0-0	0-0	0	0	0
91	Morris Joseph Jr.	1	0	1	0.0-0	0.0-0	0	0-0	0-0	0	0	0
13	Cam Riley	1	0	1	0.0-0	0.0-0	0	0-0	0-0	0	0	0
17	Robert Woodyard Jr.	1	0	1	0.0-0	0.0-0	0	0-0	0-0	0	0	0
39	Dylan Brooks	0	1	1	0.0-0	0.0-0	0	0-0	0-0	0	0	0
5	Jeffrey M'ba	0	- 1	1	0.0-0	0.0-0	0	0-0	0-0	0	0	0

IN DEPTH CHART: OFFENSE

WR	2 Andrew Amrstrong 6-4, 201, R-Sr. 103 yards at Florida - first ARK WR to post 100+ yards this season Transfer from D2 Texas A&M Commerce, played 2 seasons (20 games/13 starts) Jumped onto scene with 62 catches for 1,020 yards and 13 scores in 2022.	2023 2022 TAMC 2021 TAMC Totals	REC 46 62 15 123	YDS 623 1020 297 1940	TD 4 13 3 20
	88 Davion Dozier 6-4, 205, Fr. First career catch was a TD vs. WCU A 4-star prospect according to Rivals and On3 Rated the No. 22 player in Alabama and the No. 43 wide receiver in the country by Rivals.	2023 Totals	REC 1	YDS 14 14	TD 1
WR 🙉	4 Isaac TeSlaa 6-4, 216, Sr. Matched season-best 4 catches at ALA Transfer from D2 Hillsdale College in Michigan Named 2022 GMAC Offensive POY Named to Bruce Feldman's Freaks List during preseason (10-5 broad jump, 38" vertical) Pronounced teh-SLAW.	2023 2022 HIL 2021 HIL 2020 HIL Totals	REC 25 68 45 5 143	YDS 248 1325 698 93 2364	TD 1 13 7 0 21
	16 Isaiah Sategna 5-11, 180, R-Fr. First career start at FLA First TD reception at ALA Scored first career TD on 88-yd punt return vs. BYU Consensus four-star prospect by 247Sports, Rivals, ESPN Named 2021-22 Gatorade Arkansas Boys Track & Field Athlete of Year.	2023 2022 Totals	8 2 10	YDS 33 12 45	TD 1 0 1
	72 Andrew Chamblee 6-6, 304, R-Fr. Earned first career start vs. Western Carolina Former 4-star prospect Rated No. 2 player in Arkansas High school teammates with ARK DL Nico Davillier at Maumelle (Ark.) HS.	2023 Totals	GP 9 9		GS 8 8
	-OR- 51 Devon Manuel 6-9, 310, R-So. First career start vs. TAMU Saw his most action of the season at LT at LSU (54 snaps) Played in 1 game last season, seeing action in win at Auburn Consensus 3-star recruit out of Sunset, La., where he also played basketball.	2023 2022 Totals	GP 6 1 7		GS 1 0 1
LG 💮	62 Brady Latham 6-5, 312, R-Sr. 44 career starts leads team Started at RT at Ole Miss Voted a team captain 36 straight starts snapped vs. WCU Preseason 2nd team All-SEC (Coaches, Media) Earned 3rd team All-SEC from PFF last season Pronounced lay-them.	2023 2022 2021 2020 2019 Totals	GP 8 13 13 10 3 47		GS 8 13 13 10 0 0 44
	67 Josh Street 6-6, 311, R-So. Former walk-on from Bentonville, Ark. earned scholarship this preseason Played in all 13 games last season, primarily on special teams Can also play center.	2022 Totals	GP 21 20		GS 0 0
C	55 Beaux Limmer 6-5, 307, R-Sr. Team-best 33 straight starts (23 at RG) Preseason 3rd Team All-American (Athlon, Phil Steele), Preseason 1st Team All-SEC (Athlon), 2nd Team (Coaches, Phil Steele) Earned 3rd Team AA from PFF in 2022, 2nd team All-SEC (AP, PFF).	2023 2022 2021 2020 2019 Totals	GP 9 13 13 6 4 45		GS 9 13 11 5 0 38
	56 Amaury Wiggins 6-3, 310, R-So. Transfer from Coffeyville CC, where he played in four games last year at center Earned first-team honors in the Kansas Jayhawk Community College Conference Can also play guard.	2023 2022 COF Totals	GP 1 4 5		GS 0 0
RG 🗐	78 Joshua Braun 6-6, 348, R-Jr. Started at LG in opener Transfer from Florida, where he played in 26 games Saw time at both guard spots for Gators Originally committed to play at Georgia when Coach Pittman was OL coach at UGA Married to Azucena.	2023 2022 FLA 2021 FLA 2020 FLA Totals	GP 9 2 13 11 35		GS 9 0 7 0
	53 Ty'Kieast Crawford 6-5, 326, Sr. Earned start in opener vs. WCU Started his first game at ARK vs. LSU Played 2020 season at Charlotte, playing in 6 games and starting 3 Originally committed to Arkansas out of high school.	2023 2022 2021 2020 Totals	GP 6 12 13 6 37		GS 1 2 0 3 6
RT A	75 Patrick Kutas 6-5, 313, So. Started at C at Ole Miss Earned first career start vs. WCU Played in 13 games as a true freshman, primarily on spe-	2023 2022 Totals	GP 9 13 22	9	GS 9 0
	76 E'Marion Harris 6-7, 292, R-Fr. Played in 2 games during his freshman season, including the majority of the Liberty Bowl win over Kansas Son of former Razorback Elliott Harris Pronounced eh-Marion.	2023 2022 Totals	GP 4 2 6		GS 0 0
QB	1 KJ Jefferson 6-3, 247, R-Sr. School record holder in TD responsibility (85), TD passes (64) and total yards (9,327) Needs 160 passing yards to set school record Preseason 1st team All-SEC (Athlon), 2nd team All-SEC (Coaches, Media, Phil Steele).	2023 2022 2021 2020 2019 Totals	C-A-I 163·250·8 204·300·5 198·294·4 20·41·0 14·31·1 599·9/6·18	YDS 1802 2636 2676 295 197 7606	TD 16 24 21 3 0 64
	6 Jacolby Criswell 6-1, 230, R-Jr. Transfer from North Carolina, where he played three seasons as the Tar Heels' back-up QB Arkansas native is from Morrilton, Ark., where he was a 4-star prospect and No. 2 player in Arkansas Arkansas Gatorade POY in 2019.	2023 2022 UNC 2021 UNC 2020 UNC Totals	C-A-I 2-2-0 2-6-0 13-21-1 3-4-1 20-33-2	YDS 28 9 179 16 232	TD 1 0 1 0 2
RB 💮	5 Raheim Sanders 6-2, 242, Jr. First 100-yd game this season at UF Voted a team captain Only returning player in the nation with 1400+ yards rushing/250+ yards receiving First Razorback to rush for 1400+ yards and return to school since Darren McFadden.	2023 2022 2021 Totals	ATT 52 222 114 388	YDS 194 1443 578 2215	TD 2 10 5 17
	O AJ Green 5-11, 205, JrOR- 7 Rashod Dubinion 5-10, 216, So. Green 4 starts this season Recorded his first career 2 score game vs. BYU Earned first career start vs. Kent St Dubinion first start of season at ALA Capped freshman year Offensive MVP honors Liberty Bowl with 112 yards, 2 TDs.	Green 2023 2022 2021	ATT 52 87 47	YDS 286 414 227	TD 2 3 1
TE	89 Nathan Bax 6-4, 252, R-Sr. Played in 8 games with 1 start this season First career catch vs. TAMU in 2022 Initially walked on at Arkansas after starting career at Illinois State in 2018.	Totals 2023 2022 2021 2020 Totals	186 REC 0 3 0 0	925 YDS 0 16 0 0	6 TD 0 0
	30 Var'keyes Gumms 6-3, 242, R-SoOR- 44 Francis Sherman 6-3, 247, Sr. Gumms transferred from North Texas, where he played in 17 games and was 2nd Team Freshman All-American Sherman earned first start at ARK vs. BYU Transfer from Louisville where he played three seasons.	Gumms 2023 2022 Totals	3 REC 2 34 36	16 YDS 27 458 485	0 TD 0 5
WR 🗯	17 Tyrone Broden 6-7, 195, R-Sr. Game-winning TD at Florida in OT Transfer from BGSU, where he played in 32 games (21 starts) over 4 seasons Arrived in ARK in time to participate in spring drills Detroit native was a 3-star prospect from W. Bloomfield HS.	2023 2022 BG 2021 BG 2020 BG 2020 BG Totals	REC 12 32 36 6 0	YDS 99 506 596 97 0	TD 2 7 5 0 0 0
	-OR- 13 Jaedon Wilson 6-3, 179, R-So. Scored first TD of the season with first career TD, 65-yd catch vs. WCU Caught 3 passes for 49 yards last season in 8 games Snagged a 2-point conversion pass in Liberty Bowl win Former 3-star recruit out of DeSoto HS (Texas).	2023 2022 2021 Totals	REC 12 3 0 15	YDS 168 49 0 217	14 TD 1 0 0

IN DEPTH CHART: DEFENSE

2023 2022 2021 LSU	U-A-T 20-15-35 9-14-23 0-0-0	TFL 11.5 3.5 0.0	5.5 3.0 0.0
Totals 2023 2022 PIT 2021 PIT	29-29-58 U-A-T 4-3-7 11-8-19 17-9-26	15.0 TFL 2.0 5.5 6.5	8.5 SACK 2.0 2.5 5.5
2020 PIT 2019 PIT Totals	8-5-13 8-6-14 49-32-81 U-A-T 3-19-22	7.0 4.0 25.0 TFL 1.5	4.0 2.0 16.0 SACK 0.5
2023 2022 2021 Totals	9-22-31 0-1-1 12-42-54 U-A-T	2.5 0.0 4.0	1.0 0.0 1.5 SACK
2023 2022 2021 2020 Totals	5-13-18 DNP - Injured 6-18-24 4-7-11 15-38-53	3.0 0.0 5.0	1.0 1.0 0.0 2.0
2023 2022 2021 2020 2019 Totals	U-A-T 6-8-14 8-11-19 7-20-27 12-15-27 1-3-4 34-57-91	TFL 2.5 4.0 4.0 3.0 0.0 13.5	SACK 1.0 2.0 1.0 2.5 0.0 6.5
2023 2022 LT 2021 LT 2020 LT 2019 LT Totals	U-A-T 6-5-11 18-6-24 11-15-25 8-15-23 0-0-0 43-41-84	TFL 3.5 4.0 4.0 1.5 0.0 13.5	\$ACK 2.5 2.0 1.0 0.5 0.0 6.0
2023 2022 MIZ 2021 MIZ 2020 MIZ 2019 MIZ Totals	U-A-T 6-8-14 14-7-21 23-11-34 18-5-23 DNP - redshirt 67-32-99	7FL 7.0 2.5 10.0 6.0	25 1.0 3.5 6.0
2023 2022 2021 2020 2019 Totals	U-A-T 1-6-7 11-23-34 7-16-23 9-13-22 6-6-12 34-64-98	TFL 0.0 6.5 5.5 1.5 0.0 13.5	SACK 0.0 4.5 2.5 1.0 0.0 8.0
2023 2022 2021 Totals	U-A-T 21-33-54 38-24-62 0-1-1 59-58-117	TFL 5.5 8.0 0.5 14.0	2.0 4.0 0.0 6.0
Spence	U-A-T	TFL	SACK
2023 Totals	5-9-14 5-9-14	0.5 0.5	0.0
2023 2022 CIN 2021 CIN 2020 CIN Totals	U-A-T 35-44-79 25-45-70 9-14-23 0-2-2 69-105-174	TFL 6.5 6.5 0.5 0.0 13.5	3.5 2.0 0.5 0.0 6.0
2023	U-A-T 5-11-16	TFL 0.0	SACK 0.0
2022 Totals	8-4-12 13-15-28	0.5 0.5	0.0
2023 2022 BAY	U-A-T 15-8-23 12-4-16	TFL 4.0 1.5	INT 1 0
2021 BAY Totals	3-1-4 30-13-43 U-A-T	0.5 6.0 TFL	0 1 INT
2023 2022 2021 LSU 2020 LSU Totals	14-0-14 43-9-52 26-6-32 8-1-9 91-16-107	3.0 1.0 2.0 0.0	2 4 1 0 7
2023 2022 BAY 2021 BAY 2020 BAY 2019 BUT Totals	U-A-T 25-17-42 41-39-80 29-4-33 2-1-3 52-18-70 149-79-228	3.0 TFL 00 10.0 2.0 0.0 3.0 15.0	INT 0 1 3 0 3 7
2023 2022 2021 2020 2019 Totals	U-A-T 2-3-5 7-8-15 8-6-14 1-0-1 1-1-2 19-18-37	TFL 1.0 0.0 0.0 0.0 0.0	INT 0 0 1 1 0 0 1 1
2023 2022 2021 Totals	U-A-T 22-23-45 18-17-35 9-15-24 49-55-104	TFL 1.5 2.5 2.0 6.0	INT 1 0 0
2023 Totals	U-A-T 8-2-10 8-2-10	TFL 0.0 0.0	INT 0 0
2023 Totals	U-A-T 9-8-17 9-8-17	TFL 0.0 0.0	INT 0 0
2023 Totals	U-A-T 9-5-14 9-5-14	TFL 0.5 0.5	INT 0 0
2023 2022 2021	U-A-T 22-16-38 33-34-67 9-13-22 32-15-47 96-78-174	TFL 2.5 4.0 1.0 1.0 8.5	INT 1 1 0 3 5
2020 Totals	70-10-114		

40 Landon Jackson | 6-7, 281, Jr.

SEC DL of the Week (Wk 7) ... Set career-bests with 11 tackles, 3.5 TFLs and 3.5 sacks at ALA ... 3.5 sacks at ALA, most by a Razorback since Trey Flowers in 2014 ... Transfer from LSU, played in 5 games as a true freshman in 2021.

6 John Morgan III ||| 6-2, 270, R-Sr.

Transfer from Pitt, where he played in 53 games (8 starts) over 5 seasons for the Panthers ... Practiced with the Hogs during spring drills after transferring ... His 14.0 career sacks are most on ARK roster.

5 Cam Ball | 6-5, 319, R-So.

First start of season vs. TAMU ... Career-best 6 tackles at LSU ... Saw action in all 13 games during redshirt freshman season, making 31 stops, 2.5 TFLs ... Earned start in Liberty Bowl win, recording first career sack.

9 Taurean Carter | 6-3, 303, R-Sr.

Logged his 2nd career sack in opener ... Missed the 2022 season while recovering from knee surgery, injured knee during 2022 spring game ... Appeared in all 13 games in 2021 with 24 tackles ... Pronounced tour-ee-an.

50 Eric Gregory ||| 6-4, 318, R-Sr.

Played in all 13 games with a career-high 10 starts in 2022, making 19 tackles and matching his career-high with 4.0 TFLs ... Has played in every game each of last 2 years (26) ... Has played both DT and DE in his career.

93 Keivie Rose ||| 6-3, 303, R-Sr.

First start as a Razorback at ALA ... Transfer from Louisiana Tech ... Played 4 seasons for the Bulldogs, appearing in 35 games ... Did not participate in spring practices at Arkansas, arriving in the summer ... Pronounced KEE-vee.

7 Trajan Jeffcoat ||| 6-4, 281, *R-Sr.

Matched career-best 3.0 TFL at OM ... SEC DL of the Week (Wk 2) ... Voted a team captain ... Transfer from MIZ (48 games/30 starts) ... Earned 1st Team All-SEC honors (AP, Coaches) in 2020 ... Preseason 4th team All-SEC (Phil Steele).

56 Zach Williams | 6-4, 250, *Sr.

Made a career-best 34 tackles last season to go with career-bests in TFLs (6.5) and sacks (4.5) ... Son of former Arkansas linebacker Rickey Williams (1984-87) ... 1 of 7 Hogs to broad jump 10+ feet this offseason.

27 Chris Paul Jr. | 6-1, 233, R-So.

Made 62 tackles with 8.0 TFLs in 13 games as a redshirt freshman ... Earned 2nd team Freshman All-America status (The Athletic, PFN) and Freshman All-SEC ... Saw action in four games as a true freshman in 2021, making one tackle .

3 Antonio Grier ||| 6-1, 230, *R-Sr. -OR- 22 Brad Spence ||| 6-2, 237, Fr.

Grier played in 48 games (27 starts) over 5 seasons at USF ... Pick-6 on his first snap at ARK ... Spence logged team's first pick-6 of the season - first since 2020 - vs. WCU returning it 85 yards ... 3-star recruit from Klein Forest HS (Texas).

28 Jaheim Thomas ||| 6-4, 240, R-Jr.

79 tackles rank 4th in SEC ... Led team in tackles 5 times this season ... 5 games of 10+ tackles ... 3 straight games 10+ tackles, first ARK player since 2021 (Pool) ... Transfer from CIN (29 games/1 start).

36 Jordan Crook | 6-0, 220, So.

Played in all 13 games as a true freshman, earning start in Liberty Bowl victory ... Made 12 stops in first campaign, including 7 in Liberty Bowl win over Kansas ... No. 9 player in Dallas Metro according to Dallas Morning News.

1 Lorando Johnson | 6-0, 193, R-Jr.

Starts at NB and CB this year ... First career INT vs. TAMU returned for TD ... Transfer from Baylor, where he played in 19 games (13 starts) in 2 seasons ... Former 4-star prospect out of Lancaster HS (Texas) ... Nickname is Snaxx.

2 Dwight McGlothern || 6-2, 188, Sr.

Missed last 3 games ... 3 forced turnovers (2 INT, FF) ... 1st team preseason All-SEC (Coaches, Athlon) ... Forced 6 turnovers overs (4 INTs, 2 FFs), career-best 52 tackles in 2022 ... Transfer from LSU (17 games/6 starts in 2 seasons).

13 Alfahiym Walcott ||| 6-2, 210, *Sr.

First INT at ARK vs. MSU ... Transfer from Baylor, where he was 2nd Team Big 12 performer for the Bears in 2022, making a career-best 80 tackles ... Began his career at Butler CC, playing 1 season (70 tackles and 3 INTs in 13 games).

4 Malik Chavis ||| 6-2, 194, R-Sr.

First start of season at ALA ... First career sack at OM ... Started 6 games, played in 12 as a junior in 2022, primarily at safety ... Intercepted first career pass in first career start vs. UAPB in 2021 ... Pronounced chav-is (rhymes with have).

8 Jayden Johnson | 6-2, 206, Jr.

Career-best 11 tackles at Ole Miss ... Made 7 starts and played in 12 games as a sophomore in 2022, making a career-best 35 stops ... Three-star prospect out of Cedartown, Ga. ... Played QB, WR, RB, CB and safety in high school.

18 TJ Metcalf III 6-1, 206, Fr.

Recovered a fumble in win over WCU ... 4-start recruit out of Pinson Valley HS (Alabama), where he was ranked the No. 33 safety in the nation and 23rd best prospect in Alabama.

11 Jaylon Braxton | 6-0, 185, Fr.

Scored first TD with fumble return at FLA ... Earned first start vs. BYU ... Highest rated recruit in ARK class according to 247Sports ... No. 141 in Top247 rankings and No. 217 in ESPN 300, No. 8 CB nationally and No. 9 player in Texas.

15 Jaheim Singletary | 6-2, 187, R-Fr.

Former 5-star recruit transferred from Georgia following spring practice ... Played in 3 games at UGA during freshman season to preserve redshirt ... No. 3 CB and No. 5 prospect in Florida according to ESPN.

17 Hudson Clark | 6-2, 188, R-Sr.

Starts at safety and NB this year ... 1st Team All-SEC honors (USA Today) in 2022 with career marks in games (13), starts (10) and tackles (67) ... Former walk-on burst onto scene in 2020 with 3 INTs vs. Ole Miss ... Both parents are U of A grads.

18 TJ Metcalf | 6-1, 206, Fr.

Recovered a fumble in win over WCU ... 4-start recruit out of Pinson Valley HS (Alabama), where he was ranked the No. 33 safety in the nation and 23rd best prospect in Alabama.







































RAZORBACK TRENDS

Overall At Home On the Road Neutral	2023	Streak	Pittman
On the Road	3-6	W1	22-23
	2-2	L2	14-9
Neutral	1-3	W1	5-12
	0-1	L1	3-2
September	2-3	L3	9-5
October	0-3	L3	5-10
November	1-0	W1	6-6
December/January	0-0	W2	2-2
050			
vs. SEC vs. Non-Conference	1-5 2-1	W1 L1	11-21 11-2
vs. Ranked Opponents	0-3	L3	5-16
vs. Runked Opponents	0 3	LJ	3 10
Record in Games			
Decided by 7 pts or less	1-5	W1	5-14
Decided by 3 pts or less	1-2	W1	4-10
During the day	3-3 0-3	W1	16-16
At night	0-3	L3	6-7
Record When Scoring			
Less than 21 points	0-2	L5	2-8
21+ points	3-4	W1	20-15
30+ points	2-2	W1	14-7
40+ points	1-0	W7	9-2
50+ points	1-0	W3	3-1
Record When Allowing			
Less than 14 points	2-1	L1	8-2
Less than 21 points	2-0	W2	11-1
21+ points	1-5	W1	11-21
December When			
Record When Scoring first	2-6	W1	17-11
Opponents score first	1-0	W1	5-12
Leading after the 1Q	2-2	L2	16-7
Trailing after the 1Q	0-3	L5	3-14
Tied after the 1Q	1-1	W1	3-2
Leading at halftime	2-2	L2	16-6
Trailing at halftime	0-4	L8	5-17
Tied at halftime	1-0	W1	1-0
Leading after the 30	2-0	W16	19-2
Trailing after the 3Q Tied after the 3Q	1-5 0-1	W1 L2	2-19 1-2
In overtime games	1-0	W3	3-0
m overtime games	1 0	110	0 0
Record With			
Less than 400 yards total offense	2-4	L4	7-10
400+ yards total offense	1-2 0-0	W1 W6	15-13 7-2
500+ yards total offense 600+ yards total offense	0-0	W2	3-1
Less than 100 yards rushing	0-2	L4	1-5
100+ vards rushing	2-4	L4	20-18
200+ yards rushing	1-0	W5	14-7
300+ yards rushing	0-0	W3	4-1
Less than 200 yards passing	1-3	L3	8-8
200+ yards passing	2-3	W1	14-15
300+ yards passing	0-0	W2	3-4
400+ yards passing	0-0	L2 W2	0-0
A 300-yard passer A 100-yard rusher	0-0 1-0	W2 W5	3-4 11-7
n 100 yuru rusiici	10	11.7	
Record When Allowing			
Less than 200 total yards	0-0	W6	0-0
200+ total varde	3-6	W1	22-23
	1-4	W1	15-20
300+ total yards	0-3	L3	10-15
300+ total yards 400+ total yards	·J_1		8-2
300+ total yards 400+ total yards Less than 100 rush yards	2-1	L1 W1	1/1_21
300+ total yards 400+ total yards Less than 100 rush yards 100+ rush yards	1-5	W1	14-21 3-9
300+ total yards 400+ total yards Less than 100 rush yards 100+ rush yards 200+ rush yards	1-5 0-1		3-9
300+ total yards 400+ total yards Less than 100 rush yards 100+ rush yards 200+ rush yards Less than 200 pass yards	1-5	W1 L2	
300+ total yards 400+ total yards Less than 100 rush yards 100+ rush yards 200+ rush yards Less than 200 pass yards 200+ pass yards	1-5 0-1 1-2	W1 L2 L2	3-9 8-6 14-17 7-5
300+ total yards 400+ total yards Less than 100 rush yards 100+ rush yards 200+ rush yards Less than 200 pass yards 200+ pass yards 300+ pass yards 400+ pass yards	1-5 0-1 1-2 2-4 0-1 0-0	W1 L2 L2 W1 L1	3-9 8-6 14-17 7-5 2-2
300+ total yards 400+ total yards Less than 100 rush yards 100+ rush yards 200+ rush yards Less than 200 pass yards 200+ pass yards 300+ pass yards 400+ pass yards 4 300- yard passer	1-5 0-1 1-2 2-4 0-1 0-0 0-1	W1 L2 L2 W1 L1 W1	3-9 8-6 14-17 7-5 2-2 7-5
300+ total yards 400+ total yards Less than 100 rush yards 100+ rush yards 200+ rush yards Less than 200 pass yards 200+ pass yards 300+ pass yards 400+ pass yards A 300-yard passer	1-5 0-1 1-2 2-4 0-1 0-0	W1 L2 L2 W1 L1	3-9 8-6 14-17 7-5 2-2
300+ total yards 400+ total yards Less than 100 rush yards 100+ rush yards 200+ rush yards Less than 200 pass yards 200+ pass yards 300+ pass yards 400+ pass yards A 300-yard passer A 100-yard rusher	1-5 0-1 1-2 2-4 0-1 0-0 0-1	W1 L2 L2 W1 L1 W1	3-9 8-6 14-17 7-5 2-2 7-5
300+ total yards 400+ total yards Less than 100 rush yards 100+ rush yards 200+ rush yards 200+ rush yards 200+ pass yards 200+ pass yards 300+ pass yards 300+ pass yards 400+ pass yards A 300-yard passer A 100-yard rusher Record When Having	1-5 0-1 1-2 2-4 0-1 0-0 0-1	W1 L2 L2 W1 L1 W1	3-9 8-6 14-17 7-5 2-2 7-5
300+ total yards 400+ total yards Less than 100 rush yards 100+ rush yards 200+ rush yards Less than 200 pass yards 200+ pass yards 300+ pass yards 400+ pass yards 400+ pass yards A 300-yard passer A 100-yard rusher Record When Having No turnovers Less than 3 turnovers	1-5 0-1 1-2 2-4 0-1 0-0 0-1 0-1 2-1 3-6	W1 L2 L2 W1 L1 W1 L1 L2	3-9 8-6 14-17 7-5 2-2 7-5 4-10 9-5 21-21
300+ total yards 400+ total yards Less than 100 rush yards 100+ rush yards 200+ rush yards 200+ rush yards 200+ pass yards 200+ pass yards 300+ pass yards 300+ pass yards 400+ pass yards 4 100- yard passer A 100- yard rusher Record When Having No turnovers Less than 3 turnovers 3 or more turnovers	1-5 0-1 1-2 2-4 0-1 0-0 0-1 0-1 2-1 3-6 0-0	W1 L2 L2 W1 L1 W1 L1 L2	3-9 8-6 14-17 7-5 2-2 7-5 4-10 9-5 21-21
300+ total yards 400+ total yards Less than 100 rush yards 100+ rush yards 200+ rush yards 200+ rush yards 200+ pass yards 200+ pass yards 300+ pass yards 300+ pass yards 400+ pass yards A 300-yard passer A 100-yard rusher Record When Having No turnovers Less than 3 turnovers 3 or more turnovers No takeaways	1-5 0-1 1-2 2-4 0-1 0-0 0-1 0-1 2-1 3-6 0-0 0-2	W1 L2 L2 W1 L1 W1 L1 L2	3-9 8-6 14-17 7-5 2-2 7-5 4-10 9-5 21-21 1-2 3-10
300+ total yards 400+ total yards Less than 100 rush yards 100+ rush yards 200+ rush yards 200+ rush yards 200+ rush yards 200+ pass yards 300+ pass yards 300+ pass yards 400+ pass yards A 300-yard passer A 100-yard rusher Record When Having No turnovers Less than 3 turnovers No takeaways Less than 3 takeaways	1-5 0-1 1-2 2-4 0-1 0-0 0-1 0-1 2-1 3-6 0-0 0-2 2-5	W1 L2 L2 W1 L1 L1 L2 W1 W1 L1 L2	3-9 8-6 14-17 7-5 2-2 7-5 4-10 9-5 21-21 1-2 3-10 13-22
200+ total yards 300+ total yards 400+ total yards Less than 100 rush yards 100+ rush yards 200+ rush yards Less than 200 pass yards 200+ pass yards 400+ pass yards 400+ pass yards 400+ pass yards A 300-yard passer A 100-yard rusher Record When Having No turnovers Less than 3 turnovers 3 or more turnovers No takeaways Less than 3 takeaways 3 or more takeaways	1-5 0-1 1-2 2-4 0-1 0-0 0-1 0-1 2-1 3-6 0-0 0-2 2-5 1-1	W1 L2 L2 W1 L1 W1 L1 L2 L1 W1 W1 L3 W1 L1	3-9 8-6 14-17 7-5 2-2 7-5 4-10 9-5 21-21 3-10 13-22 9-1
300+ total yards 400+ total yards Less than 100 rush yards 100+ rush yards 200+ rush yards 200+ rush yards 200+ pass yards 200+ pass yards 300+ pass yards 300+ pass yards 400+ pass yards 400+ pass yards A 300-yard passer A 100-yard rusher Record When Having No turnovers 1 or more turnovers No takeaways Less than 3 takeaways 3 or more takeaways Win turnover battle	1-5 0-1 1-2 2-4 0-1 0-0 0-1 0-1 2-1 3-6 0-0 0-2 2-5 1-1 2-1	W1 L2 L2 W1 L1 W1 L1 L2 L1 W1 L1 L2 L1 W1 W1 L3 W1 L3 W1 L1 L1	3-9 8-6 14-17 7-5 2-2 7-5 4-10 9-5 21-21 1-2 3-100 13-22 9-1 14-1
300+ total yards 400+ total yards Less than 100 rush yards 100+ rush yards 200+ rush yards 200+ rush yards 200+ pass yards 200+ pass yards 300+ pass yards 300+ pass yards 400+ pass yards 400+ pass yards A 300-yard passer A 100-yard rusher Record When Having No turnovers Less than 3 turnovers 3 or more turnovers No takeaways Less than 3 takeaways Win turnover battle Lost turnover battle	1-5 0-1 1-2 2-4 0-1 0-0 0-1 0-1 2-1 3-6 0-0 0-2 2-5 1-1 2-1	W1 L2 L2 W1 L1 W1 L1 L2 L1 W1 L1 L2 L1 W1 W1 U1 U1 W1 U1 U1 U1 W1 U1 U1 U1 W1	3-9 8-6 14-17 7-5 2-2 7-5 4-10 9-5 21-21 1-2 3-10 13-22 14-1 14-1
300+ total yards 400+ total yards Less than 100 rush yards 100+ rush yards 200+ rush yards 200+ rush yards 200+ pass yards 200+ pass yards 300+ pass yards 300+ pass yards 400+ pass yards 400+ pass yards A 300-yard passer A 100-yard rusher Record When Having No turnovers 1 or more turnovers No takeaways Less than 3 takeaways 3 or more takeaways Win turnover battle	1-5 0-1 1-2 2-4 0-1 0-0 0-1 0-1 2-1 3-6 0-0 0-2 2-5 1-1 2-1	W1 L2 L2 W1 L1 W1 L1 L2 L1 W1 L1 L2 L1 W1 W1 L3 W1 L3 W1 L1 L1	3-9 8-6 14-17 7-5 2-2 7-5 4-10 9-5 21-21 1-2 3-100 13-22 9-1 14-1

RAZORBACK NOTEBOOK

HEAD HOG

- Fourth-year head coach Sam Pittman leads Arkansas in 2023 on the heels of its second straight bowl appearance.
- Pittman has led the Razorbacks to at least seven wins in two consecutive seasons (2021-22) as well as bowl eligibility in each of the last three seasons (2020-22).
- Pittman is the fourth Arkansas head coach in history to lead the Razorbacks to bowl eligibility in each of their first three seasons on the job, joining Lou Holtz (1977-79), Ken Hatfield (1984-86) and Houston Nutt (1998-2000).
- Saturday's game against Auburn marks Pittman's 46th game as the head coach at Arkansas. Of those 46 games, 40 have come against an opponent from the SEC, a Power 5 foe and/or an opponent ranked in the AP Top 25 poll.
- Arkansas has beat five ranked FBS teams under Pittman. Since his first season, 31 of Arkansas' 43 FBS foes have either been ranked or received votes in the national polls.



Sam Pittman is the fourth Arkansas head coach in history to lead the Razorbacks to bowl eligiblity in each of their first three seasons, joining Lou Holtz, Ken Hatfield and Houston Nutt.

QB1

- QB KJ Jefferson, the unquestioned leader of the Arkansas offense, is the Razorbacks' full-time starting quarterback for a third consecutive season and is set to make his 36th career start under center this Saturday against Auburn.
- Arkansas has a 19-14 record including two bowl victories in games that Jefferson has started (33) since the 2021 season.
- Voted a captain by his Razorback teammates for the third consecutive season, Jefferson is just the second three-time team captain in school history. He follows Herbert Fishback, a three-time team captain from 1895-97 at Arkansas - the second, third and fourth years of the program's existence.
- Jefferson has led the Hogs to a bowl game in back-to-back seasons, highlighted by a nine-win season in 2021 - their most wins in a year since 2011. He led the Razorbacks to their first bowl game win since the 2016 Liberty Bowl and their first New Year's Day bowl game win since the 2000 Cotton Bowl.
- In 2022, Jefferson passed for 2,648 yards and 24 scores with just five interceptions, completing 68% of his passes and surpassing his 2021 percentage (67.3%) for the secondbest all-time single-season mark at Arkansas.
- Jefferson also totaled 640 rushing yards with nine scores, becoming the first Arkansas quarterback to rush for 500-plus yards in back-to-back seasons since QB Matt Jones (2001-04).
- Jefferson's name is all over the program's record book, having already cracked the career top-five lists for:
 - » Pass attempts: 916 No. 4
 - » Pass completions: 599 No. 1
 - » Passing yards: 7,606 No. 2
 - » Touchdown passes: 64 No. 1
 - » Total plays: 1,407 No. 1
 - » Total yards: 9,327 No. 1
 - » Touchdown responsibility: 85 No. 1
- Jefferson broke a pair of school records against Texas A&M (Sept. 30), setting the program's new top marks in touchdown responsibility and total offense.
- He broke QB Tyler Wilson's pass completions record (593)

and tied QB Brandon Allen's passing touchdowns record (64) in the Hogs' first-ever win against Florida in Gainesville (Nov. 4).

- Jefferson has accounted for 85 total touchdowns 64 passing touchdowns, 21 rushing touchdowns from 2019-23, breaking QB Matt Jones' mark of 77 total touchdowns - 53 passing, 24 rushing - from 2001-04 in nine fewer games played.
- The next school record in Jefferson's sights are career passing yards:
- » Jefferson's 7,606 career passing yards are 159 yards shy of QB Tyler Wilson's program record of 7,765.
- Jefferson is one of only three quarterbacks in Arkansas history to throw for 7,000 or more passing yards with 60 or more passing touchdowns. Below is a list of the three Razorback quarterbacks to accomplish the feat, in order by passing yards:

Rank	Player	Passing Yards	Passing Touchdowns	Years at Arkansas
1.	KJ Jefferson	7,606	64	2019-pres.
2.	Ryan Mallett	7,493	62	2009-10
3.	Brandon Allen	7,463	64	2012-15



KJ Jefferson is one of three quarterbacks in Arkansas history to throw for 7,000 yards and 60 touchdowns in their career.

RAZORBACK NOTEBOOK

RUNNIN' RAZORBACKS

- Led by the four-headed monster of RB Raheim Sanders, QB KJ Jefferson, RB AJ Green and **RB Rashod Dubinion**, Arkansas rushing attack was one of the nation's most explosive in 2022.
- The quartet of Sanders (1,443 yards, 10 touchdowns), Jefferson (640 yards, nine touchdowns), Green (414 yards, three touchdowns) and Dubinion (293 yards, five touchdowns) accounted for 90.7% (2,788 yards) of the Razorbacks' 3,075 total rushing yards and 100% (27 touchdowns) of the Hogs' 27 total rushing touchdowns from a year ago.
- Arkansas finished the 2022 season ranked second in the SEC and seventh nationally in rushing, averaging 236.7 yards per game for a total of 3,075 rushing yards on the year.
- Arkansas totaled 200 or more rushing yards in nine of its 13 games in 2022, led by a 100-yard rusher in 10 of 13 games. Sanders recorded a team-leading seven 100-yard rushing games.
- The Hogs' nine 200-yard rushing games led the SEC and tied for third-most nationally in 2022.

ROCKET MAN

- RB Raheim "Rocket" Sanders, one of the country's top running backs, has battled through an injury-plagued 2023 season after injuring his knee in the season opener against Western Carolina.
- A preseason All-American, Sanders has missed five of the Hogs' eight games this season: Kent State (Sept. 9), BYU (Sept. 16), LSU (Sept. 23), Alabama (Oct. 14) and Mississippi State (Oct. 21).
- Sanders started all 13 games in 2022, emerging as one of the nation's premier running backs with 1,443 yards rushing and 10 touchdowns to go with 28 receptions for 271 yards and two scores.
- Sanders proved to be versatile out of the backfield, hauling in at least one pass in 11 of 13 games.
- Sanders' 1,443 rushing yards in 2022 were the fourth-most by a Razorback all-time and ranked second in the SEC and 13th nationally. Sanders finished the season as one of just 20 players at the FBS level to average of 100 yards rushing per game, averaging 111.0 yards per game.
- His 6.50 yards per carry in 2022 were good for fifth-best in school history and represented the best yards per carry mark since RB Felix Jones set the school record (8.74 ypc) in 2007.
- Sanders has rushed for 100 yards nine times in his career, doing so seven times in 2022 and once in 2023. He hit the 100-yard mark in each of the first three games of 2022, becoming the first Arkansas rusher to run for 100 yards in each of the first three games of a season since 2013.
- Sanders' seven 100-yard games in 2022 tied for the third-most in a season in school history.
- His nine career 100-yard games put him 8th all-time at Arkansas in 30 career games.
- In 2022, Sanders was one of only two SEC rushers to eclipse the 1,000-yard mark on the ground and total double-digit rushing touchdowns. Ole Miss RB Quinshon Judkins, who finished as the SEC's leading rusher, also accomplished the feat.
- Sanders led the SEC in both total yards from scrimmage (1,714) and total yards from scrimmage per game (131.8). Nationally, he ranked ninth and 12th, respectively, in total yards from scrimmage and total yards from scrimmage per game.
- Sanders was the only SEC player and one of just six FBS players with 1,400 or more rushing yards and 250 or more receiving yards in 2022:

Player	School	Rushing Yards	Receiving Yards
RB Chase Brown	Illinois	1,643	240
RB Tyjae Spears	Tulane	1,581	256
RB Bijan Robinson	Texas	1,580	314
RB Deuce Vaughn	Kansas State	1,558	378
RB Keaton Mitchell	East Carolina	1,452	252
RB Raheim Sanders	Arkansas	1,443	271

- Sanders ran wild in the last year's win over Missouri State, totaling 167 rushing yards and a score on 22 carries (7.6 avg). He also hauled in two passes for 75 yards and a touchdown, becoming one of only two SEC players (Florida WR Percy Harvin) since 2000 to record 150+ rushing yards with a rushing score and 70+ receiving yards with a receiving score in a game.
- Sanders posted back-to-back games with 170+ yards rushing, going for 175 yards and two scores on 15 carries in win at BYU and followed up with 171 yards on 16 carries in win at Auburn. The performance at Auburn garnered him his first SEC Offensive Player of the Week award.
- Sanders became the second Arkansas player in the past 25 seasons to have 200 rushing yards and three rushing touchdowns against a ranked opponent after exploding for 232 yards fifth-most in Arkansas history - and three scores against No. 14 Ole Miss to earn his second SEC Offensive Player of the Week honor of the season. RB Darren McFadden also accomplished the feat in a 50-48 win over No. 1 LSU during the 2007 campaign.
- For his career, Sanders has totaled 2,215 rushing yards and 17 rushing touchdowns on 388 carries (5.7 ypc) over 30 games. Sanders is just 192 rushing yards shy of matching RB Madre Hill's mark of 2,407 and cracking the top 10 on Arkansas' career rushing yards list.



KJ Jefferson, who ran for a season-high 92 yards in the Hogs' win at Florida (Nov. 4), is one of four SEC quarterbacks with at least 1,800 passing yards and at least 290 rushing yards this season.



Raheim Sanders ran for a season-high 103 yards in the Razorbacks' win at Florida (Nov. 4), becoming Arkansas' first 100-yard rusher of the year with his performance.

RAZORBACKS IN THE NFL

#PR@HOGS



1 c 1	of Na	nv 5	202	2

Name	Pos
Hjalte Froholdt	0L
Feleipe Franks *	TE
Matt Landers ^	WR
Drew Sanders	LB
Jerry Jacobs	DB
Frank Ragnow	0L
Dan Skipper	0L
McTelvin Agim ^	DL
Montaric Brown	DB
Jeremiah Ledbetter	DL
Dalton Wagner *	0L
TJ Smith *	DL
Hunter Henry	TE
Deatrich Wise Jr.	DL
Jonathan Marshall ^	DL
Armon Watts	DL
Jason Peters	0L
Brandon Allen	QB
Dre Greenlaw	LB
Treylon Burks	WR
Kamren Curl	DB
De'Jon Harris	LB
John Ridgeway	DL
Ricky Stromberg	0L

* Reserve/Injured // ^ Practice Squad

Washington Commanders HOG 🗓 **喜BO MATTINGLY**

THE HOG POD WITH BO MATTINGLY

Check out the Hog Pod with Bo Mattingly for great stories and insight about Razorback football, including episodes with AD Hunter Yurachek, head coach Sam Pittman, offensive coordinator Dan Enos, co-defensive coordinator Marcus Woodson, QB KJ Jefferson and RB Raheim Sanders and many others. Find The Hog Pod anywhere you get your podcasts, or visit ArkansasRazorbacks.com/TheHogPod.

RAZORBACK NOTEBOOK

DYNAMIC DUO

- QB KJ Jefferson and RB Raheim Sanders, among the league's best at their respective positions a year ago, combined for 5,001 all-purpose yards and 45 total touchdowns in 2022.
- The duo tallied 2,083 total rushing yards while also combining for 5.5 yards per carry and 19 rushing touchdowns to form one of the country's most elite 1-2 punches.
- Sanders narrowly missed on winning the SEC rushing title as a true sophomore, finishing with 1,443 rushing yards second to only Ole Miss RB Quinshon Judkins (1,567 rushing yards). Sanders' 6.5 yards per carry tied for the league's best.
- His 10 rushing touchdowns led the Razorbacks, one ahead of Jefferson's nine rushing touchdowns.
- Jefferson, meanwhile, has been responsible for 85 touchdowns 64 passing and 21 rushing and has passed for more than 2,600 yards and rushed for more than 600 yards each season since taking over as the full-time starter in 2021.

WANTED: PASS CATCHERS

- Arkansas is tasked with replacing five of the team's top six pass catchers from last season. WR Jadon Haselwood led the Razorbacks in receptions with 59, while WR Matt Landers led the squad in both receiving yards (901) and touchdowns (8).
- In total, the Hogs will need to replace 2,399 yards (78.6%), 167 receptions (72.3%) and 21 receiving touchdowns (80.8%).
- RB Raheim Sanders returns as the Razorbacks' leading receiver after posting 28 catches for 271 receiving yards with a pair of touchdowns in 2022. Sanders, who caught at least one pass in 11 of Arkansas' 13 games last season, has tallied 48 receptions for 452 yards and three touchdowns over 30 career games as a Hog.
- TE Ty Washington caught his first career pass in last season's Liberty Bowl victory over Kansas for a 17-yard touchdown. He had a career day against Ole Miss (Oct. 7), finishing with seven receptions for a team-high 90 yards and two touchdowns.
- Arkansas' top-five returning pass catchers, led by Sanders, are listed below in order of career receptions:

Rank	Player	Receptions	Receiving Yards	Receiving Touchdowns
1.	RB Raheim Sanders	48	452	3
2.	RB Rashod Dubinion	25	191	2
3.	RB AJ Green	18	173	2
5.	WR Jaedon Wilson	15	217	1
4.	WR Isaiah Sategna	13	67	1

- In addition to the returners, transfers WR Andrew Armstrong (Texas A&M-Commerce), WR Tyrone Broden (Bowling Green) and WR Isaac TeSlaa (Hillsdale College) have provided veteran experience to the Hogs' wideout room.
- The Razorbacks' trio of wide receiver transfers, who have combined for 351 career receptions for 5,602 receiving yards and 54 receiving touchdowns, are listed below in order of career receptions:

Rank	Player	Receptions	Receiving Yards	Receiving Touchdowns
1.	WR Isaac TeSlaa (Hillsdale)	143	2,364	20
2.	WR Andrew Armstrong (TAMUC)	122	1,940	20
3.	WR Tyrone Broden (Bowling Green)	86	1,298	14

HE HASZ HANDS

NFL Team Arizona Cardinals Atlanta Falcons Carolina Panthers Denver Broncos

> Detroit Lions **Detroit Lions**

Detroit Lions

Indianapolis Colts

Seattle Seahawks

Tennessee Titans

Washington Commanders

Washington Commanders

Washington Commanders

San Francisco 49ers San Francisco 49ers

Jacksonville Jaguars Jacksonville Jaguars Las Vegas Raiders Minnesota Vikings **New England Patriots New England Patriots** Pittsburgh Steelers Pittsburgh Steelers

- TE Luke Hasz emerged as a important piece of Arkansas offense before an injury against Texas A&M (Sept. 30).
- Through the Razorbacks' first five games of the season, Hasz ranked second on the team in receptions (16), receiving yards (253), receiving yards per game (50.6) and receiving touchdowns (3) before going down with an injury.
- At the time of his injury, Hasz also ranked second on the Razorbacks in yards per catch (15.8).
- Hasz ranked first among all freshmen tight ends in receiving yards and ranked seventh among all FBS tight ends in receiving yards at the time of his injury.
- Hasz ranked second among all SEC tight ends in receiving yards behind only Georgia TE Brock Bowers (413 yards).
- Hasz ranked second among all SEC freshmen in receiving yards behind only Vanderbilt WR London Humphreys (299 yards) at the time of his injury.
- Hasz caught a team-leading six passes for a team-high 116 yards and two touchdowns at LSU (Sept. 23), becoming the first Arkansas freshman with multiple receiving touchdowns in a game since TE Hunter Henry did so at LSU in 2013.
- Hasz was also the first Razorback freshman to log 100 or more receiving yards with two or more touchdowns in a game since RB Jonathan Williams did so against Kentucky in 2012.



Luke Hasz is the first Arkansas freshman since 2012 to log 100+ receiving yards with multiple touchdowns in a game.

RAZORBACK NOTEBOOK

O-LINE BY THE NUMBERS

- Arkansas offensive line coach Cody Kennedy is replacing multiple starters for the first time in his tenure at Arkansas following the departures of multiple-year starters OL Ricky Stromberg at center and OL Dalton Wagner at right tackle. Stromberg started 44 games in his career, including the final 25, and Wagner started 40 total games across five seasons as a Hog.
- In 2022, the Razorback offensive line helped pave the way for one of the most dynamic offenses in school history, gaining 6,128 total yards second-most in school history and rushing for 3,077 yards - 10th-most in school history. The offensive line allowed RB Raheim Sanders to rush for 1,443 yards - fourth-most in program history and the most since 2015.
- The Hogs return only three players that all started games on the offensive line during the 2022 season: **OL Brady Latham** (team-high 44 career starts), **OL Beaux Limmer** (38 career starts with a team-leading 33 consecutive starts) and **OL Ty'Kieast Crawford** (6 career starts).
- A list of Arkansas' returning offensive linemen is below in order by career games played:

Player	Career Games Played	Career Starts (Consecutive Starts)
OL Brady Latham	45	44 (8)
OL Beaux Limmer	46	38 (33)
OL Ty'Kieast Crawford	35	6 (0)
Total	126	88

- Last season, Limmer produced a stellar campaign as the team's starting right guard in the first 12 games before getting the nod at center in the AutoZone Liberty Bowl victory over Kansas (Dec. 28). The Tyler, Texas, native, who earned third-team All-America honors from Pro Football Focus, second-team All-SEC recognition from the Associated Press and PFF and fourth-team All-SEC praise from Phil Steele, has started 30 straight games - the longest streak of consecutive starts on the team - with 35 total starts in his career.
- During the summer, Limmer became a viral sensation after a video of him squatting 700 pounds made the rounds on Twitter. As of Aug. 27, 2023, the video has garnered more than 300,000 impressions and was shared by Bleacher Report and Barstool Sports.
- Latham started all 13 games for the second straight season to run his consecutive starts to a then team-longest 36 games, starting all 13 games at left guard. The Jenks, Okla., native earned third-team All-SEC honors from Pro Football Focus after committing only two penalties and allowing only two sacks all season long.
- Arkansas will also have plenty of options with the additions of transfer OL Joshua Braun (Florida) as well as the continued emergence of a talented trio of young studs in redshirt freshman OL Andrew Chamblee, redshirt freshman OL E'Marion Harris, sophomore OL Patrick Kutas and redshirt sophomore OL Devon Manuel.
- A transfer from Florida, Braun started in seven of the 13 games he appeared in at left and right guard during the 2021 season, helping the Gator offense stay in the top 16 in total offense all year. The Live Oak, Fla., native was a key piece of an offensive line that only allowed 14 sacks/1.08 per game, tied for the seventh lowest in FBS and second in the SEC.
- Braun blocked for Florida's 717 total yards of offense against Samford (Nov. 13), which ranked second all-time in program history and third-most by a team that season. He anchored a line that led Florida to rank No. 23 nationally in rushing yards per game (208.7) that season as the Gators averaged 5.5 yards per carry to rank first in the SEC and fourth in the country.

ACTION JACKSON

- DL Landon Jackson has solidified himself as the Razorbacks' most dominant pass rusher this season, leading the team in tackles for loss (11.5) and sacks (5.5) through nine games.
- Jackson, who began his career at LSU, set career-highs in tackles (11), tackles for loss (3.5) and sacks (3.5) at Alabama (Oct. 14), recording his first career double-digit tackling performance in the breakout performance.
- Jackson's 3.5 sacks were the most by an Arkansas defender since Trey Flowers had 3.5 against Auburn in 2012. Jackson was also the first Arkansas defender with three sacks in a game since Chris Smith had three against Southern Miss in 2013.
- Jackson's 3.5 sacks were the most sacks by a Razorback defender against Alabama since 2006.
- In 2022, Jackson played in all 13 games with seven starts and finished the campaign with 23 total tackles, 3.5 tackles for loss and one forced fumble. Jackson's three sacks ranked fifth on the team.
- With Jackson's help, Arkansas set a single-season program record for sacks in 2022 with 42 the most since logging 40 sacks as a team in 1998. The Razorbacks ranked first in the SEC and tied for seventh nationally in sacks in 2022.

NO-FLY ZONE

- Since the start of 2020 (Sam Pittman's first year), the Hogs have totaled 43 interceptions in 44 games. Arkansas' 43 interceptions rank third-most among SEC teams during that span.
- Arkansas tallied 13 interceptions in 10 games in 2020, 13 interceptions in 13 games in 2021 and nine interceptions in 13 games in 2022. Arkansas has logged eight interceptions through the first nine games of the 2023 campaign.
- The Hogs have returned three interceptions for touchdowns this season, one shy of matching their most interceptions returned for touchdowns since 2016 (4).
- Arkansas' three interceptions returned for touchdowns tie for second-most nationally.
- DB Dwight "Nudie" McGlothern boasts a team-leading seven career interceptions, including two interceptions through the Razorbacks' first nine games of the 2023 campaign. In 18 career games as a Razorback, McGlothern has totaled six interceptions. In 2022, the Houston, Texas earned secondteam All-SEC honors from the league's coaches and third-team recognition from Pro Football Focus after leading the Razorbacks and ranking second in the league with four interceptions.
- DB Hudson Clark, a former walk-on, has developed into one of the Razorbacks' most dependable defensive backs. For his career, Clark has recorded five interceptions, second-most among all active Razorback defenders. In 2022, Clark earned first-team All-SEC honors from USA Today after posting career highs in tackles (67) and a team-leading 11 pass breakups.



Landon Jackson, the first Razorback defender to rack up 3.5 sacks in a game since 2012, leads Arkansas in both tackles for loss (11.5) and sacks (5.5) this season.

ACTIVE CAREER LEADERS

TACKLES						
Rank	Player, Position, Class	Tackles				
1.	Antonio Grier, LB, *R-Sr.	258				
2.	Hudson Clark, DB, R-Sr.	174				
	Jaheim Thomas, LB, R-Jr.	174				
4.	Alfahiym Walcott, DB, *Sr.	157				
5.	Chris Paul Jr., LB, R-So.	117				

TACKLES FOR LOSS

Rank	Player, Position, Class	TFL
1.	Trajan Jeffcoat, DL, *R-Sr.	26.5
2.	John Morgan III, DL, *R-Sr.	25.0
3.	Antonio Grier, LB, *R-Sr.	23.5
4.	Landon Jackson, DL, Jr.	15.0
5.	Chris Paul Jr., LB, R-So.	14.0

SACKS

Rank	Player, Position, Class	Sacks
1.	John Morgan III, DL, *R-Sr.	16.0
2.	Trajan Jeffcoat, DL, *R-Sr.	14.0
3.	Antonio Grier, LB, *R-Sr.	10.0
4.	Landon Jackson, DL, Jr.	8.5
5.	Zach Wlliams, DL, Sr.	8.0

INTERCEPTIONS

Rank	Player, Position, Class	INT
1.	Dwight McGlothern, DB, Sr.	7
2.	Hudson Clark, DB, R-Jr.	5
	Alfahiym Walcott, DB, *Sr.	5
4.	Antonio Grier, LB, *R-Sr.	3
5.	Quincey McAdoo, DB, So.	2

RUSHING

Rank	Player, Position, Class	Yards
1.	Raheim Sanders, RB, Jr.	2,215
2.	KJ Jefferson, QB, R-Sr.	1,721
3.	AJ Green, RB, Jr.	925
4.	Dominique Johnson, RB, R-Jr.	668
5.	Rashod Dubinion, RB	553

RECEPTIONS

Rank	Player, Position, Class	Receptions/Yards
1.	Isaac TeSlaa, WR, Sr.	143/2,364
2.	Andrew Armstrong, WR, R-Sr.	123/1,940
3.	Tyrone Broden, WR, R-Sr.	86/1,298
4.	Raheim Sanders, RB, Jr.	48/452
5.	Var'keyes Gumms, TE	36/485



THE RAZORBACK DAILY

The Razorback Daily is the official daily podcast of the Arkansas Razorbacks. Hosted by Quinn Grovey and Matt Zimmerman, it's the one-stop shop for everything fans need to know about the Hogs: the biggest stories, exclusive interviews and opinions on the most important news of the day. Find The Razorback Daily anywhere you get your podcasts, or visit **linktr.ee/razorbackdaily.**

RAZORBACK NOTEBOOK

CAM KICKS FOR A CAUSE

- For every field goal made this season, **K Cam Little** has pledged to donate \$50 to Down Syndrome Connection of Northwest Arkansas.
- In 35 career games over two-plus seasons as the Hogs' full-time kicker, he has totaled \$1,260 in made field goals—donating all the money to the DSCNWA.
- In 2021, Little donated \$10 per made field goal to DSCNWA while turning in one of the best freshman campaigns in program history, earning Freshman All-America praise from the Football Writers Association of America.
- During his first season, Little connected on 20-of-24 (83.3%) field goal attempts, was a perfect 46-for-46 on point after attempts and led the Hogs with 106 points just the sixth 100-point season by an Arkansas kicker in history.
- Little's freshman campaign etched his name into the Arkansas record book as his 20 made field goals tied K Todd Wright (20 field goals in 1989) for third-most in a season.
- Nationally, Little's 20 field goals were second-most among all FBS freshman kickers, and his field goal percentage (83.3%) was the best among all FBS freshman kickers (min. 20 FG attempts).
- In 2022, Little increased his contribution by \$10 per made field goal, donating \$20 to DSCNWA with every made field goal attempt. He drilled 13-of-16 (81.3%) field goals and was a perfect for 50-for-50 on PATs.
- Through nine games of the 2023 season, Little has connected on 16-of-18 (88.9%) field goal attempts and all 25 of his point after attempts.
- Little's four 50+ yard field goals this season are one shy of K Steve Little's single-season school record of five (1977).
- Little drilled a career-long 56-yard field goal at Ole Miss (Oct. 7). He also made three field goals, including two 50+ yard field goals, against Texas A&M (Sept. 30) to tie for the most made field goals in a Southwest Classic game.
- Little is the first Razorback to make two field goals of 50+ yards in a game since K Steve Little did so against Oklahoma State in 1976 (53 & 57).
- For his career, Little is 49-of-58 (84.5%) on field goal attempts, including a 31-of-32 (96.9%) mark on field goals from inside 40 yards. Little's seven career 50+ yard field goals are two shy of Little's school record of nine.
- His career field goal percentage of 84.5% ranks first alltime in Arkansas history (minimum 20 made field goals).
- Little's career numbers from 1-19 yards, 20-29 yards, 30-39 yards, 40-49 yards and over 50 yards are below:
 - » From 1-19 yards: N/A
 - » From 20-29 yards: 19-for-19 (100%)
 - » From 30-39 yards: 12-for-13 (92.3%)
 - » From 40-49 yards: 11-for-15 (73.3%)
 - » Over 50 yards: 7-for-11 (63.6%)
- Little is a perfect 121-for-121 on PAT attempts in his career and owns the school record for consecutive PAT made (121), a streak that ranks second-best among active FBS kickers.

SCHOOL RECORD TRACKER - CAM LITTLE

Career Field Goals Made			Career PAT Attempts		
Rank	Player	Total	Rank	Player	Total
1.	Zach Hocker	61	1.	Zack Hocker	173
2.	Todd Wright	60	2.	Alex Tejada	140
3.	Steve Little	53	3.	Bill McClard	133
4.	Kendall Traino	r 51	4.	Steve Little	131
5.	Cam Little	49	5.	Cam Little	121



Cam Little has connected on 16-of-18 (88.9%) field goal attempts and all 25 of his extra-point tries this season.

FIELD GOAL FUNDRAISER Game Opponent Made-Att. Money Raised \$10 Rice 2 4-4 \$40 Texas 3 Georgia Southern 1-1 \$10 4 Texas A&M 2-2 \$20 Georgia 0-1 \$0 Ole Miss 1-2 \$10 6 Auburn 1-2 \$10 8 UAPR 1-1 \$10 Mississippi State 3-4 \$30 10 3-3 \$30 11 Alabama 0-0 N/A 12 Missouri 2-2 \$20 Penn State 13 1-1 \$10 14 Cincinnati 1-1 \$20 15 South Carolina 0-1 \$0 16 Missouri State 1-1 \$20 17 Texas A&M 0-1 \$0 \$40 18 Alabama 2-2 19 Mississippi State 1-1 \$20 20 BYU \$20 1-1 2-2 \$40 21 Auburn 1-1 \$20 22 Liberty 23 \$20 LSU 1-1 24 Ole Miss 0-1 \$0 25 Missouri 2-2 \$40 26 Kansas 1-1 \$20 27 Western Carolina 0-0 N/A 28 Kent State 0-0 N/A 29 RYII \$50 1-2 30 LSU 3-3 \$150 31 Texas A&M 3-3 \$150 32 Ole Miss 2-2 \$100

Career PAT Made			Career Kick Scoring		
Rank	Player	Total	Rank	Player	Total
1.	Zach Hocker	171	1.	Zach Hocker	354
2.	Alex Tejada	136	2.	Steve Little	280
3.	Bill McClard	125	3.	Cam Little	268
4.	Cam Little	121	4.	Todd Wright	267
	Steve Little	121	5.	Kendall Train	or 264

2-2

1-1

4-5

\$100

\$50

\$200

49-58 (84.5%) \$1,260

33

35

Alabama

Florida

Mississippi State

RAZORBACK NOTEBOOK

POWER TO THE PORTAL

Arkansas added 39 scholarship newcomers during the offseason, including a handful of players from the transfer portal:

Player	Previous School	Player	Previous School
WR Andrew Armstrong	Texas A&M-Commerce	K/P Tyler Larco	UT Martin
P Devin Bale	Northern Colorado	DL John Morgan III	Pitt
DL Anthony Booker Jr.	Maryland	DL Keivie Rose	Louisiana Tech
OL Joshua Braun	Florida	TE Francis Sherman	Louisville
WR Tyrone Broden	Bowling Green	DB Jaheim Singletary	Georgia
QB Jacolby Criswell	North Carolina	DB Kee'yon Stewart	TCU
WR Marlon Crockett	Memphis	WR Isaac TeSlaa	Hillsdale College
LB Antonio Grier	South Florida	LB Jaheim Thomas	Cincinnati
TE Var'keyes Gumms	North Texas	OL Tommy Varhall	Maryland
DL Trajan Jeffcoat	Missouri	DB Alfahiym Walcott	Baylor
DB Lorando Johnson	Baylor		

THE NEW GUYS & THE OLD GUYS

- Two coaches from head coach Sam Pittman's original staff remain with assistant head coach/special teams coordinator Scott Fountain and associate head coach/running backs Jimmy Smith preparing for their fourth seasons at Arkansas.
- Smith was promoted to associate head coach during the offseason, while Fountain remains the Razorbacks' assistant head coach. Wide receivers coach Kenny Guiton and offensive line coach Cody Kennedy will be in their third season under Pittman with defensive line coach Deke Adams entering his second season after a successful first campaign in 2022.
- Arkansas touts five new coaches: defensive coordinator Travis Williams, co-defensive coordinator Marcus Woodson, wide receivers coach Derek Kief (interim), tight ends coach Morgan Turner, defensive backs coach Deron Wilson.
- Williams was hired as the Razorbacks' new defensive coordinator after leading the UCF defense. Woodson came from Florida State, where his secondary helped the Seminoles rank fourth nationally in pass defense in 2022.
- Wilson was added to coach the secondary after serving as an analyst last season at Florida. The New Orleans, La., native brings defensive coordinator experience from McNeese with him to Fayetteville.
- On the offensive side of the ball, Turner was named the Hogs' tight ends coach after running a tight end factory at Stanford for a decade. He has produced numerous NFL tight ends including Dalton Schultz, Austin Hooper, Zach Ertz and Colby Parkinson.
- Kief joined the Arkansas coaching staff as a senior quality control analyst for the offense before he was promoted to interim wide receivers after eight games through the 2023 season. He spent the 2022 season on the field coaching at Towson.
- For the first time in school history, Arkansas has an all African-American coaching staff on one side of the ball. All four coaches on the defensive side are African-American: Williams, Woodson, Adams and Wilson. Currently, Arkansas is one of just two SEC schools (along with South Carolina) to have one side of the ball coached by an all African-American staff.

COACH KENNY G

- Kenny Guiton took over as the Razorbacks' interim offensive coordinator before Arkansas' win at Florida (Nov. 4)
- Arkansas put together its best offensive performance of the season with a season-high 481 total yards of offense, including a season-high 226 rushing yards, a 100-yard rusher and 100-yard receiver as well as the Hogs' first ever win in Gainesville.
- The 39 points were the most since the Razorbacks scored 56 in their season opener against Western Carolina (Sept. 2).

MAKING HISTORY UNDER PITTMAN

- Head coach Sam Pittman has guided the Razorbacks to a 2-0 or better start in three consecutive seasons.
- Before Pittman, Arkansas had not started 2-0 or better in three straight seasons since 1998-2000 under Houston Nutt.

2021: 4-0 start

Week 1: W, 38-17 against Rice

Week 2: W, 40-21 against #15 Texas

Week 3: W, 45-10 against Georgia Southern

Week 4: W, 20-10 vs. #7 Texas A&M (Arlington, Texas)

2022: 3-0 start

Week 1: W, 31-24 against #23 Cincinnati

Week 2: W, 44-30 against South Carolina

Week 3: W, 38-27 against Missouri State

2023: 2-0 start

Week 1: W, 56-13 against Western Carolina Week 2: W, 28-6 against Kent State

 Pittman made more coaching history this season by leading the Hogs to their first-ever win against Florida in Gainesville.



Sam Pittman has led the Hogs to a 2-0 or better start in three consecutive seasons - a feat not done at Arkansas since 1998-2000.

HOG TRACKER

- The Arkansas offense is 27-for-28 (96.4%) in the red zone this year with 18 touchdowns and nine field goals.
- Since the start of the 2020 campaign, the Arkansas defense has totaled 43 interceptions in 45 games - tied for third-most among SEC teams during that span.
- Under head coach Sam Pittman Arkansas has gained 400 or more total yards of offense in 28 of 45 games and rushed for 200 or more yards in 21 of 45 games. Under Pittman, the Hogs are 15-13 when gaining 400 or more yards of total offense in a game and are 14-7 when rushing for 200 or more yards in a game.
- Of QB KJ Jefferson's 35 career starts under center, 14 have come against top-25 teams in the AP Poll. He has a 4-10 record in starts against top-25 opponents.
- Arkansas has scored 30+ points in 20 of QB KJ Jefferson's 35 career starts: 48 at Missouri (2020), 38 vs. Rice (2021), 40 vs. Texas (2021), 45 vs. Georgia Southern (2021), 51 at Ole Miss (2021), 45 vs. UAPB (2021), 31 vs. Mississippi State (2021), 35 at Alabama (2021), 34 vs. Missouri (2021), 31 vs. Cincinnati (2022), 44 vs. South Carolina (2022), 38 vs. Missouri State (2022), 52 at BYU (2022), 41 at Auburn (2022), 42 vs. Ole Miss (2022), 55 vs. Kansas (2022), 56 vs. Western Carolina (2023), 31 vs. BYU (2023), 31 at LSU (2023), 36 at Florida (2023).
- Since 2021, Arkansas is 11-1 when QB KJ Jefferson has 10 or fewer carries. The Razorbacks are 8-13 when Jefferson has 11 or more carries during that span.
- Since 2021, Arkansas in 14-4 when **QB KJ Jefferson** has 40 or more rushing yards. The Razorbacks are also 9-3 when Jefferson has at least one rushing touchdown.
- QB KJ Jefferson has both thrown and rushed for a touchdown in a game 12 times in his career. He did so once as a redshirt freshman in 2020, twice as a redshirt sophomore during the 2021 campaign, seven times as a redshirt junior in 2022 and has done so twice in 2023.
- QB KJ Jefferson has thrown for multiple scores in 21 career games. Jefferson has logged 10 career games with at least three passing touchdowns.
- LB Jaheim Thomas has tallied double-digit tackles in five of his first nine games as a Razorback. For his career, Thomas has six double-digit tackle games.
- K Cam Little has hit 49-of-58 field goals and all 121 of his point-after attempts in his career. His career field goal percentage (84.5%) currently ranks first all-time in Arkansas history (min. 20 made field goals).
- K Cam Little is 4-for-5 (80.0%) on 50+ yard field goals this season, including made field goals from 52 yard and 50 yards vs. Texas A&M (Sept. 30), 56 yards at Ole Miss (Oct. 7) and 55 yards at Alabama (Oct. 14). Little's four made field goals from 50+ yards lead all SEC kickers this season and are tied for first nationally.
- K Cam Little owns the Arkansas record for consecutive successful point after attempts with 121, a streak that ranks second among all active FBS kickers. Only Oregon K Camden Lewis (139) has logged more consecutive successful point after attempts.

SEC STANDINGS

EASTERN DIVISION

Team	OVR	SEC	Home	Road	Strk
Georgia	9-0	6-0	6-0	2-0	W9
Missouri	7-2	3-2	4-1	2-0	L1
Tennessee	7-2	3-2	5-0	1-2	W2
Kentucky	6-3	3-3	4-2	2-1	W1
Florida	5-4	3-3	4-1	1-2	L2
South Carolina	3-6	2-5	3-1	0-4	W1
Vanderbilt	2-8	0-6	2-4	0-4	L8

WESTERN DIVISION

Arkansas	3-6	1-5	2-2	1-3	W1
Mississippi St.	4-5	1-5	3-3	1-2	L2
Auburn	5-4	2-4	3-2	2-2	W2
Texas A&M	5-4	3-3	4-1	0-3	L1
LSU	6-3	-4-2	4-0	2-2	L1
Ole Miss	8-1	5-1	6-0	2-1	W5
Alabama	8-1	6-0	5-1	3-0	W7
Team	OVR	SEC	Home	Road	Strk

SEC SCHEDULE

Saturday, Nov. 11 (Week 11)

#8 Alabama at Kentucky | 11 a.m. | ESPN Vanderbilt at South Carolina | 11 a.m. | SEC Network #17 Tennessee at #12 Missouri | 2:30 p.m. | TBA

Auburn at Arkansas | 3 p.m. | SEC Network

#10 Ole Miss at #2 Georgia | 6 p.m. | ESPN Florida at #14 LSU | 6:30 p.m. | SEC Network Mississippi State at Texas A&M | 6:30 p.m. | ESPN2

All times Central

HOGS IN THE POLLS

	AP	Coaches	CFP
Preseason	RV	RV	-
Sept. 5	RV	RV	-
Sept. 10	RV	RV	-
Sept. 17	NR	RV	-
Sept. 24	NR	NR	-
Oct. 1	NR	NR	-
Oct. 8	NR	NR	-
Oct. 15	NR	NR	-
Oct. 22	NR	NR	-
Oct. 29	NR	NR	-
Nov. 5	NR	NR	-
Nov. 12			
Nov. 19			
Nov. 26			
Final			



HOGS+

Hogs+ is the official content network and membership community of the Arkansas Razorbacks, bringing fans closer than ever to the teams they love. Members get access to exclusive behind-the-scenes content, interviews, features, documentaries, archived games and more premium video as well as columns from longtime Arkansas beat writer Clay Henry. Visit HogsPlus.com.

RAZORBACK NOTEBOOK

ANDREW ARMSTRONG • R-SR. • WR

Reese's Senior Bowl Watch List

JAYLON BRAXTON • FR. • DB

The Athletic Midseason Freshman All-American SEC Freshman of the Week (Week 10)

HUDSON CLARK • R-SR. • DB

Reese's Senior Bowl Watch List William V. Campbell Trophy Semifinalist Burlsworth Trophy Nominee

TY'KIEAST CRAWFORD • SR. • OL

Reese's Senior Bowl Watch List

MAX FLETCHER • SO. • P

Ray Guy Award Watch List

ERIC GREGORY • R-SR. • DL

Reese's Senior Bowl Watch List

LUKE HASZ • FR. • TE

Shaun Alexander Freshman of the Year Award Watch List John Mackey Tight End of the Week (Week 4) The Athletic Midseason Freshman All-American

LANDON JACKSON • JR. • DL

SEC Defensive Lineman of the Week (Week 7) Bednarik Award Player of the Week (Week 7)

TRAJAN JEFFCOAT • *R-SR. • DL

Preseason Fourth-Team All-SEC

· Phil Steele

Reese's Senior Bowl Watch List

SEC Defensive Lineman of the Week (Week 2)

KJ JEFFERSON • R-SR. • QB

Preseason First-Team All-SEC

Athlon

Preseason Second-Team All-SEC

- Coaches
- Media
- · Phil Steele

Davey O'Brien National Quarterback Award Watch List Johnny Unitas Golden Arm Award Preseason Watch List Manning Award Watch List

Maxwell Award Watch List

Reese's Senior Bowl Watch List

LORANDO JOHNSON • R-JR. • DB

Reese's Senior Bowl Watch List SEC Defensive Player of the Week (Week 10)

BRADY LATHAM • R-SR. • OL

Preseason Second-Team All-SEC

- $\bullet \ \text{Coaches} \\$
- Media

Reese's Senior Bowl Watch List

BEAUX LIMMER • R-SR. • OL

Preseason Third-Team All-American

- Athlon
- Phil Steele

Preseason First-Team All-SEC

Athlon

Preseason Second-Team All-SEC

- Coaches
- Phil Steele

Outland Trophy Watch List

Reese's Senior Bowl Watch List

Rimington Trophy Watch List

SEC Offensive Lineman of the Week (Week 10)

CAM LITTLE • JR. • K

Preseason Third-Team All-SEC

Coaches

Preseason Fourth-Team All-SEC

- Athlon
- Phil Steele

Wuerffel Trophy Watch List

SEC Special Teams Player of the Week (Week 10) Lou Groza Award Star of the Week (Week 10)

DWIGHT MCGLOTHERN • SR. • DB

Preseason First-Team All-SEC

- Athlon
- Coaches

Preseason Second-Team All-SEC

- Media
- Phil Steele

Bronko Nagurski Trophy Watch List Reese's Senior Bowl Watch List

JOHN MORGAN III • *R-SR. • DL

Reese's Senior Bowl Watch List

CHRIS PAUL JR. • R-SO. • LB

Preseason Second-Team All-SEC

· Phil Steele

Butkus Award Watch List

JAHEIM THOMAS • R-JR. • LB

The Athletic Midseason All-Transfer Portal Team

RAHEIM SANDERS • JR. • RB

Preseason Second-Team All-American

- AP
- Phil Steele

Preseason First-Team All-SEC

- Athlon
- Coaches
- Media
- Phil Steele

Doak Walker Award Watch List

Maxwell Award Watch List

Walter Camp Player of the Year Award Watch List

ELI STEIN • SO. • LS

Patrick Mannelly Award Watch List

ISAAC TESLAA • SR. • WR

Reese's Senior Bowl Watch List

ALFAHIYM WALCOTT • *SR. • DB

Reese's Senior Bowl Watch List



EXTRA! EXTRA! READ ALL ABOUT IT!

- Media and fans are encouraged to follow <u>@RazorbackComms</u>, the official Twitter account of Razorback Communications. The account is operated by members of the school's communications staff.
- In-game stats, notes and other information will be shared in addition to a traditional postgame notes package, which is disseminated via email and archived at ArkansasRazorbacks.com.

RAZORBACK NOTEBOOK



				MISC	ELLAI	NEOUS	OFFENSE STA	ATS					
GAMES WITH A RECEPT	ION						GAMES WITH A RECEI	VING TD					
Player	2019	2020	2021	2022	2023	Career	Player	2019	2020	2021	2022	2023	Career
Andrew Armstrong	0	0	7	11	9	27	Andrew Armstrong	0	0	2	7	3	12
Nathan Bax	0	0	0	3	0	3	Tyrone Broden	0	0	0	6	2	8
Tyrone Broden	0	4	9	12	6	31	Davion Dozier					1	1
Davion Dozier					1	1	Rashod Dubinion				1	1	2
Rashod Dubinion				7	6	13	AJ Green			1	0	1	2
AJ Green			5	2	5	12	Var'keyes Gumms			0	5	0	5
Var'keyes Gumms			0	13	2	2	Luke Hasz					2	2
Luke Hasz					5	5	Dominique Johnson		0	1	0	0	1
KJ Jefferson	1	0	0	0	0	1	Raheim Sanders			1	2	0	3
Dominique Johnson		0	5	0	2	7	Isaiah Sategna					1	1
Raheim Sanders			6	11	4	21	Bryce Stephens				1	0	1
Isaiah Sategna				2	6	8	Isaac TeSlaa		0	5	7	1	1
Bryce Stephens			1	6	0	7	Ty Washington				1	1	2
Isaac TeSlaa		3	11	11	9	34	Jaedon Wilson				0	1	1
Ty Washington				1	4	5							
Jaedon Wilson				2	6	8	10+ YARD RUNS						
							Player	2019	2020	2021	2022	2023	Career
5+ RECEPTIONS							Rashod Dubinion				13	6	19
Player	2019	2020	2021	2022	2023	Career	Cade Fortin				1	0	1
Andrew Armstrong	0	0	0	7	4	11	AJ Green			6	10	5	21
Rashod Dubinion				0	1	1	KJ Jefferson	3	3	34	24	15	80
Luke Hasz					1	1	Dominique Johnson		0	20	1	1	22
Raheim Sanders			0	1	0	1	Raheim Sanders			18	43	5	65
Isaac TeSlaa		0	4	10	0	14	Bryce Stephens				1	0	1
Ty Washington				0	1	1	Di yee stephens				'	U	'
ry washington				U	'	'	20+ YARD RUNS						
20+ YARD RECEPTION							Player	2019	2020	2021	2022	2023	Career
Player	2019	2020	2021	2022	2023	Career	Rashod Dubinion	2019	2020	2021	1	0	1
Andrew Armstrong	2017	2020	LULI	LULL	9	9	AJ Green			2	2	2	6
Rashod Dubinion				1	1	2	KJ Jefferson	1	0	4	6	5	
AJ Green			1	1	0	2	Dominique Johnson		0	6	0	0	16 6
			1	1	1	1	i ·				15	0	
Var'keyes Gumms Luke Hasz							Raheim Sanders			3	15	0	18
				0	4 0	4	Bryce Stephens				ı	U	1
Dominique Johnson		0	1		1	1	100 YARDS RUSHING						
Raheim Sanders			2	3		6	;	2010	2020	2021	2022	2022	C
Bryce Stephens				1	0	1	Player	2019	2020	2021	2022	2023	Career
Isaac TeSlaa				0	3	3	Rashod Dubinion				1	0	1
Ty Washington				0	3	3	KJ Jefferson	0	0	1	2	0	3
Jaedon Wilson				0	2	2	Dominique Johnson		0	1	0	0	1
40 - 1/4 PP PEGETPEION							Raheim Sanders			1	7	1	9
40+ YARD RECEPTION						_							
Player	2019	2020	2021	2022	2023	Career	200 YARDS RUSHING						_
Andrew Armstrong					3	3	Player	2019	2020	2021	2022	2023	Career
AJ Green				1	0	1	Raheim Sanders			0	1	0	1
Luke Hasz					1	1							
Dominique Johnson			0	1	0	1	GAMES WITH A RUSHI						
Raheim Sanders			0	1	0	1	Player	2019	2020	2021	2022	2023	Career
Bryce Stephens				1	0	1	Rashod Dubinion				3	1	4
Jaedon Wilson				0	1	1	AJ Green			1	3	1	5
							KJ Jefferson	1	2	3	7	2	14
100 YARDS RECEIVING							Dominique Johnson		0	6	0	0	6
Player	2019	2020	2021	2022	2023	Career	Raheim Sanders			3	6	1	9
Andrew Armstrong	0	0	0	6	1	7							
Tyrone Broden	0	0	2	0	0	2	GAMES WITH MULTIPL	E RUSHING	TDS				
Luke Hasz					1	1	Player	2019	2020	2021	2022	2023	Career
Isaac TeSlaa	0	0	2	7	0	9	Rashod Dubinion				2	0	2
							AJ Green			0	0	1	1
GAMES WITH MULTIPLE	RECEIVIN	G TDS					KJ Jefferson	0	0	2	2	0	4
Player	2019	2020	2021	2022	2023	Career	Dominique Johnson		0	1	0	0	1
Andrew Armstrong	0	0	0	4	1	5	Raheim Sanders			2	3	1	6
Tyrone Broden	0	0	0	1	0	1				=	-		
Luke Hasz					1	1							
Isaac TeSlaa	0	0	1	5	0	6							
				0	1	1							
Ty Washington				U									

MISC. OFFENSE STATS

|--|

CAREER 100-YARD RUS Raheim Sanders • Jr. • RB (9) 232 - Ole Miss, 2022 175 - BYU, 2022 167 - Missouri State, 2022 166 - South Carolina, 2022 139 - Ole Miss, 2021 117 - Cincinnati, 2022 103 - Florida, 2023 101 - Alabama, 2022

KJ Jefferson • R-Sr. • QB (3) 130 - Kansas, 2022 110 - Penn State, 2022 105 - Texas A&M, 2022

Rashod Dubinion • So. • RB (1) 112 - Kansas, 2022

Dominique Johnson • Jr. • RB (1) 107 - Mississippi State, 2021

CAREER 100-YARD RECEIVING GAMES
Isaac TeSlaa • R-Sr. • WR (9)
193 - Findlay, 2021
189 - Walsh, 2022
166 - Indianapolis, 2021
157 - Lake Erie, 2022
148 - Ohio Dominican, 2022
146 - Michigan Tech, 2022
167 - Findlay, 2022

Andrew Armstrong • R-Sr. • WR (7) 153 - Southeastern La., 2022 134 - Lincoln (CA), 2022 119 - North American, 2022 113 - McNeese, 2022 104 - Sam Houston, 2022 105 - Florida, 2023 102 - HCU, 2022

Tyrone Broden • R-Sr. • WR (2) 111 - Akron, 2021 110 - Buffalo, 2021

Luke Hasz • Fr. • TE (1) 116 - LSU, 2023

MISC. **DEFENSE STATS**

DOUBLE-DIGIT 1	TACKLES					
Player	2019	2020	2021	2022	2023	Career
Hudson Clark		1	0	1	0	2
Landon Jackson			0	0	1	1
Jayden Johnson			0	0	1	1
D. McGlothern		0	0	1	0	1
Chris Paul Jr.				1	1	2
Jaheim Thomas		0	0	0	5	5

TEAM LEADER I	N TACK	LES (Ties	included)			
Player	2019	2020	2021	2022	2023	Career
Hudson Clark		1	0	1	1	3
Landon Jackson			0	0	1	1
Jayden Johnson			0	0	1	1
Lorando Johnso	n				1	1
D. McGlothern				1	1	2
Chris Paul Jr.				2	3	5
Jaheim Thomas					6	6
Alfahiym Walcot	t				1	1

GAMES WITH A S	ACK (1	Half sacks in 2020	cluded) 2021	2022	2023	Career
Cam Ball	.015	2020	2021	1	1	2
Anthony Booker	0	٥	Λ	2	i	3
Taurean Carter	0	ň	1	0	i	2
Malik Chavis		0	N 1	0	1	1
Hudson Clark	0	0	0	0	1	
Nico Davillier	U	U	U	U		!
		2		0	!	- I
Eric Gregory		3	ı	2	ı	1
Antonio Grier	3	3	3	0	0	9
Landon Jackson			0	4	3	7
Trajan Jeffcoat	6*	4	1	1	2	14
Jayden Johnson			0	2	0	2
Lorando Johnson			0	0	1	1
Quincey McAdoo				1		1
John Morgan III	2	4	5	2	2	15
Chris Paul Jr.				3	2	5
Keivie Rose	0	1	1	2	3	7
J. Singletary					1	1
Jashaud Stewart		0	0	2	1	3
Jaheim Thomas					4	4
Zach Williams	0	1	4	5	Ó	10

MULTIPLE SACK	S (1.5 s	acks or m	ore)			
Player	2019	2020	2021	2022	2023	Career
Antonio Grier	1	0	0	0	0	1
Landon Jackson			0	0	1	1
Trajan Jeffcoat	0	0	0	0	1	1
John Morgan III	0	0	1	1	0	2
Chris Paul				2	0	2
Jaheim Thomas					1	1
Zach Williams	0	0	0	1	0	1

ARKANSAS **20+ YARD PLAYS**

		ARKAN	SAS
Yards	Туре	Player(s)	Opponent
*88	PR	Isaiah Sategna	BYU
85*	INT	Brad Spence	WCU
65*	Pass	Jaedon Wilson from KJ Jefferson	WCU
*59	Pass	Luke Hasz from KJ Jefferson	LSI
*55	Run	AJ Green	BYU
48	Pass	Andrew Armstrong from KJ Jefferson	FLA
*48	Pass	Andrew Armstrong from KJ Jefferson	TAMU
45	Pass	Andrew Armstrong from KJ Jefferson	FLA
39	PR	Isaiah Sategna	WCI
38	Pass	Raheim Sanders from KJ Jefferson	TAMU
37	Pass	Andrew Armstrong from KJ Jefferson	LSU
36	KR	Isaiah Sategna	TAMU
36	Pass	Isaac TeSlaa from KJ Jefferson	KEN
34	Pass	Ty Washington from KJ Jefferson	MIS
33	Pass	Luke Hasz from KJ Jefferson	LSU
31	Pass	Jaedon Wilson from KJ Jefferson	KEN
31*	Pass	Isaac TeSlaa from KJ Jefferson	WCU
30	Pass	Luke Hasz from KJ Jefferson	ВУ
29	Pass	Andrew Armstrong from KJ Jefferson	WCU
28	KR	Isaiah Sategna	WCU
26	Pass	Rashod Dubinion from KJ Jefferson	LSU
25	Run	KJ Jefferson	FL
25	Pass	Ty Washington from KJ Jefferson	FL
25	Pass	Var'keyes Gumms from KJ Jefferson	AL
25	Rush	KJ Jefferson	LSI
25	Pass	Isaac TeSlaa from KJ Jefferson	WCI
25*	INT	Antonio Grier	KEN
24	Pass	Ty Washington from KJ Jefferson	ALA
24	KR	Isaiah Sategna	TAMU
23	Run	KJ Jefferson	AL,
23	Rush	AJ Green	KEN
22	Run	KJ Jefferson	AL,
21	KR	Isaiah Sategna	ALA
21	Pass	Andrew Armstrong from KJ Jefferson	AL
21	Pass	Andrew Armstrong from KJ Jefferson	MIS
21	Pass	Andrew Armstrong from KJ Jefferson	ВУ
21	Pass	Luke Hasz from KJ Jefferson	ВУ
20	Run	KJ Jefferson	FL
20	Pass	Andrew Armstrong from KJ Jefferson	MIS
		Raheim Sanders from KJ Jefferson	MIS:

HEAD COACH **SAM PITTMAN**

- One of only four Arkansas head coaches, along with Lou Holtz, Ken Hatfield and Houston Nutt, to lead the Razorbacks to bowl eligibility in each of their first three seasons at the helm.
- First Arkansas head coach since Houston Nutt (1998-2000) to lead the Razorbacks to 2-0 starts in three consecutive seasons.
- Led Arkansas to eight regular-season wins in 2021, the team's most victories in a regular season since the 2011 campaign.
- First Arkansas head coach to lead the Razorbacks to a win in Gainesville.

Sam Pittman is in his fourth season as the head coach of the Arkansas Razorbacks after taking over as the school's 34th head coach prior to the 2020 season and restoring pride in the state's flagship football program. Pittman is among an elite group of Arkansas coaches, including Lou Holtz, Ken Hatfield and Houston Nutt, to have led the Razorbacks to bowl eligibility in each of their first three seasons.

In 2020, Pittman's Razorbacks were headed to the Texas Bowl before the game was canceled due to COVID-19 issues within TCU's program. In year two under Pittman, the Hogs capped a 9-4 campaign with a win over Penn State in the Outback Bowl, the program's first bowl win since a Liberty Bowl victory in 2016 as well as the program's first January bowl win since 2012.

The Hogs went 9-4 and won four trophies for the first time in school history in 2021, capturing the Southwest Classic (Texas A&M), the Battle of the Golden Boot (LSU), the Battle Line Rivalry (Missouri) and the Outback Bowl (Penn State).

The 2022 season ended in Memphis, Tenn., with a thrilling triple overtime 55-53 win over Kansas in the Liberty Bowl to clinch Pittman's second bowl game victory and give the Razorbacks seven wins. The Liberty Bowl victory was emblematic of the Razorbacks' entire season, which saw numerous key players miss time with injuries as six starters were unavailable for the bowl game for various reasons.

The Oklahoma native has coached at seven different Power 5 schools during his 33 years of coaching, including Georgia, Oklahoma, Missouri, Kansas, North Carolina and Tennessee. With a wealth of experience, Pittman is widely regarded as one of the nation's best offensive line coaches and recruiters. He has coached 16 offensive linemen that have been selected in the NFL Draft since 2013, including first round picks Andrew Thomas (4th in 2020), Isaiah Wilson (29th in 2020), Frank Ragnow (20th in 2018), Isaiah Wynn (23rd overall in 2018), Ja'Wuan James (19th overall in 2014) and Jonathan Cooper (7th overall in 2013). Overall, Pittman has coached seven offensive linemen that were selected in the first round of the NFL Draft, including Stockar McDougle (20th overall in 2000). Travis Swanson also became the highest drafted Razorback center in school history when he was picked 76th overall in 2014.

An original member of Bret Bielema's staff at Arkansas in 2013, Pittman helped build the Razorbacks' offensive line into one of the best in the league. He quickly made an impact, helping Swanson earn first-team All-America honors and be a Rimington Trophy finalist in 2013. His first two offensive lines at Arkansas led the SEC in sacks allowed per game and his offensive line in 2014 paved the way for two 1,000-yard rushers in Jonathan Williams and Alex Collins. That offensive line also averaged 328.4 pounds per player as the largest offensive line in both the FBS and NFL that season.

Pittman's coaching career began in 1987 as the head coach at Princeton (Mo.) High School. He coached at Hutchinson (Kan.) Community College for three seasons, including the final two as the head coach, before getting his first FBS coaching opportunity at Northern Illinois in 1994. He later returned to NIU to help the Huskies to a pair of division championships and two bowl games. Pittman got his first experience in the SEC in 2012 when he joined the coaching staff at Tennessee.

Pittman played defensive end at Pittsburg State, where he was a first-team NAIA All-American and twice earned all-conference recognition. He graduated with a bachelor's degree in 1986 and was inducted into the PSU Athletics Hall of Fame in 1998. He is married to his wife, Jamie.



COACHING HISTORY

COACHING H	HISTORY
2020-pres.	Arkansas
	Head Coach
2019	Georgia
	Associate Head Coach/OL
2016-18	Georgia
	Offensive Line
2013-15	Arkansas
	Asst. HC/OL/Recruiting Coord.
2012	Tennessee
	Offensive Line
2011	North Carolina
	Associate Head Coach/OL
2007-10	North Carolina
	Offensive Line
2004-06	Northern Illinois
	Assistant Head Coach/OL
2003	Northern Illinois
	Offensive Line
2001	Kansas
	Offensive Line
2000	Missouri
	Offensive Line
1999	Western Michigan
	Assistant Coach
1997-98	Oklahoma
	Offensive Line
1996	Cincinnati
	Offensive Tackles/Tight Ends
1994-95	Northern Illinois

Offensive Line

Head Coach

Offensive Line

Head Coach

Head Coach

Trenton (Mo.) HS

Princeton (Mo.) HS

Hutchinson (Kan.) CC

Hutchinson (Kan.) CC

1992-93

1989-90

1987-88

1991

	FINAL	SCO	RE BY	QUAF	RTER			FIRST	DOWN	S	R	USHIN	G	PA	SSING		0FF	ENSE	PUNTING	FUMBLES	PENALTY	THIRD	TOTAL
GAME	SCORE	1	2	3	4	0T	RU	PA	PN	TOT	ATT	YDS	TD	C-A-I	YDS	TD	ATT	YDS	NO-NET AVG	NO-LOST	NO-YDS	DOWNS	TOF
WCU	13	3	0	7	3		3	10	5	18	30	64	1	25-40-4	227	0	70	291	5-222-34.2	1-1	3-30	4/15	30:43
Arkansas	56	21	14	7	14		8	12	1	21	36	105	3	20-25-0	274	4	61	379	5-245-49.0	2-0	7-86	6/13	29:17
Kent State	6	3	3	0	0		4	8	2	14	36	26	0	11-17-1	174	0	53	200	5-182-36.4	0-0	5-39	4/12	27:44
Arkansas	28	7	7	7	7		11	6	2	19	45	172	1	13-19-0	136	2	64	308	3-134-44.7	1-0	4-34	9/14	32:16
BYU	38	14	7	10	7		4	10	3	17	31	77	2	14-26-0	204	3	57	281	7-318-45.4	2-1	7-45	4/13	24:50
Arkansas	31	14	10	7	0		9	11	1	21	39	177	2	24-35-1	247	1	74	424	6-239-39.8	2-1	14-125	2/13	35:10
LSU	34	0	10	14	10		9	14	3	26	29	189	0	20-29-1	320	4	58	509	2-76-38.0	0-0	5-51	6/10	25:38
Arkansas	31	3	10	3	15		9	13	3	25	37	137	0	21-31-2	289	3	68	426	1-53-53.0	2-0	11-69	8/13	34:22
Texas A&M	34	7	10	10	7		10	9	0	19	39	204	0	17-28-1	210	2	67	414	2-105-52.5	3-2	6-40	8/15	30:33
Arkansas	22	3	3	10	6		4	5	1	10	39	42	0	9-17-1	132	1	56	174	6-328-54.7	2-0	0-0	5/15	29:27
Ole Miss	27	10	7	0	10		11	7	3	21	45	196	2	16-25-0	153	1	70	349	4-187-46.8	1-0	5-44	4/14	27:28
Arkansas	20	7	0	6	7		5	11	1	17	29	36	0	25-39-2	250	2	68	286	5-223-44.6	2-0	10-70	7/16	32:32
Alabama	24	7	14	3	0		11	7	0	18	42	177	1	10-21-0	238	2	63	415	7-349-49.9	1-0	5-45	6/14	29:49
Arkansas	21	6	0	7	8		5	6	2	13	36	100	0	14-24-0	150	2	60	250	7-377-53.9	0-0	2-13	4/14	30:11
Miss. State	7	0	7	0	0		5	3	2	10	36	120	0	8-12-1	85	1	48	205	8-295-36.9	1-0	8-49	1/10	28:35
Arkansas	3	3	0	0	0		9	3	0	12	37	103	0	19-31-1	97	0	68	200	6-287-47.8	2-1	5-60	5/17	31:25
Florida	36	14	3	6	10	3	7	13	0	20	28	112	1	26-42-0	282	3	70	394	6-299-49.8	1-1	7-55	8/17	30:14
Arkansas	39	14	3	3	10	6	11	9	3	23	47	226	1	20-31-1	255	2	78	481	3-146-48.7	3-1	6-45	8/18	29:46
Auburn																							
Arkansas																							
FIU																							
Arkansas																							

AP POLL

USA TODAY COACHES POLL

As of Nov. 5, 2023

Missouri Arkansas

Rank	Team	Record	Points	Previous
1	Georgia (49)	9-0	1,558	1
2	Michigan (9)	9-0	1,485	2
3	Ohio Štate (3)	9-0	1,453	2 3
4	Florida State (2)	9-0	1,411	4
5	Washington	9-0	1,333	5
6	Oregon	8-1	1,240	6
7	Texás	8-1	1,190	7
8	Alabama	8-1	1,143	8
9	Penn State	8-1	1,075	9
10	Ole Miss	8-1	1,027	11
11	Louisville	8-1	926	15
12	Oregon State	7-2	772	16
13	Utaĥ	7-2	734	18
14	Tennessee	7-2	703	19
15	Oklahoma State	7-2	660	15
16	Missouri	7-2	644	14
17	Oklahoma	7-2	547	10
18	LSU	6-3	532	13
19	Kansas	7-2	496	22
20	Tulane	8-1	351	21
21	JMU	9-0	294	23
22	Notre Dame	7-3	270	12
23	Arizona	6-3	176	NR
24	North Carolina	7-2	95	NR
25	Liberty	9-0	85	NR

As of Nov	. 5, 2023			
Rank	Team	Record	Points	Previous
1	Goergia (55)	9-0	1,587	1
2	Michigan (4)	9-0	1,479	2
3	Ohio Štate (5)	9-0	1,468	2 3 4 5
4	Florida State	9-0	1,433	4
5	Washington	9-0	1,257	5
6	Oregon	8-1	1,235	7
7	Texas	8-1	1,209	6 8
8	Alabama	8-1	1,187	8
9	Penn State	8-1	1,093	9
10	Ole Miss	8-1	1,052	10
11	Louisville	8-1	938	15
12	Tennessee	7-2	785	16
13	Oregon State	7-2	756	19
14	Utah	7-2	747	18
15	Missouri	7-2	658	14
16	Oklahoma	7-2	552	11
17	Oklahoma State	7-2	543	NR
18	Kansas	7-2	481	23
19	LSU	6-3	468	13
20	Tulane	8-1	377	21
21	JMU	9-0	279	24
22	Notre Dame	7-3	264	12
23	North Carolina	7-2	233	25
24	Arizona	6-3	118	NR
25	Fresno State	8-1	113	NR

Others receiving votes: Fresno State 73, USC 46, Air Force 26, Toledo 25, UCLA 11, Iowa 6, SMU 5, Duke 4, West Virginia 3, Texas A&M 1, NC State 1, Clemson 1.

Others receiving votes: Air Force 78, Iowa 57, USC 56, Kansas State 52, Liberty 50, Duke 24, UCLA 22, SMU 20, UNLV 10, Toledo 8, North Carolina State 4, Kentucky 4, Troy 2, West Virginia 1.

GAME-BY-GAME LEADERS								
Opponent	Rushes	Rush Yards	Catches	Receiving Yards	Tackles	Tackles For Loss	Sacks	
Western Carolina	15, Raheim Sanders	42, Raheim Sanders	5, Andrew Armstrong	83, Jaedon Wilson	8, Jaheim Thomas	1.5, Three Tied	1.0, Two Tied	
Kent State	15, AJ Green	82, AJ Green	4, Andrew Armstrong	51, Isaac TeSlaa	12, Jaheim Thomas	2, Jaheim Thomas	1.5, Two Tied	
BYU	13, Two Tied	86, AJ Green	9, Andrew Armstrong	98, Andrew Armstrong	9, Jaheim Thomas	3.5, Landon Jackson	1.5, Landon Jacksor	
at LSU	16, KJ Jefferson	78, Rashod Dubinion	6, Two Tied	116, Luke Hasz	13, Jaheim Thomas	1.0, Keivie Rose	1.0, Keivie Rose	
vs. Texas A&M	18, KJ Jefferson	34, Raheim Sanders	3. Andrew Armstrong	78, Andrew Armstrong	9, Chris Paul Jr.	1.0, Four Tied		
at Ole Miss	17, KJ Jefferson	15, Raheim Sanders	8, Andrew Armstrong	90, Ty Washington	11, Two Tied	3.0, Trajan Jeffcoat	1.0, Two Tied	
at Alabama	14, Two Tied	44, AJ Green	4, Two Tied	48, Andrew Armstrong	11, Landon Jackson	3.5, Landon Jackson	3.5, Landon Jackson	
Mississippi State	16, KJ Jefferson	47, Rashod Dubinion	5, Rashod Dubinion	35, Andrew Armstrong	12, Chris Paul Jr.	1.0, Four Tied	1.0, Nico Davillier	
at Florida	18, Raheim Sanders	103, Raheim Sanders	4, Isaac TeSlaa	103, Andrew Armstron	g 5, Six Tied	2.0, Lorando Johnson	1.0, Three Tied	
Auburn								
FIU								
Missouri								

DEPTH CHART

		OFFENS	E			DEFENS	E
WR	2	Andrew Armstrong	R-Sr. // 6-4 // 201	DE	40	Landon Jackson	Jr. // 6-7 // 281
	88	Davion Dozier	Fr. // 6-4 // 205		6	John Morgan III	R-Sr. // 6-2 // 270
WR	4	Isaac TeSlaa	Sr. // 6-4 // 216		58	Jashaud Stewart	Sr. // 6-2 // 257
	16	Isaiah Sategna	R-Fr. // 5-11 // 180	DT	5	Cam Ball	R-So. // 6-5 // 319
	14	Bryce Stephens	R-So. // 6-0 // 181		9	Taurean Carter	R-Sr. // 6-3 // 303
LT	72	Andrew Chamblee	R-Fr. // 6-6 // 304		93	Keivie Rose	R-Sr. // 6-3 // 303
-0R-	51	Devon Manuel	R-So. // 6-9 // 310	DT	50	Eric Gregory	R-Sr. // 6-4 // 318
LG	62	Brady Latham	R-Sr. // 6-5 // 312		10	Anthony Booker Jr.	R-Sr. // 6-4 // 351
	67	Josh Street	R-So. // 6-6 // 311	DE	7	Trajan Jeffcoat	*R-Sr. // 6-4 // 281
C	55	Beaux Limmer	R-Sr. // 6-5 // 307		56	Zach Williams	*Sr. // 6-4 // 250
	56	Amaury Wiggins	R-So. // 6-3 // 310	LB	27	Chris Paul Jr.	R-So. // 6-1 // 233
RG	78	Joshua Braun	R-Jr. // 6-6 // 348		3	Antonio Grier	*R-Sr. // 6-1 // 230
	53	Ty'Kieast Crawford	Sr. // 6-5 // 326	-0R-	22	Brad Spence	Fr. // 6-2 // 237
RT	75	Patrick Kutas	So. // 6-5 // 313	LB	28	Jaheim Thomas	R-Jr. // 6-4 // 240
	76	E'Marion Harris	R-Fr. // 6-7 // 292		36	Jordan Crook	So. // 6-0 // 220
QB	1	KJ Jefferson	R-Sr. // 6-3 // 247	CB	1	Lorando Johnson	R-Jr. // 6-0 // 193
	6	Jacolby Criswell	R-Jr. // 6-1 // 230		2	Dwight McGlothern	Sr. // 6-2 // 188
RB	5	Raheim Sanders	Jr. // 6-2 // 242		25	Kee'yon Stewart	R-Sr. // 6-0 // 185
	0	AJ Green	Jr. // 5-11 // 205	S	13	Alfahiym Walcott	*Sr. // 6-2 // 210
-OR-	7	Rashod Dubinion	So. // 5-10 // 216		4	Malik Chavis	R-Sr. // 6-2 // 194
	20	Dominique Johnson	R-Jr. // 6-1 // 252	S	8	Jayden Johnson	Jr. // 6-2 // 206
TE	89	Nathan Bax	*R-Sr. // 6-4 // 250		18	TJ Metcalf	Fr. // 6-1 // 206
	30	Var'keyes Gumms	R-So. // 6-3 // 242	CB	11	Jaylon Braxton	Fr. // 6-0 // 185
-0R-	44	Francis Sherman	Sr. // 6-3 // 247		15	Jaheim Singletary	R-Fr. // 6-2 // 187
WR	17	Tyrone Broden	R-Sr. // 6-7 // 195		24	LaDarrius Bishop	*R-Sr. // 6-0 // 183
-OR-	13	Jaedon Wilson	R-So. // 6-3 // 179	NB	17	Hudson Clark	R-Sr. // 6-2 // 188
	83	Dazmin James	Fr. // 6-2 // 186		18	TJ Metcalf	Fr. // 6-1 // 206
					21	Jaylen Lewis	R-Fr. // 6-0 // 182
			SPECIAL	. TE	AM	S	
K/KO	29	Cam Little	Jr. // 6-2 // 179	Н	31	Max Fletcher	So. // 6-5 // 174
	28	Blake Ford	R-Fr. // 6-1 // 225		37	Devin Bale	Jr. // 6-3 // 211
P	31	Max Fletcher	So. // 6-5 // 174	KR	16	Isaiah Sategna	R-Fr. // 5-11 // 180
	37	Devin Bale	Jr. // 6-3 // 211		0	AJ Green	Jr. // 5-11 // 205
LS	48	Eli Stein	So. // 6-3 // 231	PR	16	Isaiah Sategna	R-Fr. // 5-11 // 180
	30	Ashton Ngo	Jr. // 5-11 // 233		14	Bryce Stephens	R-So. // 6-0 // 181
	50	ASIILUII NYU	JI. // J II // LJJ		ı	Di yee Stephens	1 30. // 0 0 // 101

GAME-BY-GAME OFFENSIVE STARTERS											
Opponent	LT	LG	С	RG	RT	TE	TE/WR/RB	QB	RB	WR	WR
Western Carolina	Chamblee	Braun	Limmer	Crawford	Kutas	L. Hasz	J. Wilson	Jefferson	R. Sanders	Armstrong	TeSlaa
Kent State	Chamblee	Latham	Limmer	Braun	Kutas	L. Hasz	J. Wilson	Jefferson	Green	Armstrong	TeSlaa
BYU	Chamblee	Latham	Limmer	Braun	Kutas	L. Hasz	Sherman (TE)	Jefferson	Green	Armstrong	TeSlaa
at LSU	Chamblee	Latham	Limmer	Braun	Kutas	L. Hasz	Broden	Jefferson	Green	Armstrong	TeSlaa
vs. Texas A&M	Manuel	Latham	Limmer	Braun	Kutas	L. Hasz	Bax	Jefferson	R. Sanders	Armstrong	TeSlaa
at Ole Miss	Chamblee	Limmer	Kutas	Braun	Latham	Sherman	Broden	Jefferson	R. Sanders	Armstrong	TeSlaa
at Alabama	Chamblee	Latham	Limmer	Braun	Kutas	Washington	Broden	Jefferson	Dubinion	Armstrong	TeSlaa
Mississippi State	Chamblee	Latham	Limmer	Braun	Kutas	Washington	Sherman (TE)	Jefferson	Dubinion	Armstrong	TeSlaa
at Florida	Chamblee	Latham	Limmer	Braun	Kutas	Washington	Sategna	Jefferson	Green	Armstrong	TeSlaa
Auburn											
FIU											
Missouri											

GAME-BY-GAME DEFENSIVE STARTERS												
Opponent	DE	DT	DT	DE	LB	LB	СВ	s	s	СВ	NB	DIME
Western Carolina	L. Jackson	Carter	Gregory	Jeffcoat	J. Thomas	Crook	McGlothern	Walcott	J. Johnson	Singletary	L. Johnson	
Kent State	L. Jackson	Carter	Gregory	Jeffcoat	J. Thomas	Spence	McGlothern	Walcott	J. Johnson	Singletary	L. Johnson	
BYU	L. Jackson	Carter	Gregory	Jeffcoat	J. Thomas	Paul	Braxton	Walcott	J. Johnson	L. Johnson	Clark	
at LSU	L. Jackson	Carter	Gregory	Jeffcoat	J. Thomas	Paul	McGlothern	Clark	J. Johnson	Singletary	L. Johnson	
vs. Texas A&M	L. Jackson	Ball	Gregory	Jeffcoat	J. Thomas	Paul	McGlothern	Clark	J. Johnson	Braxton	L. Johnson	
at Ole Miss	L. Jackson	Ball	Gregory	Jeffcoat	J. Thomas	Paul	Braxton	Walcott	J. Johnson	L. Johnson	Clark	
at Alabama	L. Jackson	Rose	Gregory	Jeffcoat	J. Thomas	Grier	K. Stewart	Chavis	J. Johnson	L. Johnson	Clark	
Mississippi State	L. Jackson	Rose	Gregory	Jeffcoat	J. Thomas	Paul	Braxton	Walcott	J. Johnson	L. Johnson	Clark	
at Florida	L. Jackson	Ball	Gregory	Jeffcoat	J. Thomas	Paul	Braxton	Walcott	J. Johnson	L. Johnson	Clark	
Auburn												
FIU												
Missouri												

							CAF	REER	STARTS
OFFENSE	2023	2022	2021	2020	2019	2018	TOT	CONS	DEFENSE
Brady Latham, OL, R-Sr.	8	13	13	10	0	-	44	9	Trajan Jeffcoat
Beaux Limmer, OL, R-Sr.	9	13	11	5	0	-	38	33	Keivie Rose, DL
KJ Jefferson, QB, R-Sr.	9	11	13	1	1	-	35	12	Eric Gregory, D
Isaac TeSlaa, WR, Sr.	9	11	11	2	-	-	33	9	Antonio Grier, I
Tyrone Broden, WR, R-Sr.	3	7	9	5	0	-	24	-	Hudson Clark, I
Andrew Armstrong, WR, R-Sr.	9	10	3	-	-	-	22	9	Alfahiym Walco
Raheim Sanders, RB, Jr.	3	13	0	-	-	-	16	-	Dwight McGloth
Joshua Braun, OL, R-Jr.	9	0	7	0	-	-	16	9	Lorando Johns
Patrick Kutas, OL, So.	9	0	-	-	-	-	9	9	Jayden Johnso
Andrew Chamblee, OL, R-Fr.	8	-	-	-	-	-	8	4	Landon Jackso LaDarrius Bisho
Francis Sherman, TE, Sr.	3	2	1	1	-	-	7	-	Jaheim Thoma
Ty'Kieast Crawford, OL, Sr.	1	2	0	3	-	-	6	-	Zach Williams.
Dominique Johnson, RB, R-Jr.	0	0	6	0	-	-	6	-	Malik Chavis, D
Cade Fortin, QB, *R-Sr.	0	1	2	0	0	2	5	-	John Morgan II
Luke Hasz, TE, Fr.	5	-	-	-	-	-	5	-	Chris Paul Jr., L
AJ Green, RB, Jr.	4	0	0	-	-	-	4	1	Jashaud Stewa
Nathan Bax, TE, *R-Sr.	1	1	0	0	0	1	3	-	Taurean Carter
Rashod Dubinion, RB, So.	2	1	-	-	-	-	3	-	Jaylon Braxton
Ty Washington, TE, R-Fr.	3	-	-	-	-	-	3	3	Quincey McAdo
Jaedon Wilson, WR, R-So.	2	0	-	-	-	-	2	-	Cam Ball, DL, R
Devon Manuel, OL, R-So.	1	0	-	-	-	-	1	-	Jaheim Singlet
Isaiah Sategna, WR, R-Fr.	1	-	-	-	-	-	1	1	Kee'yon Stewar

DEFENSE	2023	2022	2021	2020	2019	2018	TOT	CONS
Trajan Jeffcoat, DL, *R-Sr.	9	11	13	6	-	0	39	9
Keivie Rose, DL, R-Sr.	2	12	12	8	0	1	34	-
Eric Gregory, DL, R-Sr.	9	10	3	7	-	-	29	9
Antonio Grier, LB, *R-Sr.	1	2	12	7	6	0	28	-
Hudson Clark, DB, R-Sr.	7	10	4	7	-	-	28	7
Alfahiym Walcott, DB, *Sr.	6	12	8	0	0	-	26	2
Dwight McGlothern, DB, Sr.	4	13	6	0	-	-	22	-
Lorando Johnson, DB, R-Jr.	9	12	1	-	-	-	22	9
Jayden Johnson, DB, Jr.	9	7	3	-	-	-	19	11
Landon Jackson, DL, Jr.	9	7	0	-	-	-	16	10
LaDarrius Bishop, DB, *R-Sr.	0	0	9	1	3	-	13	-
Jaheim Thomas, LB, R-Jr.	9	0	1	0	-	-	10	9
Zach Williams, DL, *Sr.	0	6	0	4	0	-	10	-
Malik Chavis, DB, R-Sr.	1	5	2	0	-	-	9	-
John Morgan III, DL, *R-Sr.	0	5	3	0	0	0	8	-
Chris Paul Jr., LB, R-So.	6	2	-	-	-	-	8	2
Jashaud Stewart, DL, Sr.	0	5	1	0	-	-	6	-
Taurean Carter, DL, R-Sr.	4	0	0	1	0	-	5	-
Jaylon Braxton, DB, Fr.	5	-	-	-	-	-	5	2
Quincey McAdoo, DB, So.	-	4	-	-	-	-	4	-
Cam Ball, DL, R-So.	3	1	-	-	-	-	4	1
Jaheim Singletary, DB, R-Fr.	3	0	-	-	-	-	3	-
Kee'yon Stewart, DB, R-Sr.	1	0	1	1	0	-	3	-
Anthony Booker Jr., DL, R-Sr.	0	2	0	0	0	-	2	-
Jordan Crook, LB, So.	1	1	-	-	-	-	2	-
Brad Spence, LB, Fr.	1	-	-	-	-	-	1	-

EXPERIENCE ANALYSIS

The chart to the right shows Arkansas' offensive and defensive starting lineups since 2008 with numbers representing total starts by classes and percentages of total starts for the entire season.

Season	G	SR	JR	S0	FR	UpperCI%
2023	9 (3-6)	96 (48.5%)	52 (26.3%)	24 (13.1%)	26 (13.1%)	148 (74.8%)
2022	13 (7-6)	122 (42.7%)	117 (40.9%)	38 (13.3%)	9 (3.1%)	239 (83.6%)
2021	13 (9-4)	159 (55.6%)	58 (20.3%)	66 (23.1%)	3 (0.1%)	217 (75.9%)
2020	10 (3-7)	70 (31.8%)	50 (22.7%)	45 (20.5%)	55 (25.0%)	120 (54.6%)
2019	12 (2-10)	77 (29.2%)	55 (20.8%)	73 (27.7%)	59 (22.4%)	132 (50.0%)
2018	12 (2-10)	103 (39.2%)	86 (32.7%)	44 (16.7%)	30 (11.4%)	189 (71.2%)
2017	12 (4-8)	66 (25.0%)	108 (40.1%)	65 (24.6%)	25 (9.5%)	174 (65.9%)
2016	13 (7-6)	114 (39.9%)	82 (28.7%)	70 (24.5%)	20 (6.9%)	196 (68.5%)
2015	13 (8-5)	67 (23.4%)	143 (50.0%)	58 (20.3%)	18 (6.3%)	210 (73.4%)
2014	13 (7-6)	92 (32.2%)	72 (25.2%)	89 (31.1%)	33 (11.5%)	164 (57.3%)
2013	12 (3-9)	107 (40.5%)	59 (22.3%)	57 (21.6%)	41 (15.5%)	166 (66.7%)
2012	12 (4-8)	99 (37.5%)	87 (33.0%)	31 (11.7%)	46 (17.4%)	186 (70.5%)
2011	13 (11-2)	110 (38.5%)	97 (33.9%)	65 (22.7%)	14 (4.9%)	207 (72.4%)
2010	13 (10-3)	102 (35.7%)	107 (37.4%)	44 (15.4%)	33 (11.5%)	209 (73.1%)
2009	13 (8-5)	74 (25.9%)	83 (29.0%)	115 (40.2%)	14 (4.9%)	157 (54.9%)
2008	12 (5-7)	58 (22.0%)	64 (24.2%)	65 (24.6%)	77 (29.2%)	112 (46.2%)

ARKANSAS INDIVIDUAL SEASON-HIGHS

ARRAMOND INDIVIDUAL	JEASON	IIIOIIO
Rush Attempts	18 (2x)	Raheim Sanders at Florida, 11/4
Yards Rushing	103	Raheim Sanders at Florida, 11/4
TD Rushes	2 (2x)	AJ Green vs. BYU, 9/16
Long Rush	55	AJ Green vs. BYU, 9/16
Pass Attempts	39	KJ Jefferson at Ole Miss, 10/7
Pass Completions	25	KJ Jefferson at Ole Miss, 10/7
Yards Passing	289	KJ Jefferson at LSU, 9/23
TD Passes	3 (2x)	KJ Jefferson at LSU, 9/23
Long Pass	65	KJ Jefferson vs. Western Carolina, 9/2
Receptions	9	Andrew Armstrong vs. BYU, 9/16
Yards Receiving	116	Luke Hasz at LSU, 9/23
TD Receptions	2 (3x)	Ty Washington at Ole Miss, 10/7
Long Reception	65	Jaedon Wilson vs. Western Carolina, 9/2
Field Goals	4	Cam Little at Florida, 11/4
Long Field Goal	56	Cam Little at Ole Miss, 10/7
Punts	7	Max Fletcher at Alabama, 10/14
Punting Avg.	53.9	Max Fletcher at Alabama, 10/14
Long Punt	70	Max Fletcher at Alabama, 10/14
Punts Inside 20	4 (2x)	Max Fletcher vs. Mississippi State, 10/21
Long Punt Return	88	Isaiah Sategna vs. BYU, 9/16
Long Kickoff Return	36	Isaiah Sategna vs. Texas A&M, 9/30
Tackles	13	Jaheim Thomas at LSU, 9/23
Sacks	3.5	Landon Jackson at Alabama, 10/14
Tackles For Loss	3.5	Landon Jackson at Alabama, 10/14
Interceptions	1 (7x)	Lorando Johnson vs. Texas A&M, 9/30

ARKANSAS TEAM GAME-HIGHS

Rushes	47	at Florida, 11/4
	**	
Yards Rushing	226	at Florida, 11/4
Yards Per Rush	4.8	at Florida, 11/4
TD Rushes	3	vs. Western Carolina, 9/2
Pass Attempts	39	at Ole Miss, 10/7
Pass Completions	25	at Ole Miss, 10/7
Yards Passing	289	at LSU, 9/23
Yards Per Pass Att.	11.0	vs. Western Carolina, 9/2
TD Passes	4	vs. Western Carolina, 9/2
Total Plays	78	at Florida, 11/4
Total Offense	481	at Florida, 11/4
Yards Per Play	6.3	at LSU, 9/23
Points	56	vs. Western Carolina, 9/2
Sacks By	7	vs. Kent State, 9/9
First Downs	25	at LSU, 9/23
Penalties	14	vs. BYU, 9/16
Penalty Yards	125	vs. BYU, 9/16
Turnovers	2 (5x)	at Florida, 11/4
Interceptions By	4	vs. Western Carolina, 9/2
Punts	7	at Alabama, 10/14
Punting Avg	53.9	at Alabama, 10/14
Long Punt	70	at Alabama, 10/14
Punts inside 20	4 (2x)	vs. Mississippi State, 10/21

ARKANSAS' LONGEST PLAYS

Rush	55	AJ Green vs. BYU, 9/16
Pass	65	Jefferson to Wilson vs. Western Carolina, 9/2
Field Goal	56	Cam Little at Ole Miss, 10/7
Punt	70	Max Fletcher at Alabama, 10/14
Punt Return	88	Isaiah Sategna vs. BYU, 9/16
Kickoff Return	36	Isaiah Sategna vs. Texas A&M, 9/30
Interception Return	85	Brad Spence vs. Western Carolina, 9/2
Fumble Return	33	Jaylon Braxton at Florida, 11/4

OPPONENT INDIVIDUAL SEASON-HIGHS

Rush Attempts	23	LJ Martin vs. BYU, 9/16
Yards Rushing	107	Le'Veon Moss vs. Texas A&M, 9/30
TD Rushes	2	LJ Martin vs. BYU, 9/16
Long Rush	45	LJ Martin vs. BYU, 9/16
Pass Attempts	42	Graham Mertz at Florida, 11/4
Pass Completions	26	Graham Mertz at Florida, 11/4
Yards Passing	320	Jayden Daniels at LSU, 9/23
TD Passes	4	Jayden Daniels at LSU, 9/23
Long Pass	79	Jalen Milroe at Alabama, 10/14
Receptions	8 (2x)	Eugene Wilson III at Florida, 11/4
Yards Receiving	133	Brian Thomas Jr. at LSU, 9/23
TD Receptions	2 (3x)	Eugene Wilson III at Florida, 11/4
Long Reception	79	Kobe Prentice at Alabama, 10/14
Field Goals	3	Trey Smack at Florida, 11/4
Long Field Goal	48	Andrew Glass vs. Kent State, 9/9
Punts	7 (2x)	James Burnip at Alabama, 10/14
Punting Avg.	52.5	Nik Constantinou vs. Texas A&M 9/30
Long Punt	59 (2x)	Jeremy Crawshaw at Florida, 11/4
Punts Inside 20	3	Jeremy Crawshaw at Florida, 11/4
Long Punt Return	76	Ainias Smith vs. Texas A&M, 9/30
Long Kickoff Return	46	Parker Kingston vs. BYU, 9/16
Tackles	14	Nathaniel Watson vs. Mississippi State, 10/21
Sacks	2.0 (2x)	Princely Umanmielen at Florida, 11/4
Tackles For Loss	3.5	Walter Nolen vs. Texas A&M, 9/30
Interceptions	1 (8x)	Jordan Castell at Florida, 11/4

OPPONENT TEAM GAME-HIGHS

Rushes	45	at Ole Miss, 10/7
Yards Rushing	204	vs. Texas A&M, 9/30
Yards Per Rush	6.5	at LSU, 9/23
TD Rushes	2 (2x)	at Ole Miss, 10/7
Pass Attempts	42	at Florida, 11/4
Pass Completions	26	at Florida, 11/4
Yards Passing	320	at LSU, 9/23
Yards Per Pass Att.	11.3	at Alabama, 10/14
TD Passes	4	at LSU, 9/23
Total Plays	70 (3x)	at Florida, 11/4
Total Offense	509	at LSU, 9/23
Yards Per Play	8.8	at LSU, 9/23
Points	38	vs. BYU, 9/16
Sacks By	7	vs. Texas A&M, 9/30
First Downs	26	at LSU, 9/23
Penalties	8	vs. Mississippi State, 10/21
Penalty Yards	55	at Florida, 11/4
Turnovers	5	vs. Western Carolina, 9/2
Interceptions By	2 (2x)	at Ole Miss, 10/7
Punts	8	vs. Mississippi State, 10/21
Punting Avg	52.5	vs. Texas A&M, 9/30
Long Punt	59 (2x)	at Florida, 11/4
Punts inside 20	3 (2x)	vs. Florida, 11/4

OPPONENT'S LONGEST PLAYS

Rush	45	LJ Martin vs. BYU, 9/16
Pass	79 Jalen N	Milroe to Kobe Prentice at Alabama, 10/14
Field Goal	48	Andrew Glass vs. Kent State, 9/9
Punt	59 (2x)	Jeremy Crawshaw at Florida, 11/4
Punt Return	76	Ainias Smith vs. Texas A&M, 9/30
Kickoff Return	46	Parker Kingston vs. BYU, 9/16
Interception Return	28	Ashanti Cistrunk at Ole Miss, 10/7
Fumble Return		

THE LAST TIME ARKANSAS . . .

RUSHING	
Had 500+ yards rushingvs. Sou	
Had 400+ yards rushing:	
Had 400+ yards rushing in consecutive games	
Had 300+ yards rushing:	
Had 300+ yards rushing in consecutive games at	Texas Tech, 2014 (438)
Had 300+ yards rushing in three consecutive games	
VS.	
Had 300+ yards rushing in four consecutive games	
v Had 250+ yards rushing:	
Had 200+ yards rushing:	
Had 200+ yards in consecutive games at Mississippi State (241), at BYU (277)), at Auburn (286) 2022
Had 70+ rushing attempts:	
Had 60+ rushing attempts: a Had 50+ rushing attempts:	
Had 7+ rushing TDs:	
Had 6+ rushing TDs:	
Had 6+ rushing TDs in consecutive games	
Had 5+ rushing TDs:	
Had 5+ rushing TDs in consecutive games	
Had 4+ rushing TDs:	
Had 4+ rushing TDs in consecutive games	
Had 3+ rushing TDs in consecutive gamesvs. Kansas 2022 (5), vs. Wes	
Had 3+ rushing TDs in three straight games	vs. Rice 2021 (4)
	,
Had 3+ players with 100 yards rushing: vs. North Texas, 2007 (McFadden - 138, Joi	
PASSING	
Had 500+ yards passing:	
Had 400+ yards passing:	
Had 200+ yards passing:	
Had 50+ pass attempts	
Had 40+ pass attempts:	
Had 30+ pass attempts: Had 30+ pass completions:	
Had 25+ pass completions:	
Had 20+ pass completions:	
Had fewer than 10 pass completions	
Had 6+ passing TDs:	
Had 5+ passing TDs:	
Had 4+ passing TDs:vs. Wes	
Had 3+ passing TDs: Had 5+ passes intercepted	
Had 4+ passes intercepted: vs. S	
Had 3+ passes intercepted:	
P-0-1/1/10	
RECEIVING	122 D 10E)
Had two players with 100 yards receiving: at 0le Miss, 2015 (Mr Had 10+ different receivers catch a pass	
Had 9+ different receivers catch a pass	
Had 8+ different receivers catch a pass	
Had multiple players catch 7+ passes in a game	
(I	Morgan - 7 & Henry - 7)
COMBINATION OFFENSE	
Had one 300-yard passer and one 100-yard rusher in a game:	at BYU, 2022
(KJ Jefferson - 367 pass & Rahe	
Had one 300-yard passer and one 200-yard rusher in a game:	
Had one 100-yard receiver and one 100-yard rusher in a game:	Williams III - 205 rush)
(Andrew Armstrong - 103 receiving & Rahe	
Had one 100-yard receiver and two 100-yard rushers in a game:	
Had one 100-yard receiver and one 100-yard rusher in consecutive games: (Hatcher - 106 receiving a	
Had one 200-yard rusher and one 100-yard receiver in a game:	
(McFadden - 219 rushing	& Monk - 192 receiving)
Had one 150-yard rusher and one 150-yard receiver in a game:	
Had four different receivers catch a touchdown pass:	Mississippi State, 2015
(Sprinkle - 3, Henry - 2, M	organ - 1, Cornelius - 1)

: ARNANSAS	
Had two 100-yard rushers:	vs. Kansas, 2022
Had two 100-yard rushers in consecutive games:	(KJ Jefferson - 130 & Rashod Dubinion - 112)
	vs Nicholls 2014 (Collins - 143 & Williams - 131)
Had a 200-yard rusher and a 100-yard rusher in a game:	at Mississippi State, 2015
Had two 150-yard rushers in a game:	(Williams III - 205 & Whaley - 112)
riad two 130 yard rushers in a game	(McFadden - 321 & Jones - 166)
Had three 100-yard rushers in a game:	vs. North Texas , 2007
Had two 100-yard receivers in a game:	
TOTAL OFFENSE	(Morgan - 122 & Reed - 105)
Had 700+ yards total offense	vs. North Texas, 2007 (713)
Had 600+ yards total offense	
Had 550+ yards total offense	
Had 500+ yards total offense	
Had 500+ yards total offense in consecutive games	
Had 85+ plays total offense	
Had 75+ plays total offense	
SCORING	
Scored 70+ points	
Scored 60+ points	
Scored 40+ points.	
Scored 30+ points	at Florida, 2023 (39)
Scored 40+ points in three consecutive games	
Scored 30+ points in five consecutive games	
Scored 40+ points in a half.	
Scored 30+ points in a half	vs. Western Carolina, 2023 (1st half - 35)
Scored 35+ points in a quarter.	
Scored 28+ points in a quarter	
·····	
Scored 50+ points in three consecutive games	
Scored 50+ points in consecutive SEC games	vs. Auburn, 2015 (54)
Dakk kanna aamhinad far 100 - nainta	
Both teams combined for 100+ points	
Allowed 50+ points	
Allowed 40+ points	
Allowed 30+ points	
Was held scoreless at Donald W. Reynolds Razorback Stadiu	
Was held scoreless on the road	
Was held scoreless at a neutral site	
Won a game without a rustling TD	
Won a game in the last 25 seconds of regulation with a TD	
Won a game in the last 25 seconds of regulation with a fiel	
Held opponent scoreless	
Held opponent scoreless on the road	
Held opponent without a touchdown	
Held opponent without an offensive touchdown Held two opponents scoreless in one season	
neid two opponents scoreiess in one season.	
Held three opponents scoreless in one season	vs. Tulsa, 1982 (38-0)
Held an opponent scoreless in consecutive games	
neiu an opponent scoreiess in consecutive games	
Held an SEC opponent scoreless	vs. Ole Miss, 2014 (30-0)
Held an SEC opponent scoreless in consecutive games	
Held two SEC opponents scoreless in one season	
neid two SEC opponents scoreiess in one season	
Scored on the first offensive play of the game	vs. Nicholls, 2014 (Hatcher - 82-yard rush)
Scored a two-point conversion passing	
Scored a two-point conversion passingat Al Scored a two-point conversion rushing	
Had three players with 2 TDs in a gamevs. Eastern	



DEFENSE

_	LILITOL	
		vs. Mississippi State, 2023 (10)
		vs. Wisconsin, 2007 (-5)
		vs. New Mexico State, 2017 (11)
		vs. Kent State, 2023 (26)
		vs. Vanderbilt, 2010 (36)
		vs. BYU, 2023 (77)
		vs. Mississippi State, 2023 (85)
Не	eld opponent to 200 or fewer yards total offense:	vs. Kent State, 2023 (200)
Не	eld opponent to 250 or fewer yards total offense:	vs. Mississippi State, 2023 (205)
Не	eld opponent to 300 or fewer yards total offense:	vs. BYU, 2023 (281)
In	tercepted 6+ passes:	vs. Ole Miss, 2020 (6)
In	tercepted 5+ passes:	vs. Ole Miss, 2020 (6)
In	tercepted 4+ passes:	vs. Western Carolina, 2023 (4)
In	tercepted 3+ passes:	vs. Western Carolina, 2023 (4)
Fo	rced 7+ turnovers:	vs. Ole Miss (7 - 6 INTs, 1 FUM)
Fo	rced 6+ turnovers:	vs. Ole Miss (7 - 6 INTs, 1 FUM)
Fo	rced 5+ turnovers:	vs. Western Carolina (5 - 4 INTs, 1 FUM)
Fo	rced 4+ turnovers:	vs. Western Carolina (5 - 4 INTs, 1 FUM)
		vs. Liberty, 2022
		at Florida, 2023 (Jaylon Braxton-fumble)
Sc	cored two touchdowns:vs	s. Ole Miss, 2020 (Jalen Catalon-INT, Grant Morgan-INT)
Re	ecorded 8+ sacks:	vs. Missouri State, 2022 (8)
Re	ecorded 7+ sacks:	vs. Kent State, 2023 (7)
Re	ecorded 6+ sacks:	vs. Kent State, 2023 (7)
Re	ecorded 5+ sacks:	at Alabama, 2023 (5)
Re	ecorded 4+ sacks:	at Alabama, 2023 (5)
Há	ad 3 players with 10+ tackles	vs. Missouri, 2021
		Sumper Pool (13), Grant Morgan (10), Hayden Henry (10)
Há	ad 3 players with 10+ tackles in consecutive games	vs. Tennessee, 2020
		Bumper Pool (14), Grant Morgan (12), Jalen Catalon (12)
		vs. LSU, 2020
		Grant Morgan (19), Jalen Catalon (16), Bumper Pool (11)
		vs. Missouri State, 2022
	Jordan [Domineck (2.5), Drew Sanders (2.0), Zach Williams (2.0)

SPECIAL TEAMS

Returned two punts for TDs:	Returned a punt for a TD:	vs. BYU, 2023 (Sategna - 88 yards)
Returned a blocked punt for a TD: vs. Eastern Michigan, 2009 (Armbrust - 1 yard) Returned a kickoff for a TD: vs. Auburn, 2017 (Warren - 100) Returned a game-opening kickoff for a TD: vs. Northern Illinois, 2014 (Marshall - 97) Returned a season-opening kickoff for a TD: vs. Missouri State, 2009 (D. Johnson - 91 yards) Returned a blocked F6 for a TD: at Mississippi State, 2004 (Brown - 76 yards) Blocked one punt: vs. Liberty, 2022 (Quincey McAdoo) Punted 10+ times: at Auburn, 2016 (10) Did not punt: vs. Alcorn State, 2016 Blocked a field goal at Auburn, 2022 (Landon Jackson) Had a punt blocked: at Missouri, 2022 (Dameon Wilson) Scored on a fake punt vs. Texas A&M, 2014 (Sam Irwin-Hill - 51 yard rush) Scored on a fake field goal at Alabama, 2021 (Reid Bauer 32-yard pass to Blake Kern) Had a field goal blocked: vs. LSU, 2020 (Jay Ward) Blocked a PAT kick: vs. Eastern Illinois, 2018 (Bumper Pool) Missed a kicking PAT: at Missouri, 2020 (Chris Turner)		
Returned a kickoff for a TD:		
Returned a season-opening kickoff for a TD: vs. Missouri State, 2009 (D. Johnson - 91 yards) Returned a blocked FG for a TD: at Mississippi State, 2004 (Brown - 76 yards) Blocked one punt: vs. Liberty, 2022 (Quincey McAdoo) Punted 10+ times: at Auburn, 2016 (10) Did not punt: vs. Alcorn State, 2016 Blocked a field goal at Auburn, 2022 (Landon Jackson) Had a punt blocked: at Missouri, 2022 (Dameon Wilson) Scored on a fake punt vs. Texas A&M, 2014 (Sam Irwin-Hill - 51 yard rush) Scored on a fake field goal at Alabama, 2021 (Reid Bauer 32-yard pass to Blake Kern) Had a field goal blocked: vs. LSU, 2020 (Jay Ward) Blocked a PAT kick: vs. Eastern Illinois, 2018 (Bumper Pool) Missed a kicking PAT: at Missouri, 2020 (A.J. Reed) Had a kicking PAT blocked: at Missouri, 2020 (Chris Turner)		
Returned a blocked FG for a TD: at Mississippi State, 2004 (Brown - 76 yards) Blocked one punt: vs. Liberty, 2022 (Quincey McAdoo) Punted 10+ times: at Auburn, 2016 (10) Did not punt: vs. Alcorn State, 2016 Blocked a field goal at Auburn, 2022 (Landon Jackson) Had a punt blocked: at Missouri, 2022 (Dameon Wilson) Scored on a fake punt vs. Texas A&M, 2014 (Sam Irwin-Hill - 51 yard rush) Scored on a fake field goal at Alabama, 2021 (Reid Bauer 32-yard pass to Blake Kern) Had a field goal blocked: vs. LSU, 2020 (Jay Ward) Blocked a PAT kick: vs. Eastern Illinois, 2018 (Bumper Pool) Missed a kicking PAT: at Missouri, 2020 (A.J. Reed) Had a kicking PAT blocked: at Missouri, 2020 (Chris Turner)	Returned a game-opening kickoff for a TD:	vs. Northern Illinois, 2014 (Marshall - 97)
Blocked one punt: vs. Liberty, 2022 (Quincey McAdoo) Punted 10+ times: at Auburn, 2016 (10) Did not punt: vs. Alcorn State, 2016 Blocked a field goal at Auburn, 2022 (Landon Jackson) Had a punt blocked: at Missouri, 2022 (Dameon Wilson) Scored on a fake punt vs. Texas A&M, 2014 (Sam Irwin-Hill - 51 yard rush) Scored on a fake field goal at Alabama, 2021 (Reid Bauer 32-yard pass to Blake Kern) Had a field goal blocked: vs. LSU, 2020 (Jay Ward) Blocked a PAT kick: vs. Eastern Illinois, 2018 (Bumper Pool) Missed a kicking PAT: at Missouri, 2020 (A.J. Reed) Had a kicking PAT blocked: at Missouri, 2020 (Chris Turner)	Returned a season-opening kickoff for a TD:	vs. Missouri State, 2009 (D. Johnson - 91 yards)
Punted 10+ times:	Returned a blocked FG for a TD:	at Mississippi State, 2004 (Brown - 76 yards)
Did not punt: vs. Alcorn State, 2016 Blocked a field goal at Auburn, 2022 (Landon Jackson) Had a punt blocked: at Missouri, 2022 (Dameon Wilson) Scored on a fake punt vs. Texas A&M, 2014 (Sam Irwin-Hill - 51 yard rush) Scored on a fake field goal at Alabama, 2021 (Reid Bauer 32-yard pass to Blake Kern) Had a field goal blocked: vs. LSU, 2020 (Jay Ward) Blocked a PAT kick: vs. Eastern Illinois, 2018 (Bumper Pool) Missed a kicking PAT: at Missouri, 2020 (A.J. Reed) Had a kicking PAT blocked: at Missouri, 2020 (Chris Turner)	Blocked one punt:	vs. Liberty, 2022 (Quincey McAdoo)
Blocked a field goalat Auburn, 2022 (Landon Jackson) Had a punt blocked:at Missouri, 2022 (Dameon Wilson) Scored on a fake puntvs. Texas A&M, 2014 (Sam Irwin-Hill - 51 yard rush) Scored on a fake field goalat Alabama, 2021 (Reid Bauer 32-yard pass to Blake Kern) Had a field goal blocked:vs. LSU, 2020 (Jay Ward) Blocked a PAT kick:vs. Eastern Illinois, 2018 (Bumper Pool) Missed a kicking PAT:at Missouri, 2020 (A.J. Reed) Had a kicking PAT blocked:at Missouri, 2020 (Chris Turner)	Punted 10+ times:	at Auburn, 2016 (10)
Had a punt blocked: at Missouri, 2022 (Dameon Wilson) Scored on a fake punt vs. Texas A&M, 2014 (Sam Irwin-Hill - 51 yard rush) Scored on a fake field goal at Alabama, 2021 (Reid Bauer 32-yard pass to Blake Kern) Had a field goal blocked: vs. LSU, 2020 (Jay Ward) Blocked a PAT kick: vs. Eastern Illinois, 2018 (Bumper Pool) Missed a kicking PAT: at Missouri, 2020 (A.J. Reed) Had a kicking PAT blocked: at Missouri, 2020 (Chris Turner)	Did not punt:	vs. Alcorn State, 2016
Had a punt blocked: at Missouri, 2022 (Dameon Wilson) Scored on a fake punt vs. Texas A&M, 2014 (Sam Irwin-Hill - 51 yard rush) Scored on a fake field goal at Alabama, 2021 (Reid Bauer 32-yard pass to Blake Kern) Had a field goal blocked: vs. LSU, 2020 (Jay Ward) Blocked a PAT kick: vs. Eastern Illinois, 2018 (Bumper Pool) Missed a kicking PAT: at Missouri, 2020 (A.J. Reed) Had a kicking PAT blocked: at Missouri, 2020 (Chris Turner)	Blocked a field goal	at Auburn, 2022 (Landon Jackson)
Scored on a fake punt vs. Texas A&M, 2014 (Sam Irwin-Hill - 51 yard rush) Scored on a fake field goal at Alabama, 2021 (Reid Bauer 32-yard pass to Blake Kern) Had a field goal blocked: vs. LSU, 2020 (Jay Ward) Blocked a PAT kick: vs. Eastern Illinois, 2018 (Bumper Pool) Missed a kicking PAT: at Missouri, 2020 (A.J. Reed) Had a kicking PAT blocked: at Missouri, 2020 (Chris Turner)	Had a punt blocked:	at Missouri, 2022 (Dameon Wilson)
Had a field goal blocked: .vs. LSU, 2020 (Jay Ward) Blocked a PAT kick: .vs. Eastern Illinois, 2018 (Bumper Pool) Missed a kicking PAT: at Missouri, 2020 (A.J. Reed) Had a kicking PAT blocked: at Missouri, 2020 (Chris Turner)		
Blocked a PAT kick: .vs. Eastern Illinois, 2018 (Bumper Pool) Missed a kicking PAT: at Missouri, 2020 (A.J. Reed) Had a kicking PAT blocked: at Missouri, 2020 (Chris Turner)		
Missed a kicking PAT:		
Had a kicking PAT blocked: at Missouri, 2020 (Chris Turner)	Blocked a PAT kick:	vs. Eastern Illinois, 2018 (Bumper Pool)
	Missed a kicking PAT:	at Missouri, 2020 (A.J. Reed)
Recovered an onside kick	Had a kicking PAT blocked:	at Missouri, 2020 (Chris Turner)
	Recovered an onside kick	

MISCELL ANEOLIS

MISCELLANEOUS	
Had 35+ first downs:	at Ole Miss, 2021 (39)
Had 30+ first downs:	at BYU, 2022 (34)
Had 25+ first downs:	at LSU, 2023 (25
Had 20+ first downs:	at Florida, 2023 (23)
	vs. Mississippi State, 2015 (21)
Had 20+ rushing first downs	vs. South Carolina, 2022 (20)
Had 15+ penalties:	vs. Air Force, 1975 (17)
· ·	at Ole Miss, 2023 (10
Had no penalties:	vs. Texas A&M, 2023
Had 100+ yards in penalties:	vs. BYU, 2023 (125
Had 35 minutes+ of possession time:	vs. BYU, 2023 (35:10
Was involved in an overtime game:	at Florida, 2023 (W, 39-36 OT
Defeated a ranked opponent	vs. No. 14 Ole Miss, 2022 (42-27
Defeated a ranked opponent on the road	at No. 16 Mississippi State, 2020 (21-14)
Defeated ranked opponents in consecutive games	at No. 18 Ole Miss, 2015 (53-52, OT
	at No. 9 LSU, 2015 (31-14)
	at Florida, 2023 (KJ Jefferson 4-yd pass to T. Broden
	vs. Kansas, 2022
Zero sacks allowed in consecutive games:	vs. Toledo, 2015
	vs. Texas Tech, 2015
Zero sacks allowed in three consecutive games:	vs. UTEP, 2015
	vs. Toledo, 2015
	vs. Texas Tech, 2015
	vs. Missouri State, 2022 (down 17 - won 38-27
Recorded more points than plays:	vs. UT Martin, 2015 (63 points, 56 plays)

THE LAST TIME AN ARKANSAS PLAYER...

	THE EAST TIME AN F	MINANSAS I LAI LIL	
RUSHING		TOTAL OFFENSE	
Rushed 40+ times:	DeCori Birmingham at Kentucky, 2003 (40)	Had 450+ yards total offense:	Tyler Wilson vs. Texas A&M, 2011 (481)
Rushed 35+ times:	Michael Smith at Kentucky, 2008 (35)	Had 400+ yards total offense:	KJ Jefferson vs. Kansas, 2022 (417)
Rushed 30+ times:		Had 350+ yards total offense:	KJ Jefferson vs. Kansas, 2022 (417)
Rushed 25+ times:	Trelon Smith at Missouri, 2020 (26)	Had 300+ yards total offense:	KJ Jefferson at Florida, 2023 (347)
	Darren McFadden vs. South Carolina, 2007 (321)	Had 100 yards both passing and rushing:	KJ Jefferson vs. Kansas, 2022 (287 passing, 130 rushing)
	Darren McFadden vs. South Carolina, 2007 (321)		
Rushed for 200+ yards:	Raheim Sanders vs. Ole Miss, 2022 (232)	SCORING	
	Raheim Sanders vs. Ole Miss, 2022 (232)	Accounted for 6+ touchdowns	KJ Jefferson at Ole Miss, 2021 (6)
	Raheim Sanders vs. Ole Miss, 2022 (232)	Accounted for 5+ touchdowns	KJ Jefferson at BYU, 2022 (5)
	KJ Jefferson vs. Kansas, 2022 (130)		KJ Jefferson vs. Western Carolina, 2023 (4)
	Raheim Sanders at Florida, 2023 (103)	Accounted for 3+ touchdowns:	KJ Jefferson at Florida, 2023 (3)
,	career game:Chase Hayden vs. Florida A&M, 2017 (120)	Scored 4+ touchdowns:	Rawleigh Williams III at Mississippi State, 2016 (5)
	KJ Jefferson vs. Kansas, 2022 (130)	Scored 3+ touchdowns:	Raheim Sanders vs. Ole Miss, 2022 (3)
	Raheim Sanders at BYU, 2022 (175)	Scored 2+ touchdowns:	Ty Washington at Ole Miss, 2023 (2)
	at Auburn, 2022 (171)	Multiple players score 2+ touchdowns:	. KJ Jefferson (2), Rashod Dubinion (2) vs. Kansas, 2022
	Raheim Sanders at BYU, 2022 (175)		
	at Auburn, 2022 (171)	DEFENSE	
		Intercepted 3+ passes:	
	Rawleigh Williams III at Mississippi State, 2016 (4)		Jalen Catalon vs. Rice, 2021 (2)
			Dwight McGlothern vs. Kansas, 2022 (1)
	KJ Jefferson at Ole Miss, 2021 (3)		vs. Western Carolina, 2023 (1)
	AJ Green vs. BYU, 2023 (2)		
	n (2), Rashod Dubinion (2), AJ Green (1) vs. Kansas, 2022		Drew Sanders vs. South Carolina, 2022 (2)
	Jefferson (1), Green (1), Dubinion (1) vs. S. Carolina, 2022		
	Trelon Smith at Florida, 2020 (83)		Landon Jackson at Alabama, 2023 (3.5-24)
			Landon Jackson at Alabama, 2023 (3.5-24)
			Jermaine Brooks vs. Auburn, 2001 (5-16)
			Landon Jackson vs. BYU, 2023 (3.0-13)
,	Rakeem Boyd vs. Western Kentucky, 2019 (86, 76)		Bumper Pool at Mississippi State, 2020 (20)
Had multiple players with a run of 50+ yards: Rawleigh Wil	liams III (72) & Devwah Whaley (50) at Mississippi State, 2016	Recorded 10+ tackles:	Chris Paul Jr. vs. Mississippi State 2023 (12)
		Recorded 10+ tackles in back-to-back games:	Jaheim Thomas at Ole Miss, 2023 (11)
PASSING			at Alabama, 2023 (10)
	Tyler Wilson vs. Texas A&M, 2011 (510)	Recorded 10+ tackles in three straight games:	Jaheim Thomas vs. Kent State, 2023 (12)
	Tyler Wilson vs. Texas A&M, 2011 (510)		vs. BYU, 2023 (10)
			at LSU, 2023 (13)
	KJ Jefferson at BYU, 2022 (367)	Recorded 15+ tackles in back-to-back games:	Grant Morgan (2020) at Florida (15)
	KJ Jefferson at BYU, 2022 (367)		vs. LSU (19)
	KJ Jefferson at Florida, 2023 (255)		Grant Morgan (2020) at Mississippi State (15)
	KJ Jefferson at Florida, 2023 (255)		vs. Ole Miss (19)
	Nick Starkel vs. San Jose State, 2019 (50)		at Florida (15)
	Nick Starkel vs. San Jose State, 2019 (50)		Lorando Johnson (20) vs. Texas A&M, 2023
	KJ Jefferson at Ole Miss, 2023 (39)	Returned a fumble for a touchdown:	
	KJ Jefferson at Ole Miss, 2022 (25)	SPECIAL TEAMS	
	Brandon Allen vs. Mississippi State, 2023 (7) KJ Jefferson at BYU, 2022 (5)		
•			
	KJ Jefferson at LSU, 2023 (3) KJ Jefferson at Florida, 2023 (2)		
	at Alabama, 2023 (2)		
	Nick Starker vs. San Jose State, 2019 (3)		DeCori Birmingham vs. Alabama, 2002 (197)
	KJ Jefferson vs. Georgia Southern, 2021 (91)		
			Treylon Burks vs. Mississippi State, 2019 (134)
			Bryce Stephens vs. Missouri State, 2022 (105)
		,	,
completed pass for 50° yards			
DECEIVING			
RECEIVING			
	Treylon Burks at Missouri, 2020 (10)		
	Ty Washington at Ole Miss, 2023 (7)		
Had 200+ yards receiving:	IFEVIOR BUTKS AT MISSOURI 2020 (2016)		
Had 17E u varda rasairii		·	
	Treylon Burks at Alabama, 2021 (179)		
Had 150+ yards receiving:			
Had 150+ yards receiving:	Treylon Burks at Alabama, 2021 (179) Treylon Burks at Alabama, 2021 (179) Andrew Armstrong at Florida, 2023 (103)		
Had 150+ 'yards receiving: Had 100+ yards receiving: Had 100+ yards receiving in consecutive games:	Treylon Burks at Alabama, 2021 (179) Treylon Burks at Alabama, 2021 (179) Andrew Armstrong at Florida, 2023 (103) Treylon Burks at Alabama, 2021 (179)		
Had 150+ yards receiving: Had 100+ yards receiving: Had 100+ yards receiving in consecutive games:	Treylon Burks at Alabama, 2021 (179) Treylon Burks at Alabama, 2021 (179) Andrew Armstrong at Florida, 2023 (103) Treylon Burks at Alabama, 2021 (179) vs. Missouri, 2021 (129)		
Had 150+ yards receiving: Had 100+ yards receiving: Had 100+ yards receiving in consecutive games: Had 100+ yards receiving (tight end):			
Had 150+ yards receiving: Had 100+ yards receiving: Had 100+ yards receiving in consecutive games: Had 100+ yards receiving (tight end): Caught 3+ TD passes:	Treylon Burks at Alabama, 2021 (179) Treylon Burks at Alabama, 2021 (179) Andrew Armstrong at Florida, 2023 (103) Treylon Burks at Alabama, 2021 (179) vs. Missouri, 2021 (129) Luke Hasz at LSU, 2023 (116) Matt Landers at BYU, 2022 (3)		
Had 150+ yards receiving: Had 100+ yards receiving: Had 100+ yards receiving in consecutive games: Had 100+ yards receiving (tight end): Caught 3+ TD passes: Caught 2+ TD passes:	Treylon Burks at Alabama, 2021 (179) Treylon Burks at Alabama, 2021 (179) Andrew Armstrong at Florida, 2023 (103) Treylon Burks at Alabama, 2021 (179) vs. Missouri, 2021 (129) Luke Hasz at LSU, 2023 (116) Matt Landers at BYU, 2022 (3) Ty Washington at Ole Miss, 2023 (2)		
Had 150+ yards receiving: Had 100+ yards receiving: Had 100+ yards receiving in consecutive games: Had 100+ yards receiving (tight end): Caught 3+ TD passes: Caught 2+ TD passes: Caught 2+ TD passes (tight end):	Treylon Burks at Alabama, 2021 (179) Treylon Burks at Alabama, 2021 (179) Andrew Armstrong at Florida, 2023 (103) Treylon Burks at Alabama, 2021 (179) vs. Missouri, 2021 (129) Luke Hasz at LSU, 2023 (116) Matt Landers at BYU, 2022 (3)		

THE LAST TIME AN OPPONENT...

	INE LASI IIME
RUSHING	
Had 500+ yards rushing:	at Auhurn 2016 (543)
Had 400+ yards rushing:	
Had 300+ yards rushing:	
Had 200+ yards rushing:	
Had 70+ rushing attempts:	
Had 60+ rushing attempts:	Missouri, 2017 (60)
Had 50+ rushing attempts:	Ole Miss, 2022 (53)
Had 7+ rushing TDs:	
Had 6+ rushing TDs:	
Had 5+ rushing TDs:	
Had 4+ rushing TDs:	Alabama, 2022 (5)
PASSING	
Had 500+ yards passing:	vs. Kansas, 2022 (544)
Had 400+ yards passing:	
Had 300+ yards passing:	at LSU, 2023 (320)
Had 200+ yards passing:	at Florida, 2023 (282)
Had 60+ pass attempts:	at Mississippi State, 2020 (60)
Had 50+ pass attempts:	
Had 40+ pass attempts:	
Had 30+ pass attempts:	
Had 40+ pass completions:	
Had 30+ pass completions:	
Had 25+ pass completions:	
Had 20+ pass completions:	
Had 5+ passing TDs:	
Had 4+ passing TDs:	
Had 3+ passing TDs:	
,	
RECEIVING	
Had two players with 100-yards receiving in a game:	
(Brian Th	
Had 4+ players catch 5+ passes:	
(Keke Chism - 6, B. Banister 6, Dam	
Had 3+ players catch 5+ passes:	e Arnold - 8, Mason Fairchild - 6)
Had 10+ players catch a pass	
Had 8+ players catch a pass.	
, , , , , , , , , , , , , , , , , , ,	
TOTAL OFFENSE	
Had 700+ yards total offense:	
Had 650+ yards total offense:	
Had 600+ yards total offense:	
Had 550+ yards total offense:	
Had 400+ yards total offense:	
Had 100+ plays total offense:	
Had 90+ plays total offense:	
Had 80+ plays total offense:	
Had 75+ plays total offense:	
• •	
SCORING	
Scored 70+ points:	
Scored 60+ points:	
Scored 50+ points:	
Scored 40+ points:	
Scored 30+ points:	
Scored a two-point conversion rushing:	
Scared a two-point conversion passing:	ve Kaneae 2022
Scored a two-point conversion passing:	
Scored a two-point conversion passing:	
· · · · · · · · · · · · · · · · · · ·	
Failed on a two-point conversion attempt	vs. Kansas, 2022
Failed on a two-point conversion attempt TURNOVERS	
TURNOVERS Had 5+ fumbles:	vs. Kansas, 2022 Eastern Illinois, 2018 (6, lost 5) Eastern Illinois, 2018 (5)
TURNOVERS Had 5+ fumbles: Had 4+ fumbles lost: Had 3+ fumbles lost: Committed 7+ turnovers:	
TURNOVERS Had 5+ fumbles: Had 4+ fumbles lost: Had 3+ fumbles lost: Committed 7+ turnovers: Committed 6+ turnovers:	
TURNOVERS Had 5+ fumbles: Had 4+ fumbles lost: Had 3+ fumbles lost: Committed 7+ turnovers: Committed 6+ turnovers: Committed 5+ turnovers:	
TURNOVERS Had 5+ fumbles:. Had 4+ fumbles lost:. Committed 7+ turnovers:. Committed 6+ turnovers:. Committed 8+ Arkansas passes:	
TURNOVERS Had 5+ fumbles:. Had 4+ fumbles lost:. Had 3+ fumbles lost:. Committed 7+ turnovers:. Committed 6+ turnovers:. Committed 5+ turnovers:. Intercepted 8+ Arkansas passes: Intercepted 7+ Arkansas passes:	
Failed on a two-point conversion attempt. TURNOVERS Had 5+ fumbles: Had 4+ fumbles lost: Had 3+ fumbles lost: Committed 7+ turnovers: Committed 6+ turnovers: Intercepted 8+ Arkansas passes: Intercepted 7+ Arkansas passes: Intercepted 6+ Arkansas passes: Intercepted 6+ Arkansas passes:	
TURNOVERS Had 5+ fumbles: Had 4+ fumbles lost: Had 3+ fumbles lost: Committed 7+ turnovers: Committed 6+ turnovers: Intercepted 8+ Arkansas passes: Intercepted 6+ Arkansas passes: Intercepted 6+ Arkansas passes: Intercepted 5+ Arkansas passes: Intercepted 5+ Arkansas passes: Intercepted 5+ Arkansas passes:	
TURNOVERS Had 5+ fumbles: Had 4+ fumbles lost: Had 3+ fumbles lost: Committed 7+ turnovers: Committed 6+ turnovers: Intercepted 8+ Arkansas passes: Intercepted 6+ Arkansas passes: Intercepted 6+ Arkansas passes: Intercepted 5+ Arkansas passes: Intercepted 6+ Arkansas passes:	
Failed on a two-point conversion attempt. TURNOVERS Had 5+ fumbles: Had 4+ fumbles lost: Had 3+ fumbles lost: Committed 7+ turnovers: Committed 6+ turnovers: Committed 5+ turnovers: Intercepted 8+ Arkansas passes: Intercepted 7+ Arkansas passes: Intercepted 6+ Arkansas passes: Intercepted 5+ Arkansas passes: Intercepted 4+ Arkansas passes: Intercepted 3+ Arkansas passes:	
TURNOVERS Had 5+ fumbles: Had 4+ fumbles lost: Had 3+ fumbles lost: Committed 7+ turnovers: Committed 6+ turnovers: Intercepted 8+ Arkansas passes: Intercepted 6+ Arkansas passes: Intercepted 6+ Arkansas passes: Intercepted 5+ Arkansas passes: Intercepted 6+ Arkansas passes:	

DEFENSE

Held Arkansas to 10 or fewer first downs:	vs. Texas A&M, 2022 (10)
Recorded 9+ sacks:	vs. Oklahoma, 2001 (9.0-55)
Recorded 8+ sacks:	Alabama, 2020 (8.0-49)
Recorded 7+ sacks:	vs. Texas A&M, 2023 (7.0-41)
Recorded 6+ sacks:	vs. Texas A&M, 2023 (7.0-41)
Recorded 5+ sacks:	at Florida, 2023 (5.0-21)
Scored a safety	Georgia, 2020
Held Arkansas to 50 or fewer yards rushing:	at Ole Miss, 2023 (36)
Held Arkansas to 25 or fewer yards rushing:	LSU, 2018 (16)
Held Arkansas to 100 or fewer yards passing:	Mississippi State, 2023 (97)
Held Arkansas to 50 or fewer yards passing:	South Carolina, 2013 (30)
Held Arkansas to 300 or less yards total offense:	Mississippi State, 2023 (200)
Held Arkansas to 200 or less yards total offense:	Mississippi State, 2023 (200)
Held Arkansas to 100 or fewer yards both rushing & passing: $\ldots \ldots$.Georgia, 2021 (Rush - 75, Pass - 87)

SPECIAL TEAMS

SI LUIAL ILAMS	
Returned a punt for a TD:	vs. Texas A&M, 2023
Returned a kickoff for a TD:	vs. Texas A&M, 2018
Punted 10+ times	Georgia Southern, 2021 (10)
Punted 10+ times in consecutive games	North Texas, 2007 (10)
	Chattanooga, 2007 (12)
Did not punt:	
Missed a kicking PAT:	at BYU, 2022
Missed two kicking PATs:	at LSU, 2017
Blocked a field goal:	LSU, 2020
Blocked a punt:	at Missouri, 2022

Blocked a field goal:	LSU, 2020
Blocked a punt:	at Missouri, 2022
MISCELLANEOUS	
Had 30+ first downs:	vs. Kansas, 2022 (31)
Had 10+ penalties:	Missouri, 2022 (10)
Had 100+ yards in penalties:	
Had 35+ minutes of possession time:	at Mississippi State, 2022 (35:41)
Had 40+ minutes of possession time:	LSU, 2020 (41:43)
Had two 100-yard rushers and one 100-yard receiver:	Ole Miss, 2022
(Quinshon Judkins - 214 rushing, Zach Evans -	207 rushing & Malik Heath - 140 receiving)
Had one 100-yard rusher and one 100-yard receiver:	at Missouri, 2021
(Brady Cook - 138	rushing & Dominic Lovett - 130 receiving)
Had one 100-yard rusher and two 100-yard receivers:	at Alabama, 2021
(Brian Robinson Jr 122 rushing, Jameson Williams - 190	receiving & John Metchie - 173 receiving)



LAST TIME AN INDIVIDUAL OFFUNDING	•
INDIVIDUAL RUSHING	
Rushed 40+ times:	Missouri (2021)
Rushed 35+ times:	
Rushed 30+ times:	Missouri (2021)
Rushed for 200+ yards:	
Rushed for 175+ yards:	Ole Miss (2022)
Rushed for 150+ yards:	Ole Miss (2022)
Rushed for 125+ yards:	Missouri (2022)
Rushed for 100+ yards: Le'Veon Moss (107), vs. Tex	xas A&M (2023)
Rushed for 4+ touchdowns: Nick Fitzgerald (4), Mississip	pi State (2016)
Rushed for 3+ touchdowns:	Ole Miss (2021)
Had a run of 80+ yards:Justin Tomlin (76), Georgia S	
Had a run of 70+ yards: Jahmyr Gibbs (76, 72), Jalen Milroe (77), A	Alabama (2022)
Had a run of 60+ yards:	Ole Miss (2022)
Had a run of 50+ yards:	Ole Miss (2022)
INDIVIDUAL PASSING	
Passed for 500+ yards:	Kansas (2022)
Passed for 450+ yards:	
Passed for 400+ yards: Jalon Daniels (544), vs. Jalon Daniels (544), vs.	
Passed for 300+ yards: Jayden Daniels (320)	
Attempted 60+ passes: Kolton Browning (67), Louisiana	
Attempted 50+ passes:	
Attempted 40+ passes: Graham Mertz (42), at	. Nd115d5 (2022)
Completed 40+ passes:	
•	
Completed 20+ passes: Graham Mertz (26), at Threw 6+ touchdown passes: Kyle Trask (6), at	
Threw 5+ touchdown passes:	
Threw 4+ touchdown passes: Jayden Daniels (4), vs. Jayden Daniels (4)	
Threw 3+ touchdown passes:	
Completed a pass for 90+ yards: Trevor Knight (92), Te	
Completed a pass for 80+ yards:	
Completed a pass for 70+ yards:	
Completed a pass for 60+ yards:	
INDIVIDUAL RECEIVING	
Caught 15+ passes:	, Auburn (1995)
Caught 10+ passes:Luke Grimm (10), vs.	. Kansas (2022)
Caught 7+ passes:	Florida (2023)
Had 200+ yards receiving:Jamayel Smith (208), Mississipp	pi State (2007)
Had 150+ yards receiving:Luke Grimm (167), vs.	. Kansas (2022)
Had 100+ yards receiving:), at LSU (2023)
Caught 3+ TD passes:	Alabama (2021)
Caught 2+ TD passes:	Florida (2023)
INDIVIDUAL TOTAL OFFINER	
INDIVIDUAL TOTAL OFFENSE Had 500+ yards total offense:	Kansas (2022)
Had 400+ yards total offense:	
Had 300+ yards total offense:	
Had 100 yards both passing and rushing: Brady Cook (380; Pass - 242, Rush - 138), at	
riau ioo yaras botii passiiig ana rasiiiiig braay cook (300, rass 242, kasii 130), at	Aubuiii (2022)
INDIVIDUAL SCORING	
Accounted for 6+ touchdowns:Jalon Daniels vs. Ka	ansas, 2022 (6)
Accounted for 5+ touchdowns:Jalon Daniels vs. Ka	
Accounted for 4+ touchdowns:Jayden Daniels a	nt LSU, 2022 (4)
Scored 4+ touchdowns:	uburn, 2015 (4)
Scored 3+ touchdowns:	it BYU, 2022 (3)
INDIVIDUAL REFERICE	
INDIVIDUAL DEFENSE Intercepted 3+ passes:	Mahama (2016)
Intercepted 2+ passes:	
Recorded 3+ sacks: Harold Perkins (3 Recorded 2+ sacks: Princely Umanmielen (2.0), at	
necolueu 2+ sacks	. i ivi iud (2023)
SPECIAL TEAMS	
Kicked 5+ field goals:	Missouri (2020)
Kicked 4+ field goals:	
Returned a punt for a TD	
Returned a kick for a TD Jashaun Corbin, vs. Te	
	,,

				ARKANS	AS BIG	PLAYS FROI	A SCRI	MMAGI		
	Rushing									
Opponent	10-19	20-29	30-39	40-49	50+	15-19	20-29	30-39	40-49	50+
Western Carolina	2	0	0	0	0	2	2	1	0	1
Kent State	1	1	0	0	0	0	0	2	0	0
BYU	5	0	0	0	1	3	2	1	0	0
at LSU	4	1	0	0	0	2	2	2	0	1
vs. Texas A&M	2	0	0	0	0	2	0	1	1	0
at Ole Miss	2	0	0	0	0	5	3	1	0	0
at Alabama	2	2	0	0	0	0	3	0	0	0
Mississippi State	1	0	0	0	0	2	0	0	0	0
at Florida	7	2	0	0	0	2	1	0	2	0
Auburn										
FIU										
Missouri										
Totals	26	6	0	0	1	18	13	8	3	2

				OPPONE	NT BIG	PLAYS FR	OM S	SCRI	MMAGE		
	Rushi	ng				P	assing				
Opponent	10-19	20-29	30-39	40-49	50+	15	-19 2	20-29	30-39	40-49	50+
Western Carolina	1	1	0	0	0	2		3	0	1	0
Kent State	2	0	0	0	0	1		1	2	0	0
BYU	1	0	0	1	0	1		2	2	0	0
at LSU	4	1	0	1	0	1		4	1	2	0
vs. Texas A&M	4	0	2	0	0	4		1	1	0	0
at Ole Miss	4	0	2	0	0	4		1	0	0	0
at Alabama	7	0	1	0	0	1		2	0	1	1
Mississippi State	2	1	0	0	0	0		0	1	0	0
at Florida	1	1	1	0	0	5		1	1	1	0
Auburn											
FIU											
Missouri											
Totals	26	4	6	2	0	19		15	8	5	1

			FIR	ST DOWN	GAME LOG				
		Arkansas					Opponents		
Opponent	Rush	Pass	Penalty	Total	Opponent	Rush	Pass	Penalty	Tota
Western Carolina	8	12	1	21	Western Carolina	3	10	5	18
Kent State	11	6	2	19	Kent State	4	8	2	14
BYU	9	11	1	21	BYU	4	10	3	17
at LSU	9	13	3	25	at LSU	9	14	3	26
vs. Texas A&M	4	5	1	10	vs. Texas A&M	10	9	0	19
at Ole Miss	5	11	1	17	at Ole Miss	11	7	3	21
at Alabama	5	6	2	13	at Alabama	11	7	0	18
Mississippi State	9	3	0	12	Mississippi State	5	3	2	10
at Florida	11	9	3	23	at Florida	7	13	0	20
Auburn					Auburn				
FIU					FIU				
Missouri					Missouri				
TOTAL	71	76	14	161	TOTAL	64	81	18	163

				TURNO	VER CHART								
	Takeaways Giveaways												
Opponent	Fumbles	Interceptions	Total	Pts Off	Fumbles	Interceptions	Total	Points Off	Margin				
Western Carolina	1	4	5	28	0	0	0	0	+5				
Kent State	0	1	1	7	0	0	0	0	+1				
BYU	1	0	1	3	1	1	2	7	-1				
at LSU	0	1	1	0	0	2	2	0	-1				
vs. Texas A&M	2	1	3	16	0	1	1	7	+2				
at Ole Miss	0	0	0	0	0	2	2	7	-2				
at Alabama	0	0	0	0	0	0	0	0					
Mississippi State	0	1	1	3	1	1	2	0	-1				
at Florida	1	0	1	7	1	1	2	6	-1				
Auburn													
FIU													
Missouri													
TOTAL	5	8	13	64	3	8	11	27	+2				

DRIVE **SUPERLATIVES**

Longest Drive By No. of Plays By No. of Yards

By Time of Possession **Shortest Drive**

By No. of Plays

By No. of Yards By Time of Possession

TOTALS

29

15 4x (80 yards, 7:46) at Ole Miss, TD 91 (12 plays, 6:28) vs. Kent State, TD 8:16 (15 plays, 53 yards) at LSU, FG

16x (-1 yard, 0:03) at Florida, end of half -15 (3 plays, 2:19) vs. Texas A&M, punt 0:03 (1 play, -1 yard) at Florida, end of half Opponents

13 plays (60 yards, 4:19) vs. Western Carolina, FG 83 yards (10 plays, 5:13) at Alabama, TD 6:52 (11 plays, 51 yards) vs. Kent State, FG

Opponents

18x (32 yards, 0:08) at Florida, TD -16 (3 plays, 0:49) vs. Kent State, punt 0:06 (1 play, 0 yards) vs. Texas A&M, interception

	Scoring Drive Breakdown								
	ARKA	NSAS	OPP0	NENT					
Yardage	TD	FG	TD	FG					
No drive	5	-	2	-					
Neg. Yards	-	-	-	-					
0-9	-	1	1	-					
10-19	-	-	-	-					
20-29	1	2	1	2					
30-39	2	3	3	-					
40-49	3	3	2	1					
50-59	1	3	3	6					
60-69	3	3	3	4					
70-79	11	1	9	2					
80-89	2	-	1	-					
an-aa	1	_	_	_					

25

15

	Gam	e-Ope	ening	Driv	es				
	AF	RKANS	AS		OPPONENTS				
OPP	PTS	1STS	YDS		PTS	1STS	YDS		
W. Carolina	7	0	79		0	0	6		
Kent State	0	0	6		0	1	13		
BYU	7	2	75		0	0	-1		
at LSU	0	0	8		0	0	6		
vs. Texas A&M	3	4	42		7	3	75		
at Ole Miss	7	5	80		0	0	4		
at Alabama	0	0	5		0	0	5		
Miss. State	3	1	29		0	0	1		
at Florida	7	3	75		0	0	8		
Auburn									
FIU									
Missouri									
TOTALS	34	15	399		7	4	117		

Second Half-Opening Drives								
	AF	RKANS	AS		0P	PONEN	ITS	
OPP	PTS	1STS	YDS		PTS	1STS	YDS	
W. Carolina	0	0	-7		7	2	53	
Kent State	0	0	7		0	0	-16	
BYU	7	3	53		0	0	-2	
at LSU	3	5	53		7	3	75	
vs. Texas A&M	0	0	8		0	0	0	
at Ole Miss	3	2	37		0	2	13	
at Alabama	0	0	8		0	2	32	
Miss. State	0	1	20		0	0	1	
at Florida	3	1	57		0	1	11	
Auburn								
FIU								
Missouri								
TOTALS	16	12	236		14	9	167	

Three & Out Drives

	ARKANSAS	OPPONENT
	THREE-&-OUTS/DRIVES	THREE-&-OUTS/DRIVES
Western Carolina	2/12 (16.7%)	3/13 (23.1%)
Kent State	2/9 (22.2%)	2/9 (22.2%)
BYU	4/15 (26.7%)	5/15 (33.3%)
at LSU	1/10 (10.0%)	1/9 (11.1%)
vs. Texas A&M	5/12 (41.7%)	1/12 (8.3%)
at Ole Miss	4/11 (36.4%)	2/12 (16.7%)
at Alabama	6/12 (50.0%)	4/12 (33.3%)
Mississippi State	3/12 (25.0%)	4/11 (36.4%)
at Florida	2/15 (13.3%)	3/15 (20.0%)
Auburn	- (%)	- (%)
FIU	- (%)	- (%)
Missouri	- (%)	- (%)
TOTALS	29/108 (26.9%)	25/108 (23.2%)

	NEED TO KNOW INFO										
Opponent	Captains	Length	Coin Toss	Kick/Receive	Helmet/Jersey/Pants	Attendance	1st Poss.	Opp. 1st Poss	s. Result		
Western Carolina	Jackson, Jeffcoat, Jefferson, Sanders	3:22	ARK	KICK	Cardinal/Cardinal/White	44,397	TD	PUNT	W, 56-13		
Kent State	Jackson, Jeffcoat, Jefferson, Latham	2:45	ARK	KICK	Cardinal/Cardinal/White	73,173	PUNT	PUNT	W, 28-6		
BYU	Jackson, Jeffcoat, Jefferson, Latham	3:39	BYU	RECEIVE	Cardinal/Cardinal/White	74,821	TD	PUNT	L, 38-31		
at LSU	Jackson, Jeffcoat, Jefferson, Little	3:19	LSU	RECEIVE	Cardinal/Cardinal/Cardinal	99,648	PUNT	PUNT	L, 34-31		
vs. Texas A&M	Jefferson, Latham, Little, Sanders	3:21	TAMU	RECEIVE	White/Cardinal/White	59,437	FG	TD	L, 34-22		
at Ole Miss	Jackson, Jeffcoat, Jefferson, Sanders	3:11	ARK	KICK	Cardinal/White/Cardinal	65,478	TD	PUNT	L, 27-20		
at Alabama	Jackson, Jeffcoat, Jefferson, Latham	3:14	ALA	RECEIVE	Cardinal/White/White	100,077	PUNT	PUNT	L, 24-21		
Mississippi State	Jackson, Jeffcoat, Jefferson, Latham	2:56	ARK	KICK	Cardinal/Cardinal/White	71,505	FG	INT	L, 7-3		
at Florida	Jackson, Jeffcoat, Jefferson, Sanders	4:08	FLA	RECEIVE	White/White/White	89,782	TD	FUM \	N, 39-36 (OT)		
Auburn											
FIU											
Missouri											

		RKANSAS			S	OPPONENT DRIVE CHARTS							
Western	Carolina	THIT IN STA	DINIVE	OHAII.		Weste	rn Carolina	TTONEN	DNIVE	OHART			
Qtr.	Time	Start	PI-Yds	TOP	Result	Qtr.	Time	Start	PI-Yds	TOP	Result		
st	13:39	ARK21	2-79	00:36	*TOUCHDOWN	1st	15:00	WCU25	3-6	01:21	punt		
st	12:06	WCU47	7-47	03:26	*TOUCHDOWN	1st	13:03	WCU25	3-(-4)	00:57	punt		
st	06:49	ARK18	4-9	02:28	punt	1st	08:40	WCU25	3-6	01:51	punt		
st	03:10	WCU31	1-31	00:07	*TOUCHDOWN	1st	04:21	WCU22	3-(-2)	01:11	interception		
st	00:15	ARK25	6-14	03:16	punt	1st	02:56	WCU24	8-59	02:41	*FIELD GOAL		
nd	07:30	ARK06	3-4	01:30	punt	2nd	11:59	WCU15	8-46	04:29	punt		
nd	05:14	WCU32	5-32	02:18	*TOUCHDOWN	2nd	06:00	WCU38	2-(-7)	00:46	interception		
nd	02:44	WCU3Z WCU47	8-47	02:16	*TOUCHDOWN								
						2nd	02:56	WCU25	1-22	00:12	fumble		
rd	14:50	ARK09	3-(-7)	01:39	punt	3rd	13:11	WCU47	6-53	02:12	*TOUCHDOWN		
rd	10:52	ARK31	9-69	04:39	*TOUCHDOWN	3rd	06:04	WCU10	9-44	04:30	interception		
rd	01:34	ARK25	6-16	02:36	punt	4th	14:08	WCU15	4-20	02:22	punt		
th	11:46	WCU48	7-48	03:51	*TOUCHDOWN	4th	07:55	WCU25	9-55	03:36	interception		
ent Sta	te					4th	04:19	WCU25	13-60	04:19	*FIELD GOAL		
tr.	Time	Start	PI-Yds	TOP	Result	Kent S	State						
t	11:37	ARK29	3-6	01:21	punt	Qtr.	Time	Start	PI-Yds	TOP	Result		
st	03:15	ARK17	6-15	01:55	punt	1st	15:00	KSU25	5-13	03:23	punt		
nd	14:21	ARK37	3-(-12)	02:04	punt	1st	10:16	KSU19	11-51	06:52	*FIELD GOAL		
nd	06:29	ARK25	8-75	04:09	*TOUCHDOWN	1st	01:20	KSU27	1-0	00:08	interception		
nd	00:18	ARK14	2-12	00:18	end of half	1st	01:20	KSU25	3-3	01:51	punt		
rd	15:00	ARK25	4-7	01:53	downs								
rd	12:18	ARKO9	12-91	06:28	*TOUCHDOWN	2nd	12:17	KSU28	10-52	05:48	*FIELD GOAL		
rd	03:10	ARKU9 ARK27	15-73	07:54	*TOUCHDOWN	2nd	02:20	KSU25	6-27	02:02	punt		
						3rd	13:07	ARK32	3-(-16)	00:49	punt		
th	06:05	ARK05	11-61	06:05	end of game	3rd	05:50	KSU25	6-20	02:40	punt		
YU						4th	10:16	KSU25	10-70	04:11	downs		
tr.	Time	Start	PI-Yds	TOP	Result	BYU							
t	15:00	ARK25	4-75	01:39	*TOUCHDOWN	Qtr.	Time	Start	PI-Yds	TOP	Result		
st	10:37	ARK03	4-3	01:17	punt	1 1	13:17	BYU20	3-14	01:48			
t	08:28	ARK25	3-6	01:19	punt	1st					punt		
t	06:49	ARK26	6-9	04:15	punt	1st	11:21	BYU47	3-1	00:44	punt		
t	02:24	ARK25	3-0	01:10	punt	1st	09:20	BYU47	2-53	00:52	*TOUCHDOWN		
nd .	12:49		3-7			1st	07:09	BYU41	3-0	00:20	punt		
		ARK28		01:53	punt	1st	02:34	ARK45	1-45	00:10	*TOUCHDOWN		
nd	07:15	ARK30	10-70	05:32	*TOUCHDOWN	1st	01:14	BYU30	10-70	03:20	*TOUCHDOWN		
nd	01:34	BYU44	5-36	01:34	*FIELD GOAL	2nd	10:56	BYU13	6-12	03:41	punt		
rd	13:38	ARK47	4-53	01:57	*TOUCHDOWN	2nd	01:43	BYU25	1-5	00:09	fumble		
rd	10:40	ARK28	7-22	03:26	downs	3rd	15:00	BYU25	3-(-2)	01:22	punt		
rd	04:36	ARK20	6-12	02:34	interception	3rd	11:41	BYU30	3-2	01:01	punt		
rd	01:46	ARK29	7-40	04:00	missed fg	3rd	07:14	ARK50	6-24	02:31	*FIELD GOAL		
th	08:00	ARK25	3-5	01:39	punt			ARK20	1-20	00:10			
th	04:31	ARK39	3-(-1)	00:42	fumble	3rd	02:02				*TOUCHDOWN		
th	01:55	ARK32	8-37	01:55	end of game	4th	12:46	BYU31	9-69	04:46	*TOUCHDOWN		
	0.1.00	7111102	0 0.	000	ona or gamo	4th	06:21	BYU24	2-(-13)	01:50	punt		
t LSU						4th	03:49	ARK38	6-6	01:54	missed fg		
tr.	Time	Start	PI-Yds	TOP	Result	at LSI	J						
t	15:00	ARK25	3-8	01:20	punt	Qtr.	Time	Start	PI-Yds	TOP	Result		
t	12:49	ARK44	12-51	06:53	*FIELD GOAL	1st	13:40	LSU14	3-6	00:51	punt		
t	03:06	ARK45	1-0	00:07	interception		05:56						
nd	13:24	ARK20	12-75	06:51	*FIELD GOAL	1st		LSU25	6-39	02:50	interception		
nd	04:02	ARK25	8-75	03:14	*TOUCHDOWN	1st	02:59	LSU31	9-29	04:35	punt		
nd	00:23	ARK31	3-6	00:23	end of half	2nd	06:33	LSU25	8-68	02:31	*FIELD GOAL		
d .	14:00	ARK25	15-53	08:16	*FIELD GOAL	2nd	00:48	LSU25	3-75	00:18	*TOUCHDOWN		
d d	01:40	ARK25	6-75	02:29	*TOUCHDOWN	3rd	15:00	LSU25	3-75	01:00	*TOUCHDOWN		
th	09:43	ARK25	10-75	04:37	*TOUCHDOWN	3rd	05:44	LSU25	9-75	04:04	*TOUCHDOWN		
in th	09:43	ARK25 ARK24	1-0	00:04	interception	4th	14:11	LSU25	10-75	04:28	*TOUCHDOWN		
.11	00.04	AKNZ4	1-0	00.04	iliterception	4th	05:06	LSU25	9-72	05:01	*FIELD GOAL		
s. Texas	A&M						ACM						
tr.	Time	Start	PI-Yds	TOP	Result		kas A&M	6 1 1	51.1/1		. "		
t	15:00	ARK25	15-42	08:15	*FIELD GOAL	Qtr.	Time	Start	PI-Yds	TOP	Result		
t	02:30	ARK24	10-69	04:30	*FIELD GOAL	1st	06:45	TAMU25	8-75	04:09	*TOUCHDOWN		
nd	10:20	ARK36	3-3	01:24	punt	2nd	13:00	TAMU25	8-51	02:34	*FIELD GOAL		
nd	04:56	ARK30	4-9	02:07	downs	2nd	08:56	TAMU20	9-50	04:00	missed fg		
						2nd	02:49	ARK39	8-39	02:36	*TOUCHDOWN		
nd	00:13	ARK25	1-6	00:13	end of half	3rd	15:00	TAMU25	1-0	00:06	interception		
rd	11:05	ARK27	3-8	01:45	punt	3rd	14:54	TAMU25	8-58	03:43	*FIELD GOAL		
-d	08:42	TAMU35	4-3	00:44	*FIELD GOAL								
	05:51	ARK14	2-5	00:36	interception	3rd	09:20	TAMU25	2-10	00:38	fumble		
d d		ARK25	3-(-4)	2:00	punt	3rd	07:58	TAMU25	3-9	02:07	punt		
d d	05:15	AITILO						TAMILOO	F 0				
rd rd		ARK09		2:19	punt	3rd	03:15	TAMU33	5-8	01:53	punt		
rd rd rd	01:22	ARK09	4-14	2:19 2:19	punt punt	3rd 4th	03:15 14:03	TAMU33	5-8 10-37	01:53	missed fg		
rd rd rd th th				2:19 2:19 1:52	punt punt punt								

					OAML K	. AU	DOKN		1		
	ı	ARKANSAS	S DRIVE	CHART	S			OPPONEN [®]	T DRIVE	CHART	S
at Ole	Miss					at Ole	Miss				
tr.	Time	Start	PI-Yds	TOP	Result	Qtr.	Time	Start	PI-Yds	TOP	Result
st	13:54	ARK20	15-80	07:46	*TOUCHDOWN	1st	15:00	OM25	3-4	01:06	punt
t	02:47	ARK25	3-(-1)	00:33	interception	1st	06:08	0M25	10-66	03:21	*FIELD GOAL
t	00:29	ARK25	8-37	04:36	punt	1st	02:14	ARK03	4-3	01:45	*TOUCHDOWN
ıd	09:16	ARK31	3-2	00:54	punt	2nd	10:53	0M20	3-(-5)	01:37	punt
id	04:50	ARK08	3-9	02:14	punt	2nd	08:22	0M20	7-29	03:32	punt
ıd	01;34	ARK25	3-(-1)	00:26	punt	2nd	02:36	0M50	5-50	01:02	*TOUCHDOWN
d	15:00	ARK25	10-37	04:53	*FIELD GOAL	2nd	01:08	OM25	8-44	01:02	missed fg
d	07:58	0M38	11-31	05:12	*FIELD GOAL	3rd	10:07	0M25	5-13	02:09	
											downs
d	01:03	ARK28	6-72	02:52	*TOUCHDOWN	3rd	02:46	0M25	4-0	01:43	punt
h	07:49	ARK25	3-(-1)	02:05	punt	4th	13:11	OM25	12-75	05:22	*TOUCHDOWN
h	02:43	ARK25	5-10	01:01	interception	4th	05:44	OM33	8-63	03:01	*FIELD GOAL
Δla	bama					4th	01:42	ARK36	4-12	01:42	end of game
r.	Time	Start	PI-Yds	TOP	Result	at Ala	bama				
	15:00	ARK25	3-5	01:21	punt	Qtr.	Time	Start	PI-Yds	TOP	Result
	11:37	ARK36	7-27	02:22	*FIELD GOAL	1st	13:39	ALA11	3-5	02:02	punt
	06:20	ARK20	8-49	04:15	*FIELD GOAL	1st	09:15	ALA25	5-19	02:55	punt
	00:58	ARK25	3-9	01:53	punt	1st	02:05	ALAZS ALAZS	3-75	02.55	*TOUCHDOWN
1											
d	08:46	ARK23	3-(-7)	02:04	punt	2nd	14:05	ALA17	10-83	05:13	*TOUCHDOWN
d	04:41	ARK25	3-9	01:54	punt	2nd	06:42	ALA36	5-64	02:01	*TOUCHDOWN
d	00:50	ARK10	2-6	00:50	end of half	2nd	02:47	ALA16	7-23	01:57	punt
t	12:31	ARK11	3-8	01:29	punt	3rd	15:00	ALA25	6-32	02:29	punt
1	07:41	ARK15	3-(-4)	01:50	punt	3rd	11:02	ALA11	7-77	03:15	*FIELD GOAL
1	04:55	ARK23	10-77	04:22	*TOUCHDOWN	3rd	05:51	ALA29	3-3	00:56	punt
1	13:58	ARK31	9-69	02:59	*TOUCHDOWN	3rd	00:33	ALA25	3-(-9)	01:35	punt
1	09:59	ARK08	8-27	04:40	punt	4th	10:59	ALA25	3-0	1:00	punt
::-	ainni Ctata					4th	05:19	ALA35	9-28	05:19	end of game
	sippi State	C11	DI VII.	TOD	D 14	Missis	ainni Ctata				
r.	Time	Start	PI-Yds	TOP	Result		sippi State	6 1 1	B()//		. "
	14:25	MSU35	6-29	01:55	*FIELD GOAL	Qtr.	Time	Start	PI-Yds	TOP	Result
	10:25	ARK25	3-4	01:12	punt	1st	15:00	MSU25	2-1	00:35	interception
	05:56	ARK20	6-22	03:21	punt	1st	12:30	MSU25	4-17	02:05	punt
d	13:03	ARK25	3-(-7)	01:21	punt	1st	09:13	MSU10	5-36	03:17	punt
d	09:37	ARK30	5-15	03:25	punt	1st	02:35	MSU31	9-69	04:32	*TOUCHDOWN
d	02:12	ARK16	5-5	02:12	end of half	2nd	11:42	MSU34	3-5	02:05	punt
1	14:52	ARK26	7-21	03:19	fumble	2nd	06:12	MSU16	6-30	04:00	punt
l	10:00	ARK11	10-51	06:06	punt	3rd	11:33	ARK47	3-1	01:33	punt
1	13:54	ARK29	9-19	04:43	interception	3rd	03:54	MSU03	7-25	05:00	punt
1	06:55	ARK25	3-(-9)	01:44	punt	4th	09:11	MSU31	3-4	02:16	punt
1	02:56	ARK17	4-3	00:45	downs	4th	05:11	ARK46	3-(-11)	02:15	punt
)]	01:14	ARK20	8-32	01:14	downs	4th	02:11	ARK20	4-9	00:57	missed fg
Ela	ei d a					of Flo	-1-d				
F IU	r <mark>ida</mark> Time	Start	PI-Yds	TOP	Result	at Flo	Time	Start	PI-Yds	TOP	Result
	15:00	ARK25	7-75	02:54	*TOUCHDOWN	1st	12:06	UF25	1-8	00:12	fumble
	10:20	ARK07	3-(-1)	01:58	punt	1st	11:48	UF34	3-1	01:28	punt
	05:28	ARK30	3-(-1)		punt						*TOUCHDOWN
				01:11		1st	08:22	ARK33	6-33	02:49	
	02:04	ARK25	4-25	01:11	interception	1st	04:17	ARK42	4-42	02:13	*TOUCHDOWN
1	14:07	ARK45	6-2	03:12	punt	1st	00:53	UF09	3-1	01:46	punt
1	07:34	ARK18	8-64	02:55	*FIELD GOAL	2nd	10:55	UF20	5-10	03:21	punt
1	00:29	ARK25	1-(-2)	00:29	end of half	2nd	04:39	UF25	12-46	04:10	*FIELD GOAL
	12:49	ARK20	7-57	02:15	*FIELD GOAL	3rd	14:54	UF30	6-11	02:05	punt
	08:57	UF46	8-14	02:22	missed fg	3rd	10:34	UF25	3-(-2)	01:37	punt
	03:23	ARK10	4-22	01:37	fumble	3rd	06:35	UF32	5-13	03:12	punt
	01:30	ARK30	10-66	03:36	*FIELD GOAL	3rd	01:46	ARK32	1-32	00:08	*TOUCHDOWN
	07:53	ARK16	10-84	03:27	*TOUCHDOWN	4th	12:54	UF25	12-59	04:56	*FIELD GOAL
1		ARK25	8-44	02:18	*FIELD GOAL	4th	04:19	UF28	3-72	01:17	*TOUCHDOWN
	03:02										
h h h	03:02 00:00		1-(-1)	00:03	end of half	4th	00.44	UF25	6-49	()():41	missed fo
1	03:02 00:00 00:00	ARK26 UF25	1-(-1) 3-25	00:03 00:00	end of half *TOUCHDOWN	4th OT1	00:44 00:00	UF25 ARK25	6-49 4-4	00:41 00:00	missed fg *FIELD GOAL

RAZORBACKS BY POSITION

No.	Name	Ht.	Wt.	CI.	Hometown (Previous School)
QB (,
1	KJ Jefferson	6-3	247	R-Sr.	Sardis, Miss. (North Panola HS)
3	Malachi Singleton	6-1	228	Fr.	Kennesaw, Ga. (North Cobb HS)
6	Jacolby Criswell	6-1	230	R-Jr.	Morrilton, Ark. (UNC)
10	Cade Fortin	6-3	220	*R-Sr.	Suwanee, Ga. (USF)
19	Rykar Acebo	6-4	197	R-Fr.	Jonesboro, Ark. (Jonesboro HS)
RB ((7)				
0	AJ Green	5-11	205	Jr.	Tulsa, Okla. (Union HS)
5	Raheim Sanders	6-2	242	Jr.	Rockledge, Fla. (Rockledge HS)
7	Rashod Dubinion	5-10	216	So.	Ellenwood, Ga. (Cedar Grove HS)
20	Dominique Johnson	6-1	252	R-Jr.	Crowley, Texas (Crowley HS)
21	Emmanuel Crawford	5-10	168	Fr.	Grove, Okla. (Grove HS)
22	Jezreel Bachert	6-1	209	R-Fr.	Big Sandy, Texas (Big Sandy HS)
23	Isaiah Augustave	6-2	208	Fr.	Naples, Fla. (Naples HS)
WR			201	D.C-	Dellas Taura (Taura ASM Communa)
2	Andrew Armstrong Isaac TeSlaa	6-4 6-4	201 216	R-Sr. Sr.	Dallas, Texas (Texas A&M-Commerce)
11	Sam Mbake	6-3	205	S0.	Hudsonville, Mich. (Hillsdale College)
13	Jaedon Wilson	6-3	203 179	R-So.	Kennesaw, Ga. (North Cobb HS) DeSoto, Texas (DeSoto HS)
14	Bryce Stephens	6-0	181	R-So.	Oklahoma City, Okla. (John Marshall HS)
15	Chris Harris	5-10	186	R-Jr.	Dumas, Ark. (Dumas HS)
16	Isaiah Sategna	5-11	180	R-Fr.	Fayetteville, Ark. (Fayetteville HS)
17	Tyrone Broden	6-7	195	R-Sr.	Detroit, Mich. (Bowling Green)
18	Chris Rhodes	6-0	179	R-So.	Independence, Mo. (Butler CC)
82	Kaylon Morris	6-2	187	Fr.	Fayetteville, Ark. (Fayetteville HS)
83	Dazmin James	6-2	186	Fr.	Clayton, N.C. (Clayton HS)
84	Marlon Crockett	6-4	211	R-So.	Searcy, Ark. (Memphis)
85	Jace Petty	5-8	170	R-Fr.	Frisco, Texas (Frisco Independence HS)
86	Kalil Girault	6-0	187	R-So.	Haslet, Texas (Eaton HS)
87	Kamron Bibby	6-2	183	R-Fr.	El Dorado, Ark. (El Dorado HS)
88	Davion Dozier	6-4	205	Fr.	Moody, Ala. (Moody HS)
TE ((8)				
8	Ty Washington	6-4	247	R-Fr.	Leesburg, Ga. (Lee County HS)
9	Luke Hasz	6-3	242	Fr.	Bixby, Okla. (Bixby HS)
30	Var'keyes Gumms	6-3	242	R-So.	Houston, Texas (North Texas)
34	Hunter Talley	6-4	251	R-Fr.	Siloam Springs, Ark. (Siloam Springs HS)
44	Francis Sherman	6-3	247	Sr.	Bay Village, Ohio (Louisville)
47	Maddox Lassiter	6-3	238	Fr.	Warren, Ark. (Warren HS)
80	Shamar Easter	6-5	223	Fr.	Ashdown, Ark. (Ashdown HS)
89	Nathan Bax	6-4	250	*R-Sr.	Jefferson City, Mo. (Illinois State)
OL (Cole Carson	<i>(</i> F	302	D C 0	Pagata Tayas (Divararest UC)
50 51	Devon Manuel	6-5 6-9	310	R-So. R-So.	Bogata, Texas (Rivercrest HS) Sunset. La. (Beau Chene HS)
53	Ty'Kieast Crawford	6-5	326	Sr.	Carthage, Texas (Charlotte)
54	Joey Su'a	6-4	346	Fr.	Bentonville, Ark. (Bentonville HS)
55	Beaux Limmer	6-5	307	R-Sr.	Tyler, Texas (Tyler Lee HS)
56	Amaury Wiggins	6-3	310	R-So.	Pensacola, Fla. (Coffeyville CC)
59	Eli Henderson	6-4	290	R-Fr.	Duncan, S.C. (Byrnes HS)
60	Luke Johnston	6-5	231	Fr.	Addison, Texas (Trinity Christian Academy)
62	Brady Latham	6-5	312	R-Sr.	Jenks, Okla. (Jenks HS)
63	Terry Wells	6-5	310	R-So.	Parkin, Ark. (Wynne HS)
65	Aaron Smith	6-6	289	Fr.	Conway, Ark. (Conway HS)
66	Kai Hamilton	6-4	299	R-Fr.	Hope, Ark. (Hope HS)
67	Josh Street	6-6	311	R-So.	Bentonville, Ark. (Bentonville HS)
70	Paris Patterson	6-6	350	Fr.	East St. Louis, III. (East St. Louis HS)
71	Brock Burns	6-4	272	R-Fr.	Ozark, Ark. (Ozark HS)
72	Andrew Chamblee	6-6	304	R-Fr.	Maumelle, Ark. (Maumelle HS)
73	Brooks Edmonson	6-4	315	R-Fr.	Bryant, Ark. (Bryant HS)
74	Luke Brown	6-6	313	Fr.	Paris, Tenn. (Paris HS)
75	Patrick Kutas	6-5	313	So.	Memphis, Tenn. (Christian Brothers HS)
76	E'Marion Harris	6-7	292	R-Fr.	Little Rock, Ark. (Joe T. Robinson HS)
78	Joshua Braun	6-6	348	R-Jr.	Live Oak, Fla. (Florida)
79	Tommy Varhall	6-8	345	R-So.	Overland Park, Kan. (Maryland)

RAZORBACKS BY POSITION

	RAZO	RB	ACI	KS B	Y POSITION
No.	Name (25)	Ht.	Wt.	CI.	Hometown (Previous School)
1	Lorando Johnson	6-0	193	R-Jr.	Lancaster, Texas (Baylor)
2	Dwight McGlothern	6-2	188	Sr.	Houston, Texas (LSU)
4	Malik Chavis	6-2	194	R-Sr.	Rison, Ark. (Rison HS)
8	Jayden Johnson	6-2	206	Jr.	Cedartown, Ga. (Cedartown HS)
11	Jaylon Braxton	6-0	185	Fr.	Frisco, Texas (Lone Star HS)
13	Alfahiym Walcott	6-2	210	*Sr.	Wilmington, N.C. (Baylor)
14	RJ Johnson	6-2	180	Fr.	Locust Grove, Ga. (Eagles Landing Christian)
15 17	Jaheim Singletary Hudson Clark	6-2 6-2	187 188	R-Fr. R-Sr.	Jacksonville, Fla. (Georgia) Dallas, Texas (Highland Park HS)
18	TJ Metcalf	6-1	206	Fr.	Birmingham, Ala. (Pinson Valley HS)
19	Dallas Young	6-0	194	Fr.	Gardendale, Ala. (Gardendale HS)
21	Jaylen Lewis	6-0	182	R-Fr.	Brownsville, Tenn. (Haywood HS)
24	LaDarrius Bishop	6-0	183	*R-Sr.	
24	Quincey McAdoo	6-2	187	So.	Clarendon, Ark. (Clarendon HS)
25	Kee'yon Stewart	6-0	185	R-Sr.	Houston, Texas (TCU)
26	Christian Ford	6-0	181	Fr.	McKinney, Texas (McKinney HS)
30	Ethan Joseph	6-2	205	R-Fr.	Alpharetta, Ga. (King's Ridge Christian)
31	Courtney Snelling	5-11	167	R-Sr.	Little Rock, Ark. (Joe T. Robinson HS)
32	Landon Phipps	6-0	191	R-Fr.	Springdale, Ark. (Springdale HS)
33	Dylan Hasz	5-11 5-10	193	Fr.	Bixby, Okla. (Bixby HS)
34	Jabrae Shaw	5-10 6-2	196	Fr.	Pine Bluff, Ark. (Mills HS) Little Rock, Ark. (Mills HS)
38	Anton Pierce	6-2 5-10	218	Fr.	Frisco, Texas (Frisco Independence HS)
39 47	Aidan McCowan Braylon Watson	5-10 6-2	160 201	R-Fr. R-Fr.	Malvern, Ark. (Malvern HS)
49	John Paul Pickens	6-0	183	R-Fr.	Jonesboro, Ark. (Jonesboro HS)
LB (5 0	.00		Concessor of Mark (Concessor O 110)
3	Antonio Grier	6-1	230	*R-Sr.	Atlanta, Ga. (USF)
20	Alex Sanford	6-1	227	Fr.	Oxford, Miss. (Oxford HS)
22	Brad Spence	6-2	237	Fr.	Houston, Texas (Klein Forest HS)
23	Carson Dean	6-4	234	Fr.	Frisco, Texas (Hebron HS)
27	Chris Paul Jr.	6-1	233	R-So.	Cordele, Ga. (Crisp County HS)
28	Jaheim Thomas	6-4	240	R-Jr.	Cincinnati, Ohio (Cincinnati)
35 36	Mani Powell Jordan Crook	6-3 6-0	231 220	So. So.	Fayetteville, Ark. (Fayetteville HS) Duncanville, Texas (Duncanville HS)
36 43	Brooks Both	6-0	230	50. R-Jr.	Harrison, Ark. (Harrison HS)
44	Kaden Henley	6-2	230	R-Fr.	Springdale, Ark. (Shiloh Christian Academy)
52	Donovan Whitten	6-3	242	Fr.	Arkadelphia, Ark. (Arkadelphia HS)
57	Mason Schueck	6-2	225	R-Fr.	Little Rock, Ark. (Pulaski Academy)
DL ((4	240	C-	Maumalla Art. (Maumalla 110)
0	Nico Davillier	6-4	268	So.	Maumelle, Ark. (Maumelle HS)
5 6	Cameron Ball John Morgan III	6-5 6-2	319 270	R-So. *R-Sr	Atlanta, Ga. (Tri-Cities HS) Upper Marlboro, Md. (Pitt)
7	Trajan Jeffcoat	6-4	281	*R-Sr.	
9	Taurean Carter	6-3	303	R-Sr.	Mansfield, Texas (Mansfield Legacy HS)
10	Anthony Booker Jr.	6-4	351	R-Sr.	Cincinnati, Ohio (Maryland)
40	Landon Jackson	6-7	281	Jr.	Texarkana, Texas (LSU)
41	Kyle Thompson	6-3	284	R-Fr.	Aledo, Texas (Aledo HS)
50	Eric Gregory	6-4	318	R-Sr.	Memphis, Tenn. (IMG Academy)
55	JJ Hollingsworth	6-3	273	R-Fr.	Greenland, Ark. (Greenland HS)
56	Zach Williams	6-4	250	*Sr.	Little Rock, Ark. (Joe T. Robinson HS)
58	Jashaud Stewart	6-2	257	Sr.	Jonesboro, Ark. (Jonesboro HS)
90	Marcus Miller	6-5	296	R-Sr.	Warren, Ark. (Warren HS)
93	Keivie Rose	6-3	303	R-Sr.	Henderson, Texas (Louisiana Tech)
94	Jon Hill	6-5	248	R-So.	Dumas, Ark. (Dumas HS)
95	lan Geffrard	6-5	394	Fr.	Mableton, Ga. (Whitefield Academy)
97 99	Quincy Rhodes Jr. Kaleb James	6-6 6-4	289 276	Fr. Fr.	N. Little Rock, Ark. (N. Little Rock HS) Mansfield, Texas (Mansfield HS)
	cialists (10)	U 4	LIU	11.	munsheiu, דבאמט (mansheiu חט)
28	Blake Ford (K)	6-1	225	R-Fr.	Arlington, Texas (Lamar HS)
29	Cam Little (K/P)	6-2	179	Jr.	Moore, Okla. (Southmoore HS)
30	Ashton Ngo (LS)	5-11	233	Jr.	Andover, Kan. (Hutchinson CC)
31	Max Fletcher (P)	6-5	174	So.	Melbourne, Australia (ProKick Australia)
37	Devin Bale (P)	6-3	211	Jr.	La Jolla, Calif. (Northern Colorado)
39	Tyler Larco (K/P)	5-9	178	R-Jr.	Miami, Fla. (UT Martin)
46	Owen Lawson (P)	6-3	185	R-Jr.	Kansas City, Mo. (Coffeyville CC)
48	Eli Stein (LS)	6-3	231	So.	Cambridge, Wisc. (Cambridge HS)
52	Max Schmidly (LS)	6-3	207	Fr.	Charlotte, N.C. (Myers Park HS)
90	Vito Calvaruso (K)	6-3	200	Sr.	Jefferson City, Mo. (Wisconsin)

No.	ALPHABETICAL F	Pos.
NO. 19	Rykar Acebo	
2	Andrew Armstrong	
23	Isaiah Augustave	
23 22	Jezreel Bachert	
22 37	Devin Bale	
5	Cameron Ball	
39	Nathan Bax	
39 37		
24	Kamron Bibby LaDarrius Bishop	
24 10	•	
-	Anthony Booker Jr	
43 78	Brooks Both	
-	Joshua Braun	
11	Jaylon Braxton	
17	Tyrone Broden	
74	Luke Brown	
71	Brock Burns	
90	Vito Calvaruso	
50	Cole Carson	
9	Taurean Carter	
72	Andrew Chamblee	
4	Malik Chavis	
17	Hudson Clark	
21	Emmanuel Crawford	
53	Ty'Kieast Crawford	
5	Jacolby Criswell	
84	Marlon Crockett	
36	Jordan Crook	
0	Nico Davillier	DL
23	Carson Dean	
88	Davion Dozier	WR
7	Rashod Dubinion	RB
30	Shamar Easter	TE
73	Brooks Edmonson	0L
31	Max Fletcher	P
28	Blake Ford	K
26	Christian Ford	DB
0	Cade Fortin	QB
95	lan Geffrard	DL
86	Kalil Girault	WR
)	AJ Green	RB
3	Antonio Grier	LB
50	Eric Gregory	
30	Var'Keyes Gumms	
66	Kai Hamilton	
5	Chris Harris	
76	E'Marion Harris	
33	Dylan Hasz	
9	Luke Hasz	
59	Eli Henderson	
44	Kaden Henley	
94 07	Ion Hill	

JJ Hollingsworth......DL

Landon Jackson.....DL

Dazmin JamesWR

Kaleb James.....DL Trajan Jeffcoat.....DL

KJ Jefferson......QB

Dominique Johnson.....RB Jayden JohnsonDB Lorando JohnsonDB

RJ Johnson......DB

Luke Johnston......OL

Ethan Joseph......DB

Patrick Kutas.....OL Owen Lawson.....P

Tyler LarcoK/P

Maddox Lassiter.....TE Brady LathamOL
Jaylen LewisDB

Beaux Limmer......OL

Cam Little.....K/P

Devon ManuelOL

Quincey McAdooDB

.....WR

55 40

83

99

7

20

1

14 60

30

75

46 39

47

62 21 55

29

51

11

Sam Mbake

NUMERICAL ROSTER

			1101	MILL	IICA	
No.	Name	Pos.	Ht.	Wt.	CI.	Exp
0	Nico Davillier	DL	6-4	268	So.	1L
0	AJ Green	RB	5-11	205	Jr.	2L
1	KJ Jefferson	QB	6-3	247	R-Sr.	3L
1	Lorando Johnson	DB	6-0	193	R-Jr.	TR
2	Andrew Armstrong	WR	6-4	201	R-Sr.	TR
2	Dwight McGlothern	DB	6-2	188	Sr.	1L
3	Antonio Grier	LB	6-1	230	*R-Sr.	TR
3	Malachi Singleton	QB	6-1	228	Fr.	HS
4 4	Malik Chavis Isaac TeSlaa	DB WR	6-2 6-4	194 216	R-Sr. Sr.	3L TR
5	Cameron Ball	DL	6-5	319	R-So.	1L
5	Raheim Sanders	RB	6-2	242	Jr.	2L
6	Jacolby Criswell	QB	6-1	230	R-Jr.	TR
6	John Morgan III	DL	6-2	270	*R-Sr.	TR
7	Rashod Dubinion	RB	5-10	216	So.	1L
7	Trajan Jeffcoat	DL	6-4	281	*R-Sr.	TR
8	Jayden Johnson	DB	6-2	206	Jr.	2L
8	Ty Washington	TE	6-4	247	R-Fr.	RS
9	Taurean Carter	DL	6-3	303	R-Sr.	2L
9	Luke Hasz	TE	6-3	242	Fr.	HS
10	Anthony Booker Jr.	DL	6-4	351	R-Sr.	TR
10	Cade Fortin	QB	6-3	220	*R-Sr.	1L
11	Jaylon Braxton	DB WR	6-0	185 205	Fr. So.	HS 1L
11 13	Sam Mbake Alfahiym Walcott	DB	6-3 6-2	210	50. *Sr.	TR
13	Jaedon Wilson	WR	6-3	179	R-So.	1L
14	RJ Johnson	DB	6-2	180	Fr.	HS
14	Bryce Stephens	WR	6-0	181	R-So.	1L
15	Chris Harris	WR	5-10	186	R-Jr.	SQ
15	Jaheim Singletary	DB	6-2	187	R-Fr.	TR
16	Isaiah Sategna	WR	5-11	180	R-Fr.	RS
17	Tyrone Broden	WR	6-7	195	R-Sr.	TR
17	Hudson Clark	DB	6-2	188	R-Sr.	3L
18	TJ Metcalf	DB	6-1	206	Fr.	HS
18	Chris Rhodes	WR	6-0	179	R-So.	TR
19	Rykar Acebo	QB	6-4	197	R-Fr.	RS
19	Dallas Young	DB	6-0	194	Fr.	HS
20 20	Dominique Johnson Alex Sanford	RB LB	6-1 6-1	252 227	R-Jr. Fr.	2L HS
21	Emmanuel Crawford	RB	5-10	168	Fr.	HS
21	Jaylen Lewis	DB	6-0	182	R-Fr.	RS
22	Jezreel Bachert	RB	6-1	209	R-Fr.	HS
22	Brad Spence	LB	6-2	237	Fr.	HS
23	Isaiah Augustave	RB	6-2	208	Fr.	HS
23	Carson Dean	LB	6-4	234	Fr.	HS
24	LaDarrius Bishop	DB	6-0	183	*R-Sr.	4L
24	Quincey McAdoo	DB	6-2	187	So.	1L
25	Kee'yon Stewart	DB	6-0	185	R-Sr.	TR
26	Christian Ford	DB	6-0	181	Fr.	HS
27	Chris Paul Jr.	LB	6-1	233	R-So.	1L
28 28	Blake Ford Jaheim Thomas	K LB	6-1 6-4	225 240	R-Fr. R-Jr.	RS TR
29	Cam Little	K/P	6-2	179	Jr.	2L
30	Var'keyes Gumms	TE	6-3	242	R-So.	TR
30	Ethan Joseph	DB	6-2	205	R-Fr.	RS
30	Ashton Ngo	LS	5-11	233	Jr.	TR
31	Max Fletcher	P	6-5	174	So.	1L
31	Courtney Snelling	DB	5-11	167	R-Sr.	SQ
32	Landon Phipps	DB	6-0	191	R-Fr.	RS
33	Dylan Hasz	DB	5-11	193	Fr.	HS
34	Jabrae Shaw	DB	5-10	196	Fr.	HS
34	Hunter Talley	TE	6-4	251	R-Fr.	RS
35	Mani Powell	LB	6-3	231	So.	1L
36	Jordan Crook	LB	6-0	220	So.	1L
37	Devin Bale	Р	6-3	211	Jr.	TR
38	Anton Pierce	DB v/D	6-2	218	Fr.	HS
39	Tyler Larco	K/P	5-9 5-10	178 160	R-Jr.	TR
39 40	Aidan McCowan	DB	5-10 6-7	160 201	R-Fr.	HS
40 41	Landon Jackson Kyle Thompson	DL DL	6-7 6-3	281 284	Jr. R-Fr.	1L RS
43	Brooks Both	LB	6-0	230	R-Jr.	1L
43 44	Kaden Henley	LB	6-2	230	R-Fr.	RS
44	Francis Sherman	TE	6-3	247	Sr.	TR
46	Owen Lawson	P	6-3	185	R-Jr.	TR
	J Editooli		0 0	.00	01.	

Hometown (High School/Previous School)
Maumelle, Ark. (Maumelle HS)
Tulsa, Okla. (Union HS)
Sardis, Miss. (North Panola HS)
Lancaster, Texas (Lancaster HS/Baylor)
Dallas, Texas (Bishop Dunne HS/TAMUC)
Houston, Texas (Klein Oak HS/LSU)
Atlanta, Ga. (Mays HS/USF)
Kennesaw, Ga. (North Cobb HS)
Rison, Ark. (Rison HS)
Hudsonville, Mich. (Unity Christian/Hillsdale)
Atlanta, Ga. (Tri-Cities HS)
Rockledge, Fla. (Rockledge HS)
Morrilton, Ark. (Morrilton HS/UNC)
Upper Marlboro, Md. (DeMatha Catholic HS/Pitt)
Ellenwood, Ga. (Cedar Grove HS)
Columbia, S.C. (Irmo HS/Missouri)
Cedartown, Ga. (Cedartown HS)
Leesburg, Ga. (Lee County HS)
Mansfield, Texas (Mansfield Legacy HS)
Bixby, Okla. (Bixby HS)
Cincinnati, Ohio (Winton Woods HS/Maryland)
Suwanee, Ga. (North Gwinnett HS/USF)
Frisco, Texas (Lone Star HS)
Kennesaw, Ga. (North Cobb HS)
Wilmington, N.C. (Laney HS/Baylor)
DeSoto, Texas (DeSoto HS)
Locust Grove, Ga. (Eagles Landing Christian)
Oklahoma City, Okla. (John Marshall HS)
Dumas, Ark. (Dumas HS)
Jacksonville, Fla. (Riverside HS/Georgia)
Fayetteville, Ark. (Fayetteville HS)
Detroit, Mich. (West Bloomfield HS/BGSU)
Dallas, Texas (Highland Park HS)
Birmingham, Ala. (Pinson Valley HS)
Independence, Mo. (Truman HS/Butler CC)
Jonesboro, Ark. (Jonesboro HS)
Gardendale, Ala. (Gardendale HS)
Crowley, Texas (Crowley HS)
Oxford, Miss. (Oxford HS)
Grove, Okla. (Grove HS)
Brownsville, Tenn. (Haywood HS)
Big Sandy, Texas (Big Sandy HS)
Houston, Texas (Klein Forest HS)
Naples, Fla. (Naples HS)
Frisco, Texas (Hebron HS)
Ashdown, Ark. (Ashdown HS)
Clarendon, Ark. (Clarendon HS)
Houston, Texas (North Shore HS/TCU)
McKinney, Texas (McKinney HS)
Cordele, Ga. (Crisp County HS)
Arlington, Texas (Lamar HS)
Cincinnati, Ohio (Princeton HS/Cincinnati)
Moore, Okla. (Southmoore HS)
Houston, Texas (Dekaney HS/North Texas)
Alpharetta, Ga. (King's Ridge Christian) Andover, Kan. (Andover HS/Hutchinson CC)
Melbourne, Australia (ProKick Australia)
Little Rock, Ark. (Joe T. Robinson HS)
Springdale, Ark. (Springdale HS)
Bixby, Okla. (Bixby HS)
Pine Bluff, Ark. (Mills HS)
Siloam Springs, Ark. (Siloam Springs HS)
Fayetteville, Ark. (Fayetteville HS)
Duncanville, Texas (Duncanville HS)
La Jolla, Calif. (La Jolla HS/Northern Colorado)
Little Rock, Ark. (Mills HS)
Miami, Fla. (Miami Palmetto HS/UT Martin)
Frisco, Texas (Frisco Independence HS)
Texarkana, Texas (Pleasant Grove HS/LSU)
Aledo, Texas (Aledo HS)
Harrison, Ark. (Harrison HS)

Kansas City, Mo. (Rockhurst HS/Coffeyvile CC)

Springdale, Ark. (Shiloh Christian Academy)

Bay Village, Ohio (Bay HS/Louisville)

NUMERICAL ROSTER

No.	Name	Pos.	Ht.	Wt.	CI.	Ехр	. Hometown (High School/Previous School)
47	Maddox Lassiter	TE	6-3	238	Fr.	HS	Warren, Ark. (Warren HS)
47	Braylon Watson	DB	6-2	201	R-Fr.	RS	Malvern, Ark. (Malvern HS)
48	Eli Stein	LS	6-3	231	So.	1L	Cambridge, Wisc. (Cambridge HS)
49	John Paul Pickens	DB	6-0	183	R-Fr.	RS	Jonesboro, Ark. (Jonesboro HS)
50	Cole Carson	0L	6-5	302	R-So.	SQ	Bogata, Texas (Rivercrest HS)
50	Eric Gregory	DL	6-4	318	R-Sr.	3L	Memphis, Tenn. (IMG Academy)
51	Devon Manuel	0L	6-9	310	R-So.	1L	Sunset, La. (Beau Chene HS)
52	Max Schmidly	LS	6-3	207	Fr.	HS	Charlotte, N.C. (Myers Park HS)
52	Donovan Whitten	LB	6-3	242	Fr.	HS	Arkadelphia, Ark. (Arkadelphia HS)
53	Ty'Kieast Crawford	0L	6-5	326	Sr.	2L	Carthage, Texas (Carthage HS/Charlotte)
54	Joey Su'a	0L	6-4	346	Fr.	HS	Bentonville, Ark. (Bentonville HS)
55	JJ Hollingsworth	DL	6-3	273	R-Fr.	RS	Greenland, Ark. (Greenland HS)
55	Beaux Limmer	0L	6-5	307	R-Sr.	3L	Tyler, Texas (Tyler Lee HS)
56	Amaury Wiggins	0L	6-3	310	R-So.	TR	Pensacola, Fla. (Pine Forrest HS/Coffeyville CC)
56	Zach Williams	DL	6-4	250	*Sr.	4L	Little Rock, Ark. (Joe T. Robinson HS)
57	Mason Schueck	LB	6-2	225	R-Fr.	RS	Little Rock, Ark. (Pulaski Academy)
58	Jashaud Stewart	DL	6-2	257	Sr.	3L	Jonesboro, Ark. (Jonesboro HS)
59	Eli Henderson	0L	6-4	290	R-Fr.	RS	Duncan, S.C. (Byrnes HS)
60	Luke Johnston	0L	6-5	231	Fr.	HS	Addison, Texas (Trinity Christian Academy)
62	Brady Latham	0L	6-5	312	R-Sr.	3L	Jenks, Okla. (Jenks HS)
63	Terry Wells	0L	6-5	310	R-So.	SQ	Parkin, Ark. (Wynne HS)
65	Aaron Smith	0L	6-6	289	Fr.	HS	Conway, Ark. (Conway HS)
66	Kai Hamilton	0L	6-4	299	R-Fr.	RS	Hope, Ark. (Hope HS)
67	Josh Street	0L	6-6	311	R-So.	1L	Bentonville, Ark. (Bentonville HS)
70	Paris Patterson	0L	6-6	350	Fr.	HS	East St. Louis, III. (East St. Louis HS)
71	Brock Burns	0L	6-4	272	R-Fr.	RS	Ozark, Ark. (Ozark HS)
72	Andrew Chamblee	0L	6-6	304	R-Fr.	RS	Maumelle, Ark. (Maumelle HS)
73	Brooks Edmonson	OL	6-4	315	R-Fr.	RS	Bryant, Ark. (Bryant HS)
74	Luke Brown	OL	6-6	313	Fr.	HS	Paris, Tenn. (Paris HS)
75	Patrick Kutas	0L	6-5	313	So.	1L	Memphis, Tenn. (Christian Brothers HS)
76	E'Marion Harris	0L	6-7	292	R-Fr.	RS	Little Rock, Ark. (Joe T. Robinson HS)
78	Joshua Braun	0L	6-6	348	R-Jr.	TR	Live Oak, Fla. (Suwanee HS/Florida)
79	Tommy Varhall	0L	6-8	345	R-So.	TR	Overland Park, Kan. (IMG Academy/Maryland)
80	Shamar Easter	TE	6-5	223	Fr.	HS	Ashdown, Ark. (Ashdown HS)
82	Kaylon Morris	WR	6-2	187	Fr.	HS	Fayetteville, Ark. (Fayetteville HS)
83	Dazmin James	WR	6-2	186	Fr.	HS	Clayton, N.C. (Clayton HS)
84	Marlon Crockett	WR	6-4	211	R-So.	TR	Searcy, Ark. (Cabot HS/Memphis)
85	Jace Petty	WR	5-8	170	R-Fr.	HS	Frisco, Texas (Frisco Independence HS)
86	Kalil Girault	WR	6-0	187	R-So.	SQ	Haslet, Texas (Eaton HS)
87	Kamron Bibby	WR	6-2	183	R-Fr.	RS	El Dorado, Ark. (El Dorado HS)
88	Davion Dozier	WR	6-4	205	Fr.	HS	Moody, Ala. (Moody HS)
89	Nathan Bax	TE	6-4	250	*R-Sr.	3L	Jefferson City, Mo. (Helias Catholic HS/III. St.)
90	Vito Calvaruso	K	6-3	200	Sr.	2L	Jefferson City, Mo. (Helias Catholic HS/Wisconsin)
90	Marcus Miller	DL	6-5	296	R-Sr.	3L	Warren, Ark. (Warren HS)
93	Keivie Rose	DL	6-3	303	R-Sr.	TR	Henderson, Texas (Henderson HS/La. Tech)
94	Jon Hill	DL	6-5	248	R-So.	SQ	Dumas, Ark. (Dumas HS)
95	lan Geffrard	DL	6-5	394	Fr.	HS	Mableton, Ga. (Whitefield Academy)
97	Quincy Rhodes Jr.	DL	6-6	289	Fr.	HS	North Little Rock, Ark. (N. Little Rock HS)
99	Kaleb James	DL	6-4	276	Fr.	HS	Mansfield, Texas (Mansfield HS)

Roster by Class: Senior - 28 | Junior - 16 | Sophomore - 24 | Freshman - 55

FOOTBALL STAFF

Quality Control/Analyst

Jacob Tepp | Video.....

Coaching Staff	
Sam Pittman Head Coach	4th Season
Jimmy Smith Associate HC/Running Backs.	4th Season
Scott Fountain Asst. HC/Special Teams Coord.	4th Season
Kenny Guiton Interim Offensive Coord./QBs	3rd Season
Travis Williams Defensive Coordinator	1st Season
Marcus Woodson Co-Defensive Coordinator	1st Season
Deke Adams Defensive Line	2nd Season
Cody Kennedy Offensive Line	3rd Season
Derek Kief Interim Wide Receivers	1st Season
Morgan Turner Tight Ends	1st Season
Deron Wilson Secondary	1st Season
Graduate Assistants	
Branson Davis Defense	1st Season
Trey Fitch Operations	1st Season
HT Fountain Special Teams	1st Season
Tyrone Hopper Defense	1st Season
Will Kennedy Offense	2nd Season

Sean Fogarty Offense	2nd Season
Kelvin Green Defense	2nd Season
Dan Sabock Special Teams	1st Season
Nick Mathews Defense	2nd Season
Jake Trump Defense	4th Season
De'Vion Warren Offense	2nd Season
Support Staff	
Patrick Doherty Football Chief of Staff	4th Season
Amanda Gilpin Football Operations	4th Season
Ben Sowders Strength & Conditioning	1st Season
Dave Polanski Athletic Training	6th Season
Dalton Withrow Equipment	3rd Season
Brian Overton Player Personnel	2nd Season
Danny Wheeler Player Development	3rd Season

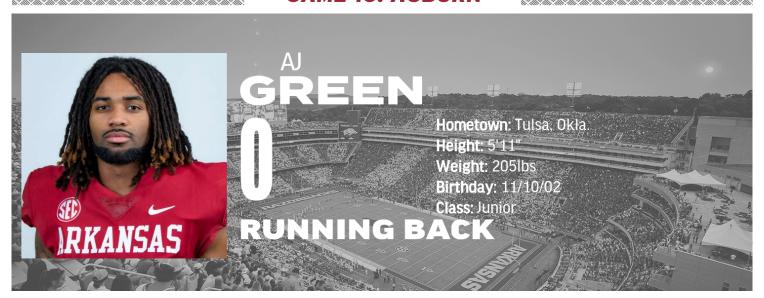
..3rd Season

ALPHABETICAL ROSTER

No.	Name	Pos.
39	Aidan McCowan	
2	Dwight McGlothern	
18	TJ Metcalf	
90	Marcus Miller	
6	John Morgan III	
82	Kaylon Morris	
30	Ashton Ngo	
70	Paris Patterson	0L
27	Chris Paul Jr	LB
85	Jace Petty	WR
32	Landon Phipps	DB
49	John Paul Pickens	DB
38	Anton Pierce	DB
35	Mani Powell	LB
18	Chris Rhodes	
97	Quincy Rhodes Jr.	DL
93	Keivie Rose	DL
5	Raheim Sanders	RB
20	Alex Sanford	LB
16	Isaiah Sategna	WR
57	Mason Schueck	
52	Max Schmidly	
34	Jabrae Shaw	
44	Francis Sherman	
15	Jaheim Singletary	
3	Malachi Singleton	
65	Aaron Smith	
31	Courtney Snelling	
22	Brad Spence	
48	Eli Stein	
14	Bryce Stephens	
58	Jashaud Stewart	
25	Kee'yon Stewart	
67	Josh Street	
54 34	Joey Su'a	
34 4	Hunter Talley	
4 28	Isaac TeSlaa	
20 41	Jaheim Thomas	
41 79	Kyle Thompson Tommy Varhall	
13	Alfahiym Walcott	
8	Ty Washington	
o 47	Braylon Watson	
63	Terry Wells	
52	1	
56	Donovan Whitten Amaury Wiggins	
56	Zach Williams	
13	Jaedon Wilson	
19	Dallas Young	
17	Danies Tourig	

PRONUNCIATIONS

Isaiah Augustave	ah-guh-stov
Jezreel Bachert	
Taurean Carter	tore-ee-an
Andrew Chamblee	cham-blee
Malik Chavis	ma-leek chav-iss
Ty'Kieast Crawford	ty-KEAST
Nico Davillier	
E'Marion Harris	eh-mary-0N
lan Geffrard	jeff-rard
Kalil Girault	juh-rault
Dylan Hasz	
Luke Hasz	
Trajan Jeffcoat	tray-JON
Lorando Johnson	
Patrick Kutas	koo-tas
Sam Mbake	bah-KAY
Ashton Ngo	no
Mani Powell	
Keivie Rose	
Isaiah Sategna	
Jashaud Stewart	
Isaac TeSlaa	
Alfahiym Walcott	al-fuh-heem



2023 (JUNIOR): Rushed four times for 22 yards (5.5 yards per carry) in season opening win vs. Western Carolina ... Made first career start in game two vs. Kent State, rushing 15 times for a team-leading 82 yards (5.5 yards per carry) on the ground ... Logged first career game with multiple rushing touchdowns after recording a career high two scores on the ground vs. BYU ... Finished with nine carries for 86 yards (9.6 ypc) against the Cougars ... Had a career-long 55-yard rushing touchdown vs. BYU ... First Razorback player to rush for two touchdowns and record a tackle in the same game since RB Broderick Green accomplished the feat against Eastern Michigan in 2009 ... Had six carries for 44 yards at Alabama ... Carried the ball four times for 13 yards vs. Mississippi State ... Rushed 10 times for 34 yards at Florida ... Hauled in his second career receiving touchdown in win against Florida.

2022 (SOPHOMORE): Played in all 13 games, rushing for a career-best 414 yards on 87 carries with three touchdowns while adding six catches for 75 yards and eight kick returns for 127 yards ... Ran for 18 yards and one kick return for 16 yards in season-opening win over Cincinnati (Sept. 3) ... Carried nine times for 43 yards and his first touchdown of the season in win over South Carolina (Sept. 10) ... Returned a kick 34 yards, his longest of the season, in victory vs. Missouri State (Sept. 17) ... Gained 36 yards on nine carries against Texas A&M (Sept. 24) ... Scored his second TD of the year as part of an 18-yard, five carry game vs. Alabama (Oct. 1) ... Ran for 14 yards on six carries at Mississippi State (Oct. 8) ... Produced 51 rushing yards on 11 carries and 45 yards on a pair of receptions in win at BYU (Oct. 15) ... Carried the ball 10 times for 25 yards in victory at Auburn (Oct. 29) ... Gained 56 yards on six carries and 41 yards on three kick returns vs. Liberty (Nov. 5) ... Ran for 31 yards on seven carries vs. LSU (Nov. 12) ... Had 16 yards on five carries in win over Ole Miss (Nov. 19) ... Notched his first career 100-yard game in AutoZone Liberty Bowl win over Kansas (Dec. 28), running for 101 yards and a touchdown – a 20-yard run - on 13 carries to go with four catches for 30 yards.

2021 (FRESHMAN): Appeared in 12 games ... Totaled 227 yards and one touchdown on 47 rushing attempts, averaging 4.8 yards per carry ... Hauled in seven passes for 84 yards and a touchdown, averaging 12.0 yards per catch ... Recorded at least one reception in five games ... Accumulated 458 all-purpose yards during his freshman campaign ... Made his collegiate debut against Texas (Sept. 11), rushing for a career-high 67 yards and a touchdown on seven attempts ... Logged 37 yards on seven carries and caught two passes for 18 yards against Georgia Southern (Sept. 18) Had a career-long 48-yard reception, which resulted in his first collegiate receiving touchdown, against Texas A&M (Sept. 25) ... Averaged 4.7 yards per carry on six attempts at Georgia (Oct. 2) ... Rushed three times for 16 yards against Ole Miss (Oct. 9) ... Totaled 12 yards on four rushing attempts against Auburn (Oct. 16) ... Recorded a career-high nine rushing attempts for 36 yards, including a 29-yard scamper, against UAPB (Oct. 23) ... Tied career high in receptions with two at Alabama (Nov. 20) ... Totaled 26 yards on the ground, including a 17-yard run, on four attempts against Penn State (Jan. 1) in the Outback Bowl.

HIGH SCHOOL: Rated a four-star prospect by 247Sports and ESPN and a three-star prospect by Rivals ... Rated the No. 2 player in Oklahoma by 247Sports and No. 3 player in the state by ESPN ... Listed as an athlete by recruiting services ... Slotted in ESPN's Top 300 at No. 188 ... Played running back and cornerback for head coach Kirk Fridrich at Oklahoma power Union High School ... Named 6AI-2's co-MVP ... MaxPreps Preseason Oklahoma all-state ... His senior year rushed for 1,325 yards (7.8 ypc) and 19 touchdowns, leading Union to a state semifinal appearance ... During his senior season, ran for 808 yards and averaged 12.1 yards per carry over a five-game winning streak ... Scored five first half touchdowns (3 rushing, 2 receiving) in a win over Enid

High School ... As a junior, rushed for 939 yards and nine touchdowns despite battling injuries ... Also competed in track and field, recording a wind-aided 10.38 time in the 100m dash at the Class 6A state meet as a freshman ... CHOSE ARKANSAS OVER: Oklahoma, Oklahoma State, LSU, Baylor, South Carolina, Texas Tech and others.

PERSONAL: Born Oct. 23, 2002.

	Regular Season Rushing/Receiving Statistics												
	RUSHING RECEIVING												
DATE	TEAM	GP	GS	NO.	YDS.	AVG.	LG	TD	NO.	YDS.	AVG.	LG	TD
2021	Arkansas	12	0	47	227	4.8	30	1	7	84	12.0	48	1
2022	Arkansas	13	0	87	414	4.8	35	3	6	75	12.5	30	0
2023	Arkansas	8	4	52	286	5.5	55	2	5	14	2.8	8	1
Totals		33	4	186	927	5.0	55	6	18	173	9.6	48	2

	Regular Season Return Statistics												
	KICKOFF RETURNS PUNT RETURNS												
DATE	TEAM	RET.	YDS.	AVG.	LG	TD	NO.	FC	YDS.	AVG.	LG	TD	
2021	Arkansas	0	147	0.0	31	0	0	0	0	0.0	0	0	
2022	Arkansas	0	127	0.0	34	0	0	0	0	0.0	0	0	
2023	Arkansas	0	0	0.0	0	0	0	0	0	0.0	0	0	
Totals		0	274	0.0	34	0	0	0	0	0.0	0	0	

SINGLE-GAME HIGHS: RUSHING/RECEIVING

Kickoff Return Yards 60 at Ole Miss, Oct 09, 2021

44 at LSU, Nov 13, 2021

41 vs. Liberty, Nov 05, 2022

31 vs. Auburn, Oct 16, 2021

34 vs. Missouri St., Sep 17, 2022

Rush Attempts 15 vs. Kent St., Sep 09, 2023 Receiving Yards 48 vs. Texas A&M, Sep 25, 2021 11 at BYU, Oct 15, 2022 45 at BYU, Oct 15, 2022 10 at Auburn, Oct 29, 2022 20 vs. Ga. Southern, Sep 18, 2021 9 vs. BYU, Sep 16, 2023 10 at Alabama, Nov 20, 2021 9 at Texas A&M, Sep 24, 2022 9 vs. Texas, Sep 11, 2021 Receiving TDs ...2 more at 9. 1 vs. Texas A&M, Sep 25, 2021 **Rushing Yards** 86 vs. BYU, Sep 16, 2023 All-Purpose Yards 97 vs. Liberty, Nov 05, 2022 82 vs. Kent St., Sep 09, 2023 96 at BYU, Oct 15, 2022 67 vs. Texas, Sep 11, 2021 93 vs. BYU, Sep 16, 2023 89 vs. Kent St., Sep 09, 2023 56 vs. Liberty, Nov 05, 2022 51 at BYU, Oct 15, 2022 76 at Ole Miss, Oct 09, 2021 Rushing Average 9.6 vs. Texas, Sep 11, 2021 ...1 more at 76.

9.6 vs. BYU, Sep 16, 2023 5.5 vs. Kent St., Sep 09, 2023 5.3 vs. Ga. Southern, Sep 18, 2021 4.8 vs. South Carolina, Sep 10, 2022

Rushing TDs 2 vs. BYU, Sep 16, 2023

> 1 vs. Alabama, Oct 01, 2022 1 vs. South Carolina, Sep 10, 2022

1 vs. Texas, Sep 11, 2021

Receptions 2 at BYU, Oct 15, 2022

> 2 at Alabama, Nov 20, 2021 2 vs. Ga. Southern, Sep 18, 2021 1 at Alabama, Oct 13, 2023

...6 more at 1.

		2023 Game-By-Game Regular Season STATISTICS (Arkansas) RUSHING RECEIVING												
DATE	OPPONENT	P/S	NO.	YDS.	AVG.	LG	TD	NO.	YDS.	AVG.	LG	TD	W/L	SCORE
09/02	Western Caro.	Р	4	22	5.5	9	0	0	0	0.0	0	0	W	56-13
09/09	Kent St.	S	15	82	5.5	23	0	1	7	7.0	7	0	W	28-6
09/16	BYU	S	9	86	9.6	55	2	1	7	7.0	7	0	L	31-38
09/23	at LSU	S	3	0	0.0	0	0	0	0	0.0	0	0	L	31-34
09/29	at Texas A&M	Р	1	5	5.0	5	0	0	0	0.0	0	0	L	22-34
10/06	at Ole Miss	Р	0	0	0.0	0	0	1	-3	-3.0	0	0	L	20-27
10/13	at Alabama	Р	6	44	7.3	19	0	1	-5	-5.0	0	0	L	21-24
10/20	Mississippi St.					DI	D NOT	PLAY					L	3-7
11/03	at Florida	S	10	34	3.4	9	0	1	8	8.0	8	1	W	39-36+
2023 t		8-4	48	273	5.7	55	2	5	14	2.8	8	1	3-6	

^{+ -} Overtime



2023 Manning Award Watch List

2023 Davey O'Brien Award Watch List

2023 Maxwell Award Watch List

2023 Preseason First-Team All-SEC (Athlon)

2023 Preseason Second-Team All-SEC (Media, Phil Steele)

2022 AutoZone Liberty Bowl MVP

2022 Outback Bowl MVP

Davey O'Brien Award Great 8 (Sept. 27 & Oct. 11, 2021)

2020 Fall SEC Academic Honor Roll

2023 (REDSHIRT SENIOR): Finished 18-for-23 with 246 yards and three passing touchdowns along with one rushing score in season opening win vs. Western Carolina ... Completed his first 12 passes vs. Western Carolina, making him the first Razorback quarterback to complete their first 12 passes of a game since QB Brandon Allen went 14-for-14 to start against Texas A&M in 2015 ... He finished by completing 13-of-19 passes for 136 yards and two scores vs. the Golden Flashes ... Finished 24-35-1-with 247 passing yards and a passing touchdown vs. BYU ... Completed 21 of 31 passing attempts for a season-high 289 yards and three touchdowns at LSU ... Posted his 10th career game with at least three passing touchdowns at LSU ... Finished 9-for-17 with 132 yards through the air and a passing touchdown vs. Texas A&M ... Went 25-39-2 for 250 yards and two passing touchdowns vs. Ole Miss 21 career games with multiple passing touchdowns ... Completed 14 of 24 passes for 150 yards and two scores at Alabama ... Had 19 completions for 97 yards and carried the ball 16 times for 38 yards vs. Mississippi State ... Jefferson's 64 career passing touchdowns match QB Brandon Allen (64) for the most by a Razorback quarterback ... Completed 20-of-31 passes for 255 yards and two touchdowns vs. Florida ... Added 17 carries for 92 yards and a score on the ground against the Gators ... Has now thrown and rushed for a touchdown in a game 12 times in his career.

2022 (REDSHIRT JUNIOR): Posted another career year despite missing a pair of games due to injury as he continues his ascent up numerous all-time lists at Arkansas, starting 11 of the team's 13 games to enter the season with 26 career starts ... Passed for 2,648 yards and 24 touchdowns with five interceptions, completing 204-of-300 passes to go with 640 yards rushing and nine touchdowns on 158 carries ... Completed 68.0% of his passes, surpassing his 2021 percentage (67.3%) for second all-time at Arkansas ... Passed for at least one touchdown in each of his 11 starts, including multiple TDs in eight games with a career-high five at BYU (Oct. 16) ... Ran for a touchdown in each of the first games of the season and added a pair of two TD games on the ground against Auburn (Oct. 29) and Kansas (Dec. 28) ... Sits inside Arkansas' all-time Top 10 in completions (436 – 7th), yards (5,816 – 7th), touchdown passes (48 – 6th), 300-yard passing games (5 – 3rd), total plays (1,028 – 6th), total yards (7,245 – 5th) and touchdown responsibility (67 – 4th) ... Led team to season-opening win over Cincinnati (Sept. 3) going 18-for-26 for 223 yards and three scores to go with 62 yards rushing and another score ... Went an efficient 18-for-21 for 162 yards and a score through the air in victory vs. South Carolina (Sept. 10) with an additional score on the ground with 67 yards rushing ... Passed for a career-high 385 yards on 19-of-31 passing in win over Missouri State (Sept. 17) with a touchdown pass and one rushing TD with 40 yards on nine carries ... Topped 100 yards rushing for the first time with 105 on 18 carries vs. Texas A&M (Sept. 24), passing for two touchdowns and 171 yards on 12-of-19 ... Tossed one TD on 13-of-24 for 155 yards vs. Alabama (Oct. 1) ... Set

ARKANSASRAZORBACKS.COM

career-bests with five touchdown passes, 29 completions and 40 attempts with his fifth career 300-yard game going for 367 yards ... Five TD passes equaled third-most in a single game in school history and most since Brandon Allen's school record seven in 2015 ... Ran for a pair of scores and passed for a third in victory at Auburn going 16-for-24 with 234 yards passing and 45 yards rushing on 10 carries ... Played hurt vs. Liberty (Nov. 5) going 23-for-37 for 234 yards with one touchdown and a career-high two interceptions ... Threw three touchdown passes in win over Ole Miss (Nov. 19) and ran for 47 yards, passed for 168 yards on 17-of-22 ... Recorded his third straight game with 2+ touchdown passes with two at Missouri (Nov. 25), going 20-for-27 for 212 yards with 38 yards rushing and a touchdown ... Named AutoZone Liberty Bowl MVP after accounting for four total touchdowns (two rushing, two passing) and 417 total yards, including a career-high 130 yards rushing ... Passed for 287 yards on 19-of-29 on his way to earning his second straight bowl game MVP and leading Arkansas to their second consecutive bowl victory.

2021 (REDSHIRT SOPHOMORE): Started all 13 games at quarterback, completing 198-of-294 (67.3%) passes for 2,676 yards and 21 touchdowns ... Rushed for a team-leading 664 yards on 146 carries (4.5 ypc) with six scores on the ground ... His 2,676 passing yards rank ninth most in a single season in program history ... Wrote his name in the Arkansas record book in numerous places: season completions (198 - 8th), game completion percentage minimum 20 passes (.826 - 3rd), season completion percentage (.673 – 2nd), season passing yards (2,676 – 7th), game touchdown passes (4 – T8th), season TD passes (21 – 7th) ... Finished the year third in the SEC in average yards per completion (13.5) and in yards per pass attempt (9.1), ranking fourth in the league and 10th among all FBS quarterbacks in passing efficiency (164.7) ... Also ranked fourth in the league in completion percentage (67.3%), the second-best mark in a single season in Arkansas history ... Owns the highest single-season completion percentage in school history when attempting at least 250 passes ... Finished sixth in the SEC in total offense, generating 256.9 total yards of offense per game ... Finished the season as one of five FBS quarterbacks to total 20 or more touchdown passes with four or fewer interceptions ... One of eight FBS quarterbacks with 2,500+ passing yards, 20+ passing touchdowns, 500+ rushing yards and 5+ rushing scores on the season ... Totaled three games with 300+ passing yards and at least three touchdown passes, becoming the first Arkansas signal-caller to do so since Brandon Allen in 2015 ... His three 300+ yard passing games were the most for an Arkansas QB since Austin Allen produced four in 2016 ... First Razorback guarterback to have multiple games with at least two rushing touchdowns in the same season since 1997 ... Threw only four interceptions on the year and completed 171 consecutive passes without an interception, the second-longest streak in program history ... Totaled 89 yards on the ground with two rushing touchdowns in the season opener against Rice (Sept. 4), also threw for 128 yards and a touchdown on 12-of-21 (57.1%) passing ... First Arkansas player to run for at least two touchdowns and throw for a touchdown in a game since Rawleigh Williams did so against Mississippi State in 2014 ... Broke out for a career-high 366 passing yards and three touchdowns on 13 completions against Georgia Southern (Sept. 18), becoming only the fifth FBS quarterback since 2000 to throw for over 365 yards on 13 or fewer completions ... Hooked up with WR Treylon Burks for a 91-yard touchdown against Georgia Southern, the second longest touchdown pass in school history ... Completed 25-of-35 (71.4%) passes for 336 yards and three touchdowns while rushing for 85 yards and three scores in an epic performance at Ole Miss (Oct. 9) accounting for six touchdowns (3 passing, 3 rushing), the second most in program history ... Became one of only six SEC signal-callers since 2000 to have thrown for 3+ touchdowns and rushed for 3+ scores in a game, joining Texas A&M QB Johnny Manziel, Mississippi State QB Dak Prescott, Ole Miss QB Chad Kelly, LSU QB Joe Burrow and Ole Miss QB Matt Corral ... Threw for a career-best four touchdowns against UAPB (Oct. 23), completing a career-high 82.6% of his passes (19-of-23), the third-highest single-game completion percentage in school history (minimum of 20 attempts), for 191 yards and a touchdown against Mississippi State (Nov. 6) ... Connected on 14-of-19 (73.7%) passes for 98 yards against Penn State (Jan. 1) in the Outback Bowl with a careerbest 110 yards rushing and a touchdown on 20 carries, becoming the first Arkansas guarterback to rush for over 100 yards in a game since Matt Jones totaled 126 yards on the ground against Ole Miss in 2004 ... Earned Outback Bowl MVP honors for his performance, leading Arkansas to its first bowl game win since the 2016 Liberty Bowl and its first New Year's Day bowl game win since the 2000 Cotton Bowl ... Helped power the Razorbacks to a nine-win season, their most wins in a year since 2011 (10

2020 (REDSHIRT FRESHMAN): Played in five games, making one start ... Completed 20-of-41 (48.8%) passes for 295 yards and three touchdowns ... Rushed 28 times for 67 yards (2.4 ypc) and scored two touchdowns ... Saw first action of the season in the second half of the season opener against Georgia (Sept. 26), playing nine snaps and completing 1-of-2 passes for three yards and rushing for 16 yards ... Played two snaps at Mississippi State (Oct. 3) rushing twice ... Scored first rushing touchdown of the season on a 12-yard run in the fourth quarter at Florida (Nov. 14), seeing action in nine snaps ... Made his first start of the year and set multiple career marks, completing 18-of-33 passes for 274 yards with three touchdowns and also ran 13 times for 32 yards and a touchdown at Missouri (Dec. 5) ... Completed his first career touchdown pass in the first quarter, a 2-yard completion to tight end Blake Kern ... Hooked up with wide receiver Treylon Burks for a 68-yard touchdown pass, the longest

throw of his career ... Registered the most passing yards by a Razorback freshman quarterback since 2008 ... Became the first Arkansas quarterback since 2010 to throw for at least 270 yards and three touchdowns while also rushing for a score ... First Razorback quarterback to throw for two or more touchdowns and rush for a score in SEC play since 2017 ... Engineered an offense that posted 566 total yards, Arkansas' highest total since 2016 ... Played a career-high 87 snaps ... Played 21 snaps coming off the bench in the season finale against Alabama (Dec. 12), completing 1-of-6 passes for 18 yards and rushing six times for 11 yards ... According to Pro Football Focus, played 128 snaps and received a 57.1 passing grade.

2019 (FRESHMAN): Played in three games, starting one, as a true freshman for the Razorbacks in 2019 ... Appeared in games against Mississippi State (Nov. 2) and Western Kentucky (Nov. 9), before making his first collegiate start at LSU on Nov. 23 ... Made his debut against the Bulldogs and immediately made his presence known, rushing for 21 yards on his first snap ... After a 32-yard pass to Treylon Burks, Jefferson completed his first collegiate drive (four plays, 75 yards) with a five-yard touchdown run ... Saw 40 snaps against WKU, throwing for 60 yards on 6-of-15 passing, while rushing for 32 yards on 16 carries, scoring on a two-yard run ... Started against the top-ranked Tigers, going 7-of-14 for 105 yards passing in Baton Rouge ... First 100-yard passing game by an Arkansas QB since Oct. 19 against Auburn.

HIGH SCHOOL: Four-star prospect by Rivals, 247Sports and ESPN ... Rated as the fourth-ranked dual-threat quarterback in the country by 247Sports ... Slotted as the 12th overall player in the state of Mississippi by Rivals ... Placed in the Rivals Top 250 at No. 248 ... Four-year varsity letterwinner in football and basketball at North Panola High School in Sardis, Mississippi ... Helped the Cougars to the Mississippi state 3A semifinals, finishing the 2018 campaign with a 12-2 overall record ... Racked up 3,180 yards through the air on 166 of 275 passing in 14 games for a .604 completion percentage ... Averaged 227.1 yards per game, 19.2 per reception, with 37 passing touchdowns ... Second on the team in rushing by 40 yards, carrying the ball 115 times for 916 yards and seven touchdowns ... Played in the 2018 Alabama vs. Mississippi All-Star Game on Dec. 17 and set to play for USA Football in the 2019 International Bowl ... Back-to-back years throwing for 3,000+ yards, also doing so in 2017 ... Totaled 3,028 yards on 150 of 236 passing as the starting QB for the Cougars as a junior ... Tossed 36 touchdowns and three interceptions for a .636 completion percentage, averaging 216.3 yards per game ... Had a career year on the ground, rushing for 1,325 yards on 139 carries, scoring eight times with six games over 100 yards rushing ... Dropped the state semifinal game, completing 2017 with a 13-1 mark ... Completed his high school career with 40 wins, 9,582 passing yards, 2,922 rushing yards and 143 total touchdowns, including 119 passing ... CHOSE ARKANSAS OVER: Georgia, Kentucky, Mississippi State, Missouri, Ole Miss, Texas A&M, Vanderbilt, Baylor and others.

PERSONAL: Kenneth Dewayne Jefferson Jr. ... Has two dogs: Apollo and GiGi ... Enjoys shopping, shoes and cars ... Born May 20, 2001 ... Son of Katorie and James Moore ... Has one sibling, Jakaelyn.

			Regu	ılar Seaso	on Compa	rison: Pass	ing - Aul	burn				
DATE OPP	W/L	GP/GS	С	ATT	YDS.	AVG.	TD	LG	INT	SK	SKYD	RTG
10/16/ Razorbacks 21 vs. Tigers	L	S	21	35	228	6.5	2	30	0	3	19	98.3
10/29/ Razorbacks 22 @ Tigers	W	S	16	24	234	9.8	1	56	0	3	18	112.2
Totals	1/1	2/2	37	59	462	7.8	3	56	0	6	37	

					Regular S	Season P	assing Sta	atistics						
DATE	TEAM	GP	GS	ATT.	CMP.	PCT.	YDS	AVG.	TD	INT.	LG	SK	LST	RATE
2019	Arkansas	3	1	31	14	45.2	197	6.4	0	1	38	5	45	52.8
2020	Arkansas	5	1	41	20	48.8	295	7.2	3	0	68	4	31	97.1
2021	Arkansas	13	13	294	198	67.3	2,676	9.1	21	4	91	27	161	114.3
2022	Arkansas	11	11	300	204	68.0	2,648	8.8	24	5	73	23	159	115.3
2023	Arkansas	8	8	250	163	65.2	1,802	7.2	16	8	65	36	243	94.5
Totals		40	34	916	599	65.4	7,618	8.3	64	18	91	95	639	106.3

ARKANSASRAZORBACKS.COM

				Regular Seaso	n Rushing Statistics	;		
DATE	TEAM	GP	GS	NO.	YDS.	AVG.	LG	TD
2019	Arkansas	3	1	30	58	1.9	21	2
2020	Arkansas	5	1	28	67	2.4	19	2
2021	Arkansas	13	13	146	664	4.5	49	6
2022	Arkansas	11	11	158	640	4.1	32	9
2023	Arkansas	8	8	129	292	2.3	25	2
Totals		40	34	491	1,721	3.5	49	21

					Regular	Seaso	on Pass	ing/Ru	ıshir	ig Sta	tistic	cs							
								PASSI	NG							RUS	HING		
DATE	TEAM	GP	GS	ATT.	CMP.	PCT.	YDS	AVG.	TD	INT.	LG	SK	LST	RATE	NO.	YDS.	AVG.	LG	TD
2019	Arkansas	3	1	31	14	45.2	197	6.4	0	1	38	5	45	52.8	30	58	1.9	21	2
2020	Arkansas	5	1	41	20	48.8	295	7.2	3	0	68	4	31	97.1	28	67	2.4	19	2
2021	Arkansas	13	13	294	198	67.3	2,676	9.1	21	4	91	27	161	114.3	146	664	4.5	49	6
2022	Arkansas	11	11	300	204	68.0	2,648	8.8	24	5	73	23	159	115.3	158	640	4.1	32	9
2023	Arkansas	8	8	250	163	65.2	1,802	7.2	16	8	65	36	243	94.5	129	292	2.3	25	2
Totals		40	34	916	599	65.4	7,618	8.3	64	18	91	95	639	106.3	491	1,721	3.5	49	21

	SINGLE-GAME HIG	SHS: QUARTERBACK	
Pass Completions	29 at BYU, Oct 15, 2022	Rush Attempts	20 vs. Penn St., Jan 01, 2022
	25 at Ole Miss, Oct 06, 2023		20 at Ole Miss, Oct 09, 2021
	25 at Ole Miss, Oct 09, 2021		19 vs. South Carolina, Sep 10, 2022
	24 vs. BYU, Sep 16, 2023		18 at Texas A&M, Sep 29, 2023
	23 vs. Liberty, Nov 05, 2022		18 at Texas A&M, Sep 24, 2022
Yards Passing	385 vs. Missouri St., Sep 17, 2022		2 more at 18.
	367 at BYU, Oct 15, 2022	Rushing Yards	110 vs. Penn St., Jan 01, 2022
	366 vs. Ga. Southern, Sep 18, 2021		105 at Texas A&M, Sep 24, 2022
	326 at Alabama, Nov 20, 2021		89 vs. Rice, Sep 04, 2021
	326 at Ole Miss, Oct 09, 2021		85 at Ole Miss, Oct 09, 2021
TD Passes	5 at BYU, Oct 15, 2022		73 vs. Texas, Sep 11, 2021
	4 vs. ArkPine Bluff, Oct 23, 2021	Rushing Average	9.9 vs. Rice, Sep 04, 2021
	3 at LSU, Sep 23, 2023		7.3 vs. Texas, Sep 11, 2021
	3 vs. Western Caro., Sep 02, 2023		6.3 vs. Texas A&M, Sep 25, 2021
	3 vs. Ole Miss, Nov 19, 2022		5.9 vs. Ole Miss, Nov 19, 2022
	4 more at 3.		5.8 at Texas A&M, Sep 24, 2022
Completion Percentag	ge 85.7 vs. South Carolina, Sep 10, 2022	Rushing TDs	3 at Ole Miss, Oct 09, 2021
	82.6 vs. Mississippi St., Nov 06, 2021		2 at Auburn, Oct 29, 2022
	78.9 vs. Missouri, Nov 26, 2021		2 vs. Rice, Sep 04, 2021
	78.3 vs. Western Caro., Sep 02, 2023		1 vs. Western Caro., Sep 02, 2023
	77.3 vs. Ole Miss, Nov 19, 2022		1 at Texas A&M, Sep 24, 2022
			4 more at 1.

		300-Y	ard Passing Games ((5): Regular Season		
DATE	TEAM	NO.	YDS.	`´ AVG.	LG	TD
09/18/21	GA. SOUTHERN	13	366	28.2	91	3
10/09/21	at Ole Miss	25	326	13.0	46	3
11/20/21	at Alabama	22	326	14.8	66	3
09/17/22	MISSOURI ST.	19	385	20.3	73	2
10/15/22	at BYU	29	367	12.7	39	5

			2	2023 G	ame-B	y-Gam	ie Reg	ular S	easo	n ST	ATIS	STICS (Ar	kansas	;)					
							PA	SSINC	;					F	RUSHI	ING			
DATE	OPPONENT	P/S	ATT	CMP	YDS	PCT	Y/A	Y/C	TD	INT	LG	SK/YD	RATE	ATT	YDS	LG	TD	W/L	SCORE
09/02	Western Caro.	S	23	18	246	78.3	10.7	13.7	3	0	65	1/13	150.8	5	11	17	1	W	56-13
09/09	Kent St.	S	19	13	136	68.4	7.2	10.5	2	0	36	2/15	39.6	13	48	18	0	W	28-6
09/16	BYU	S	35	24	247	68.6	7.1	10.3	1	1	30	4/19	79.2	13	21	19	0	L	31-38
09/23	at LSU	S	31	21	289	67.7	9.3	13.8	3	2	59	4/27	87.5	16	48	25	0	L	31-34
09/29	at Texas A&M	S	17	9	132	52.9	7.8	14.7	1	1	48	7/41	79.2	18	-3	10	0	L	22-34
10/06	at Ole Miss	S	39	25	250	64.1	6.4	10.0	2	2	34	5/33	39.6	17	11	16	0	L	20-27
10/13	at Alabama	S	24	14	150	58.3	6.3	10.7	2	0	25	4/38	79.2	14	26	23	0	L	21-24
10/20	Mississippi St.							D	ID N	OT P	PLAY							L	3-7
11/03	at Florida	S	31	20	255	64.5	8.2	12.8	2	1	48	5/21	74.2	17	92	25	1	W	39-36+
2023 to	otals	8-8	219	144	1,705	65.8	7.8	11.8	16	7	65	32/207	100.4	113	254	25	2	3-6	

^{+ -} Overtime



2023 (REDSHIRT JUNIOR): Made first start as a Razorback and finished with two solo stops, including a tackle for a loss of seven yards, in season opening win vs. Western Carolina ... Recorded a tackle for loss and PBU vs. Western Carolina ... Tallied one stop vs. BYU ... Totaled three stops at LSU ... Registered first career interception - a pick-six - vs. Texas A&M ... Part of a Razorback defense that has recorded three pick-sixes this season ... Also compiled two tackles vs. the Aggies ... Recorded five tackles at Ole Miss ... Had two stops at Alabama ... Racked up two tackles, including a tackle for a loss of one yard, vs. Mississippi State ... Dominated in win vs. Florida, recording five stops, including a career high 2.0 tackles for a loss of three yards, and a PBU.

At Baylor

2022 (REDSHIRT SOPHOMORE): Played and started in 12 games, only missing the Armed Forces Bowl vs. Air Force ... Totaled 16 tackles, including 1.5 tackles for a loss with one forced fumble and five pass breakups ... Had two tackles at No. 21 BYU (9/10) ... Forced a fumble at lowa State (9/24) ... Had two tackles, including half a tackle for loss, and two pass breakups vs. No. 7 Oklahoma State (10/1) ... Had a pass breakup and a tackle at West Virginia (10/13) ... Broke up a pass vs. Kansas (10/22) ... Had three tackles in a win at Oklahoma (11/5) ... Had four tackles and a pass breakup at No. 23 Texas (11/25) ... Transferred to Arkansas following the season and went through spring practice with the Razorbacks.

2021 (REDSHIRT FRESHMAN): Played in eight games with one start in the Sugar Bowl against Ole Miss ... Missed six games due to injury after appearing in the first two games and returned for the TCU game (11/6) making four tackles with 0.5 sacks ... Recorded his first career tackle at TCU (11/6) ... Collected a solo tackle at Kansas State (11/20) ... Was credited with the half sack of his career against Texas Tech ... Notched a solo tackle against Ole Miss in the Sugar Bowl (1/1).

2020 (FRESHMAN): Redshirted during his first season at Baylor.

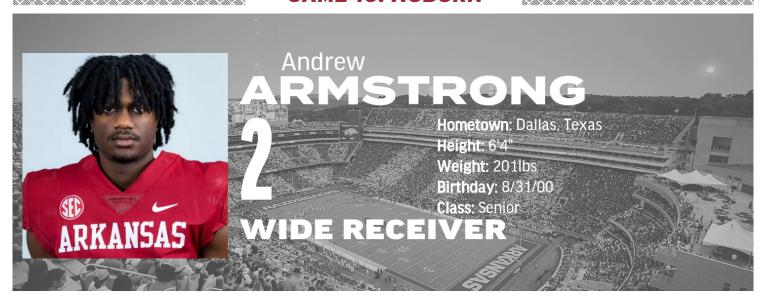
HIGH SCHOOL: Prepped at Lancaster High School for coach Chris Gilbert ... Led team to a 11-3 record in 2019 ... Top-ranked cornerback in the DFW area ... 2019 SportsDayHS First Team All-Area selection in 2019 after finishing his senior season with two interceptions and seven pass breakups ... Four-star prospect according to ESPN ... No. 252 nationally ... No. 41 in Texas ... No. 21 corner in the country ... 247 Sports rates as a four-star prospect ... No. 55 in Texas ... No. 28 corner nationally ... Rivals calls him a three-star recruit ... No. 52 in Texas ... Received a three-star ranking from Dave Campbell's Texas Football ... No. 58 in Texas ... Selected to DCTF 2019 Whataburger Super Team ... Dallas Morning-News ranked as No. 10 player overall in Metroplex ... Top ranked defensive back in Dallas-Forth Worth area ... Was named to the 2019 Preseason Texas All-State football team ... Named to the 2017 MaxPreps Sophomore All-America Second Team Defense ... Also competed in track & field ... Picked Baylor over 24 different schools, including Alabama, LSU, Texas A&M, TCU and Texas Tech.

PERSONAL: Son of Stacy Johnson ... Has one sister, Raina Delee ... Nickname is Snaxx.

						R	legul	ar Se	asoı	n Def	ensi	ve S	tatist	ics													
							TAC	CKLE	S			IN	ΓERC	EPT	101	IS	(0. F	UMI	В		5	ST		N	MIS	C
DATE	TEAM	GP	GS	ΤK	S	Α	TFL	YDS	SK	YDS	QH	NO	YDS	LG	TD	PD	FF	FR	TD	YDS	TK	S	A F	F F	R	S	Α
2021	Baylor	8	1	4	3	1	0	0	0.5	3.0	0	0	0	0	0	0	0	0	0	0	0	0	0	0	0	0	0
2022	Baylor	12	12	16	12	4	1	1	0.0	0.0	0	0	0	0	0	5	1	0	0	0	0	0	0	0	0	0	0
2023	Arkansas	8	8	23	15	8	4	4	1.0	2.0	0	1	20	20	1	3	0	0	0	0	0	0	0	0	0	0	0
Totals		28	21	43	30	13	5	6	1.5	5.0	0	1	20	20	1	8	1	0	0	0	0	0	0	0	0	0	0

	SINGLE-GAME H	IIGHS: DEFENSIVE	
Total Tackles	5 at Ole Miss, Oct 06, 2023	Forced Fumbles	1 at Iowa St., Sep 24, 2022
	3 at LSU, Sep 23, 2023	Tackles For Loss	1 vs. Mississippi St., Oct 20, 2023
	3 at Oklahoma, Nov 05, 2022		1 vs. Western Caro., Sep 02, 2023
	2 vs. Mississippi St., Oct 20, 2023		1 at Iowa St., Sep 24, 2022
	2 at Alabama, Oct 13, 2023	Interceptions	1 at Texas A&M, Sep 29, 2023
	5 more at 2.	Interception Return Yard	ds 20 at Texas A&M, Sep 29, 2023
Solo Tackles	4 at Ole Miss, Oct 06, 2023		
	2 at Alabama, Oct 13, 2023		
	2 vs. Western Caro., Sep 02, 2023		
	2 at Oklahoma, Nov 05, 2022		
	2 more at 2.		
Sacks	0.5 vs. Texas Tech, Nov 26, 2021		
Passes Defensed	2 vs. Oklahoma St., Oct 01, 2022		
	1 at Texas A&M, Sep 29, 2023		
	1 vs. Kent St., Sep 09, 2023		
	1 vs. Kansas, Oct 22, 2022		
	1 more at 1.		

				2	023 Ga	ame-l	By-Ga	ame	Regu	ılar	Seas	on (STA	TIS	TIC	S (٩rk	ansa	s)							
					TA	CKL	ES			IN	TERC	EPT	ION	IS	(). F	UM	IB		S			MI:	SC		
DATE	OPPONENT	P/S	TK	S	A SK	YDS	TFL	YDS	QH	NO	YDS	LG	TD	PD	FF	FR	TD	YDS	TK S	8 A	FF	FR	S	Α	W/L	SCORE
09/02	Western Caro.	S	2	2	0.00	0.0	1	1	0	0	0	0	0	0	0	0	0	0	0 (0 (0	0	0	0	W	56-13
09/09	Kent St.	S	1	0	1 0.0	0.0	0	0	0	0	0	0	0	1	0	0	0	0	0 (0 (0	0	0	0	W	28-6
09/16	BYU	S	1	0	1 0.0	0.0	0	0	0	0	0	0	0	0	0	0	0	0	0 (0 (0	0	0	0	L	31-38
09/23	at LSU	S	3	1	2 0.0	0.0	0	0	0	0	0	0	0	0	0	0	0	0	0 (0 (0	0	0	0	L	31-34
09/29	at Texas A&M	S	2	1	1 0.0	0.0	0	0	0	1	20	20	1	1	0	0	0	0	0 (0 0	0	0	0	0	L	22-34
10/06	at Ole Miss	S	5	4	1 0.0	0.0	0	0	0	0	0	0	0	0	0	0	0	0	0 (0 (0	0	0	0	L	20-27
10/13	at Alabama	S	2	2	0.0	0.0	0	0	0	0	0	0	0	0	0	0	0	0	0 (0 (0	0	0	0	L	21-24
10/20	Mississippi St.										DID	NOT	PL	ΑY											L	3-7
11/03	at Florida	S	5	4	1 1.0	2.0	2	2	0	0	0	0	0	1	0	0	0	0	0 (0 (0	0	0	0	W	39-36+
2023 to		8-8	21	14	7 1.0	2.0	3	3	0	1	20	20	1	3	0	0	0	0	0 (0 (0	0	0	0	3-6	



2023 (REDSHIRT SENIOR): Caught a team-high five passes for 78 yards and a touchdown in Arkansas' season opening win vs. Western Carolina ... Hauled in a team-high four receptions for 21 yards and two touchdowns against Kent State ... Has caught multiple touchdown receptions in a game six times in his career ... Caught a team-high nine passes for a team-high 98 yards vs. BYU ... Reeled in six receptions for 76 yards at LSU ... Has at least one reception in his last 25 games ... Tallied a team-leading three receptions for 78 yards and a touchdown vs. Texas A&M ... Caught a team-high eight passes for 86 yards at Ole Miss ... Led team in receptions (4) and receiving yards (48) at Alabama ... Had four receptions for 35 yards vs. Mississispipi State ... Compiled his first 100-yard receiving game as a Razorback in win vs. Florida ... Seven career 100-yard receiving games (six 100-yard receiving games at Texas A&M-Commerce) ... Finished with three receptions for 103 yards (34.3 ypc) against the Gators ... Second Razorback with a 100-yard receiving game this season, joining freshman TE Luke Hasz.

At Texas A&M-Commerce

2022 (REDSHIRT JUNIOR): Played in 11 games and caught a team-leading 62 passes for a team-high 1,020 yards (16.5 ypc) and a team-best 13 touchdowns ...Averaged 92.7 receiving yards per game ... Finished the season as TAMUC's first 1,000-yard receiver since 2014 ... Eclipsed the 100-yard receiving mark in six of the Lions' 11 games ... Caught a touchdown in seven of 11 games, recording multiple touchdown receptions in four games ... Recorded at least three receptions in all 11 games ... Had three catches for 134 yards and a career-best three touchdowns against Lincoln (Calif.) (Sept. 1) ... Logged six receptions for 95 yards and a score at Tennessee Tech (Sept. 10) ... Posted seven catches for 104 yards at Sam Houston (Sept. 17) ... Matched his career best with three touchdowns on four receptions for 119 yards against North American (Sept. 24) ... Hauled in eight passes for a career-high 153 yards and a pair of touchdowns at No. 20/19 Southeastern Louisiana (Oct. 8) ... Turned in his third straight game with multiple receiving touchdowns at McNeese (Oct. 15), catching a career-best nine balls for 113 yards and two scores ... Had 102 receiving yards and a touchdown on six catches against Houston Christian (Oct. 22) ... Six catches for 42 yards against No. 9/8 UIW (Oct. 29) ... Posted four receptions for 83 yards and a touchdown against Northwestern State (Nov. 5) ... Tallied five catches for 38 yards at Nicholls (Nov. 12) ... Caught four passes for 37 yards in the season finale against Tennessee State (Nov. 19) ... Transferred to Arkansas following the season and participated in spring practice.

2021 (REDSHIRT SOPHOMORE): Played in 10 games ... Recorded 15 receptions for 297 yards (19.8 ypc) and three touchdowns ... First career reception came at No. 12 CSU Pueblo (Sept. 2) ... Caught one pass for a 74-yard touchdown against Western New Mexico (Oct. 16) ... Grabbed a season-high four catches for 36 yards at West Texas A&M (Oct. 23) ... Logged his first career multi-score game against UT-Permian Basin (Oct. 30), matching his season high with four catches for a season-best 81 yards and a pair of touchdowns.

2020 (REDSHIRT FRESHMAN): No season due to the COVID-19 pandemic.

2019 (FRESHMAN): Redshirt season ... Did not appear in any games.

HIGH SCHOOL: Two-year letter winner in football at Bishop Dunne High School ... Recorded 30 catches for 450 yards and seven touchdowns in his career... Was named Honorable Mention All-District ... National Honor Society member.

PERSONAL: Son of Kaprisha and Arthur Armstrong ... Has four siblings, Adonis Armstrong, Mark'll Walker, Arthur Armstrong Jr. and Ariel Peterson ... Birthdate: Oct. 31, 2000.

				Regul	ar Season I	Rushing/R	eceiving	Statisti	cs				
					RECI	EIVING				RU	SHING		
DATE	TEAM	GP	GS	NO.	YDS.	AVG.	LG	TD	NO.	YDS.	AVG.	LG	TD
2021	Tex. A&M- Commerce	10	3	15	297	19.8	74	3	0	0	0.0	0	0
2022	Tex. A&M- Commerce	11	11	62	1,020	16.5	96	13	0	0	0.0	0	0
2023	Arkansas	8	8	46	623	13.5	48	4	0	0	0.0	0	0
Totals		29	22	123	1,940	15.8	96	20	0	0	0.0	0	0

				Regular	Season	Return St	atistics					
			KICKOFF	RETURNS					PUNT RETU	JRNS		
DATE	TEAM	RET.	YDS.	AVG.	LG	TD	NO.	FC	YDS.	AVG.	LG	TD
2021	Tex. A&M- Commerce	0	0	0.0	0	0	0	0	0	0.0	0	0
2022	Tex. A&M- Commerce	0	18	0.0	18	0	0	0	0	0.0	0	0
2023	Arkansas	0	0	0.0	0	0	0	0	0	0.0	0	0
Totals		0	18	0.0	18	0	0	0	0	0.0	0	0

	SINGLE-GAME H	HIGHS: RECEIVING	
Receptions	9 vs. BYU, Sep 16, 2023	Receiving TDs	3 vs. North American, Sep 24, 2022
	9 at McNeese, Oct 15, 2022		3 vs. Lincoln (CA), Sep 01, 2022
	8 at Ole Miss, Oct 06, 2023		2 vs. Kent St., Sep 09, 2023
	8 at Southeastern La., Oct 08, 2022		2 at McNeese, Oct 15, 2022
	7 at Sam Houston, Sep 17, 2022		2 more at 2.
Receiving Yards	153 at Southeastern La., Oct 08, 2022	All-Purpose Yards	153 at Southeastern La., Oct 08, 2022
	134 vs. Lincoln (CA), Sep 01, 2022		134 vs. Lincoln (CA), Sep 01, 2022
	119 vs. North American, Sep 24, 2022		119 vs. North American, Sep 24, 2022
	113 at McNeese, Oct 15, 2022		113 at McNeese, Oct 15, 2022
	104 at Sam Houston, Sep 17, 2022		113 at Tennessee Tech, Sep 10, 2022
Receiving Average	e 44.7 vs. Lincoln (CA), Sep 01, 2022		
	29.8 vs. North American, Sep 24, 2022		
	26.0 at Texas A&M, Sep 29, 2023		
	20.8 vs. Northwestern St., Nov 05, 2022		
	20.3 vs. Tex. Permian Basin, Oct 30, 2021		

		100-Yard F	Receiving Games (7	7): Regular Season		
DATE	TEAM	NO.	YDS.	AVG.	LG	TD
09/01/22	LINCOLN (CA)	3	134	44.7	96	3
09/17/22	at Sam Houston	7	104	14.9	31	0
09/24/22	NORTH AMERICAN	4	119	29.8	49	3
10/08/22	at Southeast ern La.	8	153	19.1	77	2
10/15/22	at McNeese	9	113	12.6	48	2
10/22/22	HOUSTON CHRISTIAN	6	102	17.0	45	1
11/03/23	at Florida	3	103	34.3	48	0

	2023 Game-By-Game Regular Season STATISTICS (Arkansas)													
				REC	EIVING				RU:	SHING				
DATE	OPPONENT	P/S	NO.	YDS.	AVG.	LG	TD	NO.	YDS.	AVG.	LG	TD W/	SCORE	
09/02	Western Caro.	S	5	78	15.6	29	1	0	0	0.0	0	0 W	56-13	
09/09	Kent St.	S	4	21	5.3	9	2	0	0	0.0	0	0 W	28-6	
09/16	BYU	S	9	98	10.9	21	0	0	0	0.0	0	0 L	31-38	
09/23	at LSU	S	6	76	12.7	22	0	0	0	0.0	0	0 L	31-34	
09/29	at Texas A&M	S	3	78	26.0	48	1	0	0	0.0	0	0 L	22-34	
10/06	at Ole Miss	S	8	86	10.8	21	0	0	0	0.0	0	0 L	20-27	
10/13	at Alabama	S	4	48	12.0	21	0	0	0	0.0	0	0 L	21-24	
10/20	Mississippi St.					DI	D NOT I	PLAY				L	3-7	
11/03	at Florida	S	3	103	34.3	48	0	0	0	0.0	0	0 W	39-36+	
2023 to	otals	8-8	42	588	14.0	48	4	0	0	0.0	0	0 3-6		

^{+ -} Overtime



2023 Bronko Nagurski Watch List

2023 Preseason First-Team All-SEC (Athlon)

2023 Preseason Second-Team All-SEC (Media, Phil Steele)

2022 Second-Team All-SEC (Coaches)

2022 Third-Team All-SEC (PFF)

2023 (SENIOR): Recorded a tackle for a loss of four yards and an interception in season opening win against Western Carolina ... Dating back to 2022 Liberty Bowl, he recorded an interception in back-to-back games ... Part of a Razorback defense that picked off four passes vs. the Catamounts ... Had three stops, a forced fumble and PBU vs. BYU ... After intercepting LSU QB Jayden Daniels, McGlothern tallied his third forced turnover of the season (2 INT, 1 FF) ... It was his seventh career interception ... Had three tackles an an interception at LSU ... Registered two tackles, including a tackle for a loss of three yards and a PBU vs. Texas A&M ... Did not play due to injury vs. Ole Miss, Alabama and Mississippi State ... Matched his career high in PBUs with three vs. Florida ... Recorded five tackles, inlouding one tackle for a loss of two yards, and three PBUs against the Gators.

2022 (JUNIOR): Made an immediate impact in his first season at Arkansas, earning Second-Team All-SEC honors from the league's coaches and third-team recognition from Pro Football Focus after leading the team and ranking second in the league with four interceptions ... Posted a career year with highs in tackles (52), interceptions (4), forced fumbles (2), fumbles recovered (1) and passes defended (10) ... Started all 13 games in the Arkansas secondary at cornerback ... Started his Razorback career with a bang, picking off a pass to go with four tackles in the season-opening win over Cincinnati (Sept. 3) ... Made it two in a row with an interception vs. South Carolina (Sept. 10), recording four tackles in the win ... Logged one stop vs. Missouri State (Sept. 17) and two vs. Texas A&M (Sept. 24) ... Intercepted his third pass in the team's first five games, picking off Alabama QB Bryce Young in the red zone vs. Crimson Tide (Oct. 1) ... Recorded three tackles and broke one pass at Mississippi State (Oct. 8) ... Forced a fumble and made five stops in win at BYU (Oct. 15) ... Broke up a pass and made seven tackles at Auburn (Oct. 29) ... Posted three tackles vs. Liberty (Nov. 5) and a pair of stops vs. his former team LSU (Nov. 12) ... Made eight stops in win over Ole Miss (Nov. 19) to go with a forced fumble and fumble recovery ... Broke up a pair of passes and recorded two tackles at Missouri (Nov. 25) ... Set a career-high with 10 tackles in AutoZone Liberty Bowl victory over Kansas (Dec. 28), picking off his fourth pass of the season in the win.

At LSU

2021 (SOPHOMORE): Played in 10 games with six starts, registering 32 tackles, six pass breakups, one forced fumble, one interception and a touchdown ... Made first collegiate start and finished with two solo tackles, including one tackle for loss against Central Michigan (Sept. 18) ... Accumulated five tackles against Mississippi State (Sept. 25) ... Finished with five unassisted stops, including one for loss, against Auburn (Oct. 2) ... Contributed one tackle and broke up a pass against Kentucky (Oct. 9) ... Picked off one pass and returned it 37 yards for a touchdown while also registering four solo tackles and three pass breakups against Florida (Oct. 16) ... Charted two tackles against Ole Miss (Oct. 23) ... Led the Tigers with a career-high eight tackles, including two for loss against Alabama (Nov. 6) ... Logged three tackles and broke up a pass against Arkansas (Nov. 13) ... Carded two tackles against Texas A&M (Nov. 27).

2020 (FRESHMAN): Played in seven games with no starts ... Came on strong at the end of the year, seeing significant action in

ARKANSASRAZORBACKS.COM

wins over Florida and Ole Miss ... Had career-best four tackles and a pass breakup in win over Florida ... Followed that with a pair of tackles and a pass breakup in win over Ole Miss ... Had three tackles in win over Arkansas.

HIGH SCHOOL: One of the nation's top prep prospects for the Class of 2020 ... Ranked No. 19 in the 247Sports Composite Rankings and listed as a Top 300 overall prospect ... As a senior at Klein Oak, was a two-way standout ... Recorded four interceptions on the defensive side of the ball and caught 66 passes for 1,307 yards and 18 touchdowns on offense ... Totaled 15 interceptions during his prep career ... On offense, capped his career with 2,593 receiving yards and 34 touchdowns ... Competed in the 2020 All-American Bowl in San Antonio, where he recorded two interceptions.

PERSONAL: Born Feb. 6, 2002.

				ılar Seasc ACKLES	n Compa	rison: Def	ensive -	Auburn				ı	MISC	
DATE OPP	W/L	GP/GS	TOT	SOLO	ASST	SACK	YDS.	INT	TFL	PD	QH	TD	FF	FR
10/2/2 Fighting 1 Tigers vs. Tigers	L	S	5	5	0	0.0	0.0	0	1	0	1	0	0	0
10/29/ Razorbacks 22 @ Tigers	W	S	7	7	0	0.0	0.0	0	0	1	0	0	0	0
Totals	1/1	2/2	12	12	0	0.0	0.0	0	1	1	1	0	0	0

	Regular Season Defensive Statistics																								
	TACKLES Date team — GP — GS TK S A TFL YDS SK YDS Q									IN'	TERC	EPT	101	IS	(). F	UMI	В		S	T		MI	SC	
DATE	TEAM	GP	GS	TK	S	Α	TFL	YDS Sk	YDS	QH	NO	YDS	LG	TD	PD	FF	FR	TD	YDS	TK	S A	\ FF	FR	S	Α
2020	LSU	6	0	9	8	1	0	0.0	0.0	0	0	0	0	0	2	0	0	0	0	0	0 (0	0	0	0
2021	LSU	10	6	32	26	6	2	2 0.0	0.0	1	1	37	37	1	5	1	0	0	0	0	0 (0 (0	0	0
2022	Arkansas	13	13	52	43	9	1	1 0.0	0.0	0	4	48	51	0	10	2	1	0	0	0	0 (0 (0	0	0
2023	Arkansas	6	4	14	14	0	3	3 0.0	0.0	0	2	31	16	0	5	1	0	0	0	0	0 (0 (0	0	0
Totals		35	23	107	91	16	6	6 0.0	0.0	1	7	116	51	1	22	4	1	0	0	0	0 (0	0	0	0

(n : 300) . (lin : 300) . (lin : 300) . (lin : 300) . (lin :	(11): (11):	<i>"</i> :	800 ; Un 200 ; Un
	SINGLE-GAME HI	GHS: DEFENSIVE	
Total Tackles	8 vs. Ole Miss, Nov 19, 2022	Fumble Recoveries	1 vs. Ole Miss, Nov 19, 2022
	8 at Alabama, Nov 06, 2021	Tackles For Loss	1 at Texas A&M, Sep 29, 2023
	7 at Auburn, Oct 29, 2022		1 vs. Western Caro., Sep 02, 2023
	5 at BYU, Oct 15, 2022		1 vs. Auburn, Oct 02, 2021
	5 vs. Auburn, Oct 02, 2021		1 more at 1.
	1 more at 5.	Interceptions	1 at LSU, Sep 23, 2023
Solo Tackles	7 at Auburn, Oct 29, 2022		1 vs. Western Caro., Sep 02, 2023
	7 at Alabama, Nov 06, 2021		1 vs. Alabama, Oct 01, 2022
	6 vs. Ole Miss, Nov 19, 2022		3 more at 1.
	5 at BYU, Oct 15, 2022	Interception Return Yard	s 51 vs. Cincinnati, Sep 03, 2022
	5 vs. Auburn, Oct 02, 2021		37 vs. Florida, Oct 16, 2021
Passes Defensed	2 vs. Florida, Oct 16, 2021		16 vs. Western Caro., Sep 02, 2023
	1 at Texas A&M, Sep 29, 2023		15 at LSU, Sep 23, 2023
	1 vs. BYU, Sep 16, 2023		
	1 vs. Ole Miss, Nov 19, 2022		
	9 more at 1.		
Forced Fumbles	1 vs. BYU, Sep 16, 2023		
	1 vs. Ole Miss, Nov 19, 2022		
	1 at BYU, Oct 15, 2022		

	2023 Game-By-Game Regular Season STATISTICS (Arkansas)																									
					TA	CKL	ES			INT	ERC	EPT	ION	IS	(D. F	UM	В		S			MIS	SC		
DATE	OPPONENT	P/S	TK	S A	SK	YDS	TFL	YDS	QH I	NO	YDS	LG	TD	PD	FF	FR	TD '	YDS ⁻	ΓK	S A	FF	FR	S	Α	W/L	SCORE
09/02	Western Caro.	S	1	1 0	0.0	0.0	1	1	0	1	16	16	0	0	0	0	0	0	0	0 0	0	0	0	0	W	56-13
09/09	Kent St.	S	0	0 0	0.0	0.0	0	0	0	0	0	0	0	0	0	0	0	0	0	0 0	0	0	0	0	W	28-6
09/16	BYU	Р	3	3 0	0.0	0.0	0	0	0	0	0	0	0	1	1	0	0	0	0	0 0	0	0	0	0	L	31-38
09/23	at LSU	S	3	3 0	0.0	0.0	0	0	0	1	15	15	0	0	0	0	0	0	0	0 0	0	0	0	0	L	31-34
09/29	at Texas A&M	S	2	2 0	0.0	0.0	1	1	0	0	0	0	0	1	0	0	0	0	0	0 0	0	0	0	0	L	22-34
10/06	at Ole Miss								D	ID I	TOP	PLA	Y (I	NJI	JRY)									L	20-27
10/13	at Alabama								D	ID I	TOP	PLA	Y (I	NJI	JRY)									L	21-24
10/20	Mississippi St.								D	I DI	TON	PLA	Υ (Ι	NJI	JRY)									L	3-7
11/03	at Florida	Р	5	5 0	0.0	0.0	1	1	0	0	0	0	0	3	0	0	0	0	0	0 0	0	0	0	0	W	39-36+
2023 to	otals	6-4	14	14 0	0.0	0.0	3	3	0	2	31	16	0	5	1	0	0	0	0	0 0	0	0	0	0	3-6	

^{+ -} Overtime

...1 more at 1.



2023 (SENIOR): Hauled in three receptions for 66 yards and a touchdown in season opener vs. Western Carolina ... Totaled three receptions for a team-leading 51 yards against Kent State ... Caught four passes for 26 yards against BYU ... Had three receptions for 31 yards at LSU ... Had one reception vs. Texas A&M ... Logged one reception for seven yards at Ole Miss ... Finished with four receptions for 25 yards at Alabama ... Had two receptions for 11 yards against Mississippi State ... Led Arkansas in receptions with four for 31 yards vs. Florida.

At Hillsdale College

2022 (JUNIOR): Named the Great Midwest American Conference Offensive Player of the Year and team MVP after hauling in 68 passes for 1,325 yards and 13 touchdowns ... Earned All-American Honorable Mention recognition from Don Hansen Football Committee ... Caught at least one pass in all 11 games for Hillsdale while recording seven 100-yard receiving games and averaging 120.5 yards per game ... Opened the season with seven catches for 157 yards and a pair of scores in win at Lake Erie (9/3) ... Followed up with a career game in win over Walsh (9/10), posting career-bests in receptions (8), yards (189) and touchdowns (3) ... Caught five passes for 49 yards and a score in a loss to Truman (9/17) ... Matched his career-best with eight receptions at Missouri S&T (9/24), catching a TD pass for the fourth straight game with two scores and 177 yards ... Racked up 85 yards on six catches at Kentucky Wesleyan (10/1) but was held out of the end zone for the first time during the 2022 season ... Had only one reception for 55 yards against Tiffin (10/8) ... Caught seven passes for 96 yards and a TD at Northwood (10/15) ... Posted his first of four straight 100-yard games with six receptions for 107 yards and two touchdowns against Findlay (10/22) ... Tallied six catches for 116 in win over Ashland (10/29) ... Snagged a pair of scores on six catches for 146 yards against Michigan Tech (11/5) ... Matched his career-best for the third time during the season with eight receptions for 148 yards at Ohio Dominican in season finale ... Transferred to Arkansas following the season in order to participate in spring practice.

2021 (SOPHOMORE): Had a breakout season for the Chargers, seizing a starting job in the second week of the season and finishing the year as Hillsdale's leader in receptions (45), receiving yards (698) and receiving touchdowns (7) to earn second-team all-conference ... Finished fourth in the Great Midwest American Conference in receiving yards and third in touchdown catches with fewer catches than any other player in the top eight of either category (45) ... Recorded his first career 100-yard game with 166 yards and a score on nine catches against Indianapolis (9/11) ... Earned G-MAC Offensive Player of the Week honors after hauling in three touchdown passes and recording the eighth-most receiving yards in school history with 193 yards against Findlay (10/23) ... Named the team's Outstanding Offensive Back following the 2021 season.

2020-21 (FRESHMAN): Saw action on special teams before earning a spot in the starting lineup midseason as a true freshman ... Finished second on the team in total receiving yardage (93) and led the Chargers in yards per catch (18.6) in just three games ... His 51-yard reception against Ohio Dominican (4/24) was Hillsdale's longest offensive play from scrimmage in the Spring 2021 season, and his 69 yards against the Panthers were a team best during the season.

HIGH SCHOOL: Led Unity Christian to a MHSAA Division 5 state title in 2018 and a Division 4 semifinal appearance in 2019 as the team's QB ... Also starred on the hardwood for the Crusaders, winning the 2018-19 Division 2 state championship ... Earned OK Green All-Conference honors in both 2018 and 2019, and was named first-team All-State in Division 4 in 2019 ... As a senior, ran for 1,139 yards and 14 touchdowns with 448 yards passing and 10 more touchdowns ... Won a Division 2 regional championship in the long jump in 2019, setting the Unity Christian school record with a distance of 22' 3.75" ... Graduated

Summa Cum Laude from Unity Christian with a 4.0 GPA.

PERSONAL: Son of Mark and Stephanie TeSlaa ... Has three sisters - Maddie, Ellie and Josie ... Father played wide receiver at Hillsdale (1992-96), earning team MVP honors in 1996 ... The Athletic named him one of the top available transfers out of Hillsdale College ... TRANSFERRED TO ARKANSAS OVER: Arizona, Baylor, Colorado, Houston, Iowa, Iowa State, Miami, Oklahoma State, Ole Miss, Nebraska, Purdue, Texas A&M, Wisconsin, among others.

				Regul	ar Season	Rushing/R	eceiving	Statisti	cs				
					REC	EIVING				RUS	SHING		
DATE	TEAM	GP	GS	NO.	YDS.	AVG.	LG	TD	NO.	YDS.	AVG.	LG	TD
2020	Hillsdale	3	0	5	93	18.6	51	0	0	0	0.0	0	0
2021	Hillsdale	12	10	45	698	15.5	81	6	0	0	0.0	0	0
2022	Hillsdale	11	11	68	1,325	19.5	76	13	0	0	0.0	0	0
2023	Arkansas	8	8	25	248	9.9	36	1	1	0	0.0	0	0
Totals		34	29	143	2,364	16.5	81	20	1	0	0.0	0	0

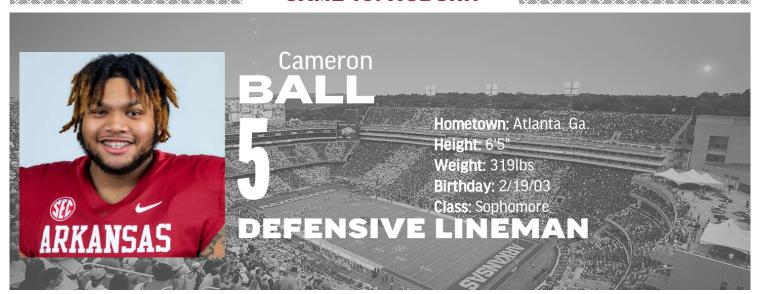
				Regular	Season	Return St	atistics					
			KICKOFF	RETURNS				PUNT RETU	JRNS			
DATE	TEAM	RET.	YDS.	AVG.	LG	TD	NO.	FC	YDS.	AVG.	LG	TD
2020	Hillsdale	0	0	0.0	0	0	0	0	0	0.0	0	0
2021	Hillsdale	0	20	0.0	20	0	0	0	0	0.0	0	0
2022	Hillsdale	0	0	0.0	0	0	2	0	1	0.5	1	0
2023	Arkansas	0	0	0.0	0	0	0	0	0	0.0	0	0
Totals		0	20	0.0	20	0	2	0	1	0.5	1	0

	SINGLE-GAME HIGHS:	RUSHING/RECEIVIN	lG
Rush Attempts	1 vs. BYU, Sep 16, 2023	Receiving Average	27.7 vs. Ulndy, Sep 11, 2021
Receptions	10 at Truman St., Sep 18, 2021		24.3 vs. Michigan Tech, Nov 05, 2022
	9 at Findlay, Oct 23, 2021		23.6 vs. Walsh, Sep 10, 2022
	8 at Missouri S&T, Sep 24, 2022		22.4 at Lake Erie, Sep 03, 2022
	8 vs. Walsh, Sep 10, 2022		22.1 at Missouri S&T, Sep 24, 2022
	7 at Northwood, Oct 15, 2022	Receiving TDs	3 vs. Walsh, Sep 10, 2022
	1 more at 7.		2 vs. Michigan Tech, Nov 05, 2022
Receiving Yards	193 at Findlay, Oct 23, 2021		2 vs. Findlay, Oct 22, 2022
	189 vs. Walsh, Sep 10, 2022		2 at Missouri S&T, Sep 24, 2022
	177 at Missouri S&T, Sep 24, 2022		2 more at 2.
	166 vs. Ulndy, Sep 11, 2021	All-Purpose Yards	193 at Findlay, Oct 23, 2021
	157 at Lake Erie, Sep 03, 2022		189 vs. Walsh, Sep 10, 2022
			177 at Missouri S&T, Sep 24, 2022
			166 vs. Ulndy, Sep 11, 2021
			157 at Lake Erie, Sep 03, 2022

		100-Yard Rece	eiving Games (9): Reg	Jular Season		
DATE	TEAM	NO.	YDS.	AVG.	LG	TD
09/11/21	UINDY	6	166	27.7	63	1
10/23/21	at Findlay	9	193	21.4	81	2
09/03/22	at Lake Erie	7	157	22.4	70	2
09/10/22	WALSH	8	189	23.6	53	3
09/24/22	at Missouri	8	177	22.1	76	2
	S&T					
10/22/22	FINDLAY	6	107	17.8	46	2
10/29/22	ASHLAND	6	116	19.3	41	0
11/05/22	MICHIGAN	6	146	24.3	42	2
	TECH					
11/12/22	at Ohio	8	148	18.5	42	0
	Dominican					

	2023 Game-By-Game Regular Season STATISTICS (Arkansas)													
				REC	EIVING				RUS	SHING				
DATE	OPPONENT	P/S	NO.	YDS.	AVG.	LG	TD	NO.	YDS.	AVG.	LG	TD	W/L	SCORE
09/02	Western Caro.	S	3	66	22.0	31	1	0	0	0.0	0	0	W	56-13
09/09	Kent St.	S	3	51	17.0	36	0	0	0	0.0	0	0	W	28-6
09/16	BYU	S	4	26	6.5	15	0	1	0	0.0	0	0	L	31-38
09/23	at LSU	S	3	31	10.3	17	0	0	0	0.0	0	0	L	31-34
09/29	at Texas A&M	S	1	0	0.0	0	0	0	0	0.0	0	0	L	22-34
10/06	at Ole Miss	S	1	7	7.0	7	0	0	0	0.0	0	0	L	20-27
10/13	at Alabama	S	4	25	6.3	8	0	0	0	0.0	0	0	L	21-24
10/20	Mississippi St.					DI	D NOT I	PLAY					L	3-7
11/03	at Florida	S	4	31	7.8	18	0	0	0	0.0	0	0	W	39-36+
2023 to	otals	8-8	23	237	10.3	36	1	1	0	0.0	0	0	3-6	

^{+ -} Overtime



2023 (REDSHIRT SOPHOMORE): Had two tackles in season opener vs. Western Carolina ... Finished with four stops, including one solo, against Kent State ... Totaled a career high six tackles at LSU ... Made start against Texas A&M, logging two tackles ... Had two tackles after making the start at Ole Miss ... Did not play at Alabama due to injury ... Totaled four stops, including a tackle for a loss of two yards, and a forced fumble against Mississippi State ... Had a tackle vs. Florida.

2022 (REDSHIRT FRESHMAN): Saw action in all 13 games, including his first career start vs. Kansas in the AutoZone Liberty Bowl (Dec. 28) ... Made a pair of stops, including a solo tackle, in the season opener vs. Cincinnati (Sept. 3) ... Recorded two tackles in win over South Carolina (Sept. 10) ... Racked up two tackles for third straight game in Missouri State (Sept. 17) victory ... Made one stop vs. Alabama (Oct. 1) ... Collected a career-best five tackles at Mississippi State (Oct. 8) ... Notched his first tackle for loss at BYU (Oct. 15) as part of a three-tackle afternoon ... At Auburn (Oct. 29) made two tackles ... Recorded two tackles, including a half tackle for loss, against Liberty (Nov. 5) ... Produced four stops vs. LSU (Nov. 12) ... Made two solo tackles and three total to go with a quarterback hurry in win over Ole Miss (Nov. 19) ... Recorded two stops at Missouri (Nov. 25) ... Made three tackles, including his first career sack, to go with a forced fumble in Liberty Bowl victory over Kansas.

2021 (FRESHMAN): Redshirt season ... Played in two games ... Made collegiate debut against Georgia Southern (Sept. 18) ... Notched his first career tackle against UAPB (Oct. 23).

HIGH SCHOOL: Rated a consensus three-star prospect by 247Sports, Rivals and ESPN ... Ranked the No. 35 defensive tackle in his class by Rivals ... Rated the No. 29 overall player in Georgia by 247Sports ... Played for head coach Cuevas Dargan at Tri-Cities High School ... Played in six games as a senior making 42 tackles with 6.0 tackles for loss and 4.0 sacks ... Also broke up three passes, recovered two fumbles and forced one fumble ... As a junior played in six games, making 30 tackles with 3.0 tackles for loss and 2.0 sacks ... Also recovered one fumble and forced two fumbles ... CHOSE ARKANSAS OVER: Arizona State, Georgia Tech, Duke, Minnesota, Boston College and others.

PERSONAL: Born Feb. 19, 2003.

			Regi	ılar Seasc	n Compa	rison: Def	ensive	Auburn						
			T	ACKLES								1	MISC	
DATE OPP	W/L	GP/GS	TOT	SOLO	ASST	SACK	YDS.	INT	TFL	PD	QH	TD	FF	FR
10/29/ Razorbacks 22 @ Tigers	W	Р	2	1	1	0.0	0.0	0	0	0	0	0	0	0
Totals	1/0	1/0	2	1	1	0.0	0.0	0	0	0	0	0	0	0

	Regular Season Defensive Statistics																										
							TAC	CKLE	S			IN	ΓERC	EPT	ION	IS		0. F	UMI	В		5	ST			MIS	SC
DATE	TEAM	GP	GS T	TK	S	Α	TFL	YDS	SK	YDS	QH	NO	YDS	LG	TD	PD	FF	FR	TD	YDS	TK	S	A F	FF I	R	S	Α
2021	Arkansas	3	0	1	0	1	0	0	0.0	0.0	1	0	0	0	0	0	0	0	0	0	0	0	0	0	0	0	0
2022	Arkansas	13	1 :	31	9	22	2	2	1.0	4.0	1	0	0	0	0	0	1	0	0	0	0	0	0	0	0	0	0
2023	Arkansas	7	3 :	22	3	19	1	1	0.5	0.0	0	0	0	0	0	0	1	0	0	0	0	0	0	0	0	0	0
Totals		23	4	54	12	42	3	4	1.5	4.0	2	0	0	0	0	0	2	0	0	0	0	0	0	0	0	0	0

SINGLE-GAME HIGHS: DEFENSIVE

Total Tackles 6 at LSU, Sep 23, 2023

5 at Mississippi St., Oct 08, 2022 4 vs. Mississippi St., Oct 20, 2023 4 vs. Kent St., Sep 09, 2023 4 vs. LSU, Nov 12, 2022

Solo Tackles 2 vs. Ole Miss, Nov 19, 2022

2 at BYU, Oct 15, 2022

1 vs. Mississippi St., Oct 20, 2023

1 at LSU, Sep 23, 2023

...3 more at 1.

Sacks 0.5 at LSU, Sep 23, 2023

Forced Fumbles 1 vs. Mississippi St., Oct 20, 2023
Tackles For Loss 1 vs. Mississippi St., Oct 20, 2023
1 at BYU, Oct 15, 2022

			2	2023 (-	ame l	Regu										;)		_					
					ACKL					ERC						UMI			S	_		MI:	SC		
DATE	OPPONENT	P/S	TK S	A SI	(YDS	TFL	YDS	QH	NO	YDS	LG	TD	PD	FF	FR	TD '	YDS	TK :	S A	FF	FR	S	Α	W/L	SCORE
09/02	Western Caro.	Р	2 0	2 0.	0.0	0	0	0	0	0	0	0	0	0	0	0	0	0	0 0	0	0	0	0	W	56-13
09/09	Kent St.	Р	4 1	3 0.	0.0	0	0	0	0	0	0	0	0	0	0	0	0	0	0 0	0	0	0	0	W	28-6
09/16	BYU	Р	1 0	1 0.	0.0	0	0	0	0	0	0	0	0	0	0	0	0	0	0 0	0	0	0	0	L	31-38
09/23	at LSU	Р	6 1	5 0.	5 0.0	0	0	0	0	0	0	0	0	0	0	0	0	0	0 0	0	0	0	0	L	31-34
09/29	at Texas A&M	S	2 0	2 0.	0.0	0	0	0	0	0	0	0	0	0	0	0	0	0	0 0	0	0	0	0	L	22-34
10/06	at Ole Miss	S	2 0	2 0.	0.0	0	0	0	0	0	0	0	0	0	0	0	0	0	0 0	0	0	0	0	L	20-27
10/13	at Alabama							D	ID I	I TO	PLA	Y (I	NJl	JRY)									L	21-24
10/20	Mississippi St.									DID I	TOV	PL	ΑY											L	3-7
11/03	at Florida	S	1 0	1 0.0	0.0	0	0	0	0	0	0	0	0	0	0	0	0	0	0 0	0	0	0	0	W	39-36+
2023 to	otals	7-3	18 2	16 0.	5 0.0	0	0	0	0	0	0	0	0	0	0	0	0	0	0 0	0	0	0	0	3-6	
+ - Overt	ime																								

+ - Overtime



2023 Walter Camp Award Watch List

2023 Doak Walker Award Watch List

2023 Maxwell Award Watch List

2023 Preseason First-Team All-SEC (Athlon, Phil Steele, Media)

2023 Preseason Second-Team All-American (Phil Steele)

2022 First-Team All-SEC (AP, USA Today)

2022 Second-Team All-SEC (Coaches, PFF)

2022 Fall SEC Academic Honor Roll

2021 SEC All-Freshman (Coaches)

2021 First-Year SEC Academic Honor Roll

2023 (JUNIOR): Recorded his sixth career game with multiple rushing touchdowns after finishing with 15 carries for 42 yards and two scores in season opener vs. Western Carolina ... Did not play vs. Kent State, BYU and LSU due to injury ... Returned to action vs. Texas A&M with 11 carries for 34 yards ... Also caught two passes for 36 yards, including a season-long 38-yard reception from QB KJ Jefferson vs. the Aggies ... Made start vs. Ole Miss and filed eight carries for 15 yards ... Also had three receptions for 26 yards at Ole Miss ... Did not play vs. Alabama and Mississippi State due to injury ... Registered ninth career 100-yard rushing game in win vs. Florida ... Ran the ball 18 times for 103 yards (5.7 ypc) vs. Florida ... First Arkansas player this season with a 100-yard rushing performance.

2022 (SOPHOMORE): Started all 13 games, emerging as one of the nation's premiere running backs with 1,443 yards rushing and 10 touchdowns to go with 28 receptions for 271 yards and two scores ... His 1,443 rushing yards are the fourth-most by a Razorback all time and ranked second in the SEC and 13th nationally ... One of just 20 players at the FBS level to average of 100 yards rushing per game, averaging 111.0 yards per game ... His 6.50 yards per carry ranks fifth in school history and is the best since Felix Jones set the school record in 2007 ... 222 carries ranks 10th all time at Arkansas for a single season ... His seven 100-yard games are tied for the third-most in a season in school history and his eight 100-yard games in his career already put him 11th all time at Arkansas in just 26 career games ... Proved to be versatile out of the backfield, catching at least one pass in 11 of 13 games (is the team's leading returning receiver in receptions, yards and touchdowns) ... Ran for 117 yards on 20 carries with three catches for 12 yards in season-opening win over Cincinnati (Sept. 3) ... Scored twice and rolled to 156 yards on 24 carries to go with three more receptions and 30 yards in victory vs. South Carolina (Sept. 10) ... Found the end zone twice in win over Missouri State (Sept. 17), taking a shovel pass 73 yards for a score and rushing for 167 yards on 22 carries with another touchdown for a total of 242 yards, making him one of just two SEC players (Florida's Percy Harvin) in history since 2000 to record 150+ rushing yards with a rushing TD and 70+ receiving yards with a receiving TD ... Held under 100 yards for the first time during the season with 68 yards on 17 carries vs. Texas A&M (Sept. 24) ... Became just the sixth Razorback – first since Rakeem Boyd in 2018 – to rush for 100+ yards against Alabama (Oct. 1), gaining 101 yards on 22 carries with a touchdown ... Ran for 86 yards and a score on 20 carries with four receptions for 49 yards at Mississippi State (Oct. 8) ... Posted back-to-back games with 170+ yards rushing, going for 175 yards and two TDs on 15 carries in win at BYU (Oct. 15) and followed up with 171 yards on 16 carries in win at Auburn (Oct. 29) ... Performance at Auburn garnered him his first SEC Offensive Player of the Week

accolade ... Gained 60 yards on 17 carries vs. Liberty (Nov. 5) ... Rushed for 46 yards on 12 carries vs. LSU (Nov. 5) ... Recorded a career-best 232 yards – fifth-most in Arkansas history – with a career-high three touchdowns on 24 carries in bowl-clinching win over Ole Miss (Nov. 19) to earn his second SEC Offensive Player of the Week honor of the season ... Caught three passes for 22 yards and a score to go with 47 yards rushing on 10 carries at Missouri (Nov. 25) ... Injured early in AutoZone Liberty Bowl victory vs. Kansas (Dec. 28), rushing for just 17 yards on three carries.

2021 (FRESHMAN): Earned SEC All-Freshman honors from the league's coaches after playing in all 13 games finishing with 578 rushing yards (5.2 ypc) and five touchdowns on the ground while also contributing 11 receptions for 109 yards and a score ... Part of a Razorback rushing attack that saw four different Hogs gain over 500 yards for the first time since 1975 ... Tallied 706 all-purpose yards on the year ... Ranked second on the team in rushing yards ... Registered one 100-yard rushing game (at Ole Miss), logging three runs of 20+ yards on the season ... Had two games with multiple rushing touchdowns on the year ... In his collegiate debut, ran the ball seven times for 44 yards against Rice (Sept. 4) ... Rushed eight times for 50 yards while scoring his first collegiate touchdown against Texas (Sept. 11) ... Carried the ball 10 times for 43 yards against Georgia Southern (Sept. 18) ... Rushed the ball six times for 27 yards against Texas A&M (Sept. 25) ... Registered 21 rushing yards on six attempts and recorded his first collegiate reception for 22 yards at Georgia (Oct. 2) ... Went for a career-high 139 yards on 17 rushing attempts (8.2 ypc) with a long of 42 yards and added a career-best three receptions for 26 yards at Ole Miss (Oct. 9) ... His 139 rushing yards were the most by an Arkansas rusher during the season ... Racked up 64 yards on 16 carries and hauled in one reception for seven yards against Auburn (Oct. 16) ... Rushed for 46 yards on nine attempts against UAPB (Oct. 23) ... Tallied 26 yards on eight carries while tying his career high in receptions with three for 41 yards, including a long of 24 yards, against Mississippi State (Nov. 6) ... Had one reception at LSU (Nov. 13) ... Rushed the ball six times for 18 yards and carded two receptions for 16 yards and a score at Alabama (Nov. 20) ... Carried the ball eight times for 21 yards and a season high two touchdowns in victory against Missouri (Nov. 26) ... Charted 79 yards on 13 carries in bowl win over Penn State (Jan. 1).

HIGH SCHOOL: Rated a four-star prospect by 247Sports and Rivals and a three-star prospect by ESPN ... Rated the No. 19 player in Florida by 247Sports and No. 8 athlete in the country ... Slotted at No. 160 in the Top247 list ... Ranked No. 250 in Rivals250 ... Played running back, wide receiver and linebacker for head coach Wayne Younger at Rockledge High School ... As a senior, rushed for 317 yards (15.9 ypc) and four touchdowns while making 24 catches for 391 yards (16.3 ypc) with four touchdowns ... Also totaled 237 kick return yards with a touchdown ... As a junior rushed for 33 yards (6.6 ypc) and a touchdown, made 15 catches for 368 yards (24.5 ypc) with two scores and registered 225 kickoff return yards ... Defensively, made 24 tackles in his high school career, totaling 8.0 tackles for loss and 6.0 sacks as a junior ... Made a career-high six catches for 165 yards and two touchdowns in a win over Bayside High School ... Appeared in the state playoffs each of the last two seasons, finishing with a 7-2 record as a senior and an 8-2 record as a junior ... Also, played basketball and competed in track and field at Rockledge ... Averaged 9.5 points and 5.7 rebounds as a junior ... CHOSE ARKANSAS OVER: Oklahoma, Auburn, Miami (Fla.), Florida State, UCF and others.

PERSONAL: Born June 8, 2002 ... Has a son, Raheim Jr. ... Impressed in the weight room during the offseason, bench pressing 365 pounds and squatting 515 pounds to be among the team's best.

			Regular Seas	son Comparis	on: Receiving -	Auburn			
DATE OPP	W/L	GP/GS	REC	YDS.	AVG.	TD	LG	TGTS	YAC
10/16/ Razorbacks 21 vs. Tigers	L	Р	1	7	7.0	0	7	0	2
10/29/ Razorbacks 22 @ Tigers	W	S	1	6	6.0	0	6	0	11
Totals	1/1	2/1	2	13	6.5	0	7	0	13

				Regul	ar Season	Rushing/R	eceiving	Statisti	cs				
					RUS	SHING				REC	EIVING		
DATE	TEAM	GP	GS	NO.	YDS.	AVG.	LG	TD	NO.	YDS.	AVG.	LG	TD
2021	Arkansas	13	0	114	578	5.1	42	5	11	109	9.9	24	1
2022	Arkansas	13	13	222	1,443	6.5	76	10	28	271	9.7	73	2
2023	Arkansas	4	2	52	194	3.7	19	2	9	72	8.0	38	0
Totals		30	15	388	2,215	5.7	76	17	48	452	9.4	73	3

				Regular	Season	Return St	atistics					
	KICKOFF RETURNS PUNT RETURNS											
DATE	TEAM	RET.	YDS.	AVG.	LG	TD	NO.	FC	YDS.	AVG.	LG	TD
2021	Arkansas	0	19	0.0	19	0	0	0	0	0.0	0	0
2022	Arkansas	0	0	0.0	0	0	0	0	0	0.0	0	0
2023	Arkansas	0	0	0.0	0	0	0	0	0	0.0	0	0

0

0

0.0

19

0.0

19

Totals

SINGLE-GAME HIGHS: RUSHING/RECEIVING

Rush Attempts	24 vs. Ole Miss, Nov 19, 2022	Receiving Yards
	24 vs. South Carolina, Sep 10, 2022	
	22 vs. Alabama, Oct 01, 2022	
	22 vs. Missouri St., Sep 17, 2022	
	20 at Mississippi St., Oct 08, 2022	
	1 more at 20.	Receiving Avera

Rushing Yards 232 vs. Ole Miss, Nov 19, 2022 175 at BYU, Oct 15, 2022 171 at Auburn, Oct 29, 2022 167 vs. Missouri St., Sep 17, 2022

156 vs. South Carolina, Sep 10, 2022 Rushing Average 11.7 at BYU, Oct 15, 2022

> 10.7 at Auburn, Oct 29, 2022 9.7 vs. Ole Miss, Nov 19, 2022 8.2 at Ole Miss, Oct 09, 2021 7.6 vs. Missouri St., Sep 17, 2022 3 vs. Ole Miss, Nov 19, 2022

Rushing TDs 3 vs. Ole Miss, Nov 19, 2022 2 vs. Western Caro., Sep 02, 2023

2 at BYU, Oct 15, 2022

2 vs. South Carolina, Sep 10, 2022

...2 more at 2.

Receptions 5 vs. Ole Miss, Nov 19, 2022

4 at Mississippi St., Oct 08, 2022

3 at Ole Miss, Oct 06, 2023

3 vs. South Carolina, Sep 10, 2022 3 vs. Cincinnati, Sep 03, 2022

...2 more at 3.

eceiving Yards 75 vs. Missouri St., Sep 17, 2022

49 at Mississippi St., Oct 08, 2022 41 vs. Mississippi St., Nov 06, 2021 36 at Texas A&M, Sep 29, 2023 30 vs. South Carolina, Sep 10, 2022

eceiving Average 13.7 vs. Mississippi St., Nov 06, 2021

12.3 at Mississippi St., Oct 08, 2022 10.0 vs. South Carolina, Sep 10, 2022

8.7 at Ole Miss, Oct 06, 2023 8.7 at Ole Miss, Oct 09, 2021

Receiving TDs 1 vs. Missouri St., Sep 17, 2022

1 at Alabama, Nov 20, 2021

All-Purpose Yards 261 vs. Ole Miss, Nov 19, 2022

242 vs. Missouri St., Sep 17, 2022 186 vs. South Carolina, Sep 10, 2022

179 at BYU, Oct 15, 2022 177 at Auburn, Oct 29, 2022

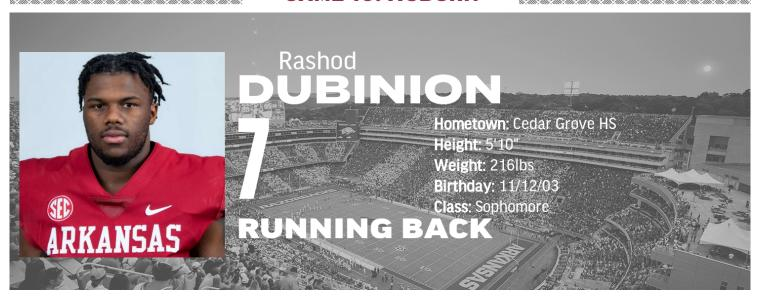
Kickoff Return Yards 19 vs. Texas, Sep 11, 2021

		100-Yard Rus	hing Games (9): Regu	lar Season		
DATE	TEAM	ATT.	YDS.	AVG.	LG	TD
10/09/21	at Ole Miss	17	139	8.2	42	0
09/03/22	CINCINNATI	20	117	5.9	37	0
09/10/22	SOUTH CAROLINA	24	156	6.5	47	2
09/17/22	MISSOURI ST.	22	167	7.6	43	1
10/01/22	ALABAMA	22	101	4.6	26	1
10/15/22	at BYU	15	175	11.7	64	2
10/29/22	at Auburn	16	171	10.7	76	0
11/19/22	OLE MISS	24	232	9.7	68	3
11/03/23	at Florida	18	103	5.7	19	0

ARKANSASRAZORBACKS.COM

			2023	Game-By RU S	'-Game Re SHING	egular Se	eason S	TATISTIC		nsas) E EIVING				
DATE	OPPONENT	P/S	NO.	YDS.	AVG.	LG	TD	NO.	YDS.	AVG.	LG	TD	W/L	SCORE
09/02	Western Caro.	Р	15	42	2.8	14	2	2	-4	-2.0	0	0	W	56-13
09/09	Kent St.					DID NO	T PLAY	' (INJUR	Y)				W	28-6
09/16	BYU					DID NO	T PLAY	' (INJUR	Y)				L	31-38
09/23	at LSU					DID NO	T PLAY	' (INJUR	Y)				L	31-34
09/29	at Texas A&M	S	11	34	3.1	9	0	2	36	18.0	38	0	L	22-34
10/06	at Ole Miss	S	8	15	1.9	5	0	3	26	8.7	20	0	L	20-27
10/13	at Alabama					DID NO	T PLAY	' (INJUR	Y)				L	21-24
10/20	Mississippi St.					DID NO	T PLAY	' (INJUR	Y)				L	3-7
11/03	at Florida	Р	18	103	5.7	19	0	2	14	7.0	10	0	W	39-36+
2023 to	otals	4-2	52	194	3.7	19	2	9	72	8.0	38	0	3-6	

^{+ -} Overtime



2023 (SOPHOMORE): Carded 10 carries for 34 yards (3.4 yards per touch) and a score vs. Kent State ... Set career highs in rushing attemps (13) and rushing yards (47) vs. BYU ... Charted a career high 15 rushing attempts for 78 yards (5.2 ypc) ... Had six carries for three yards vs. Texas A&M ... Recorded four carries for 10 yards and caught two passes for 15 yards at Ole Miss ... Ran the ball 14 times for 26 yards at Alabama ... Also carded two receptions for 14 yards and a touchdown vs. the Crimson Tide ... Rushed 14 times for 47 yards (3.4 avg) vs. Mississispipi State.

2022 (FRESHMAN): Played in all 13 games as a true freshman, starting the AutoZone Liberty Bowl victory over Kansas (Dec. 28) ... Ran for 293 yards (fourth on the team) and five touchdowns (third-most on team) on 71 carries ... Added 12 catches for 108 yards and a score ... Made his collegiate debut in win over Cincinnati (Sept. 3) with two carries for 16 yards and a reception for 29 yards ... Carried the ball eight times for 15 yards and his first career touchdown, a one-yard run in win vs. South Carolina (Sept. 10) ... Ran for five yards on two carries in victory vs. Missouri State (Sept. 17) ... Ran for 17 yards on two carries vs. Texas A&M (Sept. 24) ... Gained 10 yards on four carries and hauled in one pass for 14 yards vs. Alabama (Oct. 1) ... Ran for a then career-best 28 yards on seven carries at Mississippi State (Oct. 8) ... Caught a career-best four passes for 40 yards and his first career receiving touchdown in win at BYU (Oct. 15), adding 16 yards rushing on four carries ... Scored twice on just five carries and 11 yards in win at Auburn (Oct. 29) ... Ran for 40 yards on six carries in win vs. Ole Miss (Nov. 19) ... Gained 26 yards on six carries at Missouri (Nov. 25) ... Produced his best game of the season in win over Kansas, running for 112 yards and two touchdowns on 20 carries to go with three receptions for 19 yards.

HIGH SCHOOL: Enrolled early at Arkansas and participated in spring practices ... Rated a four-star prospect by Rivals and a three-star prospect by 247Sports and ESPN ... The No. 37 player in Georgia and No. 21 athlete in the nation according to 247Sports ... Played for head coach John Adams at Cedar Grove High School ... Won a state championship, helping the team to a 12-3 record as a senior ... Ran 180 times for 1,565 yards (8.7 ypc) and 22 touchdowns and added 10 catches for 149 yards (14.9 ypc) with a touchdown ... Contributed three kick-off returns for 205 yards (68.3 ypr) and a touchdown ... As a junior rushed 72 times for 536 yards (7.4 ypc) and nine touchdowns and caught eight passes for 129 yards (16.1 ypc) and three touchdowns ... As a freshman, played for head coach Jimmy Smith at Cedar Grove, who is now Arkansas' running backs coach ... Totaled 61 rushes for 501 yards (8.2 ypc) and seven touchdowns and returned two punts for touchdowns on a 14-1 team that won the state championship ... CHOSE ARKANSAS OVER: Georgia, Baylor, Florida, Auburn, Ole Miss and others.

PERSONAL: Son of Byron Scott and Lawanda Dubinion ... Has two brothers, Jaquez and Armond, and two sisters, Arkeyviondra and Neeoriyah ... Born November 12, 2003.

				Regul	ar Season	Rushing/R	eceiving	g Statisti	cs				
					RUS	SHING				REC	EIVING		
DATE	TEAM	GP	GS	NO.	YDS.	AVG.	LG	TD	NO.	YDS.	AVG.	LG	TD
2022	Arkansas	13	1	71	293	4.1	26	5	12	108	9.0	29	1
2023	Arkansas	7	1	79	260	3.3	15	1	13	83	6.4	26	1
Totals		20	2	150	553	3.7	26	6	25	191	7.6	29	2

ARKANSASRAZORBACKS.COM

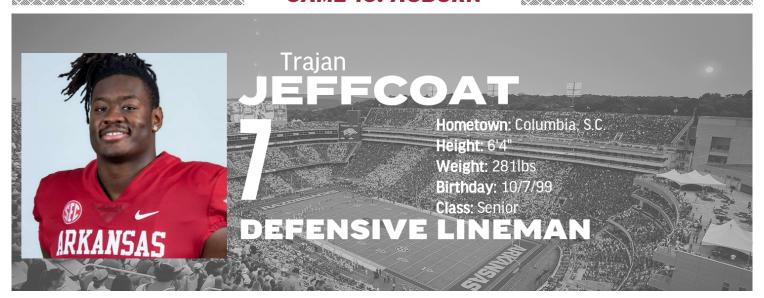
				Regular	Season	Return St	tatistics					
			KICKOFF	RETURNS					PUNT RET	JRNS		
DATE	TEAM	RET.	YDS.	AVG.	LG	TD	NO.	FC	YDS.	AVG.	LG	TD
2022	Arkansas	0	0	0.0	0	0	1	0	3	3.0	3	0
2023	Arkansas	0	0	0.0	0	0	0	0	0	0.0	0	0
Totals		0	0	0.0	0	0	1	0	3	3.0	3	0

	CINCLE CAME LIC	NUC DUCUING (DECEIVING	
		GHS: RUSHING/RECEIVIN	
Rush Attempts	15 at LSU, Sep 23, 2023	Receiving Yards	40 at BYU, Oct 15, 2022
	14 at Alabama, Oct 13, 2023		35 at LSU, Sep 23, 2023
	13 vs. BYU, Sep 16, 2023		29 vs. Cincinnati, Sep 03, 2022
	10 vs. Kent St., Sep 09, 2023		15 at Ole Miss, Oct 06, 2023
	8 vs. South Carolina, Sep 10, 2022		14 at Alabama, Oct 13, 2023
Rushing Yards	78 at LSU, Sep 23, 2023		1 more at 14.
	47 vs. BYU, Sep 16, 2023	Receiving Average	11.7 at LSU, Sep 23, 2023
	40 vs. Ole Miss, Nov 19, 2022		10.0 at BYU, Oct 15, 2022
	34 vs. Kent St., Sep 09, 2023	Receiving TDs	1 at Alabama, Oct 13, 2023
	28 at Mississippi St., Oct 08, 2022		1 at BYU, Oct 15, 2022
Rushing Average	5.2 at LSU, Sep 23, 2023	All-Purpose Yards	113 at LSU, Sep 23, 2023
	4.0 at Mississippi St., Oct 08, 2022		56 at BYU, Oct 15, 2022
	3.6 vs. BYU, Sep 16, 2023		54 vs. BYU, Sep 16, 2023
	3.4 vs. Kent St., Sep 09, 2023		45 vs. Cincinnati, Sep 03, 2022
	1.9 vs. South Carolina, Sep 10, 2022		40 at Alabama, Oct 13, 2023
	1 more at 1.9.		
Rushing TDs	2 at Auburn, Oct 29, 2022		
_	1 vs. Kent St., Sep 09, 2023		
	1 vs. South Carolina, Sep 10, 2022		
Receptions	4 at BYU, Oct 15, 2022		
	3 at LSU, Sep 23, 2023		
	2 at Ole Miss, Oct 06, 2023		
	1 at Alabama, Oct 13, 2023		
	1 vs. BYU, Sep 16, 2023		
	5 more at 1.		

		100-Ya	ard Rushing Games (1)): Regular Season		
DATE	TEAM	ATT.	YDS.	AVG.	LG	TD
12/28/22	at Arkansas	20	112	5.6	26	2

			2023	•	-Game Re SHING	gular Se	eason S	TATISTI		isas) EIVING				
DATE	OPPONENT	P/S	NO.	YDS.	AVG.	LG	TD	NO.	YDS.	AVG.	LG	TD	W/L	SCORE
09/02	Western Caro.	Р	3	15	5.0	7	0	1	1	1.0	1	0	W	56-13
09/09	Kent St.	Р	10	34	3.4	9	1	0	0	0.0	0	0	W	28-6
09/16	BYU	Р	13	47	3.6	15	0	1	7	7.0	7	0	L	31-38
09/23	at LSU	Р	15	78	5.2	15	0	3	35	11.7	26	0	L	31-34
09/29	at Texas A&M	Р	6	3	0.5	5	0	0	0	0.0	0	0	L	22-34
10/06	at Ole Miss	Р	4	10	2.5	11	0	2	15	7.5	16	0	L	20-27
10/13	at Alabama	S	14	26	1.9	5	0	1	14	14.0	14	1	L	21-24
10/20	Mississippi St.					D	D NOT	PLAY					L	3-7
11/03	at Florida					D	D NOT	PLAY					W	39-36+
2023 t	otals	7-1	65	213	3.3	15	1	8	72	9.0	26	1	3-6	

^{+ -} Overtime



2023 Preseason Fourth-Team All-SEC (Phil Steele) 2020 First-Team All-SEC (AP, Coaches) 2020, 2021 SEC Academic Honor Roll

2023 (REDSHIRT SENIOR): Carded three tackles with 2.0 tackles for loss (-11), including 1.5 sacks for a loss of nine yards, in win against Kent State ... Recorded a career high 1.5 sacks in the win ... Named SEC Defensive Lineman of the Week (Sept. 11) ... Had two tackles for a loss of five yards vs. BYU ... Posted one tackle and a QB hurry vs. Texas A&M ... Tied his single game high in tackles for loss with three at Ole Miss ... Totaled four stops, including three tackles for loss, a sack and a QB hurry at Ole Miss ... Had one tackle at Alabama ... Recorded a QB hurry vs. Mississippi State ... Posted three tackles and a QB hurry vs. Florida.

At Missouri

2022 (REDSHIRT SENIOR): Saw action in all 13 games, making 11 starts, to run his total to 47 games in his career for the Tigers ... Finished the regular season with 21 total tackles, 2.5 TFLs and a sack ... Made three tackles and 0.5 tackles for loss at Auburn (Sept. 24) ... Had three tackles, 1.5 tackles for loss and a sack against Georgia (Oct. 1) ... Recorded three tackles against Kentucky (Nov. 5) ... Transferred to Arkansas following the season and participated in spring practice.

2021 (REDSHIRT JUNIOR): Started all 13 games on the defensive line with 34 tackles, 23 of which were solo stops ... Racked up 10 tackles for loss for 56 yards ... Had 3.5 sacks and tied for the team lead with four QB hurries ... Forced a fumble in the season opener against Central Michigan (Sept. 4) and recovered a fumble against South Carolina (Nov. 13) ... Recorded 3.5 TFL against Florida (Nov. 20) to earn SEC Defensive Lineman of the Week honors.

2020 (REDSHIRT SOPHOMORE): First-team All-SEC selection by the Associated Press and the league's coaches ... Recorded 23 tackles, 6.0 TFL, 6.0 sacks, seven quarterback hurries and a forced fumble ... His 6.0 sacks led the team and 6.0 TFL ranked third on the squad ... Recorded sacks in six of 10 games ... Made three tackles and notched a sack in first action vs. No. 2 Alabama (Sept. 26) ... Made three tackles and had 1.0 sack at No. 20 Tennessee (Oct. 3) ... Registered 1.0 sack, three tackles and four quarterback hurries vs. No. 17/16 LSU (Oct. 10) ... Recorded four tackles and 1.0 sack against No. 12/10 Georgia (Dec. 12) ... Had a career-high five tackles and 1.0 sack vs. Arkansas (Dec. 5).

2019 (SOPHOMORE): Redshirted during his second season at Missouri.

2018 (FRESHMAN): Saw action in all 13 games ... Totaled seven tackles, including one quarterback sack, which came in the regular-season finale against Arkansas (Nov. 23) as the Tigers pitched their first conference shutout (38-0) since 2010 ... Made two tackles in Mizzou's Homecoming win over Memphis (Oct. 20).

HIGH SCHOOL: Rivals.com rated him as a three-star prospect at DE and the No. 19 prospect in the state of South Carolina ... 247Sports.com rated him a two-star prospect ... Participated in the South Carolina Shrine Bowl ... Guided Irmo to its first six-win season since 2013 as a senior in 2017 ... Led the team with 13.0 sacks and 23 additional quarterback hurries ... Finished third on the team with 72 tackles from his defensive end spot ... Forced three fumbles as a senior.

PERSONAL: Son of Tawanna Jeffcoat and Chatric Darby ... Has two siblings, Raniyah Williams and Fa'Quon Jeffcoat.

ARKANSASRAZORBACKS.COM

			Regi	ular Seasc	n Compa	rison: Def	ensive	Auburn						
			Ţ	ACKLES								1	MISC	
DATE OPP	W/L	GP/GS	TOT	SOLO	ASST	SACK	YDS.	INT	TFL	PD	QH	TD	FF	FR
9/24/2 Tigers @ 2 Tigers	L	S	3	2	1	0.0	0.0	0	0	0	0	0	0	0
Totals	0/1	1/1	3	2	1	0.0	0.0	0	0	0	0	0	0	0

						R	egu	lar Se	ason	Defe	nsive	e Sta	atistic	s												
							TA	CKLE	S			IN	ΓERC	EPT	ION	S		0. F	UMB			S	T		MI	SC
DATE	TEAM	GP	GS	ΤK	S	Α	TFL	YDS	SK	YDS	QH	NO	YDS	LG	TD	PD	FF	FR	TD YI	os	TK	S A	FF	FR	S	Α
2018	Missouri	13	0	7	6	1	1	1	1.0	2.0	3	0	0	0	0	0	0	0	0	0	0	0 0	0	0	0	0
2020	Missouri	9	6	23	18	5	6	6	6.0	32.0	7	0	0	0	0	0	1	0	0	0	0	0 0	0	0	0	0
2021	Missouri	13	13	34	23	11	9	10	3.5	37.0	4	0	0	0	0	1	1	1	2	0	0	0 0	0	0	0	0
2022	Missouri	13	11	21	14	7	1	2	1.0	5.0	3	0	0	0	0	0	0	0	0	0	0	0 0	0	0	0	0
2023	Arkansas	8	8	14	6	8	6	7	2.5	14.0	4	0	0	0	0	0	0	0	0	0	0	0 0	0	0	0	0
Totals		56	38	99	67	32	23	26.5	14.0	90.0	21	0	0	0	0	1	2	1	2	0	0	0 0	0	0	0	0

	SINGLE-GA	ME HIGHS: DEFENSIVE	
Total Tackles	5 at Arkansas, Nov 26, 2021	Forced Fumbles	1 vs. Central Mich., Sep 04, 2021
	4 at Ole Miss, Oct 06, 2023	Fumble Recoveries	1 vs. South Carolina, Nov 13, 2021
	4 vs. Florida, Nov 20, 2021	Tackles For Loss	3 at Ole Miss, Oct 06, 2023
	3 vs. Kent St., Sep 09, 2023		3 vs. Florida, Nov 20, 2021
	3 vs. Kentucky, Nov 05, 2022		2 vs. BYU, Sep 16, 2023
	8 more at 3.		1 vs. Kent St., Sep 09, 2023
Solo Tackles	3 at Ole Miss, Oct 06, 2023		1 vs. Georgia, Oct 01, 2022
	3 vs. Florida, Nov 20, 2021		9 more at 1.
	3 at Boston College, Sep 25, 20211 more at 3.		
Sacks	1.5 vs. Kent St., Sep 09, 2023		
	1.0 at Ole Miss, Oct 06, 2023		
	1.0 vs. Georgia, Oct 01, 2022		
	1.0 vs. Florida, Nov 20, 2021 5 more at 1.0.		
Passas Nafansad	1 vs. North Texas, Oct 09, 2021		

			2023 G	ame-	•	ame	_		Seas ERC I						Arka UME		;)	S	_		MIS	20		
DATE	OPPONENT	P/S	TK S A SK			YDS											ΓK :				S		W/L	SCORE
09/02	Western Caro.	S	0 0 0 0.0	0.0	0	0	0	0	0	0	0	0	0	0	0	0	0	0 0	0	0	0	0	W	56-13
09/09	Kent St.	S	3 1 2 1.5	9.0	1	2	0	0	0	0	0	0	0	0	0	0	0	0 0	0	0	0	0	W	28-6
09/16	BYU	S	2 2 0 0.0	0.0	2	2	0	0	0	0	0	0	0	0	0	0	0	0 0	0	0	0	0	L	31-38
09/23	at LSU	S	0.0 0 0.0	0.0	0	0	0	0	0	0	0	0	0	0	0	0	0	0 0	0	0	0	0	L	31-34
09/29	at Texas A&M	S	1 0 1 0.0	0.0	0	0	1	0	0	0	0	0	0	0	0	0	0	0 0	0	0	0	0	L	22-34
10/06	at Ole Miss	S	4 3 1 1.0	5.0	3	3	1	0	0	0	0	0	0	0	0	0	0	0 0	0	0	0	0	L	20-27
10/13	at Alabama	S	1 0 1 0.0	0.0	0	0	0	0	0	0	0	0	0	0	0	0	0	0 0	0	0	0	0	L	21-24
10/20	Mississippi St.								DID I	10 <i>N</i>	ΓPL	ΑY											L	3-7
11/03	at Florida	S	3 0 3 0.0	0.0	0	0	1	0	0	0	0	0	0	0	0	0	0	0 0	0	0	0	0	W	39-36+
2023 to	otals	8-8	14 6 8 2.5	14.0	6	7	3	0	0	0	0	0	0	0	0	0	0	0 0	0	0	0	0	3-6	

^{+ -} Overtime



2023 (JUNIOR): Totaled five tackles (four solo), one forced fumble and one interception in season opener vs. Western Carolina ... Part of a Razorback defense that picked off four passes vs. the Catamounts ... Had eight tackles (three solo) and 0.5 tackle for loss vs. Kent State ... Recorded three tackles at LSU ... Charted five tackles vs. Texas A&M ... Set a career high in tackles after leading the Hogs with 11 (four solo) at Ole Miss ... His 11-tackle performance was also his first double-digit tackle game ... Had three tackles and two PBUs at Alabama ... Posted five tackles, including a tackle for a loss of four yards, vs. Mississsippi State ... Tallied three tackles, a PBU and a QB hurry vs. Florida.

2022 (SOPHOMORE): Played in 12 games with seven starts, making a career-best 35 tackles with 2.5 tackles for loss and a forced fumble ... Recorded a pair of tackles in season-opening win over Cincinnati (Sept. 3) ... Earned his first start of the season vs. South Carolina (Sept. 10), making three tackles, including a sack, to go with a forced fumble in the victory ... Tallied a career-best 1.5 tackles for loss as part of five-tackle game vs. Missouri State (Sept. 17) ... Recorded six stops vs. Texas A&M (Sept. 24) ... Made three tackles vs. Alabama (Oct. 1) ... Logged a pair of tackles at Mississippi State (Oct. 8) ... Posted a career-high eight tackles vs. LSU (Nov. 12) ... Finished the season with three tackles at Missouri (Nov. 25) and one stop in victory over Kansas in the AutoZone Liberty Bowl (Dec. 28).

2021 (FRESHMAN): Appeared in 11 games with three starts as a true freshman ... Finished with 24 tackles with nine being solo and 15 being assisted stops ... Totaled two tackles for loss ... According to Pro Football Focus, saw action in 337 snaps with 269 coming on defense and 68 on special teams ... Registered six games with multiple tackles ... Recorded first career tackle in season opening win over Rice (Sept. 4) ... Finished with two stops including a tackle for loss against Georgia Southern (Sept. 18) ... Compiled four tackles, including a tackle for a loss at Georgia (Oct. 2) ... Made one solo stop against Ole Miss (Oct. 9) ... Filed one assisted tackle versus Auburn (Oct. 16) ... Made first career start, tallying two assisted stops in win over UAPB (Oct. 23) ... Logged second straight start and totaled three tackles in win over Mississippi State (Nov. 6) ... Recorded third consecutive start, finishing with a career high six tackles in road win at LSU (Nov. 13) ... Charted three stops at Alabama (Nov. 20) ... Totaled one solo stop in Outback Bowl win over Penn State (Jan. 1).

HIGH SCHOOL: Consensus three-star prospect by 247Sports, Rivals and ESPN ... Rated the No. 44 safety in the country by ESPN ... Played on both sides of the ball, seeing time at quarterback, wide receiver, running back, cornerback and safety for head coach Jamie Abrams at Cedartown High School ... Named the No. 26 player in Georgia by 247Sports ... As a senior, rushed 48 times for 347 yards (7.2 ypc) and five touchdowns, made 17 receptions for 336 yards (19.8 ypc) and three touchdowns, while also adding 17 tackles, three interceptions, a pass deflection, a forced fumble and a fumble recovery ... As a senior, won a Region 7A-4 Conference championship ... CHOSE ARKANSAS OVER: South Carolina, Georgia Tech, Oklahoma, Kansas State, Virginia and others.

PERSONAL: Born July 22, 2003

			Regi	ılar Seasc	n Compa	rison: Def	ensive	Auburn						
			Ţ	ACKLES								1	MISC	
DATE OPP	W/L	GP/GS	TOT	SOLO	ASST	SACK	YDS.	INT	TFL	PD	QH	TD	FF	FR
10/16/ Razorbacks 21 vs. Tigers	L	Р	1	0	1	0.0	0.0	0	0	0	0	0	0	0
Totals	0/1	1/0	1	0	1	0.0	0.0	0	0	0	0	0	0	0

						Re	egula	ır Sea	son	Defe	nsiv	e St	atisti	cs													
							TAC	KLES	;			IN	ΓERC	EPT	ION	IS		0. F	UM	В		5	T			MIS	C
DATE	TEAM	GP	GS	TK	S	Α	TFL	YDS	SK	YDS	QH	NO	YDS	LG	TD	PD	FF	FR	TD	YDS	TK :	S	A F	F F	R	S	Α
2021	Arkansas	11	3	24	9	15	2	2	0.0	0.0	0	0	0	0	0	0	0	0	0	0	0	0	0	0	0	0	0
2022	Arkansas	12	7	35	18	17	2	2	1.5	8.0	3	0	0	0	0	0	1	0	0	0	0	0	0	0	0	0	0
2023	Arkansas	8	6	45	22	23	1	1	0.0	0.0	1	1	0	0	0	3	1	0	0	0	0	0	0	0	0	0	0
Totals		31	16	104	49	55	5	6	1.5	8.0	4	1	0	0	0	3	2	0	0	0	0	0	0	0	0	0	0

	SINGLE-GAME H	IGHS: DEFENSIVE	
Total Tackles	11 at Ole Miss, Oct 06, 2023 8 vs. Kent St., Sep 09, 2023	Forced Fumbles	1 vs. Western Caro., Sep 02, 2023 1 vs. South Carolina, Sep 10, 2022
	8 vs. LSU, Nov 12, 2022 6 at Texas A&M, Sep 24, 2022	Tackles For Loss	1 vs. Mississippi St., Oct 20, 2023 1 vs. Missouri St., Sep 17, 2022
Solo Tackles	6 at LSU, Nov 13, 2021 4 vs. Mississippi St., Oct 20, 2023		1 vs. South Carolina, Sep 10, 2022 2 more at 1.
oolo Tuonico	4 at Ole Miss, Oct 06, 2023 4 vs. Western Caro., Sep 02, 2023 3 vs. Kent St., Sep 09, 2023	Interceptions	1 vs. Western Caro., Sep 02, 2023
Sacks	3 more at 3. 1.0 vs. South Carolina, Sep 10, 2022		
Passes Defensed	0.5 vs. Missouri St., Sep 17, 2022 2 at Alabama, Oct 13, 2023		

				20)23 Gai	ne-B	y-Ga	me R	Regu	lar S	easc	n S	TA	ΓIS	TIC:	S (A	Arkar	ısas	()							
					TA	CKLE	S			INT	ERCI	ΕPΤ	ION	IS	(). F	UME	3		SI			MIS	SC		
DATE	OPPONENT	P/S	TK	S	A SK	YDS	TFL	YDS	QH	' ОИ	YDS	LG	TD I	PD	FF	FR	TD Y	'DS	ΤK	S A	FF	FR	S	Α	W/L	SCORE
09/02	Western Caro.	S	5	4	1 0.0	0.0	0	0	0	1	0	0	0	0	1	0	0	0	0	0 0	0	0	0	0	W	56-13
09/09	Kent St.	S	8	3	5 0.0	0.0	0	0	0	0	0	0	0	0	0	0	0	0	0	0 0	0	0	0	0	W	28-6
09/16	BYU	Р	2	1	1 0.0	0.0	0	0	0	0	0	0	0	0	0	0	0	0	0	0 0	0	0	0	0	L	31-38
09/23	at LSU	S	3	1	2 0.0	0.0	0	0	0	0	0	0	0	0	0	0	0	0	0	0 0	0	0	0	0	L	31-34
09/29	at Texas A&M	Р	5	2	3 0.0	0.0	0	0	0	0	0	0	0	0	0	0	0	0	0	0 0	0	0	0	0	L	22-34
10/06	at Ole Miss	S	11	4	7 0.0	0.0	0	0	0	0	0	0	0	0	0	0	0	0	0	0 0	0	0	0	0	L	20-27
10/13	at Alabama	S	3	1	2 0.0	0.0	0	0	0	0	0	0	0	2	0	0	0	0	0	0 0	0	0	0	0	L	21-24
10/20	Mississippi St.)ID N	ОТ	PLA	λY											L	3-7
11/03	at Florida	S	3	2	1 0.0	0.0	0	0	1	0	0	0	0	1	0	0	0	0	0	0 0	0	0	0	0	W	39-36+
2023 to	otals	8-6	40	18	22 0.0	0.0	0	0	1	1	0	0	0	3	1	0	0	0	0	0 0	0	0	0	0	3-6	

^{+ -} Overtime



2023 (REDSHIRT FRESHMAN): Burst onto the scene at Ole Miss, setting new career-highs in receptions (7), receiving yards (90), and receiving touchdowns (2) ... He hauled in five receptions for 56 yards on the Razorbacks' opening drive of the game ... He capped off the drive with a three-yard touchdown catch, the second of his career and his first since against Kansas in the 2022 Liberty Bowl ... He is the third Arkansas player with multiple receiving touchdowns in a game this season, along with WR Andrew Armstrong (2 TD vs. Kent State) and TE Luke Hasz (2 TD at LSU) ... Had one reception for 24 yards in start vs. Alabama ... Caught one pass for 19 yards vs. Mississippi State ... Caught two passes for 37 yards before leaving the game with an injury in the first quarter vs. Florida.

2022 (FRESHMAN): Played in five games and preserved his redshirt with new NCAA rule allowing bowl games to not count towards redshirt rules ... Saw action in each of the team's first four games, primarily on special teams ... Caught his one and only pass of the season in the AutoZone Liberty Bowl victory over Kansas (Dec. 28), a 17-yard touchdown in the first quarter.

HIGH SCHOOL: Enrolled early at Arkansas and participated in spring practices ... A consensus three-star prospect according to 247Sports, Rivals and ESPN ... Rated the No. 55 player in Georgia and the No. 29 tight end in the country by Rivals ... Played tight end and was a three-year starter for head coach Dean Fabrizio at Lee County High School ... Hauled in 22 receptions for 307 yards (14.0 ypc) and five touchdowns as a senior ... Named first team in Region 1-6A and helped the team to an 11-2 record and state quarterfinal appearance ... As a junior, made 17 catches for 258 yards (15.2 ypc) and 11 touchdowns ... Member of a 12-2 team that reached the state title game ... CHOSE ARKANSAS OVER: South Carolina, Tennessee, Nebraska, UCF, Georgia Tech and others.

PERSONAL: Son of Donta and Vanessa Washington ... Has one sister, Aiya ... Born June 8, 2004.

				Regular	Season	Return St	tatistics					
			KICKOFF	RETURNS					PUNT RET	JRNS		
DATE	TEAM	RET.	YDS.	AVG.	LG	TD	NO.	FC	YDS.	AVG.	LG	TD
2022	Arkansas	0	0	0.0	0	0	0	0	0	0.0	0	0
2023	Arkansas	0	0	0.0	0	0	0	0	0	0.0	0	0
Totals		0	0	0.0	0	0	0	0	0	0.0	0	0

SINGLE-GAME HIGHS: RECEIVING

Receptions 7 at Ole Miss, Oct 06, 2023

1 vs. Mississippi St., Oct 20, 2023

1 at Alabama, Oct 13, 2023

Receiving Yards 90 at Ole Miss, Oct 06, 2023

24 at Alabama, Oct 13, 2023

19 vs. Mississippi St., Oct 20, 2023

Receiving Average 12.9 at Ole Miss, Oct 06, 2023

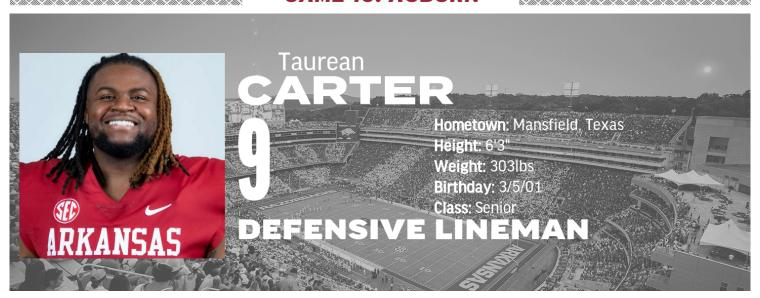
Receiving TDs All-Purpose Yards

2 at Ole Miss, Oct 06, 2023 90 at Ole Miss, Oct 06, 2023 24 at Alabama, Oct 13, 2023

19 vs. Mississippi St., Oct 20, 2023

			2023	•	-Game Re EIVING	gular Se	eason S	TATISTI	CS (Arkan RU :	sas) SHING				
DATE	OPPONENT	P/S	NO.	YDS.	AVG.	LG	TD	NO.	YDS.	AVG.	LG	TD \	N/L	SCORE
09/02	Western Caro.	Р	0	0	0.0	0	0	0	0	0.0	0	0	W	56-13
09/09	Kent St.	Р	0	0	0.0	0	0	0	0	0.0	0	0	W	28-6
09/16	BYU	Р	0	0	0.0	0	0	0	0	0.0	0	0	L	31-38
09/23	at LSU	Р	0	0	0.0	0	0	0	0	0.0	0	0	L	31-34
09/29	at Texas A&M	Р	0	0	0.0	0	0	0	0	0.0	0	0	L	22-34
10/06	at Ole Miss	Р	7	90	12.9	34	2	0	0	0.0	0	0	L	20-27
10/13	at Alabama	S	1	24	24.0	24	0	0	0	0.0	0	0	L	21-24
10/20	Mississippi St.					DI	D NOT	PLAY					L	3-7
11/03	at Florida	S	2	37	18.5	25	0	0	0	0.0	0	0	W	39-36+
2023 to	otals	8-2	10	151	15.1	34	2	0	0	0.0	0	0	3-6	

^{+ -} Overtime



2020, 2021, 2022 Fall SEC Academic Honor Roll

2023 (REDSHIRT SENIOR): Made three tackles, including a sack for a loss of four yards, and had a QB hurry in season opener vs. Western Carolina ... Had four tackles and a 0.5 tackle for a loss of a yard against Kent State ... Totaled four tackles and a 0.5 tackle for loss against BYU ... Registered one tackle at LSU ... Had a tackle vs. Texas A&M ... Had one tackle at Ole Miss ... Registered a tackle vs. Mississippi State ... Charted three tackles vs. Florida.

2022 (REDSHIRT JUNIOR): Missed the entire season after enduring a knee injury near the end of spring practice.

2021 (REDSHIRT SOPHOMORE): Appeared in all 13 games totaling 24 tackles, three tackles for loss, one sack and one pass break-up ... Registered five games with multiple tackles ... According to Pro Football Focus, played in 262 snaps with 244 at defensive line and 18 on special teams ... Made a career high six tackles and 0.5 tackles for loss in season opening win over Rice (Sept. 4) ... Made one assisted stop and broke up one pass in win against Texas (Sept. 11) ... Collected four tackles in victory versus Georgia Southern (Sept. 18) ... Recorded one stop in win over Texas A&M (Sept. 25) ... Made two stops against Georgia (Oct. 2) ... Filed one assisted stop at Ole Miss (Oct. 09) ... Logged one solo stop against Auburn (Oct. 16) ... Finished with three tackles in win over UAPB (Oct. 23) ... Made first career sack in road victory over LSU (Nov. 13) ... Totaled one tackle for loss at Alabama (Nov. 20) ... Posted three assisted stops in win against Missouri (Nov. 26).

strong>REDSHIRT FRESHMAN (2020): Played in eight games and made one start against LSU (Nov. 21) ... Totaled 11 tackles (four solo) and one pass broken up ... Made two stops in the season opener and broke up a pass against Georgia (Sept. 26) ... Had one tackle at Texas A&M (Oct. 31) ... Totaled a career-high three tackles in the win against Tennessee (Nov. 7) ... Wrapped up one tackle at Florida (Nov. 14) ... Tied career-high with three stops against LSU (Nov. 21) ... Registered one tackle in the season finale against Alabama (Dec. 12) ... According to Pro Football Focus, played in 155 defensive and 10 special teams snaps ... Posted a season-best defensive game grade of 71.1 against Georgia ... Recorded three games with a tackling grade over 70.

FRESHMAN (2019): Did not play during the 2019 season.

HIGH SCHOOL: Three-star prospect by Rivals, 247Sports and ESPN ... Rated as the No. 30 defensive tackle in the country by Rivals ... Ranked No. 51 overall in the state of Texas by 247Sports ... Four-year varsity letterwinner at Mansfield Legacy High School in Mansfield, Texas ... Tallied 28 total tackles, eight for loss with four sacks, 15 quarterback hurries and a forced fumble in 2018 ... Invited to play in the Offense-Defense All-American Bowl on Dec. 31 ... Racked up 63 total tackles, 38 solo, with 14 for loss as a junior in 2017 ... Posted seven sacks with a forced fumble, helping the Broncos to a 10-3 overall record and a berth in the Texas High School Football 5A-II semifinals ... Had 66 tackles, 39 solo, with six for loss, all sacks, and seven QBH as a sophomore on the 11-3 state quarterfinal Mansfield Legacy squad ... CHOSE ARKANSAS OVER: Florida, Michigan State, Oklahoma State, Purdue, TCU, Texas, Texas Tech, Wisconsin and others.

PERSONAL: Taurean Carter (tour-ee-an) ... Born March 5, 2001 ... Son of Chantal Brown and Taurean Carter Sr. ... Has four siblings, Z'Kharyah, Anthony, Don and Natilya.

				ular Seasc ACKLES	on Compa	rison: Def	ensive -	Auburn				N	MISC	
DATE OPP	W/L	GP/GS	TOT	SOLO	ASST	SACK	YDS.	INT	TFL	PD	QH	TD	FF	FR
10/16/ Razorbacks 21 vs. Tigers	L	Р	1	1	0	0.0	0.0	0	0	0	0	0	0	0
Totals	0/1	1/0	1	1	0	0.0	0.0	0	0	0	0	0	0	0

	Regular Season Defensive Statistics																									
							TACKLES					IN	TERCI	EPT	ION	IS	(0. F	UMI	В		S	MISC			
DATE	TEAM	GP	GS T	ΓK	S	Α	TFL	YDS	SK	YDS	QH	NO	YDS	LG	TD	PD	FF	FR	TD	YDS	TK	S A	\ FF	FR	S	Α
2020	Arkansas	8	1 1	11	4	7	0	0	0.0	0.0	0	0	0	0	0	1	0	0	0	0	0	0 () (0 (0	0
2021	Arkansas	13	0 2	24	6	18	2	3	1.0	2.0	0	0	0	0	0	1	0	0	0	0	0	0 () (0 (0	0
2022	Arkansas	1	0	0	0	0	0	0	0.0	0.0	0	0	0	0	0	0	0	0	0	0	0	0 () (0 (0	0
2023	Arkansas	8	4 1	18	5	13	1	2	1.0	4.0	1	0	0	0	0	0	0	0	0	0	0	0 () (0 (0	0
Totals		30	5 5	53	15	38	3	5	2.0	6.0	1	0	0	0	0	2	0	0	0	0	0	0 () (0 (0	0

SINGLE-GAME HIGHS: DEFENSIVE

Total Tackles 6 vs. Rice, Sep 04, 2021

4 vs. BYU, Sep 16, 2023

4 vs. Kent St., Sep 09, 2023

4 vs. Ga. Southern, Sep 18, 2021

3 vs. Western Caro., Sep 02, 2023

...2 more at 3.

Solo Tackles 2 vs. Western Caro., Sep 02, 2023

1 at Texas A&M, Sep 29, 2023

1 vs. BYU, Sep 16, 2023

1 at LSU, Nov 13, 2021

...5 more at 1.

Sacks 1.0 vs. Western Caro., Sep 02, 2023

1.0 at LSU, Nov 13, 2021

Passes Defensed 1 vs. Texas, Sep 11, 2021

1 vs. Georgia, Sep 26, 2020

Tackles For Loss 1 vs. Western Caro., Sep 02, 2023

1 at LSU, Nov 13, 2021

1 vs. Ark.-Pine Bluff, Oct 23, 2021

			2	2023 Game-By-Game Regular Season STATISTICS (Arkansas) TACKLES INTERCEPTIONS O. FUMB ST													N A I C	20							
DATE	OPPONENT	P/S	TK S				YDS	QH										TK	S S A			MIS S		W/L	SCORE
09/02	Western Caro.	S	3 2	1 1.0	4.0	1	1	1	0	0	0	0	0	0	0	0	0	0	0 0	0	0	0	0	W	56-13
09/09	Kent St.	S	4 0	4 0.0	0.0	0	0	0	0	0	0	0	0	0	0	0	0	0	0 0	0	0	0	0	W	28-6
09/16	BYU	S	4 1	3 0.0	0.0	0	0	0	0	0	0	0	0	0	0	0	0	0	0 0	0	0	0	0	L	31-38
09/23	at LSU	S	1 0	1 0.0	0.0	0	0	0	0	0	0	0	0	0	0	0	0	0	0 0	0	0	0	0	L	31-34
09/29	at Texas A&M	Р	1 1	0 0.0	0.0	0	0	0	0	0	0	0	0	0	0	0	0	0	0 0	0	0	0	0	L	22-34
10/06	at Ole Miss	Р	1 0	1 0.0	0.0	0	0	0	0	0	0	0	0	0	0	0	0	0	0 0	0	0	0	0	L	20-27
10/13	at Alabama	Р	0 0	0.0	0.0	0	0	0	0	0	0	0	0	0	0	0	0	0	0 0	0	0	0	0	L	21-24
10/20	Mississippi St.									DID 1	TOP	PL	ΑY											L	3-7
11/03	at Florida	Р	3 1	2 0.0	0.0	0	0	0	0	0	0	0	0	0	0	0	0	0	0 0	0	0	0	0	W	39-36+
2023 to	otals	8-4	17 5	12 1.0	4.0	1	2	1	0	0	0	0	0	0	0	0	0	0	0 0	0	0	0	0	3-6	

^{+ -} Overtime



2023 (FRESHMAN): Recorded three tackles and a PBU vs. Western Carolina ... Making his first career start, compiled two stops and a PBU vs. BYU ... Had three tackles in start vs. Texas A&M ... Made start at Ole Miss, posting three tackles and two PBUs ... Did not play vs. Alabama due to injury ... Filed two tackles vs. Mississippi State ... Totaled four tackles (three solo) and a forced fumble that was returned for 33 yards for a touchdown in the first quarter ... His fumble return touchdown was the Razorbacks' nation-leading fourth defensive touchdown of the season.

High School: A consensus four-star prospect according to 247Sports, Rivals, ESPN and On3 ... No. 141 prospect in Top247 rankings ... No. 217 prospect in ESPN 300 rankings ... No. 208 prospect in Rivals250 rankings ... Rated the No. 8 cornerback nationally and the No. 9 player in Texas by On3 ... Rated the No. 12 cornerback in the country and the No. 26 player in Texas by 247Sports ... Played on both sides of the ball for Jeff Rayburn at Lone Star High School in Frisco, Texas ... As a sophomore on the varsity squad, caught one pass for a 23-yard touchdown ... Racked up 20 tackles, recorded a pair of interceptions and totaled seven pass breakups ... Returned nine kickoffs for 275 yards (30.6 avg), including a season-long 82-yard touchdown return ... As a junior, totaled 38 receptions for 467 yards (12.3 ypc) and two touchdowns ... As a senior, caught 41 passes for 566 yards (13.8 ypc) and six touchdowns ... Also completed one pass for a 10-yard touchdown ... Totaled 27 tackles, including 1.0 tackle for loss ... Recorded 10 pass breakups and five interceptions ... Blocked one field goal ... Returned eight punts for 99 yards and a touchdown ... Had one kick return for 55 yards ... Son of Ronnie and Brandy Braxton ... Has two siblings, Braylon and Kaylah ... Brother, Braylon, plays football at Tulsa ... Birthdate: March 25, 2004 ... CHOSE ARKANSAS OVER: Baylor, Boston College, Cal, Colorado, Illinois, Kansas, Kansas State, LSU, Maryland Miami (FL), Michigan State, Nebraska, Northwestern, Oklahoma State, Ole Miss, Oregon State, Penn State, SMU, Stanford, TCU, Tennessee, Utah, Vanderbilt and others.

						Reg	ular S	Seas	on De	efen	sive	Statis	stics	3												
						T/	CKL	ES			IN'	TERC	EPT	TION	S		0. F	UM	В			ST			MIS	SC
DATE	TEAM	GP	GS	ΤK	S A	TFL	YDS	SK	YDS	QH	NO	YDS	LG	TD	PD	FF	FR	TD	YDS	TK	S	Α	FF	FR	S	Α
2023	Arkansas	7	4	17	9 8	0	0	0.0	0.0	0	0	0	0	0	5	1	1	2	33	0	0	0	0	0	0	0
Totals		7	4	17	9 8	0	0	0.0	0.0	0	0	0	0	0	5	1	1	2	33	0	0	0	0	0	0	0

SINGLE-GAME HIGHS: DEFENSIVE

Total Tackles 3 at Ole Miss, Oct 06, 2023

3 at Texas A&M, Sep 29, 2023 3 vs. Western Caro., Sep 02, 2023

2 vs. Mississippi St., Oct 20, 2023

...1 more at 2.

Solo Tackles 2 at Texas A&M, Sep 29, 2023

2 vs. Western Caro., Sep 02, 2023

1 at Ole Miss, Oct 06, 2023 1 vs. BYU, Sep 16, 2023

Passes Defensed 2 at Ole Miss, Oct 06, 2023 1 at LSU, Sep 23, 2023 1 vs. BYU, Sep 16, 2023

1 vs. Western Caro., Sep 02, 2023

			2023 G T /	ame- ACKL		ame	Regi		Seas						Arka UM I		s)	ST			MIS	sc		
DATE	OPPONENT	P/S	TK S A SK	YDS	TFL	YDS	QH I	۷O	YDS	LG	TD I	PD					TK S	A	FF		S	A	W/L	SCORE
10/13	at Alabama							OID	NOT	PLA	.Y (I	NJ	URY)									L	21-24
10/06	at Ole Miss	S	3 1 2 0.0	0.0	0	0	0	0	0	0	0	2	0	0	0	0	0 0	0	0	0	0	0	L	20-27
11/03	at Florida	S	4 3 1 0.0	0.0	0	0	0	0	0	0	0	0	1	1	2	33	0 0	0	0	0	0	0	W	39-36+
10/20	Mississippi St.								DID	NOT	PL	AY.											L	3-7
09/02	Western Caro.	Р	3 2 1 0.0	0.0	0	0	0	0	0	0	0	1	0	0	0	0	0 0	0	0	0	0	0	W	56-13
09/09	Kent St.	Р	0 0 0 0.0	0.0	0	0	0	0	0	0	0	0	0	0	0	0	0 0	0	0	0	0	0	W	28-6
09/16	BYU	S	2 1 1 0.0	0.0	0	0	0	0	0	0	0	1	0	0	0	0	0 0	0	0	0	0	0	L	31-38
09/23	at LSU	Р	0.0 0 0.0	0.0	0	0	0	0	0	0	0	1	0	0	0	0	0 0	0	0	0	0	0	L	31-34
09/29	at Texas A&M	S	3 2 1 0.0	0.0	0	0	0	0	0	0	0	0	0	0	0	0	0 0	0	0	0	0	0	L	22-34
2023 to	otals	7-4	15 9 6 0.0	0.0	0	0	0	0	0	0	0	5	1	1	2	33	0 0	0	0	0	0	0	3-6	

^{+ -} Overtime



2023 (REDSHIRT SENIOR): Totaled two tackles and a PBU vs. Kent State ... Had three stops vs. BYU ... Logged a season high eight stops at LSU ... Had five tackles vs. Texas A&M ... Tallied seven tackles (three solo) at Ole Miss ... Recorded four tackles at Alabama ... Recorded five tackles and an interception vs. Mississippi State ... Compiled five tackles and a PBU vs. Florida.

At Baylor

2022 (REDSHIRT SENIOR): Earned Second-Team All-Big 12 honors from the Associated Press and Pro Football Network ... Also named Fourth-Team All-Big 12 by Phil Steele and earned honorable mention all-league honors from the league's coaches ... Played in all 13 games with 12 starts at the STAR position ... Played several early season games with a hard cast on his hand ... Finished the year ranked second on the team with 82 tackles, including 10 tackles for a loss and two sacks to go with three forced fumbles, one interception and four pass breakups ... Had two games with 10-plus tackles ... Opened the year with four stops and a breakup vs. Albany (9/3) ... Had four tackles and half a tackle for a loss at No. 21 BYU (9/10), also breaking up a pass ... Had nine tackles and forced a fumble in a win over Texas State (9/17) ... Went for seven stops and a tackle for a loss in a win at lowa State (9/24) ... Had seven tackles and 1.5 for a loss vs. No. 7 Oklahoma State (10/1) ... Finished with five tackles at West Virginia (10/13) ... Had four stops, including a sack and a pass breakup, in a win over Kansas (10/22) ... Had eight tackles, a tackle for a loss and an interception in a win at Texas Tech (10/29) ... Had seven tackles and a breakup in a win at Oklahoma (11/5) ... Totaled a season-best 11 tackles with two for a loss vs. No. 19 Kansas State (11/12) ... Had four tackles vs. No. 4 TCU (11/19) ... Recorded a 17-yard sack and forced two fumbles to go with 10 tackles at No. 23 Texas (11/25) ... Had two stops vs. Air Force in the Armed Forces Bowl (12/22) ... Was named preseason Fourth-Team All-Big 12 selection by Athlon.

2021 (REDSHIRT JUNIOR): Played 12 games starting the final eight games in 2021 ... Finished seventh on the team with 30 tackles ... Set a Sugar Bowl Record with a 96-yard interception return for a touchdown against Ole Miss ... Had one tackle in his season debut at Kansas (9/18) ... Notched six solo tackles including a tackle for loss and a pass breakup against lowa State (9/25) ... Recorded four solo tackles in his career-first start at Oklahoma State (10/2) ... Tallied five tackles against West Virginia (10/9) ... Had a pass breakup against BYU (10/16) ... Notched six tackles and a pass breakup against Texas (10/30) ... Recorded a pass breakup at TCU (11/6) ... Collected his first interception along with two tackles in an upset win over Oklahoma (11/13) ... Grabbed his second interception of the season and had one tackle at Kansas State (11/20) ... Made one tackle against Texas Tech (11/27) ... Contributed four tackles in a Big 12 Championship Game victory over Oklahoma State (12/4) ... Scored his career-first touchdown on the second-longest interception return in Baylor history (96 yards) against Ole Miss in the Sugar Bowl (1/1).

2020 (REDSHIRT SOPHOMORE): Played eight games, primarily on special teams ... Totaled three tackles on the year ... Made the first tackle of his Baylor career at Oklahoma (12/5) ... Tallied two tackles in the season finale vs. Oklahoma State (12/12).

At Butler CC

2019 (REDSHIRT FRESHMAN): Played one season at Butler (Kan.) Community College for coach Tim Schaffner ... Appeared in 13 games ... Helped team to 10-3 record and win over Trinity Valley CC in the Midwest Classic Bowl ... Tallied 70 tackles (52 solo) with three interceptions ... Added 3.0 tackles for loss and two forced fumbles ... Finished with 14 pass breakups ... Honorable Mention All-Jayhawk Conference ... Top game came on Aug. 31 against Snow College where he finished with eight tackles, an interception and a forced fumble ... Against Dodge City, totaled nine tackles with six solo stops, an interception and

ARKANSASRAZORBACKS.COM

two pass breakups.

2018 (FRESHMAN): Redshirted 2018 season.

HIGH SCHOOL: Prepped at Laney High School in Wilmington, N.C. for coach Ashaad Yeoman ... Had 20 carries for 146 yards and two touchdowns as a senior ... Added 21 receptions for 349 yards and two touchdowns ... Three-star prospect ... No. 14 Junior College defensive back prospect according to 247Sports ... No. 123 on 247Sports' JUCO list ... No. 28 player in North Carolina ... ESPN's No. 15 junior college corner nationally ... Selected Baylor over Auburn.

PERSONAL: Son of Jocelyn Crawford.

						Re	egula	ır Sea	son	Defe	nsiv	e Sta	atisti	cs												
							TAC	KLES	S			IN	TERC	EPT	101	IS	(0. F	UMI	В		S	T		MI	SC
DATE	TEAM	GP	GS	TK	S	Α	TFL	YDS	SK	YDS	QH	NO	YDS	LG	TD	PD	FF	FR	TD	YDS	TK	S A	\ FF	FR	S	Α
2020	Baylor	8	0	3	2	1	0	0	0.0	0.0	0	0	0	0	0	0	0	0	0	0	0	0 (0 (0	0	0
2021	Baylor	12	8	30	27	3	1	1	0.0	0.0	0	3	101	96	1	5	0	0	0	0	0	0 (0 (0	0	0
2022	Baylor	13	12	82	43	39	8	10	2.0	20.0	0	1	4	4	0	4	3	0	0	0	0	0 (0 (0	0	0
2023	Arkansas	8	5	42	25	17	0	0	0.0	0.0	0	1	0	0	0	2	0	0	0	0	0	0 (0 (0	0	0
Totals		41	25	157	97	60	9	11	2.0	20.0	0	5	105	96	1	11	3	0	0	0	0	0 0	0	0	0	0

	SINGLE-G	AME HIGHS: DEFENSIVE	
Total Tackles	11 vs. Kansas St., Nov 12, 2022	Forced Fumbles	1 vs. Texas St., Sep 17, 2022
	9 vs. Texas St., Sep 17, 2022	Tackles For Loss	2 vs. Kansas St., Nov 12, 2022
	8 at LSU, Sep 23, 2023		1 at Texas Tech, Oct 29, 2022
	8 at Texas Tech, Oct 29, 2022		1 vs. Kansas, Oct 22, 2022
	7 at Ole Miss, Oct 06, 2023		1 vs. Oklahoma St., Oct 01, 2022
	3 more at 7.		3 more at 1.
Solo Tackles	7 vs. Kansas St., Nov 12, 2022	Interceptions	1 vs. Mississippi St., Oct 20, 2023
	6 vs. Iowa St., Sep 25, 2021		1 at Texas Tech, Oct 29, 2022
	5 at LSU, Sep 23, 2023		1 at Ole Miss, Jan 01, 2022
	5 at Texas Tech, Oct 29, 2022		2 more at 1.
	5 vs. Texas, Oct 30, 2021	Interception Return Ya	rds 96 at Ole Miss, Jan 01, 2022
Sacks	1.0 vs. Kansas, Oct 22, 2022		5 at Kansas St., Nov 20, 2021
Passes Defensed	1 vs. Kent St., Sep 09, 2023		4 at Texas Tech, Oct 29, 2022
	1 at Oklahoma, Nov 05, 2022		
	1 vs. Kansas, Oct 22, 2022		
	7 more at 1.		

				20)23 Gai TA	me-B CKLE	•	me R	legu		easo E RC E						Arkaı UME		()	ST	-		MI:	sc		
DATE	OPPONENT	P/S	TK	S	A SK			YDS	QH										TK					Α	W/L	SCORE
09/02	Western Caro.	S	3	2	1 0.0	0.0	0	0	0	0	0	0	0	0	0	0	0	0	0	0 0	0	0	0	0	W	56-13
09/09	Kent St.	S	2	1	1 0.0	0.0	0	0	0	0	0	0	0	1	0	0	0	0	0	0 0	0	0	0	0	W	28-6
09/16	BYU	S	3	2	1 0.0	0.0	0	0	0	0	0	0	0	0	0	0	0	0	0	0 0	0	0	0	0	L	31-38
09/23	at LSU	Р	8	5	3 0.0	0.0	0	0	0	0	0	0	0	0	0	0	0	0	0	0 0	0	0	0	0	L	31-34
09/29	at Texas A&M	Р	5	3	2 0.0	0.0	0	0	0	0	0	0	0	0	0	0	0	0	0	0 0	0	0	0	0	L	22-34
10/06	at Ole Miss	S	7	3	4 0.0	0.0	0	0	0	0	0	0	0	0	0	0	0	0	0	0 0	0	0	0	0	L	20-27
10/13	at Alabama	Р	4	4	0.0	0.0	0	0	0	0	0	0	0	0	0	0	0	0	0	0 0	0	0	0	0	L	21-24
10/20	Mississippi St.									D	ID N	OT	PL <i>F</i>	Υ											L	3-7
11/03	at Florida	S	5	4	1 0.0	0.0	0	0	0	0	0	0	0	1	0	0	0	0	0	0 0	0	0	0	0	W	39-36+
2023 to	otals	8-5	37	24	13 0.0	0.0	0	0	0	0	0	0	0	2	0	0	0	0	0	0 0	0	0	0	0	3-6	

^{+ -} Overtime



2023 (REDSHIRT FRESHMAN): Caught two passes for 15 yards in season opener vs. Western Carolina ... Was Arkansas' primary punt and kickoff returner ... Returned two punts for 51 yards, including a 39-yard long return ... Totaled 46 yards after returning two kickoffs ... Tallied a team-best 111 all-purpose yards in Week 1 ... Had an 88-yard punt return in the first quarter vs. BYU, making him the first Razorback to return a punt for a touchdown since Bryce Stephens' 82-yard return vs. Missouri State in 2022 ... Longest punt return touchdown since Joe Adams' 97-yard return vs. Ole Miss in 2010 ... Recorded a career high 149 all-purpose yards (95 punt return, 49 kickoff return) vs. BYU ... Had a career-long 39-yard kickoff return vs. Texas A&M ... Filed 87 all-purpose yards (82 kickoff return yards) vs. the Aggies ... Caught two passes for 19 yards and hauled in his first career receiving touchdown at Alabama ... Had 108 all-purpose yards vs. Florida ... Caught three passes for 22 yards against the Gators.

2022 (FRESHMAN): Redshirted in first season.

HIGH SCHOOL: Consensus four-star prospect by 247Sports, Rivals and ESPN ... Member of Rivals250, coming in as the No. 159 overall prospect in the nation ... Top-rated prospect in the state of Arkansas and No. 29 wide receiver according to 247Sports ... No. 1 overall prospect in Arkansas and No. 24 wide receiver in the country by Rivals ... Played wide receiver for head coach and former Arkansas QB Casey Dick at Fayetteville High School ... 172 receptions for 3,261 yards and 25 touchdowns during his high school career, including 100 catches for a nation-leading 1,908 yards and 17 touchdowns as a senior for state runner-up Bulldogs ... Totaled six rushing attempts for 157 yards and three touchdowns on the ground in his career ... Also returned kickoffs, accumulating 484 total return yards (24.2 avg.) with one kickoff return touchdown during his high school career ... Competed in track & field at Fayetteville, checking in as the No. 4 prospect in the nation for the 2022 class by MileSplit ... Named 2021-22 Gatorade Arkansas Boys Track & Field Player of the Year ... CHOSE ARKANSAS OVER: Auburn, Baylor, Cincinnati, Colorado, Florida State, Oregon and others.

PERSONAL: Son of Mario and Dahlia Sategna ... Has one sister, Isabella ... Born July 11, 2003.

			Regular Seas	son Comparis	on: Receiving -	Auburn			
DATE OPP	W/L	GP/GS	REC	YDS.	AVG.	TD	LG	TGTS	YAC
10/29/ Razorbacks 22 @ Tigers	W	Р	1	10	10.0	0	10	0	14
Totals	1/0	1/0	1	10	10.0	0	10	0	14

				Regul	ar Season	Rushing/R	leceiving	g Statisti	cs				
					REC	EIVING				RUS	SHING		
DATE	TEAM	GP	GS	NO.	YDS.	AVG.	LG	TD	NO.	YDS.	AVG.	LG	TD
2022	Arkansas	4	0	2	12	6.0	10	0	0	0	0.0	0	0
2023	Arkansas	8	1	11	55	5.0	14	1	0	0	0.0	0	0
Totals		12	1	13	67	5.2	14	1	0	0	0.0	0	0

				Regular	Season	Return St	atistics					
			KICKOFF	RETURNS					PUNT RET	JRNS		
DATE	TEAM	RET.	YDS.	AVG.	LG	TD	NO.	FC	YDS.	AVG.	LG	TD
2022	Arkansas	0	0	0.0	0	0	0	0	0	0.0	0	0
2023	Arkansas	0	367	0.0	36	0	12	0	181	15.1	88	1
Totals		0	367	0.0	36	0	12	0	181	15.1	88	1

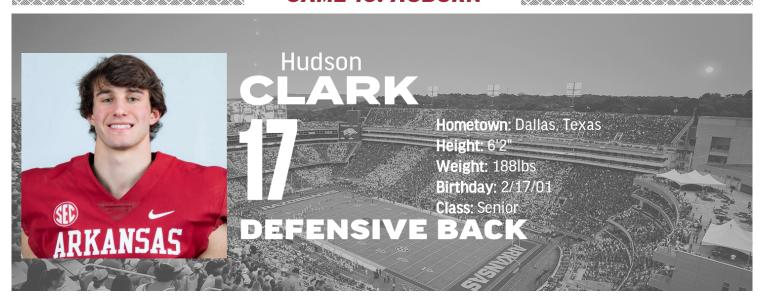
	CINCLE CAME HIGHS	DUCUING /DECEIVING	
	SINGLE-GAME HIGHS:		
Receptions	2 vs. Mississippi St., Oct 20, 2023	Punt Return Yards	95 vs. BYU, Sep 16, 2023
	2 at Alabama, Oct 13, 2023		51 vs. Western Caro., Sep 02, 2023
	2 vs. Western Caro., Sep 02, 2023		8 vs. Kent St., Sep 09, 2023
	1 at Texas A&M, Sep 29, 2023		5 at Alabama, Oct 13, 2023
	2 more at 1.		3 at Texas A&M, Sep 29, 2023
Receiving Yards	19 at Alabama, Oct 13, 2023	Punt Returns	3 vs. BYU, Sep 16, 2023
	14 vs. Western Caro., Sep 02, 2023		2 at Alabama, Oct 13, 2023
	10 at Auburn, Oct 29, 2022		2 vs. Western Caro., Sep 02, 2023
	5 vs. BYU, Sep 16, 2023		1 at Ole Miss, Oct 06, 2023
	2 at Texas A&M, Sep 29, 2023		1 at Texas A&M, Sep 29, 2023
Receiving TDs	1 at Alabama, Oct 13, 2023		1 more at 1.
All-Purpose Yards	174 vs. BYU, Sep 16, 2023	Punt Return TDs	1 vs. BYU, Sep 16, 2023
	111 vs. Western Caro., Sep 02, 2023	Punt Return Average	31.7 vs. BYU, Sep 16, 2023
	87 at Texas A&M, Sep 29, 2023		
	60 at Alabama, Oct 13, 2023		
	25 vs. Kent St., Sep 09, 2023		
Kickoff Return Yards	82 at Texas A&M, Sep 29, 2023		
	74 vs. BYU, Sep 16, 2023		
	46 vs. Western Caro., Sep 02, 2023		
	36 at Alabama, Oct 13, 2023		
	24 vs. Mississippi St., Oct 20, 2023		
	2		

			2023	•	-Game Re EIVING	gular Se	eason S	TATISTIC		sas) SHING			
DATE	OPPONENT	P/S	NO.	YDS.	AVG.	LG	TD	NO.	YDS.	AVG.	LG	TD W/L	SCORE
09/02	Western Caro.	Р	2	14	7.0	13	0	0	0	0.0	0	0 W	56-13
09/09	Kent St.	Р	0	0	0.0	0	0	0	0	0.0	0	0 W	28-6
09/16	BYU	Р	1	5	5.0	5	0	0	0	0.0	0	0 L	31-38
09/23	at LSU	Р	0	0	0.0	0	0	0	0	0.0	0	0 L	31-34
09/29	at Texas A&M	Р	1	2	2.0	2	0	0	0	0.0	0	0 L	22-34
10/06	at Ole Miss	Р	0	0	0.0	0	0	0	0	0.0	0	0 L	20-27
10/13	at Alabama	Р	2	19	9.5	14	1	0	0	0.0	0	0 L	21-24
10/20	Mississippi St.					DI	D NOT I	PLAY				L	3-7
11/03	at Florida	S	3	22	7.3	14	0	0	0	0.0	0	0 W	39-36+
2023 to	otals	8-1	9	62	6.9	14	1	0	0	0.0	0	0 3-6	

^{+ -} Overtime

					By-Game F RETUR	_	r Seaso	n STAT		(Arkans UNT RE					
DATE	OPPONENT	P/S	RET	YDS	AVG	LG	TD	NO	FC	YDS	AVG	LG	TD	W/L	SCORE
09/02	Western Caro.	Р	0	46	0.0	28	0	2	0	51	25.5	39	0	W	56-13
09/09	Kent St.	Р	0	17	0.0	17	0	1	0	8	8.0	8	0	W	28-6
09/16	BYU	Р	0	74	0.0	29	0	3	0	95	31.7	88	1	L	31-38
09/23	at LSU	Р	0	19	0.0	19	0	0	0	0	0.0	0	0	L	31-34
09/29	at Texas A&M	Р	0	82	0.0	36	0	1	0	3	3.0	3	0	L	22-34
10/06	at Ole Miss	Р	0	0	0.0	0	0	1	0	2	2.0	2	0	L	20-27
10/13	at Alabama	Р	0	36	0.0	21	0	2	0	5	2.5	4	0	L	21-24
10/20	Mississippi St.						DID N	OT PLA	Υ					L	3-7
11/03	at Florida	S	0	69	0.0	30	0	2	0	17	8.5	19	0	W	39-36+
2023 t	otals	8-1	0	343	0.0	36	0	12	0	181	15.1	88	1	3-6	

^{+ -} Overtime



2023 NFF Hampshire Honor Society Member

2022 First-Team All-SEC (USA Today)

2022 Burlsworth Trophy Nominee

2022 Jim Thorpe Award Player of the Week

2022 Fall Dean's List - Walton College of Business

2020 SEC Freshman of the Week

2020 Jim Thorpe Award Player of the Week

2020, 2021, 2022 Fall SEC Academic Honor Roll

2023 (REDSHIRT SENIOR): Compiled two solo stops, including one tackle for a loss of five yards, and intercepted a pass in season opening win vs. Western Carolina ...Part of a Razorback defense that picked off four passes vs. the Catamounts ... Logged two tackles, one fumble recovery and a PBU vs. BYU ... Recorded eight tackles at LSU ... Had six tackles and a PBU vs. Texas A&M ... Registered four stops, including a tackle for a loss of four yards, at Ole Miss ... Finished with five tackles, including a 0.5 tackle for a loss of three yards, at Alabama ... Had five tackles and a QB hurry vs. Mississippi State ... Recorded five tackles vs. Florida.

2022 (REDSHIRT JUNIOR): Posted career bests in games (13), starts (10) and tackles (67) while seeing playing time and starting in multiple positions in the secondary while earning first-team All-SEC honors from USA Today ... Former walk-on nominated for Burlsworth Trophy ... His 67 tackles ranked fourth on the team with his 11 pass breakups leading the team ... His two forced fumbles and two fumble recoveries were tied for the team lead ... Made three tackles, forced a fumble and broke up a pass in season-opening win over Cincinnati (Sept. 3) ... Recovered a fumble and made three tackles with pass breakup in win over South Carolina (Sept. 10) ... Broke up a pass and made one tackle vs. Texas A&M (Sept. 24) ... Recorded his first tackle for loss of the season against Alabama (Oct. 1) to go with three stops and a forced fumble ... Saw his first significant action at safety at Mississippi State (Oct. 18), making eight tackles and break up three passes ... Enjoyed a monster performance in win at BYU (Oct. 15), earning SEC Defensive Player of the Week and Paycom Jim Thorpe Award Player of the Week honors after recording a career-best 11 tackles, recovering a fumble and picking off a pass to set up a touchdown before halftime ... Made four tackles, including one for loss, in win at Auburn (Oct. 29) ... Recorded seven tackles vs. Liberty (Nov. 5) ... Broke up a pair of passes and made nine tackles vs. LSU (Nov. 12) ... Notched eight stops in win over Ole Miss (Nov. 19) ... Logged a career-best two tackles for loss as part of his four stops at Missouri (Nov. 25) ... Made four tackles in AutoZone Liberty Bowl victory vs. Kansas (Dec. 28).

2021 (REDSHIRT SOPHOMORE): Played in 12 games with four starts ... Finished with 22 tackles, one tackle for loss and one pass breakup ... According to Pro Football Focus, played in 545 snaps with 392 on defense and 153 on special teams ... Recorded nine games with at least one tackleTotaled five games with multiple tackles ... Recorded one assisted stop in win over Texas (Sept. 11) ... Logged one solo tackle in win against Texas A&M (Sept. 25) ... Registered two stops at Georgia (Oct. 2) ... Made one solo tackle at Ole Miss (Oct. 9) ... Logged first start of the season against Auburn, filing three tackles against the Tigers (Oct. 16) ... Carded his second game of the season with three tackles in win over Mississippi State (Nov. 6) ... Recorded one solo stop in road victory at LSU (Nov. 13) ... Tied his career high in tackles with seven and a tackle for loss in win over

Missouri (Nov. 26) ... Finished with three tackles and a pass breakup in Outback Bowl win against Penn State (Jan. 1).

2020 (REDSHIRT FRESHMAN): Played in eight games and made seven starts at cornerback as a walk-on ... Team's fifth-leading tackler, posting 47 stops (32 solo) and tied for the team lead making three interceptions ... Tied for fifth on the team breaking up three passes ... Saw his first collegiate action in the win at Mississippi State (Oct. 3), playing 49 snaps and making two tackles ... Earned his first career start the following week at Auburn (Oct. 10), making seven tackles, all solo, with a pass broken up ... Turned in a career performance against Ole Miss (Oct. 17), registering five tackles and three interceptions in the win ... He tied the school record for second-most picks in a single-game and tied for third in the SEC record book ... First freshman in Arkansas history to intercept three passes in the same game and first SEC freshman since Mississippi State's Darren Williams in 2003 against Troy ... Earned SEC co-Freshman of the Week, Jim Thorpe Award Player of the Week and PFF College MVP for his performance against the Rebels ... Registered nine tackles at Texas A&M (Oct. 31), wrapping up seven solo stops ... Broke up his second pass of the year and made three tackles in the win over Tennessee (Nov. 7) ... Logged seven tackles at Florida (Nov. 14) ... Totaled first double-digit tackle game, making a career-high 10 stops with his first career tackle for loss at Missouri (Dec. 5) ... Did not play in the season finale against Alabama (Dec. 12) ... During the season, head coach Sam Pittman announced on SEC Network that Clark will receive a scholarship in January ... According to Pro Football Focus, saw action in 592 defensive and 53 special teams snaps ... Recorded a season-high defensive grade of 81.7 against Ole Miss.

2019 (FRESHMAN): Did not play during the 2019 season.

HIGH SCHOOL: Four-year letterwinner at Highland Park High School in Dallas, Texas, winning three 5A state championships ... First team all-state selection as a senior and first team all-district all-district as a senior and junior ... 31-1 as a varsity starter for his career, losing only his first start ... Tabbed academic all-state in 2015 and 2016 ... Team captain as a senior for the Scots, helping the team to a spotless 16-0 record and the program's third consecutive 5A State Championship ... Finished the year with 40 tackles, 31 solo, three for loss and nine interceptions ... Earned Dave Campbell's Texas Football Player to Watch and Dallas Morning News Player of the Week in senior season ... Posted 55 total stops as a junior in 2017, with 46 unassisted, along with 14 passes defended, two interceptions, two fumbles recovered and a fumble forced, pushing Highland Park to a 15-1 overall mark ... A three-sport athlete, also lettering in basketball and track and field as a junior and senior.

PERSONAL: Born Feb. 17, 2001 ... Son of Travis and Jennifer Clark, both graduates of the University of Arkansas ... Dad, Travis, works for the Dallas Cowboys as Senior Director of Suites & Events ... Grandfather, Ronnie Clark, is in the Arkansas High School Coaches Association Hall of Fame after a 27-year tenure as head football coach of Berryville ... Graduated Magna Cum Laude in the Fall of 2022 with a degree in finance and a minor in marketing ... Pursuing his MBA in finance at the Walton College of Business.

					on Compa	rison: Def	ensive -	Auburn						
			T	ACKLES									MISC	
DATE OPP	W/L	GP/GS	TOT	SOLO	ASST	SACK	YDS.	INT	TFL	PD	QH	TD	FF	FR
10/10/ Razorbacks 20 @ Tigers	L	S	7	7	0	0.0	0.0	0	0	1	0	0	0	0
10/16/ Razorbacks 21 vs. Tigers	L	S	3	1	2	0.0	0.0	0	0	0	0	0	0	0
10/29/ Razorbacks 22 @ Tigers	W	S	4	4	0	0.0	0.0	0	1	1	0	0	0	0
Totals	1/2	3/3	14	12	2	0.0	0.0	0	1	2	0	0	0	0

						Re	egula	r Sea	son	Defe	ensiv	e St	atisti	cs												
							TAC	KLES				IN	ΓERC	EPT	101	IS	(0. F	UM	В		S	T		MIS	SC
DATE	TEAM	GP	GS	TK	S	Α	TFL	YDS	SK	YDS	QH	NO	YDS	LG	TD	PD	FF	FR	TD	YDS	TK	S A	FF	FR	S	Α
2020	Arkansas	8	7	47	32	15	1	1	0.0	0.0	0	3	18	18	0	3	0	0	0	0	0	0 0	0	0	0	0
2021	Arkansas	12	4	22	9	13	1	1	0.0	0.0	0	0	0	0	0	1	0	0	0	0	0	0 0	0	0	0	0
2022	Arkansas	13	10	67	33	34	4	4	0.0	0.0	0	1	0	0	0	11	2	2	0	-5	0	0 0	0	0	0	0
2023	Arkansas	8	5	38	22	16	2	2	0.5	3.0	1	1	0	0	0	2	0	1	0	1	0	0 0	0	0	0	0
Totals		41	26	174	96	78	8	8.5	0.5	3.0	1	5	18	18	0	17	2	3	0	-4	0	0 0	0	0	0	0

	SINGI F-GAM	ME HIGHS: DEFENSIVE	
Total Tackles	11 at BYU, Oct 15, 2022 9 vs. LSU, Nov 12, 2022 8 at LSU, Sep 23, 2023 8 vs. Ole Miss, Nov 19, 2022 8 at Mississippi St., Oct 08, 2022	Tackles For Loss	1 at Ole Miss, Oct 06, 2023 1 vs. Western Caro., Sep 02, 2023 1 at Auburn, Oct 29, 2022 2 more at 1.
Solo Tackles	7 at Auburn, Oct 10, 2020 5 at Texas A&M, Sep 29, 2023 5 at LSU, Sep 23, 2023 4 at Alabama, Oct 13, 2023 4 at Auburn, Oct 29, 2022 1 more at 4.	Interceptions Interception Return Yards	3 vs. Ole Miss, Oct 17, 2020 1 vs. Western Caro., Sep 02, 2023 1 at BYU, Oct 15, 2022 18 vs. Ole Miss, Oct 17, 2020
Sacks Passes Defensed	0.5 at Alabama, Oct 13, 2023 3 at Mississippi St., Oct 08, 2022 2 vs. LSU, Nov 12, 2022 1 at Texas A&M, Sep 29, 2023 1 vs. BYU, Sep 16, 2023 1 at Auburn, Oct 29, 20226 more at 1.	Longest Opponent's Fumble Return Longest Own Fumble Return	
Forced Fumbles Fumble Recoveries	1 vs. Alabama, Oct 01, 2022 1 vs. Cincinnati, Sep 03, 2022 1 vs. BYU, Sep 16, 2023 1 at BYU, Oct 15, 2022 1 vs. South Carolina, Sep 10, 2022		

				20)23 Gai TA	ne-B CKLE	•	me R	legu		easo ERC E						\rkai UME		;)	ST			MI:	sc		
DATE	OPPONENT	P/S	TK	S	A SK			YDS	QH I	N0 \	/DS I	_G ·	TD I	PD	FF	FR	TD Y	DS	TK	S A	FF			Α	W/L	SCORE
09/02	Western Caro.	Р	2	2	0.0	0.0	1	1	0	1	0	0	0	0	0	0	0	0	0	0 0	0	0	0	0	W	56-13
09/09	Kent St.	Р	1	0	1 0.0	0.0	0	0	0	0	0	0	0	0	0	0	0	0	0	0 0	0	0	0	0	W	28-6
09/16	BYU	Р	2	2	0.00	0.0	0	0	0	0	0	0	0	1	0	1	0	1	0	0 0	0	0	0	0	L	31-38
09/23	at LSU	S	8	5	3 0.0	0.0	0	0	0	0	0	0	0	0	0	0	0	0	0	0 0	0	0	0	0	L	31-34
09/29	at Texas A&M	S	6	5	1 0.0	0.0	0	0	0	0	0	0	0	1	0	0	0	0	0	0 0	0	0	0	0	L	22-34
10/06	at Ole Miss	S	4	2	2 0.0	0.0	1	1	0	0	0	0	0	0	0	0	0	0	0	0 0	0	0	0	0	L	20-27
10/13	at Alabama	S	5	4	1 0.5	3.0	0	0	0	0	0	0	0	0	0	0	0	0	0	0 0	0	0	0	0	L	21-24
10/20	Mississippi St.									D	ID N	OT	PL <i>F</i>	Υ											L	3-7
11/03	at Florida	S	5	1	4 0.0	0.0	0	0	0	0	0	0	0	0	0	0	0	0	0	0 0	0	0	0	0	W	39-36+
2023 to	otals	8-5	33	21	12 0.5	3.0	2	2	0	1	0	0	0	2	0	1	0	1	0	0 0	0	0	0	0	3-6	

^{+ -} Overtime



2023 (REDSHIRT SOPHOMORE): Made five stops in season opener vs. Western Carolina ... Posted five tackles, including a sack for a loss of six yards, against Kent State after missing the entire first half due to a targeting call in Week 1 ... Logged seven tackles and 1.5 tackles for a loss of six yards vs. BYU ... Registered eight tackles at LSU ... Charted a team-high nine tackles (seven solo), including a tackle for a loss of one yard, vs. Texas A&M ... Had three tackles and a PBU at Ole Miss ... Did not play at Alabama due to injury ... Led Arkansas in tackles vs. Mississippi State, tying his career high with 12, including a tackle for a loss of two yards ... Recorded five tackles, including a sack for a loss of two yards, and a QB hurry vs. Florida.

2022 (REDSHIRT FRESHMAN): Produced an outstanding season, earning Second-Team Freshman All-American from College Football News and The Athletic and Freshman All-SEC honors from the league's coaches ... Played in all 13 games, starting the final two games of the season, making 62 tackles along with eight tackles for loss, four sacks, one forced fumble and one fumble recovery... His eight tackles for loss ranked third on the team with his four sacks ranking fourth on the squad ... Made five tackles in season-opening win over Cincinnati (Sept. 3) ... Followed up with a career-best two tackles for loss, including a sack, as part of a five-tackle performance with a forced fumble and fumble recovery in South Carolina (Sept. 10) victory ... Picked up two more tackles in win over Missouri State (Sept. 17) ... Made one stop vs. Texas A&M (Sept. 24) and added two more vs. Alabama (Oct. 1) ... Recorded five stops at Mississippi State (Oct. 8) ... Logged three tackles, including a tackle for loss, at BYU (Oct. 15) ... Notched his second sack of the season in win at Auburn (Oct. 29) as part of a five-tackle game ... Made two tackles vs. Liberty (Nov. 5) ... Matched his career-best with two tackles for loss and set a career-high with a pair of sacks vs. LSU (Nov. 12) ... Recorded a TFL for the second straight game, making seven stops in win over Ole Miss (Nov. 19) ... Earned his first career start and made it three straight games with a tackle for loss at Missouri (Nov. 25), led the team with nine tackles ... Collected a career-high 12 tackles in AutoZone Liberty Bowl victory over Kansas (Dec. 28).

2021 (FRESHMAN): Redshirted during his first season ... Appeared in four games, seeing time against Georgia Southern (Sept. 18), against UAPB (Oct. 23), against Missouri (Nov. 26) and against Penn State (Jan. 1) in the Outback Bowl win ... Made first collegiate appearance against Georgia Southern ... Credited with his first career tackle and tackle for loss against UAPB.

HIGH SCHOOL: Rated a consensus three-star prospect by 247Sports, Rivals and ESPN ... Rated the No. 22 inside linebacker in his class ... Ranked the No. 61 player in Georgia by Rivals ... Played linebacker and running back for head coach Brad Barber at Crisp County High School ... As a senior, made 91 total tackles in 11 games and added 20.0 tackles for loss and 2.5 sacks ... Also forced one fumble and blocked one punt ... Offensively, rushed eight times for 67 yards (8.4 ypc) and a touchdown and made four grabs for 57 yards (14.3 ypc) and a touchdown ... As a junior, made 157 tackles with 10.0 tackles for loss and 4.5 sacks, leading Crisp County to an 11-4 record ... He also rushed 13 times for 113 yards (8.7 ypc) and three touchdowns and also made 10 catches for 112 yards (11.2 ypc) and two touchdowns ... As a sophomore, recorded 92 tackles, 12.0 tackles for loss and 6.5 sacks, while reaching the state championship game ... CHOSE ARKANSAS OVER: Nebraska, Cincinnati, Louisville, Tennessee and others.

PERSONAL: Born Nov. 4, 2002 ... Son of Velieka and Chris Paul Sr. ... Father is a United States Navy veteran ... Has six older sisters and one younger brother.

			Regu	ılar Seasc	n Compa	rison: Def	ensive	Auburn						
			T	ACKLES								1	MISC	
DATE OPP	W/L	GP/GS	TOT	SOLO	ASST	SACK	YDS.	INT	TFL	PD	QH	TD	FF	FR
10/29/ Razorbacks 22 @ Tigers	W	Р	5	4	1	1.0	7.0	0	1	0	1	0	0	0
Totals	1/0	1/0	5	4	1	1.0	7.0	0	1	0	1	0	0	0

						Re	egula	ır Sea	son	Defe	nsiv	e Sta	atistic	s													
							TAC	CKLES				IN	ΓERCI	PΤ	ION	IS		0. F	UM	В		S	T		N	/IS	С
DATE	TEAM	GP	GS	TK	S	Α	TFL	YDS	SK	YDS	QH	NO	YDS	LG	TD	PD	FF	FR	TD	YDS	TK :	S A	٩F	F F	R	S	Α
2021	Arkansas	5	0	1	0	1	0	0	0.0	0.0	0	0	0	0	0	0	0	0	0	0	0	0 ()	0	0	0	0
2022	Arkansas	13	2	62	38	24	8	8	4.0	31.0	3	0	0	0	0	0	1	1	0	0	0) ()	0	0	0	0
2023	Arkansas	7	5	54	21	33	3	5	2.0	8.0	1	0	0	0	0	1	0	0	0	0	0	0 ()	0	0	0	0
Totals		25	7	117	59	58	11	14	6.0	39.0	4	0	0	0	0	1	1	1	0	0	0) ()	0	0	0	0

ME HIGHS: DEFENSIVE

	SINGLE-GAM
Total Tackles	12 vs. Mississippi St., Oct 20, 2023
	9 at Texas A&M, Sep 29, 2023
	8 at LSU, Sep 23, 2023
	7 vs. BYU, Sep 16, 2023
	7 vs. Ole Miss, Nov 19, 2022
Solo Tackles	7 at Texas A&M, Sep 29, 2023
	5 vs. Ole Miss, Nov 19, 2022
	5 vs. South Carolina, Sep 10, 2022
	4 at Auburn, Oct 29, 2022
	3 vs. Mississippi St., Oct 20, 2023
	5 more at 3.
Sacks	2.0 vs. LSU, Nov 12, 2022
	1.0 vs. Kent St., Sep 09, 2023
	1.0 at Auburn, Oct 29, 2022
	1.0 vs. South Carolina, Sep 10, 2022
Passes Defensed	1 at Ole Miss, Oct 06, 2023

Forced Fumbles Tackles For Loss

1 vs. South Carolina, Sep 10, 2022 Fumble Recoveries 1 vs. South Carolina, Sep 10, 2022 2 vs. LSU, Nov 12, 2022 2 vs. South Carolina, Sep 10, 2022

1 at Texas A&M, Sep 29, 2023 1 vs. BYU, Sep 16, 2023

...3 more at 1.

				20)23 Gar	ne-B	v-Ga	me R	leau	lar S	easo	n S	TAT	ΓIS	TIC:	S (A	Arkar	ารลร	;)							
						CKLE	•		,		ERCE						UME			SI	Г		MIS	SC		
DATE	OPPONENT	P/S	TK	S	A SK	YDS	TFL	YDS	QH	νо '	YDS I	LG	TD I	PD	FF	FR	TD Y	DS	TK	S A	FF	FR	S	Α	W/L	SCORE
09/02	Western Caro.	Р	5	1	4 0.0	0.0	0	0	0	0	0	0	0	0	0	0	0	0	0	0 0	0	0	0	0	W	56-13
09/09	Kent St.	Р	5	3	2 1.0	6.0	0	1	0	0	0	0	0	0	0	0	0	0	0	0 0	0	0	0	0	W	28-6
09/16	BYU	S	7	3	4 0.0	0.0	1	1	0	0	0	0	0	0	0	0	0	0	0	0 0	0	0	0	0	L	31-38
09/23	at LSU	S	8	3	5 0.0	0.0	0	0	0	0	0	0	0	0	0	0	0	0	0	0 0	0	0	0	0	L	31-34
09/29	at Texas A&M	S	9	7	2 0.0	0.0	1	1	0	0	0	0	0	0	0	0	0	0	0	0 0	0	0	0	0	L	22-34
10/06	at Ole Miss	S	3	0	3 0.0	0.0	0	0	0	0	0	0	0	1	0	0	0	0	0	0 0	0	0	0	0	L	20-27
10/13	at Alabama								D	ID N	OT P	LA۱	/ (IN	IJU	RY))									L	21-24
10/20	Mississippi St.)ID N	OT	PL <i>F</i>	λY											L	3-7
11/03	at Florida	S	5	1	4 1.0	2.0	1	1	1	0	0	0	0	0	0	0	0	0	0	0 0	0	0	0	0	W	39-36+
2023 to	otals	7-5	42	18	24 2.0	8.0	3	4	1	0	0	0	0	1	0	0	0	0	0	0 0	0	0	0	0	3-6	

^{+ -} Overtime



2023 (REDSHIRT JUNIOR): Started in season opening win vs. Western Carolina, totaling a team-high eight stops (four solo), including 1.5 tackles for a loss of eight yards, and broke up a pass ... Led all Razorbacks and tallied a career high 12 tackles with 2.0 tackles for a loss of eight yards and a sack vs. Kent State ... Finished with nine stops and a QB hurry vs. BYU ... Compiled 13 stops, including a 0.5 sack, at LSU ... Tallied his fourth career game with double-digit tackles and third of the season at LSU ... Recorded five tackles and a PBU vs. Texas A&M ... Totaled 11 stops (5 solo), including a tackle for loss, at Ole Miss ... Also recorded a career high three QB hurries against the Rebels ... Has registered 10+ tackles in five of seven games this season ... Posted his sixth career double-digit tackles performance after racking up 10 tackles, including a 0.5 tackle for a loss of three yards, at Alabama ... Carded five tackles vs. Mississippi State ...Ranks fourth in the SEC in total tackles this season (79) ... Had five tackles and a QB hurry vs. Florida.

At Cincinnati

2022 (REDSHIRT SOPHOMORE): Breakout redshirt season for the Bearcats ... Third on the team with 70 total tackles and second with 6.5 tackles for loss to go along with two sacks... Appeared in all 13 games, rotating with the first team at linebacker ... Filed a half-tackle for loss in each of first three games ... Opened the season with seven stops (five solo) and a half-tackle for loss at Arkansas (Sept. 3) ... Recorded nine tackles, a half-tackle for a loss of one yard and a quarterback hurry vs. Kennesaw State (Sept. 10) ... Made three stops and a half-tackle for loss vs. Indiana (Sept. 24) ... Had seven tackles (three solo) and two sacks for a loss of 17 yards at SMU (Oct. 22) Tallied five tackles against Navy (Nov. 5) and six stops against ECU (Nov. 11) ... Made six tackles, including two tackles for a loss of two yards, at Temple (Nov. 19) ... Notched a career high 11 tackles against Tulane (Nov. 25) ... Capped season with eight tackles and one tackle for a loss of a yard against Louisville (Dec. 17) in the Wasabi Fenway Bowl.

2021 (REDSHIRT FRESHMAN): Appeared in 12 games with one start ... Tallied 23 tackles (nine solo), a half-sack and a quarterback hurry on the year ... Compiled two tackles in back-to-back games against Miami (Sept. 4) and Murray State (Sept. 11) to open the season ... Made a solo stop vs. Indiana (Sept. 18) ... Had career-high seven stops against UCF (Oct. 16) ... In first career career start against Tulane (Oct. 30), had four tackles and a half-sack ... Finished with three stops against Houston (Dec. 4) in the AAC Championship... Appeared in College Football Playoff Semifinals against No. 1 Alabama (Dec. 31) at the 86th Goodyear Cotton Bowl Classic.

2020 (FRESHMAN): Redshirt season ... Saw action in four games as a true freshman ... Made his collegiate debut against Austin Peay (Sept. 19) ... Totaled two tackles, with one stop apiece against Austin Peay and USF (Oct. 3).

HIGH SCHOOL: Four-star recruit out of Cincinnati's Princeton High School ... Ranked as the No. 5 recruit in Ohio by 247sports.com and the No. 22 outside linebacker nationally ... Had 73 tackles, including 46 solo, as a senior ... Finished with 6.5 sacks, one forced fumble, one fumble recovery and one interception during 2019 season ... Chose Cincinnati over Michigan State, Tennessee, Kentucky, LSU, Maryland and Louisville.

						Reg	gular	Seas	on l	Defen	sive	Sta	tistic	S												
							TAC	KLES				IN'	TERC	EPT	ION	S	(). F	UMI	В		5	T		MI	SC
DATE	TEAM	GP	GS	TK	S	Α	TFL	YDS	SK	YDS	QH	NO	YDS	LG	TD	PD	FF	FR	TD '	YDS	TK	S	4 FF	FR	S	Α
2020	Cincinnati	4	0	2	0	2	0	0	0.0	0.0	0	0	0	0	0	0	0	0	0	0	0	0	0 0	0	0	0
2021	Cincinnati	11	1	23	9	14	0	0	0.5	3.0	1	0	0	0	0	0	0	0	0	0	0	0	0 0	0	0	0
2022	Cincinnati	13	0	70 2	5	45	4	6	2.0	17.0	1	0	0	0	0	0	0	0	0	0	0	0	0 0	0	0	0
2023	Arkansas	8	8	79 3	5	44	4	6	3.5	15.0	5	0	0	0	0	2	0	0	0	0	0	0	0 0	0	0	0
Totals		36	9 .	174 6	9 1	105	8	13.5	6.0	35.0	7	0	0	0	0	2	0	0	0	0	0	0	0 0	0	0	0

		SINGLE-GAME HIGHS: DEFENSIVE	
Total Tackles	13 at LSU, Sep 23, 2023	Passes Defensed	1 at Texas A&M, Sep 29, 2023
	12 vs. Kent St., Sep 09, 2023		1 vs. Western Caro., Sep 02, 2023
	11 at Ole Miss, Oct 06, 2023	Tackles For Loss	2 at SMU, Oct 22, 2022
	10 at Alabama, Oct 13, 2023		1 at Ole Miss, Oct 06, 2023
	10 vs. BYU, Sep 16, 2023		1 vs. BYU, Sep 16, 2023
Solo Tackles	7 vs. BYU, Sep 16, 2023		1 vs. Kent St., Sep 09, 2023
	6 at Alabama, Oct 13, 2023		2 more at 1.
	5 at Ole Miss, Oct 06, 2023		
	5 at Arkansas, Sep 03, 2022		
	4 at Texas A&M, Sep 29, 2023		
	1 more at 4.		
Sacks	2.0 at SMU, Oct 22, 2022		
	1.5 vs. Kent St., Sep 09, 2023		
	1.0 vs. BYU, Sep 16, 2023		
	0.5 at Alabama, Oct 13, 2023		
	0.5 at LSU, Sep 23, 2023		
	1 more at 0.5.		

				20	023 Gar	ne-B	y-Ga	me R	egu	lar S	easo	n S	TAT	TIST	TIC:	S (A	Arkaı	ารลร)							
					TA	CKLI	ÉS			INT	ERCI	PΤ	ION	IS	(). F	UME	3		S	ſ		MIS	SC		
DATE	OPPONENT	P/S	TK	S	A SK	YDS	TFL	YDS	QH	N0 \	/DS	LG	TD I	PD	FF	FR	TD \	/DS	ΤK	S A	FF	FR	S	Α	W/L	SCORE
09/02	Western Caro.	S	8	4	4 0.0	0.0	1	1	0	0	0	0	0	1	0	0	0	0	0	0 0	0	0	0	0	W	56-13
09/09	Kent St.	S	12	3	9 1.5	8.0	1	2	0	0	0	0	0	0	0	0	0	0	0	0 0	0	0	0	0	W	28-6
09/16	BYU	S	10	7	3 1.0	3.0	1	1	1	0	0	0	0	0	0	0	0	0	0	0 0	0	0	0	0	L	31-38
09/23	at LSU	S	13	2	11 0.5	1.0	0	0	0	0	0	0	0	0	0	0	0	0	0	0 0	0	0	0	0	L	31-34
09/29	at Texas A&M	S	5	4	1 0.0	0.0	0	0	0	0	0	0	0	1	0	0	0	0	0	0 0	0	0	0	0	L	22-34
10/06	at Ole Miss	S	11	5	6 0.0	0.0	1	1	3	0	0	0	0	0	0	0	0	0	0	0 0	0	0	0	0	L	20-27
10/13	at Alabama	S	10	6	4 0.5	3.0	0	0	0	0	0	0	0	0	0	0	0	0	0	0 0	0	0	0	0	L	21-24
10/20	Mississippi St.									D	ID N	OT	PLA	Υ											L	3-7
11/03	at Florida	S	5	4	1 0.0	0.0	0	0	1	0	0	0	0	0	0	0	0	0	0	0 0	0	0	0	0	W	39-36+
2023 to	otals	8-8	74	35	39 3.5	15.0	4	6	5	0	0	0	0	2	0	0	0	0	0	0 0	0	0	0	0	3-6	

^{+ -} Overtime



2023 Wuerffel Trophy Watch List

2023 Preseason Fourth-Team All-SEC (Athlon)

2023 Preseason Fourth-Team All-SEC (Phil Steele)

2022 Preseason Third-Team All-SEC (Phil Steele)

2022 SEC Community Service Team

2022 Fall SEC Academic Honor Roll

2021 Freshman All-American (PFF, FWAA, The Athletic)

2021 SEC All-Freshman Team (Coaches)

2021 First-Year SEC Academic Honor Roll

2023 (**JUNIOR**): Went 8-for-8 on PATs vs. Western Carolina ... Assumed primary kickoff duties vs. the Catamounts ... 4-for-4 on PATs vs. Kent State ... Made three field goals at LSU ... Connected on a 40-yard field goal at LSU ... Connected on three field goals vs. Texas A&M ... After connecting on a pair of field goals from 52 and 50 yards out vs. Texas A&M, he became the first Arkansas player to make two field goals of 50+ yards in a single game since Steve Little did vs. Oklahoma State in 1976 (53 & 57) ... Hit a 52-yard field goal vs. Texas A&M ... Kicked a career-long 56-yard field goal at Ole Miss, which is the longest by a Razorback kicker since K Kendall Trainor's 58-yard make vs. Miami in 1988 ... His 56-yard field goal is the seventh-longest field goal in program history ... With his 55-yard field goal in the first quarter at Alabama, he is 4-for-4 on 50+ yard field goal attempts this season ... Little finished 2-for-2 against the Crimson Tide, drilling field goals from 55 and 49 yards out ... Leads SEC and ties for nationally lead in field goals made from 50+ yards out this season (4) ... Tied career high in field goals made with four against Florida (37, 41, 22, 49) ... With his 37-yard field goal in the second quarter against Florida, Little improved to 12-for-13 (92.3%) on field goals from 30-39 yards in his career ... With his 41-yard made field goal in the third quarter and 49-yard field goal in the fourth quarter, Little improved to 11-for-15 on field goals from 40-49 yards in his career ... Little's four made field goals give him 49 for his career, moving past K Todd Latourette (47) for fifth-most made field goals in school history.

2022 (SOPHOMORE): Backed up a Freshman-All-America campaign with another outstanding season, scoring a team-high 89 points on 50-of-50 PATs and 13-of-16 field goals ... Named to the SEC Community Service Team for his work with Down Syndrome Connection of Northwest Arkansas, donating money for all of his made field goals ... He was featured on Good Morning America for his work with the organization ... His 50 PAT attempts rank seventh in a single season in school history with his 50 made PATs matching Bill McClard for sixth on the single season all-time list ... His 89 points cracked the single season Top 10, ranking 10th in school history ... He has already moved into the career Top 10 in PAT attempts (96 – 8th), PATs made (96 – 8th) and points (195 – T-10th) ... Connected on a 32-yard field goal in the third quarter of season-opening win over Cincinnati (Sept. 3) ... Capped a 14-play drive a field goal in third quarter of win over Missouri State (Sept. 17) ... Made a pair of field goals for the first time of 2022 season, booting kicks of 22 and 34 yards vs. Alabama (Oct. 1) ... Matched his career-best with a 51-yard field goal at Mississippi State (Oct. 8) ... Made his fourth straight field goal with a 34-yarder in win at BYU (Oct. 15) ... Matched his season-best with a pair of field goals in victory at Auburn (Oct. 29), connecting from 27 and 37 yards ... Kicked his second 50-yard field goal of the season with a 50-yarder vs. Liberty (Nov. 5) ... Extended his streak to eight straight made field goals with a 28-yard boot vs. LSU (Nov. 12) ... Made two field goals in a game for the third time during the season,

connecting from 46 yards and 20 yards at Missouri (Nov. 25) ... Nailed his final field goal attempt of the season with a 37-yarder in AutoZone Liberty Bowl win over Kansas (Dec. 28).

2021 (FRESHMAN): Enjoyed a stellar freshman campaign, earning Freshman All-America honors from the FWAA, Pro Football Focus and The Athletic while also being named to the SEC All-Freshman Team ... Filed Lou Groza Award Star of the Week after making four field goals against Mississippi State ... Collected two SEC Freshman of the Week honors, one for his performance against Texas and the other for his outing against Mississippi State ... Earned SEC Special Teams Player of the Week for his game-winning field goal in overtime at LSU ... Logged five games with multiple field goals ... Appeared in all 13 games connecting on 20 of his 24 field goal attempts, the third-most makes in a single season by a Razorback kicker ... Drilled all 46 of his point after attempts to match the seventh-most in a single-season in program history and most since 2015 Charted the fifth-best single season field goal percentage (83.3 percent) in school history and the best by an Arkansas kicker since 2013 ... Hit his first career collegiate field goal in the season opener against Rice (Sept. 4) ... Earned SEC Freshman of the Week after nailing a career-best four field goals (4-for-4) against Texas (Sept. 11) ... Totaled nine points after hitting a 25-yard field goal and going 4-for-4 on PATs against Georgia Southern (Sept. 18) ... Made both field goals, including a 46-yarder, while adding two made PATs against Texas A&M (Sept. 25) ... Converted on all six PATs and connected on a 31-yard field goal against Ole Miss (Oct. 9) ... Contributed five points against Auburn (Oct. 16) thanks to a pair of PATs and a 44-yard field goal ... Secured second SEC Freshman of the Week honor after being responsible for 11 of the Hogs' 31 points against Mississippi State (Nov. 6), hitting field goals from 46, 48 and a career-long 51 yards away ... Named SEC Special Teams Player of the Week after kicking a 37-yard game-winning field goal in overtime at LSU (Nov. 13) and finishing the game with 10 points thanks to three made field goals from 48, 27 and 37 yards and a made PAT ... Made all five PATs vs. Alabama (Nov. 20) ... Registered 10 points against Missouri (Nov. 26) after notching two made field goals and all four PATs ... Called on for one field goal from 36 yards to go with three made PATs against Penn State (Jan. 1) in Outback Bowl win.

HIGH SCHOOL: According to Kohl's Kicking, rated a five-star punter and kicker and is the No. 2 kicker and No. 5 punter in his class ... Consensus three-star prospect by 247Sports, Rivals and ESPN ... Ranked as the No. 1 kicker in his class by 247Sports ... Handled place kicking, kickoff and punting duties for head coach Josh Norman at Southmoore High School ... As a senior was named Central Oklahoma Athletic Conference Special Teams Player of the Year ... Selected an Adidas All-American and named to the Under Armour All-American Game roster ... USA Today Preseason Second Team All-American ... As a junior was named to the Tulsa World All-State Second Team and Oklahoman Big All-City Second Team ... Was also named Central Oklahoma Athletic Conference Special Teams Player of the Year and Oklahoman All-State Honorable Mention ... As a senior, made 6-of-10 field goals with a long of 49 yards and made 24-of-24 point after tries ... Punted 41 times, placing nine inside the 20-yard line ... CHOSE ARKANSAS OVER: Colorado, Oklahoma State, Nevada, Air Force, Navy, Army and others.

PERSONAL: Born August 17, 2003 ... Son of Ronda and Todd Little.

			F	Regulai	r Seaso	n Compa	arison:	Kickin	g - Aul	ourn						
DATE OPP	W/L	GP/GS	FGM	FGA	PCT	LONG	XPM	XPA	PTS	1-19	20-29	30-39	40-49	50+	KO	ТВ
10/16/ Razorbacks 21 vs. Tigers	L	Р	1	2	50%	44	2	2	5	0-0	0-0	0-0	1-1	0-1	0	0
10/29/ Razorbacks 22 @ Tigers	W	Р	2	2	100%	37	5	5	11	0-0	1-1	1-1	0-0	0-0	0	0
Totals	1/1	2/0	3	4	75%	44	7	7	16	0-0	1-1	1-1	1-1	0-1	0	0

				Regula	ır Season Ki	cking Sta	tistics				
DATE	TEAM	GP	FGM	FGA	PCT.	LG	XP	XPA	PCT.	BLK	PTS
2021	Arkansas	13	20	24	83.3	51	46	46	100.0	0	106
2022	Arkansas	13	13	16	81.3	51	50	50	100.0	0	89
2023	Arkansas	8	16	18	88.9	56	25	25	100.0	0	73
Totals		34	49	58	84.5	56	121	121	100.0	0	268

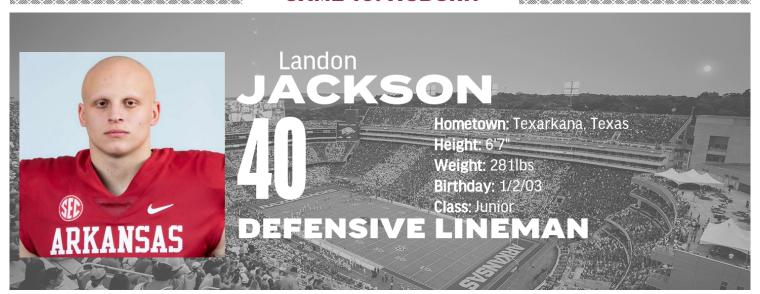
ARKANSASRAZORBACKS.COM

			Regu	ılar Season	FIELD-GOA	L ACCURA	CY Statistic	S			
DATE	TEAM	1-19	PCT.	20-29	PCT.	30-39	PCT.	40-49	PCT.	50+	PCT.
2021	Arkansas	0-0	0.0	7-7	100.0	6-7	85.7	6-7	85.7	1-3	33.3
2022	Arkansas	0-0	0.0	5-5	100.0	5-5	100.0	1-3	33.3	2-3	66.7
2023	Arkansas	0-0	0.0	7-7	100.0	1-1	100.0	4-5	80.0	4-5	80.0
Totals		0-0	0.0	19-19	100.0	12-13	92.3	11-15	73.3	7-11	63.6

	SINGLE-GAME	HIGHS: KICKER	
Field Goals Made	4 vs. Texas, Sep 11, 2021	Points	16 vs. Texas, Sep 11, 2021
	3 at Texas A&M, Sep 29, 2023		11 at LSU, Sep 23, 2023
	3 at LSU, Sep 23, 2023		11 at Auburn, Oct 29, 2022
	3 at LSU, Nov 13, 2021 1 more at 3.		11 vs. Mississippi St., Nov 06, 2021
Field Goal Attempts	4 vs. Mississippi St., Nov 06, 2021 4 vs. Texas, Sep 11, 2021		10 at Texas A&M, Sep 29, 2023
	3 at Texas A&M, Sep 29, 2023		3 more at 10.
	3 at LSU, Sep 23, 2023	Kickoff Average	65.0 at Alabama, Oct 13, 2023
	1 more at 3.		65.0 at Ole Miss, Oct 06, 2023
Longest Field Goals Mad	le 56 at Ole Miss, Oct 06, 2023		65.0 at Texas A&M, Sep 29, 2023
	55 at Alabama, Oct 13, 2023		3 more at 65.0.
	52 at Texas A&M, Sep 29, 2023 51 at Mississippi St., Oct 08, 2022	Extra Point Attempt Percentage	e 100.0 vs. Western Caro., Sep 02, 2023
	51 vs. Mississippi St., Nov 06, 2021		100.0 vs. Ole Miss, Nov 19,
PATs Made	8 vs. Western Caro., Sep 02, 2023		2022
	7 at BYU, Oct 15, 2022 6 vs. Ole Miss, Nov 19, 2022		100.0 at Auburn, Oct 29, 2022
	6 vs. South Carolina, Sep 10, 2022	5: 110 15	8 more at 100.0.
	6 vs. ArkPine Bluff, Oct 23, 20212 more at 6.	Field Goal Percentage	100.0 vs. Texas, Sep 11, 2021 75.0 vs. Mississippi St., Nov 06, 2021
PAT Attempts	8 vs. Western Caro., Sep 02, 2023	Touchbacks	7 at LSU, Sep 23, 2023
	7 at BYU, Oct 15, 2022		5 at Alabama, Oct 13, 2023
	6 vs. Ole Miss, Nov 19, 2022		5 at Ole Miss, Oct 06, 2023
	6 vs. South Carolina, Sep 10, 2022		5 at Texas A&M, Sep 29, 2023
	6 vs. ArkPine Bluff, Oct 23, 20212 more at 6.		2 more at 5.

				ame-By-G FIELD GO	ame Regul	lar Seas	on STAT		rkansas) RA POINTS	;			
DATE	OPPONENT		FGM	FGA	PCT	LG	ХР	XPA	PCT	BLK	PTS	W/L	SCORE
09/02	Western Caro.	Р	0	0	0.0	0	8	8	100.0	0	8	W	56-13
09/09	Kent St.	Р	0	0	0.0	0	4	4	100.0	0	4	W	28-6
09/16	BYU	Р	1	2	50.0	26	4	4	100.0	0	7	L	31-38
09/23	at LSU	Р	3	3	100.0	40	2	2	100.0	0	11	L	31-34
09/29	at Texas A&M	Р	3	3	100.0	52	1	1	100.0	0	10	L	22-34
10/06	at Ole Miss	Р	2	2	100.0	56	2	2	100.0	0	8	L	20-27
10/13	at Alabama	Р	2	2	100.0	55	1	1	100.0	0	7	L	21-24
10/20	Mississippi St.					DID N	IOT PLA	Υ				L	3-7
11/03	at Florida	Р	4	5	80.0	49	3	3	100.0	0	15	W	39-36+
2023 to	otals	8	15	17	88.2	56	25	25	100.0	0	70	3-6	

^{+ -} Overtime



2023 (JUNIOR): Registered four tackles (two solo), including 1.5 tackles for a loss of 12 yards in season opener vs. Western Carolina ... Had two stops, including 1.5 sacks for a loss of 17 yards vs. Kent State ... Registered 1.5 sacks and a career high 3.5 tackles for loss vs. BYU ... Finished with five tackles (four solo) against the Cougars ... Made one tackle at LSU. ... Tallied three tackles, including a tackle for a loss of a yard, vs. Texas A&M ... Had five stops and a QB hurry at Ole Miss ... Set career highs in tackles (11), tackles for loss (3.5) and sacks (3.5) at Alabama for his first career game with 10+ tackles ... Jackson's 3.5 sacks are the most sacks by a Razorback defender against Alabama since Antwain Robinson finished with 2.5 sacks against Alabama in 2006 ... Only SEC player with 3.5 sacks in a single game this season ... Had four tackles, a PBU and QB hurry vs. Mississippi State ... Had one tackle for a loss of four yards vs. Florida.

2022 (SOPHOMORE): Played in all 13 games, starting seven, while collecting 23 total tackles with three sacks, 3.5 tackles for loss and one forced fumble ... Three sacks ranked fifth on the team and ranks third among returners ... Made his Arkansas debut with a five-tackle game with a half sack in win over Cincinnati (Sept. 3) ... Recorded a sack as part of three-tackle performance in win vs. Missouri State (Sept. 17) ... Made it two games in a row with a sack with one vs. Texas A&M (Sept. 24), made three total tackles and forced a fumble ... Logged a pair of stops vs. Alabama (Oct. 1) ... Made three tackles at Mississippi State (Oct. 8) ... Blocked a field goal attempt at Auburn (Oct. 29) ... Chipped in three tackles vs. Liberty (Nov. 5) ... Made one stop vs. LSU (Nov. 12), including a half sack ... Made two tackles, including a half tackle for loss, in AutoZone Liberty Bowl victory over Kansas (Dec. 28).

At LSU

2021 (FRESHMAN): Played in five games, seeing all his action on special teams ... Did not record any statistics ... Joined the program as an early enrollee, graduating from high school in December and enrolling at LSU in January 2021.

HIGH SCHOOL: Consensus four-star prospect by 247Sports, Rivals and ESPN ... Rated the No. 7 defensive lineman nationally and the No. 19 prospect in the state of Texas by 247Sports ... Ranked the nation's No. 76 prospect in the class of 2021 by ESPN ... Played on the defensive line for head coach Josh Gibson at Pleasant Grove High School ... Racked up over 45 sacks in his high school career, including 17.0 in 2019 as a junior... As a junior, named the Texas Sports Writers Association 4A Defensive Player of the Year, MaxPreps First-Team All-American as he helped Pleasant Grove to a Texas 4A D-II state championship ... As a sophomore, unanimous first team all-district selection ... As a freshman, was named Texas District 7-4A-II Defensive Newcomer of the Year and helped Pleasant Grove to a state championship ... Sports Illustrated All-American candidate ... CHOSE LSU OVER: Alabama, Arizona, Arkansas, Baylor, Florida State, Tennessee and others.

PERSONAL: Son of Katie Peek and Larry Jackson ... Has two brothers, Lance Jackson and Bronx Peek, and one sister, Kensington Peek ... Born January 2, 2003.

						R	legul	ar Se	aso	n Def	ensi	ve St	atisti	cs												
							TA	CKLE	S			IN	ΓERC	EPT	TION	IS		0. F	UM	В		S	Т		MI	SC
DATE	TEAM	GP	GS	TK	S	Α	TFL	YDS	SK	YDS	QH	NO	YDS	LG	TD	PD	FF	FR	TD	YDS	TK	S A	\ FI	FR	S	Α
2021	LSU	6	0	0	0	0	0	0	0.0	0.0	0	0	0	0	0	0	0	0	0	0	0	0 () (0 (0	0
2022	Arkansas	13	7	23	9	14	1	3	3.0	23.0	2	0	0	0	0	1	1	0	0	0	0	0 () (0 (0	0
2023	Arkansas	8	8	35	20	15	10	11	5.5	48.0	2	0	0	0	0	1	0	0	0	0	0	0 () (0 0	0	0
Totals		27	15	58	29	29	11	15	8.5	71.0	4	0	0	0	0	2	1	0	0	0	0	0 () (0 (0	0

SINGLE-GAME HIGHS: DEFENSIVE

Tackles For Loss

Total Tackles 11 at Alabama, Oct 13, 2023

5 at Ole Miss, Oct 06, 2023 5 vs. Cincinnati, Sep 03, 2022 4 vs. Mississippi St., Oct 20, 2023

4 vs. BYU, Sep 16, 2023

...2 more at 4.

Solo Tackles 7 at Alabama, Oct 13, 2023

4 vs. BYU, Sep 16, 2023

2 vs. Mississippi St., Oct 20, 20232 at Texas A&M, Sep 29, 20232 vs. Western Caro., Sep 02, 2023

...3 more at 2.

Sacks 3.5 at Alabama, Oct 13, 2023

1.0 vs. BYU, Sep 16, 20231.0 vs. Kent St., Sep 09, 20231.0 at Texas A&M, Sep 24, 2022

...1 more at 1.0.

Passes Defensed 1 vs. Mississippi St., Oct 20, 2023

1 at Mississippi St., Oct 08, 2022

Forced Fumbles 1 at Texas A&M, Sep 24, 2022

3 at Alabama, Oct 13, 2023

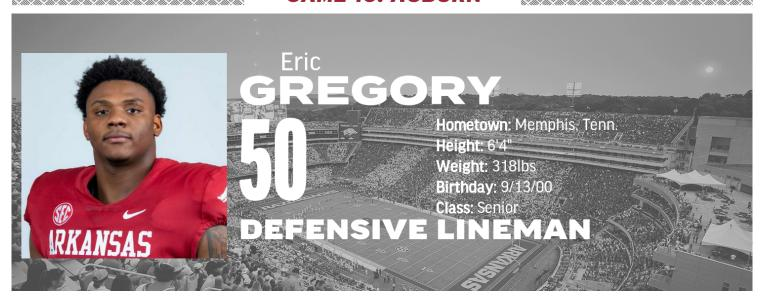
3 vs. BYU, Sep 16, 2023

1 at Texas A&M, Sep 29, 2023

1 vs. Kent St., Sep 09, 2023

...2 more at 1.

				20		me-By		me R	_						TICS	S (A	rkaı	nsas))							
					TA	CKLE	S			INTE	RCE	PT	ION	S	C). F	UMI	3		S			MIS	C		
DATE OPP	ONENT P.	/S TK		S	A SK	YDS	TFL	YDS	QH I	NO Y	DS I	_G ·	TD F	PD	FF I	FR T	۲D ۱	/DS 1	rk s	8 A	FF	FR	S	Α	W/L	SCORE
09/02 Wes		S 4	. :	2	2 0.0	0.0	1	1	0	0	0	0	0	0	0	0	0	0	0 (0 0	0	0	0	0	W	56-13
09/09 Kent	St.	S 2	· ·	1	1 1.0	15.0	1	1	0	0	0	0	0	0	0	0	0	0	0 (0 (0	0	0	0	W	28-6
09/16 BYU	(S 4		4	0 1.0	9.0	3	3	0	0	0	0	0	0	0	0	0	0	0 (0 (0	0	0	0	L	31-38
09/23 at LS	SU S	S 1	(0	1 0.0	0.0	0	0	0	0	0	0	0	0	0	0	0	0	0 (0 (0	0	0	0	L	31-34
09/29 at Te A&M		S 3	3 :	2	1 0.0	0.0	1	1	0	0	0	0	0	0	0	0	0	0	0 (0 0	0	0	0	0	L	22-34
10/06 at Ol	le Miss	S 5	,	1	4 0.0	0.0	0	0	1	0	0	0	0	0	0	0	0	0	0 (0 (0	0	0	0	L	20-27
10/13 at Al	labama 🤄	S 11	•	7	4 3.5	24.0	3	3	0	0	0	0	0	0	0	0	0	0	0 (0 (0	0	0	0	L	21-24
10/20 Miss St.	sissippi									DI	D N	TC	PLA	Y											L	3-7
11/03 at Fl	orida S	S 1		1	0.0	0.0	1	1	0	0	0	0	0	0	0	0	0	0	0 (0 (0	0	0	0	W	39-36+
2023 totals	8	-8 31	1	8 1	3 5.5	48.0	10	11	1	0	0	0	0	0	0	0	0	0	0 (0 0	0	0	0	0	3-6	
+ - Overtime																										



2021, 2022 Fall SEC Academic Honor Roll

2023 (REDSHIRT SENIOR): Registered two tackles at LSU ... Finished with three tackles, including a tackle for a loss of a yard, and a QB hurry vs. Texas A&M ... Had two tackles, a PBU and a QB hurry ... Posted one tackle at Alabama Recorded two tackles, including a sack for a loss of four yards, vs. Florida.

2022 (REDSHIRT JUNIOR): Started a career-best nine games, playing in all 13 and recording 19 tackles, including four tackles for loss and two sacks ... Earned the start in the season opening win vs. Cincinnati (Sept. 3), recording two quarterback hurries ... Made one tackle in win over South Carolina (Sept. 10) ... Picked up his first sack and two tackles for loss of the season as part of a three-tackle performance vs. Texas A&M (Sept. 24) ... Made three stops vs. Alabama (Oct. 1) ... Registered two tackles and a QB hurry in win at BYU (Oct. 15) ... Had a half tackle for loss as part of a three-tackle game vs. Liberty (Nov. 5) ... Logged his second sack of the season against LSU (Nov. 12) ... Made three tackles, including a half tackle for loss, in win over Ole Miss (Nov. 19) ... Recorded three solo stops at Missouri (Nov. 25).

2021 (REDSHIRT SOPHOMORE): Played in all 13 games with three starts ... Recorded 27 tackles with 4.0 tackles for loss ... Posted one sack and three QB hurries ... Carded one pass breakup on the year ... Notched three assisted tackles, including 0.5 tackles for loss, in season opener against Rice (Sept. 4) ... Made two tackles against Texas (Sept. 11) ... Charted a solo stop against Georgia Southern (Sept. 18) ... Turned in a three-tackle effort at Georgia (Oct. 2) ... Totaled three tackles for the second straight week at Ole Miss (Oct. 9) ... Made first start of the season against Auburn (Oct. 16), carding three total tackles for the third consecutive week along with a pass breakup ... Finished with two assisted stops in the win over UAPB (Oct. 23) ... Registered one tackle against Mississippi State (Nov. 6) ... Made second start of the season at LSU (Nov. 13) and recorded a season-high four total tackles ... Accounted for two tackles for loss at Alabama (Nov. 20) ... Accumulated three tackles, including 1.5 tackles for loss, against Penn State (Jan. 1) in Outback Bowl win.

2020 (REDSHIRT FRESHMAN): Played in nine games and made seven starts at defensive end ... Totaled 27 tackles and 3.0 tackles for loss ... Led the team with 2.5 sacks and also had one quarterback hurry and one interception ... Made three tackles with his first career quarterback hurry in the season opener against Georgia (Sept. 26) ... Recorded three tackles for the second straight week and tallied first sack of the year in his first career start in the win at Mississippi State (Oct. 3) ... Tallied a career-high six tackles with half-a-sack, recording a stop behind the line for the second week in a row, at Auburn (Oct. 10) ... Registered one tackle against Ole Miss (Oct. 17) and did not record any statistics at Texas A&M (Oct. 31) ... Totaled five tackles and 0.5 tackles for loss in the win over Tennessee (Nov. 7) and recorded his first career interception, picking off QB Harrison Bailey in the fourth quarter ... First interception by an Arkansas defensive lineman since JaMichael Winston in 2013 against Louisiana ... Logged four stops at Florida (Nov. 14) and sacked QB Kyle Trask for a 10-yard loss in the third quarter ... Did not play against LSU (Nov. 21) ... Started the final two games of the year, logging two tackles at Missouri (Dec. 5) and three against Alabama (Dec. 12) ... According to Pro Football Focus, saw action in 396 defensive and 42 special teams plays ... Posted highest defensive game grade of 70.8 against Tennessee ... Totaled five games with tackle grades of 70-plus, with a season-high of 77.1 against Tennessee.

2019 (FRESHMAN): Played in two games as a freshman in 2019, appearing against Auburn (Oct. 19) and Mississippi State (Nov. 2) ... Totaled 27 snaps, 25 on the defensive line, according to Pro Football Focus ... Recorded four tackles, with two coming

against Auburn and two against Mississippi State.

HIGH SCHOOL: Four-star prospect by Rivals and ESPN ... Rated as the No. 32 strongside defensive end in the country and 38th overall player in the state of Florida by Rivals ... Three-year varsity letterwinner, playing his final high school season at IMG Academy in Bradenton, Florida ... Totaled 17 tackles, 10 solo, along with 3.5 tackles for loss, including 1.5 sacks as a senior ... Helped IMG Academy to a 7-1 record in 2018 ... Racked up 56 tackles, 16 for loss, with 12 sacks as a junior at Memphis Central High School in 2017 ... CHOSE ARKANSAS OVER: Auburn, LSU, Mississippi State, Ole Miss, South Carolina, Tennessee, Memphis and others.

PERSONAL: Born Sept. 13, 2000 ... Son of Aneesah Wallace ... Has one sibling, Aariona.

			Regu	ılar Seasc	n Compa	rison: Def	ensive	Auburn						
			Т	ACKLES								1	MISC	
DATE OPP	W/L	GP/GS	TOT	SOLO	ASST	SACK	YDS.	INT	TFL	PD	QH	TD	FF	FR
10/19/ Razorbacks 19 vs. Tigers	L	Р	2	1	1	0.0	0.0	0	0	0	0	0	0	0
10/10/ Razorbacks 20 @ Tigers	L	S	6	4	2	0.5	0.0	0	0	0	0	0	0	0
10/16/ Razorbacks 21 vs. Tigers	L	S	3	1	2	0.0	0.0	0	0	1	0	0	0	0
Totals	0/3	3/2	11	6	5	0.5	0.0	0	0	1	0	0	0	0

						F	Regul	ar Se	asor	n Defe	nsiv	e St	atistic	cs													
							TA	CKLE	S			IN ⁻	TERCI	EPT	ION	S	-	0. F	UMB			5	ST			MI	SC
DATE	TEAM	GP	GS	ΤK	S	Α	TFL	YDS	SK	YDS	QH	NO	YDS	LG	TD	PD	FF	FR	TD Y	DS	TK	S	A F	F F	FR	S	Α
2019	Arkansas	2	0	4	1	3	0	0	0.0	0.0	0	0	0	0	0	0	0	0	0	0	0	0	0	0	0	0	0
2020	Arkansas	9	7	27	12	15	2	3	2.5	21.0	1	1	0	0	0	0	0	0	0	0	0	0	0	0	0	0	0
2021	Arkansas	13	3	27	7	20	3	4	1.0	9.0	3	0	0	0	0	1	0	0	0	0	0	0	0	0	0	0	0
2022	Arkansas	13	10	19	8	11	3	4	2.0	11.0	4	0	0	0	0	0	0	0	0	0	0	0	0	0	0	0	0
2023	Arkansas	8	8	14	6	8	2	2	1.0	4.0	5	0	0	0	0	1	0	0	0	0	0	0	0	0	0	0	0
Totals		45	28	91	34	57	10	13.5	6.5	45.0	13	1	0	0	0	2	0	0	0	0	0	0	0	0	0	0	0

SINGLE-GAME HIGHS: DEFENSIVE

Total Tackles 6 at Auburn, Oct 10, 2020

4 at LSU, Nov 13, 2021

3 vs. Kent St., Sep 09, 2023 3 vs. Ole Miss, Nov 19, 2022 3 vs. Liberty, Nov 05, 2022

...9 more at 3.

Solo Tackles 4 at Auburn, Oct 10, 2020

2 at Texas A&M, Sep 29, 2023 2 at Texas A&M, Sep 24, 2022 2 vs. Penn St., Jan 01, 2022

...1 more at 2.

Sacks 1.0 vs. LSU, Nov 12, 2022

1.0 at Texas A&M, Sep 24, 2022 1.0 at Alabama, Nov 20, 2021

...1 more at 1.0.

Passes Defensed

Defensed 1 at Ole Miss, Oct 06, 2023

1 vs. Auburn, Oct 16, 2021

Tackles For Loss 2 at Texas A&M, Sep 24, 2022

2 at Alabama, Nov 20, 2021 1 at Texas A&M, Sep 29, 2023

1 vs. LSU, Nov 12, 2022

...2 more at 1.

				20)23 G	ame-	By-C	ame	Reg	ular	Seas	son	STA	\TIS	STIC	CS (Ark	ansas	;)							
					T#	ACKL	ES			INT	ERCI	EPT	ION	S	(). F	UM	В		S			MIS	SC		
DATE	OPPONENT	P/S	TK	S A	SK	YDS	TFL	YDS	QH	NO	YDS	LG	TD I	PD	FF	FR	TD	YDS 1	TK S	8 A	FF	FR	S	Α	W/L	SCORE
09/02	Western Caro.	S	1	1 0	0.0	0.0	0	0	0	0	0	0	0	0	0	0	0	0	0 (0 0	0	0	0	0	W	56-13
09/09	Kent St.	S	3	1 2	0.0	0.0	0	0	1	0	0	0	0	0	0	0	0	0	0 (0 (0	0	0	0	W	28-6
09/16	BYU	S	1	0 1	0.0	0.0	0	0	1	0	0	0	0	0	0	0	0	0	0 (0 (0	0	0	0	L	31-38
09/23	at LSU	S	2	0 2	0.0	0.0	0	0	1	0	0	0	0	0	0	0	0	0	0 (0 (0	0	0	0	L	31-34
09/29	at Texas A&M	S	2	2 0	0.0	0.0	1	1	1	0	0	0	0	0	0	0	0	0	0 (0 0	0	0	0	0	L	22-34
10/06	at Ole Miss	S	2	1 1	0.0	0.0	0	0	1	0	0	0	0	1	0	0	0	0	0 (0 (0	0	0	0	L	20-27
10/13	at Alabama	S	1	0 1	0.0	0.0	0	0	0	0	0	0	0	0	0	0	0	0	0 (0 (0	0	0	0	L	21-24
10/20	Mississippi St.										DID	NO7	PL	AY.											L	3-7
11/03	at Florida	S	2	1 1	1.0	4.0	1	1	0	0	0	0	0	0	0	0	0	0	0 (0 (0	0	0	0	W	39-36+
2023 to	otals	8-8	14	6 8	1.0	4.0	2	2	5	0	0	0	0	1	0	0	0	0	0 (0 (0	0	0	0	3-6	

^{+ -} Overtime



2022 First-Team All-Conference USA 2021 Honorable Mention All-Conference USA 2020 C-USA Commissioner's Honor Roll

2023 (REDSHIRT SENIOR): Made two stops, including 1.5 tackles for a loss of eight yards in season opener vs. Western Carolina ... Had sack for a loss of seven yards vs. the Catamounts ... Had three tackles with 0.5 tackle for a loss of six yards vs. Kent State ... Recorded a sack for a loss of eight yards at LSU ... Registered a solo stop vs. Texas A&M ... Had one tackle at Ole Miss ... Totaled one tackle against Mississippi State ... Tallied a tackle vs. Florida.

At Louisiana Tech

2022 (REDSHIRT JUNIOR): Started in all 12 games at defensive tackle ... Picked up First-Team All-Conference USA honors ... Posted 24 total tackles, including 18 solo stops, with 4.0 tackles for loss and two sacks ... Forced two fumbles ... Registered three quarterback hurries ... Tallied a quarterback hurry in back-to-back games against SFA (Sept. 10) and Clemson (Sept. 17) ... Recorded first career forced fumble vs. Rice (Oct. 22) ... Had a dominant outing vs. Middle Tennessee (Nov. 5), compiling two tackles, include one sack for a loss of seven yards, while forcing a fumble ... Made a season high four tackles and one sack vs. Charlotte (Nov. 19) ... Notched at least one tackle in 11 of 12 games ... Registered five games with multiple stops.

2021 (REDSHIRT SOPHOMORE): Started in all 12 games at defensive tackle ... Filed 25 total tackles, including 11 solo stops with 4.0 tackles for loss and a sack ... Recorded four quarterback hurries and two pass breakups ... Had a tackle in nine of 12 games ... Registered four tackles in four games ... Posted four tackles, including two tackles for loss, and a sack vs. Rice (Nov. 27).

2020 (REDSHIRT FRESHMAN): Saw action in all 10 games and made eight starts at defensive tackle ... Recorded 23 total tackles, including eight solo stops, 1.5 tackles for loss and one pass breakup ... Totaled a season high five tackles in back-to-back games at UTSA (Oct. 24) and UAB (Oct. 31) ... Registered at least one tackle in eight of 10 games.

2019 (FRESHMAN): Redshirted in his first season, playing in just one game ... Made his collegiate debut at Texas (Aug. 31).

HIGH SCHOOL: Rated a three-star prospect by 247Sports out of Henderson High School in Henderson, Texas ... Helped lead Henderson to a 9-5 record and a quarterfinal appearance in state playoffs as a senior ... Named all-district as a senior in 2018.

PERSONAL: Del'Keiveon Ke'Unta Rose ... Nickname is "Keivie" ... Son of Lakeyshia Medford ... Has two siblings, Missy and Jay ... Birthdate: Dec. 14, 2000.

						Regul	ar Se	asor	n Defe	ensiv	e St	atistic	cs												
						TA	CKLE	S			IN	TERCI	EPT	ION	S		0. F	UMB			S	T		MI	SC
DATE	TEAM	GP	GS T	K S	6 A	TFL	YDS	SK	YDS	QH	NO	YDS	LG	TD	PD	FF	FR	TD YI	os	TK	S A	FF	FR	S	Α
2019	Louisiana Tech	1	0	0 () (0	0	0.0	0.0	0	0	0	0	0	0	0	0	0	0	0	0 0	0	0	0	0
2020	Louisiana Tech	10	8 2	2 6	16	0	1	0.5	1.0	0	0	0	0	0	1	0	0	0	0	0	0 0	0	0	0	0
2021	Louisiana Tech	12	12 2	6 11	15	3	4	1.0	1.0	4	0	0	0	0	2	0	0	0	0	0	0 0	0	0	0	0
2022	Louisiana Tech	12	12 2	4 18	3 6	4	4	2.0	11.0	3	0	0	0	0	0	2	0	0	0	0	0 0	0	0	0	0
2023	Arkansas	8	1 1	1 6	5	2	3	2.5	21.0	0	0	0	0	0	0	0	0	0	0	0	0 0	0	0	0	0
Totals		43	33 8	3 41	42	9	13.5	6.0	34.0	7	0	0	0	0	3	2	0	0	0	0	0 0	0	0	0	0

SINGLE-GAME HIGHS: DEFENSIVE

Total Tackles 5 at Old Dominion, Oct 30, 2021 Passes Defensed 1 at Old Dominion, Oct 30, 2021

5 vs. UAB, Oct 31, 2020 5 at UTSA, Oct 24, 2020 4 vs. Charlotte, Nov 13, 2021

...1 more at 4.

Solo Tackles 3 at UTSA, Oct 24, 2020

2 vs. Kent St., Sep 09, 2023 2 at UTSA, Nov 12, 2022 2 at FIU, Oct 28, 2022

...2 more at 2.

Sacks 1.0 at LSU, Sep 23, 2023

1.0 vs. Western Caro., Sep 02, 2023 1.0 vs. Middle Tenn., Nov 05, 2022 0.5 vs. Kent St., Sep 09, 2023 1 at NC State, Oct 02, 2021

1 vs. Houston Christian, Sep 26, 2020

Forced Fumbles 1 vs. Middle Tenn., Nov 05, 2022

1 vs. Rice, Oct 22, 2022

Tackles For Loss 1 at LSU, Sep 23, 2023

1 vs. Western Caro., Sep 02, 2023

1 at UTSA, Nov 12, 2022

...2 more at 1.

			2	023 G		•	ame	_										s)	C.	_		N A I G			
DATE	OPPONENT	P/S	TK S /		ACKL YDS		YDS			' ERCI YDS						UME TD \		TK :	s S A			MIS S		W/L	SCORE
09/02	Western Caro.	Р	2 1	1 1.0	7.0	1	1	0	0	0	0	0	0	0	0	0	0	0	0 0	0	0	0	0	W	56-13
09/09	Kent St.	Р	3 2	1 0.5	6.0	0	0	0	0	0	0	0	0	0	0	0	0	0	0 0	0	0	0	0	W	28-6
09/16	BYU	Р	10	1 0.0	0.0	0	0	0	0	0	0	0	0	0	0	0	0	0	0 0	0	0	0	0	L	31-38
09/23	at LSU	Р	11	0 1.0	8.0	1	1	0	0	0	0	0	0	0	0	0	0	0	0 0	0	0	0	0	L	31-34
09/29	at Texas A&M	Р	11	0.0	0.0	0	0	0	0	0	0	0	0	0	0	0	0	0	0 0	0	0	0	0	L	22-34
10/06	at Ole Miss	Р	10	1 0.0	0.0	0	0	0	0	0	0	0	0	0	0	0	0	0	0 0	0	0	0	0	L	20-27
10/13	at Alabama	S	00	0.0	0.0	0	0	0	0	0	0	0	0	0	0	0	0	0	0 0	0	0	0	0	L	21-24
10/20	Mississippi St.									DID I	NO7	ΓPL	ΑY											L	3-7
11/03	at Florida	Р	11	0.0	0.0	0	0	0	0	0	0	0	0	0	0	0	0	0	0 0	0	0	0	0	W	39-36+
2023 to	otals	8-1	10 6	4 2.5	21.0	2	3	0	0	0	0	0	0	0	0	0	0	0	0 0	0	0	0	0	3-6	

^{+ -} Overtime

GAME 1 | | | WESTERN CAROLINA

Western Carolina (0-1)	
RV/RV Arkansas (1-0)56	

NO CONTRACTOR AND CO **SCORING SUMMARY** 4th Final 1st 2nd 3rd Western Carolina 3 0 7 3 13 Arkansas 14 56 QTR. TEAM SCORING PLAY ARK J.Wilson 65 yd pass from K.Jefferson (C.Little kick), 2-79, 00:36 ARK R.Sanders 3 yd rush (C.Little kick), 7-47, 03:26 ARK I.TeSlaa 31 yd pass from K.Jefferson (C.Little kick), 1-31, 00:07 WCU R.McCollum 34 yd FG, 8-59, 02:41 2nd ARK K.Jefferson 17 yd rush (C.Little kick), 5-32, 02:18 ARK R.Sanders 1 yd rush (C.Little kick), 8-47, 02:44 3rd WCU D.Reid 2 yd rush (R.McCollum kick), 6-53, 02:12 ARK A.Armstrong 16 yd pass from K.Jefferson (C.Little kick), 9-69, 04:39 4th D.Dozier 14 yd pass from J.Criswell (C.Little kick), 7-48, 03:51 ARK B.Spence 85 yd interception return (C.Little kick), 03:36 WCU R.McCollum 33 yd FG, 13-60, 04:19

TEAM	STATISTICS	
	W. CAROLINA	ARKANSAS
FIRST DOWNS		
RUSHES-YARDS (NET)	30-64	36-105
PASSING YDS (NET)	227	274
Passes Comp-Att-Int	25-40-4	20-25-0
TOTAL OFFENSE PLAYS-YARDS	70-291	61-379
Fumble Returns-Yards		
Punt Returns-Yards	2-1	2-51
Kickoff Returns-Yards	2-37	2-46
Interception Returns-Yards	0-0	4-101
Punts (Number-Ava)	5-44.4	5-49.0
Fumbles-Lost	1-1	2-0
Penalties-Yards	3-30	7-86
Possession Time	30:43	29:17
Third-Down Conversions		
Fourth-Down Conversions		
Red-Zone Scores-Chances	3-4	5-5
Sacks By: Number-Yards	1-13	2-11



QB KJ JEFFERSON accounted for four scores in the season-opening win over Western Carolina, throwing for three and running for one to move into second all-time on the school touchdown responsibility list with 71.

FIELD GOALS

Made

Att.

Long

September 2, 2023 | Little Rock, Ark. War Memorial Stadium | Time: Noon | Attendance: 44,397 TV: SECN+ > Eric Frede (PBP), Jordan Reid (Analyst)

	WESTERN CAR RUSHING Branson Adams Markel Townsend Brody Palhegyi Desmond Reid Camury Reid Marlin Cochran TEAM Cole Gonzales Totals:	OLINA Att. 4 6 3 11 1 1 1 3 30	Gain 38 20 14 21 3 0 0 99	0 0 0 10 0 12 13 35	Net 38 20 14 11 3 3 -12 -13 64	TD 0 0 0 1 0 0 0 0 0 1	22 7 10 8 3 3 0 0	Avg. 9.5 3.3 4.7 1.0 3.0 3.0 -12.0 -4.3 2.1
	PASSING Charlie Dean Cole Gonzales Brody Palhegyi Totals:	Comp. 15 9 1 25	23 14 3 40	Int 3 1 0 4	Yds 98 118 11 227	TDs 0 0 0 0 0	24 40 11 40	Sack 0 2 0 2
	RECEIVING Calvin Jones Censere Lee Corey Washington Desmond Reid Branson Adams David White Ajay Belanger De'Andre Tamarez Zion Booker Markel Townsend Camury Reid Marlin Cochran Totals:	No. 4 3 3 3 2 2 1 1 1 1 25	Yds 32 41 39 35 -4 18 15 21 13 11 6 0 227	YAC 17 4 4 31 6 9 5 3 0 14 8 6 107	TD 0 0 0 0 0 0 0 0 0 0 0 0 0 0 0 0 0 0 0	15 40 24 23 7 15 9 21 13 11 6 0 40		
	PUNTING Stephen Brantley	No. 5	Yds 222	Avg. 44.4	Long 52	120 2	TB 0	
	FIELD GOALS Richard McCollum	Made 2	Att.	Long 34	Kicks 34,33			
ı								
	ARKANSAS RUSHING Raheim Sanders AJ Green Isaiah Augustave Rashod Dubinion Dominique Johnson KJ Jefferson Jacolby Criswell TEAM Totals:	Att. 15 4 4 3 3 5 1 1 36	Gain 53 22 20 15 14 24 0 0 148	Lost 11 0 0 0 0 0 13 0 19 43	Net 42 22 20 15 14 11 0 -19	TD 2 0 0 0 0 1 0 0 3	Long 14 9 8 7 7 17 0 0 17	2.8 5.5 5.0 5.0 4.7 2.2 0.0 -19.0 2.9
	RUSHING Raheim Sanders AJ Green Isaiah Augustave Rashod Dubinion Dominique Johnson KJ Jefferson Jacolby Criswell TEAM	15 4 4 3 3 5 1	53 22 20 15 14 24 0	11 0 0 0 0 0 13 0	42 22 20 15 14 11 0	2 0 0 0 0 1 0	14 9 8 7 7 17 0	2.8 5.5 5.0 5.0 4.7 2.2 0.0 -19.0
	RUSHING Raheim Sanders AJ Green Isaiah Augustave Rashod Dubinion Dominique Johnson KJ Jefferson Jacolby Criswell TEAM Totals: PASSING KJ Jefferson Jacolby Criswell	15 4 4 3 3 5 1 1 36 Comp.	53 22 20 15 14 24 0 0 148 Att. 23 2	11 0 0 0 0 13 0 19 43 Int 0	42 22 20 15 14 11 0 -19 105 Yds 246 28	2 0 0 0 0 1 0 0 3 TDs	14 9 8 7 7 17 0 0 17 Long 65	2.8 5.5 5.0 5.0 4.7 2.2 0.0 -19.0 2.9 Sack
	RUSHING Raheim Sanders AJ Green Isaiah Augustave Rashod Dubinion Dominique Johnson KJ Jefferson Jacolby Criswell TEAM Totals: PASSING KJ Jefferson Jacolby Criswell Totals: RECEIVING Andrew Armstrong Jaedon Wilson Isaac TeSlaa Luke Hasz Isaiah Sategna Raheim Sanders Davion Dozier Tyrone Broden Rashod Dubinion	15 4 4 3 3 5 1 1 36 Comp. 18 2 20 No. 5 3 3 2 2 2 2	53 22 20 15 14 24 0 0 148 Att. 23 2 25 Yds 78 83 66 19 14 -4 14 3 1	11 0 0 0 0 0 13 0 19 43 Int 0 0 0 0 YAC 12 75 10 2 5 4 0 0 5 5	42 22 20 15 14 11 0 -19 105 Yds 246 28 274 TD 1 1 1 0 0 0 0	2 0 0 0 0 1 0 0 3 TDs 3 1 4 Long 29 65 31 14 13 0 14 13	14 9 8 7 7 17 0 0 17 Long 65	2.8 5.5 5.0 5.0 4.7 2.2 0.0 -19.0 2.9 Sack

Kicks

GAME 2 ||| KENT STATE

SCORING SUMMARY 1st 2nd 4th Final Kent State 3 3 0 0 6 Arkansas 28 7 QTR. TEAM SCORING PLAY KSU A.Glass 48 yd FG, 11-51, 06:52 ARK A.Grier 25 yd interception return (C.Little kick), 00:08 KSU A.Glass 38 yd FG, 10-52, 05:48 2nd ARK A.Armstrong 5 yd pass from K.Jefferson (C.Little kick), 8-75, 04:09 3rd ARK R.Dubinion 1 yd rush (C.Little kick), 12-91, 06:28 ARK A.Armstrong 9 yd pass from K.Jefferson (C.Little kick), 15-73, 07:54 4th

	KENT STATE	
FIRST DOWNS	14	19
RUSHES-YARDS (NET)	36-26	45-172
PASSING YDS (NFT)	174	136
Passes Comp-Att-Int	11-17-1	13-19-1
TOTAL OFFENSE PLAYS-YARDS	200	308
Fumble Returns-Yards	0-0	0-0
Punt Returns-Yards		
Kickoff Returns-Yards		
Interception Returns-Yards	0-0	1-25
Punts (Number-Avg)Fumbles-Lost	5-36.4	3-44.7
Fumbles-Lost	0-0	1-0
Penalties-Yards	5-39	4-34
Possession Time		
Third-Down Conversions	4-12	9-14
Fourth-Down Conversions	0-1	1-2
Red-Zone Scores-Chances	1-2	3-3
Sacks By: Number-Yards		



LB JAHEIM THOMAS stuffed the stat sheet in the home opener with a career-high 12 tackles and 1.5 sacks as part of the Razorbacks' seven sacks in the win.

September 9, 2023 | Fayetteville, Ark.

Donald W. Reynolds Razorback Stadium | Time: 3 p.m. | Attendance: 73,173 TV: SECN > Dave Neal (PBP), Derek Mason (Analyst), Taylor Davis (Sideline)

KENT STATE

KENT STATE							
RUSHING	Att.	Gain	Lost	Net	TD	Long	Avg.
Gavin Garcia	18	73	5	68	0	15	3.8
Xavier Williams	2	3	0	3	0	3	1.5
Jaylen Thomas	5	5	4	1	0	4	0.2
Michael Alaimo	11	4	50	-46	0	2	-4.2
Totals:	36	85	59	26	0	15	0.7
PASSING	Comp.	Att.	Int	Yds	TDs	Long	Sack
Michael Alaimo	11	17	1	174	0	36	7
RECEIVING	No.	Yds	YAC	TD	Long		
Trell Harris	4	78	28	0	36		
Justin Holmes	4	49	39	0	13		
Luke Floriea	2	14	4	0	8		
Chrishon McCray	1	33	28	0	33		
Totals:	11	174	99	0	36		
PUNTING	No.	Yds	Avg.	Long	120	ТВ	
Josh Smith	5	182	36.4	41	2	0	
FIELD GOALS	Made	Att.	Long	Kicks			
Andrew Glass	2	2	48	48,38			
ARKANSAS							
RUSHING	Att.	Gain	Lost	Net	TD	Long	Avg.
AJ Green	15	84	2	82	0	23	5.5
KJ Jefferson	13	63	15	48	0	18	3.7
Rashod Dubinion	10	36	2	34	1	9	3.4
Dominique Johnson	7	15	7	8	0	4	1.1
Totals:	45	198	26	172	1	23	3.8
PASSING	Comp.	Att.	Int	Yds	TDs	Long	Sack
KJ Jefferson	13	19	0	136	2	36	2
RECEIVING	No.	Yds	YAC	TD	Long		
Andrew Armstrong	4	21	13	2	9		
Isaac TeSlaa	3	51	10	0	36		
Luke Hasz	3	26	7	0	10		
Jaedon Wilson	2	31	9	0	31		
AJ Green	1	7	13	0	7		
Totals:	13	136	52	2	36		
PUNTING	No.	Yds	Avg.	Long	120	ТВ	
Max Fletcher	3	134	44.7	47	1	0	
FIELD GOALS	Made	Att.	Long	Kicks			

GAME 3 ||| BYU

BYU (3-0)	38
RV/RV Arkansas (2-1)	31

	_	SCORIN	ig Sui	MMARY	<u> </u>	
		1st	2nd	3rd	4th	Final
BYU		14	7	10	7	38
Arkar	ısas	14	10	7	0	31
QTR.	TEAM	SCORING PLAY				
1st	ARK	A.Green 55 yd rush (C.	Little kick), 4	1-75, 01:39		
	ARK	I.Sategna 88 yd punt i	eturn (C.Littl	le kick), 01:48		
	BYU	D.Smith 37 yd pass fro	m P.Kingstor	n (#44 W.Ferr	in kick), 2-53	, 00:52
	BYU	L.Martin 45 yd rush (V	/.Ferrin kick),	1-45, 00:10		
2nd	BYU	L.Martin 1 yd rush (W.F	errin kick), 1	0-70, 03:20		
	ARK	L.Hasz 19 yd pass fron	n K.Jefferson	(C.Little kick), 10-70, 05:3	32
	ARK	C.Little 26 yd FG, 5-36,	01:34			
3rd	ARK	A.Green 7 yd rush (C.L	ittle kick), 4-	53, 01:57		
	BYU	W.Ferrin 43 yd FG, 6-24	1, 02:31			
	BYU	P.Kingston 20 yd pass	from K.Slovi	s (W.Ferrin ki	ck), 1-20, 00:	10
4th	BYU	C.Roberts 7 yd pass fr	om K Clavic /	W Forrin kick	0-60 01.44	4

	BYU	ARKANSAS
FIRST DOWNS	17	2
RUSHES-YARDS (NET)	31-77	39-177
PASSING YDS (NFT)	204	247
Passes Comp-Att-Int	14-26-0	24-35-
TOTAL OFFENSE PLAYS-YARDS	57-281	74-424
Fumble Returns-Yards	1-0	1-
Punt Returns-Yards		
Kickoff Returns-Yards	2-56	3-49
Interception Returns-Yards	1-24	0-0
Punts (Number-Avg)	7-45.4	6-39.8
Fumbles-Lost	2-1	2-
Penalties-Yards	7-45	14-125
Possession Time	24:50	35:10
Third-Down Conversions	4-13	2-13
Fourth-Down Conversions	0-0	1-7
Red-Zone Scores-Chances		
Sacks By: Number-Yards	4-25	3-18



WR ISAIAH SATEGNA returned a punt 88 yards for a touchdown in the first quarter for his first career TD.

September 16, 2023 | Fayetteville, Ark.

Donald W. Reynolds Razorback Stadium | Time: 6:30 p.m. | Attendance: 74,821 TV: ESPN2 > Brian Custer (PBP), Rod Gilmore (Analyst), Lauren Sisler (Sideline)

~	

BYU							
RUSHING	Att.	Gain	Lost	Net	TD	Long	Avg.
LJ Martin	23	92	15	77	2	45	3.3
Deion Smith	2	5	0	5	0	5	2.5
Parker Kingston	1	3	0	3	0	3	3.0
Kody Epps	1	2	0	2	0	2	2.0
Kedon Slovis	4	8	18	-10	0	8	-2.5
Totals:	31	110	33	77	2	45	2.5
PASSING	Comp.	Att.	Int	Yds	TDs	Long	Sack
Kedon Slovis	13	25	0	167	2	37	3
Parker Kingston	1	1	0	37	1	37	0
Totals:	14	26	0	204	3	37	3
RECEIVING	No.	Yds	YAC	TD	Long		
Isaac Rex	NO. 4	57	35	0	Long 26		
Parker Kingston	3	46	34	1	20		
Chase Roberts	2	12	5	1	7		
LJ Martin	2	11	17	0	11		
Keelan Marion	1	37	8	0	37		
Deion Smith	1	37	7	1	37		
Mata'ava Ta'ase	1	4	5	0	4		
Totals:	14	204	111	3	37		
PUNTING	No.	Yds	Avg.	Long	120	TB	
Ryan Rehkow	7	318	45.4	54	1	0	
FIELD GOALS	Made	Att.	Long	Kicks			
Will Ferrin	1	2	43	43,x50			
ADVANCAC							
ARKANSAS RUSHING	Att.	Gain	Lost	Net	TD	Lona	Ava.
RUSHING AJ Green	Att.	Gain 89	Lost 3	Net 86	TD 2	Long 55	Avg. 9.6
RUSHING		Gain 89 47				Long 55 15	Avg. 9.6 3.6
RUSHING AJ Green	9	89	3	86	2	55	9.6
RUSHING AJ Green Rashod Dubinion	9	89 47	3	86 47	2 0	55 15	9.6 3.6
RUSHING AJ Green Rashod Dubinion KJ Jefferson	9 13 13	89 47 40	3 0 19	86 47 21	2 0 0	55 15 19	9.6 3.6 1.6
RUSHING AJ Green Rashod Dubinion KJ Jefferson Dominique Johnson	9 13 13 2	89 47 40 14	3 0 19 0	86 47 21 14	2 0 0 0	55 15 19 13	9.6 3.6 1.6 7.0
RUSHING AJ Green Rashod Dubinion KJ Jefferson Dominique Johnson Tyrone Broden	9 13 13 2	89 47 40 14 9	3 0 19 0	86 47 21 14 9	2 0 0 0 0	55 15 19 13 9	9.6 3.6 1.6 7.0 9.0
RUSHING AJ Green Rashod Dubinion KJ Jefferson Dominique Johnson Tyrone Broden Isaac TeSlaa Totals:	9 13 13 2 1 1 1 39	89 47 40 14 9 0	3 0 19 0 0 0 22	86 47 21 14 9 0	2 0 0 0 0 0 2	55 15 19 13 9 0 55	9.6 3.6 1.6 7.0 9.0 0.0 4.5
RUSHING AJ Green Rashod Dubinion KJ Jefferson Dominique Johnson Tyrone Broden Isaac TeSlaa Totals: PASSING	9 13 13 2 1 1 39	89 47 40 14 9 0 199	3 0 19 0 0 0 22	86 47 21 14 9 0 177	2 0 0 0 0 0 0 2 TDs	55 15 19 13 9 0 55	9.6 3.6 1.6 7.0 9.0 0.0 4.5
RUSHING AJ Green Rashod Dubinion KJ Jefferson Dominique Johnson Tyrone Broden Isaac TeSlaa Totals:	9 13 13 2 1 1 1 39	89 47 40 14 9 0	3 0 19 0 0 0 22	86 47 21 14 9 0	2 0 0 0 0 0 2	55 15 19 13 9 0 55	9.6 3.6 1.6 7.0 9.0 0.0 4.5
RUSHING AJ Green Rashod Dubinion KJ Jefferson Dominique Johnson Tyrone Broden Isaac TeSlaa Totals: PASSING KJ Jefferson	9 13 13 2 1 1 39 Comp.	89 47 40 14 9 0 199 Att. 35	3 0 19 0 0 0 22 Int	86 47 21 14 9 0 177 Yds 247	2 0 0 0 0 0 2 TDs	55 15 19 13 9 0 55	9.6 3.6 1.6 7.0 9.0 0.0 4.5
RUSHING AJ Green Rashod Dubinion KJ Jefferson Dominique Johnson Tyrone Broden Isaac TeSlaa Totals: PASSING KJ Jefferson RECEIVING	9 13 13 2 1 1 39 Comp. 24	89 47 40 14 9 0 199 Att. 35	3 0 19 0 0 0 22 Int 1	86 47 21 14 9 0 177 Yds 247	2 0 0 0 0 0 2 TDs 1	55 15 19 13 9 0 55	9.6 3.6 1.6 7.0 9.0 0.0 4.5
RUSHING AJ Green Rashod Dubinion KJ Jefferson Dominique Johnson Tyrone Broden Isaac TeSlaa Totals: PASSING KJ Jefferson RECEIVING Andrew Armstrong	9 13 13 2 1 1 39 Comp.	89 47 40 14 9 0 199 Att. 35 Yds 98	3 0 19 0 0 0 22 Int 1 YAC	86 47 21 14 9 0 177 Yds 247 TD	2 0 0 0 0 0 2 TDs 1 Long 21	55 15 19 13 9 0 55	9.6 3.6 1.6 7.0 9.0 0.0 4.5
RUSHING AJ Green Rashod Dubinion KJ Jefferson Dominique Johnson Tyrone Broden Isaac TeSlaa Totals: PASSING KJ Jefferson RECEIVING	9 13 13 2 1 1 39 Comp. 24 No. 9	89 47 40 14 9 0 199 Att. 35	3 0 19 0 0 0 22 Int 1	86 47 21 14 9 0 177 Yds 247	2 0 0 0 0 0 2 TDs 1	55 15 19 13 9 0 55	9.6 3.6 1.6 7.0 9.0 0.0 4.5
RUSHING AJ Green Rashod Dubinion KJ Jefferson Dominique Johnson Tyrone Broden Isaac TeSlaa Totals: PASSING KJ Jefferson RECEIVING Andrew Armstrong Luke Hasz	9 13 13 2 1 1 39 Comp. 24 No. 9	89 47 40 14 9 0 199 Att. 35 Yds 98 78	3 0 19 0 0 0 22 Int 1 YAC 41	86 47 21 14 9 0 177 Yds 247 TD 0	2 0 0 0 0 0 2 TDs 1 Long 21 30	55 15 19 13 9 0 55	9.6 3.6 1.6 7.0 9.0 0.0 4.5
RUSHING AJ Green Rashod Dubinion KJ Jefferson Dominique Johnson Tyrone Broden Isaac TeSlaa Totals: PASSING KJ Jefferson RECEIVING Andrew Armstrong Luke Hasz Isaac TeSlaa	9 13 13 2 1 1 39 Comp. 24 No. 9 4	89 47 40 14 9 0 199 Att. 35 Yds 98 78 26	3 0 19 0 0 0 22 Int 1 YAC 41 15 21	86 47 21 14 9 0 177 Yds 247 TD 0 1	2 0 0 0 0 0 2 TDs 1 Long 21 30 15	55 15 19 13 9 0 55	9.6 3.6 1.6 7.0 9.0 0.0 4.5
RUSHING AJ Green Rashod Dubinion KJ Jefferson Dominique Johnson Tyrone Broden Isaac TeSlaa Totals: PASSING KJ Jefferson RECEIVING Andrew Armstrong Luke Hasz Isaac TeSlaa Jaedon Wilson	9 13 13 2 1 1 39 Comp. 24 No. 9 4 4 2	89 47 40 14 9 0 199 Att. 35 Yds 98 78 26 16	3 0 19 0 0 0 22 Int 1 YAC 41 15 21 3	86 47 21 14 9 0 177 Yds 247 TD 0 1 0	2 0 0 0 0 0 2 TDs 1 Long 21 30 15 13	55 15 19 13 9 0 55	9.6 3.6 1.6 7.0 9.0 0.0 4.5
RUSHING AJ Green Rashod Dubinion KJ Jefferson Dominique Johnson Tyrone Broden Isaac TeSlaa Totals: PASSING KJ Jefferson RECEIVING Andrew Armstrong Luke Hasz Isaac TeSlaa Jaedon Wilson Tyrone Broden	9 13 13 2 1 1 39 Comp. 24 No. 9 4 4 2	89 47 40 14 9 0 199 Att. 35 Yds 98 78 26 16 12	3 0 19 0 0 0 22 Int 1 YAC 41 15 21 3 2	86 47 21 14 9 0 177 Yds 247 TD 0 1 0 0	2 0 0 0 0 2 TDs 1 Long 21 30 15 13 12	55 15 19 13 9 0 55	9.6 3.6 1.6 7.0 9.0 0.0 4.5
RUSHING AJ Green Rashod Dubinion KJ Jefferson Dominique Johnson Tyrone Broden Isaac TeSlaa Totals: PASSING KJ Jefferson RECEIVING Andrew Armstrong Luke Hasz Isaac TeSlaa Jaedon Wilson Tyrone Broden AJ Green	9 13 13 2 1 1 39 Comp. 24 No. 9 4 4 2 1	89 47 40 14 9 0 199 Att. 35 Yds 98 78 26 16 12 7	3 0 19 0 0 0 22 Int 1 5 21 3 2 6	86 47 21 14 9 0 177 Yds 247 TD 0 1 0 0 0 0	2 0 0 0 0 2 TDs 1 Long 21 30 15 13 12 7	55 15 19 13 9 0 55	9.6 3.6 1.6 7.0 9.0 0.0 4.5
RUSHING AJ Green Rashod Dubinion KJ Jefferson Dominique Johnson Tyrone Broden Isaac TeSlaa Totals: PASSING KJ Jefferson RECEIVING Andrew Armstrong Luke Hasz Isaac TeSlaa Jaedon Wilson Tyrone Broden AJ Green Rashod Dubinion	9 13 13 2 1 1 39 Comp. 24 No. 9 4 4 2 1 1	89 47 40 14 9 0 199 Att. 35 Yds 98 78 26 16 12 7	3 0 19 0 0 0 22 Int 1 5 21 3 2 6 3	86 47 21 14 9 0 177 Yds 247 TD 0 1 0 0 0 0 0	2 0 0 0 0 2 TDs 1 Long 21 30 15 13 12 7	55 15 19 13 9 0 55	9.6 3.6 1.6 7.0 9.0 0.0 4.5
RUSHING AJ Green Rashod Dubinion KJ Jefferson Dominique Johnson Tyrone Broden Isaac TeSlaa Totals: PASSING KJ Jefferson RECEIVING Andrew Armstrong Luke Hasz Isaac TeSlaa Jaedon Wilson Tyrone Broden AJ Green Rashod Dubinion Isaiah Sategna	9 13 13 2 1 1 39 Comp. 24 No. 9 4 4 2 1 1 1 1 1	89 47 40 14 9 0 199 Att. 35 Yds 98 78 26 16 12 7 7	3 0 19 0 0 0 22 Int 1 5 21 3 2 6 3 0	86 47 21 14 9 0 177 Yds 247 TD 0 0 0 0 0 0 0	2 0 0 0 0 2 TDs 1 Long 21 30 15 13 12 7 7	55 15 19 13 9 0 55	9.6 3.6 1.6 7.0 9.0 0.0 4.5
RUSHING AJ Green Rashod Dubinion KJ Jefferson Dominique Johnson Tyrone Broden Isaac TeSlaa Totals: PASSING KJ Jefferson RECEIVING Andrew Armstrong Luke Hasz Isaac TeSlaa Jaedon Wilson Tyrone Broden AJ Green Rashod Dubinion Isaiah Sategna Dominique Johnson Totals:	9 13 13 2 1 1 39 Comp. 24 No. 9 4 4 2 1 1 1 1 1 2	89 47 40 14 9 0 199 Att. 35 Yds 98 78 26 16 12 7 7 5 -2 247	3 0 19 0 0 0 22 Int 1 1 5 21 3 2 6 3 0 3 94	86 47 21 14 9 0 177 Yds 247 TD 0 0 0 0 0 0 1	2 0 0 0 2 TDs 1 Long 21 30 15 13 12 7 7 5 0 30	55 15 19 13 9 0 55 Long 30	9.6 3.6 1.6 7.0 9.0 0.0 4.5
RUSHING AJ Green Rashod Dubinion KJ Jefferson Dominique Johnson Tyrone Broden Isaac TeSlaa Totals: PASSING KJ Jefferson RECEIVING Andrew Armstrong Luke Hasz Isaac TeSlaa Jaedon Wilson Tyrone Broden AJ Green Rashod Dubinion Isaiah Sategna Dominique Johnson Totals:	9 13 13 2 1 1 39 Comp. 24 No. 9 4 4 2 1 1 1 1 1 24 No.	89 47 40 14 9 0 199 Att. 35 Yds 98 78 26 16 12 7 7 5 -2 247 Yds	3 0 19 0 0 0 22 Int 1 15 21 3 2 6 3 0 3 94	86 47 21 14 9 0 177 Yds 247 TD 0 0 0 0 0 1 Long	2 0 0 0 0 2 TDs 1 Long 21 30 15 13 12 7 7 5 0 30	55 15 19 13 9 0 55 Long 30	9.6 3.6 1.6 7.0 9.0 0.0 4.5
RUSHING AJ Green Rashod Dubinion KJ Jefferson Dominique Johnson Tyrone Broden Isaac TeSlaa Totals: PASSING KJ Jefferson RECEIVING Andrew Armstrong Luke Hasz Isaac TeSlaa Jaedon Wilson Tyrone Broden AJ Green Rashod Dubinion Isaiah Sategna Dominique Johnson Totals:	9 13 13 2 1 1 39 Comp. 24 No. 9 4 4 2 1 1 1 1 1 2	89 47 40 14 9 0 199 Att. 35 Yds 98 78 26 16 12 7 7 5 -2 247	3 0 19 0 0 0 22 Int 1 1 5 21 3 2 6 3 0 3 94	86 47 21 14 9 0 177 Yds 247 TD 0 0 0 0 0 0 1	2 0 0 0 2 TDs 1 Long 21 30 15 13 12 7 7 5 0 30	55 15 19 13 9 0 55 Long 30	9.6 3.6 1.6 7.0 9.0 0.0 4.5
RUSHING AJ Green Rashod Dubinion KJ Jefferson Dominique Johnson Tyrone Broden Isaac TeSlaa Totals: PASSING KJ Jefferson RECEIVING Andrew Armstrong Luke Hasz Isaac TeSlaa Jaedon Wilson Tyrone Broden AJ Green Rashod Dubinion Isaiah Sategna Dominique Johnson Totals: PUNTING Max Fletcher	9 13 13 2 1 1 39 Comp. 24 No. 9 4 4 2 1 1 1 1 1 24 No. 6	89 47 40 14 9 0 199 Att. 35 Yds 98 78 26 16 12 7 7 5 -2 247 Yds	3 0 19 0 0 0 22 Int 1 1 5 21 3 2 6 3 0 3 94 Avg. 39.8	86 47 21 14 9 0 177 Yds 247 TD 0 0 0 0 0 1 Long 54	2 0 0 0 0 2 TDs 1 Long 21 30 15 13 12 7 7 5 0 30	55 15 19 13 9 0 55 Long 30	9.6 3.6 1.6 7.0 9.0 0.0 4.5
RUSHING AJ Green Rashod Dubinion KJ Jefferson Dominique Johnson Tyrone Broden Isaac TeSlaa Totals: PASSING KJ Jefferson RECEIVING Andrew Armstrong Luke Hasz Isaac TeSlaa Jaedon Wilson Tyrone Broden AJ Green Rashod Dubinion Isaiah Sategna Dominique Johnson Totals:	9 13 13 2 1 1 39 Comp. 24 No. 9 4 4 2 1 1 1 1 1 24 No.	89 47 40 14 9 0 199 Att. 35 Yds 98 78 26 16 12 7 7 5 -2 247 Yds	3 0 19 0 0 0 22 Int 1 15 21 3 2 6 3 0 3 94	86 47 21 14 9 0 177 Yds 247 TD 0 0 0 0 0 1 Long	2 0 0 0 0 2 TDs 1 Long 21 30 15 13 12 7 7 5 0 30	55 15 19 13 9 0 55 Long 30	9.6 3.6 1.6 7.0 9.0 0.0 4.5

GAME 4 ||| at LSU

NR/RV Arkansas (2-2, 0-1)	31
12/13 LSU (3-1, 1-0)	34

SCORING SUMMARY 1st 2nd 4th Final Arkansas 3 10 3 15 31 LSU 0 10 14 10 34 QTR. TEAM SCORING PLAY ARK C.Little 23 yd FG, 12-51, 06:53 1st ARK C.Little 23 yd FG, 12-75, 06:51 2nd LSU D.Ramos 24 yd FG, 8-68, 02:31 ARK T.Broden 19 yd pass from K.Jefferson (C.Little kick), 8-75, 03:14 B.Thomas Jr. 49 yd pass from J.Daniels (D.Ramos kick), 3-75, 00:18 LSU 3rd LSU B.Thomas Jr. 49 yd pass from J.Daniels (D.Ramos kick), 3-75, 01:00 ARK C.Little 40 yd FG, 15-53, 08:16 M.Nabers 8 yd pass from J.Daniels (D.Ramos kick), 9-75, 04:04 LSU 4th ARK L.Hasz 59 yd pass from K.Jefferson (L.Hasz pass from K.Jefferson), 6-75, 02:29 LSU M.Nabers 20 yd pass from J.Daniels (D.Ramos kick), 10-75, 04:28 ARK L.Hasz 11 yd pass from K.Jefferson (C.Little kick), 10-75, 04:37 LSU D.Ramos 20 yd FG, 9-72, 05:01

	ARKANSAS	LSU
FIRST DOWNS	25	26
RUSHES-YARDS (NET)	37-137	29-189
PASSING YDS (NET)	289	320
Passes Comp-Att-Int	21-31-2	20-29-
TOTAL OFFENSE PLAYS-YARDS	68-426	58-509
Fumble Returns-Yards	0-0	0-0
Punt Returns-Yards	0-0	0-C
Kickoff Returns-Yards	2-19	0-0
Interception Returns-Yards	1-15	2-0
Punts (Number-Avg)	1-53.0	2-38.0
Fumbles-Lost	2-0	0-0
Penalties-Yards	11-69	5-5 ⁻
Possession Time	34:22	25:38
Third-Down Conversions	8-13	6-10
Fourth-Down Conversions	1-1	0-0
Red-Zone Scores-Chances	5-5	4-4
Sacks By: Number-Yards		



TE LUKE HASZ became the first Arkansas tight end to go over 100 yards receiving in a game since Hunter Henry in 2015. Hasz's two TD, 100-yard effort was the first by a Razorback freshman since 2012.

September 23, 2023 | Baton Rouge, La.

Tiger Stadium | Time: 6 p.m. | Attendance: 99,648

TV: ESPN > Chris Fowler (PBP), Kirk Herbstreit (Analyst), Holly Rowe (Sideline)

ARKANSAS							
RUSHING	Att.	Gain	Lost	Net	TD	Long	Avg.
Rashod Dubinion	15	84	6	78	0	15	5.2
KJ Jefferson	16	75	27	48	0	25	3.0
Max Fletcher	1	8	0	8	0	8	8.0
Dominique Johnson	2	3	0	3	0	2	1.5
AJ Green	3	0	0	0	0	0	0.0
Totals:	37	170	33	137	0	25	3.7
PASSING	Comp.	Att.	Int	Yds	TDs	Long	Sack
KJ Jefferson	21	31	2	289	3	59	4
RECEIVING	No.	Yds	YAC	TD	Long		
Luke Hasz	6	116	43	2	59		
Andrew Armstrong	6	76	31	0	22		
Rashod Dubinion	3	35	37	0	26		
Tyrone Broden	3	31	2	1	19		
Isaac TeSlaa	3	31	4	0	17		
Totals:	21	289	117	3	59		
PUNTING	No.	Yds	Avg.	Long	120	ТВ	
Max Fletcher	1	53	53.0	53	1	0	
FIELD GOALS	Made	Att.	Long	Kicks			
Cam Little	3	3	40	23,23,4	0		
LSU							
RUSHING	Att.	Gain	Lost	Net	TD	Long	Avg.
Logan Diggs	14	97	0	97	0	21	6.9
Josh Williams	1	41	0	41	0	41	41.0
Jayden Daniels	10	45	9	36	0	12	3.6
Kaleb Jackson	2	12	0	12	0	8	6.0
John Emery Jr.	2	3	0	3	0	3	1.5
Totals:	29	198	9	189	0	41	6.5
PASSING	Comp.	Att.	Int	Yds	TDs	Long	Sack
Jayden Daniels	20	29	1	320	4	49	2
RECEIVING	No.	Yds	YAC	TD	Long		
Malik Nabers	8	130	19	2	36		
Brian Thomas Jr.	5	133	38	2	49		
Mason Taylor	3	33	27	0	20		
Aaron Anderson	2	14	9	0	9		
Josh Williams	1	7	8	0	7		
Logan Diggs	1	3	4	0	3		
Totals:	20	320	105	4	49		
PUNTING	No.	Yds	Avg.	Long	120	ТВ	
Jay Bramblett	2	76	38.0	40	0	1	
FIELD GOALS	Made	Att.	Long	Kicks			

GAME 5 ||| vs. Texas A&M

RV/RV Texas A&M (4-1, 2-0)34	1
NR/NR Arkansas (2-3, 0-2)	2

SCORING SUMMARY 1st 2nd 4th Final Texas A&M 7 10 10 34 3 10 22 Arkansas 6 QTR. TEAM SCORING PLAY ARK C.Little 52 yd FG, 15-42, 08:15 A&M E.Stewart 32 yd pass from M.Johnson (R.Bond kick), 8-75, 04:09 ARK C.Little 25 yd FG, 10-69, 04:30 2nd A&M R.Bond 42 yd FG, 8-51, 02:34 E.Crownover 2 yd pass from #14 M.Johnson (R.Bond kick), 8-39, 02:36 A&M 3rd ARK L.Johnson 20 yd interception return (C.Little kick), 00:06 A&M R.Bond 34 yd FG, 8-58, 03:43 ARK C.Little 50 yd FG, 4-3, 00:44 A&M C.Russell Jr. 16 yd interception return (R.Bond kick), 00:36 4th A&M A.Smith 82 yd punt return (R.Bond kick), 02:19 ARK A.Armstrong 48 yd pass from K.Jefferson (I.Sategna rush failed), 4-64, 01:05

	TEXAS A&M	ARKANSAS
FIRST DOWNS		
RUSHES-YARDS (NET)	39-204	39-42
PASSING YDS (NET)	210	132
Passes Comp-Att-Int	17-28-1	9-17-1
TOTAL OFFENSE PLAYS-YARDS	67-414	56-174
Fumble Returns-Yards	0-0	0-0
Punt Returns-Yards	3-131	1-3
Kickoff Returns-Yards	0-0	3-82
Interception Returns-Yards	1-16	1-20
Punts (Number-Avg)	2-52.5	6-54.7
Fumbles-Lost	3-2	2-0
Penalties-Yards	6-40	0-0
Possession Time	30:33	29:27
Third-Down Conversions	8-15	5-15
Fourth-Down Conversions		
Red-Zone Scores-Chances	2-3	1-1
Sacks By: Number-Yards	7-41	0-0



K CAM LITTLE booted a pair of 50+ yard field goals to become the first Razorback since 1976 to make two 50+ yard field goals in a game. His 52-yard kick established a new career long.

September 30, 2023 | Arlington, Texas

AT&T Stadium | Time: 11 a.m. | Attendance: 59,437

TV: SECN > Dave Neal (PBP), Matt Stinchcomb (Analyst), Alyssa Lang (Sideline)

	S A	

TEXAS A&M							
RUSHING	Att.	Gain	Lost	Net	TD	Long	Avg.
Le'Veon Moss	17	108	1	107	0	30	6.3
Max Johnson	9	61	4	57	0	32	6.3
Amari Daniels	10	37	1	36	0	14	3.6
Rueben Owens	2	7	0	7	0	4	3.5
Evan Stewart	1	0	3	-3	0	0	-3.0
Totals:	39	213	9	204	0	32	5.2
PASSING	Comp.	Att.	Int	Yds	TDs	Long	Sack
Max Johnson	17	28	1	210	2	32	0
RECEIVING	No.	Yds	YAC	TD	Long		
Ainias Smith	4	71	27	0	29		
Le'Veon Moss	3	27	24	0	12		
Evan Stewart	2	50	8	1	32		
Jake Johnson	2	21	2	0	15		
	_		_	-			
Max Wright	2	20	10	0	13		
Moose Muhammad III	1	10	11	0	10		
Noah Thomas	1	6	2	0	6		
Amari Daniels	1	3	1	0	3		
Earnest Crownover	1	2	1	1	2		
Totals:	17	210	86	2	32		
B							
PUNTING	No.	Yds	Avg.	Long	120	ТВ	
Nik Constantinou	2	105	52.5	53	2	0	
FIELD GOALS	Made	Att.	Long	Kicks			
I ILLU OUALS							
Randy Bond	2	4	42	42,x49,	34,x48		
Randy Bond	2	4	42	42,x49,	34,x48		
	2	4	42	42,x49,	34,x48		
Randy Bond	2 Att.	4 Gain	42 Lost	42,x49,	34,x48 TD	Long	Avg.
Randy Bond ARKANSAS	_					Long 9	Avg. 3.1
Randy Bond ARKANSAS RUSHING	Att.	Gain	Lost	Net	TD	-	-
Randy Bond ARKANSAS RUSHING Raheim Sanders	Att.	Gain 37	Lost 3	Net 34	TD 0	9	3.1
RARKANSAS RUSHING Raheim Sanders AJ Green Rashod Dubinion	Att. 11 1 6	Gain 37 5	Lost 3 0	Net 34 5	TD 0 0 0	9 5 5	3.1 5.0 0.5
RANSAS RUSHING Raheim Sanders AJ Green Rashod Dubinion Dominique Johnson	Att. 11 1 6	Gain 37 5 11 2	Lost 3 0 8 0	Net 34 5 3	TD 0 0 0 0	9 5 5 2	3.1 5.0 0.5 2.0
Randy Bond ARKANSAS RUSHING Raheim Sanders AJ Green Rashod Dubinion Dominique Johnson Isaiah Augustave	Att. 11 1 6 1 2	Gain 37 5 11 2	Lost 3 0 8 0 0	Net 34 5 3 2 1	TD 0 0 0 0 0 0	9 5 5 2	3.1 5.0 0.5 2.0 0.5
Randy Bond ARKANSAS RUSHING Raheim Sanders AJ Green Rashod Dubinion Dominique Johnson Isaiah Augustave KJ Jefferson	Att. 11 1 6 1 2 18	Gain 37 5 11 2 1 41	3 0 8 0 0 44	Net 34 5 3 2 1 -3	TD 0 0 0 0 0 0 0 0 0	9 5 5 2 1	3.1 5.0 0.5 2.0 0.5 -0.2
Randy Bond ARKANSAS RUSHING Raheim Sanders AJ Green Rashod Dubinion Dominique Johnson Isaiah Augustave	Att. 11 1 6 1 2	Gain 37 5 11 2	Lost 3 0 8 0 0	Net 34 5 3 2 1	TD 0 0 0 0 0 0	9 5 5 2	3.1 5.0 0.5 2.0 0.5
Randy Bond ARKANSAS RUSHING Raheim Sanders AJ Green Rashod Dubinion Dominique Johnson Isaiah Augustave KJ Jefferson Totals: PASSING	Att. 11 1 6 1 2 18 39 Comp.	Gain 37 5 11 2 1 41	3 0 8 0 0 44	Net 34 5 3 2 1 -3 42 Yds	TD 0 0 0 0 0 0 0 0 0	9 5 5 2 1 10 10	3.1 5.0 0.5 2.0 0.5 -0.2
Randy Bond ARKANSAS RUSHING Raheim Sanders AJ Green Rashod Dubinion Dominique Johnson Isaiah Augustave KJ Jefferson Totals:	Att. 11 1 6 1 2 18 39	Gain 37 5 11 2 1 41 97	Lost 3 0 8 0 0 44 555	Net 34 5 3 2 1 -3 42	TD 0 0 0 0 0 0 0 0 0 0 0 0 0	9 5 5 2 1 10 10	3.1 5.0 0.5 2.0 0.5 -0.2
Randy Bond ARKANSAS RUSHING Raheim Sanders AJ Green Rashod Dubinion Dominique Johnson Isaiah Augustave KJ Jefferson Totals: PASSING	Att. 11 1 6 1 2 18 39 Comp.	Gain 37 5 11 2 1 41 97	Lost 3 0 8 0 0 44 55	Net 34 5 3 2 1 -3 42 Yds	TD 0 0 0 0 0 0 0 0 TDs	9 5 5 2 1 10 10	3.1 5.0 0.5 2.0 0.5 -0.2 1.1
Randy Bond ARKANSAS RUSHING Raheim Sanders AJ Green Rashod Dubinion Dominique Johnson Isaiah Augustave KJ Jefferson Totals: PASSING KJ Jefferson	Att. 11 1 6 1 2 18 39 Comp. 9	Gain 37 5 11 2 1 41 97 Att. 17	Lost 3 0 8 0 0 44 55 Int 1	Net 34 5 3 2 1 -3 42 Yds 132	TD 0 0 0 0 0 0 0 0 TDs 1	9 5 5 2 1 10 10	3.1 5.0 0.5 2.0 0.5 -0.2 1.1
Randy Bond ARKANSAS RUSHING Raheim Sanders AJ Green Rashod Dubinion Dominique Johnson Isaiah Augustave KJ Jefferson Totals: PASSING KJ Jefferson RECEIVING Andrew Armstrong	Att. 11 1 6 1 2 18 39 Comp. 9 No. 3	Gain 37 5 11 2 1 41 97 Att. 17 Yds 78	Lost 3 0 8 0 0 44 55 Int 1 YAC	Net 34 5 3 2 1 -3 42 Yds 132 TD 1	TD 0 0 0 0 0 0 0 TDs 1 Long 48	9 5 5 2 1 10 10	3.1 5.0 0.5 2.0 0.5 -0.2 1.1
Randy Bond ARKANSAS RUSHING Raheim Sanders AJ Green Rashod Dubinion Dominique Johnson Isaiah Augustave KJ Jefferson Totals: PASSING KJ Jefferson RECEIVING Andrew Armstrong Raheim Sanders	Att. 11 1 6 1 2 18 39 Comp. 9 No. 3 2	Gain 37 5 11 2 1 41 97 Att. 17 Yds 78 36	Lost 3 0 8 0 0 44 55 Int 1 YAC 13 40	Net 34 5 3 2 1 -3 42 Yds 132 TD 1 0	TD 0 0 0 0 0 0 0 TDs 1 Long 48 38	9 5 5 2 1 10 10	3.1 5.0 0.5 2.0 0.5 -0.2 1.1
Randy Bond ARKANSAS RUSHING Raheim Sanders AJ Green Rashod Dubinion Dominique Johnson Isaiah Augustave KJ Jefferson Totals: PASSING KJ Jefferson RECEIVING Andrew Armstrong Raheim Sanders Luke Hasz	Att. 11 1 6 1 2 18 39 Comp. 9 No. 3 2 1	Gain 37 5 11 2 1 41 97 Att. 17 Yds 78 36 14	Lost 3 0 8 0 0 44 55 Int 1 YAC 13 40 9	Net 34 5 3 2 1 -3 42 Yds 132 TD 0 0	TD 0 0 0 0 0 0 0 TDs 1 Long 48 38 14	9 5 5 2 1 10 10	3.1 5.0 0.5 2.0 0.5 -0.2 1.1
Randy Bond ARKANSAS RUSHING Raheim Sanders AJ Green Rashod Dubinion Dominique Johnson Isaiah Augustave KJ Jefferson Totals: PASSING KJ Jefferson RECEIVING Andrew Armstrong Raheim Sanders Luke Hasz Isaiah Sategna	Att. 11 1 6 1 2 18 39 Comp. 9 No. 3 2 1 1	Gain 37 5 11 2 1 41 97 Att. 17 Yds 78 36 14 2	Lost 3 0 8 0 0 44 555 Int 1 YAC 13 40 9 4	Net 34 5 3 2 1 -3 42 Yds 132 TD 0 0 0	TD 0 0 0 0 0 0 0 TDs 1 Long 48 38 14 2	9 5 5 2 1 10 10	3.1 5.0 0.5 2.0 0.5 -0.2 1.1
Randy Bond ARKANSAS RUSHING Raheim Sanders AJ Green Rashod Dubinion Dominique Johnson Isaiah Augustave KJ Jefferson Totals: PASSING KJ Jefferson RECEIVING Andrew Armstrong Raheim Sanders Luke Hasz Isaiah Sategna Var'Keyes Gumms	Att. 11 1 6 1 2 18 39 Comp. 9 No. 3 2 1 1 1	Gain 37 5 11 2 1 41 97 Att. 17 Yds 78 36 14 2 2	Lost 3 0 8 0 0 44 555 Int 1 YAC 13 40 9 4 6	Net 34 5 3 2 1 -3 42 Yds 132 TD 0 0 0 0	TD 0 0 0 0 0 0 0 TDs 1 Long 48 38 14 2 2	9 5 5 2 1 10 10	3.1 5.0 0.5 2.0 0.5 -0.2 1.1
Randy Bond ARKANSAS RUSHING Raheim Sanders AJ Green Rashod Dubinion Dominique Johnson Isaiah Augustave KJ Jefferson Totals: PASSING KJ Jefferson RECEIVING Andrew Armstrong Raheim Sanders Luke Hasz Isaiah Sategna Var'Keyes Gumms Isaac TeSlaa	Att. 11 1 6 1 2 18 39 Comp. 9 No. 3 2 1 1 1 1	Gain 37 5 11 2 1 41 97 Att. 17 Yds 78 36 14 2 2 0	Lost 3 0 8 0 0 44 555 Int 1 YAC 13 40 9 4 6 1	Net 34 5 3 2 1 -3 42 Yds 132 TD 0 0 0 0 0	TD 0 0 0 0 0 0 0 TDs 1 Long 48 38 14 2 2 0 0	9 5 5 2 1 10 10	3.1 5.0 0.5 2.0 0.5 -0.2 1.1
Randy Bond ARKANSAS RUSHING Raheim Sanders AJ Green Rashod Dubinion Dominique Johnson Isaiah Augustave KJ Jefferson Totals: PASSING KJ Jefferson RECEIVING Andrew Armstrong Raheim Sanders Luke Hasz Isaiah Sategna Var'Keyes Gumms	Att. 11 1 6 1 2 18 39 Comp. 9 No. 3 2 1 1 1	Gain 37 5 11 2 1 41 97 Att. 17 Yds 78 36 14 2 2	Lost 3 0 8 0 0 44 555 Int 1 YAC 13 40 9 4 6	Net 34 5 3 2 1 -3 42 Yds 132 TD 0 0 0 0	TD 0 0 0 0 0 0 0 TDs 1 Long 48 38 14 2 2	9 5 5 2 1 10 10	3.1 5.0 0.5 2.0 0.5 -0.2 1.1
Randy Bond ARKANSAS RUSHING Raheim Sanders AJ Green Rashod Dubinion Dominique Johnson Isaiah Augustave KJ Jefferson Totals: PASSING KJ Jefferson RECEIVING Andrew Armstrong Raheim Sanders Luke Hasz Isaiah Sategna Var'Keyes Gumms Isaac TeSlaa	Att. 11 1 6 1 2 18 39 Comp. 9 No. 3 2 1 1 1 1	Gain 37 5 11 2 1 41 97 Att. 17 Yds 78 36 14 2 2 0	Lost 3 0 8 0 0 44 555 Int 1 YAC 13 40 9 4 6 1	Net 34 5 3 2 1 -3 42 Yds 132 TD 0 0 0 0 0	TD 0 0 0 0 0 0 0 TDs 1 Long 48 38 14 2 2 0 0	9 5 5 2 1 10 10	3.1 5.0 0.5 2.0 0.5 -0.2 1.1
Randy Bond ARKANSAS RUSHING Raheim Sanders AJ Green Rashod Dubinion Dominique Johnson Isaiah Augustave KJ Jefferson Totals: PASSING KJ Jefferson RECEIVING Andrew Armstrong Raheim Sanders Luke Hasz Isaiah Sategna Var'Keyes Gumms Isaac TeSlaa Totals:	Att. 11 1 6 1 2 18 39 Comp. 9 No. 3 2 1 1 1 9	Gain 37 5 11 2 1 41 97 Att. 17 Yds 78 36 14 2 2 0 132	Lost 3 0 8 0 0 44 555 Int 1 YAC 13 40 9 4 6 1 73	Net 34 5 3 2 1 -3 42 Yds 132 TD 0 0 0 0 1	TD 0 0 0 0 0 0 0 0 TDs 1 Long 48 38 14 2 2 0 48	9 5 5 2 1 10 10 Long 48	3.1 5.0 0.5 2.0 0.5 -0.2 1.1
Randy Bond ARKANSAS RUSHING Raheim Sanders AJ Green Rashod Dubinion Dominique Johnson Isaiah Augustave KJ Jefferson Totals: PASSING KJ Jefferson RECEIVING Andrew Armstrong Raheim Sanders Luke Hasz Isaiah Sategna Var'Keyes Gumms Isaac TeSlaa Totals: PUNTING Max Fletcher	Att. 11 1 6 1 2 18 39 Comp. 9 No. 3 2 1 1 1 9 No. 6	Gain 37 5 11 2 1 41 97 Att. 17 Yds 78 36 14 2 2 0 132 Yds 328	Lost 3 0 8 0 0 44 555 Int 1 YAC 13 40 9 4 6 1 73 Avg. 54.7	Net 34 5 3 2 1 -3 42 Yds 132 TD 0 0 0 0 1 Long 64	TD 0 0 0 0 0 0 0 0 TDs 1 Long 48 38 14 2 2 0 48 L20	9 5 5 2 1 10 10 Long 48	3.1 5.0 0.5 2.0 0.5 -0.2 1.1
Randy Bond ARKANSAS RUSHING Raheim Sanders AJ Green Rashod Dubinion Dominique Johnson Isaiah Augustave KJ Jefferson Totals: PASSING KJ Jefferson RECEIVING Andrew Armstrong Raheim Sanders Luke Hasz Isaiah Sategna Var'Keyes Gumms Isaac TeSlaa Totals:	Att. 11 1 6 1 2 18 39 Comp. 9 No. 3 2 1 1 1 9 No.	Gain 37 5 11 2 1 41 97 Att. 17 Yds 78 36 14 2 2 0 132 Yds	Lost 3 0 8 0 0 44 555 Int 1 YAC 13 40 9 4 6 1 73 Avg.	Net 34 5 3 2 1 -3 42 Yds 132 TD 0 0 0 0 1 Long	TD 0 0 0 0 0 0 0 0 0 0 0 0 0 0 0 0 0 0 0	9 5 5 2 1 10 10 Long 48	3.1 5.0 0.5 2.0 0.5 -0.2 1.1

GAME 6 ||| at Ole Miss

NR/NR Arkansas (2-4, 0-3)2	0
16/15 Ole Miss (5-1, 2-1)	7

SCORING SUMMARY 1st 2nd 3rd 4th Final Arkansas 0 6 20 Ole Miss 10 10 27 0 QTR. TEAM SCORING PLAY ARK T.Washington 3 yd pass from K.Jefferson (C.Little kick), 15-80, 07:46 C.Davis 27 yd FG, 10-66, 03:21 OM OM Q.Judkins 1 yd rush (C.Davis kick), 4-3, 01:45 2nd OM D.Wade 6 yd pass from J.Dart (C.Davis kick), 5-50, 01:02 3rd ARK C.Little 56 yd FG, 10-37, 04:53 C.Little 26 yd FG, 11-31, 05:12 ARK ARK T.Washington 17 yd pass from K.Jefferson (C.Little kick), 6-72, 02:52 4th U.Bentley IV 7 yd rush (C.Davis kick), 12-75, 05:22 C.Davis 22 yd FG, 8-63, 03:01

- IEAM	TEAM STATISTICS		
	ARKANSAS	OLE MISS	
FIRST DOWNS			
RUSHES-YARDS (NET)	29-36	45-196	
PASSING YDS (NET)	250	153	
Passes Comp-Att-Int	25-39-2	16-25-(
OTAL OFFENSE PLAYS-YARDS	68-286	70-349	
umble Returns-Yards	0-0	0-0	
Punt Returns-Yards	2-2	2-1	
lickoff Returns-Yards			
nterception Returns-Yards	0-0	2-38	
Punts (Number-Ava)	5-44.6	4-46.8	
umbles-Lost enalties-Yards	2-0	1-(
enalties-Yards	10-70	5-44	
ossession Time	32:32	27:28	
hird-Down Conversions	7-16	4-14	
ourth-Down Conversions			
ed-Zone Scores-Chances	3-3	5-!	
Sacks By: Number-Yards			



TE TY WASHINGTON caught a career-best seven passes for 90 yards and two touchdowns. Washington joined Andrew Armstrong and Luke Hasz with two-TD games this season.

October 7, 2023 | Oxford, Miss.

Vaught-Hemingway Stadium | Time: 6:30 p.m. | Attendance: 65,478 TV: SECN > Tom Hart (PBP), Cole Cubelic (Analyst), Alyssa Lang (Sideline)

Caden Davis

FIELD GOALS	Made	Att.	Long	Kicks	າາ		
EIEI D COALS	Mada	VTF	lona	Kieke			
Fraser Masin	4	187	46.8	51	1	0	
PUNTING	No.	Yds	Avg.	Long	120	ТВ	
rotuis.	10	133	O1	'	20		
Totals:	16	153	67	1	26		
Ulysses Bentley IV	1	0	4	0	0		
Tre Harris	1	26	13	0	26		
Quinshon Judkins	3	18	9	0	11		
Dayton Wade	4	23	18	1	17		
Jordan Watkins	NO. 7	86	23	0	19		
RECEIVING	No.	Yds	YAC	TD	Long		
Jaxson Dart	16	25	0	153	1	26	2
PASSING	Comp.	Att.	Int	Yds	TDs	Long	Sack
Totals:	45	228	32	196	2	34	4.4
TEAM	1	0	1	-1	0	0	-1.0
Dayton Wade	1	5	0	5	0	5	5.0
Jaxson Dart	12	50	17	33	0	17	2.8
Quinshon Judkins	18	79	14	65	1	34	3.6
Ulysses Bentley IV	13	94	0	94	1	32	7.2
RUSHING	Att.	Gain	Lost	Net	TD	Long	Avg.
OLE MISS							
Cam Little	Maue 2	2	Long 56	56,26			
FIELD GOALS	Made	Att.	lona	Kicks			
Max Fletcher	NO. 5	223	44.6	56	0	1	
PUNTING	No.	Yds	Avg.	Long	120	ТВ	
Totals:	25	250	131	2	34		
AJ Green	1	-3	3	0	0		
Jaedon Wilson	1	6	0	0	6		
Isaac TeSlaa	1	7	1	0	7		
Rashod Dubinion	2	15	12	0	16		
Tyrone Broden	2	23	0	0	16		
Raheim Sanders	3	26	37	0	20		
Ty Washington	7	90	38	2	34		
Andrew Armstrong	8	86	40	0	21		
RECEIVING	No.	Yds	YAC	TD	Long		
KJ Jefferson	25	39	2	250	2	34	5
PASSING	Comp.	Att.	Int	Yds	TDs	Long	Sack
Totals:	29	77	41	36	0	16	1.2
Rashod Dubinion	4	15	5	10	0	11	2.5
KJ Jefferson	17	47	36	11	0	16	0.6
Raheim Sanders	8	15	0	15	0	5	1.9
RUSHING	Att.	Gain	Lost	Net	TD	Long	Avg.
ARKANSAS							

3

27

27,x49,22

GAME 7 ||| at Alabama

NR/NR Arkansas (2-5, 0-4)......21 11/10 Alabama (6-1, 4-0).....

		1st	2nd	3rd	4th	Final
Arkar	ısas	6	0	7	8	21
Alaba	ma	7	14	3	0	24
QTR.	TEAM	SCORING PLAY				
1st	ARK	C.Little 55 yd FG, 7-27,	02:22 3-0			
	ARK	C.Little 49 yd FG, 8-49	, 04:15 6-0			
	ALA	K.Prentice 79 yd pass	from J.Milroe	(W.Reichard	kick), 3-75, (01:07
2nd	ALA	J.Milroe 1 yd rush (W.F	Reichard kick)	, 10-83, 05:13	6-14	
	ALA	A.Niblack 29 yd pass t	rom J.Milroe	(W.Reichard	kick), 5-64, 0	2:01
3rd	ALA	W.Reichard 30 yd FG,	7-77, 03:15			
	ARK	I.Sategna 5 yd pass fr	om K.Jefferso	on (C.Little ki	ck), 10-77, 04	:22
4th	ARK	R.Dubinion 14 yd pass from	K.Jefferson (A.Ari	mstrong pass fro	om K.Jefferson).	9-69.02:59

	ARKANSAS	
FIRST DOWNS	13	18
RUSHES-YARDS (NET)	36-100	42-177
PASSING YDS (NET)	150	238
Passes Comp-Att-Int	14-24-0	10-21-0
TOTAL OFFENSE PLAYS-YARDS	60-250	63-215
Fumble Returns-Yards	0-0	0-0
Punt Returns-Yards	2-5	1-1
Kickoff Returns-Yards		
Interception Returns-Yards	0-0	0-0
Punts (Number-Avg)	7-53.9	7-49.9
Fumbles-Lost	0-0	1-(
Penalties-Yards Possession Time	2-13	5-45
Possession Time	30:11	29:49
Third-Down Conversions	4-14	6-14
Fourth-Down Conversions	0-0	0-(
Red-Zone Scores-Chances	2-2	2-7
Sacks By: Number-Yards	5-34	4-38



DL LANDON JACKSON'S 3.5 sacks at Alabama are the most by a Razorback in a single game since Trey Flowers recorded 3.5 sacks vs. Auburn in 2012.

October 14, 2023 | Tuscaloosa, Ala.

Bryant-Denny Stadium | Time: 11 a.m. | Attendance: 100,077

TV: ESPN > Dave Pasch (PBP), Dusty Dvoracek (Analyst), Tom Luginbill (Sideline)

٨				
	κ			

ARKANSAS							
RUSHING	Att.	Gain	Lost	Net	TD	Long	Avg.
AJ Green	6	44	0	44	0	19	7.3
Rashod Dubinion	14	29	3	26	0	5	1.9
KJ Jefferson	14	64	38	26	0	23	1.9
Dominique Johnson	2	4	0	4	0	4	2.0
Totals:	36	141	41	100	0	23	2.8
PASSING	Comp.	Att.	Int	Yds	TDs	Long	Sack
KJ Jefferson	14	24	0	150	2	25	4
RECEIVING	No.	Yds	YAC	TD	Long		
Andrew Armstrong	4	48	37	0	21		
Isaac TeSlaa	4	25	36	0	8		
Isaiah Sategna	2	19	17	1	14		
Var'Keyes Gumms	1	25	23	0	25		
Ty Washington	1	24	11	0	24		
Rashod Dubinion	1	14	0	1	14		
AJ Green	1	-5	0	0	0		
Totals:	14	150	124	2	25		
PUNTING	No.	Yds	Avg.	Long	120	ТВ	
Max Fletcher	7	377	53.9	70	4	0	
FIELD GOALS	Made	Att.	Long	Kicks			
Cam Little	2	2	55	55,49			
ALABAMA							
RUSHING	Att.	Gain	Lost	Net	TD	Long	Avg.
RUSHING Jase McClellan	Att. 16	Gain 83	Lost 0	Net 83	TD 0	Long 18	Avg. 5.2
						-	-
Jase McClellan	16	83	0	83	0	18	5.2
Jase McClellan Roydell Williams	16 7	83 68	0	83 68	0	18 35	5.2 9.7
Jase McClellan Roydell Williams Jamarion Miller	16 7 4	83 68 40	0 0 0	83 68 40	0 0 0	18 35 19	5.2 9.7 10.0
Jase McClellan Roydell Williams Jamarion Miller Justice Haynes	16 7 4 2	83 68 40 11	0 0 0 0	83 68 40 11	0 0 0	18 35 19 10	5.2 9.7 10.0 5.5
Jase McClellan Roydell Williams Jamarion Miller Justice Haynes TEAM	16 7 4 2 2	83 68 40 11 0	0 0 0 0 6	83 68 40 11 -6	0 0 0 0	18 35 19 10 0	5.2 9.7 10.0 5.5 -3.0
Jase McClellan Roydell Williams Jamarion Miller Justice Haynes TEAM Jalen Milroe	16 7 4 2 2	83 68 40 11 0	0 0 0 0 6 34	83 68 40 11 -6 -19	0 0 0 0 0	18 35 19 10 0 7	5.2 9.7 10.0 5.5 -3.0 -1.7
Jase McClellan Roydell Williams Jamarion Miller Justice Haynes TEAM Jalen Milroe Totals:	16 7 4 2 2 11 42	83 68 40 11 0 15 217	0 0 0 0 6 34 40	83 68 40 11 -6 -19	0 0 0 0 0 1 1	18 35 19 10 0 7 35	5.2 9.7 10.0 5.5 -3.0 -1.7 4.2
Jase McClellan Roydell Williams Jamarion Miller Justice Haynes TEAM Jalen Milroe Totals: PASSING	16 7 4 2 2 11 42 Comp.	83 68 40 11 0 15 217	0 0 0 0 6 34 40	83 68 40 11 -6 -19 177	0 0 0 0 0 1 1	18 35 19 10 0 7 35	5.2 9.7 10.0 5.5 -3.0 -1.7 4.2
Jase McClellan Roydell Williams Jamarion Miller Justice Haynes TEAM Jalen Milroe Totals: PASSING Jalen Milroe	16 7 4 2 2 11 42 Comp.	83 68 40 11 0 15 217 Att.	0 0 0 0 6 34 40 Int	83 68 40 11 -6 -19 177 Yds 238	0 0 0 0 0 1 1 1 TDs	18 35 19 10 0 7 35	5.2 9.7 10.0 5.5 -3.0 -1.7 4.2
Jase McClellan Roydell Williams Jamarion Miller Justice Haynes TEAM Jalen Milroe Totals: PASSING Jalen Milroe RECEIVING	16 7 4 2 2 11 42 Comp. 10 No. 2 2	83 68 40 11 0 15 217 Att. 21	0 0 0 0 6 34 40 Int 0	83 68 40 11 -6 -19 177 Yds 238	0 0 0 0 0 1 1 TDs 2	18 35 19 10 0 7 35	5.2 9.7 10.0 5.5 -3.0 -1.7 4.2
Jase McClellan Roydell Williams Jamarion Miller Justice Haynes TEAM Jalen Milroe Totals: PASSING Jalen Milroe RECEIVING Kobe Prentice	16 7 4 2 2 11 42 Comp. 10	83 68 40 11 0 15 217 Att. 21 Yds 93	0 0 0 0 6 34 40 Int 0 YAC	83 68 40 11 -6 -19 177 Yds 238	0 0 0 0 0 1 1 1 TDs 2 Long	18 35 19 10 0 7 35	5.2 9.7 10.0 5.5 -3.0 -1.7 4.2
Jase McClellan Roydell Williams Jamarion Miller Justice Haynes TEAM Jalen Milroe Totals: PASSING Jalen Milroe RECEIVING Kobe Prentice Jermaine Burton	16 7 4 2 2 11 42 Comp. 10 No. 2 2	83 68 40 11 0 15 217 Att. 21 Yds 93 60	0 0 0 0 6 34 40 Int 0 YAC 43 6	83 68 40 11 -6 -19 177 Yds 238 TD 1	0 0 0 0 1 1 1 TDs 2 Long 79	18 35 19 10 0 7 35	5.2 9.7 10.0 5.5 -3.0 -1.7 4.2
Jase McClellan Roydell Williams Jamarion Miller Justice Haynes TEAM Jalen Milroe Totals: PASSING Jalen Milroe RECEIVING Kobe Prentice Jermaine Burton Amari Niblack	16 7 4 2 2 11 42 Comp. 10 No. 2 2 2	83 68 40 11 0 15 217 Att. 21 Yds 93 60 43	0 0 0 0 6 34 40 Int 0 YAC 43 6 0	83 68 40 11 -6 -19 177 Yds 238 TD 1 0	0 0 0 0 1 1 1 TDs 2 Long 79 44 29	18 35 19 10 0 7 35	5.2 9.7 10.0 5.5 -3.0 -1.7 4.2
Jase McClellan Roydell Williams Jamarion Miller Justice Haynes TEAM Jalen Milroe Totals: PASSING Jalen Milroe RECEIVING Kobe Prentice Jermaine Burton Amari Niblack Ja'Corey Brooks	16 7 4 2 2 11 42 Comp. 10 No. 2 2 2	83 68 40 11 0 15 217 Att. 21 Yds 93 60 43 25	0 0 0 0 6 34 40 Int 0 YAC 43 6 0	83 68 40 11 -6 -19 177 Yds 238 TD 1 0	0 0 0 0 1 1 TDs 2 Long 79 44 29 25	18 35 19 10 0 7 35	5.2 9.7 10.0 5.5 -3.0 -1.7 4.2
Jase McClellan Roydell Williams Jamarion Miller Justice Haynes TEAM Jalen Milroe Totals: PASSING Jalen Milroe RECEIVING Kobe Prentice Jermaine Burton Amari Niblack Ja'Corey Brooks Isaiah Bond	16 7 4 2 2 11 42 Comp. 10 No. 2 2 2 1	83 68 40 11 0 15 217 Att. 21 Yds 93 60 43 25 8	0 0 0 0 6 34 40 Int 0 YAC 43 6 0 2	83 68 40 11 -6 -19 177 Yds 238 TD 1 0	0 0 0 0 1 1 TDs 2 Long 79 44 29 25 8	18 35 19 10 0 7 35	5.2 9.7 10.0 5.5 -3.0 -1.7 4.2
Jase McClellan Roydell Williams Jamarion Miller Justice Haynes TEAM Jalen Milroe Totals: PASSING Jalen Milroe RECEIVING Kobe Prentice Jermaine Burton Amari Niblack Ja'Corey Brooks Isaiah Bond Jase McClellan	16 7 4 2 2 11 42 Comp. 10 No. 2 2 2 2	83 68 40 11 0 15 217 Att. 21 Yds 93 60 43 25 8 5	0 0 0 0 6 34 40 Int 0 YAC 43 6 0 2 4	83 68 40 11 -6 -19 177 Yds 238 TD 1 0 0	0 0 0 0 1 1 1 TDs 2 Long 79 44 29 25 8 5	18 35 19 10 0 7 35	5.2 9.7 10.0 5.5 -3.0 -1.7 4.2
Jase McClellan Roydell Williams Jamarion Miller Justice Haynes TEAM Jalen Milroe Totals: PASSING Jalen Milroe RECEIVING Kobe Prentice Jermaine Burton Amari Niblack Ja'Corey Brooks Isaiah Bond Jase McClellan Malik Benson	16 7 4 2 2 11 42 Comp. 10 No. 2 2 2 2 1 1	83 68 40 11 0 15 217 Att. 21 Yds 93 60 43 25 8 5	0 0 0 0 6 34 40 Int 0 YAC 43 6 0 2 4 10	83 68 40 11 -6 -19 177 Yds 238 TD 1 0 0 0	0 0 0 0 1 1 1 TDs 2 Long 79 44 29 25 8 5 4	18 35 19 10 0 7 35	5.2 9.7 10.0 5.5 -3.0 -1.7 4.2
Jase McClellan Roydell Williams Jamarion Miller Justice Haynes TEAM Jalen Milroe Totals: PASSING Jalen Milroe RECEIVING Kobe Prentice Jermaine Burton Amari Niblack Ja'Corey Brooks Isaiah Bond Jase McClellan Malik Benson Totals:	16 7 4 2 2 11 42 Comp. 10 No. 2 2 2 1 1 1 1	83 68 40 11 0 15 217 Att. 21 Yds 93 60 43 25 8 5 4 238	0 0 0 0 6 34 40 Int 0 YAC 43 6 0 2 4 10 0 65	83 68 40 11 -6 -19 177 Yds 238 TD 1 0 0 0 0	0 0 0 0 1 1 1 TDs 2 Long 79 44 29 25 8 5 4 79	18 35 19 10 0 7 35 Long 79	5.2 9.7 10.0 5.5 -3.0 -1.7 4.2
Jase McClellan Roydell Williams Jamarion Miller Justice Haynes TEAM Jalen Milroe Totals: PASSING Jalen Milroe RECEIVING Kobe Prentice Jermaine Burton Amari Niblack Ja'Corey Brooks Isaiah Bond Jase McClellan Malik Benson Totals:	16 7 4 2 2 11 42 Comp. 10 No. 2 2 1 1 1 1 1 1 No.	83 68 40 11 0 15 217 Att. 21 Yds 93 60 43 25 8 5 4 238	0 0 0 0 6 34 40 Int 0 YAC 43 6 0 2 4 10 0 65 Avg.	83 68 40 11 -6 -19 177 Yds 238 TD 1 0 0 0 2 Long	0 0 0 0 1 1 1 TDs 2 Long 79 44 29 25 8 5 4 79	18 35 19 10 0 7 35 Long 79	5.2 9.7 10.0 5.5 -3.0 -1.7 4.2

GAME 8 ||| MISSISSIPPI STATE

NR/NR Mississippi State (4-3, 1-3)..... NR/NR Arkansas (2-6, 0-5).....

SCORING SUMMARY

	1st	2nd	3rd	4th	Final
Mississippi State	0	7	0	0	7
Arkansas	3	0	0	0	3

QTR. TEAM SCORING PLAY

1st Ark C.Little 24 yd FG, 6-29, 01:55 2nd MSU J.Marks 2 yd pass from M.Wright (#80 K.Ferrie kick), 9-69, 04:32

TEAM STATISTICS

FIRST POULS	MISSISSIPPI STATE	
FIRST DOWNS		
RUSHES-YARDS (NET)	36-120	37-103
PASSING YDS (NET)	85	97
Passes Comp-Att-Int	8-12-1	19-31-1
TOTAL OFFENSE PLAYS-YARDS	48-205	68-200
Fumble Returns-Yards		
Punt Returns-Yards	1-31	0-0
Kickoff Returns-Yards		
Interception Returns-Yards	1-3	1-0
Punts (Number-Avg)	8-36.9	6-47.8
Fumbles-Lost	1-0	2-1
Penalties-Yards	8-49	5-60
Possession Time	28:35	31:25
Third-Down Conversions	1-10	5-17
Fourth-Down Conversions	0-0	1-4
Red-Zone Scores-Chances	1-2	1-1
Sacks Bv: Number-Yards		



LB CHRIS PAUL JR. made a career-high 12 tackles, including one tackle for loss, against Mississippi State.

October 21, 2023 | Fayetteville, Ark.

Donald W. Reynolds Razorback Stadium | Time: 11 a.m. | Attendance: 71,505 TV: ESPN > Mark Jones (PBP), Louis Riddick (Analyst), Quint Kessenich (Sideline)

MISSISSIPPI STATE

Cam Little

FIELD GOALS	Made	Att.	Long	Kicks			
Max Fletcher	6	287	47.8	62	4	0	
PUNTING	No.	Yds	Avg.	Long	120	ТВ	
Totals:	19	97	64	0	19		
Dominique Johnson	10	6	2	0	6		
Ty Washington	1	19	2	0	19		
Isaiah Sategna	2	-7	1	0	0		
Jaedon Wilson	2	7	9	0	4		
Isaac TeSlaa	2	11	4	0	7		
Tyrone Broden	2	15	12	0	9		
Andrew Armstrong	4	35	16	0	19		
Rashod Dubinion	5	11	18	0	8		
RECEIVING	No.	Yds	YAC	TD	Long		
KJ Jefferson	19	31	1	97	0	19	4
PASSING	Comp.	Att.	Int	Yds	TDs	Long	Sack
Totals:	37	139	36	103	0	13	2.8
Dominique Johnson	3	5	0	5	0	3	1.7
AJ Green	4	13	0	13	0	6	3.2
KJ Jefferson	16	74	36	38	0	13	2.4
Rashod Dubinion	14	47	0	47	0	8	3.4
RUSHING	Att.	Gain	Lost	Net	TD	Long	Avg.
ARKANSAS							
Kyle Ferrie	0	1		x29			
FIELD GOALS	Made	Att.	Long	Kicks			
Totals:	8	295	36.9	43	3	0	
Andrew Osteen	2	69	34.5	35	1	0	
Keelan Crimmins	6	226	37.7	43	2	0	
PUNTING	No.	Yds	Avg.	Long	120	ТВ	
Totals:	8	85	47	1	30		
Jo'quavious Marks	1	2	4	1	2		
Zavion Thomas	2	23	19	0	12		
Justin Robinson	2	40	2	0	30		
RECEIVING Lideatrick Griffin	No. 3	Yds 20	YAC 22	TD 0	Long 10		
,						30	'
PASSING Mike Wright	Comp. 8	Att. 12	Int 1	Yds 85	TDs 1	Long 30	Sack 1
IOIdis.	30	144	24	120	U	20	3.3
Totals:	36	144	24	120	0	26	3.3
Jeffery Pittman Zavion Thomas	1	0	4	-4	0	0	1.0 -4.0
Lideatrick Griffin	2	6 2	0	6 2	0	5 2	3.0
Seth Davis	3 2	16	2	14	0	9	4.7
Jo'quavious Marks	17	46	4	42	0	9	2.5
Mike Wright	11	74	14	60	0	26	5.5
RUSHING	Att.	Gain	Lost	Net	TD	Long	Avg.
MISSISSIPPI SI							

GAME 9 ||| at Florida

NR/NR Arkansas (3-6, 1-5)	39
NR/RV Florida (5-4, 3-3)	36

SCORING SUMMARY 1st 2nd 3rd 4th OT1 Final Arkansas 14 3 3 13 6 39 Florida 14 3 10 3 36 6 QTR. TEAM SCORING PLAY A.Green 8 yd pass from K.Jefferson (C.Little kick), 7-75, 02:54
J.Braxton 33 yd fumble return (C.Little kick), 00:12
E.Wilson III 19 yd pass from G.Mertz (T.Smack kick), 6-33, 02:49
E.Wilson III 6 yd pass from G.Mertz (T.Smack kick), 4-42, 02:13
Little 27, 415, 9-40, 02:55 ARK ARK FI A FI A 2nd ARK C.Little 37 yd FG, 8-64, 02:55 T.Smack 47 yd FG, 12-46, 04:10 FLA 3rd ARK C.Little 41 yd FG, 7-57, 02:15 R.Pearsall 32 yd pass from G.Mertz (J.Crawshaw rush failed), 1-32, 00:08 4th ARK C.Little 22 yd FG, 10-66, 03:36 T.Smack 34 yd FG, 12-59, 04:56 FLA ARK K.Jefferson 25 yd rush (C.Little kick), 10-84, 03:27 T.Etienne 26 yd rush (T.Smack kick), 3-72, 01:17 FLA C.Little 49 yd FG, 8-44, 02:18 ARK 0T1 FLA T.Smack 39 yd FG, 4-4 T.Broden 4 yd pass from K.Jefferson, 3-25 ARK

	ARKANSAS	FLORIDA
FIRST DOWNS	23	20
RUSHES-YARDS (NET)	47-226	28-112
PASSING YDS (NET)	255	282
Passes Comp-Att-Int	20-31-1	26-42-0
TOTAL OFFENSE PLAYS-YARDS	481	394
Fumble Returns-Yards	1-33	0-0
Punt Returns-Yards	2-17	2-56
Kickoff Returns-Yards	3-69	3-83
Interception Returns-Yards	0-0	1-(-1)
Punts (Number-Avg)	3-48.7	6-49.8
Fumbles-Lost	3-1	1-1
Penalties-Yards	6-45	7-55
Penalties-YardsPossession Time	29:46	30:14
Third-Down Conversions		
Fourth-Down Conversions	0-0	0-0
Red-Zone Scores-Chances	4-4	3-3
Sacks By: Number-Yards	3-8	5-21



QB KJ JEFFERSON set the all-time school record for completions while matching the school record for touchdown passes in Arkansas' firstever win at Florida.

November 4, 2023 | Gainesville, Fla.

Ben Hill Griffin Stadium | Time: 11 a.m. | Attendance: 89,782

TV: ESPN2 > Roy Philpott (PBP), Roddy Jones (Analyst), Taylor McGregor (Sideline)

ARKANSAS							
RUSHING	Att.	Gain	Lost	Net	TD	Long	Avg.
Raheim Sanders	18	103	0	103	0	19	5.7
KJ Jefferson	17	113	21	92	1	25	5.4
AJ Green	10	36	2	34	0	9	3.4
TEAM	2	0	3	-3	0	0	-1.5
Totals:	47	252	26	226	1	25	4.8
PASSING	Comp.	Att.	Int	Yds	TDs	Long	Sack
KJ Jefferson	20	31	1	255	2	48	5
RECEIVING	No.	Yds	YAC	TD	Long		
Isaac TeSlaa	4	31	30	0	18		
Andrew Armstrong	3	103	51	0	48		
Isaiah Sategna	3	22	10	0	14		
Tyrone Broden	3	15	8	1	10		
Ty Washington	2	37	34	0	25		
Jaedon Wilson	2	25	5	0	16		
Raheim Sanders	2	14	17	0	10		
AJ Green	1	8	5	1	8		
Totals:	20	255	160	2	48		
PUNTING	No.	Yds	Avg.	Long	120	ТВ	
Max Fletcher	3	146	48.7	53	0	1	
FIELD GOALS	Made	Att.	Long	Kicks			
Cam Little	4	5	49	37,41,x5	50,22,49		
FLORIDA							
RUSHING	Att.	Gain	Lost	Net	TD	Long	Avg.
Trevor Etienne	12	81	1	80	1	32	6.7
Montrell Johnson Jr.	12	39	4	35	0	10	2.9
Graham Mertz	4	5	8	-3	0	5	-0.8
Totals:	28	125	13	112	1	32	4.0
PASSING	Comp.	Att.	Int	Yds	TDs	Long	Sack
Graham Mertz	26	42	0	282	3	41	3
RECEIVING	No.	Yds	YAC	TD	Long		
Eugene Wilson III	8	90	58	2	19		
Ricky Pearsall	5	55	22	1	32		
Arlis Boardingham	4	49	14	0	20		
Kahleil Jackson	3	23	16	0	9		
Montrell Johnson Jr.	3	17	24	0	14		
Trevor Etienne	2	43	52	0	41		
Hayden Hansen	1	5	5	0	5		
Totals:	26	282	191	3	41		
PUNTING	No.	Yds	Avg.	Long	120	ТВ	
Jeremy Crawshaw	6	299	49.8	59	3	1	
FIELD GOALS	Made	Att.	Long	Kicks			
Trey Smack							

TEAM **STATISTICS**

	ARK	OPP
Scoring	251	219
Points per game	27.9	24.3
Points Off Turnovers	64	27
First Downs	161	163
Rushing	71	64
Passing	76	81
Penalty	14	18
Rushing Yardage	1098	1165
Yards gained rushing	1421	1419
Yards lost rushing	323	254
Rushing attempts	345	316
Average per rush	3.2	3.7
Average per game	122.0	129.4
TDs Rushing	7	7
Passing Yardage	1830	1893
Comp-Att-Int	165-252-8	147-240-8
Average per pass	7.3	7.9
Average per catch	11.1	12.9
Average per game	203.3	210.3
TDs Passing	17	16
Total offense	2928	3058
Total plays	597	556
Average per play	4.9	5.5
Average per game	325.3	339.8
Kick returns: #-Yards	16-367	7-176
Punt returns: #-Yards	12-181	13-252
Int returns: #-Yards	8-161	8-80
	22.9	25.1
Kick return average	15.1	19.4
Punt return average	20.1	
Int return average		10.0
Fumbles-Lost	16-3	11-5
Penalties-Yards	59-502	51-398
Average per game	55.8	44.2
Punts-Yards	42-2032	46-2033
Average per punt	48.4	44.2
Net punt average	41.0	39.3
Kickoffs-Yards	50-3223	47-2952
Average per kick	64.5	62.8
Net kick average	39.6	40.0
Time of possession / game	31:36	28:24
3rd-down conversion	54/133	45/120
3rd-down pct	41%	38%
4rd-down conversion	7/13	3/7
4rd-down pct	54%	43%
Sacks by-Yards	25-150	36-249
Misc Yards	0	0
Touchdowns scored	29	25
Field goals - attempts	16-18	15-21
On-Side kicks	0-1	0-0
Red-zone scores	(27-28) 96%	(25-29) 86%
Red-zone touchdowns	(18-28) 64%	(14-29) 48%
PAT-attempts	(25-25) 100%	(24-24) 100%
•		
2-point conversion-attempts	(2-3) 67%	
Attendance	263896	355255
Games / Avg per game	4/65974	4/88814
Neutral site games	-	1/59437

Score by Periods

Team	1st	2nd	3rd	4th	ОТ	тот
Arkansas	78	47	50	70	6	251
Opponents	58	61	50	47	3	219

ARKANSAS GAME-BY-GAME STATISTICS

		ı	Rushir	ng		ı	Receiv	ing		Pas	ssing			Kid	k Re	tur	ns	Pu	nt Re	turns	tot
Date	Opponent	no.	yds	td	lg	no.	yds	td	lg	cmp-att-int	yds	td	lg	no.	yds	td	lg	no.	yds	td lg	off
09/02/2023	Western Caro.	36	105	3	17	20	274	4	65	20-25-0	274	4	65	2	46	0	28	2	51	0 39	379
09/09/2023	Kent St.	45	172	1	23	13	136	2	36	13-19-0	136	2	36	1	17	0	17	1	8	0 8	308
09/16/2023	BYU	39	177	2	55	24	247	1	30	24-35-1	247	1	30	3	74	0	29	3	95	1 88	424
09/23/2023	at LSU	37	137	0	25	21	289	3	59	21-31-2	289	3	59	1	19	0	19	0	0	0 0	426
09/30/2023	vs Texas A&M	39	42	0	10	9	132	1	48	9-17-1	132	1	48	3	82	0	36	1	3	0 3	174
10/07/2023	at Ole Miss	29	36	0	16	25	250	2	34	25-39-2	250	2	34	0	0	0	0	1	2	0 2	286
10/14/2023	at Alabama	36	100	0	23	14	150	2	25	14-24-0	150	2	25	2	36	0	21	2	5	0 4	250
10/21/2023	Mississippi St.	37	103	0	13	19	97	0	19	19-31-1	97	0	19	1	24	0	24	0	0	0 0	200
11/04/2023	at Florida	47	226	1	25	20	255	2	48	20-31-1	255	2	48	3	69	0	30	2	17	0 19	481
Arkansas		345	1098	7	55	165	1830	17	65	165-252-8	1830	17	65	16	367	0	36	12	181	1 88	2928
Opponents		316	1165	7	45	147	1893	16	79	147-240-8	1893	16	79	7	176	0	46	13	252	1 76	3058

Arkansas Averages

Games	Avg/ rush	Avg/ catch	Pass effic	KR avg	PR avg	All purpose avg/game	Total offense avg/game
9	3.2	11.1	142.4	22.9	15.1	404.1	325.3

			Т	ackle	s	Sacks	Fu	mble	Pass I	Defer	ıse	blkd	PAT at	ttempts		off	
Date	Opponent	ua	a	total	tfl-yds	no-yds	ff	fr-yds	int-yds	qbh	brup	kick	kick	rush rcv	saf	t/o	pts
09/02/2023	Western Caro.	36	36	72	10.0-50	2-11	1	1-0	4-101	1	2	0	8-8	0 0	0	28	56
09/09/2023	Kent St.	21	44	65	11.0-59	7-50	0	0-0	1-25	1	2	0	4-4	0 0	0	7	28
09/16/2023	BYU	33	22	55	9.0-33	3-18	2	1-1	0-0	4	5	0	4-4	0 0	0	3	31
09/23/2023	at LSU	24	36	60	2.0-9	2-9	0	0-0	1-15	1	2	0	2-2	0 1	0	0	31
09/30/2023	vs Texas A&M	39	24	63	4.0-6	0-0	1	2-0	1-20	2	4	0	1-1	0 0	0	16	22
10/07/2023	at Ole Miss	29	50	79	8.0-35	2-16	0	0-0	0-0	6	4	0	2-2	0 0	0	0	20
10/14/2023	at Alabama	36	24	60	5.0-34	5-34	0	0-0	0-0	1	3	0	1-1	0 1	0	0	21
10/21/2023	Mississippi St.	14	38	52	6.0-14	1-4	1	0-0	1-0	3	1	0	0-0	0 0	0	3	3
11/04/2023	at Florida	39	28	67	6.0-15	3-8	1	1-33	0-0	4	6	0	3-3	0 0	0	7	39
Arkansas		271	302	573	61.0-255	25-150	6	5-34	8-161	23	29	0	25-25	0 2	0	64	251
Opponents		286	398	684	67.0-335	36-249	11	3-0	8-80	22	22	0	24-24	0 0	0	27	219

					Punt	ing					Field	d Goa	ls		Kic	koffs		
Date	Opponent	no.	yds	avg	long	blkd	tb	fc	50+	i20	md-att	long	blkd	no.	yds	avg	tb	ob
09/02/2023	Western Caro.	5	245	49.0	52	0	0	2	3	2	0-0	0	0	8	513	64.1	6	0
09/09/2023	Kent St.	3	134	44.7	47	0	0	3	0	1	0-0	0	0	5	325	65.0	5	0
09/16/2023	BYU	6	239	39.8	54	0	0	2	2	1	1-2	26	0	5	314	62.8	3	0
09/23/2023	at LSU	1	53	53.0	53	0	0	1	1	1	3-3	40	0	7	455	65.0	7	0
09/30/2023	vs Texas A&M	6	328	54.7	64	0	1	1	4	0	3-3	52	0	5	325	65.0	5	0
10/07/2023	at Ole Miss	5	223	44.6	56	0	1	0	2	0	2-2	56	0	5	325	65.0	5	0
10/14/2023	at Alabama	7	377	53.9	70	0	0	1	4	4	2-2	55	0	5	325	65.0	5	0
10/21/2023	Mississippi St.	6	287	47.8	62	0	0	1	2	4	1-1	24	0	2	130	65.0	2	0
11/04/2023	at Florida	3	146	48.7	53	0	1	0	2	0	4-5	49	0	8	511	63.9	5	0
Arkansas		42	2032	48.4	70	0	3	11	20	13	16-18	56	0	50	3223	64.5	43	0
Opponents		46	2033	44.2	59	0	3	18	16	16	15-21	48	0	47	2952	62.8	27	1

OPPONENT GAME-BY-GAME STATISTICS

			Rushin	ıg		ı	Receiv	ing		Pas	ssing			Kic	k Re	tur	ns	Pui	nt Re	tur	ns	tot
Date	Opponent	no.	yds	td	lg	no.	yds	td	lg	cmp-att-int	yds	td	lg	no.	yds	td	lg	no.	yds	td	lg	off
09/02/2023	Western Caro.	30	64	1	22	25	227	0	40	25-40-4	227	0	40	2	37	0	20	2	1	0	1	291
09/09/2023	Kent St.	36	26	0	15	11	174	0	36	11-17-1	174	0	36	0	0	0	0	0	0	0	0	200
09/16/2023	BYU	31	77	2	45	14	204	3	37	14-26-0	204	3	37	2	56	0	46	2	11	0	7	281
09/23/2023	at LSU	29	189	0	41	20	320	4	49	20-29-1	320	4	49	0	0	0	0	0	0	0	0	509
09/30/2023	vs Texas A&M	39	204	0	32	17	210	2	32	17-28-1	210	2	32	0	0	0	0	3	131	1	76	414
10/07/2023	at Ole Miss	45	196	2	34	16	153	1	26	16-25-0	153	1	26	0	0	0	0	2	11	0	13	349
10/14/2023	at Alabama	42	177	1	35	10	238	2	79	10-21-0	238	2	79	0	0	0	0	1	11	0	11	415
10/21/2023	Mississippi St.	36	120	0	26	8	85	1	30	8-12-1	85	1	30	0	0	0	0	1	31	0	31	205
11/04/2023	at Florida	28	112	1	32	26	282	3	41	26-42-0	282	3	41	3	83	0	33	2	56	0	40	394
Opponents		316	1165	7	45	147	1893	16	79	147-240-8	1893	16	79	7	176	0	46	13	252	1	76	3058
Arkansas		345	1098	7	55	165	1830	17	65	165-252-8	1830	17	65	16	367	0	36	12	181	1	88	2928

Opponents Averages

Games	Avg/ rush	Avg/ catch	Pass effic	KR avg	PR avg	All purpose avg/game	Total offense avg/game
9	3.7	12.9	142.8	25.1	19.4	396.2	339.8

			Т	ackle	S	Sacks	Fu	mble	Pass I	Defen	se	blkd	PAT a	ttempts		off	
Date	Opponent	ua	а	total	tfl-yds	no-yds	ff	fr-yds	int-yds	qbh b	rup	kick	kick	rush rcv	saf	t/o	pts
09/02/2023	Western Caro.	31	40	71	4.0-28	1-13	1	0-0	0-0	1	1	0	1-1	0 0	0	0	13
09/09/2023	Kent St.	27	50	77	6.0-26	2-15	0	0-0	0-0	0	1	0	0-0	0 0	0	0	6
09/16/2023	BYU	31	50	81	6.0-30	4-25	2	1-0	1-24	1	3	0	5-5	0 0	0	7	38
09/23/2023	at LSU	30	52	82	6.0-33	4-27	2	0-0	2-0	4	3	0	4-4	0 0	0	0	34
09/30/2023	vs Texas A&M	32	34	66	15.0-57	7-41	2	0-0	1-16	2	4	0	4-4	0 0	0	7	34
10/07/2023	at Ole Miss	23	54	77	10.0-44	5-33	1	0-0	2-38	6	4	0	3-3	0 0	0	7	27
10/14/2023	at Alabama	35	32	67	7.0-46	4-38	0	0-0	0-0	4	1	0	3-3	0 0	0	0	24
10/21/2023	Mississippi St.	36	40	76	7.0-48	4-36	1	1-0	1-3	1	3	0	1-1	0 0	0	0	7
11/04/2023	at Florida	41	46	87	6.0-23	5-21	2	1-0	11	3	2	0	3-3	0 0	0	6	36
Opponents		286	398	684	67.0-335	36-249	11	3-0	8-80	22	22	0	24-24	0 0	0	27	219
Arkansas		271	302	573	61.0-255	25-150	6	5-34	8-161	23	29	0	25-25	0 2	0	64	251

					Punt	ting					Field	d Goa	ls		Kic	koffs		
Date	Opponent	no.	yds	avg	long	blkd	tb	fc	50+	i20	md-att	long	blkd	no.	yds	avg	tb	ob
09/02/2023	Western Caro.	5	222	44.4	52	0	0	2	2	2	2-2	34	0	3	192	64.0	1	0
09/09/2023	Kent St.	5	182	36.4	41	0	0	3	0	2	2-2	48	0	3	195	65.0	2	0
09/16/2023	BYU	7	318	45.4	54	0	0	2	3	1	1-2	43	0	7	452	64.6	4	0
09/23/2023	at LSU	2	76	38.0	40	0	1	0	0	0	2-2	24	0	7	403	57.6	4	0
09/30/2023	vs Texas A&M	2	105	52.5	53	0	0	0	2	2	2-4	42	0	7	421	60.1	2	1
10/07/2023	at Ole Miss	4	187	46.8	51	0	0	1	1	1	2-3	27	0	6	390	65.0	6	0
10/14/2023	at Alabama	7	349	49.9	59	0	1	2	5	2	1-1	30	0	5	323	64.6	3	0
10/21/2023	Mississippi St.	8	295	36.9	43	0	0	6	0	3	0-1	0	0	2	128	64.0	1	0
11/04/2023	at Florida	6	299	49.8	59	0	1	2	3	3	3-4	47	0	7	448	64.0	4	0
Opponents		46	2033	44.2	59	0	3	18	16	16	15-21	48	0	47	2952	62.8	27	1
Arkansas		42	2032	48.4	70	0	3	11	20	13	16-18	56	0	50	3223	64.5	43	0

TEAM COMPARISON GAME-BY-GAME STATISTICS

			First D	owns		Rushing	Passing		Total Offense	Return	Turn-
Opponent	Score	Total	Rush	Pass	Pen	Number-Yards	Comp-AttInt	Yards	Plays-Yards	Yards	Overs
Western Caro.	56-13	21 / 18	8/3	12 / 10	1/5	36-105 / 30-64	20-25-0 / 25-40-4	274 / 227	61-379 / 70-291	198 / 38	0/5
Kent St.	28-6	19 / 14	11 / 4	6/8	2/2	45-172 / 36-26	13-19-0 / 11-17-1	136 / 174	64-308 / 53-200	50 / 0	0/1
BYU	31-38	21 / 17	9/4	11 / 10	1/3	39-177 / 31-77	24-35-1 / 14-26-0	247 / 204	74-424 / 57-281	170 / 91	2/1
LSU	31-34	25 / 26	9/9	13 / 14	3/3	37-137 / 29-189	21-31-2 / 20-29-1	289 / 320	68-426 / 58-509	34 / 0	2/1
Texas A&M	22-34	10 / 19	4 / 10	5/9	1/0	39-42 / 39-204	9-17-1 / 17-28-1	132 / 210	56-174 / 67-414	105 / 147	1/3
Ole Miss	20-27	17 / 21	5/11	11 / 7	1/3	29-36 / 45-196	25-39-2 / 16-25-0	250 / 153	68-286 / 70-349	2 / 49	2/0
Alabama	21-24	13 / 18	5 / 11	6/7	2/0	36-100 / 42-177	14-24-0 / 10-21-0	150 / 238	60-250 / 63-415	41 / 11	0/0
Mississippi St.	3-7	12 / 10	9/5	3/3	0/2	37-103 / 36-120	19-31-1 / 8-12-1	97 / 85	68-200 / 48-205	24 / 34	2/1
Florida	39-36	23 / 20	11/7	9 / 13	3/0	47-226 / 28-112	20-31-1 / 26-42-0	255 / 282	78-481 / 70-394	119 / 138	2/1
Totals	251-219	161 / 163	71 / 64	76 / 81	14 / 18	345-1098 / 316-1165	165-252-8 / 147-240-8	1830 / 1893	597-2928 / 556-3058	743 / 508	11 / 13

	3rd Down	4th Down	Time of	TOP	Avg	Avg	Avg	Punting	Penalties	
Opponents	Conversion	Conversion	Possession	Margin	Yds/Rush	Yds/Pass	Yds/Play	Number-Avg	Number-Yards	Sacks
Western Caro.	6-13 / 4-15	2-2 / 1-2	29:17 / 30:43	-01:26	2.9 / 2.1	11.0 / 5.7	6.2 / 4.2	5-49.0 / 5-44.4	7-86.0 / 3-30.0	2/1
Kent St.	9-14 / 4-12	1-2 / 0-1	32:16 / 27:44	04:32	3.8 / 0.7	7.2 / 10.2	4.8 / 3.8	3-44.7 / 5-36.4	4-34.0 / 5-39.0	7/2
BYU	2-13 / 4-13	1-2 / 0-0	35:10 / 24:50	10:20	4.5 / 2.5	7.1 / 7.8	5.7 / 4.9	6-39.8 / 7-45.4	14-125.0 / 7-45.0	3 / 4
LSU	8-13 / 6-10	1-1 / 0-0	34:22 / 25:38	08:44	3.7 / 6.5	9.3 / 11.0	6.3 / 8.8	1-53.0 / 2-38.0	11-69.0 / 5-51.0	2/4
Texas A&M	5-15 / 8-15	0-1 / 0-1	29:27 / 30:33	-01:06	1.1 / 5.2	7.8 / 7.5	3.1 / 6.2	6-54.7 / 2-52.5	0-0.0 / 6-40.0	0/7
Ole Miss	7-16 / 4-14	1-1 / 2-3	32:32 / 27:28	05:04	1.2 / 4.4	6.4 / 6.1	4.2 / 5.0	5-44.6 / 4-46.8	10-70.0 / 5-44.0	2/5
Alabama	4-14 / 6-14	0-0 / 0-0	30:11 / 29:49	00:22	2.8 / 4.2	6.3 / 11.3	4.2 / 6.6	7-53.9 / 7-49.9	2-13.0 / 5-45.0	5/4
Mississippi St.	5-17 / 1-10	1-4 / 0-0	31:25 / 28:35	02:50	2.8 / 3.3	3.1 / 7.1	2.9 / 4.3	6-47.8 / 8-36.9	5-60.0 / 8-49.0	1/4
Florida	8-18 / 8-17	0-0 / 0-0	29:46 / 30:14	-00:28	4.8 / 4.0	8.2 / 6.7	6.2 / 5.6	3-48.7 / 6-49.8	6-45.0 / 7-55.0	3/5
Totals	54-133 / 45-120	7-13 / 3-7	284:26 / 255:34	28:52	3.2 / 3.7	7.3 / 7.9	4.9 / 5.5	42-48.4 / 46-44.2	59-502.0 / 51-398.0	25 / 36

Note: Game totals are displayed in the format TEAM/OPPONENT for each category

ARKANSAS INDIVIDUAL STATISTICS

Receiving

Rushing									
Player	gp	att	gain	loss	net	avg	td	lg	avg/g
KJ Jefferson	9	129	541	249	292	2.3	2	25	32.4
AJ Green	9	52	293	7	286	5.5	2	55	31.8
Rashod Dubinion	8	79	284	24	260	3.3	1	15	32.5
Raheim Sanders	4	52	208	14	194	3.7	2	19	48.5
Dominique Johnson	7	20	57	7	50	2.5	0	13	7.1
Isaiah Augustave	9	6	21	0	21	3.5	0	8	2.3
Tyrone Broden	9	1	9	0	9	9.0	0	9	1.0
Max Fletcher	9	1	8	0	8	8.0	0	8	0.9
Isaac TeSlaa	9	1	0	0	0	0.0	0	0	0.0
Jacolby Criswell	1	1	0	0	0	0.0	0	0	0.0
Team	9	3	0	22	-22	-7.3	0	0	-2.4
Total	9	345	1421	323	1098	3.2	7	55	122.0
Opponents	9	316	1419	254	1165	3.7	7	45	129.4

Passing								
Player	gp	effic	comp-att-int	pct	yds	td	lg	avg/g
KJ Jefferson	9	140.5	163-250-8	65.2	1802	16	65	200.2
Jacolby Criswell	1	382.6	2-2-0	100.0	28	1	14	28.0
Total	9	142.4	165-252-8	65.5	1830	17	65	203.3
Opponents	9	142.8	147-240-8	61.3	1893	16	79	210.3

Player	gp	no.	yds	avg	td	lg	avg/g
Andrew Armstrong	9	46	623	13.5	4	48	69.2
Isaac TeSlaa	9	25	248	9.9	1	36	27.6
Luke Hasz	5	16	253	15.8	3	59	50.6
Rashod Dubinion	8	13	83	6.4	1	26	10.4
Tyrone Broden	9	12	99	8.3	2	19	11.0
Jaedon Wilson	9	12	168	14.0	1	65	18.7
Ty Washington	9	11	170	15.5	2	34	18.9
Isaiah Sategna	9	11	55	5.0	1	14	6.1
Raheim Sanders	4	9	72	8.0	0	38	18.0
AJ Green	9	5	14	2.8	1	8	1.6
Dominique Johnson	7	2	4	2.0	0	6	0.6
Var'Keyes Gumms	8	2	27	13.5	0	25	3.4
Davion Dozier	1	1	14	14.0	1	14	14.0
Total	9	165	1830	11.1	17	65	203.3
Opponents	9	147	1893	12.9	16	79	210.3

ARKANSAS INDIVIDUAL STATISTICS

Scoring

				PAT					
Player	td	fg	kick	rush	rcv	pass	dxp	saf	pts
Cam Little	-	16-18	25-25	-	-	-	-	-	73
Andrew Armstrong	4	-	-	-	1	-	-	-	26
Luke Hasz	3	-	-	-	1	-	-	-	20
AJ Green	3	-	-	-	-	-	-	-	18
KJ Jefferson	2	-	-	-	-	2	-	-	12
Tyrone Broden	2	-	-	-	-	-	-	-	12
Raheim Sanders	2	-	-	-	-	-	-	-	12
Rashod Dubinion	2	-	-	-	-	-	-	-	12
Ty Washington	2	-	-	-	-	-	-	-	12
Isaiah Sategna	2	-	-	-	-	-	-	-	12
Antonio Grier	1	-	-	-	-	-	-	-	6
Isaac TeSlaa	1	-	-	-	-	-	-	-	6
Lorando Johnson	1	-	-	-	-	-	-	-	6
Jaedon Wilson	1	-	-	-	-	-	-	-	6
Jaylon Braxton	1	-	-	-	-	-	-	-	6
Davion Dozier	1	-	-	-	-	-	-	-	6
Brad Spence	1	-	-	-	-	-	-	-	6
Total	29	16-18	25-25	0	2	2	0	0	251
Opponents	25	15-21	24-24	0	0	0	0	0	219

Field Goals

Player	fg	pct.	01-19	20-29	30-39	40-49	50-99	lg l	blk
Cam Little	16-18	88.9	0-0	7-7	1-1	4-5	4-5	56	0
Opponents	15-21	71.4	0-0	4-5	7-7	4-8	0-1	48	0

FG Sequence

Team Name	Arkansas	Opponents
BYU	(26),49	(43),50
LSU	(23),(23),(40)	(24),(20)
Texas A&M	(52),(25),(50)	(42),49,(34),48
Ole Miss	(56),(26)	(27),49,(22)
Alabama	(55),(49)	(30)
Mississippi St.	(24)	29
Florida	(37),(41),50,(22),(49)	(47),(34),44,(39)
Western Caro.		(34),(33)
Kent St.		(48),(38)

Numbers in (parentheses) indicate field goal was made

Total Offense

Player	g	plays	rush	pass	total	avg/g
KJ Jefferson	9	379	292	1802	2094	232.7
AJ Green	9	52	286	0	286	31.8
Rashod Dubinion	8	79	260	0	260	32.5
Raheim Sanders	4	52	194	0	194	48.5
Dominique Johnson	7	20	50	0	50	7.1
Jacolby Criswell	1	3	0	28	28	28.0
Isaiah Augustave	9	6	21	0	21	2.3
Tyrone Broden	9	1	9	0	9	1.0
Max Fletcher	9	1	8	0	8	0.9
Team	9	0	-22	0	-22	-2.4
Total	9	597	1098	1830	2928	325.3
Opponents	9	556	1165	1893	3058	339.8

Punting

Player	no.	yds	avg	lg	tb	fc	i20	50+	blk
Max Fletcher	42	2032	48.4	70	3	11	13	20	0
Total	42	2032	48.4	70	3	11	13	20	0
Opponents	46	2033	44.2	59	3	18	16	16	0

Kickoffs

Player	no.	yds	avg	tb	ob	retn	net	ydln
Cam Little	48	3093	64.4	41	0			
Blake Ford	2	130	65.0	2	0			
Total	50	3223	64.5	43	0	7	39.6	25
Opponents	47	2952	62.8	27	1	17	40	25

	GAME-BY-GAME OFFENSIVE LINE SNAPS												
Player Total WCU KENT BYU LSU TAMU MISS ALA MSU FLA AUB FIU MIZ													
Beaux Limmer	612	55	65	79	71	58	69	63	69	83	7102		
Patrick Kutas	551	55	65	76	71	58	69	63	69	25			
Josh Braun	593	55	46	79	71	58	69	63	69	83			
Brady Latham	557	-	65	79	71	58	69	63	69	83			
Andrew Chamblee	382	49	42	72	17	16	69	63	28	36			
Devon Manuel	238	31	23	-	54	42	-	-	41	47			
Ty'Kieast Crawford	133	55	20	0	0	0	-	-	-	58			
E'Marion Harris	17	7	-	10	-	-	0	0	0	-			
Amaury Wiggins	8	8	-	-	-	-	-	-	-	-			
Josh Street	7	7	-	0	0	0	0	0	0	0			

ARKANSAS INDIVIDUAL STATISTICS

All Purpose

Player	g	rush	rcv	pr	kr	ir	total	avg/g
Andrew Armstrong	9	0	623	0	0	0	623	69.2
Isaiah Sategna	9	0	55	181	367	0	603	67.0
Rashod Dubinion	8	260	83	0	0	0	343	42.9
AJ Green	9	286	14	0	0	0	300	33.3
KJ Jefferson	9	292	0	0	0	0	292	32.4
Raheim Sanders	4	194	72	0	0	0	266	66.5
Luke Hasz	5	0	253	0	0	0	253	50.6
Isaac TeSlaa	9	0	248	0	0	0	248	27.6
Ty Washington	9	0	170	0	0	0	170	18.9
Jaedon Wilson	9	0	168	0	0	0	168	18.7
Tyrone Broden	9	9	99	0	0	0	108	12.0
Brad Spence	8	0	0	0	0	85	85	10.6
Dominique Johnson	7	50	4	0	0	0	54	7.7
Dwight McGlothern	6	0	0	0	0	31	31	5.2
Var'Keyes Gumms	8	0	27	0	0	0	27	3.4
Antonio Grier	8	0	0	0	0	25	25	3.1
Isaiah Augustave	9	21	0	0	0	0	21	2.3
Lorando Johnson	9	0	0	0	0	20	20	2.2
Davion Dozier	1	0	14	0	0	0	14	14.0
Max Fletcher	9	8	0	0	0	0	8	0.9
Team	9	-22	0	0	0	0	-22	-2.4
Total	9	1098	1830	181	367	161	3637	404.1
Opponents	9	1165	1893	252	176	80	3566	396.2

Punt Returns

Player	no.	yds	avg	td	lg
Isaiah Sategna	12	181	15.1	1	88
Total	12	181	15.1	1	88
Opponents	13	252	19.4	1	76

Interceptions

Player	no.	yds	avg	td	lg
Dwight McGlothern	2	31	15.5	0	16
Hudson Clark	1	0	0.0	0	0
Antonio Grier	1	25	25.0	1	25
Lorando Johnson	1	20	20.0	1	20
Alfahiym Walcott	1	0	0.0	0	0
Jayden Johnson	1	0	0.0	0	0
Brad Spence	1	85	85.0	1	85
Total	8	161	20.1	3	85
Opponents	8	80	10.0	1	28

Kick Returns

Player	no.	yds	avg	td	lg
Isaiah Sategna	16	367	22.9	0	36
Total	16	367	22.9	0	36
Opponents	7	176	25.1	0	46

Fumble Returns

no.	yds	avg	td	lg
Т.				19
1	33	33.0	1	33
1	1	1.0	0	1
1	0	0.0	0	0
1	0	0.0	0	0
1	0	0.0	0	0
5	34	6.8	1	33
3	0	0.0	0	0
	1 1 1 5	1 1 0 1 1 0 1 0 1 0 0 5 34	1 1 1.0 1 0 0.0 1 0 0.0 1 0 0.0 5 34 6.8	1 1 1.0 0 1 0 0.0 0 1 0 0.0 0 1 0 0.0 0 5 34 6.8 1

ARKANSAS DEFENSIVE STATISTICS

				Та	ckles		Sacks	Pass	defen	se	Fumbl	es	blkd	k
##	Player	gp	ua	а	tot	tfl/yds	no-yds	int-yds	brup	qbh	fr-yds	ff	kick s	saf
28	Jaheim Thomas	9	35	44	79	6.5-24	3.5-15		2	5				
27	Chris Paul Jr.	8	21	33	54	5.5-17	2-8		1	1				
8	Jayden Johnson	9	22	23	45	1.5-4		1-0	3	1		1		_
13	Alfahiym Walcott	9	25	17	42			1-0	2					
17	Hudson Clark	9	22	16	38	2.5-12	0.5-3	1-0	2	1	1-1			_
40	Landon Jackson	9	20	15	35	11.5-71	5.5-48		1	2				
1	Lorando Johnson	9	15	8	23	4-11	1-2	1-20	3					
5	Cameron Ball	8	3	19	22	1.5-2	0.5-0					1		
3	Antonio Grier	8	6	14	20			1-25			1-0			
9	Taurean Carter	9	5	13	18	2-5	1-4			1				
11	Jaylon Braxton	8	9	8	17				5		1-33	1		
36	Jordan Crook	9	5	11	16					1		1		
2	Dwight McGlothern	6	14		14	3-9		2-31	5			1		
15	Jaheim Singletary	9	9	5	14	0.5-1			4					
7	Trajan Jeffcoat	9	6	8	14	7-29	2.5-14			4				
22	Brad Spence	8	5	9	14	0.5-1		1-85			1-0			
50	Eric Gregory	9	6	8	14	2.5-6	1-4		1	5				
10	Anthony Booker Jr.	8	3	8	11	1.5-1	0.5-0							
93	Keivie Rose	9	6	5	11	3.5-22	2.5-21							
18	TJ Metcalf	9	8	2	10						1-0			
56	Zach Williams	9	1	6	7									
6	John Morgan III	8	4	3	7	2-12	2-12					1		
58	Jashaud Stewart	5	2	5	7	2-8	0.5-4			2				
25	Kee'yon Stewart	7	5	1	6									
35	Mani Powell	7	3	2	5									
4	Malik Chavis	5	2	3	5	1-11	1-11							
0	Nico Davillier	9	2	3	5	2.5-9	1-4							
94	Jon Hill	1		4	4									
95	Ian Geffrard	4		2	2									
0	AJ Green	9	2		2									
75	Patrick Kutas	9	2		2									
21	Jaylen Lewis	1		2										
41	Kyle Thompson	1		2										
17	Tyrone Broden	9	1		1									
24	LaDarrius Bishop	8		1	-									
33	Dylan Hasz	9		1										
20	Alex Sanford	8	1		1									
97	Quincy Rhodes Jr.	6	1		1									
48	Eli Stein	9		1	-									
	Totals	9	271			61-255	25-150	8-161	29	23	5-34	6	0	0
	Opponents	9	286	398		67-335	36-249	8-80		22	3-0		0	0

	_					_				
	. 17	.				-	1 / I		\sim \wedge \wedge \wedge \sim	
_ \	1 7 4	A 1 A 1,			- 1		~ /			HILLES
_	4141	4 - 1 L	P /-	~ 4	ши	L/I	v	DUAL	L GAME	

RUSHES 18 Raheim Sanders at Florida (11/04/2023) 18 KJ Jefferson vs Texas A&M (N) (09/30/2023) YARDS RUSHING 103 Raheim Sanders at Florida (11/04/2023) TD RUSHES 2 AJ Green vs BYU (09/16/2023) Raheim Sanders vs Western Caro. (09/02/2023) Raheim Sanders vs Western Caro. (09/02/2023) LONG RUSH 55 AJ Green vs BYU (09/16/2023) PASS ATTEMPTS 39 KJ Jefferson at Ole Miss (10/07/2023) PASS COMPLETIONS 25 KJ Jefferson at LSU (09/23/2023) YARDS PASSING 289 KJ Jefferson at LSU (09/23/2023) TD PASSES 3 KJ Jefferson vs Western Caro. (09/02/2023) LONG PASS 65 KJ Jefferson vs Western Caro. (09/02/2023) RECEPTIONS 9 Andrew Armstrong vs BYU (09/16/2023)	rson vs Texas A&M (N) (09/30/2023) n Sanders at Florida (11/04/2023) n vs BYU (09/16/2023) n Sanders vs Western Caro. (09/02/2023) en vs BYU (09/16/2023) rson at Ole Miss (10/07/2023) rson at Ole Miss (10/07/2023) rson at LSU (09/23/2023) rson at LSU (09/23/2023) rson vs Western Caro. (09/02/2023)	10
YARDS RUSHING 103 Raheim Sanders at Florida (11/04/2023) TD RUSHES 2 AJ Green vs BYU (09/16/2023) 2 Raheim Sanders vs Western Caro. (09/02/2023) LONG RUSH 55 AJ Green vs BYU (09/16/2023) PASS ATTEMPTS 39 KJ Jefferson at Ole Miss (10/07/2023) PASS COMPLETIONS 25 KJ Jefferson at Cle Miss (10/07/2023) YARDS PASSING 289 KJ Jefferson at LSU (09/23/2023) TD PASSES 3 KJ Jefferson vs Western Caro. (09/02/2023) LONG PASS 65 KJ Jefferson vs Western Caro. (09/02/2023)	n Sanders at Florida (11/04/2023) en vs BYU (09/16/2023) n Sanders vs Western Caro. (09/02/2023) en vs BYU (09/16/2023) rson at Ole Miss (10/07/2023) rson at Ole Miss (10/07/2023) rson at LSU (09/23/2023) rson at LSU (09/23/2023) rson vs Western Caro. (09/02/2023)	10
TD RUSHES 2 AJ Green vs BYU (09/16/2023) 2 Raheim Sanders vs Western Caro. (09/02/2023) LONG RUSH 55 AJ Green vs BYU (09/16/2023) PASS ATTEMPTS 39 KJ Jefferson at Ole Miss (10/07/2023) PASS COMPLETIONS 25 KJ Jefferson at Ole Miss (10/07/2023) YARDS PASSING 289 KJ Jefferson at LSU (09/23/2023) TD PASSES 3 KJ Jefferson at LSU (09/23/2023) KJ Jefferson vs Western Caro. (09/02/2023) KJ Jefferson vs Western Caro. (09/02/2023)	en vs BYU (09/16/2023) In Sanders vs Western Caro. (09/02/2023) En vs BYU (09/16/2023) Irson at Ole Miss (10/07/2023) Irson at Ole Miss (10/07/2023) Irson at LSU (09/23/2023) Irson at LSU (09/23/2023) Irson at Usu (09/23/2023) Irson vs Western Caro. (09/02/2023)	28
2 Raheim Sanders vs Western Caro. (09/02/2023) LONG RUSH	n Sanders vs Western Caro. (09/02/2023) en vs BYU (09/16/2023) rson at Ole Miss (10/07/2023) rson at Ole Miss (10/07/2023) rson at LSU (09/23/2023) rson at LSU (09/23/2023) rson vs Western Caro. (09/02/2023)	28
LONG RUSH 55 AJ Green vs BYU (09/16/2023) PASS ATTEMPTS 39 KJ Jefferson at Ole Miss (10/07/2023) PASS COMPLETIONS 25 KJ Jefferson at Ole Miss (10/07/2023) YARDS PASSING 289 KJ Jefferson at LSU (09/23/2023) TD PASSES 3 KJ Jefferson at LSU (09/23/2023) KJ Jefferson vs Western Caro. (09/02/2023) LONG PASS 65 KJ Jefferson vs Western Caro. (09/02/2023)	en vs BYU (09/16/2023) rson at Ole Miss (10/07/2023) rson at Ole Miss (10/07/2023) rson at LSU (09/23/2023) rson at LSU (09/23/2023) rson vs Western Caro. (09/02/2023)	28
PASS ATTEMPTS 39 KJ Jefferson at Ole Miss (10/07/2023) PASS COMPLETIONS 25 KJ Jefferson at Ole Miss (10/07/2023) YARDS PASSING 289 KJ Jefferson at LSU (09/23/2023) TD PASSES 3 KJ Jefferson at LSU (09/23/2023) KJ Jefferson vs Western Caro. (09/02/2023) LONG PASS 65 KJ Jefferson vs Western Caro. (09/02/2023)	rson at Ole Miss (10/07/2023) rson at Ole Miss (10/07/2023) rson at LSU (09/23/2023) rson at LSU (09/23/2023) rson vs Western Caro. (09/02/2023)	28
PASS COMPLETIONS 25 KJ Jefferson at Ole Miss (10/07/2023) YARDS PASSING 289 KJ Jefferson at LSU (09/23/2023) TD PASSES 3 KJ Jefferson at LSU (09/23/2023) 3 KJ Jefferson vs Western Caro. (09/02/2023) LONG PASS 65 KJ Jefferson vs Western Caro. (09/02/2023)	rson at Ole Miss (10/07/2023) rson at LSU (09/23/2023) rson at LSU (09/23/2023) rson vs Western Caro. (09/02/2023)	28
YARDS PASSING 289 KJ Jefferson at LSU (09/23/2023) TD PASSES 3 KJ Jefferson at LSU (09/23/2023) KJ Jefferson vs Western Caro. (09/02/2023) LONG PASS 65 KJ Jefferson vs Western Caro. (09/02/2023)	rson at LSU (09/23/2023) rson at LSU (09/23/2023) rson vs Western Caro. (09/02/2023)	28
TD PASSES 3 KJ Jefferson at LSU (09/23/2023) 3 KJ Jefferson vs Western Caro. (09/02/2023) LONG PASS 65 KJ Jefferson vs Western Caro. (09/02/2023)	rson at LSU (09/23/2023) rson vs Western Caro. (09/02/2023)	
3 KJ Jefferson vs Western Caro. (09/02/2023) LONG PASS 65 KJ Jefferson vs Western Caro. (09/02/2023)	rson vs Western Caro. (09/02/2023)	
LONG PASS 65 KJ Jefferson vs Western Caro. (09/02/2023)		
	rson vs Western Caro. (09/02/2023)	
RECEPTIONS 9 Andrew Armstrong vs BYU (09/16/2023)		
	Armstrong vs BYU (09/16/2023)	
YARDS RECEIVING 116 Luke Hasz at LSU (09/23/2023)	asz at LSU (09/23/2023)	1.
TD RECEPTIONS 2 Ty Washington at Ole Miss (10/07/2023)		
2 Luke Hasz at LSU (09/23/2023)	asz at LSU (09/23/2023)	
2 Andrew Armstrong vs Kent St. (09/09/2023)	Armstrong vs Kent St. (09/09/2023)	
LONG RECEPTION 65 Jaedon Wilson vs Western Caro. (09/02/2023)	Wilson vs Western Caro. (09/02/2023)	
PUNTS 7 Max Fletcher at Alabama (10/14/2023)	etcher at Alabama (10/14/2023)	
PUNTING AVG 54.7 Max Fletcher vs Texas A&M (N) (09/30/2023)	etcher vs Texas A&M (N) (09/30/2023)	54
LONG PUNT 70 Max Fletcher at Alabama (10/14/2023)		
PUNTS INSIDE 20 4 Max Fletcher vs Mississippi St. (10/21/2023)	etcher vs Mississippi St. (10/21/2023)	
4 Max Fletcher at Alabama (10/14/2023)	etcher at Alabama (10/14/2023)	
LONG PUNT RETURN 88 Isaiah Sategna vs BYU (09/16/2023)	Sategna vs BYU (09/16/2023)	
LONG KICKOFF RETURN 36 Isaiah Sategna vs Texas A&M (N) (09/30/2023)	Sategna vs Texas A&M (N) (09/30/2023)	
TACKLES 13 Jaheim Thomas at LSU (09/23/2023)	, , , ,	
SACKS 3.5 Landon Jackson at Alabama (10/14/2023)	Jackson at Alabama (10/14/2023)	3
TACKLES FOR LOSS 3.5 Landon Jackson at Alabama (10/14/2023)	Jackson at Alabama (10/14/2023)	3

ARKANSAS TEAM GAME HIGHS

RUSHES	47	at Florida (11/04/2023)
YARDS RUSHING	226	at Florida (11/04/2023)
YARDS PER RUSH	4.8	at Florida (11/04/2023)
TD RUSHES	3	Western Caro. (09/02/2023)
PASS ATTEMPTS	39	at Ole Miss (10/07/2023)
PASS COMPLETIONS	25	at Ole Miss (10/07/2023)
YARDS PASSING	289	at LSU (09/23/2023)
YARDS PER PASS	11.0	Western Caro. (09/02/2023)
TD PASSES	4	Western Caro. (09/02/2023)
TOTAL PLAYS	78	at Florida (11/04/2023)
TOTAL OFFENSE	481	at Florida (11/04/2023)
YARDS PER PLAY	6.3	at LSU (09/23/2023)
POINTS	56	Western Caro. (09/02/2023)
SACKS BY	7	Kent St. (09/09/2023)
FIRST DOWNS	25	at LSU (09/23/2023)
PENALTIES	14	BYU (09/16/2023)
PENALTY YARDS	125	BYU (09/16/2023)
TURNOVERS	2	at Florida (11/04/2023)
	2	Mississippi St. (10/21/2023)
	2	at Ole Miss (10/07/2023)
	2	at LSU (09/23/2023)
	2	BYU (09/16/2023)
PUNTS	7	at Alabama (10/14/2023)
PUNTING AVG	54.7	vs Texas A&M (N) (09/30/2023)
LONG PUNT	70	at Alabama (10/14/2023)
PUNTS INSIDE 20	4	Mississippi St. (10/21/2023)
	4	at Alabama (10/14/2023)
LONG PUNT RETURN	88	BYU (09/16/2023)

OPPONENT INDIVIDUAL GAME HIGHS

,		
RUSHES	23	LJ Martin vs BYU (09/16/2023)
YARDS RUSHING	107	Le'Veon Moss vs Texas A&M (N) (09/30/2023)
TD RUSHES	2	LJ Martin vs BYU (09/16/2023)
LONG RUSH	45	LJ Martin vs BYU (09/16/2023)
PASS ATTEMPTS	42	Graham Mertz at Florida (11/04/2023)
PASS COMPLETIONS	26	Graham Mertz at Florida (11/04/2023)
YARDS PASSING	320	Jayden Daniels at LSU (09/23/2023)
TD PASSES	4	Jayden Daniels at LSU (09/23/2023)
LONG PASS	79	Jalen Milroe at Alabama (10/14/2023)
RECEPTIONS	8	Eugene Wilson III at Florida (11/04/2023)
	8	Malik Nabers at LSU (09/23/2023)
YARDS RECEIVING	133	Brian Thomas Jr. at LSU (09/23/2023)
TD RECEPTIONS	2	Eugene Wilson III at Florida (11/04/2023)
	2	
	2	
LONG RECEPTION	79	Kobe Prentice at Alabama (10/14/2023)
FIELD GOALS		Trey Smack at Florida (11/04/2023)
LONG FIELD GOALS	48	Andrew Glass vs Kent St. (09/09/2023)
PUNTS	7	January
	7	Ryan Rehkow vs BYU (09/16/2023)
PUNTING AVG		Nik Constantinou vs Texas A&M (N) (09/30/2023)
LONG PUNT	1	Jeremy Crawshaw at Florida (11/04/2023)
		James Burnip at Alabama (10/14/2023)
PUNTS INSIDE 20		Jeremy Crawshaw at Florida (11/04/2023)
LONG PUNT RETURN		Ainias Smith vs Texas A&M (N) (09/30/2023)
LONG KICKOFF RETURN		Parker Kingston vs BYU (09/16/2023)
TACKLES	14	Nathaniel Watson vs Mississippi St. (10/21/2023)
SACKS	2	1,
	2	1 1 1 1 1 1 1 1 1 1 1 1 1 1 1 1 1 1 1
TACKLES FOR LOSS	3.5	Walter Nolen vs Texas A&M (N) (09/30/2023)
INTERCEPTIONS	1	
	!	Shawn Preston Jr. vs Mississippi St. (10/21/2023)
	1	John Saunders Jr. at Ole Miss (10/07/2023)
	1	Ashanti Cistrunk at Ole Miss (10/07/2023)
	1	
		Andre Sam at LSU (09/23/2023)
	1	=, : :::::::::::::::::::::::::::::::::
	1	Max Tooley vs BYU (09/16/2023)

OPPONENT TEAM GAME HIGHS

RUSHES	45	at Ole Miss (10/07/2023)
YARDS RUSHING	204	vs Texas A&M (N) (09/30/2023)
YARDS PER RUSH	6.5	at LSU (09/23/2023)
TD RUSHES	2	at Ole Miss (10/07/2023)
	2	BYU (09/16/2023)
PASS ATTEMPTS	42	at Florida (11/04/2023)
PASS COMPLETIONS	26	at Florida (11/04/2023)
YARDS PASSING	320	at LSU (09/23/2023)
YARDS PER PASS	11.3	at Alabama (10/14/2023)
TD PASSES	4	at LSU (09/23/2023)
TOTAL PLAYS	70	at Florida (11/04/2023)
	70	at Ole Miss (10/07/2023)
	70	Western Caro. (09/02/2023)
TOTAL OFFENSE	509	at LSU (09/23/2023)
YARDS PER PLAY	8.8	at LSU (09/23/2023)
POINTS	38	BYU (09/16/2023)
SACKS BY	7	vs Texas A&M (N) (09/30/2023)
FIRST DOWNS	26	at LSU (09/23/2023)
PENALTIES	8	: ::::::::::::::::::::::::::::::::::::
PENALTY YARDS	55	at Florida (11/04/2023)
TURNOVERS	5	Western Caro. (09/02/2023)
PUNTS	8	Mississippi St. (10/21/2023)
PUNTING AVG	52.5	vs Texas A&M (N) (09/30/2023)
LONG PUNT	59	at Florida (11/04/2023)
	59	at Alabama (10/14/2023)
PUNTS INSIDE 20	3	at Florida (11/04/2023)
	3	Mississippi St. (10/21/2023)
LONG PUNT RETURN	76	vs Texas A&M (N) (09/30/2023)

ARKANSAS 3RD-DOWN CONVERSIONS

Date	Opponent		Score	Over	all	1st (Qtr	2nd	Qtr	3rd	Qtr	4th	Qtr	Over	time
09/02/2023	Western Caro.	W	56-13	6-13	46.2	2-3	66.7	1-5	20.0	2-3	66.7	1-2	50.0	0-0	0.0
09/09/2023	Kent St.	W	28-6	9-14	64.3	1-3	33.3	2-3	66.7	4-5	80.0	2-3	66.7	0-0	0.0
09/16/2023	BYU	L	31-38	2-13	15.4	0-4	0.0	0-2	0.0	2-3	66.7	0-4	0.0	0-0	0.0
09/23/2023	at LSU	L	31-34	8-13	61.5	2-4	50.0	2-3	66.7	1-3	33.3	3-3	100.0	0-0	0.0
09/30/2023	vs Texas A&M	L	22-34	5-15	33.3	4-5	80.0	0-3	0.0	0-3	0.0	1-4	25.0	0-0	0.0
10/07/2023	at Ole Miss	L	20-27	7-16	43.8	2-4	50.0	1-5	20.0	3-5	60.0	1-2	50.0	0-0	0.0
10/14/2023	at Alabama	L	21-24	4-14	28.6	2-5	40.0	0-3	0.0	0-3	0.0	2-3	66.7	0-0	0.0
10/21/2023	Mississippi St.	L	3-7	5-17	29.4	1-4	25.0	1-3	33.3	1-3	33.3	2-7	28.6	0-0	0.0
11/04/2023	at Florida	Wot1	39-36	8-18	44.4	1-4	25.0	1-4	25.0	3-5	60.0	3-5	60.0	0-0	0.0
	Arkansas			54-133	40.6	15-36	41.7	8-31	25.8	16-33	48.5	15-33	45.5	0-0	0.0
	Opponents			45-120	37.5	10-29	34.5	13-31	41.9	3-22	13.6	19-37	51.4	0-1	0.0

	ARKANSAS 4TH-DOWN CONVERSIONS														
Date	Opponent	Score		Overall		1s	t Qtr	2n	d Qtr	3rd Qtr		4th Qtr		Overtin	
09/02/2023	Western Caro.	W	56-13	2-2	100.0	0-0	0.0	2-2	100.0	0-0	0.0	0-0	0.0	0-0	0.0
09/09/2023	Kent St.	W	28-6	1-2	50.0	0-0	0.0	0-0	0.0	0-1	0.0	1-1	100.0	0-0	0.0
09/16/2023	BYU	L	31-38	1-2	50.0	0-0	0.0	0-0	0.0	0-1	0.0	1-1	100.0	0-0	0.0
09/23/2023	at LSU	L	31-34	1-1	100.0	0-0	0.0	0-0	0.0	1-1	100.0	0-0	0.0	0-0	0.0
09/30/2023	vs Texas A&M	L	22-34	0-1	0.0	0-0	0.0	0-1	0.0	0-0	0.0	0-0	0.0	0-0	0.0
10/07/2023	at Ole Miss	L	20-27	1-1	100.0	1-1	100.0	0-0	0.0	0-0	0.0	0-0	0.0	0-0	0.0
10/14/2023	at Alabama	L	21-24	0-0	0.0	0-0	0.0	0-0	0.0	0-0	0.0	0-0	0.0	0-0	0.0
10/21/2023	Mississippi St.	L	3-7	1-4	25.0	0-0	0.0	0-0	0.0	0-1	0.0	1-3	33.3	0-0	0.0
11/04/2023	at Florida	Wot1	39-36	0-0	0.0	0-0	0.0	0-0	0.0	0-0	0.0	0-0	0.0	0-0	0.0
	Arkansas			7-13	53.8	1-1	100.0	2-3	66.7	1-4	25.0	3-5	60.0	0-0	0.0
	Opponents			3-7	42.9	1-1	100.0	0-0	0.0	1-3	33.3	1-3	33.3	0-0	0.0

		AR	KANS	AS TIME	OF POSS	ESSION			l
Date	Opponent		Score	Overall	1st Qtr	2nd Qtr	3rd Qtr	4th Qtr	Overtime
09/02/2023	Western Caro.	W	56-13	29:17	06:37	09:48	06:35	06:17	00:00
09/09/2023	Kent St.	W	28-6	32:16	03:25	06:31	08:21	13:59	00:00
09/16/2023	BYU	L	31-38	35:10	09:40	09:04	08:10	08:16	00:00
09/23/2023	at LSU	L	31-34	34:22	08:20	10:35	08:16	07:11	00:00
09/30/2023	vs Texas A&M	L	22-34	29:27	08:21	08:20	05:11	07:35	00:00
10/07/2023	at Ole Miss	L	20-27	32:32	08:19	08:10	10:05	05:58	00:00
10/14/2023	at Alabama	L	21-24	30:11	07:58	06:47	07:47	07:39	00:00
10/21/2023	Mississippi St.	L	3-7	31:25	06:28	06:58	09:33	08:26	00:00
11/04/2023	at Florida	Wot1	39-36	29:46	07:19	06:36	06:22	09:29	00:00
	Arkansas		Total	284:26	66:27	72:49	70:20	74:50	00:00
			Avg.	31:36	07:23	08:05	07:49	08:19	00:00
	Opponents		Total	255:34	55:28	75:16	48:08	76:42	00:00
			Avg.	28:24	06:10	08:22	05:21	08:31	00:00

ARKANSAS PASSING GAME-BY-GAME STATISTICS

#1 KJ Jefferson	Comp	Att	Int	Pct	Yards	TD	Long	Sacked	Effic.
Western Caro.	18	23	0	78.3	246	3	65	1-13	211.1
Kent St.	13	19	0	68.4	136	2	36	2-15	163.3
BYU	24	35	1	68.6	247	1	30	4-19	131.6
LSU	21	31	2	67.7	289	3	59	4-27	165.1
Texas A&M	9	17	1	52.9	132	1	48	7-41	125.8
Ole Miss	25	39	2	64.1	250	2	34	5-33	124.6
Alabama	14	24	0	58.3	150	2	25	4-38	138.3
Mississippi St.	19	31	1	61.3	97	0	19	4-36	81.1
Florida	20	31	1	64.5	255	2	48	5-21	148.5
Totals	163	250	8	65.2	1802	16	65	36-243	140.5

#6 Jacolby Criswell	Comp	Att	Int	Pct	Yards	TD	Long	Sacked	Effic.
Western Caro.	2	2	0	100.0	28	1	14	0-0	382.6
Totals	2	2	0	100.0	28	1	14	0-0	382.6

ARKANSAS RUSHING/RECEIVING GAME-BY-GAME STATISTICS

Player	No-Yds/TD	wcu	KentSt	BYU	LSU	TA&M	ОМ	Bama	MSU	UF
KJ Jefferson	129-292/2	5-11/1	13-48/0	13-21/0	16-48/0	183/0	17-11/0	14-26/0	16-38/0	17-92/1
Rashod Dubinion	79-260/1	3-15/0	10-34/1	13-47/0	15-78/0	6-3/0	4-10/0	14-26/0	14-47/0	DNP
AJ Green	52-286/2	4-22/0	15-82/0	9-86/2	3-0/0	1-5/0	-	6-44/0	4-13/0	10-34/0
Raheim Sanders	52-194/2	15-42/2	DNP	DNP	DNP	11-34/0	8-15/0	DNP	DNP	18-103/0
Dominique Johnson	20-50/0	3-14/0	7-8/0	2-14/0	2-3/0	1-2/0	DNP	2-4/0	3-5/0	DNP
Isaiah Augustave	6-21/0	4-20/0	-	-	-	2-1/0	-	-	-	-
Tyrone Broden	1-9/0	-	-	1-9/0	-	-	-	-	-	-
Max Fletcher	1-8/0	-	-	-	1-8/0	-	-	-	-	-
Isaac TeSlaa	1-0/0	-	-	1-0/0	-	-	-	-	-	-
Jacolby Criswell	1-0/0	1-0/0	DNP							

Receiving

Player	No-Yds/TD	wcu	KentSt	BYU	LSU	TA&M	ОМ	Bama	MSU	UF
Andrew Armstrong	46-623/4	5-78/1	4-21/2	9-98/0	6-76/0	3-78/1	8-86/0	4-48/0	4-35/0	3-103/0
Isaac TeSlaa	25-248/1	3-66/1	3-51/0	4-26/0	3-31/0	1-0/0	1-7/0	4-25/0	2-11/0	4-31/0
Luke Hasz	16-253/3	2-19/0	3-26/0	4-78/1	6-116/2	1-14/0	DNP	DNP	DNP	DNP
Rashod Dubinion	13-83/1	1-1/0	-	1-7/0	3-35/0	-	2-15/0	1-14/1	5-11/0	DNP
Jaedon Wilson	12-168/1	3-83/1	2-31/0	2-16/0	-	-	1-6/0	-	2-7/0	2-25/0
Tyrone Broden	12-99/2	1-3/0	-	1-12/0	3-31/1	-	2-23/0	-	2-15/0	3-15/1
Ty Washington	11-170/2	-	-	-	-	-	7-90/2	1-24/0	1-19/0	2-37/0
Isaiah Sategna	11-55/1	2-14/0	-	1-5/0	-	1-2/0	-	2-19/1	27/0	3-22/0
Raheim Sanders	9-72/0	24/0	DNP	DNP	DNP	2-36/0	3-26/0	DNP	DNP	2-14/0
AJ Green	5-14/1	-	1-7/0	1-7/0	-	-	13/0	15/0	-	1-8/1
Var'Keyes Gumms	2-27/0	-	-	-	-	1-2/0	DNP	1-25/0	-	-
Dominique Johnson	2-4/0	-	-	12/0	-	-	DNP	-	1-6/0	DNP
Davion Dozier	1-14/1	1-14/1	DNP	DNP	DNP	DNP	DNP	DNP	DNP	DNP

ARKANSAS RETURNS GAME-BY-GAME STATISTICS

Punt Returns

Player N	lo-Yds	wcu	KentSt	BYU	LSU	TA&M	ОМ	Bama	MSU	UF
Isaiah Sategna 1	2-181	2-51	1-8	3-95	-	1-3	1-2	2-5	-	2-17

Kick Returns

Player	No-Yds	wcu	KentSt	BYU	LSU	TA&M	ОМ	Bama	MSU	UF
Isaiah Sategna	16-367	2-46	1-17	3-74	1-19	3-82	-	2-36	1-24	3-69

Interceptions Returns

Player	No-Yds	wcu	KentSt	BYU	LSU	TA&M	ОМ	Bama	MSU	UF
Dwight McGlothern	2-31	1-16	-	-	1-15	-	DNP	DNP	DNP	-
Brad Spence	1-85	1-85	-	-	-	-	-	-	-	DNP
Antonio Grier	1-25	DNP	1-25	-	-	-	-	-	-	-
Lorando Johnson	1-20	-	-	-	-	1-20	-	-	-	-
Jayden Johnson	1-0	1-0	-	-	-	-	-	-	-	-
Alfahiym Walcott	1-0	-	-	-	-	-	-	-	1-0	-
Hudson Clark	1-0	1-0	-	-	-	-	-	-	-	-

Fumble Returns

Player	No-Yds	wcu	KentSt	BYU	LSU	TA&M	ОМ	Bama	MSU	UF
Jaylon Braxton	1-33	-	-	-	-	-	-	DNP	-	1-33
Hudson Clark	1-1	-	-	1-1	-	-	-	-	-	-
Antonio Grier	1-0	DNP	-	-	-	1-0	-	-	-	-
TJ Metcalf	1-0	1-0	-	-	-	-	-	-	-	-
Brad Spence	1-0	-	-	-	-	1-0	-	-	-	DNP

ARKANSAS TACKLES FOR LOSS GAME-BY-GAME STATISTICS

Player	UA-A	Total	wcu	KentSt	BYU	LSU	TA&M	ОМ	Bama	MSU	UF
Landon Jackson	10-3	11.5	1.5-12	1.5-17	3.0-13	-	1.0-1	-	3.5-24	-	1.0-4
Trajan Jeffcoat	6-2	7.0	-	2.0-11	2.0-5	-	-	3.0-13	-	-	-
Jaheim Thomas	4-5	6.5	1.5-8	2.0-8	1.0-3	0.5-1	-	1.0-1	0.5-3	-	-
Chris Paul Jr.	3-5	5.5	-	1.0-6	1.5-6	-	1.0-1	-	DNP	1.0-2	1.0-2
Lorando Johnson	4-0	4.0	1.0-7	-	-	-	-	-	-	1.0-1	2.0-3
Keivie Rose	2-3	3.5	1.5-8	0.5-6	-	1.0-8	-	-	-	0.5-0	-
Dwight McGlothern	3-0	3.0	1.0-4	-	-	-	1.0-3	DNP	DNP	DNP	1.0-2
Nico Davillier	2-1	2.5	-	-	-	-	-	1.5-5	-	1.0-4	-
Hudson Clark	2-1	2.5	1.0-5	-	-	-	-	1.0-4	0.5-3	-	-
Eric Gregory	2-1	2.5	-	0.5-1	-	-	1.0-1	-	-	-	1.0-4
John Morgan III	2-0	2.0	-	1.0-6	1.0-6	-	-	DNP	-	-	-
Taurean Carter	1-2	2.0	1.0-4	0.5-1	0.5-0	-	-	-	-	-	-
Jashaud Stewart	1-2	2.0	DNP	1.0-3	-	DNP	DNP	DNP	0.5-4	0.5-1	-
Cameron Ball	1-1	1.5	-	-	-	0.5-0	-	-	DNP	1.0-2	-
Jayden Johnson	1-1	1.5	-	0.5-0	-	-	-	-	-	1.0-4	-
Anthony Booker Jr.	1-1	1.5	1.0-1	0.5-0	-	DNP	-	-	-	-	-
Malik Chavis	1-0	1.0	DNP	DNP	DNP	DNP	-	1.0-11	-	-	-
Jaheim Singletary	0-1	0.5	0.5-1	-	-	-	-	-	-	-	-
Brad Spence	0-1	0.5	-	-	-	-	-	0.5-1	-	-	DNP

ARKANSAS SACKS GAME-BY-GAME STATISTICS

Player	UA-A	Total	wcu	KentSt	BYU	LSU	TA&M	ОМ	Bama	MSU	UF
Landon Jackson	5-1	5.5	-	1-15	1-9	-	-	-	3.5-24	-	-
Jaheim Thomas	2-3	3.5	-	1.5-8	1-3	0.5-1	-	-	0.5-3	-	-
Trajan Jeffcoat	2-1	2.5	-	1.5-9	-	-	-	1-5	-	-	-
Keivie Rose	2-1	2.5	1-7	0.5-6	-	1-8	-	-	-	-	-
John Morgan III	2-0	2	-	1-6	1-6	-	-	DNP	-	-	-
Chris Paul Jr.	1-2	2	-	1-6	-	-	-	-	DNP	-	1-2
Nico Davillier	1-0	1	-	-	-	-	-	-	-	1-4	-
Lorando Johnson	1-0	1	-	-	-	-	-	-	-	-	1-2
Malik Chavis	1-0	1	DNP	DNP	DNP	DNP	-	1-11	-	-	-
Taurean Carter	1-0	1	1-4	-	-	-	-	-	-	-	-
Eric Gregory	1-0	1	-	-	-	-	-	-	-	-	1-4
Cameron Ball	0-1	0.5	-	-	-	0.5-0	-	-	DNP	-	-
Anthony Booker Jr.	0-1	0.5	-	0.5-0	-	DNP	-	-	-	-	-
Hudson Clark	0-1	0.5	-	-	-	-	-	-	0.5-3	-	-
Jashaud Stewart	0-1	0.5	DNP	-	-	DNP	DNP	DNP	0.5-4	-	-

ARKANSAS TOTAL TACKLES GAME-BY-GAME STATISTICS

Player	S-A	Total	wcu	KentSt	BYU	LSU	TA&M	ОМ	Bama	MSU	UF
Jaheim Thomas	35-44	79	4-4	3-9	7-3	2-11	4-1	5-6	6-4	0-5	4-1
Chris Paul Jr.	21-33	54	1-4	3-2	3-4	3-5	7-2	0-3	DNP	3-9	1-4
Jayden Johnson	22-23	45	4-1	3-5	1-1	1-2	2-3	4-7	1-2	4-1	2-1
Alfahiym Walcott	25-17	42	2-1	1-1	2-1	5-3	3-2	3-4	4-0	1-4	4-1
Hudson Clark	22-16	38	2-0	0-1	2-0	5-3	5-1	2-2	4-1	1-4	1-4
Landon Jackson	20-15	35	2-2	1-1	4-0	0-1	2-1	1-4	7-4	2-2	1-0
Lorando Johnson	15-8	23	2-0	0-1	0-1	1-2	1-1	4-1	2-0	1-1	4-1
Cameron Ball	3-19	22	0-2	1-3	0-1	1-5	0-2	0-2	DNP	1-3	0-1
Antonio Grier	6-14	20	DNP	1-2	-	-	1-1	1-4	2-5	-	1-2
Taurean Carter	5-13	18	2-1	0-4	1-3	0-1	1-0	0-1	-	0-1	1-2
Jaylon Braxton	9-8	17	2-1	-	1-1	-	2-1	1-2	DNP	0-2	3-1
Jordan Crook	5-11	16	1-1	0-1	-	-	2-3	1-3	0-2	0-1	1-0
Dwight McGlothern	14-0	14	1-0	-	3-0	3-0	2-0	DNP	DNP	DNP	5-0
Jaheim Singletary	9-5	14	4-2	0-1	-	2-1	2-1	-	1-0	-	-
Trajan Jeffcoat	6-8	14	-	1-2	2-0	-	0-1	3-1	0-1	-	0-3
Eric Gregory	6-8	14	1-0	1-2	0-1	0-2	2-0	1-1	0-1	-	1-1
Brad Spence	5-9	14	0-2	1-2	1-0	-	2-2	0-2	1-1	-	DNP
Keivie Rose	6-5	11	1-1	2-1	0-1	1-0	1-0	0-1	-	0-1	1-0
Anthony Booker Jr.	3-8	11	1-0	0-1	0-1	DNP	-	0-3	1-0	-	1-3
TJ Metcalf	8-2	10	4-0	-	1-0	-	-	-	1-1	-	2-1
John Morgan III	4-3	7	0-1	1-1	1-0	-	0-1	DNP	-	-	2-0
Jashaud Stewart	2-5	7	DNP	1-1	1-1	DNP	DNP	DNP	0-1	0-2	-
Zach Williams	1-6	7	-	0-2	-	-	-	0-1	1-0	0-1	0-2
Kee'yon Stewart	5-1	6	DNP	1-0	0-1	DNP	-	-	4-0	-	-
Mani Powell	3-2	5	-	-	1-1	DNP	0-1	DNP	1-0	-	1-0
Nico Davillier	2-3	5	0-1	0-1	-	-	-	1-1	-	1-0	-
Malik Chavis	2-3	5	DNP	DNP	DNP	DNP	-	1-1	0-1	0-1	1-0
Jon Hill	0-4	4	0-4	DNP	DNP	DNP	DNP	DNP	DNP	DNP	DNP
AJ Green	2-0	2	-	-	1-0	-	-	-	-	-	1-0
Patrick Kutas	2-0	2	-	-	1-0	-	-	1-0	-	-	-
Jaylen Lewis	0-2	2	0-2	DNP	DNP	DNP	DNP	DNP	DNP	DNP	DNP
Kyle Thompson	0-2	2	0-2	DNP	DNP	DNP	DNP	DNP	DNP	DNP	DNP
lan Geffrard	0-2	2	0-2	DNP	DNP	-	-	-	DNP	DNP	DNP
Tyrone Broden	1-0	1	1-0	-	-	-	-	-	-	-	-
Alex Sanford	1-0	1	-	-	DNP	-	-	-	-	-	1-0
Quincy Rhodes Jr.	1-0	1	1-0	DNP	DNP	DNP	-	-	-	-	-
LaDarrius Bishop	0-1	1	0-1	-	-	-	-	-	-	DNP	-
Dylan Hasz	0-1	1	0-1	-	-	-	-	-	-	-	-
Eli Stein	0-1	1	-	-	0-1	-	-	-	-	-	-

ARKANSAS FUMBLES GAME-BY-GAME STATISTICS

Fumbles

Player	No-Lost	wcu	KentSt	BYU	LSU	TA&M	ОМ	Bama	MSU	UF
KJ Jefferson	11-1	1-0	-	2-0	2-0	-	2-0	-	2-1	2-0
Isaiah Sategna	2-0	-	-	-	-	2-0	-	-	-	-
AJ Green	1-1	-	-	-	-	-	-	-	-	1-1

Fumbles Forced

Player	Number	wcu	KentSt	BYU	LSU	ТА&М	ОМ	Bama	MSU	UF
Dwight McGlothern	1	-	-	1	-	-	DNP	DNP	DNP	-
Cameron Ball	1	-	-	-	-	-	-	DNP	1	-
John Morgan III	1	-	-	1	-	-	DNP	-	-	-
Jayden Johnson	1	1	-	-	-	-	-	-	-	-
Jaylon Braxton	1	-	-	-	-	-	-	DNP	-	1
Jordan Crook	1	-	-	-	-	1	-	-	-	-

Fumbles Recovered

Player	Number	wcu	KentSt	BYU	LSU	TA&M	ОМ	Bama	MSU	UF
Antonio Grier	1	DNP	-	-	-	1	-	-	-	-
Jaylon Braxton	1	-	-	-	-	-	-	DNP	-	1
Hudson Clark	1	-	-	1	-	-	-	-	-	-
TJ Metcalf	1	1	-	-	-	-	-	-	-	-
Brad Spence	1	-	-	-	-	1	-	-	-	DNP

WEEKLY MEDIA SCHEDULE: AUBURN

SUN

MON

TUES

WED

THUR

Ratocvillo

No media availability

Presser: Coach Pittman

6:15 p.m. Zoom: Student-Athletes

10:40 a.m. SEC Teleconference: Coach Pittman

2 p.m. Zoom: Coach Pittman

Sam Pittman Live

No media availability

No media availability

Auburn Kickoff - 3 p.m. TV - SEC Network

Postgame Presser Coach Pittman & Student-Athletes

102.2

ARKANSAS COMMUNICATIONS



KYLE PARKINSON Associate AD/Communications

Cell(479) 387-4753 Email.....kparkin@uark.edu Twitter......@TheOtherKP



OLIVER GRIGG Assistant Director/Communications

Cell (479) 502-6577 Email.....ogrigg@uark.edu Twitter.....@Oliver Grigg



GRACE TAFOLLA Assistant Director/Communications

Cell(319) 310-4576 Email.....gtafolla@uark.edu Twitter.....@GraceTafolla

Office: (479) 575-2751 Fax: (479) 575-7481

Fayetteville Press Box: (479) 575-6622 Little Rock Press Box: (501) 663-0514

Mailing Address:

Arkansas Communications P.O. Box 7777 Fayetteville, AR 72701

Overnight/Physical Address:

University of Arkansas **Arkansas Communications** 350 N Razorback Road Fayetteville, AR 72701

GAME CREDENTIAL REQUESTS

All requests for media and/or photo credentials must be made online at SportsSystems.com/Arkansas. Requests should be made at least 10 days in advance. Credentials must be requested and will be granted on a game-by-game basis only. No multi-game or full season credentials will be issued.

Credentials will not be mailed. They may be picked up beginning three hours prior to kickoff at the media will call station at the base of the elevator at both Donald W. Reynolds Razorback Stadium in Fayetteville and War Memorial Stadium in Little Rock. Photo identification is required when picking up credentials

ARKANSAS FTP SITE

An FTP site is available for members of the media. For more information concerning the FTP site, contact Michelle Glover (mlglover@uark.edu).

SEC COACHES TELECONFERENCE

In conjunction with the Southeastern Conference, head coach Sam Pittman will participate each week in the league's teleconference of football coaches. The teleconferences will be conducted each Wednesday from Aug. 30 to Nov. 15 from 10 a.m. CT to 12:10 p.m. CT.

Accredited media members only may access the broadcast-quality teleconference. Callers may participate in the question-and-answer session with an individual coach or all SEC coaches. For more information and the teleconference number, contact the SEC Media Relations Office at (205) 458-3000.

10:00 a.m	Brian Kelly, LSU
10:10 a.m	Kirby Smart, Georgia
10:20 a.m	Billy Napier, Florida
10:30 a.m	OPEN
10:40 a.m	Sam Pittman, Arkansas
10:50 a.m	Josh Heupel, Tennessee
11:00 a.m	Nick Saban, Alabama
11:10 a.m	Shane Beamer, South Carolina
11:20 a.m	Eliah Drinkwitz, Missouri
11:30 a.m	Jimbo Fisher, Texas A&M
11:40 a.m	Mark Stoops, Kentucky
11:50 a.m	Zach Arnett, Mississippi State
Noon	Lane Kiffin, Ole Miss
12:10 p.m	Hugh Freeze, Auburn
12·20 n m	Clark Lea Vanderhilt

SAM PITTMAN LIVE

"Sam Pittman Live," Coach Pittman's weekly radio show presented by Lindsey and Westrock Coffee Company airs on Wednesday nights starting at 7 p.m. For the 14th straight year, the one-hour radio show will be broadcast live from the Catfish Hole.

The show will be carried throughout the state of Arkansas on the Razorback Sports Network and locally in Fayetteville on 105.3 FM, 99.5 FM, 92.1 FM and 1290 AM.

RAZORBACK FOOTBALL WITH SAM PITTMAN

"Razorback Football with Sam Pittman" is the official television coach's show of Razorback football. The one-hour show will air statewide and throughout the region on numerous television affiliates.

A total of 12 shows will air throughout the season on the following stations: KATV (Sunday at 10:30 p.m.), KFSM (Sunday at 10:30 p.m.) and KNXW (Sunday at 9:30

RADIO AFFILIATES

KWOZ-EM

Batesville	KWOZ-FM	103.3
Camden	KCXY-FM	95.3
Camden	KAMD-FM	97.1
Crossett	KAGH-FM	104.9
Crossett	KAGH-AM	800
DeQueen	KDQN-FM	92.1
DeWitt	KDEW-FM	97.3
El Dorado	KMRX-FM	96.1
Fayetteville	KQSM-FM	92.1
Fayetteville	KAKS-FM	99.5
Fayetteville	K237GR	95.3
Forrest City	KBFC-FM	93.5
Fort Smith	KERX-FM	95.3
Glenwood	KHGZ-FM	98.9
Glenwood	KHGZ-AM	670
Hot Springs/Mena	KTTG-FM	96.3
Jonesboro	KEGI-FM	100.5
Joplin, Mo	KHST-FM	101.7
Little Rock	KABZ-FM	103.7
Magnolia	KZHE-FM	100.5
Marshall	KBCN-FM	104.3
Mena	KENA-FM	104.1
Monett, Mo	KKBL-FM	95.9
Monticello	KGPQ-FM	99.9
Morrilton	KCON-FM	99.3
Mountain Home	KOMT-FM	93.5
Ozark	KDYN-FM	96.7
Ozark	KDYN-AM	1540
Searcy	KRZS-FM	99.1
Texarkana	KKTK-AM	1400
Tulsa, Okla	KYAL-FM	99.9
Tulsa, Okla	KYAL-AM	1550
Wynne	KWYN-FM	92.5