

Friday, Nov. 24, 2023 • 3 p.m. • CBS • Donald W. Reynolds Razorback Stadium (76,000) • Fayetteville, Ark.

CBS

Rich Waltz (play-by-play) Aaron Taylor (analyst) Amanda Guerra (reporter)

RAZORBACK/LEARFIELD RADIO NETWORK

Chuck Barrett (play-by-play) Quinn Grovey (analyst) Geno Bell (reporter)

SIRIUS XM RADIO

Channel 190 or 210 App 961

COACHING STAFF

ON THE FIELD (Year at Arkansas)

Sam Pittman - Head Coach (4th) Jimmy Smith - Associate Head Coach/Running Backs (4th) Scott Fountain - Assistant Head Coach/Special Teams (4th) Marcus Woodson - Co-Defensive Coordinator (1st) Deke Adams - Defensive Line (2nd) Cody Kennedy - Offensive Line (3rd) Derek Kief - Interim Wide Receivers (1st) Morgan Turner - Tight Ends (1st)

IN THE BOOTH

Deron Wilson - Secondary (1st)

Kenny Guiton - Interim Offensive Coordinator/QBs (3rd) Travis Williams - Defensive Coordinator (1st)

FOUR DOWNS

>>>>>

QB KJ Jefferson cemented himself as the most accomplished passer in school history against FIU (Nov. 18), becoming Arkansas' all-time leader in passing yards (7,909) and passing touchdowns (67).



Arkansas (4) is tied with Clemson (4) and Michigan (4) for the national lead in interception return touchdowns this year. It is the Hogs' most interception return touchdowns in a season since 2016 (4).



Arkansas' six non-offensive touchdowns (four interception return touchdowns, one fumble return touchdown and one punt return touchdown) are tied with Washington State (6) for the national lead.



K Cam Little converted three field goals against FIU (Nov. 18), increasing his career total to 53. Little's 53 career made field goals are tied with K Steve Little for third-most in school history.















MISSOURI **ARKANSAS**



MISSOURI TIGERS (9-2, 5-2 SEC)

AP/Coaches: 10/10

Head Coach: Eli Drinkwitz (Arkansas Tech, '05)

Career Record: 38-22 (5th season) Record at Missouri: 26-21 (4th season)

ARKANSAS RAZORBACKS (4-7, 1-6 SEC)

AP/Coaches: NR/NR

Head Coach: Sam Pittman (Pittsburg State, '86)

Career Record: 23-24 (4th season) Record at Arkansas: Same

THE RUNDOWN

- · Arkansas concludes the 2023 regular season at home against nationally ranked Missouri in this year's edition of the Battle Line Rivalry. Kickoff between the Hogs and Tigers from inside Donald W. Reynolds Razorback Stadium is scheduled for 3 p.m. Friday, Nov. 24, on CBS.
- The Razorbacks have knocked off at least one ranked opponent in each of head coach Sam Pittman's first three seasons (2020-22) at the helm. Arkansas, 5-16 against ranked opponents under Pittman, will enter this Friday's regular-season finale against Missouri seeking its first win over a ranked foe in four tries during the 2023 campaign.
- QB KJ Jefferson has completed 188-of-294 passes (63.9%) for 2,105 yards and 19 touchdowns while also rushing for a team-leading 432 yards and two touchdowns through 11 games this season. Jefferson, one of only two SEC quarterbacks (LSU QB Javden Daniels), to pass for 2,000 yards and rush for 400 yards this year, is Arkansas' all-time career leader in pass completions (624), passing vards (7.909), passing touchdowns (67), total plays (1.481). total yards (9,770) and touchdown responsibility (88).
- · RB Isaiah Augustave made the most of his opportunity in the win against FIU (Nov. 8), breaking loose for 101 yards on 14 carries (7.2 ypc) to lead the Razorbacks to a season-high 323 rushing yards. The true freshman became Arkansas' second 100-yard rusher of the season, joining RB Raheim "Rocket" Sanders, who rushed for 103 yards at Florida (Nov. 4), as the only Hogs to accomplish the feat in 2023.
- WR Andrew Armstrong has solidified himself as QB KJ Jefferson's go-to receiver this season, leading the Hogs with 52 receptions for 724 yards and four touchdowns through 11 games. The Texas A&M-Commerce transfer, who is in his first year at Arkansas, has multiple catches in all 11 of the Razorbacks' games this season and has recorded at least one catch in 27 consecutive contests dating back to his 2021 campaign at Texas A&M-Commerce.
- LB Jaheim Thomas is the SEC's fifth-leading tackler this season, racking up a team-high 87 total stops with 6.5 tackles for loss, including 3.5 sacks, through 11 games. The transfer from Cincinnati has recorded a team-leading five double-digit tackle games this season and has logged six double-digit tackle games for his career.


J JEFFERSON

PASSING

188/294 (63.9%)

2,105 YDS

19 TD/8 INT



RUSHING

62 ATT 209 YDS

2 TD



RECEIVING

52 REC

724 YDS

4 TD



TACKLES

87 TOTAL

6.5 TFL

3.5 SACKS











\$1



THE GAME: ARKANSAS vs. MISSOURI

INSIDE THE SERIES

All-Time Record: Missouri leads, 10-4 In Fayetteville: Arkansas leads, 2-1 In Columbia: Missouri leads, 6-0 In Little Rock: Missouri leads, 2-0 In Dallas: Missouri leads, 1-0 In Shreveport: Arkansas leads, 1-0 In St. Louis: Arkansas leads, 1-0 Most points scored by Arkansas: 48 (2020)

Most points scored by Missouri: 50 (2020) Largest margin of victory by Arkansas: 38 (2018) Largest margin of victory by Missouri: 25 (2015) Longest win streak by Arkansas: 1 (Most recent: 2021) Longest win streak by Missouri: 5 (2016-20)

SERIES HISTORY Date IIA/Onn Rank Sit

Date	UA/Opp Rank	Site	Result
Nov. 10, 1906		Columbia, Mo.	L, 11-0
Sept. 23, 1944		St. Louis, Mo.	W, 7-6
Sept. 28, 1963	8/NR	Little Rock, Ark.	L, 7-6
Dec. 31, 2003		Shreveport, La.	W, 27-14
Jan. 1, 2008	25/7	Dallas, Texas	L, 38-7
Nov. 28, 2014	NR/17	Columbia, Mo.	L, 21-14
Nov. 27, 2015		Fayetteville, Ark.	W, 28-3
Nov. 25, 2016		Columbia, Mo.	L, 35-24
Nov. 24, 2017		Fayetteville, Ark.	L, 48-45
Nov. 23, 2018		Columbia, Mo.	L, 38-0
Nov. 29, 2019		Little Rock, Ark.	L, 24-14
Dec. 5, 2020		Columbia, Mo.	L, 50-48
Nov. 26, 2021	25/NR	Fayetteville, Ark.	W, 34-17
Nov. 25, 2022		Columbia, Mo.	L, 29-27

100-YARD RUSHING GAMES (6)

Player	Date	Rushes	Yards	TDs
Raheim Sanders	10/9/21	17	139	0
Trelon Smith	12/5/20	26	172	3
Rawleigh Williams III	11/25/16	25	117	1
Alex Collins	11/27/15	30	130	3
Darren McFadden	1/1/08	21	105	1
Cedric Cobbs	12/31/03	27	141	1

300-YARD PASSING GAMES (2)

Player	Date	C-A	Yards	TDs
Austin Allen	11/24/17	14-29	313	2
Austin Allen	11/25/16	24-39	348	1

100-YARD RECEIVING GAMES (4)

Player	Date	Rec.	Yards	TDs
Treylon Burks	11/26/21	7	129	1
Treylon Burks	12/5/20	10	206	1
Jordan Jones	11/24/17	2	122	1
Keon Hatcher	11/25/16	3	106	0

100-Yard Rushing Games (Players): 6 (6) 300-Yard Passing Games (Players): 2 (1) 100-Yard Receiving Games (Players): 4(3)

STATISTICAL BREAKDOWN: ARKANSAS vs. MISSOURI

Arkansas	Rank: SEC (FB		Missouri	Rank: SEC (FBS)
27.7	9 (64)	Scoring Offense	32.8	6 (31)
26.1	9 (65)	Scoring Defense	23.1	6 (45)
335.7	12 (99)	Total Offense	449.5	4 (19)
356.0	8 (47)	Total Defense	358.3	9 (48)
145.0	9 (56)	Rushing Offense	161.4	7 (66)
140.1	11 (88)	Rushing Defense	124.8	6 (35)
195.6	12 (99)	Passing Offense	288.2	5 (19)
211.0	5 (42)	Passing Defense	233.5	8 (79)
22.5	5 (26)	Kickoff Return Avg.	19.4	10 (81)
12.9	3 (17)	Punt Return Avg.	10.0	11 (45)
30:55	4 (43)	Time of Possession	30:02	6 (65)
.381	8 (76)	3rd Down Conv. Pct.	.457	4 (23)
.379	7 (55)	3rd Down Conv. Pct. Defense	.387	8 (63)
39.9	9 (42)	Net Punting	39.2	10 (55)
+4	4 (29)	Turnover Margin	+4	4 (29)
5	3 (79)	Fumbles Recovered	4	7 (97)
5	9 (39)	Fumbles Lost	2	2 (6)
12	1 (14)	Passes Intercepted	9	8 (55)
17	1 (39)	Turnovers Gained	13	9 (90)
13	10 (39)	Turnovers Lost	9	3 (9)
141.9	9 (46)	Passing Efficiency	160.7	5 (15)
141.5	11 (101)	Pass Efficiency Defense	136.9	8 (83)
6.3	6 (82)	Fewest Penalties Per Game	7.2	11 (114)
55.2	9 (84) F	ewest Yards Penalized Per Game	54.9	8 (83)
2.6	6 (29)	Sacks	2.7	5 (23)
3.8	14 (124)	Sacks Allowed	1.8	4 (56)
6.4	4 (30)	Tackles for Loss	5.9	8 (50)
7.3	13 (115)	Tackles for Loss Allowed	5.6	6 (66)
195	11 (102)	First Downs	247	4 (29)
209	7 (50)	First Downs Allowed	209	7 (50)
.914	4 (15)	Red Zone Offense	.979	1 (1)
.875	8 (102)	Red Zone Defense	.811	4 (56)
	- (/			(,

INDIVIDUAL STATS

INDIVIDUAL SIAIS												
ARKANSAS						MISSOURI						
Rushing	Att.	Yds.	Avg.		TD	Rushing	Att.	Yds.	Avg.		TD	
KJ Jefferson	159	432	2.7		2	Cody Schrader	220	1,272	5.8	5.8		
AJ Green	63	312	5.0		2	Nathaniel Peat	68	288	4.2		2	
Rashod Dubinion	82	260	3.2		1	Brady Cook	88	239	2.7		7	
Raheim Sanders	62	209	3.4		2							
						Passing	Comp.	Att.	Yds.	1	D/INT	
Passing	Comp.	Att.	Yds.	Т	D/INT	Brady Cook	221	330	3,077		18/6	
KJ Jefferson	188	294	2,105		19/8	•						
						Receiving	Rec.	Yds.	Avg.		TD	
Receiving	Rec.	Yds.	Avg.		TD	Luther Burden	77	1,142	14.8		8	
Andrew Armstrong	52	724	13.9		4	Theo Wease	44	624	14.2		6	
Isaac TeSlaa	32	317	9.9		2	Mookie Cooper	34	429	12.6		0	
Luke Hasz	16	253	15.8		3	Cody Schrader	22	191	8.7	Ö		
Tyrone Broden	15	109	7.3		3	Brett Norfleet	14	163	11.6			
,												
Punting	No.	Yds.	Avg.		Long	Puntina No.		Yds.	Avg.		Long	
Max Fletcher	53	2.511	47.4		71	Luke Bauer	21	885	42.1		73	
		,-				Riley Williams	16	648	40.5		53	
Punt Returns	No.	Yds.	Avg.	TD	Long	,						
Isaiah Sategna	14	181	12.9	1	88	Punt Returns	No.	Yds.	Avg.	TD	Long	
,						Luther Burden	6	60	10.0	0	17	
Kickoff Returns	No.	Yds.	Avg.	TD	Lona							
Isaiah Sategna	22	495	22.5	0	36	Kickoff Returns	No.	Yds.	Avg.	TD	Long	
,						Marguis Johnson	7	146	20.9	0	30	
Scoring	TD	FG	PAT		Total	,						
Cam Little	-	20-24	31-31		91	Scoring	TD	FG	PAT		Points	
Andrew Armstrong	4	-	-		26	Harrison Mevis	-	22-28	37-38		103	
, ,												
Tackles	UT-AT	TT	TFL		Other	Tackles	UT-AT	TT	TFL		Other	
Jaheim Thomas	38-49	87	6.5-24	3.5 Sk	(, 2 PBU	Joseph Charleston	38-20	58	0.5-0	4 PI	3U, 1 FF	
Chris Paul Jr.	25-42	67	5.5-17	2.0 S	K,1PBU	Ty'Ron Hopper	36-19	55			K, 3 PBU	
Alfahiym Walcott	33-22	55	0.5-1	3 INT	, 2 PBU	Jaylon Carlies	28-22	50	2.5-7	2 IN	r, 3 PBU	
Jayden Johnson	26-29	55			PBU,1FF	Kris Abrams-Draine	36-11	47			K, 12 PBU	
,	/			,0	-,				0		,,	

LAST MEETING: MISSOURI 29, ARKANSAS 27



Scoring Summary report Arkansas vs Missouri (Nov 25, 2022) Arkansas (6-6, 3-5) vs Missouri (6-6, 3-5)

SCORE BY QUARTERS

Team	1st	2nd	3rd	4th	Total
Arkansas	7	14	3	3	27
Missouri	10	10	9	0	29

SCORING SUMMARY

Qtr	Time	Scoring Play	V-H
1st	09:34	MIZ - #92 H.Mevis 40 yd FG, 7-46, 03:16	0-3
1st	05:26	ARK - #1 K.Jefferson 3 yd rush (#29 C.Little kick), 9-75, 04:08	7-3
1st	02:56	MIZ - #20 C.Schrader 3 yd rush (#92 H.Mevis kick), 7-75, 02:30	7-10
2nd	14:56	MIZ - #12 B.Cook 9 yd rush (#92 H.Mevis kick), 5-74, 01:38	7-17
2nd	09:26	ARK - #3 M.Landers 27 yd pass from #1 K.Jefferson (#29 C.Little kick), 12-75, 05:30	14-17
2nd	05:26	MIZ - #92 H.Mevis 27 yd FG, 9-65, 04:00	14-20
2nd	01:35	ARK - #5 R.Sanders 8 yd pass from #1 K.Jefferson (#29 C.Little kick), 11-75, 03:51	21-20
3rd	10:09	MIZ - #3 L.Burden 23 yd pass from #12 B.Cook (#7 D.Lovett pass from #12 B.Cook failed), 10-75, 04:51	21-26
3rd	05:32	MIZ - #92 H.Mevis 29 yd FG, 7-17, 03:19	21-29
3rd	01:43	ARK - #29 C.Little 46 yd FG, 10-47, 03:49	24-29
4th	12:40	ARK - #29 C.Little 20 yd FG, 7-51, 02:30	27-29

OFFICIALS

Weather: Sunny 52 F Wind: South 4 mph



Individual Statistics report Arkansas vs Missouri (Nov 25, 2022)

FULL GAME

RUSHING			No.	Ga	in	Loss	Net	TD	Lo	1	Avg
Raheim Sanders		T	10	4	8	1	47	0	17	7	4.7
KJ Jefferson			19	7	4	36	38	1	13	3	2.0
Rashod Dubinion			6	2	8	2	26	0	12	2	4.3
AJ Green			1		3	0	3	0	3	ı	3.0
Trey Knox			1	-	0	0	0	0	0	Т	0.0
TEAM			1	- (0	1	-1	0	0	ı	-1.0
	Tota	ıls:	38	15	53	40	113	1	17	7	3.0
PASSING			С	-A-		Yds	TD	Lo	ng	S	ack
KJ Jefferson			20	-27	-1	212	2	3	17		7
TEAM			0	-1-0)	0	0	-	D		0
	Tot	tals:	20	-28	-1	212	2	3	17		7
RECEIVING			TAI	R	No.	Yard	s Y	AC	TD	L	ong
Jadon Haselwood			8		7	74	3	4	0		21
Matt Landers			7		4	79	2	0	1		37
Trey Knox			5		4	29	2	2	0		12
Raheim Sanders			3		3	22	1	1	1		16
Ketron Jackson Jr.			2		1	7	- 1	6	0		7
Rashod Dubinion			-1		1	6	-	6	0		6
Bryce Stephens			1		0	0	- 1	0	0		0
Ricky Stromberg			0		0	-4	- (0	0		0
	Tot	tals:	27	7	20	213	9	9	2		37
PUNTING			No.	٠. ١	Yds	Avg	Lo	ng	In20)	тв
Reid Bauer			3	Т	140	46.7	4	7	-1		0
TEAM			1		20	20.0	2	0	0		0
	Tot	als:	4		160	40.0	4	7	1		0
RETURNS		Pur	nt			Kicko	lf	-	nter	cep	ot
	No	Υd	s L	g	No	Yds	Lg	No	Yd	ls	Lg
Bryce Stephens	1	11	1	1	0	0	0	0	0	1	0
Totals:	1	11	1	1	0	0	0	0	0	-	0
FIELD GOALS			Q	tr	Т	ime	Di	st		est	
Cam Little			3r	ď	0	1:43	4	6	-	OC	_
											D

 ALL-PURPOSE
 Rush
 Rv
 KR
 PR
 IR

 Matt Landers
 0
 79
 0
 0
 0
 0
 0
 0
 0
 0
 0
 0
 0
 0
 0
 0
 0
 0
 0
 0
 0
 0
 0
 0
 0
 0
 0
 0
 0
 0
 0
 0
 0
 0
 0
 0
 0
 0
 0
 0
 0
 0
 0
 0
 0
 0
 0
 0
 0
 0
 0
 0
 0
 0
 0
 0
 0
 0
 0
 0
 0
 0
 0
 0
 0
 0
 0
 0
 0
 0
 0
 0
 0
 0
 0
 0
 0
 0
 0
 0
 0
 0
 0
 0
 0
 0
 0
 0
 0
 0
 0
 0
 0
 0
 0
 0
 0
 <td 0 79 0 0 0 79 0 74 0 0 0 74 47 22 0 0 0 69 38 0 0 0 0 38

KICKOFFS

RUSHING	No.	Gain	Loss	Net	TD	Lg	Avg
Brady Cook	18	151	13	138			
Cody Schrader	18	88	1	87	1	29	4.8
Nathaniel Peat	3	2	1	1	0	2	0.3
Tota	als: 39	241	15	226	2	37	5.8

PASSING		C-A	н	Yds	TD	Long	Sack
Brady Cook		16-2	6-0	242	1	55	2
	Totals:	16-2	6-0	242	1	55	2
RECEIVING		TAR	No.	Yards	s YA	C TD	Long
Dominic Lovett		11	6	130	49	9 0	55
Mookie Cooper		4	3	45	29	9 0	24
Luther Burden		4	2	30	29	9 1	23
Mekhi Miller		2	2	28	25	5 0	22
Cody Schrader		3	2	-5	- 1	0	0
Tauskie Dove		2	1	14	4	0	14
	Totals:	26	16	242	13	7 1	55

PUNTING				Long	In20	TB
Jack Stonehouse	4	172	43.0	50	2	1
Totals	: 4	172	43.0	50	2	1

RETURNS		Punt	t		Cicko	ff	Ĺ	Int	erce	pt
	No	Yds	Lg	No	Yds	Lg	N	lo '	Yds	Lg
Daylan Carnell	0	0	0	0	0	0	Т	1	1	1
Totals:	0	0	0	0	0	0		1	1	1
FIELD GOALS			Qtr	Ti	me	Dis	st	Ĺ	Resu	lt
Harrison Mevis			1st	09	:34	40)	-	G00	D
Harrison Mevis			2nd	05	:26	27	7	- 1	G00	D
Harrison Mevis			3rd	05	:32	29	9	- 1	G00	D
Harrison Mevis			4th	04	:15	55	5	N	IISSI	ED
KICKOFFS			No.	Ya	rds	Αv	g	TE	3	ОВ
Sean Koetting			7	45	55	65.	.0	7	Т	0
ALL-PURPOSE			Rush	Rc	v KI	R F	PR	IR	T	otal
Brady Cook			138	0	0		0	0		138
Dominic Lovett			0	13	0 0		0	0		130
Cody Schrader			87	-5	0		0	0		82
Mookie Cooper			0	45	0		0	0		45



FULL GAME	ARK	MIZ
FIRST DOWNS	22	19
Rushing	9	7
Passing	11	11
Penalty	2	1
NET YARDS RUSHING	113	226
Rushing Attempts	38	39
Average Per Rush	3.0	5.8
Rushing Touchdowns	1	2
Yards Gained Rushing	153	241
Yards Lost Rushing	40	15
NET YARDS PASSING	212	242
Completions-Attempts-Int	20-28-1	16-26-0
Average Per Attempt	7.6	9.3
Average Per Completion	10.6	15.1
Passing Touchdowns	2	1
TOTAL OFFENSE YARDS	325	468
Total offense plays	66	65
Average Gain Per Play	4.9	7.2
Fumbles: Number-Lost	3-1	0-0
Penalties: Number-Yards	2-11	10-61
PUNTS-YARDS	4-160	4-172
Average Yards Per Punt	40.0	43.0
Net Yards Per Punt	35	35.2
Inside 20	1	2
50+ Yards	0	1
Touchbacks	0	1
Fair catch	0	0
(ICKOFF-YARDS	6-390	7-455
Average Yards Per Kickoff	65.0	65.0
Net Yards Per Kickoff	40	40
Touchbacks	6	7
Fair Catch Yards	0	0
Punt returns: Number-Yards-TD	1-11-0	0-0-0
Average Per Return	11.0	0.0
Sickoff returns: Number-Yds-TD	0-0-0	0-0-0
Average Per Return	0.0	0.0
nterceptions: Number-Yds-TD	0-0-0	1-1-0
Fumble Returns: Number-Yds-TD	0-0-0	0-0-0
Miscellaneous Yards	0	0
Possession Time	28:19	31:41
1st Quarter	07:40	07:20
2nd Quarter	09:31	05:29
3rd Quarter	05:17	09:43
4th Quarter	05:51	09:09
Fhird-Down Conversions	5-12	5-14
Fourth-Down Conversions	0-0	1-1
Red-Zone Scores-Chances	3-3	5-5
Touchdowns	2-3	3-5
Field goals	1-3	2-5
Sacks By: Number-Yards	2-13	7-36
PAT Kicks	3-3	7-36 2-2
Pts Conversions	0-0	0-1
	2-2	3-4
Field Goals		



Defensive Statistics report Arkansas vs Missouri (Nov 25, 2022)

FULL GAME ARKANSAS

#	Name		Solo	Ast	Total	Sacks-Yds	TFL-Yds	FF	FR-Yds	Int-Yds	BrUp	Blks	QBH
27	Chris Paul Jr.		5	4	9	0.0-0	1.0-1	0	0-0	0-0	0	0	0
17	Hudson Clark		5	2	7	0.0-0	2.0-4	0	0-0	0-0	1	0	0
42	Drew Sanders		3	4	7	1.0-6	1.0-6	0	0-0	0-0	2	0	0
15	Simeon Blair		5	1	6	0.0-0	0.0-0	0	0-0	0-0	0	0	0
24	Quincey McAdoo		4	1	5	0.0-0	0.0-0	0	0-0	0-0	1	0	0
7	Latavious Brini		4	0	4	0.0-0	1.0-2	0	0-0	0-0	0	0	0
50	Eric Gregory		3	0	3	0.0-0	0.0-0	0	0-0	0-0	0	0	0
8	Jayden Johnson		2	1	3	0.0-0	0.0-0	0	0-0	0-0	0	0	0
3	Dwight McGlothern		2	0	2	0.0-0	0.0-0	0	0-0	0-0	2	0	0
14	Jordan Domineck		2	0	2	0.0-0	0.0-0	0	0-0	0-0	0	0	0
4	Malik Chavis		2	0	2	0.0-0	0.0-0	0	0-0	0-0	0	0	0
5	Cameron Ball		1	1	2	0.0-0	0.0-0	0	0-0	0-0	0	0	0
23	Dorian Gerald		1	0	1	0.0-0	0.0-0	0	0-0	0-0	0	0	0
58	Jashaud Stewart		1	0	1	1.0-7	1.0-7	0	0-0	0-0	0	0	0
56	Zach Williams		1	0	1	0.0-0	0.0-0	0	0-0	0-0	0	0	0
33	Isaiah Nichols		0	1	1	0.0-0	0.0-0	0	0-0	0-0	0	0	0
99	Terry Hampton		0	1	1	0.0-0	0.0-0	0	0-0	0-0	0	0	0
	T	otals	41	16	57	2.0-13	6.0-20	0	0-0	0-0	6	0	0

#	Name		Solo	Ast	Total	Sacks-Yds	TFL-Yds	FF	FR-Yds	Int-Yds	BrUp	Blks	QBH
8	Ty'Ron Hopper		9	2	11	0.0-0	2.0-4	0	0-0	0-0	0	0	0
1	Jaylon Carlies		6	2	8	0.0-0	0.0-0	0	0-0	0-0	1	0	0
6	Darius Robinson		4	1	5	1.0-3	1.0-3	0	0-0	0-0	0	0	0
33	Chad Bailey		3	2	5	0.0-0	0.0-0	0	0-0	0-0	0	0	0
9	Isaiah McGuire		3	2	5	2.0-15	2.0-15	0	0-0	0-0	0	0	0
7	DJ Coleman		2	2	4	0.0-0	0.0-0	- 1	0-0	0-0	0	0	0
3	Martez Manuel		2	2	4	2.0-7	2.0-7	0	0-0	0-0	0	0	0
2	Ennis Rakestraw Jr.		3	0	3	0.0-0	0.0-0	0	0-0	0-0	1	0	0
92	Kristian Williams		3	0	3	1.0-8	2.0-9	0	0-0	0-0	0	0	0
13	Daylan Carnell		2	- 1	3	0.0-0	0.0-0	0	0-0	1-1	0	0	0
14	Kris Abrams-Draine		2	0	2	0.0-0	0.0-0	0	0-0	0-0	0	0	0
99	Realus George Jr.		0	2	2	0.0-0	0.0-0	0	0-0	0-0	0	0	0
18	Trajan Jeffcoat		1	0	1	0.0-0	0.0-0	0	0-0	0-0	0	0	0
4	Jalani Williams		1	0	1	0.0-0	0.0-0	0	0-0	0-0	0	0	0
15	Johnny Walker		1	0	1	1.0-3	1.0-3	0	0-0	0-0	0	0	0
0	Jayden Jernigan		1	0	1	0.0-0	0.0-0	0	0-0	0-0	0	0	0
19	Dreyden Norwood		1	0	1	0.0-0	0.0-0	0	1-0	0-0	0	0	0
10	Mekhi Miller		0	0	0	0.0-0	0.0-0	0	0-0	0-0	0	1	0
_		Totals	44	16	60	7.0-36	10.0-41	1	1-0	1-1	2	1	0

IN DEPTH CHART: OFFENSE

	IN DEPTH CHARL OFFENSE				
WR	2 Andrew Amrstrong 6-4, 201, R-Sr. 103 yards at Florida - first ARK WR to post 100+ yards this season Transfer from D2 Texas A&M Commerce, played 2 seasons (20 games/13 starts) Jumped onto scene with 62 catches for 1,020 yards and 13 scores in 2022.	2023 2022 TAMC 2021 TAMC Totals	REC 52 62 15 129	YDS 724 1020 297 2041	TD 4 13 3 20
	88 Davion Dozier 6-4, 205, Fr. First career catch was a TD vs. WCU A 4-star prospect according to Rivals and On3 Rated the No. 22 player in Alabama and the No. 43 wide receiver in the country by Rivals.	2023 Totals	REC 1	YDS 14 14	TD 1
WR	4 Isaac TeSiaa 6-4, 216, Sr. Second TD of season vs. AUB Transfer from D2 Hillsdale College in Michigan Named 2022 GMAC Offensive POY Named to Bruce Feldman's Freaks List during preseason (10-5 broad jump, 38" vertical) Pronounced teh-SLAW.	2023 2022 HIL 2021 HIL 2020 HIL Totals	REC 32 68 45 5 150	YDS 317 1325 698 93 2433	TD 2 13 6 0 21
	16 Isaiah Sategna 5-11, 180, R-Fr. First career start at FLA First TD reception at ALA Scored first career TD on 88-yd punt return vs. BYU Consensus four-star prospect by 247Sports, Rivals, ESPN Named 2021-22 Gatorade Arkansas Boys Track & Field Athlete of Year.	2023 2022 Totals	14 2 16	YDS 127 12 139	TD 2 0 2
LT	72 Andrew Chamblee 6-6, 304, R-Fr. Earned first career start vs. Western Carolina Former 4-star prospect Rated No. 2 player in Arkansas High school teammates with ARK DL Nico Davillier at Maumelle (Ark.) HS.	2023 Totals	GP 11 11		GS 8 8 GS
	-OR- 51 Devon Manuel 6-9, 310, R-So. Started at LT vs. AUB, FIU Saw his most action of the season at LT at LSU (54 snaps) Played in 1 game last season, seeing action in win at Auburn Consensus 3-star recruit out of Sunset, La., where he also played basketball.	2023 2022 Totals	8 1 9	:	3 0 3 6s
LG 💮	62 Brady Latham 6-5, 312, R-Sr. 46 career starts leads team Started at RT at Ole Miss Voted a team captain 36 straight starts snapped vs. WCU Preseason 2nd team All-SEC (Coaches, Media) Earned 3rd team All-SEC from PFF last season Pronounced lay-them.	2023 2022 2021 2020 2019 Totals	10 13 13 10 3 49		10 13 13 10 0 46
	67 Josh Street 6-6, 311, R-So. Former walk-on from Bentonville, Ark. earned scholarship this preseason Played in all 13 games last season, primarily on special teams Can also play center.	2023 2022 Totals	GP 10 13 22		GS 0 0 0
C	55 Beaux Limmer 6-5, 307, R-Sr. Team-best 35 straight starts (23 at RG) Preseason 3rd Team All-American (Athlon, Phil Steele), Preseason 1st Team All-SEC (Athlon), 2nd Team (Coaches, Phil Steele) Earned 3rd Team AA from PFF in 2022, 2nd team All-SEC (AP, PFF).	2023 2022 2021 2020 2019 Totals	GP 11 13 13 6 4 47		GS 11 13 11 5 0 40
	56 Amaury Wiggins 6-3, 310, R-So. Transfer from Coffeyville CC, where he played in four games last year at center Earned first-team honors in the Kansas Jayhawk Community College Conference Can also play guard.	2023 2022 COF Totals	GP 2 4 6		GS 0 0 0
RG	78 Joshua Braun 6-6, 348, R-Jr. Started at LG in opener Transfer from Florida, where he played in 26 games Saw time at both guard spots for Gators Originally committed to play at Georgia when Coach Pittman was OL coach at UGA Married to Azucena.	2023 2022 FLA 2021 FLA 2020 FLA Totals	GP 11 2 13 11 37		GS 11 0 7 0 18
	53 Ty'Kieast Crawford 6-5, 326, Sr. Started at RT vs. AUB, FIU Earned start in opener vs. WCU Started his first game at ARK vs. LSU Played 2020 season at Charlotte, playing in 6 games and starting 3 Originally committed to Arkansas out of high school.	2023 2022 2021 2020 Totals	GP 8 12 13 6 39		GS 3 2 0 3 8
RT A	75 Patrick Kutas 6-5, 313, So. Started at C at Ole Miss Earned first career start vs. WCU Played in 13 games as a true freshman, primarily on special teams 4-star recruit out of Christian Brothers HS in Memphis, Tenn. playing both offensive line and defensive line.	2023 2022 Totals	GP 9 13 22	9	GS 9 0 9
	76 E'Marion Harris 6-7, 292, R-Fr. Played in 2 games during his freshman season, including the majority of the Liberty Bowl win over Kansas Son of former Razorback Elliott Harris Pronounced eh-Marion.	2023 2022 Totals	GP 6 2 7		GS 0 0 0
QB	1 KJ Jefferson 6-3, 247, R-Sr. School record holder in TD responsibility (88), TD passes (67), total yards (9,770), passing yards (7,909) and completions (624) Preseason 1st team All-SEC (Athlon), 2nd team All-SEC (Coaches, Media, Phil Steele).	2023 2022 2021 2020 2019 Totals	C-A-I 173-266-8 204-300-5 198-294-4 20-41-0 14-31-1 609-932-18	YDS 1918 2636 2676 295 197 7722	16 24 21 3 0 64
	6 Jacolby Criswell 6-1, 230, R-Jr. Transfer from North Carolina, where he played three seasons as the Tar Heels' back-up OB Arkansas native is from Morrilton, Ark., where he was a 4-star prospect and No. 2 player in Arkansas Arkansas Gatorade POY in 2019.	2023 2022 UNC 2021 UNC 2020 UNC Totals	C-A-I 5-7-0 2-6-0 13-21-1 3-4-1 23-38-2	YDS 47 9 179 16 251	7D 2 0 1 0 3
RB	5 Raheim Sanders 6-2, 242, Jr. First 100-yd game this season at UF Voted a team captain Only returning player in the nation with 1400+ yards rushing/250+ yards receiving First Razorback to rush for 1400+ yards and return to school since Darren McFadden.	2023 2022 2021 Totals	ATT 62 222 114 398	YDS 209 1443 578 2230	TD 2 10 5 17
	O AJ Green 5-11, 205, JrOR- 7 Rashod Dubinion 5-10, 216, So. Green 4 starts this season Recorded his first career 2 score game vs. BYU Earned first career start vs. Kent St Dubinion first start of season at ALA Capped freshman year Offensive MVP honors Liberty Bowl with 112 yards, 2 TDs.	Green 2023 2022 2021 Totals	ATT 63 87 47 197	YDS 312 414 227 951	TD 2 3 1 6
TE	89 Nathan Bax 6-4, 252, R-Sr. Back-to-back starts vs. AUB, FIU First 2 catches this season vs. AUB Played in 9 games with 2 start this season First career catch vs. TAMU in 2022 Initially walked on at Arkansas after starting career at Illinois State in 2018.	2023 2022 2021 2020 Totals	REC 3 3 0 0 6	YDS 26 16 0 0 42	TD 0 0 0 0
	30 Var'keyes Gumms 6-3, 242, R-SoOR- 44 Francis Sherman 6-3, 247, Sr. Gumms transferred from North Texas, where he played in 17 games and was 2nd Team Freshman All-American Sherman caught first pass of season vs. AUB Transfer from Louisville where he played three seasons.	Gumms 2023 2022 Totals	REC 2 34 36	YDS 27 458 485	TD 0 5 5
WR 🔯	17 Tyrone Broden 6-7, 195, R-Sr. Game-winning TD at Florida in OT Transfer from BGSU, where he played in 32 games (21 starts) over 4 seasons Arrived in ARK in time to participate in spring drills Detroit native was a 3-star prospect from W. Bloomfield HS.	2023 2022 BG 2021 BG 2020 BG 2019 BG Totals	REC 15 32 36 6 0 89	YDS 109 506 596 97 0 1308	TD 3 7 5 0 0
	-OR- 13 Jaedon Wilson 6-3, 179, R-So. Scored first TD of the season with first career TD, 65-yd catch vs. WCU Caught 3 passes for 49 yards last season in 8 games Snagged a 2-point conversion pass in Liberty Bowl win Former 3-star recruit out of DeSoto HS (Texas).	2023 2022 2021 Totals	REC 15 3 0 18	YDS 199 49 0 248	TD 2 0 0 2 2

IN DEPTH CHART: DEFENSE

2023 2022 2021 LSU	U-A-T 22-20-42 9-14-23 0-0-0	TFL 13.5 3.5 0.0	6.5 3.0 0.0
Totals 2023 2022 PIT 2021 PIT 2020 PIT 2019 PIT	31-34-65 U-A-T 4-6-10 11-8-19 17-9-26 8-5-13 8-6-14 49-35-84	17.0 TFL 2.0 5.5 6.5 7.0 4.0	9.5 SACK 2.0 2.5 5.5 4.0 2.0
Totals 2023 2022 2021	U-A-T 5-22-27 9-22-31 0-1-1	25.0 TFL 1.5 2.5 0.0	0.5 1.0 0.0
Totals 2023 2022 2021 2020	14-45-59 U-A-T 5-19-24 DNP - Injured 6-18-24 4-7-11	4.0 TFL 2.5 3.0 0.0	1.5 SACK 1.5 1.0 0.0
Totals 2023 2022 2021 2020 2019 Totals	15-44-59 U-A-T 8-8-16 8-11-19 7-20-27 12-15-27 1-3-4 36-57-93	5.5 TFL 2.5 4.0 4.0 3.0 0.0 13.5	2.5 SACK 1.0 2.0 1.0 2.5 0.0 6.5
2023 2022 LT 2021 LT 2020 LT 2019 LT Totals	U-A-T 6-8-14 18-6-24 11-15-25 8-15-23 0-0-0 43-44-87	TFL 3.5 4.0 4.0 1.5 0.0 13.5	SACK 2.5 2.0 1.0 0.5 0.0 6.0
2023 2022 MIZ 2021 MIZ 2020 MIZ 2019 MIZ Totals	U-A-T 7-9-16 14-7-21 23-11-34 18-52-23 DNP - redshirt 68-33-101	TFL 8.5 2.5 10.0 6.0	SACK 4.0 1.0 3.5 6.0
2023 2022 2021 2020 2019 Totals	U-A-T 2-7-9 11-23-34 7-16-23 9-13-22 6-6-12 35-65-100	TFL 0.0 6.5 5.5 1.5 0.0	SACK 0.0 4.5 2.5 1.0 0.0 8.0
2023 2022 2021 Totals	U-A-T 25-42-67 38-24-62 0-1-1 63-67-130	TFL 5.5 8.0 0.5 14.0	2.0 4.0 0.0 6.0
Spence	U-A-T	TFL	SACK
2023 Totals	7-9-16 7-9-16	1.5 1.5	0.0
2023 2022 CIN 2021 CIN 2020 CIN Totals	U-A-T 38-49-87 25-45-70 9-14-23 0-2-2 72-110-182	TFL 6.5 6.5 0.5 0.0 13.5	3.5 2.0 0.5 0.0 6.0
2023 2022 Totals	U-A-T 7-17-24 8-4-12 15-21-36	TFL 1.0 0.5 1.5	1.0 0.0 1.0
2023 2022 BAY 2021 BAY Totals	U-A-T 19-8-27 12-4-16 3-1-4 34-13-47	4.0 1.5 0.5 6.0	INT 1 0 0 1
2023 2022 2021 LSU 2020 LSU Totals	U-A-T 16-0-16 43-9-52 26-6-32 8-1-9 93-16-109	3.0 1.0 2.0 0.0 3.0	3 4 1 0 8
2023 2022 BAY 2021 BAY 2020 BAY 2019 BUT Totals	U-A-T 33-22-55 41-39-80 29-4-33 2-1-3 52-18-70 157-84-241	TFL 0.5 10.0 2.0 0.0 3.0 15.5	INT 3 1 3 0 3 10
2023 2022 2021 2020 2019 Totals	U-A-T 2-3-5 7-8-15 8-6-14 1-0-1 1-1-2 19-18-37	TFL 1.0 0.0 0.0 0.0 0.0 0.0 1.0	INT 0 0 1 0 0 1
2023 2022 2021 Totals	U-A-T 26-29-55 18-17-35 9-15-24 53-61-114	TFL 1.5 2.5 2.0 6.0	INT 1 0 0 1
2023 Totals	U-A-T 9-6-15 9-6-15	TFL 0.0 0.0	INT 0 0
2023 Totals	U-A-T 11-9-20 11-9-20	TFL 0.0 0.0	INT 1 1
2023 Totals	U-A-T 9-5-14 9-5-14	TFL 0.5 0.5	INT 0 0
2023 2022	U-A-T 26-20-46 33-34-67 9-13-22 32-15-47	3.5 4.0 1.0 1.0	INT 1 1 0 3 5
2021 2020 Totals	100-82-182	9.5	

40 Landon Jackson | 6-7, 281, Jr.

SEC DL of the Week (Wk 7) ... Set career-bests with 11 tackles, 3.5 TFLs and 3.5 sacks at ALA ... 3.5 sacks at ALA, most by a Razorback since Trey Flowers in 2014 ... Transfer from LSU, played in 5 games as a true freshman in 2021.

6 John Morgan III ||| 6-2, 270, R-Sr.

Transfer from Pitt, where he played in 53 games (8 starts) over 5 seasons for the Panthers ... Practiced with the Hogs during spring drills after transferring ... His 14.0 career sacks are most on ARK roster.

5 Cam Ball ||| 6-5, 319, R-So.

First start of season vs. TAMU ... Career-best 6 tackles at LSU ... Saw action in all 13 games during redshirt freshman season, making 31 stops, 2.5 TFLs ... Earned start in Liberty Bowl win, recording first career sack.

9 Taurean Carter | 6-3, 303, R-Sr.

Logged his 2nd career sack in opener ... Missed the 2022 season while recovering from knee surgery, injured knee during 2022 spring game ... Appeared in all 13 games in 2021 with 24 tackles ... Pronounced tour-ee-an.

50 Eric Gregory ||| 6-4, 318, R-Sr.

Played in all 13 games with a career-high 10 starts in 2022, making 19 tackles and matching his career-high with 4.0 TFLs ... Has played in every game each of last 2 years (26) ... Has played both DT and DE in his career.

93 Keivie Rose ||| 6-3, 303, R-Sr.

First start as a Razorback at ALA ... Transfer from Louisiana Tech ... Played 4 seasons for the Bulldogs, appearing in 35 games ... Did not participate in spring practices at Arkansas, arriving in the summer ... Pronounced KEE-vee.

7 Trajan Jeffcoat ||| 6-4, 281, *R-Sr.

Matched career-best 3.0 TFL at OM ... SEC DL of the Week (Wk 2) ... Voted a team captain ... Transfer from MIZ (48 games/30 starts) ... Earned 1st Team All-SEC honors (AP, Coaches) in 2020 ... Preseason 4th team All-SEC (Phil Steele).

56 Zach Williams | 6-4, 250, *Sr.

Made a career-best 34 tackles last season to go with career-bests in TFLs (6.5) and sacks (4.5) ... Son of former Arkansas linebacker Rickey Williams (1984-87) ... 1 of 7 Hogs to broad jump 10+ feet this offseason.

27 Chris Paul Jr. | 6-1, 233, R-So.

Made 62 tackles with 8.0 TFLs in 13 games as a redshirt freshman ... Earned 2nd team Freshman All-America status (The Athletic, PFN) and Freshman All-SEC ... Saw action in four games as a true freshman in 2021, making one tackle .

3 Antonio Grier ||| 6-1, 230, *R-Sr. -OR- 22 Brad Spence ||| 6-2, 237, Fr.

Grier played in 48 games (27 starts) over 5 seasons at USF ... Pick-6 on his first snap at ARK ... Spence logged team's first pick-6 of the season - first since 2020 - vs. WCU returning it 85 yards ... 3-star recruit from Klein Forest HS (Texas).

28 Jaheim Thomas ||| 6-4, 240, R-Jr.

87 tackles rank 5th in SEC ... Led team in tackles 5 times this season ... 5 games of 10+ tackles ... 3 straight games 10+ tackles, first ARK player since 2021 (Pool) ... Transfer from CIN (29 games/1 start).

36 Jordan Crook | 6-0, 220, So.

First career sack vs. FIU ... Played in all 13 games as a true freshman ... Made 12 stops in first campaign, including 7 in Liberty Bowl win over Kansas ... No. 9 player in Dallas Metro according to Dallas Morning News.

1 Lorando Johnson | 6-0, 193, R-Jr.

Starts at NB and CB this year ... First career INT vs. TAMU returned for TD ... Transfer from Baylor, where he played in 19 games (13 starts) in 2 seasons ... Former 4-star prospect out of Lancaster HS (Texas) ... Nickname is Snaxx.

-OR- 2 Dwight McGlothern || 6-2, 188, Sr.

4 forced turnovers (3 INT, FF) ... 1st team preseason All-SEC (Coaches, Athlon) ... Forced 6 turnovers (4 INTs, 2 FFs). career-best 52 tackles in 2022 ... Transfer from LSU (17 games/6 starts in 2 seasons).

13 Alfahiym Walcott ||| 6-2, 210, *Sr.

2 INTs vs. FIU, including pick-6 ... Transfer from Baylor, where he was 2nd Team Big 12 performer for the Bears in 2022, making a career-best 80 tackles ... Began his career at Butler CC, playing 1 season (70 tackles and 3 INTs in 13 games).

4 Malik Chavis ||| 6-2, 194, R-Sr.

First start of season at ALA ... First career sack at OM ... Started 6 games, played in 12 as a junior in 2022, primarily at safety ... Intercepted first career pass in first career start vs. UAPB in 2021 ... Pronounced chav-is (rhymes with have).

8 Jayden Johnson | 6-2, 206, Jr.

Career-best 11 tackles at Ole Miss ... Made 7 starts and played in 12 games as a sophomore in 2022, making a career-best 35 stops ... Three-star prospect out of Cedartown, Ga. ... Played QB, WR, RB, CB and safety in high school.

18 TJ Metcalf III 6-1, 206, Fr.

Recovered a fumble in win over WCU ... 4-start recruit out of Pinson Valley HS (Alabama), where he was ranked the No. 33 safety in the nation and 23rd best prospect in Alabama.

11 Jaylon Braxton | 6-0, 185, Fr.

Missed FIU game ... First career INT vs. AUB ... Scored first TD (FR) at FLA ... Highest rated recruit in ARK class according to 247Sports ... No. 141 in Top247 rankings and No. 217 in ESPN 300, No. 8 CB nationally and No. 9 player in Texas.

15 Jaheim Singletary | 6-2, 187, R-Fr.

Former 5-star recruit transferred from Georgia following spring practice ... Played in 3 games at UGA during freshman season to preserve redshirt ... No. 3 CB and No. 5 prospect in Florida according to ESPN.

17 Hudson Clark | 6-2, 188, R-Sr.

Starts at safety and NB this year ... 1st Team All-SEC honors (USA Today) in 2022 with career marks in games (13), starts (10) and tackles (67) ... Former walk-on burst onto scene in 2020 with 3 INTs vs. Ole Miss ... Both parents are U of A grads.

18 TJ Metcalf III 6-1, 206, Fr.

Recovered a fumble in win over WCU ... 4-start recruit out of Pinson Valley HS (Alabama), where he was ranked the No. 33 safety in the nation and 23rd best prospect in Alabama.











































RAZORBACK TRENDS

	2023	Stroak	Pittman
Overall	4-7	W1	23-24
At Home	3-3	W1	15-10
On the Road	1-3	W1	5-12
Neutral	0-1	L1	3-2
September	2-3	L3	9-5
October	0-3	L3	5-10
November	2-1	W1	7-7
December/January	0-0	W2	2-2
vs. SEC	1-6	L1	11-22
vs. Non-Conference	3-1	W1	12-2
vs. Ranked Opponents	0-3	L3	5-16
Record in Games	1-5	W1	5-14
Decided by 7 pts or less Decided by 3 pts or less	1-2	W1	4-10
During the day	3-4	L1	16-17
At night	1-3	W1	7-7
December When Consider			
Record When Scoring Less than 21 points	0-3	L6	2-9
21+ points	4-4	W2	21-15
30+ points	3-2	W2	15-7
40+ points	2-0	W8	10-2
50+ points	1-0	W3	3-1
Dogard When Allowing			
Record When Allowing Less than 14 points	2-1	L1	8-2
Less than 21 points	3-0	W3	12-1
21+ points	1-6	L1	11-22
•			
Record When	2.6	wo	10 11
Scoring first Opponents score first	3-6 1-1	W2 L1	18-11 5-13
Leading after the 1Q	2-2	L2	16-7
Trailing after the 1Q	1-4	W1	4-15
Tied after the 1Q	1-1	W1	3-2
Leading at halftime	3-2	W1	17-6
Trailing at halftime	0-5	L9	5-18
Tied at halftime Leading after the 3Q	1-0 3-0	W1 W17	1-0 20-2
Trailing after the 3Q	1-6	L1	2-20
Tied after the 3Q	0-1	L2	1-2
In overtime games	1-0	W3	3-0
December With			
Record With Less than 400 yards total offense	2-5	L5	7-11
400+ yards total offense	2-2	W2	16-13
500+ vards total offense	1-0	W7	8-2
600+ yards total offense	0-0	W2	3-1
Less than 100 yards rushing	0-2	L4	1-5
100+ yards rushing 200+ yards rushing	3-5 2-0	W1 W6	22-19 15-7
300+ yards rushing	1-0	W4	5-1
Less than 200 yards passing	2-4	W1	9-9
200+ yards passing	2-3	W1	14-15
300+ yards passing	0-0	W2	3-4
400+ yards passing	0-0	L2	0-0
A 300-yard passer A 100-yard rusher	0-0 2-0	W2 W6	3-4 12-7
A 100-yal u l'usilei	2-0	WO	12-1
Record When Allowing			
Less than 200 total yards	0-0	W6	0-0
			23-24
	4-7	W1	
300+ total yards	2-5	W1	
300+ total yards 400+ total yards	2-5 0-4	W1 L4	10-16
300+ total yards 400+ total yards Less than 100 rush yards	2-5 0-4 3-1	W1 L4 W1	10-16 9-2
300+ total yards 400+ total yards Less than 100 rush yards 100+ rush yards	2-5 0-4	W1 L4	10-16 9-2 14-22
300+ total yards 400+ total yards Less than 100 rush yards 100+ rush yards 200+ rush yards Less than 200 pass yards	2-5 0-4 3-1 1-6 0-2 1-3	W1 L4 W1 L1 L3 L3	10-16 9-2 14-22 3-10 8-7
300+ total yards 400+ total yards Less than 100 rush yards 100+ rush yards 200+ rush yards Less than 200 pass yards 200+ pass yards	2-5 0-4 3-1 1-6 0-2 1-3 3-4	W1 L4 W1 L1 L3 L3	10-16 9-2 14-22 3-10 8-7 15-17
300+ total yards 400+ total yards Less than 100 rush yards 100+ rush yards 200+ rush yards Less than 200 pass yards 200+ pass yards 300+ pass yards	2-5 0-4 3-1 1-6 0-2 1-3 3-4 0-1	W1 L4 W1 L1 L3 L3 W2	10-16 9-2 14-22 3-10 8-7 15-17 7-5
300+ total yards 400+ total yards Less than 100 rush yards 100+ rush yards 200+ rush yards Less than 200 pass yards 200+ pass yards 300+ pass yards 400+ pass yards	2-5 0-4 3-1 1-6 0-2 1-3 3-4 0-1 0-0	W1 L4 W1 L1 L3 L3 W2 L1 W1	10-16 9-2 14-22 3-10 8-7 15-17 7-5 2-2
300+ total yards 400+ total yards Less than 100 rush yards 100+ rush yards 200+ rush yards Less than 200 pass yards 200+ pass yards 300+ pass yards 400+ pass yards 400+ pass yards	2-5 0-4 3-1 1-6 0-2 1-3 3-4 0-1 0-0 0-1	W1 L4 W1 L1 L3 L3 W2 L1 W1	10-16 9-2 14-22 3-10 8-7 15-17 7-5 2-2 7-5
300+ total yards 400+ total yards Less than 100 rush yards 100+ rush yards 200+ rush yards Less than 200 pass yards 200+ pass yards 300+ pass yards 400+ pass yards 400+ pass yards	2-5 0-4 3-1 1-6 0-2 1-3 3-4 0-1 0-0	W1 L4 W1 L1 L3 L3 W2 L1 W1	10-16 9-2 14-22 3-10 8-7 15-17 7-5 2-2 7-5
300+ total yards 400+ total yards Less than 100 rush yards 100+ rush yards 200+ rush yards 200+ rush yards 200+ pass yards 200+ pass yards 300+ pass yards 400+ pass yards 400+ pass yards A 300-yard passer A 100-yard rusher Record When Having	2-5 0-4 3-1 1-6 0-2 1-3 3-4 0-1 0-0 0-1	W1 L4 W1 L1 L3 L3 W2 L1 W1 L1	10-16 9-2 14-22 3-10 8-7 15-17 7-5 2-2 7-5 4-10
300+ total yards 400+ total yards Less than 100 rush yards 100+ rush yards 200+ rush yards 200+ rush yards Less than 200 pass yards 200+ pass yards 300+ pass yards 400+ pass yards A 300-yard passer A 100-yard rusher Record When Having No turnovers	2-5 0-4 3-1 1-6 0-2 1-3 3-4 0-1 0-0 0-1 0-1	W1 L4 W1 L1 L3 L3 W2 L1 W1 L1 L2	10-16 9-2 14-22 3-10 8-7 15-17 7-5 2-2 7-5 4-10
300+ total yards 400+ total yards Less than 100 rush yards 100+ rush yards 200+ rush yards 200+ rush yards Less than 200 pass yards 200+ pass yards 300+ pass yards 400+ pass yards 4 100- yard passer A 100-yard rusher Record When Having No turnovers Less than 3 turnovers	2-5 0-4 3-1 1-6 0-2 1-3 3-4 0-1 0-0 0-1 0-1	W1 L4 W1 L1 L3 L3 W2 L1 W1 L1 L2	10-16 9-2 14-22 3-10 8-7 15-17 7-5 2-2 7-5 4-10
300+ total yards 400+ total yards 400+ total yards 100+ rush yards 100+ rush yards 200+ rush yards 200+ pass yards 200+ pass yards 300+ pass yards 300+ pass yards 400+ pass yards 400+ pass yards A 300-yard passer A 100-yard rusher Record When Having No turnovers 3 or more turnovers	2-5 0-4 3-1 1-6 0-2 1-3 3-4 0-1 0-0 0-1 0-1 3-1 4-7 0-0	W1 L4 W1 L1 L3 L3 W2 L1 W1 L1 L2 W1 W1 W1 W1	10-16 9-2 14-22 3-10 8-7 15-17 7-5 2-2 7-5 4-10 10-5 22-22
300+ total yards 400+ total yards Less than 100 rush yards 100+ rush yards 200+ rush yards 200+ rush yards 200+ pass yards 200+ pass yards 300+ pass yards 300+ pass yards 400+ pass yards A 300-yard passer A 100-yard rusher Record When Having No turnovers Less than 3 turnovers 3 or more turnovers No takeaways	2-5 0-4 3-1 1-6 0-2 1-3 3-4 0-1 0-0 0-1 0-1	W1 L4 W1 L1 L3 L3 W2 L1 W1 L1 L2	10-16 9-2 14-22 3-10 8-7 15-17 7-5 2-2 7-5 4-10 10-5 22-22 1-2 3-10
300+ total yards 400+ total yards Less than 100 rush yards 100+ rush yards 200+ rush yards 200+ rush yards 200+ pass yards 300+ pass yards 300+ pass yards 400+ pass yards 400+ pass yards A 300-yard passer A 100-yard rusher Record When Having No turnovers Less than 3 turnovers No takeaways Less than 3 takeaways	2-5 0-4 3-1 1-6 0-2 1-3 3-4 0-1 0-0 0-1 0-1 3-1 4-7 0-0 0-2	W1 L4 W1 L1 L3 L3 W2 L1 W1 L1 L2 W1 L1 L2	10-16 9-2 14-22 3-10 8-7 15-17 7-5 2-2 7-5 4-10 10-5 22-22 3-10 14-23
300+ total yards 400+ total yards 400+ total yards 100+ rush yards 200+ rush yards 200+ rush yards 200+ pass yards 200+ pass yards 300+ pass yards 300+ pass yards 400+ pass yards 400+ pass yards A 300-yard passer A 100-yard rusher Record When Having No turnovers 1 or more turnovers No takeaways Less than 3 takeaways 3 or more takeaways Win turnover battle	2-5 0-4 3-1 1-6 0-2 1-3 3-4 0-1 0-0 0-1 0-1 3-1 4-7 0-0 0-2 3-6 1-1 3-1	W1 L4 W1 L1 L3 L3 W2 L1 W1 L1 L2 W1 L1 L2 W1 W1 W1 W1 W1 W1 L3 W1	10-16 9-2 14-22 3-10 8-7 15-17 7-5 2-2 7-5 4-10 10-5 22-22 1-2 3-10 14-23 9-1 15-1
200+ total yards 300+ total yards 400+ total yards Less than 100 rush yards 100+ rush yards 200+ rush yards 200+ rush yards 200+ pass yards 200+ pass yards 300+ pass yards 400+ pass yards 400+ pass yards A 100-yard rusher Record When Having No turnovers Less than 3 turnovers 3 or more turnovers No takeaways Less than 3 takeaways 3 or more takeaways Win turnover battle Lost turnover battle	2-5 0-4 3-1 1-6 0-2 1-3 3-4 0-1 0-0 0-1 0-1 3-1 4-7 0-0 0-2 3-6 1-1 3-1 1-4	W1 L4 W1 L3 L3 L3 W2 L1 W1 L1 L2 W1 L1 W2 W1 W1 W1 W1 W1 W1 W1 W1 W1	10-16 9-2 14-22 3-10 8-7 15-17 7-5- 2-2 7-5 4-10 10-5 22-22 3-10 14-23 9-1 15-1 15-1
300+ total yards 400+ total yards 400+ total yards 100+ rush yards 200+ rush yards 200+ rush yards 200+ pass yards 200+ pass yards 300+ pass yards 300+ pass yards 400+ pass yards 400+ pass yards A 300-yard passer A 100-yard rusher Record When Having No turnovers 1 or more turnovers No takeaways Less than 3 takeaways 3 or more takeaways Win turnover battle	2-5 0-4 3-1 1-6 0-2 1-3 3-4 0-1 0-0 0-1 0-1 3-1 4-7 0-0 0-2 3-6 1-1 3-1	W1 L4 W1 L1 L3 L3 W2 L1 W1 L1 L2 W1 L1 L2 W1 W1 W1 W1 W1 W1 L3 W1	16-21 10-16 9-2-2 14-22 3-10 8-7 15-17 7-5 2-2-2 7-5 4-10 10-5 22-22 3-10 14-23 9-1 15-1 5-12

RAZORBACK NOTEBOOK

HEAD HOG

- Fourth-year head coach Sam Pittman leads Arkansas in 2023 on the heels of its second straight bowl appearance.
- Pittman has led the Razorbacks to at least seven wins in two consecutive seasons (2021-22) as well as bowl eligibility in each of the last three seasons (2020-22).
- Pittman is the fourth Arkansas head coach in history to lead the Razorbacks to bowl eligibility in each of their first three seasons on the job, joining Lou Holtz (1977-79), Ken Hatfield (1984-86) and Houston Nutt (1998-2000).
- Friday's regular-season finale against Missouri marks Pittman's 48th game as the head coach at Arkansas. Of those 48 games, 41 have come against an opponent from the SEC, a Power 5 foe and/or an opponent ranked in the AP Top 25 poll.
- Arkansas has beat five ranked FBS teams under Pittman. Since his first season, 32 of Arkansas' 45 FBS foes have either been ranked or received votes in the national polls.



Sam Pittman is the fourth Arkansas head coach in history to lead the Razorbacks to bowl eligiblity in each of their first three seasons, joining Lou Holtz, Ken Hatfield and Houston Nutt.

QB1

- QB KJ Jefferson, the unquestioned leader of the Arkansas offense, is the Razorbacks' full-time starting quarterback for a third consecutive season and is set to make his 38th career start under center in the regular-season finale against Missouri.
- Arkansas has a 20-15 record, including two bowl victories, in games that Jefferson has started (35) since the 2021 season.
- Voted a captain by his Razorback teammates for the third consecutive season, Jefferson is just the second three-time team captain in school history. He follows Herbert Fishback, a three-time team captain from 1895-97 at Arkansas - the second, third and fourth years of the program's existence.
- Jefferson has led the Hogs to a bowl game in back-to-back seasons, highlighted by a nine-win season in 2021 - their most wins in a year since 2011. He led the Razorbacks to their first bowl game win since the 2016 Liberty Bowl and their first New Year's Day bowl game win since the 2000 Cotton Bowl.
- In 2022, Jefferson passed for 2,648 yards and 24 scores with just five interceptions, completing 68% of his passes and surpassing his 2021 percentage (67.3%) for the secondbest all-time single-season mark at Arkansas.
- Jefferson also totaled 640 rushing yards with nine scores, becoming the first Arkansas quarterback to rush for 500-plus yards in back-to-back seasons since QB Matt Jones (2001-04).
- As the most accomplished passer in Razorback history, Jefferson's name is all over the program's record book:
 - » Pass attempts: 960 No. 3
 - » Pass completions: 624 No. 1
 - » Passing yards: 7,909 No. 1
 - » Touchdown passes: 67 No. 1
 - » Total plays: 1,481 No. 1
 - » Total yards: 9,770 No. 1
 - » Touchdown responsibility: 88 No. 1
- Jefferson broke a pair of school records against Texas A&M (Sept. 30), setting the program's new top marks in touchdown responsibility and total offense.
- He broke QB Tyler Wilson's pass completions record (593)
- and tied QB Brandon Allen's passing touchdowns record (64) in the Hogs' first-ever win against Florida in Gainesville (Nov. 4).
- Jefferson has accounted for 88 total touchdowns 67 passing touchdowns, 21 rushing touchdowns from 2019-23, breaking QB Matt Jones' mark of 77 total touchdowns - 53 passing, 24 rushing - from 2001-04 in nine fewer games played.
- The next school record in Jefferson's sights is career pass attempts
 - » Jefferson's 960 career pass attempts are 63 shy of QB Clint Stoerner's program record of 1,023.
- Jefferson is one of only three quarterbacks in Arkansas history to throw for 7,000 or more passing yards with 60 or more passing touchdowns. Below is a list of the three Razorback quarterbacks to accomplish the feat, in order by passing yards:

Rank	Player	Passing Yards	Passing Touchdowns	Years at Arkansas
1.	KJ Jefferson	7,909	67	2019-pres.
2.	Ryan Mallett	7,493	62	2009-10
3.	Brandon Allen	7,463	64	2012-15



KJ Jefferson is one of three quarterbacks in Arkansas history to throw for 7,000 yards and 60 touchdowns in their career.

RAZORBACK NOTEBOOK

RUNNIN' RAZORBACKS

- Led by the four-headed monster of RB Raheim Sanders, QB KJ Jefferson, RB AJ Green and **RB Rashod Dubinion**, Arkansas rushing attack was one of the nation's most explosive in 2022.
- The quartet of Sanders (1,443 yards, 10 touchdowns), Jefferson (640 yards, nine touchdowns), Green (414 yards, three touchdowns) and Dubinion (293 yards, five touchdowns) accounted for 90.7% (2,788 yards) of the Razorbacks' 3,075 total rushing yards and 100% (27 touchdowns) of the Hogs' 27 total rushing touchdowns from a year ago.
- Arkansas finished the 2022 season ranked second in the SEC and seventh nationally in rushing, averaging 236.7 yards per game for a total of 3,075 rushing yards on the year.
- Arkansas totaled 200 or more rushing yards in nine of its 13 games in 2022, led by a 100-yard rusher in 10 of 13 games. Sanders recorded a team-leading seven 100-yard rushing games.
- The Hogs' nine 200-yard rushing games led the SEC and tied for third-most nationally in 2022.

ROCKET MAN

- RB Raheim "Rocket" Sanders, one of the country's top running backs, has battled through an injury-plagued 2023 season after injuring his knee in the season opener against Western Carolina.
- A preseason All-American, Sanders has missed five of the Hogs' 11 games this season: Kent State (Sept. 9), BYU (Sept. 16), LSU (Sept. 23), Alabama (Oct. 14) and Mississippi State (Oct. 21).
- Sanders started all 13 games in 2022, emerging as one of the nation's premier running backs with 1,443 yards rushing and 10 touchdowns to go with 28 receptions for 271 yards and two scores.
- Sanders proved to be versatile out of the backfield, hauling in at least one pass in 11 of 13 games.
- Sanders' 1,443 rushing yards in 2022 were the fourth-most by a Razorback all-time and ranked second in the SEC and 13th nationally. Sanders finished the season as one of just 20 players at the FBS level to average of 100 yards rushing per game, averaging 111.0 yards per game.
- His 6.50 yards per carry in 2022 were good for fifth-best in school history and represented the best yards per carry mark since RB Felix Jones set the school record (8.74 ypc) in 2007.
- Sanders has rushed for 100 yards nine times in his career, doing so seven times in 2022 and once in 2023. He hit the 100-yard mark in each of the first three games of 2022, becoming the first Arkansas rusher to run for 100 yards in each of the first three games of a season since 2013.
- Sanders' seven 100-yard games in 2022 tied for the third-most in a season in school history.
- His nine career 100-yard games put him 8th all-time at Arkansas in 30 career games.
- In 2022, Sanders was one of only two SEC rushers to eclipse the 1,000-yard mark on the ground and total double-digit rushing touchdowns. Ole Miss RB Quinshon Judkins, who finished as the SEC's leading rusher, also accomplished the feat.
- Sanders led the SEC in both total yards from scrimmage (1,714) and total yards from scrimmage per game (131.8). Nationally, he ranked ninth and 12th, respectively, in total yards from scrimmage and total yards from scrimmage per game.
- Sanders was the only SEC player and one of just six FBS players with 1,400 or more rushing yards and 250 or more receiving yards in 2022:

Player	School	Rushing Yards	Receiving Yards
RB Chase Brown	Illinois	1,643	240
RB Tyjae Spears	Tulane	1,581	256
RB Bijan Robinson	Texas	1,580	314
RB Deuce Vaughn	Kansas State	1,558	378
RB Keaton Mitchell	East Carolina	1,452	252
RB Raheim Sanders	Arkansas	1,443	271

- Sanders ran wild in the last year's win over Missouri State, totaling 167 rushing yards and a score on 22 carries (7.6 avg). He also hauled in two passes for 75 yards and a touchdown, becoming one of only two SEC players (Florida WR Percy Harvin) since 2000 to record 150+ rushing yards with a rushing score and 70+ receiving yards with a receiving score in a game.
- Sanders posted back-to-back games with 170+ yards rushing, going for 175 yards and two scores on 15 carries in win at BYU and followed up with 171 yards on 16 carries in win at Auburn. The performance at Auburn garnered him his first SEC Offensive Player of the Week award.
- Sanders became the second Arkansas player in the past 25 seasons to have 200 rushing yards and three rushing touchdowns against a ranked opponent after exploding for 232 yards fifth-most in Arkansas history - and three scores against No. 14 Ole Miss to earn his second SEC Offensive Player of the Week honor of the season. RB Darren McFadden also accomplished the feat in a 50-48 win over No. 1 LSU during the 2007 campaign.
- For his career, Sanders has totaled 2,230 rushing yards and 17 rushing touchdowns on 398 carries (5.6 ypc) over 32 games. Sanders is just 177 rushing yards shy of matching RB Madre Hill's mark of 2,407 yards and cracking the top 10 on Arkansas' career rushing yards list.



KJ Jefferson is one of only two SEC quarterbacks, along with LSU QB Jayden Daniels, to pass for 2,000 or more yards while also rush for 400 or more yards this season.



Raheim Sanders ran for a season-high 103 yards in the Razorbacks' first-ever win at Florida (Nov. 4), becoming Arkansas' first 100-yard rusher of the year with his performance.

RAZORBACKS IN THE NFL

#PR@HOGS



Pos.

DI

0L

QB

LB

WR

DB

LB

DL

0L

Hjalte Froholdt	0L
Feleipe Franks *	TE
Matt Landers ^	WR
Drew Sanders	LB
Jerry Jacobs	DB
Frank Ragnow	0L
Dan Skipper	0L
McTelvin Agim ^	DL
Montaric Brown	DB
Jeremiah Ledbetter	DL
Dalton Wagner *	0L
TJ Smith ^	DL
Hunter Henry	TE
Deatrich Wise Jr.	DL
Jonathan Marshall ^	DL

Armon Watts

Jason Peters

Brandon Allen

Dre Greenlaw

Treylon Burks

Kamren Curl

De'Jon Harris

John Ridgeway

Name

Ricky Stromberg * Jonathan Williams ^ RB * Reserve/Injured // ^ Practice Squad

NFL Team

Arizona Cardinals Atlanta Falcons Carolina Panthers **Denver Broncos Detroit Lions Detroit Lions** Detroit Lions Indianapolis Colts Jacksonville Jaguars Jacksonville Jaguars Las Vegas Raiders Minnesota Vikings **New England Patriots New England Patriots** Pittsburgh Steelers Pittsburgh Steelers Seattle Seahawks San Francisco 49ers San Francisco 49ers Tennessee Titans Washington Commanders **Washington Commanders Washington Commanders Washington Commanders Washington Commanders**



THE HOG POD WITH BO MATTINGLY

Check out the Hog Pod with Bo Mattingly for great stories and insight about Razorback football, including episodes with AD Hunter Yurachek, head coach Sam Pittman, offensive coordinator Dan Enos, co-defensive coordinator Marcus Woodson, QB KJ Jefferson and RB Raheim Sanders and many others. Find The Hog Pod anywhere you get your podcasts, or visit ArkansasRazorbacks.com/TheHogPod.

RAZORBACK NOTEBOOK

DYNAMIC DUO

- QB KJ Jefferson and RB Raheim Sanders, among the league's best at their respective positions a year ago, combined for 5,001 all-purpose yards and 45 total touchdowns in 2022.
- The duo tallied 2,083 total rushing yards while also combining for 5.5 yards per carry and 19 rushing touchdowns to form one of the country's most elite 1-2 punches.
- Sanders narrowly missed on winning the SEC rushing title as a true sophomore, finishing with 1,443 rushing yards second to only Ole Miss RB Quinshon Judkins (1,567 rushing yards). Sanders' 6.5 yards per carry tied for the league's best.
- His 10 rushing touchdowns led the Razorbacks, one ahead of Jefferson's nine rushing touchdowns.
- Jefferson, meanwhile, has been responsible for 88 touchdowns 67 passing and 21 rushing and has passed for more than 2,600 yards and rushed for more than 600 yards each season since taking over as the full-time starter in 2021.

WANTED: PASS CATCHERS

- Arkansas is tasked with replacing five of the team's top six pass catchers from last season. WR Jadon Haselwood led the Razorbacks in receptions with 59, while WR Matt Landers led the squad in both receiving yards (901) and touchdowns (8).
- In total, the Hogs will need to replace 2,399 yards (78.6%), 167 receptions (72.3%) and 21 receiving touchdowns (80.8%).
- RB Raheim Sanders returns as the Razorbacks' leading receiver after posting 28 catches for 271 receiving yards with a pair of touchdowns in 2022. Sanders, who caught at least one pass in 11 of Arkansas' 13 games last season, has tallied 49 receptions for 455 yards and three touchdowns over 32 career games as a Hog.
- TE Ty Washington caught his first career pass in last season's Liberty Bowl victory over Kansas for a 17-yard touchdown. He had a career day against Ole Miss (Oct. 7), finishing with seven receptions for a team-high 90 yards and two touchdowns.
- Arkansas' top-five returning pass catchers, led by Sanders, are listed below in order of career receptions:

Rank	Player	Receptions	Receiving Yards	Receiving Touchdowns
1.	RB Raheim Sanders	49	455	3
2.	RB Rashod Dubinion	26	193	2
3.	RB AJ Green	18	173	2
	WR Jaedon Wilson	18	248	2
5.	WR Isaiah Sategna	16	139	2

- In addition to the returners, transfers WR Andrew Armstrong (Texas A&M-Commerce), WR Tyrone Broden (Bowling Green) and WR Isaac TeSlaa (Hillsdale College) have provided veteran experience to the Hogs' wideout room.
- The Razorbacks' trio of wide receiver transfers, who have combined for 368 career receptions for 5,782 receiving yards and 56 receiving touchdowns, are listed below in order of career receptions:

Rank	Player	Receptions	Receiving Yards	Receiving Touchdowns
1.	WR Isaac TeSlaa (Hillsdale)	150	2,433	21
2.	WR Andrew Armstrong (TAMUC)	129	2,041	20
3.	WR Tyrone Broden (Bowling Green)	89	1,308	15

HE HASZ HANDS

- TE Luke Hasz emerged as a important piece of Arkansas offense before an injury against Texas A&M (Sept. 30).
- Through the Razorbacks' first five games of the season, Hasz ranked second on the team in receptions (16), receiving yards (253), receiving yards per game (50.6) and receiving touchdowns (3) before going down with an injury.
- At the time of his injury, Hasz also ranked second on the Razorbacks in yards per catch (15.8).
- Hasz ranked first among all freshmen tight ends in receiving yards and ranked seventh among all FBS tight ends in receiving yards at the time of his injury.
- Hasz ranked second among all SEC tight ends in receiving yards behind only Georgia TE Brock Bowers (413 yards).
- Hasz ranked second among all SEC freshmen in receiving yards behind only Vanderbilt WR London Humphreys (299 yards) at the time of his injury.
- Hasz caught a team-leading six passes for a team-high 116 yards and two touchdowns at LSU (Sept. 23), becoming the first Arkansas freshman with multiple receiving touchdowns in a game since TE Hunter Henry did so at LSU in 2013.
- Hasz was also the first Razorback freshman to log 100 or more receiving yards with two or more touchdowns in a game since RB Jonathan Williams did so against Kentucky in 2012.



since 2012 to log 100+ receiving yards with multiple touchdowns in a game.

RAZORBACK NOTEBOOK

O-LINE BY THE NUMBERS

- Arkansas offensive line coach Cody Kennedy is replacing multiple starters for the first time in his tenure at Arkansas following the departures of multiple-year starters OL Ricky Stromberg at center and OL Dalton Wagner at right tackle. Stromberg started 44 games in his career, including the final 25, and Wagner started 40 total games across five seasons as a Hog.
- In 2022, the Razorback offensive line helped pave the way for one of the most dynamic offenses in school history, gaining 6,128 total yards second-most in school history and rushing for 3,077 yards - 10th-most in school history. The offensive line allowed RB Raheim Sanders to rush for 1,443 yards - fourth-most in program history and the most since 2015.
- The Hogs return only three players that all started games on the offensive line during the 2022 season: **OL Brady Latham** (team-high 46 career starts), **OL Beaux Limmer** (40 career starts with a team-leading 35 consecutive starts) and **OL Ty'Kieast Crawford** (8 career starts).
- A list of Arkansas' returning offensive linemen is below in order by career games played:

Player	Career Games Played	Career Starts (Consecutive Starts)
OL Brady Latham	47	46 (10)
OL Beaux Limmer	48	40 (35)
OL Ty'Kieast Crawford	37	8 (2)
Total	132	94

- Last season, Limmer produced a stellar campaign as the team's starting right guard in the first 12 games before getting the nod at center in the AutoZone Liberty Bowl victory over Kansas (Dec. 28). The Tyler, Texas, native, who earned third-team All-America honors from Pro Football Focus, second-team All-SEC recognition from the Associated Press and PFF and fourth-team All-SEC praise from Phil Steele, has started 30 straight games - the longest streak of consecutive starts on the team - with 35 total starts in his career.
- During the summer, Limmer became a viral sensation after a video of him squatting 700 pounds made the rounds on Twitter. As of Aug. 27, 2023, the video has garnered more than 300,000 impressions and was shared by Bleacher Report and Barstool Sports.
- Latham started all 13 games for the second straight season to run his consecutive starts to a then team-longest 36 games, starting all 13 games at left guard. The Jenks, Okla., native earned third-team All-SEC honors from Pro Football Focus after committing only two penalties and allowing only two sacks all season long.
- Arkansas will also have plenty of options with the additions of transfer OL Joshua Braun (Florida) as well as the continued emergence of a talented trio of young studs in redshirt freshman OL Andrew Chamblee, redshirt freshman OL E'Marion Harris, sophomore OL Patrick Kutas and redshirt sophomore OL Devon Manuel.
- A transfer from Florida, Braun started in seven of the 13 games he appeared in at left and right guard during the 2021 season, helping the Gator offense stay in the top 16 in total offense all year. The Live Oak, Fla., native was a key piece of an offensive line that only allowed 14 sacks/1.08 per game, tied for the seventh lowest in FBS and second in the SEC.
- Braun blocked for Florida's 717 total yards of offense against Samford (Nov. 13), which ranked second all-time in program history and third-most by a team that season. He anchored a line that led Florida to rank No. 23 nationally in rushing yards per game (208.7) that season as the Gators averaged 5.5 yards per carry to rank first in the SEC and fourth in the country.

ACTION JACKSON

- DL Landon Jackson has solidified himself as the Razorbacks' most dominant pass rusher this season, leading the team in tackles for loss (13.5) and sacks (6.5) through 11 games.
- Jackson, who began his career at LSU, set career-highs in tackles (11), tackles for loss (3.5) and sacks (3.5) at Alabama (Oct. 14), recording his first career double-digit tackling performance in the breakout performance.
- Jackson's 3.5 sacks were the most by an Arkansas defender since Trey Flowers had 3.5 against Auburn in 2012. Jackson was also the first Arkansas defender with three sacks in a game since Chris Smith had three against Southern Miss in 2013.
- Jackson's 3.5 sacks were the most sacks by a Razorback defender against Alabama since 2006.
- In 2022, Jackson played in all 13 games with seven starts and finished the campaign with 23 total tackles, 3.5 tackles for loss and one forced fumble. Jackson's three sacks ranked fifth on the team.
- With Jackson's help, Arkansas set a single-season program record for sacks in 2022 with 42 the most since logging 40 sacks as a team in 1998. The Razorbacks ranked first in the SEC and tied for seventh nationally in sacks in 2022.

NO-FLY ZONE

- Since the start of 2020 (Sam Pittman's first year), the Hogs have totaled 47 interceptions in 47 games. Arkansas' 47 interceptions are tied for second-most among SEC teams during that span.
- Arkansas tallied 13 interceptions in 10 games in 2020, 13 interceptions in 13 games in 2021 and nine interceptions in 13 games in 2022. Arkansas has logged an SEC-leading 12 interceptions through 11 games of the 2023 campaign.
- The Hogs have returned four interceptions for touchdowns this season, matching their most interceptions returned for touchdowns since 2016 (4).
- Arkansas' four interceptions returned for touchdowns tie for the most nationally.
- DB Dwight "Nudie" McGlothern boasts a team-leading eight career interceptions, including three interceptions through the Razorbacks' first 11 games of the 2023 campaign. In 20 career games as a Razorback, McGlothern has totaled seven interceptions.
- **DB AI Walcott** is tied with McGlothern for the team lead in interceptions with three this season. For his career, Walcott, a Baylor transfer, has recorded seven interceptions, second-most among all active Razorback defenders.
- DB Hudson Clark, a former walk-on, has developed into one of the Razorbacks' most dependable defensive backs. For his career, Clark has recorded five interceptions, third-most among all active Razorback defenders.



AI Walcott is tied for the team lead in interceptions this season with three. For his career, Walcott has picked off seven passes, secondmost among all active Razorback defenders.

ACTIVE CAREER LEADERS

TACKL	TACKLES				
Rank	Player, Position, Class	Tackles			
1.	Antonio Grier, LB, *R-Sr.	268			
2.	Hudson Clark, DB, R-Sr.	182			
	Jaheim Thomas, LB, R-Jr.	182			
4.	Alfahiym Walcott, DB, *Sr.	170			
5.	Chris Paul Jr., LB, R-So.	130			

TACKLES FOR LOSS

Rank	Player, Position, Class	TFL
1.	Trajan Jeffcoat, DL, *R-Sr.	28.0
2.	John Morgan III, DL, *R-Sr.	25.0
3.	Antonio Grier, LB, *R-Sr.	23.5
4.	Landon Jackson, DL, Jr.	17.0
5.	Chris Paul Jr., LB, R-So.	14.0

SACKS

Rank	Player, Position, Class	Sacks
1.	John Morgan III, DL, *R-Sr.	16.0
2.	Trajan Jeffcoat, DL, *R-Sr.	15.5
3.	Antonio Grier, LB, *R-Sr.	10.0
4.	Landon Jackson, DL, Jr.	9.5
5.	Zach Wiliams, DL, Sr.	8.0

INTERCEPTIONS

Rank	Player, Position, Class	INT
1.	Dwight McGlothern, DB, Sr.	8
2.	Alfahiym Walcott, DB, *Sr.	7
3.	Hudson Clark, DB, R-Jr.	5
4.	Antonio Grier, LB, *R-Sr.	3
5.	Quincey McAdoo, DB, So.	2

RUSHING

Rank	Player, Position, Class	Yards
1.	Raheim Sanders, RB, Jr.	2,230
2.	KJ Jefferson, QB, R-Sr.	1,861
3.	AJ Green, RB, Jr.	951
4.	Dominique Johnson, RB, R-Jr.	730
5.	Rashod Dubinion, RB	553

RECEPTIONS

Rank	Player, Position, Class	Receptions/Yards
1.	Isaac TeSlaa, WR, Sr.	150/2,433
2.	Andrew Armstrong, WR, R-Sr.	129/2,041
3.	Tyrone Broden, WR, R-Sr.	89/1,308
4.	Raheim Sanders, RB, Jr.	49/455
5.	Var'keyes Gumms, TE	36/485



THE RAZORBACK DAILY

The Razorback Daily is the official daily podcast of the Arkansas Razorbacks. Hosted by Quinn Grovey and Matt Zimmerman, it's the one-stop shop for everything fans need to know about the Hogs: the biggest stories, exclusive interviews and opinions on the most important news of the day. Find The Razorback Daily anywhere you get your podcasts, or visit linktr.ee/razorbackdaily.

RAZORBACK NOTEBOOK

CAM KICKS FOR A CAUSE

- For every field goal made this season, **K Cam Little** has pledged to donate \$50 to Down Syndrome Connection of Northwest Arkansas.
- In 37 career games over two-plus seasons as the Hogs' full-time kicker, he has totaled \$1,460 in made field goals (53 made field goals) donating all the money to the DSCNWA.
- In 2021, Little donated \$10 per made field goal to DSCNWA while turning in one of the best freshman campaigns in program history, earning Freshman All-America praise from the Football Writers Association of America.
- During his first season, Little connected on 20-of-24 (83.3%) field goal attempts, was a perfect 46-for-46 on point after attempts and led the Hogs with 106 points just the sixth 100-point season by an Arkansas kicker in history.
- Little's freshman campaign etched his name into the Arkansas record book as his 20 made field goals tied K Todd Wright (20 field goals in 1989) for third-most in a season.
- Nationally, Little's 20 field goals were second-most among all FBS freshman kickers, and his field goal percentage (83.3%) was the best among all FBS freshman kickers (min. 20 FG attempts).
- In 2022, Little increased his contribution by \$10 per made field goal, donating \$20 to DSCNWA with every made field goal attempt. He drilled 13-of-16 (81.3%) field goals and was a perfect for 50-for-50 on PATs.
- Through 11 games of the 2023 season, Little has connected on 20-of-24 (83.3%) field goal attempts and all 31 of his point after attempts.
- Little's four 50+ yard field goals in 2023 are one shy of K Steve Little's single-season school record of five (1977).
- Little drilled a career-long 56-yard field goal at Ole Miss (Oct. 7). He also made three field goals, including two 50+ yard field goals, against Texas A&M (Sept. 30) to tie for the most made field goals in a Southwest Classic game.
- Little is the first Razorback to make two field goals of 50+ yards in a game since K Steve Little did so against Oklahoma State in 1976 (53 & 57).
- For his career, Little is 53-of-64 (82.8%) on field goal attempts, including a 34-of-36 (94.4%) mark on field goals from inside 40 yards. Little's seven career 50+ yard field goals are two shy of Little's school record of nine.
- His career field goal percentage of 82.8% ranks first alltime in Arkansas history (minimum 20 made field goals).
- Little's career numbers from 1-19 yards, 20-29 yards, 30-39 yards, 40-49 yards and over 50 yards are below:
 - » From 1-19 yards: N/A
 - » From 20-29 yards: 19-for-19 (100%)
 - » From 30-39 yards: 15-for-17 (88.2%)
 - » From 40-49 yards: 12-for-17 (70.6%)
 - » Over 50 yards: 7-for-11 (63.6%)
- Little is 127-for-127 on PAT attempts in his career and owns the school record for consecutive PAT made (127), a streak that ranks third-most among active FBS kickers.

SCHOOL RECORD TRACKER - CAM LITTLE

Career Field Goals Made		Career PAT Attempts		Career PAT Made		Career Kick Scoring					
Rank	Player	Total	Rank	Player	Total	Rank	Player	Total	Rank	Player	Total
1.	Zach Hocker	61	1.	Zack Hocker	173	1.	Zach Hocker	171	1.	Zach Hocker	354
2.	Todd Wright	60	2.	Alex Tejada	140	2.	Alex Tejada	136	2.	Cam Little	286
3.	Cam Little	53	3.	Bill McClard	133	3.	Cam Little	127	3.	Steve Little	280
	Steve Little	53	4.	Steve Little	131	4.	Bill McClard	125	4.	Todd Wright	267
5.	Kendall Traino	r 51	5.	Cam Little	127	5.	Steve Little	121	5.	Kendall Traino	264



Cam Little has connected on 20-of-24 (83.3%) field goal attempts and all 31 of his extra-point tries this season.

	<u>.D GOAL FUN</u>		
	Opponent	Made-Att.	Money Raise
1	Rice	1-1	\$10
2	Texas	4-4	\$40
3	Georgia Southern	1-1	\$10
4	Texas A&M	2-2	\$20
5	Georgia	0-1	\$0
6	Ole Miss	1-2	\$10
7	Auburn	1-2	\$10
8	UAPB	1-1	\$10
9	Mississippi State	3-4	\$30
10	LSU	3-3	\$30
11	Alabama	0-0	N/A
12	Missouri	2-2	\$20
13	Penn State	1-1	\$10
14	Cincinnati	1-1	\$20
15	South Carolina	0-1	\$0
16	Missouri State	1-1	\$20
17	Texas A&M	0-1	\$0
18	Alabama	2-2	\$40
19	Mississippi State	1-1	\$20
20	BYU	1-1	\$20
21	Auburn	2-2	\$40
22	Liberty	1-1	\$20
23	LSU	1-1	\$20
24	Ole Miss	0-1	\$0
25	Missouri	2-2	\$40
26	Kansas	1-1	\$20
27	Western Carolina	0-0	N/A
28	Kent State	0-0	N/A
29	BYU	1-2	\$50
30	LSU	3-3	\$150
31	Texas A&M	3-3	\$150
32	Ole Miss	2-2	\$100
33	Alabama	2-2	\$100
34	Mississippi State	1-1	\$50
35	Florida	4-5	\$200
36	Auburn	1-1	\$50
37	FIU	3-5	\$150
<u> </u>	110	53-64 (82.8%)	\$1,460

RAZORBACK NOTEBOOK

SENIOR DAY AT DWRRS

• Arkansas will recognize 19 soon-to-be graduates prior to Friday's regular-season finale against Missouri.

WR Andrew Armstrong QB KJ Jefferson TE Nathan Bax K/P Tyler Larco DB LaDarrius Bishop OL Brady Latham LB Brooks Both **OL Beaux Limmer** WR Tyrone Broden DB Dwight McGlothern DL Taurean Carter DL Marcus Miller DB Malik Chavis DL John Morgan DB Hudson Clark **DB** Courtney Snelling QB Cade Fortin DL Zach Williams LB Antonio Grier

THE NEW GUYS & THE OLD GUYS

- Two coaches from head coach Sam Pittman's original staff remain with assistant head coach/special teams coordinator Scott Fountain and associate head coach/running backs Jimmy Smith both in their fourth seasons at Arkansas.
- Smith was promoted to associate head coach during the offseason, while Fountain remains the Razorbacks' assistant head coach. Wide receivers coach Kenny Guiton and offensive line coach Cody Kennedy are in their third season under Pittman with defensive line coach Deke Adams in his second season after a successful first campaign in 2022.
- Arkansas touts five new coaches: defensive coordinator Travis Williams, co-defensive coordinator Marcus Woodson, wide receivers coach Derek Kief (interim), tight ends coach Morgan Turner, defensive backs coach Deron Wilson.
- For the first time in school history, Arkansas has an all African-American coaching staff on one side of the ball. All four coaches on the defensive side are African-American: Williams, Woodson, Adams and Wilson. Currently, Arkansas is one of just two SEC schools (along with South Carolina) to have one side of the ball coached by an all African-American staff.

COACH KENNY G

- Since Kenny Guiton took over as the Razorbacks' interim offensive coordinator, Arkansas is 2-1, including a 1-1 mark in SEC play. Guiton was named the Hogs' interim offensive coordinator before Arkansas' first-ever win at Florida (Nov. 4).
- Arkansas put together one of its best offensive performance of the season at Florida with a then season-high 481 total yards of offense, including a then season-high 226 rushing yards, a 100-yard rusher (RB Raheim "Rocket" Sanders) and 100-yard receiver (WR Andrew Armstrong) as well as the Hogs' first-ever win in Gainesville.
- The 39 points were the most since the Razorbacks scored 56 in their season opener against Western Carolina (Sept. 2).
- Arkansas then scored 44 points and generated a new season-high 510 total yards of offense in its win against FIU (Nov. 18), rushing for a new season-high 323 yards behind a 100-yard rusher in true freshman RB Isaiah Augustave.
- The Razorbacks' season-high 323 rushing yards was their most in a regular-season game since against Ole Miss (335) in 2022.

MAKING HISTORY UNDER PITTMAN

- Head coach Sam Pittman has guided the Razorbacks to a 2-0 or better start in three consecutive seasons.
- Before Pittman, Arkansas had not started 2-0 or better in three straight seasons since 1998-2000 under Houston Nutt.

2021: 4-0 start

Week 1: W, 38-17 against Rice Week 2: W, 40-21 against #15 Texas Week 3: W, 45-10 against Georgia Southern Week 4: W, 20-10 vs. #7 Texas A&M (Arlington, Texas)

Week 1: W, 31-24 against #23 Cincinnati Week 2: W, 44-30 against South Carolina Week 3: W, 38-27 against Missouri State

2023: 2-0 start

Week 1: W, 56-13 against Western Carolina Week 2: W, 28-6 against Kent State

- Pittman made more coaching history this season by leading the Hogs to their first-ever win against Florida in Gainesville.
- With a win on Friday, Pittman would become the first Arkansas head coach to defeat Missouri twice. The Razorbacks took down the Tigers, 34-17, in 2021 - Pittman's second season.



Sam Pittman has led the Hogs to a 2-0 or better start in three consecutive seasons - a feat not done at Arkansas since 1998-2000.

HOG TRACKER

- The Arkansas offense is 32-for-35 (91.4%) in the red zone this year with 21 touchdowns and 11 field goals.
- Since the start of the 2020 campaign, the Arkansas defense has totaled 47 interceptions in 47 games – tied for second-most among all SEC teams in that span.
- Under head coach Sam Pittman Arkansas has gained 400 or more total yards of offense in 29 of 47 games and rushed for 200 or more yards in 22 of 47 games. Under Pittman, the Hogs are 16-13 when gaining 400 or more yards of total offense in a game and are 15-7 when rushing for 200 or more yards in a game.
- Of QB KJ Jefferson's 37 career starts under center, 14 have come against top-25 teams in the AP Poll. He has a 4-10 record in starts against top-25 opponents.
- Arkansas has scored 30+ points in 21 of QB KJ Jefferson's 37 career starts: 48 at Missouri (2020), 38 vs. Rice (2021), 40 vs. Texas (2021), 45 vs. Georgia Southern (2021), 51 at Ole Miss (2021), 45 vs. UAPB (2021), 31 vs. Mississippi State (2021), 35 at Alabama (2021), 34 vs. Missouri (2021), 31 vs. Cincinnati (2022), 44 vs. South Carolina (2022), 38 vs. Missouri State (2022), 52 at BYU (2022), 41 at Auburn (2022), 42 vs. Ole Miss (2022), 55 vs. Kansas (2022), 56 vs. WCU (2023), 31 vs. BYU (2023), 31 at LSU (2023), 39 at Florida (2023), 44 vs. FIU (2023).
- Since 2021, Arkansas is 11-1 when QB KJ Jefferson has 10 or fewer carries. The Razorbacks are 9-14 when Jefferson has 11 or more carries during that span.
- Since 2021, Arkansas is 15-5 when **QB KJ Jefferson** has 40 or more rushing yards. The Razorbacks are also 9-3 when Jefferson has at least one rushing touchdown.
- OB KJ Jefferson has both thrown and rushed for a touchdown in a game 12 times in his career. He did so once as a redshirt freshman in 2020, twice as a redshirt sophomore during the 2021 campaign, seven times as a redshirt junior in 2022 and has done so twice in 2023.
- QB KJ Jefferson has thrown for multiple scores in 22 career games. Jefferson has logged 11 career games with at least three passing touchdowns.
- LB Jaheim Thomas has tallied double-digit tackles in five of his 11 games as a Razorback. For his career, Thomas has six double-digit tackle games.
- K Cam Little has hit 53-of-64 field goals and all 127 of his point-after attempts in his career. His career field goal percentage (82.8%) currently ranks first all-time in Arkansas history (min. 20 made field goals).
- K Cam Little is 4-for-5 (80.0%) on 50+ yard field goals this season, including made field goals from 52 yard and 50 yards vs. Texas A&M (Sept. 30), 56 yards at Ole Miss (Oct. 7) and 55 yards at Alabama (Oct. 14). Little's four made field goals from 50+ yards lead all SEC kickers this season and are tied for first nationally.
- K Cam Little owns the Arkansas record for consecutive successful point after attempts with 127, a streak that ranks third among all active FBS kickers. Only Oregon K Camden Lewis (149) and Alabama K Will Reichard (132) have logged more consecutive PATs.

SEC STANDINGS

EASTERN DIVISION

Team	OVR	SEC	Home	Road	Strk
Georgia	11-0	8-0	7-0	3-0	W11
Missouri	9-2	5-2	6-1	2-1	W2
Tennessee	7-4	3-4	5-1	1-3	L2
Florida	5-5	3-5	4-1	1-4	L4
South Carolina	5-6	3-5	5-1	0-4	W3
Kentucky	6-5	3-5	4-3	2-2	L2
Vanderbilt	2-9	0-7	2-4	0-5	L9

WESTERN DIVISION

Arkansas	4-7	1-6	3-3	1-3	W1
Mississippi St.	5-6	1-6	4-3	1-3	W1
Auburn	6-5	3-4	3-3	3-2	L1
Texas A&M	7-4	4-3	6-1	0-3	W2
LSU	8-3	5-2	6-0	2-2	W2
Ole Miss	9-2	5-2	7-0	2-2	W1
Alabama	10-1	7-0	6-1	4-0	W9
Team	OVR	SEC	Home	Road	Strk

SEC SCHEDULE

Thursday, Nov. 23 (Week 13) #13 Ole Miss at Mississippi State | 6:30 p.m. | ESPN

Friday, Nov. 24 (Week 13) #9 Missouri at Arkansas | 3 p.m. | CBS

Saturday, Nov. 25 (Week 13) #10 Kentucky at Louisville | 11 a.m. | ABC Texas A&M at #15 LSU | 11 a.m. | ESPN #8 Alabama at Auburn | 2:30 p.m. | CBS Vanderbilt at #18 Tennessee | 2:30 p.m. | SEC Network #4 Florida State at Florida | 6 p.m. | ESPN #1 Georgia at Georgia Tech | 6:30 p.m. | ABC Clemson at South Carolina | 6:30 p.m. | SEC Network

All times Central | College Football Playoff rankings

HOGS IN THE POLLS

	AP	Coaches	CFP
Preseason	RV	RV	-
Sept. 5	RV	RV	-
Sept. 10	RV	RV	-
Sept. 17	NR	RV	-
Sept. 24	NR	NR	-
Oct. 1	NR	NR	-
Oct. 8	NR	NR	-
Oct. 15	NR	NR	-
Oct. 22	NR	NR	-
Oct. 29	NR	NR	-
Nov. 5	NR	NR	-
Nov. 12	NR	NR	-
Nov. 19	NR	NR	-
Nov. 26			
Final			



HOGS+

Hogs+ is the official content network and membership community of the Arkansas Razorbacks, bringing fans closer than ever to the teams they love. Members get access to exclusive behind-the-scenes content, interviews, features, documentaries, archived games and more premium video as well as columns from longtime Arkansas beat writer Clay Henry. Visit HogsPlus.com.

RAZORBACK NOTEBOOK

ANDREW ARMSTRONG • R-SR. • WR

Reese's Senior Bowl Watch List

ISAIAH AUGUSTAVE • FR. • RB

SEC Freshman of the Week (Week 12)

JAYLON BRAXTON • FR. • DB

The Athletic Midseason Freshman All-American SEC Freshman of the Week (Week 10)

HUDSON CLARK • R-SR. • DB

Reese's Senior Bowl Watch List William V. Campbell Trophy Semifinalist **Burlsworth Trophy Nominee**

TY'KIEAST CRAWFORD • SR. • OL

Reese's Senior Bowl Watch List

MAX FLETCHER • SO. • P

Ray Guy Award Watch List

ERIC GREGORY • R-SR. • DL

Reese's Senior Bowl Watch List

LUKE HASZ • FR. • TE

Shaun Alexander Freshman of the Year Award Watch List John Mackey Tight End of the Week (Week 4) The Athletic Midseason Freshman All-American

LANDON JACKSON • JR. • DL

SEC Defensive Lineman of the Week (Week 7) Bednarik Award Player of the Week (Week 7)

TRAJAN JEFFCOAT • *R-SR. • DL

Preseason Fourth-Team All-SEC

· Phil Steele

Reese's Senior Bowl Watch List SEC Defensive Lineman of the Week (Week 2)

KJ JEFFERSON • R-SR. • QB

Preseason First-Team All-SEC

Athlon

Preseason Second-Team All-SEC

- Coaches
- Media
- Phil Steele

Davey O'Brien National Quarterback Award Watch List Johnny Unitas Golden Arm Award Preseason Watch List Manning Award Watch List

Maxwell Award Watch List

Reese's Senior Bowl Watch List

LORANDO JOHNSON • R-JR. • DB

Reese's Senior Bowl Watch List

SEC Defensive Player of the Week (Week 10)

BRADY LATHAM • R-SR. • OL

Preseason Second-Team All-SEC

- Coaches
- Media

Reese's Senior Bowl Watch List

BEAUX LIMMER • R-SR. • OL

Preseason Third-Team All-American

- Athlon
- Phil Steele

Preseason First-Team All-SEC

Athlon

Preseason Second-Team All-SEC

- Coaches
- · Phil Steele

Outland Trophy Watch List

Reese's Senior Bowl Watch List

Rimington Trophy Watch List

SEC Offensive Lineman of the Week (Week 10)

CAM LITTLE • JR. • K

Preseason Third-Team All-SEC

Coaches

Preseason Fourth-Team All-SEC

- Athlon
- Phil Steele

Wuerffel Trophy Watch List

SEC Special Teams Player of the Week (Week 10) Lou Groza Award Star of the Week (Week 10)

DWIGHT MCGLOTHERN • SR. • DB

Preseason First-Team All-SEC

- Athlon
- Coaches

Preseason Second-Team All-SEC

- Media
- · Phil Steele

Bronko Nagurski Trophy Watch List Reese's Senior Bowl Watch List

JOHN MORGAN III • *R-SR. • DL

Reese's Senior Bowl Watch List

CHRIS PAUL JR. • R-SO. • LB

Preseason Second-Team All-SEC

· Phil Steele

Butkus Award Watch List

JAHEIM THOMAS • R-JR. • LB

The Athletic Midseason All-Transfer Portal Team

RAHEIM SANDERS • JR. • RB

Preseason Second-Team All-American

- AP
- Phil Steele

Preseason First-Team All-SEC

- Athlon
- Coaches
- Media

Phil Steele

Doak Walker Award Watch List

Maxwell Award Watch List

Walter Camp Player of the Year Award Watch List

ELI STEIN • SO. • LS

Patrick Mannelly Award Watch List

ISAAC TESLAA • SR. • WR

Reese's Senior Bowl Watch List

ALFAHIYM WALCOTT • *SR. • DB

Reese's Senior Bowl Watch List

SEC Defensive Player of the Week (Week 12)

TRAVIS WILLIAMS • DC/LINEBACKERS

Brovles Award Nominee



EXTRA! EXTRA! READ ALL ABOUT IT!

- Media and fans are encouraged to follow @RazorbackComms, the official Twitter account of Razorback Communications. The account is operated by members of the school's communications staff.
- In-game stats, notes and other information will be shared in addition to a traditional postgame notes package, which is disseminated via email and archived at ArkansasRazorbacks.com.

RAZORBACK NOTEBOOK



GAMES WITH A RECEPTION Player Andrew Armstrong Nathan Bax Tyrone Broden Davion Dozier Rashod Dubinion AJ Green	ON 2019 0	2020											
Andrew Armstrong Nathan Bax Tyrone Broden Davion Dozier Rashod Dubinion		2020					GAMES WITH A RECEIVE	VING TD					
Nathan Bax Tyrone Broden Davion Dozier Rashod Dubinion	0	LULU	2021	2022	2023	Career	Player	2019	2020	2021	2022	2023	Career
Nathan Bax Tyrone Broden Davion Dozier Rashod Dubinion		0	7	11	11	29	Andrew Armstrong	0	0	2	7	3	12
Tyrone Broden Davion Dozier Rashod Dubinion	0	0	0	3	2	5	Tyrone Broden	0	0	0	6	3	9
Davion Dozier Rashod Dubinion	0	4	9	12	8	33	Davion Dozier					1	1
Rashod Dubinion					1	1	Rashod Dubinion				1	1	2
				7	7	14	AJ Green			1	0	1	2
			5	2	5	12	Var'keyes Gumms			0	5	0	5
			0	13			Luke Hasz					2	
Var'keyes Gumms					2	2	1						2
Luke Hasz					5	5	Dominique Johnson		0	1	0	0	1
KJ Jefferson	1	0	0	0	0	1	Raheim Sanders			1	2	0	3
Dominique Johnson		0	5	0	2	7	Isaiah Sategna					2	2
Raheim Sanders			6	11	5	22	Bryce Stephens				1	0	1
Isaiah Sategna				2	8	10	Isaac TeSlaa		0	5	7	2	14
Francis Sherman					1	1	Ty Washington				1	1	2
Bryce Stephens			1	6	0	7	Jaedon Wilson				0	2	2
Isaac TeSlaa		3	11	11	11	36							
Ty Washington				1	4	5	10+ YARD RUNS						
Jaedon Wilson				2	7	9	Player	2019	2020	2021	2022	2023	Career
Jaeuon Milson				۷	1	7	Isaiah Augustave	2019	2020			1	
E. DEGERTIONS													1
5+ RECEPTIONS						_	Rashod Dubinion				13	6	19
Player	2019	2020	2021	2022	2023	Career	Cade Fortin				1	0	1
Andrew Armstrong	0	0	0	7	4	11	AJ Green			6	10	5	21
Rashod Dubinion				0	1	1	KJ Jefferson	3	3	34	24	17	82
Luke Hasz					1	1	Dominique Johnson		0	20	1	3	24
Raheim Sanders			0	1	0	1	Raheim Sanders			18	43	6	66
Isaac TeSlaa		0	4	10	0	14	Isaiah Sategna					1	1
Ty Washington				0	1	1	Bryce Stephens				1	0	1
., maoning.com				·	·		2. 700 0000110110						
20+ YARD RECEPTION							20+ YARD RUNS						
Player	2019	2020	2021	2022	2023	Career	Player	2019	2020	2021	2022	2023	Career
•	2019	2020	2021	2022			1	2019	2020	2021			
Andrew Armstrong					11	11	Isaiah Augustave					1	1
Rashod Dubinion				1	1	2	Rashod Dubinion				1	0	1
AJ Green			1	1	0	2	AJ Green			2	2	2	6
Var'keyes Gumms					1	1	KJ Jefferson	1	0	4	6	8	19
Luke Hasz					4	4	Dominique Johnson		0	6	0	2	8
Dominique Johnson		0	1	0	0	1	Raheim Sanders			3	15	0	18
Raheim Sanders			2	3	1	6	Isaiah Sategna					1	1
Isaiah Sategna				0	2	2	Bryce Stephens				1	0	1
Bryce Stephens				1	0	1	,						
Isaac TeSlaa				•	3	3	100 YARDS RUSHING						
Ty Washington				0	3	3	Player	2019	2020	2021	2022	2023	Career
							i i	2017	2020	2021		1	1
Jaedon Wilson				0	2	2	Isaiah Augustave					1	1
40 - WARD DESCRIPTION							Rashod Dubinion				1	0	1
40+ YARD RECEPTION							KJ Jefferson	0	0	1	2	0	3
Player	2019	2020	2021	2022	2023	Career	Dominique Johnson		0	1	0	0	1
Andrew Armstrong					3	3	Raheim Sanders			1	7	1	9
AJ Green				1	0	1							
Luke Hasz					1	1	200 YARDS RUSHING						
Dominique Johnson			0	1	0	1	Player	2019	2020	2021	2022	2023	Career
Raheim Sanders			0	1	0	1	Raheim Sanders			0	1	0	1
Bryce Stephens				1	0	1				-	•	-	-
Jaedon Wilson				0	1	1	GAMES WITH A RUSHI	NC TD					
Jacuoti Wilson				U	'	1	;	2019	2020	2021	2022	2023	Career
400 WARRO REGENTINO							Player						
100 YARDS RECEIVING						_	Rashod Dubinion				3	1	4
Player	2019	2020	2021	2022	2023	Career	AJ Green			1	3	1	5
Andrew Armstrong	0	0	0	6	1	7	KJ Jefferson	1	2	3	7	2	14
Tyrone Broden	0	0	2	0	0	2	Dominique Johnson		0	6	0	1	7
Luke Hasz					1	1	Raheim Sanders			3	6	1	9
Isaac TeSlaa	0	0	2	7	0	9							
							GAMES WITH MULTIPL	E RUSHING	TDS				
GAMES WITH MULTIPLE F	RECEIVING	G TDS					Player	2019	2020	2021	2022	2023	Career
Player	2019	2020	2021	2022	2023	Career	Rashod Dubinion				2	0	2
•							AJ Green			0	0	1	
Andrew Armstrong	0	0	0	4	1	5	1						1
Tyrone Broden	0	0	0	1	0	1	KJ Jefferson	0	0	2	2	0	4
Luke Hasz					1	1	Dominique Johnson		0	1	0	0	1
Isaac TeSlaa	0	0	1	5	0	6	Raheim Sanders			2	3	1	6
Ty Washington				0	1	1							

MISC. Offense Stats
CAREER 100-YARD RUSHING GAMES Raheim Sanders • Jr. • RB (9) 232 - Ole Miss, 2022 175 - BYU, 2022 171 - Auburn, 2022 167 - Missouri State, 2022 166 - South Carolina, 2022 139 - Ole Miss, 2021 17 - Cincinnati, 2022 103 - Florida, 2023 101 - Alabama, 2022
KJ Jefferson • R-Sr. • QB (3) 130 - Kansas, 2022 110 - Penn State, 2022 105 - Texas A&M, 2022
Isaiah Augustave • Fr. • RB (1) 101 - Florida International, 2023
Rashod Dubinion • So. • RB (1) 112 - Kansas, 2022
Dominique Johnson • Jr. • RB (1) 107 - Mississippi State, 2021
CAREER 100-YARD RECEIVING GAMES

CAREER 100-YARD RECEIVING GAMES
Isaac TeSlaa • R-Sr. • WR (9)
193 • Findlay, 2021
189 - Walsh, 2022
177 - Missouri A&T, 2022
166 • Indianapolis, 2021
157 • Lake Erie, 2022
148 • Ohio Dominican, 2022
146 • Michigan Tech, 2022
166 • Ashland, 2022
107 • Findlay, 2022

Andrew Armstrong • R-Sr. • WR (7) 153 - Southeastern La., 2022 134 - Lincoln (CA), 2022 119 - North American, 2022 113 - McNeese, 2022 104 - Sam Houston, 2022 103 - Florida, 2023 102 - HCU, 2022

Tyrone Broden • R-Sr. • WR (2) 111 - Akron, 2021 110 - Buffalo, 2021

Luke Hasz • Fr. • TE (1) 116 - LSU, 2023

MISC. DEFENSE STATS

DOUBLE-DIGIT TA Player Hudson Clark Landon Jackson Jayden Johnson D. McGlothern Chris Paul Jr. Jaheim Thomas	ACKLES 2019 	2020 1 0 0	2021 0 0 0 0 	2022 1 0 0 1 1 0	2023 0 1 1 0 1 5	Career 2 1 1 1 2 5
Hudson Clark Antonio Grier Landon Jackson Jayden Johnson Lorando Johnson D. McGlothern Chris Paul Jr. Jaheim Thomas Alfahiym Walcott	2019	2020 1 	0 0 0	2022 1 0 0 1 2	2023 1 1 1 1 1 1 4 7 2	Career 3 1 1 1 2 6 7 2
GAMES WITH A S Player Cam Ball Anthony Booker Taurean Carter Malik Chavis Hudson Clark Jordan Crook Nico Davillier Eric Gregory Antonio Grier Landon Jackson Trajan Jeffcoat Jayden Johnson Lorando Johnson Johnson Jahon Milliam Larando Johnson Jahon Horomas Jach Williams	2019 0 0 0 3 6*	alf sacks in 2020	10 0 0 0 0 0 0 0 0 0 0 0 0 0 0 0 0 0 0	2022 1 2 0 0 0 0 0 0 0 0 0 0 0 0 0 0 0 0 0 0	2023 1 1 2 1 1 1 1 1 1 0 4 4 4 0 0 1 1 - 2 2 3 3 1 1 4 4 0 0 0 1 1 1 1 1 1 1 1 1 1 1 1 1	Career 2 3 3 3 1 1 1 1 1 7 7 9 9 8 16 2 1 1 1 1 1 1 1 1 1 1 1 1 1 1 1 1 1
MULTIPLE SACKS Player Antonio Grier Landon Jackson Trajan Jeffcoat John Morgan III Chris Paul Jaheim Thomas Zach Williams	5 (1.5 sa 2019 1 0 0 0	0 0 0 0 0 0 0 0 0	0 0 0 0 1 	2022 0 0 0 1 2 	2023 0 1 1 0 0 1 0	Career 1 1 1 2 2 1 1

		ARKAN	SAS Z	Ų
Yards	Туре	Player(s)	Opponent	١
*88	PR	Isaiah Sategna	BYU	2
85*	INT	Brad Spence	WCU	2
65*	Pass	Jaedon Wilson from KJ Jefferson	WCU	2
60	Run	Jacolby Criswell	AUB	2
*59	Pass	Luke Hasz from KJ Jefferson	LSU	2
*55	Run	AJ Green	BYU	2
48	Pass	Andrew Armstrong from KJ Jefferson	FLA	2
*48	Pass	Andrew Armstrong from KJ Jefferson	TAMU	2
45	Pass	Andrew Armstrong from KJ Jefferson	FLA	2
12	INT	Dwight McGlothern	AUB	2
19	PR	Isaiah Sategna	WCU	2
18	Pass	Raheim Sanders from KJ Jefferson	TAMU	2
37	Pass	Andrew Armstrong from KJ Jefferson	LSU	2
16	KR	Isaiah Sategna	TAMU	2
86	Pass	Isaac TeSlaa from KJ Jefferson	KENT	
35	Pass	Isaiah Sategna from KJ Jefferson	AUB	*
34	Pass	Ty Washington from KJ Jefferson	MISS	
13	FR	Jaylon Braxton	FLA	
13	Pass	Luke Hasz from KJ Jefferson	LSU	
32*	Pass	Isaiah Sategna from KJ Jefferson	FIU	
11*	Rush	Dominique Johnson	FIU	
1	Pass	Andrew Armstrong from KJ Jefferson	AUB	
11	Pass	Jaedon Wilson from KJ Jefferson	KENT	
1*	Pass	Isaac TeSlaa from KJ Jefferson	WCU	
80	Pass	Luke Hasz from KJ Jefferson	BYU	
29	Pass	Andrew Armstrong from KJ Jefferson	WCU	
28	KR	Isaiah Sategna	FIU	
28	Rush	Isaiah Sategna	FIU	
28	KR	Isaiah Sategna	WCU	
27	Pass	Andrew Armstrong from KJ Jefferson	FIU	
26	KR	Isaiah Sategna	FIU	
26	Rush	KJ Jefferson	FIU	
26	Rush	KJ Jefferson	FIU	
26	Pass	Rashod Dubinion from KJ Jefferson	LSU	
25	Rush	Isaiah Augustave	FIU	
25	Run	KJ Jefferson	FLA	
25	Pass	Ty Washington from KJ Jefferson	FLA	
25	Pass	Var'keyes Gumms from KJ Jefferson	ALA	
25	Rush	KJ Jefferson	LSU	
25	Pass	Isaac TeSlaa from KJ Jefferson	WCU	
25*	INT	Antonio Grier	KENT	
	1141		IVEN1	

		ARKAN	SAS 2	()+	YAR	D PLAYS	
ds	Туре	Player(s)	Opponent	Yards	Туре	Player(s)	Opponent
	PR	Isaiah Sategna	BYU	24	Pass	Ty Washington from KJ Jefferson	ALA
	INT	Brad Spence	WCU	24	KR	Isaiah Sategna	TAMU
	Pass	Jaedon Wilson from KJ Jefferson	WCU	23	Run	KJ Jefferson	ALA
	Run	Jacolby Criswell	AUB	23	Rush	AJ Green	KENT
	Pass	Luke Hasz from KJ Jefferson	LSU	22	KR	Isaiah Sategna	FIU
	Run	AJ Green	BYU	22	Run	KJ Jefferson	ALA
	Pass	Andrew Armstrong from KJ Jefferson	FLA	21	KR	Isaiah Sategna	ALA
	Pass	Andrew Armstrong from KJ Jefferson	TAMU	21	Pass	Andrew Armstrong from KJ Jefferson	ALA
	Pass	Andrew Armstrong from KJ Jefferson	FLA	21	Pass	Andrew Armstrong from KJ Jefferson	MISS
	INT	Dwight McGlothern	AUB	21	Pass	Andrew Armstrong from KJ Jefferson	BYU
	PR	Isaiah Sategna	WCU	21	Pass	Luke Hasz from KJ Jefferson	BYU
	Pass	Raheim Sanders from KJ Jefferson	TAMU	20	Run	KJ Jefferson	FLA
	Pass	Andrew Armstrong from KJ Jefferson	LSU	20	Pass	Andrew Armstrong from KJ Jefferson	MISS
	KR	Isaiah Sategna	TAMU	20	Pass	Raheim Sanders from KJ Jefferson	MISS

* touchdown scored on play

HEAD COACH **SAM PITT**

- One of only four Arkansas head coaches, along with Lou Holtz, Ken Hatfield and Houston Nutt, to lead the Razorbacks to bowl eligibility in each of their first three seasons at the helm.
- First Arkansas head coach since Houston Nutt (1998-2000) to lead the Razorbacks to 2-0 starts in three consecutive seasons.
- Led Arkansas to eight regular-season wins in 2021, the team's most victories in a regular season since the 2011 campaign.
- First Arkansas head coach to lead the Razorbacks to a win in Gainesville.

Sam Pittman is in his fourth season as the head coach of the Arkansas Razorbacks after taking over as the school's 34th head coach prior to the 2020 season and restoring pride in the state's flagship football program. Pittman is among an elite group of Arkansas coaches, including Lou Holtz, Ken Hatfield and Houston Nutt, to have led the Razorbacks to bowl eligibility in each of their first three seasons.

In 2020, Pittman's Razorbacks were headed to the Texas Bowl before the game was canceled due to COVID-19 issues within TCU's program. In year two under Pittman, the Hogs capped a 9-4 campaign with a win over Penn State in the Outback Bowl, the program's first bowl win since a Liberty Bowl victory in 2016 as well as the program's first January bowl win since 2012.

The Hogs went 9-4 and won four trophies for the first time in school history in 2021. capturing the Southwest Classic (Texas A&M), the Battle of the Golden Boot (LSU), the Battle Line Rivalry (Missouri) and the Outback Bowl (Penn State).

The 2022 season ended in Memphis, Tenn., with a thrilling triple overtime 55-53 win over Kansas in the Liberty Bowl to clinch Pittman's second bowl game victory and give the Razorbacks seven wins. The Liberty Bowl victory was emblematic of the Razorbacks' entire season, which saw numerous key players miss time with injuries as six starters were unavailable for the bowl game for various reasons.

The Oklahoma native has coached at seven different Power 5 schools during his 33 years of coaching, including Georgia, Oklahoma, Missouri, Kansas, North Carolina and Tennessee, With a wealth of experience, Pittman is widely regarded as one of the nation's best offensive line coaches and recruiters. He has coached 16 offensive linemen that have been selected in the NFL Draft since 2013, including first round picks Andrew Thomas (4th in 2020), Isaiah Wilson (29th in 2020), Frank Ragnow (20th in 2018), Isaiah Wynn (23rd overall in 2018), Ja'Wuan James (19th overall in 2014) and Jonathan Cooper (7th overall in 2013). Overall, Pittman has coached seven offensive linemen that were selected in the first round of the NFL Draft. including Stockar McDougle (20th overall in 2000). Travis Swanson also became the highest drafted Razorback center in school history when he was picked 76th overall in 2014.

An original member of Bret Bielema's staff at Arkansas in 2013, Pittman helped build the Razorbacks' offensive line into one of the best in the league. He guickly made an impact, helping Swanson earn first-team All-America honors and be a Rimington Trophy finalist in 2013. His first two offensive lines at Arkansas led the SEC in sacks allowed per game and his offensive line in 2014 paved the way for two 1,000-yard rushers in Jonathan Williams and Alex Collins. That offensive line also averaged 328.4 pounds per player as the largest offensive line in both the FBS and NFL that season.

Pittman's coaching career began in 1987 as the head coach at Princeton (Mo.) High School, He coached at Hutchinson (Kan.) Community College for three seasons, including the final two as the head coach, before getting his first FBS coaching opportunity at Northern Illinois in 1994. He later returned to NIU to help the Huskies to a pair of division championships and two bowl games. Pittman got his first experience in the SEC in 2012 when he joined the coaching staff at Tennessee.

Pittman played defensive end at Pittsburg State, where he was a first-team NAIA All-American and twice earned all-conference recognition. He graduated with a bachelor's degree in 1986 and was inducted into the PSU Athletics Hall of Fame in 1998. He is married to his wife, Jamie.



1992-93

1987-88

1991

COACHING H	IISTORY
2020-pres.	Arkansas
	Head Coach
2019	Georgia
	Associate Head Coach/OL
2016-18	Georgia
	Offensive Line
2013-15	Arkansas
	Asst. HC/OL/Recruiting Coord.
2012	Tennessee
	Offensive Line
2011	North Carolina
	Associate Head Coach/OL
2007-10	North Carolina
	Offensive Line
2004-06	Northern Illinois
	Assistant Head Coach/OL
2003	Northern Illinois
	Offensive Line
2001	Kansas
	Offensive Line
2000	Missouri
	Offensive Line
1999	Western Michigan
	Assistant Coach
1997-98	Oklahoma
1001	Offensive Line
1996	Cincinnati
1004.05	Offensive Tackles/Tight Ends
1994-95	Northern Illinois
	Offensive Line

Hutchinson (Kan.) CC

Hutchinson (Kan.) CC

Princeton (Mo.) HS

Head Coach

Offensive Line Trenton (Mo.) HS

Head Coach

Head Coach

									D 01117	_	_		_						BUILDING	EULADI EA	BELLALES:	T1115-	
	FINAL	SCC	RE BY					IRST				USHIN	-		SSING			ENSE	PUNTING	FUMBLES	PENALTY	THIRD	TOTAL
GAME	SCORE	1	2	7	4	OT.	RU	PA	PN	TOT 10	ATT	YDS	TD	C-A-I	YDS	TD ^	ATT		NO-NET AVG		NO-YDS	DOWNS	TOF
WCU	13	3	0	7	3		3	10	5	18	30	64	1	25-40-4	227	0	70	291	5-222-34.2	1-1	3-30	4/15	30:43
Arkansas Kent State	56	21	14	0	14		8	12 8	2	21 14	36 36	105 26	3	20-25-0	274 174	4	61	379 200	5-245-49.0 5-182-36.4	2-0 0-0	7-86 5-39	6/13 4/12	29:17 27:44
Arkansas	6 28	3 7	7	7	0		4 11	6	2	19	36 45	172	0	13-19-0	136	0	53 64	308	3-134-44.7	1-0	5-39 4-34	9/14	32:16
BYU	38	14	7	10	7		4	10	3	17	31	77	2	14-26-0	204	3	57	281	7-318-45.4	2-1	7-45	4/13	24:50
Arkansas	30 31	14	10	7	0		9	11	J 1	21	39	177	2	24-35-1	247	J 1	74	424	6-239-39.8	2-1 2-1	14-125	2/13	35:10
LSU	34	0	10	14	10		9	14	3	26	29	189	0	20-29-1	320	4	58	509	2-76-38.0	0-0	5-51	6/10	25:38
Arkansas	31	3	10	3	15		9	13	3	25	37	137	0	21-31-2	289	3	68	426	1-53-53.0	2-0	11-69	8/13	34:22
Texas A&M	34	7	10	10	7		10	9	0	19	39	204	0	17-28-1	210	2	67	414	2-105-52.5	3-2	6-40	8/15	30:33
Arkansas	22	3	3	10	6		4	5	1	10	39	42	0	9-17-1	132	1	56	174	6-328-54.7	2-0	0-0	5/15	29:27
Ole Miss	27	10	7	0	10		11	7	3	21	45	196	2	16-25-0	153	1	70	349	4-187-46.8	1-0	5-44	4/14	27:28
Arkansas	20	7	0	6	7		5	11	1	17	29	36	0	25-39-2	250	2	68	286	5-223-44.6	2-0	10-70	7/16	32:32
Alabama	24	7	14	3	0		11	7	0	18	42	177	1	10-21-0	238	2	63	415	7-349-49.9	1-0	5-45	6/14	29:49
Arkansas	21	6	0	7	8		5	6	2	13	36	100	0	14-24-0	150	2	60	250	7-377-53.9	0-0	2-13	4/14	30:11
Miss. State	7	0	7	0	0		5	3	2	10	36	120	0	8-12-1	85	1	48	205	8-295-36.9	1-0	8-49	1/10	28:35
Arkansas	3	3	0	0	0		9	3	0	12	37	103	0	19-31-1	97	0	68	200	6-287-47.8	2-1	5-60	5/17	31:25
Florida	36	14	3	6	10	3	7	13	0	20	28	112	1	26-42-0	282	3	70	394	6-299-49.8	1-1	7-55	8/17	30:14
Arkansas	39	14	3	3	10	6	11	9	3	23	47	226	1	20-31-1	255	2	78	481	3-146-48.7	3-1	6-45	8/18	29:46
Auburn	48	21	6	21	0		23	8	1	32	55	354	2	12-21-2	163	3	76	517	2-76-38.0	0-0	2-10	7/12	38:15
Arkansas	10	3	0	0	7		4	6	0	10	32	160	0	12-20-0	135	1	52	255	8-351-43.9	2-2	4-35	1/12	21:45
FIU	20	13	0	7	0		4	9	1	14	23	76	1	21-36-2	265	2	59	341	7-277-39.6	0-0	5-42	3/13	26:08
Arkansas	44	7	24	7	6		14	10	0	24	54	323	1	16-29-0	187	3	83	510	3-128-42.7	0-0	6-70	6/15	33:52
Missouri																							
Arkansas																							
				ΔΙ	P	a	1									IIC.	ΛT	מח	Y COA	CHES	POLL		

Rank	Team	Record	Points	Previous
1	Georgia (61)	11-0	1,549	1
2	Ohio State (1)	11-0	1,447	3
3	Michigan	11-0	1,440	3 2 5
4	Washington	11-0	1,367	5
5	Florida State	11-0	1,324	4
6	Oregon	10-1	1,219	6 7
7	Texás	10-1	1,180	7
8	Alabama	10-1	1,138	7
9	Louisville	10-1	1,017	9
10	Missouri	9-2	964	11
11	Penn State	9-2	894	12
12	Ole Miss	9-2	878	13
13	Oklahoma	9-2	766	14
14	LSU	8-3	748	15
15	Oregon State	8-3	714	10
16	Arizona	8-3	625	19
17	Notre Dame	8-3	503	20
18	Tulane	10-1	499	17
19	Kansas State	8-3	418	23
20	lowa	9-2	332	NR
21	Oklahoma State	8-3	329	24
22	Liberty	11-0	229	25
23	Toledo	10-1	118	NR
24	JMU	10-1	75	18
25	Tennessee	7-4	72	21

Rank	Team	Record	Points	Previous
1	Georgia (61)	11-0	1,571	1
2	Ohio State (1)	11-0	1,460	3
3	Michigan (1)	11-0	1,458	2
4	Florida State	11-0	1,375	4
5	Washington	11-0	1,367	4 5
6	Oregon	10-1	1,234	6 7
7	Texás	10-1	1,193	7
8	Alabama	10-1	1,174	8 9
9	Louisville	10-1	1,035	9
10	Missouri	9-2	981	11
11	Penn State	9-2	908	12
12	Ole Miss	9-2	863	14
13	Oklahoma	9-2	840	13
14	LSU	8-3	726	15
15	Oregon State	8-3	684	10
16	Arizona	8-3	568	22
17	Notre Dame	8-3	536	18
18	Tulane	10-1	493	17
19	lowa	9-2	447	23
20	Kansas State	8-3	424	24
21	Oklahoma State	8-3	299	25
22	Liberty	11-0	158	NR
23	Tennessee	7-4	109	19
24	North Carolina State	8-3	97	NR
25	SMU	9-2	84	NR

Others receiving votes: Utah 69, NC State 66, UNLV 56, SMU 49, North Carolina 26, Clemson 20, Kansas 7, Fresno State 6, New Mexico State 3, UCLA 1, Miami (Ohio) 1, Texas A&M 1.

Others receiving votes: North Carolina 79, UNLV 76, Utah 75, Toledo 49, JMU 48, Clemson 25, Troy 17, Texas A&M 6, UCLA 5, Kansas 4, Fresno State 3, West Virginia 2, UTSA 1, Air Force 1.

		GA	ME-BY-GAN	ME LEADERS			
Opponent	Rushes	Rush Yards	Catches	Receiving Yards	Tackles	Tackles For Loss	Sacks
Western Carolina	15, Raheim Sanders	42, Raheim Sanders	5, Andrew Armstrong	83, Jaedon Wilson	8, Jaheim Thomas	1.5, Three Tied	1.0, Two Tied
Kent State	15, AJ Green	82, AJ Green	4, Andrew Armstrong	51, Isaac TeSlaa	12, Jaheim Thomas	2, Jaheim Thomas	1.5, Two Tied
BYU	13, Two Tied	86, AJ Green	9, Andrew Armstrong	98, Andrew Armstrong	9, Jaheim Thomas	3.5, Landon Jackson	1.5, Landon Jackson
at LSU	16, KJ Jefferson	78, Rashod Dubinion	6, Two Tied	116, Luke Hasz	13, Jaheim Thomas	1.0, Keivie Rose	1.0, Keivie Rose
vs. Texas A&M	18, KJ Jefferson	34, Raheim Sanders	3. Andrew Armstrong	78, Andrew Armstrong	9, Chris Paul Jr.	1.0, Four Tied	
at Ole Miss	17, KJ Jefferson	15, Raheim Sanders	8, Andrew Armstrong	90, Ty Washington	11, Two Tied	3.0, Trajan Jeffcoat	1.0, Two Tied
at Alabama	14, Two Tied	44, AJ Green	4, Two Tied	48, Andrew Armstrong	11, Landon Jackson	3.5, Landon Jackson	3.5, Landon Jackson
Mississippi State	16, KJ Jefferson	47, Rashod Dubinion	5, Rashod Dubinion	35, Andrew Armstrong	12, Chris Paul Jr.	1.0, Four Tied	1.0, Nico Davillier
at Florida	18, Raheim Sanders	103, Raheim Sanders	4, Isaac TeSlaa	103, Andrew Armstron	5, Six Tied	2.0, Lorando Johnson	1.0, Three Tied
Auburn	15, KJ Jefferson	64, Jacolby Criswell	3, Isaac TeSlaa	35, Isaiah Sategna	8, Three Tied	1.0, Two Tied	1.0, Trajan Jeffcoat
FIU	15, KJ Jefferson	101, Isaiah Augustave	4, Two Tied	67, Andrew Armstrong	6, Antonio Grier	1.5, Landon Jackson	1.0, Two Tied
Missouri							

DEPTH CHART

		OFFENS	E			DEFENS	E
WR	2	Andrew Armstrong	R-Sr. // 6-4 // 201	DE	40	Landon Jackson	Jr. // 6-7 // 281
	88	Davion Dozier	Fr. // 6-4 // 205		6	John Morgan III	R-Sr. // 6-2 // 270
WR	4	Isaac TeSlaa	Sr. // 6-4 // 216		58	Jashaud Stewart	Sr. // 6-2 // 257
	16	Isaiah Sategna	R-Fr. // 5-11 // 180	DT	5	Cam Ball	R-So. // 6-5 // 319
	14	Bryce Stephens	R-So. // 6-0 // 181		9	Taurean Carter	R-Sr. // 6-3 // 303
LT	72	Andrew Chamblee	R-Fr. // 6-6 // 304		93	Keivie Rose	R-Sr. // 6-3 // 303
-0R-	51	Devon Manuel	R-So. // 6-9 // 310	DT	50	Eric Gregory	R-Sr. // 6-4 // 318
LG	62	Brady Latham	R-Sr. // 6-5 // 312		10	Anthony Booker Jr.	R-Sr. // 6-4 // 351
	67	Josh Street	R-So. // 6-6 // 311	DE	7	Trajan Jeffcoat	*R-Sr. // 6-4 // 281
C	55	Beaux Limmer	R-Sr. // 6-5 // 307		56	Zach Williams	*Sr. // 6-4 // 250
	56	Amaury Wiggins	R-So. // 6-3 // 310	LB	27	Chris Paul Jr.	R-So. // 6-1 // 233
RG	78	Joshua Braun	R-Jr. // 6-6 // 348		3	Antonio Grier	*R-Sr. // 6-1 // 230
	53	Ty'Kieast Crawford	Sr. // 6-5 // 326	-0R-	22	Brad Spence	Fr. // 6-2 // 237
RT	75	Patrick Kutas	So. // 6-5 // 313	LB	28	Jaheim Thomas	R-Jr. // 6-4 // 240
	76	E'Marion Harris	R-Fr. // 6-7 // 292		36	Jordan Crook	So. // 6-0 // 220
QB	1	KJ Jefferson	R-Sr. // 6-3 // 247	CB	1	Lorando Johnson	R-Jr. // 6-0 // 193
	6	Jacolby Criswell	R-Jr. // 6-1 // 230	-OR-	2	Dwight McGlothern	Sr. // 6-2 // 188
RB	5	Raheim Sanders	Jr. // 6-2 // 242		25	Kee'yon Stewart	R-Sr. // 6-0 // 185
	0	AJ Green	Jr. // 5-11 // 205	S	13	Alfahiym Walcott	*Sr. // 6-2 // 210
-OR-	7	Rashod Dubinion	So. // 5-10 // 216		4	Malik Chavis	R-Sr. // 6-2 // 194
	20	Dominique Johnson	R-Jr. // 6-1 // 252	S	8	Jayden Johnson	Jr. // 6-2 // 206
	23	Isaiah Augustave	Fr. // 6-2 // 208		18	TJ Metcalf	Fr. // 6-1 // 206
TE	89	Nathan Bax	*R-Sr. // 6-4 // 250	CB	11	Jaylon Braxton	Fr. // 6-0 // 185
	30	Var'keyes Gumms	R-So. // 6-3 // 242		15	Jaheim Singletary	R-Fr. // 6-2 // 187
-0R-	44	Francis Sherman	Sr. // 6-3 // 247		24	LaDarrius Bishop	*R-Sr. // 6-0 // 183
WR	17	Tyrone Broden	R-Sr. // 6-7 // 195	NB	17	Hudson Clark	R-Sr. // 6-2 // 188
-OR-	13	Jaedon Wilson	R-So. // 6-3 // 179		18	TJ Metcalf	Fr. // 6-1 // 206
	83	Dazmin James	Fr. // 6-2 // 186		21	Jaylen Lewis	R-Fr. // 6-0 // 182
			SPECIAL	. TE	AM	S	
K/KO	29	Cam Little	Jr. // 6-2 // 179	Н	31	Max Fletcher	So. // 6-5 // 174
	28	Blake Ford	R-Fr. // 6-1 // 225		37	Devin Bale	Jr. // 6-3 // 211
P	31	Max Fletcher	So. // 6-5 // 174	KR	16	Isaiah Sategna	R-Fr. // 5-11 // 180
	37	Devin Bale	Jr. // 6-3 // 211		0	AJ Green	Jr. // 5-11 // 205
LS	48	Eli Stein	So. // 6-3 // 231	PR	16	Isaiah Sategna	R-Fr. // 5-11 // 180
	30	Ashton Ngo	Jr. // 5-11 // 233		14	Bryce Stephens	R-So. // 6-0 // 181
	50	ASIILUII NYU	JI. // J II // LJJ		17	Di yee Stephens	1 30. // 0 0 // 101



			G <i>A</i>	ME-BY-G	AME DEF I	ENSIVE	STARTER	S				
Opponent	DE	DT	DT	DE	LB	LB	СВ	s	s	СВ	NB	DIME
Western Carolina	L. Jackson	Carter	Gregory	Jeffcoat	J. Thomas	Crook	McGlothern	Walcott	J. Johnson	Singletary	L. Johnson	
Kent State	L. Jackson	Carter	Gregory	Jeffcoat	J. Thomas	Spence	McGlothern	Walcott	J. Johnson	Singletary	L. Johnson	
BYU	L. Jackson	Carter	Gregory	Jeffcoat	J. Thomas	Paul	Braxton	Walcott	J. Johnson	L. Johnson	Clark	
at LSU	L. Jackson	Carter	Gregory	Jeffcoat	J. Thomas	Paul	McGlothern	Clark	J. Johnson	Singletary	L. Johnson	
vs. Texas A&M	L. Jackson	Ball	Gregory	Jeffcoat	J. Thomas	Paul	McGlothern	Clark	J. Johnson	Braxton	L. Johnson	
at Ole Miss	L. Jackson	Ball	Gregory	Jeffcoat	J. Thomas	Paul	Braxton	Walcott	J. Johnson	L. Johnson	Clark	
at Alabama	L. Jackson	Rose	Gregory	Jeffcoat	J. Thomas	Grier	K. Stewart	Chavis	J. Johnson	L. Johnson	Clark	
Mississippi State	L. Jackson	Rose	Gregory	Jeffcoat	J. Thomas	Paul	Braxton	Walcott	J. Johnson	L. Johnson	Clark	
at Florida	L. Jackson	Ball	Gregory	Jeffcoat	J. Thomas	Paul	Braxton	Walcott	J. Johnson	L. Johnson	Clark	
Auburn	L. Jackson	Ball	Gregory	Jeffcoat	J. Thomas	Paul	Braxton	Clark	J. Johnson	McGlothern	L. Johnson	
FIU	L. Jackson	Ball	Gregory	Jeffcoat	Grier	Paul	K. Stewart	Walcott	J. Johnson	L. Johnson	Clark	
Missouri												

							CAF	REER	STARTS
OFFENSE	2023	2022	2021	2020	2019	2018	TOT	CONS	DEFENSE
Brady Latham, OL, R-Sr.	10	13	13	10	0	-	46	11	Trajan Jeffcoat
Beaux Limmer, OL, R-Sr.	11	13	11	5	0	-	40	35	Keivie Rose, DL,
KJ Jefferson, QB, R-Sr.	11	11	13	1	1	-	37	14	Eric Gregory, DI
Isaac TeSlaa, WR, Sr.	11	11	11	2	-	-	35	11	Hudson Clark, [
Tyrone Broden, WR, R-Sr.	4	7	9	5	0	-	25	-	Antonio Grier, L
Andrew Armstrong, WR, R-Sr.	11	10	3	-	-	-	24	11	Alfahiym Walco
Raheim Sanders, RB, Jr.	5	13	0	-	-	-	18	2	Dwight McGloth
Joshua Braun, OL, R-Jr.	11	0	7	0	-	-	18	11	Lorando Johnso
Patrick Kutas, OL, So.	9	0	-	-	-	-	9	-	Jayden Johnso Landon Jackso
Ty'Kieast Crawford, OL, Sr.	3	2	0	3	-	-	8	2	LaDarrius Bisho
Andrew Chamblee, OL, R-Fr.	8	-	-	-	-	-	8	-	Jaheim Thomas
Francis Sherman, TE, Sr.	3	2	1	1	-	-	7	-	Zach Williams, I
Dominique Johnson, RB, R-Jr.	0	0	6	0	-	-	6	-	Chris Paul Jr., L
Cade Fortin, QB, *R-Sr.	0	1	2	0	0	2	5	-	Malik Chavis, DI
Luke Hasz, TE, Fr.	5	-	-	-	-	-	5	-	John Morgan III
AJ Green, RB, Jr.	4	0	0	-	-	-	4	-	Cam Ball, DL, R-
Nathan Bax, TE, *R-Sr.	3	1	0	0	0	1	4	2	Jashaud Stewa
Rashod Dubinion, RB, So.	2	1	-	-	-	-	3	-	Jaylon Braxton
Ty Washington, TE, R-Fr.	3	-	-	-	-	-	3	-	Taurean Carter,
Jaedon Wilson, WR, R-So.	3	0	-	-	-	-	3	1	Quincey McAdo
Devon Manuel, OL, R-So.	3	0	-	-	-	-	3	2	Kee'yon Stewar
Isaiah Sategna, WR, R-Fr.	1	-	-	-	-	-	1	-	Jaheim Singlet
									Anthony Doole

2023	2022	2021	2020	2019	2018	TOT	CONS
			-	-	•		11
_			8	0	1		-
		-	7	-	-		11
-		-		-	-		9
_	_		7	6	0		1
7	12	8	0	0	-	27	1
5	13	6	0	-	-	23	-
11	12	1	-	-	-	24	11
11	7	3	-	-	-	21	13
11	7	0	-	-	-	18	12
0	0	9	1	3	-	13	-
10	0	1	0	-	-	11	-
0	6	0	4	0	-	10	-
8	2			-	-	10	4
1	5	2	0	-	-	9	-
0	5	3	0	0	0	8	-
5	1	-	-	-	-	6	3
0	5	1	0	-	-	6	
6	-	-	-	-	-	6	
4	0	0	1	0	-	5	
	4	-	-	-	-	4	
2		1	1	0	-	4	1
_	-	-	-	-			
-	•	Λ	Λ	0	-	2	-
1	1	-	-	-		2	
1	-			-	-	1	
	11 2 11 9 2 7 7 5 11 11 11 0 10 0 8 8 1 0 0 5 0 0	11 11 2 12 11 10 9 10 9 10 2 2 2 7 12 5 13 11 12 11 7 0 0 0 10 0 0 6 8 2 1 5 5 1 5 0 5 5 1 0 5 5 6 - 4 0 0 - 4 2 0 3 0 0	11	11 11 13 6 2 12 12 8 11 10 3 7 9 10 4 7 2 2 12 7 7 12 8 0 5 13 6 0 11 12 1 - 11 7 3 - 11 7 0 - 0 0 9 1 10 0 1 0 0 6 0 4 8 2 - - 1 5 2 0 0 5 3 0 5 1 - - 0 5 1 0 6 - - - 4 0 0 1 - - - - 4 0 0 1 - - - - 4 - - - 2 0 1 1 3 0 - -	11 11 13 6 - 2 12 12 8 0 11 10 3 7 - 9 10 4 7 - 2 2 12 7 6 7 12 8 0 0 5 13 6 0 - 11 12 1 - - 11 7 3 - - 11 7 0 - - 11 7 0 - - 11 7 0 - - 11 7 0 - - 11 7 0 - - 11 7 0 - - 10 0 1 0 - 10 0 4 0 0 8 2 - -	11 11 13 6 - 0 2 12 12 8 0 1 11 10 3 7 - - 9 10 4 7 - - 2 2 12 7 6 0 7 12 8 0 0 - 5 13 6 0 - - 11 12 1 - - - 11 7 3 - - - - - 11 7 0 -	11 11 13 6 - 0 41 2 12 12 8 0 1 34 11 10 3 7 - - 31 9 10 4 7 - - 30 2 2 12 7 6 0 29 7 12 8 0 0 - 27 5 13 6 0 - - 23 11 12 1 - - - 23 11 7 3 - - - 21 11 7 0 - - 18 0 0 9 1 3 - 13 10 0 1 0 - - 11 0 6 0 4 0 - 110 8 2 <t< td=""></t<>

EXPERIENCE ANALYSIS

The chart to the right shows Arkansas' offensive and defensive starting lineups since 2008 with numbers representing total starts by classes and percentages of total starts for the entire season.

Season	G	SR	JR	S0	FR	UpperCI%
2023	11 (4-7)	122 (50.4%)	63 (26.0%)	30 (12.4%)	27 (11.6%)	185 (76.5%)
2022	13 (7-6)	122 (42.7%)	117 (40.9%)	38 (13.3%)	9 (3.1%)	239 (83.6%)
2021	13 (9-4)	159 (55.6%)	58 (20.3%)	66 (23.1%)	3 (0.1%)	217 (75.9%)
2020	10 (3-7)	70 (31.8%)	50 (22.7%)	45 (20.5%)	55 (25.0%)	120 (54.6%)
2019	12 (2-10)	77 (29.2%)	55 (20.8%)	73 (27.7%)	59 (22.4%)	132 (50.0%)
2018	12 (2-10)	103 (39.2%)	86 (32.7%)	44 (16.7%)	30 (11.4%)	189 (71.2%)
2017	12 (4-8)	66 (25.0%)	108 (40.1%)	65 (24.6%)	25 (9.5%)	174 (65.9%)
2016	13 (7-6)	114 (39.9%)	82 (28.7%)	70 (24.5%)	20 (6.9%)	196 (68.5%)
2015	13 (8-5)	67 (23.4%)	143 (50.0%)	58 (20.3%)	18 (6.3%)	210 (73.4%)
2014	13 (7-6)	92 (32.2%)	72 (25.2%)	89 (31.1%)	33 (11.5%)	164 (57.3%)
2013	12 (3-9)	107 (40.5%)	59 (22.3%)	57 (21.6%)	41 (15.5%)	166 (66.7%)
2012	12 (4-8)	99 (37.5%)	87 (33.0%)	31 (11.7%)	46 (17.4%)	186 (70.5%)
2011	13 (11-2)	110 (38.5%)	97 (33.9%)	65 (22.7%)	14 (4.9%)	207 (72.4%)
2010	13 (10-3)	102 (35.7%)	107 (37.4%)	44 (15.4%)	33 (11.5%)	209 (73.1%)
2009	13 (8-5)	74 (25.9%)	83 (29.0%)	115 (40.2%)	14 (4.9%)	157 (54.9%)
2008	12 (5-7)	58 (22.0%)	64 (24.2%)	65 (24.6%)	77 (29.2%)	112 (46.2%)

ARKANSAS INDIVIDUAL SEASON-HIGHS

Rush Attempts	18 (2x)	Raheim Sanders at Florida, 11/4
Yards Rushing	103	Raheim Sanders at Florida, 11/4
TD Rushes	2 (2x)	AJ Green vs. BYU, 9/16
Long Rush	60	Jacolby Criswell vs. Auburn, 11/11
Pass Attempts	39	KJ Jefferson at Ole Miss, 10/7
Pass Completions	25	KJ Jefferson at Ole Miss, 10/7
Yards Passing	289	KJ Jefferson at LSU, 9/23
TD Passes	3 (3x)	KJ Jefferson vs. FIU, 11/18
Long Pass	65	KJ Jefferson vs. Western Carolina, 9/2
Receptions	9	Andrew Armstrong vs. BYU, 9/16
Yards Receiving	116	Luke Hasz at LSU, 9/23
TD Receptions	2 (3x)	Ty Washington at Ole Miss, 10/7
Long Reception	65	Jaedon Wilson vs. Western Carolina, 9/2
Field Goals	4	Cam Little at Florida, 11/4
Long Field Goal	56	Cam Little at Ole Miss, 10/7
Punts	8	Max Fletcher vs. Auburn, 11/11
Punting Avg.	54.7	Max Fletcher vs. Texas A&M, 9/30
Long Punt	71	Max Fletcher vs. Auburn, 11/11
Punts Inside 20	4 (2x)	Max Fletcher vs. Mississippi State, 10/21
Long Punt Return	88	Isaiah Sategna vs. BYU, 9/16
Long Kickoff Return	36	Isaiah Sategna vs. Texas A&M, 9/30
Tackles	13	Jaheim Thomas at LSU, 9/23
Sacks	3.5	Landon Jackson at Alabama, 10/14
Tackles For Loss	3.5	Landon Jackson at Alabama, 10/14
Interceptions	2	Alfahiym Walcott vs. FIU, 11/18

ARKANSAS TEAM GAME-HIGHS

Rushes	54	vs. FIU, 11/18
Yards Rushing	323	vs. FIU, 11/18
Yards Per Rush	6.0	vs. FIU, 11/18
TD Rushes	3	vs. Western Carolina, 9/2
Pass Attempts	39	at Ole Miss, 10/7
Pass Completions	25	at Ole Miss, 10/7
Yards Passing	289	at LSU, 9/23
Yards Per Pass Att.	11.0	vs. Western Carolina, 9/2
TD Passes	4	vs. Western Carolina, 9/2
Total Plays	83	vs. FIU, 11/18
Total Offense	510	vs. FIU, 11/18
Yards Per Play	6.3	at LSU, 9/23
Points	56	vs. Western Carolina, 9/2
Sacks By	7	vs. Kent State, 9/9
First Downs	25	at LSU, 9/23
Penalties	14	vs. BYU, 9/16
Penalty Yards	125	vs. BYU, 9/16
Turnovers	2 (6x)	vs. Auburn, 11/11
Interceptions By	4	vs. Western Carolina, 9/2
Punts	8	vs. Auburn, 11/11
Punting Avg	54.7	vs. Texas A&M, 9/30
Long Punt	71	vs. Auburn, 11/11
Punts inside 20	4 (2x)	vs. Mississippi State, 10/21

ARKANSAS' LONGEST PLAYS

Rush	60	Jacolby Criswell vs. Auburn, 11/11
Pass	65	Jefferson to Wilson vs. Western Carolina, 9/2
Field Goal	56	Cam Little at Ole Miss, 10/7
Punt	71	Max Fletcher vs. Auburn, 11/11
Punt Return	88	Isaiah Sategna vs. BYU, 9/16
Kickoff Return	36	Isaiah Sategna vs. Texas A&M, 9/30
Interception Return	85	Brad Spence vs. Western Carolina, 9/2
Fumble Return	33	Jaylon Braxton at Florida, 11/4

OPPONENT INDIVIDUAL SEASON-HIGHS

OF FOREIGN INDIVIDUAL S	LASON	IIIOIIO
Rush Attempts	23	LJ Martin vs. BYU, 9/16
Yards Rushing	109	Jarquez Hunter vs. Auburn, 11/11
TD Rushes	2	LJ Martin vs. BYU, 9/16
Long Rush	46	Kejon Owens vs. FIU, 11/18
Pass Attempts	42	Graham Mertz at Florida, 11/4
Pass Completions	26	Graham Mertz at Florida, 11/4
Yards Passing	320	Jayden Daniels at LSU, 9/23
TD Passes	4	Jayden Daniels at LSU, 9/23
Long Pass	80	Keyone Jenkins vs. FIU, 11/18
Receptions	8 (2x)	Eugene Wilson III at Florida, 11/4
Yards Receiving	157	Kris Mitchell vs. FIU, 11/18
TD Receptions	2 (4x)	Rivaldo Fairweather vs. Auburn, 11/11
Long Reception	80	Kris Mitchell vs. FIU, 11/18
Field Goals	3	Trey Smack at Florida, 11/4
Long Field Goal	48	Andrew Glass vs. Kent State, 9/9
Punts	7 (3x)	Daton Montiel vs. FIU, 11/18
Punting Avg.	52.5	Nik Constantinou vs. Texas A&M 9/30
Long Punt	59 (2x)	Jeremy Crawshaw at Florida, 11/4
Punts Inside 20	3	Jeremy Crawshaw at Florida, 11/4
Long Punt Return	76	Ainias Smith vs. Texas A&M, 9/30
Long Kickoff Return	46	Parker Kingston vs. BYU, 9/16
Tackles	14	Nathaniel Watson vs. Mississippi State, 10/21
Sacks	3.0	Jalen McLeod vs. Auburn, 11/11
Tackles For Loss	4.0	Jalen McLeod vs. Auburn, 11/11
Interceptions	1 (8x)	Jordan Castell at Florida, 11/4

OPPONENT TEAM GAME-HIGHS

Rushes	55	vs. Auburn, 11/11
Yards Rushing	354	vs. Auburn, 11/11
Yards Per Rush	6.5	at LSU, 9/23
TD Rushes	2 (3x)	vs. Auburn, 11/11
Pass Attempts	42	at Florida, 11/4
Pass Completions	26	at Florida, 11/4
Yards Passing	320	at LSU, 9/23
Yards Per Pass Att.	11.3	at Alabama, 10/14
TD Passes	4	at LSU, 9/23
Total Plays	76	vs. Auburn, 11/11
Total Offense	517	vs. Auburn, 11/11
Yards Per Play	8.8	at LSU, 9/23
Points	48	vs. Auburn, 11/11
Sacks By	7	vs. Texas A&M, 9/30
First Downs	32	vs. Auburn, 11/11
Penalties	8	vs. Mississippi State, 10/21
Penalty Yards	55	at Florida, 11/4
Turnovers	5	vs. Western Carolina, 9/2
Interceptions By	2 (2x)	at Ole Miss, 10/7
Punts	8	vs. Mississippi State, 10/21
Punting Avg	52.5	vs. Texas A&M, 9/30
Long Punt	59 (2x)	at Florida, 11/4
Punts inside 20	3 (2x)	vs. Florida, 11/4

OPPONENT'S LONGEST PLAYS

Rush	45	LJ Martin vs. BYU, 9/16
Pass	80	Keyone Jenkins to Kris Mitchell vs. FIU, 11/18
Field Goal	48	Andrew Glass vs. Kent State, 9/9
Punt	59 (2x)	Jeremy Crawshaw at Florida, 11/4
Punt Return	76	Ainias Smith vs. Texas A&M, 9/30
Kickoff Return	46	Parker Kingston vs. BYU, 9/16
Interception Return	28	Ashanti Cistrunk at Ole Miss, 10/7
Fumble Return	74	Caleb Wooden vs. Auburn, 11/11

THE LAST TIME ARKANSAS . . .

RUSHING	
Had 500+ yards rushingvs. South Carolina, 2007 (542)	
Had 400+ yards rushing:	
Had 400+ yards rushing in consecutive games	
Had 300+ yards rushing: vs. FIU, 2023 (323)	
Had 300+ yards rushing in consecutive games	
vs. Nicholls, 2014 (495)	
Had 300+ yards rushing in three consecutive games	
vs. Kentucky, 2007 (338)	
Had 300+ yards rushing in four consecutive games	
at Alabama, 2007 (301)	
vs. Kentucky, 2007 (338)	
Had 200+ yards rushing:	
Had 200+ yards in consecutive games at Mississippi State (241), at BYU (277), at Auburn (286) 2022	
Had 70+ rushing attempts:	
Had 60+ rushing attempts: at Texas Tech, 2014 (68) Had 50+ rushing attempts: vs. FIU, 2023 (54)	
Had 7+ rushing TDs: at Texas Tech, 2014 (7)	
Had 6+ rushing TDs:vs. UT Martin, 2015 (6)	
Had 6+ rushing TDs in consecutive games	
Had 5+ rushing TDs in consecutive games	
at Texas Tech, 2014 (7)	
Had 4+ rushing TDs:vs. Kansas, 2022 (5)	
Had 4+ rushing TDs in consecutive games vs. Rice, 2021 (4) and vs. Texas, 2021 (4)	
Had 3+ rushing TDs:	
Had 3+ rushing TDs in three straight gamesvs. Rollads 25EE (3), vs. Western caroning, 26ES (3)	
vs. Texas, 2021 (4)	
vs. Georgia Southern, 2021 (3)	
Had 2+ players with 100 yards rushing:	
nad 3. players with 100 yards rushing vs. North Texas, 2001 (meradaen 150, 50nes 152, burnett 165)	
PASSING	
Had 500+ yards passing:vs. Texas A&M, 2011 (510)	
Had 400+ yards passing: vs. Alabama, 2016 (400)	
Had 300+ yards passing: at BYU, 2022 (367) Had 200+ yards passing: at Florida, 2023 (255)	
Had 50+ pass attempts vs. San Jose State, 2019 (50)	
Had 40+ pass attempts: at BYU, 2022 (40)	
Had 30+ pass attempts:	
Had 30+ pass completions: vs. Mississippi State, 2015 (30) Had 25+ pass completions: at 0le Miss, 2023 (25)	
Had 20+ pass completions: at Florida, 2023 (20)	
Had fewer than 10 pass completions	
Had 7+ passing TDs:	
Had 6+ passing TDs:	
Had 4+ passing TDs: vs. Western Carolina, 2023 (4)	
Had 3+ passing TDs:	
Had 5+ passes intercepted	
Had 4+ passes intercepted: vs. San Jose State, 2019 (5) Had 3+ passes intercepted: vs. Georgia, 2020 (3)	
13. Octorgia, 2020 (a)	
RECEIVING	
Had two players with 100 yards receiving: at Ole Miss, 2015 (Morgan - 122, Reed - 105)	
Had 10+ different receivers catch a pass	
Had 9+ different receivers catch a passvs. BYU, 2023 (9) Had 8+ different receivers catch a passvs. Auburn, 2023 (8)	
Had multiple players catch 7+ passes in a gamevs. Mississippi State, 2015 (2)	
(Morgan - 7 & Henry - 7)	
ACAMPINIATION OFFINE	
COMBINATION OFFENSE	
Had one 300-yard passer and one 100-yard rusher in a game:	
Had one 300-yard passer and one 200-yard rusher in a game:	
(Allen - 303 pass & Williams III - 205 rush)	
Had one 100-yard receiver and one 100-yard rusher in a game:	
(Andrew Armstrong - 103 receiving & Raheim Sanders - 103 rush) Had one 100-yard receiver and two 100-yard rushers in a game: at Auburn, 2022	
Had one 100-yard receiver and one 100-yard rusher in consecutive games:	
(Hatcher - 106 receiving & Williams III - 117 rush)	
Had one 200-yard rusher and one 100-yard receiver in a game:	
Had one 150-yard rusher and one 150-yard receiver in a game:	
Had four different receivers catch a touchdown pass: at Mississippi State, 2015	
(Sprinkle - 3, Henry - 2, Morgan - 1, Cornelius - 1)	

: ARNANSAS	
Had two 100-yard rushers:	vs. Kansas, 2022
Had two 100-yard rushers in consecutive games:	(KJ Jefferson - 130 & Rashod Dubinion - 112)
	vs. Nicholls. 2014 (Collins - 143 & Williams - 131)
Had a 200-yard rusher and a 100-yard rusher in a game	at Mississippi State, 2015
Had two 150-yard rushers in a game:	(Williams III - 205 & Whaley - 112)
riad two 130 yard rushers in a game	(McFadden - 321 & Jones - 166)
Had three 100-yard rushers in a game:	vs. North Texas , 2007
Had two 100-yard receivers in a game:	
TOTAL OFFENSE	(Morgan - 122 & Reed - 105)
Had 700+ yards total offense	vs. North Texas, 2007 (713)
Had 600+ yards total offense	
Had 550+ yards total offense	
Had 400+ yards total offense.	
Had 500+ yards total offense in consecutive games	
Had 85+ plays total offense	
Had 75+ plays total offense	
SCORING	
Scored 70+ points	
Scored 60+ points	
Scored 50+ points. Scored 40+ points.	
Scored 30+ points.	
Scored 40+ points in three consecutive games	vs. Auburn, 2015 (54)
Scored 30+ points in five consecutive games	
Scored 30° points in five consecutive games	
Scored 40+ points in a half.	
Scored 30+ points in a half	
Scored 35+ points in a quarter	
Scored 28+ points in a quarter	
Scored 30+ points in consecutive games	
Scored 50+ points in three consecutive games	
Scored 50+ points in consecutive SEC games	
Both teams combined for 100+ points	
Allowed 50+ points.	
Allowed 40+ points	
Allowed 30+ points	
Was held scoreless	
Was held scoreless on the road	
Was held scoreless at a neutral site	
Won a game without a rushing TD	
Won a game in the last 25 seconds of regulation with a	
Won a game in the last 25 seconds of regulation with a	
Held opponent scoreless	
Held opponent scoreless at Donald W. Reynolds Razorba Held opponent scoreless on the road	
Held opponent without a touchdown	
Held opponent without an offensive touchdown	
Held two opponents scoreless in one season	
Held three opponents scoreless in one season	
Held an opponent scoreless in consecutive games	
Held an SEC opponent scoreless	
Held an SEC opponent scoreless in consecutive games.	vs. LSU, 2014 (17-0)
Held two SEC opponents scoreless in one season	
Held two SEC opponents scoreless in one season	
Scored on the first offensive play of the game	vs. Nicholls, 2014 (Hatcher - 82-yard rush)
Scored on the first offensive series of the game	
Scored a two-point conversion passing	
Had three players with 2 TDs in a game vs. East	
·	

THE LAST TIME ARKANSAS...

DEFENSE

DELENSE	
	vs. Mississippi State, 2023 (10)
	vs. Wisconsin, 2007 (-5)
	vs. New Mexico State, 2017 (11)
	vs. Kent State, 2023 (26)
	vs. Vanderbilt, 2010 (36)
	vs. FIU, 2023 (76)
	vs. Mississippi State, 2023 (85)
	vs. Kent State, 2023 (200)
Held opponent to 250 or fewer yards total offense:	vs. Mississippi State, 2023 (205)
Held opponent to 300 or fewer yards total offense:	vs. BYU, 2023 (281)
Intercepted 6+ passes:	vs. Ole Miss, 2020 (6)
	vs. Ole Miss, 2020 (6)
Intercepted 4+ passes:	vs. Western Carolina, 2023 (4)
Intercepted 3+ passes:	vs. Western Carolina, 2023 (4)
	vs. Ole Miss (7 - 6 INTs, 1 FUM)
Forced 6+ turnovers:	vs. Ole Miss (7 - 6 INTs, 1 FUM)
	vs. Western Carolina (5 - 4 INTs, 1 FUM)
Forced 4+ turnovers:	vs. Western Carolina (5 - 4 INTs, 1 FUM)
	vs. Liberty, 2022
Scored a touchdown:	vs. FIU, 2023 (Alfahiym Walcott-INT)
	. vs. Ole Miss, 2020 (Jalen Catalon-INT, Grant Morgan-INT)
	vs. Missouri State, 2022 (8)
Recorded 7+ sacks:	vs. Kent State, 2023 (7)
Recorded 6+ sacks:	vs. Kent State, 2023 (7)
Recorded 5+ sacks:	at Alabama, 2023 (5)
Recorded 4+ sacks:	at Alabama, 2023 (5)
	vs. Missouri, 2021
	Bumper Pool (13), Grant Morgan (10), Hayden Henry (10)
	svs. Tennessee, 2020
	Bumper Pool (14), Grant Morgan (12), Jalen Catalon (12)
	vs. LSU, 2020
	Grant Morgan (19), Jalen Catalon (16), Bumper Pool (11)
	vs. Missouri State, 2022
Jorda	n Domineck (2.5), Drew Sanders (2.0), Zach Williams (2.0)

SPECIAL TEAMS

Returned a punt for a TD:	vs. BYU, 2023 (Sategna - 88 yards)
Returned two punts for TDs:	
Returned a blocked punt for a TD:	vs. Eastern Michigan, 2009 (Armbrust - 1 yard)
Returned a kickoff for a TD:	vs. Auburn, 2017 (Warren - 100)
Returned a game-opening kickoff for a TD:	vs. Northern Illinois, 2014 (Marshall - 97)
Returned a season-opening kickoff for a TD:	vs. Missouri State, 2009 (D. Johnson - 91 yards)
Returned a blocked FG for a TD:	at Mississippi State, 2004 (Brown - 76 yards)
Blocked one punt:	vs. Liberty, 2022 (Quincey McAdoo)
Punted 10+ times:	at Auburn, 2016 (10)
Did not punt:	
Had a punt blocked:	at Missouri, 2022 (Dameon Wilson)
Scored on a fake punt	vs. Texas A&M, 2014 (Sam Irwin-Hill - 51 yard rush)
Blocked a field goal	at Auburn, 2022 (Landon Jackson)
Scored on a fake field goalat	
Had a field goal blocked:	vs. LSU, 2020 (Jay Ward)
Blocked a PAT kick:	vs. Eastern Illinois, 2018 (Bumper Pool)
Missed a kicking PAT:	at Missouri, 2020 (A.J. Reed)
Had a kicking PAT blocked:	at Missouri, 2020 (Chris Turner)
Recovered an onside kick	Alabama, 2022 (Jake Bates)

MISCELLANEOUS	
Had 35+ first downs:	at Ole Miss, 2021 (39)
Had 30+ first downs:	at BYU, 2022 (34)
Had 25+ first downs:	at LSU, 2023 (25)
Had 20+ first downs:	vs. FIU, 2023 (24)
Had 20+ passing first downs	vs. Mississippi State, 2015 (21)
Had 20+ rushing first downs	vs. South Carolina, 2022 (20)
Had 15+ penalties:	vs. Air Force, 1975 (17)
Had 10+ penalties:	at Ole Miss, 2023 (10)
Had no penalties:	vs. Texas A&M, 2023
Had 100+ yards in penalties:	vs. BYU, 2023 (125)
Had 35 minutes+ of possession time:	vs. BYU, 2023 (35:10)
Was involved in an overtime game:	at Florida, 2023 (W, 39-36 OT)
Defeated a ranked opponent	vs. No. 14 Ole Miss, 2022 (42-27)
Defeated a ranked opponent on the road	at No. 16 Mississippi State, 2020 (21-14)
Defeated ranked opponents in consecutive games	at No. 18 Ole Miss, 2015 (53-52, OT)
	at No. 9 LSU, 2015 (31-14)
Won game on final offensive play:	.at Florida, 2023 (KJ Jefferson 4-yd pass to T. Broden)
Zero sacks allowed in a game:	vs. Kansas, 2022
	vs. Toledo, 2015
	vs. Texas Tech, 2015
,	vs. UTEP, 2015
	vs. Texas Tech, 2015
	vs. Missouri State, 2022 (down 17 - won 38-27)
Recorded more points than plays:	vs. UT Martin, 2015 (63 points, 56 plays)

THE LAST TIME AN ARKANSAS PLAYER . . .

	INE LASI TIME AN A	ARRANSAS PLATER	
RUSHING		TOTAL OFFENSE	
	DeCori Birmingham at Kentucky, 2003 (40)	The state of the s	
	Michael Smith at Kentucky, 2008 (40)		
	Trelon Smith at Missouri, 2020 (26)		
	Darren McFadden vs. South Carolina, 2007 (321)	Had 100 yards both passing and rushing:	.KJ Jefferson vs. Kansas, 2022 (287 passing, 130 rushing)
	Darren McFadden vs. South Carolina, 2007 (321)	riad 100 yards both passing and rashing	.no serierson vs. nansas, 2022 (201 passing, 150 rasining)
		SCORING	
	KJ Jefferson vs. Kansas, 2022 (130)		KJ Jefferson vs. Western Carolina, 2023 (4)
	career game: Chase Hayden vs. Florida A&M, 2017 (120)		Rawleigh Williams III at Mississippi State, 2016 (5)
	KJ Jefferson vs. Kansas, 2022 (130)		
			Ty Washington at Ole Miss, 2023 (2)
	at Auburn, 2022 (171)		KJ Jefferson (2), Rashod Dubinion (2) vs. Kansas, 2022
	Raheim Sanders at BYU, 2022 (175)		
	at Auburn, 2022 (171)	DEFENSE	
Rushed for 5+ touchdowns:		The state of the s	
Rushed for 4+ touchdowns:	Rawleigh Williams III at Mississippi State, 2016 (4)		
Rushed for 3+ touchdowns:		Intercepted 2+ passes	
Rushed for 3+ touchdowns (quarterback):	KJ Jefferson at Ole Miss, 2021 (3)		
Rushed for 2+ touchdowns:	AJ Green vs. BYU, 2023 (2)		
Had three players rush for touchdowns KJ Jefferso	on (2), Rashod Dubinion (2), AJ Green (1) vs. Kansas, 2022		
Had four players rush for touchdownsSanders (2),	Jefferson (1), Green (1), Dubinion (1) vs. S. Carolina, 2022		
Had a run of 80+ yards	Trelon Smith at Florida, 2020 (83)		Landon Jackson at Alabama, 2023 (3.5-24)
			Landon Jackson at Alabama, 2023 (3.5-24)
Had a run of 60+ yards	Jacolby Criswell vs. Auburn, 2023 (60)		
	Jacolby Criswell vs. Auburn, 2023 (60)	T. Control of the Con	
	Rakeem Boyd vs. Western Kentucky, 2019 (86, 76)		
Had multiple players with a run of 50+ yards: Rawleigh W	filliams III (72) & Devwah Whaley (50) at Mississippi State, 2016		Chris Paul Jr. vs. Mississippi State 2023 (12)
PASSING			
Passed for 500+ yards:	Tyler Wilson vs. Texas A&M, 2011 (510)		
			vs. BYU, 2023 (10)
			at LSU, 2023 (13)
Passed for 350+ yards	KJ Jefferson at BYU, 2022 (367)		Grant Morgan (2020) at Florida (15)
Passed for 300+ yards:	KJ Jefferson at BYU, 2022 (367)		vs. LSU (19)
Passed for 250+ yards	KJ Jefferson at Florida, 2023 (255)		
Passed for 200+ yards:	KJ Jefferson at Florida, 2023 (255)		vs. Ole Miss (19)
Attempted 50+ passes:	Nick Starkel vs. San Jose State, 2019 (50)		at Florida (15)
Attempted 45+ passes:	Nick Starkel vs. San Jose State, 2019 (50)		Alfahiym Walcott (33) vs. FIU, 2023
Attempted 35+ passes:	KJ Jefferson at Ole Miss, 2023 (39)		Jaylon Braxton (33) at Florida, 2023
Attempted 30+ passes	KJ Jefferson at Florida, 2023 (31)		
Completed 25+ passes	KJ Jefferson at Ole Miss, 2022 (25)	CDECIAL TEAMS	
	KJ Jefferson at Florida, 2023 (20)	SPECIAL TEAMS	D 11/2 W A L 2017 (100 L)
	Brandon Allen vs. Mississippi State, 2023 (7)		De'Vion Warren vs. Auburn, 2017 (100 yards)
	Brandon Allen vs. Mississippi State, 2023 (7)		
	KJ Jefferson at BYU, 2022 (5)		
	KJ Jefferson at BYU, 2022 (5)		
	KJ Jefferson vs. FIU, 2023 (3)		
	KJ Jefferson vs. FIU, 2023 (3)		
	KJ Jefferson at Ole Miss, 2023 (2)		
	at Alabama, 2023 (2)		
	Nick Starkel vs. San Jose State, 2019 (5)		
	Nick Starkel vs. San Jose State, 2019 (5)		
	Nick Starkel at Alabama, 2019 (3)		
	KJ Jefferson vs. Georgia Southern, 2021 (91)		
			Bryce Stephens vs. Missouri State, 2022 (105)
	KJ Jefferson vs. Western Carolina, 2023 (65)	i lotatea 30 · pant return yaras.	
Completed pass for 50+ yards:	KJ Jefferson vs. Western Carolina, 2023 (65)		
RECEIVING			
	Treylon Burks at Missouri, 2020 (10)		
	Andrew Armstrong vs. BYU, 2023 (9)		
	Andrew Armstrong at Ole Miss, 2023 (8)		
	Ty Washington at Ole Miss, 2023 (7)		
	Cobi Hamilton vs. Tulsa, 2012 (11)		
	vs. Ole Miss, 2012 (12)		
	Treylon Burks at Missouri, 2020 (206)		
	Treylon Burks at Alabama, 2021 (179)		
	Andrew Armstrong at Florida, 2023 (103)		
	Treylon Burks at Alabama, 2021 (179)		
	vs. Missouri, 2021 (129)		
	Luke Hasz at LSU, 2023 (116)		
,			
	Ty Washington at Ole Miss, 2023 (2)		
2+ tight ends caught TD passes: Hunter H	enry (2) & Jeremy Sprinkle (3) vs. Mississippi State, 2015		

THE LAST TIME AN OPPONENT...

	ШШ	Ė,	LA5		WIE
RUSHING					
Had 500+ yards rushing:			.at Aubur	n. 2016	(543)
Had 400+ yards rushing:					
Had 300+ yards rushing:					
Had 200+ yards rushing:			Aubur	n, 2023	(354)
Had 70+ rushing attempts:					
Had 60+ rushing attempts:					
Had 50+ rushing attempts:					
Had 6+ rushing TDs:					
Had 5+ rushing TDs:					
Had 4+ rushing TDs:			Alaba	ma, 20	22 (5)
PASSING					
Had 500+ yards passing:			ve Kanea	c 2022	(511)
Had 400+ yards passing:					
Had 300+ yards passing:					
Had 200+ yards passing:			FI	U, 2023	(265)
Had 60+ pass attempts:					
Had 50+ pass attempts:					
Had 40+ pass attempts:					
Had 40+ pass completions:					
Had 30+ pass completions:					
Had 25+ pass completions:					
Had 20+ pass completions:					
Had 6+ passing TDs:					
Had 5+ passing TDs:					
Had 3+ passing TDs:					
,				,	(-,
RECEIVING					
Had two players with 100-yards receiving in a game:					
Had 4+ players catch 5+ passes: (Brian The					
(Keke Chism - 6, B. Banister 6, Dam					
Had 3+ players catch 5+ passes:			VS.	Kansas	, 2022
(Luke Grimm - 10, Lawrenc					
Had 10+ players catch a pass					
riau o+ piayers catcii a pass		• • •	vs. 16xas /	ιαινί, Δυ	23 (7)
TOTAL OFFENSE					
Had 700+ yards total offense:					
Had 650+ yards total offense:					
Had 600+ yards total offense:					
Had 500+ yards total offense:					
Had 400+ yards total offense:					
Had 100+ plays total offense:			. at Missou	ıri, 2017	(102)
Had 90+ plays total offense:					
Had 80+ plays total offense: Had 75+ plays total offense:					
Tiau 13+ piays total offense		• • • •	Aubt	1111, 202	3 (10)
SCORING					
Scored 70+ points:					
Scored 60+ points:					
Scored 50+ points:					
Scored 40+ points: Scored 30+ points:					
Scored a two-points conversion rushing:					
Scored a two-point conversion passing:					
Failed on a two-point conversion attempt			VS.	Kansas	, 2022
TUDNOVEDS					
TURNOVERS Had 5+ fumbles:	Fac	horn	Illinois 20	110 (6	oct E)
Had 4+ fumbles lost:					
Had 3+ fumbles lost:					
Committed 7+ turnovers:					
Committed 6+ turnovers:					
Committed 5+ turnovers:					
Intercepted 8+ Arkansas passes: Intercepted 7+ Arkansas passes:					
Intercepted 6+ Arkansas passes:					
Intercepted 5+ Arkansas passes:					
Intercepted 4+ Arkansas passes:					
Intercepted 3+ Arkansas passes:					
Returned an interception for a touchdown:					
neturned a fullible for a touchidowii		• • • •	vs. IEX	us MŒIVI	, LULL

DEFENSE

Held Arkansas to 10 or fewer first downs:	Auburn, 2023 (10)
Recorded 9+ sacks:	vs. Oklahoma, 2001 (9.0-55)
Recorded 8+ sacks:	Alabama, 2020 (8.0-49)
Recorded 7+ sacks:	vs. Texas A&M, 2023 (7.0-41)
Recorded 6+ sacks:	vs. Texas A&M, 2023 (7.0-41)
Recorded 5+ sacks:	Auburn, 2023 (5.0-28)
Scored a safety	Georgia, 2020
Held Arkansas to 50 or fewer yards rushing:	at Ole Miss, 2023 (36)
Held Arkansas to 25 or fewer yards rushing:	LSU, 2018 (16)
Held Arkansas to 100 or fewer yards passing:	Mississippi State, 2023 (97)
Held Arkansas to 50 or fewer yards passing:	South Carolina, 2013 (30)
Held Arkansas to 300 or less yards total offense:	Auburn, 2023 (255)
Held Arkansas to 200 or less yards total offense:	Mississippi State, 2023 (200)
Held Arkansas to 100 or fewer yards both rushing & passing:	.Georgia, 2021 (Rush - 75, Pass - 87)

SPECIAL TEAMS

Returned a punt for a TD:	Auburn 2023
Returned a kickoff for a TD:	
Punted 10+ times.	
Punted 10+ times in consecutive games	North Texas, 2007 (10)
Did not punt:	Alabama, 2018
Missed a kicking PAT:	FIU, 2023
Missed two kicking PATs:	at LSU, 2017
Blocked a field goal:	LSU, 2020
Blocked a punt:	at Missouri, 2022

MISCELLANEOUS

Had 30+ first downs:	Auhurn 2023 (32)
Had 10+ penalties:	Missouri, 2022 (10)
Had 100+ yards in penalties:	
Had 35+ minutes of possession time:	Auburn, 2023 (38:15)
Had 40+ minutes of possession time:	LSU, 2020 (41:43)
Had two 100-yard rushers and one 100-yard receiver:	Ole Miss, 2022
(Quinshon Judkins - 214 rushing, Zach Evans - 207 rus	shing & Malik Heath - 140 receiving)
Had one 100-yard rusher and one 100-yard receiver:	at Missouri 2021

(Brady Cook - 138 rushing & Dominic Lovett - 130 receiving) Had one 100-yard rusher and two 100-yard receivers: at Alabama, 2021 (Brian Robinson Jr. - 122 rushing, Jameson Williams - 190 receiving & John Metchie - 173 receiving)



LAST TIME AN INDIVIDUAL OFFUNENT
INDIVIDUAL RUSHING
Rushed 40+ times:
Rushed 35+ times:
Rushed 30+ times:
Rushed for 200+ yards:
•
Rushed for 175+ yards:
Rushed for 150+ yards:
Rushed for 125+ yards:
Rushed for 100+ yards:
Rushed for 4+ touchdowns: Nick Fitzgerald (4), Mississippi State (201
Rushed for 3+ touchdowns:
Had a run of 80+ yards:
Had a run of 70+ yards: Jahmyr Gibbs (76, 72), Jalen Milroe (77), Alabama (202
Had a run of 60+ yards:
Had a run of 50+ yards:
INDIVIDUAL PASSING
Passed for 500+ yards:
Passed for 450+ yards:
Passed for 400+ yards:
Passed for 300+ yards:
Attempted 60+ passes:
Attempted 50+ passes:
Attempted 40+ passes:
Completed 40+ passes: K.J. Costello (43), at Mississippi State (202
Completed 30+ passes:
Completed 20+ passes: Graham Mertz (26), at Florida (202
Threw 6+ touchdown passes:
Threw 6+ touchdown passes:
,
Threw 4+ touchdown passes: Jayden Daniels (4), at LSU (202
Threw 3+ touchdown passes:
Completed a pass for 90+ yards:
Completed a pass for 80+ yards:
Completed a pass for 70+ yards:
Completed a pass for 60+ yards:
INDIVIDUAL RECEIVING
Caught 15+ passes:
Caught 10+ passes:
Caught 7+ passes:
Had 200+ yards receiving:Jamayel Smith (208), Mississippi State (200
Had 150+ yards receiving:Luke Grimm (167), vs. Kansas (202
Had 100+ yards receiving:
Caught 3+ TD passes:
Caught 2+ TD passes:
INDIVIDUAL TOTAL OFFENSE
Had 500+ yards total offense:
Had 400+ yards total offense:
Had 300+ yards total offense:
Had 100 yards both passing and rushing: Brady Cook (380; Pass - 242, Rush - 138), at Auburn (202
INDIVIDUAL SCORING
Accounted for 6+ touchdowns:
Accounted for 5+ touchdowns:Jalon Daniels vs. Kansas, 2022 (
Accounted for 4+ touchdowns:
Scored 4+ touchdowns:
Scored 3+ touchdowns:
INDIVIDUAL DEFENSE
Intercepted 3+ passes: Minkah Fitzpatrick (3), Alabama (201
Intercepted 2+ passes:
Recorded 3+ sacks:
Recorded 2+ sacks: Jalen McLeod (3.0), Auburn (202
CDECIAL TEAMS
SPECIAL TEAMS
Kicked 5+ field goals: Harrison Mevis (5-5), at Missouri (202
Kicked 4+ field goals:
Returned a punt for a TD
Returned a kick for a TD

		ARKANSAS big plays from scrimmage								
	ng				Pas	sing				
Opponent	10-19	20-29	30-39	40-49	50+	15-19	20-29	30-39	40-49	50+
Western Carolina	2	0	0	0	0	2	2	1	0	1
Kent State	1	1	0	0	0	0	0	2	0	0
BYU	5	0	0	0	1	3	2	1	0	0
at LSU	4	1	0	0	0	2	2	2	0	1
vs. Texas A&M	2	0	0	0	0	2	0	1	1	0
at Ole Miss	2	0	0	0	0	5	3	1	0	0
at Alabama	2	2	0	0	0	0	3	0	0	0
Mississippi State	1	0	0	0	0	2	0	0	0	0
at Florida	7	2	0	0	0	2	1	0	2	0
Auburn	3	0	0	0	1	0	0	2	0	0
FIU	3	4	1	0	0	2	1	1	0	0
Missouri										
Totals	32	10	1	0	2	20	14	11	3	2

		OPPONENT big plays from scrimmage									
	Rushi	ng				Pass	Passing				
Opponent Western Carolina	10-19	20-29	30-39 0	40-49	50+	15-19	20-29	30-39	40-49	50+	
Kent State	2	0	0	0	0	1	1	2	0	0	
BYU	1	0	0	1	0	1	2	2	0	0	
at LSU	4	1	0	1	0	1	4	1	2	0	
/s. Texas A&M	4	0	2	0	0	4	1	1	0	0	
at Ole Miss	4	0	2	0	0	4	1	0	0	0	
nt Alabama	7	0	1	0	0	1	2	0	1	1	
Mississippi State	2	1	0	0	0	0	0	1	0	0	
it Florida	1	1	1	0	0	5	1	1	1	0	
Nuburn	11	2	0	0	0	1	1	0	1	0	
IU	2	0	0	1	0	3	0	1	0	1	
issouri											
otals	39	6	6	3	0	23	16	9	6	2	

FIRST DOWN GAME LOG											
		Arkansas			! ! !	Opponents					
Opponent	Rush	Pass	Penalty	Total	Opponent	Rush	Pass	Penalty	Total		
Western Carolina	8	12	1	21	Western Carolina	3	10	5	18		
Kent State	11	6	2	19	Kent State	4	8	2	14		
BYU	9	11	1	21	BYU	4	10	3	17		
at LSU	9	13	3	25	at LSU	9	14	3	26		
vs. Texas A&M	4	5	1	10	vs. Texas A&M	10	9	0	19		
at Ole Miss	5	11	1	17	at Ole Miss	11	7	3	21		
at Alabama	5	6	2	13	at Alabama	11	7	0	18		
Mississippi State	9	3	0	12	Mississippi State	5	3	2	10		
at Florida	11	9	3	23	at Florida	7	13	0	20		
Auburn	4	6	0	10	Auburn	23	8	1	32		
FIU	14	10	0	24	FIU	4	9	1	14		
Missouri					Missouri						
TOTAL	89	92	14	195	TOTAL	91	98	20	209		

TURNOVER CHART											
Takeaways : Giveaways											
Opponent	Fumbles	Interceptions	Total	Pts Off	Fumbles	Interceptions	Total	Points Off	Margin		
Western Carolina	1	4	5	28	0	0	0	0	+5		
Kent State	0	1	1	7	0	0	0	0	+1		
BYU	1	0	1	3	1	1	2	7	-1		
at LSU	0	1	1	0	0	2	2	0	-1		
vs. Texas A&M	2	1	3	16	0	1	1	7	+2		
at Ole Miss	0	0	0	0	0	2	2	7	-2		
at Alabama	0	0	0	0	0	0	0	0			
Mississippi State	0	1	1	3	1	1	2	0	-1		
at Florida	1	0	1	7	1	1	2	6	-1		
Auburn	0	2	2	3	2	0	2	10			
FIU	0	2	2	10	0	0	0	0	+2		
Missouri											
TOTAL	5	12	17	77	5	8	13	37	+4		

DRIVE **SUPERLATIVES**

Longest Drive By No. of Plays By No. of Yards

15 4x (80 yards, 7:46) at Ole Miss, TD 91 (12 plays, 6:28) vs. Kent State, TD 8:16 (15 plays, 53 yards) at LSU, FG By Time of Possession

Shortest Drive By No. of Plays

18x (-2 yards, 0:22) vs. FIU, end of half By No. of Yards -15 (3 plays, 2:19) vs. Texas A&M, punt 0:03 (1 play, -1 yard) at Florida, end of half By Time of Possession

Opponents

13 plays 2x (73 yards, 5:40) vs. Auburn, TD 83 yards (10 plays, 5:13) at Alabama, TD 7:10 (11 plays, 45 yards) vs. Auburn, downs

Opponents

19x (11 yards, 0:04) vs. Auburn, TD -16 (3 plays, 0:49) vs. Kent State, punt 0:06 (1 play, 0 yards) vs. Texas A&M, interception

	Scoring [Orive Brea	akdown			
		NSAS	OPPONENT			
Yardage	TD	FG	TD	FG		
No drive	6	-	3	-		
Neg. Yards	-	-	-	-		
0-9	-	2	1	-		
10-19	-	1	1	1		
20-29	1	3	1	2		
30-39	3	3	3	-		
40-49	3	3	2	1		
50-59	1	3	4	6		
60-69	5	4	5	4		
70-79	13	1	12	3		
80-89	2	-	2	-		
90-99	1	-	-	-		
TOTALS	35	20	34	17		

	Gam	e-Ope	ening	Drives	
	AF	RKANS	AS	OPPONENT	5
OPP	PTS	1STS	YDS	PTS 1STS Y	DS
W. Carolina	7	0	79	0 0	6
Kent State	0	0	6	0 1	13
BYU	7	2	75	0 0	-1
at LSU	0	0	8	0 0	6
vs. Texas A&M	3	4	42	7 3	75
at Ole Miss	7	5	80	0 0	4
at Alabama	0	0	5	0 0	5
Miss. State	3	1	29	0 0	1
at Florida	7	3	75	0 0	8
Auburn	0	0	7	7 3	75
FIU	7	2	32	0 0	7
Missouri					
TOTALS	41	17	438	14 7 19	89

Second Half-Opening Drives									
	AF	RKANS	AS	OPPONENTS					
OPP	PTS	1STS	YDS	PTS 1STS YDS					
W. Carolina	0	0	-7	7 2 53					
Kent State	0	0	7	0 0 -16					
BYU	7	3	53	0 0 -2					
at LSU	3	5	53	7 3 75					
vs. Texas A&M	0	0	8	0 0 0					
at Ole Miss	3	2	37	0 2 13					
at Alabama	0	0	8	0 2 32					
Miss. State	0	1	20	0 0 1					
at Florida	3	1	57	0 1 11					
Auburn	0	0	-2	7 5 67					
FIU	0	2	50	7 4 80					
Missouri									
TOTALS	16	14	284	28 18 314					

Three & Out Drives

	ARKANSAS	OPPONENT
	THREE-&-OUTS/DRIVES	THREE-&-OUTS/DRIVES
Western Carolina	2/12 (16.7%)	3/13 (23.1%)
Kent State	2/9 (22.2%)	2/9 (22.2%)
BYU	4/15 (26.7%)	5/15 (33.3%)
at LSU	1/10 (10.0%)	1/9 (11.1%)
vs. Texas A&M	5/12 (41.7%)	1/12 (8.3%)
at Ole Miss	4/11 (36.4%)	2/12 (16.7%)
at Alabama	6/12 (50.0%)	4/12 (33.3%)
Mississippi State	3/12 (25.0%)	4/11 (36.4%)
at Florida	2/15 (13.3%)	3/15 (20.0%)
Auburn	5/13 (38.5%)	0/12 (0.0%)
FIU	1/14 (7.1%)	6/14 (42.9%)
Missouri	- (%)	- (%)
TOTALS	35/135 (25.9%)	31/134 (23.1%)

	NEED TO KNOW INFO										
Opponent	Captains	Length	Coin Toss	Kick/Receive	Helmet/Jersey/Pants	Attendance	1st Poss.	Opp. 1st Poss	. Result		
Western Carolina	Jackson, Jeffcoat, Jefferson, Sanders	3:22	ARK	KICK	Cardinal/Cardinal/White	44,397	TD	PUNT	W, 56-13		
Kent State	Jackson, Jeffcoat, Jefferson, Latham	2:45	ARK	KICK	Cardinal/Cardinal/White	73,173	PUNT	PUNT	W, 28-6		
BYU	Jackson, Jeffcoat, Jefferson, Latham	3:39	BYU	RECEIVE	Cardinal/Cardinal/White	74,821	TD	PUNT	L, 38-31		
at LSU	Jackson, Jeffcoat, Jefferson, Little	3:19	LSU	RECEIVE	Cardinal/Cardinal/Cardinal	99,648	PUNT	PUNT	L, 34-31		
vs. Texas A&M	Jefferson, Latham, Little, Sanders	3:21	TAMU	RECEIVE	White/Cardinal/White	59,437	FG	TD	L, 34-22		
at Ole Miss	Jackson, Jeffcoat, Jefferson, Sanders	3:11	ARK	KICK	Cardinal/White/Cardinal	65,478	TD	PUNT	L, 27-20		
at Alabama	Jackson, Jeffcoat, Jefferson, Latham	3:14	ALA	RECEIVE	Cardinal/White/White	100,077	PUNT	PUNT	L, 24-21		
Mississippi State	Jackson, Jeffcoat, Jefferson, Latham	2:56	ARK	KICK	Cardinal/Cardinal/White	71,505	FG	INT	L, 7-3		
at Florida	Jackson, Jeffcoat, Jefferson, Sanders	4:08	FLA	RECEIVE	White/White/White	89,782	TD	FUM V	V, 39-36 (OT)		
Auburn	Jackson, Jeffcoat, Jefferson, Latham	2:58	ARK	KICK	Cardinal/Cardinal/White	72,033	PUNT	TD	L, 48-10		
FIU	Jackson, Jeffcoat, Jefferson, latham	3:13	ARK	KICK	Cardinal/Cardinal/White	61,442	TD	DOWNS	W, 44-20		
Missouri											

ARKANSAS drive charts					S	OPPONENT DRIVE CHARTS					
Vestern	Carolina					Wester	n Carolina				
tr.	Time	Start	PI-Yds	TOP	Result	Qtr.	Time	Start	PI-Yds	TOP	Result
t	13:39	ARK21	2-79	00:36	*TOUCHDOWN	1st	15:00	WCU25	3-6	01:21	punt
t	12:06	WCU47	7-47	03:26	*TOUCHDOWN	1st	13:03	WCU25	3-(-4)	00:57	punt
:	06:49	ARK18	4-9	02:28	punt	1st	08:40	WCU25	3-6	01:51	punt
	03:10	WCU31	1-31	00:07	*TOUCHDOWN	1st	04:21	WCU22	3-(-2)	01:11	interception
	00:15	ARK25	6-14	03:16	punt	1st	02:56	WCU24	8-59	02:41	*FIELD GOAL
d	07:30	ARK06	3-4	01:30	punt	2nd	11:59	WCU15	8-46	04:29	punt
d	05:14	WCU32	5-32	02:18	*TOUCHDOWN	2nd	06:00	WCU38	2-(-7)	00:46	interception
d	02:44	WCU47	8-47	02:44	*TOUCHDOWN	2nd	02:56	WCU25	1-22	00:40	fumble
d	14:50	ARK09	3-(-7)	01:39	punt	3rd	13:11	WCU23 WCU47	6-53	02:12	*TOUCHDOWN
d	10:52	ARK31	9-69	04:39	*TOUCHDOWN	3rd		WCU47 WCU10	9-44		
d d	01:34	ARK25	6-16	02:36	punt		06:04			04:30	interception
u h	11:46	WCU48	7-48	02.50	*TOUCHDOWN	4th	14:08	WCU15	4-20	02:22	punt
		WCU40	1-40	03.31	TOUCHDOWN	4th 4th	07:55 04:19	WCU25 WCU25	9-55 13-60	03:36 04:19	interception *FIELD GOAL
ent Sta			B()//		- "						
r.	Time	Start	PI-Yds	TOP	Result	Kent S	tate				
	11:37	ARK29	3-6	01:21	punt	Qtr.	Time	Start	PI-Yds	TOP	Result
	03:15	ARK17	6-15	01:55	punt	1st	15:00	KSU25	5-13	03:23	punt
d	14:21	ARK37	3-(-12)	02:04	punt	1st	10:16	KSU19	11-51	06:52	*FIELD GOAL
ıd	06:29	ARK25	8-75	04:09	*TOUCHDOWN	1st	01:20	KSU27	1-0	00:08	interception
d	00:18	ARK14	2-12	00:18	end of half	1st	01:12	KSU25	3-3	01:51	punt
d	15:00	ARK25	4-7	01:53	downs	2nd	12:17	KSU28	10-52	05:48	*FIELD GOAL
d	12:18	ARK09	12-91	06:28	*TOUCHDOWN	2nd	02:20	KSU25	6-27	02:02	punt
d	03:10	ARK27	15-73	07:54	*TOUCHDOWN	3rd	13:07	ARK32	3-(-16)	02:02	
h	06:05	ARK05	11-61	06:05	end of game						punt
	00.03	Aititos	11 01	00.03	end of guine	3rd 4th	05:50 10:16	KSU25 KSU25	6-20 10-70	02:40 04:11	punt downs
'U			B()//		- "			110020		•	4011110
r.	Time	Start	PI-Yds	TOP	Result	BYU					
i	15:00	ARK25	4-75	01:39	*TOUCHDOWN	Qtr.	Time	Start	PI-Yds	TOP	Result
İ	10:37	ARK03	4-3	01:17	punt	1st	13:17	BYU20	3-14	01:48	punt
	08:28	ARK25	3-6	01:19	punt	1st	11:21	BYU47	3-1	00:44	punt
	06:49	ARK26	6-9	04:15	punt	1st	09:20	BYU47	2-53	00:52	*TOUCHDOWI
	02:24	ARK25	3-0	01:10	punt	1st	07:09	BYU41	3-0	00:20	punt
d	12:49	ARK28	3-7	01:53	punt	1st	02:34	ARK45	1-45	00:10	*TOUCHDOW
d	07:15	ARK30	10-70	05:32	*TOUCHDOWN	1st	01:14	BYU30	10-70	03:20	*TOUCHDOWI
ıd	01:34	BYU44	5-36	01:34	*FIELD GOAL						
d	13:38	ARK47	4-53	01:57	*TOUCHDOWN	2nd	10:56	BYU13	6-12	03:41	punt
d	10:40	ARK28	7-22	03:26	downs	2nd	01:43	BYU25	1-5	00:09	fumble
d	04:36	ARK20	6-12	02:34	interception	3rd	15:00	BYU25	3-(-2)	01:22	punt
d	01:46	ARK29	7-40	04:00	missed fg	3rd	11:41	BYU30	3-2	01:01	punt
		ARK25	3-5	04.00	•	3rd	07:14	ARK50	6-24	02:31	*FIELD GOAL
h	08:00				punt	3rd	02:02	ARK20	1-20	00:10	*TOUCHDOWI
h	04:31	ARK39	3-(-1)	00:42	fumble	4th	12:46	BYU31	9-69	04:46	*TOUCHDOW!
h	01:55	ARK32	8-37	01:55	end of game	4th	06:21	BYU24	2-(-13)	01:50	punt
LSU						4th	03:49	ARK38	6-6	01:54	missed fg
r.	Time	Start	PI-Yds	TOP	Result	at LSU					
	15:00	ARK25	3-8	01:20	punt		Timo	Ctart	DI-V-I-	TOP	Docul4
İ	12:49	ARK44	12-51	06:53	*FIELD GOAL	Qtr.	Time	Start	PI-Yds		Result
	03:06	ARK45	1-0	00:07	interception	1st	13:40	LSU14	3-6	00:51	punt
d	13:24	ARK20	12-75	06:51	*FIELD GOAL	1st	05:56	LSU25	6-39	02:50	interception
d	04:02	ARK25	8-75	03:14	*TOUCHDOWN	1st	02:59	LSU31	9-29	04:35	punt
d	00:23	ARK31	3-6	00:23	end of half	2nd	06:33	LSU25	8-68	02:31	*FIELD GOAL
u d	14:00	ARK25	15-53	08:16	*FIELD GOAL	2nd	00:48	LSU25	3-75	00:18	*TOUCHDOW!
						3rd	15:00	LSU25	3-75	01:00	*TOUCHDOW!
d	01:40	ARK25	6-75	02:29	*TOUCHDOWN	3rd	05:44	LSU25	9-75	04:04	*TOUCHDOW!
h	09:43	ARK25	10-75	04:37	*TOUCHDOWN	4th	14:11	LSU25	10-75	04:28	*TOUCHDOW!
h	00:04	ARK24	1-0	00:04	interception	4th	05:06	LSU25	9-72	05:01	*FIELD GOAL
. Texas						ve Tev	as A&M				
r.	Time	Start	PI-Yds	TOP	Result			Ctart	DI-V-I-	TOD	Dogul4
	15:00	ARK25	15-42	08:15	*FIELD GOAL	Qtr.	Time	Start	PI-Yds	TOP	Result
	02:30	ARK24	10-69	04:30	*FIELD GOAL	1st	06:45	TAMU25	8-75	04:09	*TOUCHDOW
d	10:20	ARK36	3-3	01:24	punt	2nd	13:00	TAMU25	8-51	02:34	*FIELD GOAL
d	04:56	ARK30	4-9	02:07	downs	2nd	08:56	TAMU20	9-50	04:00	missed fg
id	00:13	ARK25	1-6	00:13	end of half	2nd	02:49	ARK39	8-39	02:36	*TOUCHDOWI
d	11:05	ARK27	3-8	01:45	punt	3rd	15:00	TAMU25	1-0	00:06	interception
u d		TAMU35	3-6 4-3	00:44	*FIELD GOAL	3rd	14:54	TAMU25	8-58	03:43	*FIELD GOAL
	08:42					3rd	09:20	TAMU25	2-10	00:38	fumble
d	05:51	ARK14	2-5	00:36	interception	3rd	07:58	TAMU25	3-9	02:07	punt
1	05:15	ARK25	3-(-4)	2:00	punt	3rd	07.56	TAMU25	5-8	02.07	punt
ŀ	01:22	ARK09	4-14	2:19	punt						
h	09:59	ARK30	3-(-15)	2:19	punt	4th	14:03	TAMU33	10-37	04:04	missed fg
h	07:40	ARK35	3-(-10)	1:52	punt	4th	05:48	ARK46	2-10	00:50	fumble
	04:58	ARK36	4-64	1:05	*TOUCHDOWN	4th	03:51	ARK48	7-47	03:51	downs

					OAML IL		SOOKI	W. W. W.	1. (11) (11) (11) (11)		
		ARKANSAS	DRIVE	CHART	S			OPPONEN [*]	T DRIVE	CHART	S
at Ole	Miss					at Ole	Miss				
Qtr.	Time	Start	PI-Yds	TOP	Result	Qtr.	Time	Start	PI-Yds	TOP	Result
1st	13:54	ARK20	15-80	07:46	*TOUCHDOWN	1st	15:00	OM25	3-4	01:06	punt
1st	02:47	ARK25	3-(-1)	00:33	interception	1st	06:08	OM25	10-66	03:21	*FIELD GOAL
1st	00:29	ARK25	8-37	04:36	punt	1st	02:14	ARK03	4-3	01:45	*TOUCHDOWN
2nd	09:16	ARK31	3-2	00:54	punt	2nd	10:53	OM20	3-(-5)	01:37	punt
2nd	04:50	ARK08	3-9	02:14	punt	2nd	08:22	OM20	7-29	03:32	punt
2nd	01;34	ARK25	3-(-1)	00:26	punt	2nd	02:36	OM50	5-50	01:02	*TOUCHDOWN
3rd	15:00	ARK25	10-37	04:53	*FIELD GOAL	2nd	01:08	OM25	8-44	01:08	missed fg
3rd	07:58	OM38	11-31	05:12	*FIELD GOAL	3rd	10:07	OM25	5-13	02:09	downs
3rd	01:03	ARK28	6-72	02:52	*TOUCHDOWN	3rd	02:46	OM25	4-0	01:43	punt
4th	07:49	ARK25	3-(-1)	02:05	punt	4th	13:11	OM25	12-75	05:22	*TOUCHDOWN
4th	02:43	ARK25	5-10	01:01	interception	4th	05:44	OM33	8-63	03:01	*FIELD GOAL
at Alai	hama					4th	01:42	ARK36	4-12	01:42	end of game
Qtr.	Time	Start	PI-Yds	TOP	Result	at Ala	hama				
1st	15:00	ARK25	3-5	01:21	punt	Qtr.	Time	Start	PI-Yds	TOP	Result
1st	11:37	ARK36	7-27	02:22	*FIELD GOAL	1st	13:39	ALA11	3-5	02:02	punt
1st	06:20	ARK20	8-49	04:15	*FIELD GOAL	1st	09:15	ALAII ALA25	5-19	02:55	punt
1st	00:58	ARK25	3-9	01:53	punt	1st	02:05	ALAZS ALAZS	3-75	02.33	*TOUCHDOWN
2nd	08:46	ARK23	3-(-7)	02:04	punt	2nd	14:05	ALAZS ALA17	10-83	05:13	*TOUCHDOWN
2nd	04:41	ARK25	3-9	01:54	punt	2nd	06:42	ALA36	5-64	02:01	*TOUCHDOWN
2nd	00:50	ARK10	2-6	00:50	end of half	2nd	02:47	ALA16	7-23	01:57	punt
3rd	12:31	ARK11	3-8	01:29	punt	3rd	15:00	ALA25	6-32	02:29	punt
3rd	07:41	ARK15	3-(-4)	01:50	punt	3rd	11:02	ALA11	7-77	03:15	*FIELD GOAL
3rd	04:55	ARK23	10-77	04:22	*TOUCHDOWN	3rd	05:51	ALA29	3-3	00:56	punt
4th	13:58	ARK31	9-69	02:59	*TOUCHDOWN	3rd	00:33	ALA25	3-(-9)	01:35	punt
4th	09:59	ARK08	8-27	04:40	punt	4th	10:59	ALA25	3-0	1:00	punt
					,	4th	05:19	ALA35	9-28	05:19	end of game
Missis	sippi State										,
Qtr.	Time	Start	PI-Yds	TOP	Result	Missis	sippi State				
1st	14:25	MSU35	6-29	01:55	*FIELD GOAL	Qtr.	Time	Start	PI-Yds	TOP	Result
1st	10:25	ARK25	3-4	01:12	punt	1st	15:00	MSU25	2-1	00:35	interception
1st	05:56	ARK20	6-22	03:21	punt	1st	12:30	MSU25	4-17	02:05	punt
2nd	13:03	ARK25	3-(-7)	01:21	punt	1st	09:13	MSU10	5-36	03:17	punt
2nd	09:37	ARK30	5-15	03:25	punt	1st	02:35	MSU31	9-69	04:32	*TOUCHDOWN
2nd	02:12	ARK16	5-5	02:12	end of half	2nd	11:42	MSU34	3-5	02:05	punt
3rd	14:52	ARK26	7-21	03:19	fumble	2nd	06:12	MSU16	6-30	04:00	punt
3rd	10:00	ARK11	10-51	06:06	punt	3rd	11:33	ARK47	3-1	01:33	punt
4th	13:54	ARK29	9-19	04:43	interception	3rd	03:54	MSU03	7-25	05:00	punt
4th	06:55	ARK25	3-(-9)	01:44	punt	4th	09:11	MSU31	3-4	02:16	punt
4th	02:56	ARK17	4-3	00:45	downs	4th	05:11	ARK46	3-(-11)	02:15	punt
4th	01:14	ARK20	8-32	01:14	downs	4th	02:11	ARK20	4-9	00:57	missed fg
at Flor	rida					at Floi	rida				
Qtr.	Time	Start	PI-Yds	TOP	Result	Qtr.	Time	Start	PI-Yds	TOP	Result
1st	15:00	ARK25	7-75	02:54	*TOUCHDOWN	1st	12:06	UF25	1-8	00:12	fumble
1st	10:20	ARK07	3-(-1)	01:58	punt	1st	11:48	UF34	3-1	01:28	punt
1st	05:28	ARK30	3-2	01:11	punt	1st	08:22	ARK33	6-33	02:49	*TOUCHDOWN
1st	02:04	ARK25	4-25	01:11	interception	1st	04:17	ARK42	4-42	02:13	*TOUCHDOWN
2nd	14:07	ARK45	6-2	03:12	punt	1st	00:53	UF09	3-1	01:46	punt
2nd	07:34	ARK18	8-64	02:55	*FIELD GOAL	2nd	10:55	UF20	5-10	03:21	punt
2nd	00:29	ARK25	1-(-2)	00:29	end of half	2nd	04:39	UF25	12-46	04:10	*FIELD GOAL
3rd	12:49	ARK20	7-57	02:15	*FIELD GOAL	3rd	14:54	UF30	6-11	02:05	punt
3rd	08:57	UF46	8-14	02:22	missed fg	3rd	10:34	UF25	3-(-2)	01:37	punt
3rd	03:23	ARK10	4-22	01:37	fumble	3rd	06:35	UF32	5-13	03:12	punt
3rd	01:30	ARK30	10-66	03:36	*FIELD GOAL	3rd	01:46	ARK32	1-32	00:08	*TOUCHDOWN
4th	07:53	ARK16	10-84	03:27	*TOUCHDOWN	4th	12:54	UF25	12-59	04:56	*FIELD GOAL
4th	03:02	ARK25	8-44	02:18	*FIELD GOAL	4th	04:19	UF28	3-72	01:17	*TOUCHDOWN
4th	00:00	ARK26	1-(-1)	00:03	end of half	4th	00:44	UF25	6-49	00:41	missed fg
OT1	00:00	UF25	3-25	00:00	*TOUCHDOWN	0T1	00:00	ARK25	4-4	00:00	*FIELD GOAL

- AIN	KANSAS I			
			IIAKIO	
Time	Start	PI-Yds	ТОР	Result
				punt
			*	punt
				punt
				*FIELD GOAL
				punt
				punt
				fumble
				punt
				fumble
				punt
00:14	ARK25	3-75	00:39	*TOUCHDOWN
09:26	ARKO9	5-11	02:11	punt
00:05	ARK46	1-0	00:05	end of game
				,
nternational				
Time	Start	PI-Yds	TOP	Result
13:42	FIU32	5-32	01:20	*TOUCHDOWN
10:36	ARK22	4-18	01:41	punt
07:34	ARK15	5-15	01:37	punt
01:15	ARK25	12-75	04:17	*TOUCHDOWN
08:20	ARK21	10-66	03:35	*FIELD GOAL
02:47	ARK35	5-65	01:39	*TOUCHDOWN
00:22	ARK20	1-(-2)	00:22	end of half
14:52	ARK34	8-50	01:59	missed fg
10:05	ARK32	11-38	03:49	missed fg
05:20	ARK34	6-66	02:08	*TOUCHDOWN
02:31	FIU46	7-25	02:36	*FIELD GOAL
13:12	FIU40	6-17	03:13	*FIELD GOAL
07:16	ARK20	3-8	01:49	punt
03:21	ARK29	5-22	03:21	end of game
	09:26 00:05 nternational Time 13:42 10:36 07:34 01:15 08:20 02:47 00:22 14:52 10:05 05:20 02:31 13:12 07:16	10:38 ARK12 06:28 ARK25 03:30 AUB22 14:44 ARK15 09:08 ARK20 01:11 ARK25 15:00 ARK25 09:26 ARK25 07:08 ARK25 00:14 ARK25 09:26 ARK09 00:05 ARK46 **Time Start** 13:42 FIU32 10:36 ARK22 07:34 ARK15 01:15 ARK25 08:20 ARK21 02:47 ARK35 00:22 ARK21 10:247 ARK35 00:22 ARK21 10:05 ARK34 10:05 ARK34 10:05 ARK34 02:31 FIU46 13:12 FIU40 07:16 ARK20	10:38 ARK12 3-9 06:28 ARK25 3-6 03:30 AUB22 4-2 14:44 ARK15 9-35 09:08 ARK20 6-34 01:11 ARK25 4-2 15:00 ARK25 3-(-2) 09:26 ARK25 6-60 07:08 ARK25 3-1 00:14 ARK25 3-75 09:26 ARK09 5-11 00:05 ARK46 1-0 **Time Start PI-Yds** 13:42 FIU32 5-32 10:36 ARK22 4-18 07:34 ARK15 5-15 01:15 ARK25 12-75 08:20 ARK21 10-66 02:47 ARK35 5-65 00:22 ARK20 1-(-2) 11:38 05:20 ARK34 8-50 10:05 ARK34 6-66 02:31 FIU46 7-25 13:12 FIU40 6-17 07:16 ARK20 3-8	10:38 ARK12 3-9 01:33 06:28 ARK25 3-6 01:20 03:30 AUB22 4-2 01:36 14:44 ARK15 9-35 03:45 09:08 ARK20 6-34 02:17 01:11 ARK25 4-2 00:50 15:00 ARK25 3-(-2) 01:35 09:26 ARK25 6-60 02:14 07:08 ARK25 3-1 01:41 00:14 ARK25 3-75 00:39 09:26 ARK09 5-11 02:11 00:05 ARK46 1-0 00:05 **Ternational** Time Start PI-Yds TOP 13:42 FIU32 5-32 01:20 10:36 ARK22 4-18 01:41 07:34 ARK15 5-15 01:37 01:15 ARK25 12-75 04:17 08:20 ARK21 10-66 03:35 02:47 ARK35 5-65 01:39 00:22 ARK20 1-(-2) 00:22 11:52 ARK34 8-50 01:59 10:05 ARK32 11-38 03:49 05:20 ARK34 6-66 02:08 02:31 FIU46 7-25 02:36 13:12 FIU40 6-17 03:13 07:16 ARK20 3-8 01:49

		OPPONEN'	DRIVE	CHART	S
Aubur	n				
Qtr.	Time	Start	PI-Yds	TOP	Result
1st	15:00	AUB25	6-75	02:23	*TOUCHDOWN
1st	09:05	AUB44	6-56	02:37	*TOUCHDOWN
1st	05:08	AUB41	4-17	01:38	interception
1st	01:47	AUB20	5-21	02:03	punt
2nd	10:59	AUB14	4-34	01:51	punt
2nd	06:51	AUB05	13-73	05:40	*FIELD GOAL
2nd	00:21	ARK24	3-11	00:21	*FIELD GOAL
3rd	13:25	AUB33	9-67	03:59	*TOUCHDOWN
3rd	07:12	ARK11	1-11	00:04	*TOUCHDOWN
3rd	05:27	AUB35	8-65	05:13	*TOUCHDOWN
4th	14:35	AUB25	8-52	05:09	interception
4th	07:15	AUB09	11-45	07:10	downs
Florida	a Internatio	nal			
Qtr.	Time	Start	PI-Yds	TOP	Result
1st	15:00	FIU25	4-7	01:18	downs
1st	12:22	FIU25	3-75	01:40	*TOUCHDOWN
1st	08:55	FIU19	3-4	01:21	punt
1st	05:57	FIU25	9-75	04:36	*TOUCHDOWN
2nd	11:58	FIU25	3-7	01:05	interception
2nd	10:53	FIU25	3-1	02:33	punt
2nd	04:45	FIU25	3-(-4)	01:58	punt
2nd	01:08	FIU25	8-58	00:46	missed fg
3rd	12:53	FIU20	7-80	02:42	*TOUCHDOWN
3rd	06:16	FIU30	3-1	00:56	punt
3rd	03:12	FIU25	2-2	00:41	interception
4th	14:55	FIU25	3-0	01:43	punt
4th	09:59	FIU25	6-27	02:43	punt
4th	05:27	FIU30	3-1	02:06	punt
					•

RAZORBACKS BY POSITION

No.	Name	Ht.	Wt.	CI.	Hometown (Previous School)
1	KJ Jefferson	6-3	247	R-Sr.	Sardis, Miss. (North Panola HS)
3	Malachi Singleton	6-1	228	Fr.	Kennesaw, Ga. (North Cobb HS)
6	Jacolby Criswell	6-1	230	R-Jr.	Morrilton, Ark. (UNC)
10	Cade Fortin	6-3	220	*R-Sr.	Suwanee, Ga. (USF)
19	Rykar Acebo	6-4	197	R-Fr.	Jonesboro, Ark. (Jonesboro HS)
RB (•	0 1	121	N 11.	Jones Boro, Ark. (Jones Boro 115)
0	AJ Green	5-11	205	Jr.	Tulsa, Okla. (Union HS)
5	Raheim Sanders	6-2	242	Jr.	Rockledge, Fla. (Rockledge HS)
7	Rashod Dubinion	5-10	216	So.	Ellenwood, Ga. (Cedar Grove HS)
20	Dominique Johnson	6-1	252	R-Jr.	Crowley, Texas (Crowley HS)
21	Emmanuel Crawford	5-10	168	Fr.	Grove, Okla. (Grove HS)
22	Jezreel Bachert	6-1	209	R-Fr.	Big Sandy, Texas (Big Sandy HS)
23	Isaiah Augustave	6-2	208	Fr.	Naples, Fla. (Naples HS)
WR ((15)				
2	Andrew Armstrong	6-4	201	R-Sr.	Dallas, Texas (Texas A&M-Commerce)
4	Isaac TeSlaa	6-4	216	Sr.	Hudsonville, Mich. (Hillsdale College)
13	Jaedon Wilson	6-3	179	R-So.	DeSoto, Texas (DeSoto HS)
14	Bryce Stephens	6-0	181	R-So.	Oklahoma City, Okla. (John Marshall HS)
15	Chris Harris	5-10	186	R-Jr.	Dumas, Ark. (Dumas HS)
16	Isaiah Sategna	5-11	180	R-Fr.	Fayetteville, Ark. (Fayetteville HS)
17	Tyrone Broden	6-7	195	R-Sr.	Detroit, Mich. (Bowling Green)
18	Chris Rhodes	6-0	179	R-So.	Independence, Mo. (Butler CC)
82	Kaylon Morris	6-2	187	Fr.	Fayetteville, Ark. (Fayetteville HS)
83	Dazmin James	6-2	186	Fr.	Clayton, N.C. (Clayton HS)
84	Marlon Crockett	6-4	211	R-So.	Searcy, Ark. (Memphis)
85	Jace Petty	5-8	170	R-Fr.	Frisco, Texas (Frisco Independence HS)
86	Kalil Girault	6-0	187	R-So.	Haslet, Texas (Eaton HS)
87	Kamron Bibby	6-2	183	R-Fr.	El Dorado, Ark. (El Dorado HS)
88 TE (Davion Dozier	6-4	205	Fr.	Moody, Ala. (Moody HS)
8	Ty Washington	6-4	247	R-Fr.	Leesburg, Ga. (Lee County HS)
9	Luke Hasz	6-3	242	Fr.	Bixby, Okla. (Bixby HS)
30	Var'keyes Gumms	6-3	242	R-So.	Houston, Texas (North Texas)
34	Hunter Talley	6-4	251	R-Fr.	Siloam Springs, Ark. (Siloam Springs HS)
44	Francis Sherman	6-3	247	Sr.	Bay Village, Ohio (Louisville)
47	Maddox Lassiter	6-3	238	Fr.	Warren, Ark. (Warren HS)
80	Shamar Easter	6-5	223	Fr.	Ashdown, Ark. (Ashdown HS)
89	Nathan Bax	6-4	250	*R-Sr.	Jefferson City, Mo. (Illinois State)
0L (22)				
50	Cole Carson	6-5	302	R-So.	Bogata, Texas (Rivercrest HS)
51	Devon Manuel	6-9	310	R-So.	Sunset, La. (Beau Chene HS)
53	Ty'Kieast Crawford	6-5	326	Sr.	Carthage, Texas (Charlotte)
54	Joey Su'a	6-4	346	Fr.	Bentonville, Ark. (Bentonville HS)
55	Beaux Limmer	6-5	307	R-Sr.	Tyler, Texas (Tyler Lee HS)
56	Amaury Wiggins	6-3	310	R-So.	Pensacola, Fla. (Coffeyville CC)
59	Eli Henderson	6-4	290	R-Fr.	Duncan, S.C. (Byrnes HS)
60	Luke Johnston	6-5	231	Fr.	Addison, Texas (Trinity Christian Academy)
62	Brady Latham	6-5	312	R-Sr.	Jenks, Okla. (Jenks HS)
63	Terry Wells	6-5	310	R-So.	Parkin, Ark. (Wynne HS)
65	Aaron Smith	6-6	289	Fr.	Conway, Ark. (Conway HS)
66	Kai Hamilton	6-4	299	R-Fr.	Hope, Ark. (Hope HS)
67	Josh Street	6-6	311	R-So.	Bentonville, Ark. (Bentonville HS)
70	Paris Patterson	6-6	350	Fr.	East St. Louis, III. (East St. Louis HS)
71	Brock Burns	6-4	272	R-Fr.	Ozark, Ark. (Ozark HS)
72	Andrew Chamblee	6-6	304	R-Fr.	Maumelle, Ark. (Maumelle HS)
73	Brooks Edmonson	6-4	315	R-Fr.	Bryant, Ark. (Bryant HS)
74 75	Luke Brown	6-6	313	Fr.	Paris, Tenn. (Paris HS)
75 76	Patrick Kutas	6-5	313	So.	Memphis, Tenn. (Christian Brothers HS)
76 70	E'Marion Harris	6-7	292	R-Fr.	Little Rock, Ark. (Joe T. Robinson HS)
78 79	Joshua Braun	6-6 6-8	348	R-Jr.	Live Oak, Fla. (Florida)
17	Tommy Varhall	6-8	345	R-So.	Overland Park, Kan. (Maryland)

RAZORBACKS BY POSITION

	RAZO	RB.	ACI	KS B	Y POSITION
No.	Name	Ht.	Wt.	CI.	Hometown (Previous School)
DB (•				
1	Lorando Johnson	6-0	193	R-Jr.	Lancaster, Texas (Baylor)
2 4	Dwight McGlothern Malik Chavis	6-2 6-2	188 194	Sr. R-Sr.	Houston, Texas (LSU) Rison, Ark. (Rison HS)
8	Jayden Johnson	6-2	206	Jr.	Cedartown, Ga. (Cedartown HS)
11	Jaylon Braxton	6-0	185	Fr.	Frisco, Texas (Lone Star HS)
13	Alfahiym Walcott	6-2	210	*Sr.	Wilmington, N.C. (Baylor)
14	RJ Johnson	6-2	180	Fr.	Locust Grove, Ga. (Eagles Landing Christian)
15	Jaheim Singletary	6-2	187	R-Fr.	Jacksonville, Fla. (Georgia)
17	Hudson Clark	6-2	188	R-Sr.	Dallas, Texas (Highland Park HS)
18 19	TJ Metcalf Dallas Young	6-1 6-0	206 194	Fr. Fr.	Birmingham, Ala. (Pinson Valley HS)
21	Jaylen Lewis	6-0	182	R-Fr.	Gardendale, Ala. (Gardendale HS) Brownsville, Tenn. (Haywood HS)
24	LaDarrius Bishop	6-0	183	*R-Sr.	
24	Quincey McAdoo	6-2	187	So.	Clarendon, Ark. (Clarendon HS)
25	Kee'yon Stewart	6-0	185	R-Sr.	Houston, Texas (TCU)
26	Christian Ford	6-0	181	Fr.	McKinney, Texas (McKinney HS)
30	Ethan Joseph	6-2	205	R-Fr.	Alpharetta, Ga. (King's Ridge Christian)
31	Courtney Snelling	5-11	167	R-Sr.	Little Rock, Ark. (Joe T. Robinson HS)
32 33	Landon Phipps Dylan Hasz	6-0 5-11	191 193	R-Fr. Fr.	Springdale, Ark. (Springdale HS) Bixby, Okla. (Bixby HS)
34	Jabrae Shaw	5-10	196	Fr.	Pine Bluff, Ark. (Mills HS)
38	Anton Pierce	6-2	218	Fr.	Little Rock, Ark. (Mills HS)
39	Aidan McCowan	5-10	160	R-Fr.	Frisco, Texas (Frisco Independence HS)
47	Braylon Watson	6-2	201	R-Fr.	Malvern, Ark. (Malvern HS)
49	John Paul Pickens	6-0	183	R-Fr.	Jonesboro, Ark. (Jonesboro HS)
LB (•		000	*5.0	AU 1 0 (USE)
3	Antonio Grier	6-1	230	*R-Sr.	
20 22	Alex Sanford Brad Spence	6-1 6-2	227 237	Fr. Fr.	Oxford, Miss. (Oxford HS) Houston, Texas (Klein Forest HS)
23	Carson Dean	6-4	234	Fr.	Frisco, Texas (Hebron HS)
27	Chris Paul Jr.	6-1	233	R-So.	Cordele, Ga. (Crisp County HS)
28	Jaheim Thomas	6-4	240	R-Jr.	Cincinnati, Ohio (Cincinnati)
35	Mani Powell	6-3	231	So.	Fayetteville, Ark. (Fayetteville HS)
36	Jordan Crook	6-0	220	So.	Duncanville, Texas (Duncanville HS)
43	Brooks Both	6-0	230	R-Jr.	Harrison, Ark. (Harrison HS)
44 52	Kaden Henley Donovan Whitten	6-2 6-3	230 242	R-Fr. Fr.	Springdale, Ark. (Shiloh Christian Academy) Arkadelphia, Ark. (Arkadelphia HS)
57	Mason Schueck	6-2	225	R-Fr.	Little Rock, Ark. (Pulaski Academy)
DL (0 2			zatao noony ama (a didom nooddomy)
0	Nico Davillier	6-4	268	So.	Maumelle, Ark. (Maumelle HS)
5	Cameron Ball	6-5	319	R-So.	Atlanta, Ga. (Tri-Cities HS)
6	John Morgan III	6-2	270		Upper Marlboro, Md. (Pitt)
7 9	Trajan Jeffcoat Taurean Carter	6-4 6-3	281	*R-Sr.	Columbia, S.C. (Irmo HS/Missouri) Mansfield, Texas (Mansfield Legacy HS)
10	Anthony Booker Jr.	6-4	303 351	R-Sr. R-Sr.	Cincinnati, Ohio (Maryland)
40	Landon Jackson	6-7	281	Jr.	Texarkana, Texas (LSU)
41	Kyle Thompson	6-3	284	R-Fr.	Aledo, Texas (Aledo HS)
50	Eric Gregory	6-4	318	R-Sr.	Memphis, Tenn. (IMG Academy)
55	JJ Hollingsworth	6-3	273	R-Fr.	Greenland, Ark. (Greenland HS)
56	Zach Williams	6-4	250	*Sr.	Little Rock, Ark. (Joe T. Robinson HS)
58 on	Jashaud Stewart	6-2 6-5	257	Sr. D-Sr	Jonesboro, Ark. (Jonesboro HS)
90 93	Marcus Miller Keivie Rose	6-5 6-3	296 303	R-Sr. R-Sr.	Warren, Ark. (Warren HS) Henderson, Texas (Louisiana Tech)
93 94	Jon Hill	6-5	248	R-So.	Dumas, Ark. (Dumas HS)
95	lan Geffrard	6-5	394	Fr.	Mableton, Ga. (Whitefield Academy)
97	Quincy Rhodes Jr.	6-6	289	Fr.	N. Little Rock, Ark. (N. Little Rock HS)
99	Kaleb James	6-4	276	Fr.	Mansfield, Texas (Mansfield HS)
	cialists (10)				
28	Blake Ford (K)	6-1 6-2	225 170	R-Fr.	Arlington, Texas (Lamar HS)
29 30	Cam Little (K/P) Ashton Ngo (LS)	6-2 5-11	179 233	Jr. Jr.	Moore, Okla. (Southmoore HS) Andover, Kan. (Hutchinson CC)
31	Max Fletcher (P)	5-11 6-5	233 174	So.	Melbourne, Australia (ProKick Australia)
37	Devin Bale (P)	6-3	211	Jr.	La Jolla, Calif. (Northern Colorado)
39	Tyler Larco (K/P)	5-9	178	R-Jr.	Miami, Fla. (UT Martin)
46	Owen Lawson (P)	6-3	185	R-Jr.	Kansas City, Mo. (Coffeyville CC)
48	Eli Stein (LS)	6-3	231	So.	Cambridge, Wisc. (Cambridge HS)
52	Max Schmidly (LS)	6-3	207	Fr.	Charlotte, N.C. (Myers Park HS)
90	Vito Calvaruso (K)	6-3	200	Sr.	Jefferson City, Mo. (Wisconsin)

ALPHABETICAL ROSTER

No. Name Rykar Acebo.......QB 19 Andrew Armstrong.....WR 2 23 Isaiah Augustave.....RB 22 Jezreel Bachert.....RB 37 Devin BaleP Cameron Ball......DL 5 89 Nathan BaxTE 87 Kamron BibbyWR 24 LaDarrius BishopDB Anthony Booker Jr.....DL 10 43 Brooks Both.....LB Joshua Braun.....OL 78 Jaylon Braxton.....DB 11 17 Tyrone Broden.....WR Luke Brown......OL 74 Brock Burns......OL 71 Vito Calvaruso.....K 50 Cole Carson......OL 9 Taurean Carter......DL Andrew ChambleeOL 72 Malik ChavisDB 4 17 Hudson Clark......DB Emmanuel Crawford.....RB 21 53 Ty'Kieast Crawford......OL Jacolby Criswell......QB 6 Marlon CrockettWR 84 36 Jordan Crook.....LB 0 Nico Davillier.....DL Carson Dean.....LB 23 88 Davion DozierWR Rashod Dubinion.....RB 80 Shamar Easter.....TE Brooks EdmonsonOL 73 31 Max FletcherP Blake Ford......K 28 Christian Ford......DB Cade Fortin......QB 26 10 95 lan Geffrard......DL Kalil Girault.....WR 86 0 AJ Green.....RB Antonio GrierLB 3 50 Eric GregoryDL Var'Keyes Gumms.....TE 30 Kai Hamilton......OL 66 Chris HarrisWR 15 76 E'Marion Harris......OL 33 Dylan Hasz.....DB Luke Hasz.....TE 9 Eli HendersonOL 59 Kaden Henley.....LB 44 94 Jon Hill......DL 55 JJ Hollingsworth......DL 40 Landon Jackson.....DL 83 Dazmin JamesWR 99 Kaleb James.....DL Trajan Jeffcoat......DL KJ Jefferson......QB Dominique Johnson.....RB 20 Jayden JohnsonDB 8 Lorando JohnsonDB RJ Johnson......DB 14 Luke Johnston......OL 60 Ethan Joseph......DB 30 75 Patrick Kutas......OL 46 Owen Lawson.....P 39 Tyler LarcoK/P Maddox Lassiter......TE Brady Latham......OL 47 62 21 Jaylen LewisDB 55 Beaux Limmer......OL 29 Cam Little......K/P

NUMERICAL ROSTER

			INO	VII — II	CICA	- 11/	UC.
No.	Name	Pos.	Ht.	Wt.	CI.	Exp.	
0	Nico Davillier	DL	6-4	268	So.	1L	
0	AJ Green	RB	5-11	205	Jr.	2L	
1	KJ Jefferson	QB	6-3	247	R-Sr.	3L	
1	Lorando Johnson	DB	6-0	193	R-Jr.	TR	
2	Andrew Armstrong	WR	6-4	201	R-Sr.	TR	
2	Dwight McGlothern	DB	6-2	188	Sr.	1L	
3	Antonio Grier	LB	6-1	230	*R-Sr.	TR	
3	Malachi Singleton	QB	6-1	228	Fr.	HS	
4	Malik Chavis	DB	6-2	194	R-Sr.	3L	
4	Isaac TeSlaa	WR	6-4	216	Sr.	TR	
5	Cameron Ball	DL	6-5	319 242	R-So.	1L	
5 6	Raheim Sanders Jacolby Criswell	RB QB	6-2 6-1	230	Jr. R-Jr.	2L TR	
6	John Morgan III	DL	6-2	270	*R-Sr.	TR	Up
7	Rashod Dubinion	RB	5-10	216	So.	1L	υļ
7	Trajan Jeffcoat	DL	6-4	281	*R-Sr.	TR	
8	Jayden Johnson	DB	6-2	206	Jr.	2L	
8	Ty Washington	TE	6-4	247	R-Fr.	RS	
9	Taurean Carter	DL	6-3	303	R-Sr.	2L	
9	Luke Hasz	TE	6-3	242	Fr.	HS	
10	Anthony Booker Jr.	DL	6-4	351	R-Sr.	TR	
10	Cade Fortin	QB	6-3	220	*R-Sr.	1L	
11	Jaylon Braxton	DB	6-0	185	Fr.	HS	
13	Alfahiym Walcott	DB	6-2	210	*Sr.	TR	
13	Jaedon Wilson	WR	6-3	179	R-So.	1L	
14	RJ Johnson	DB	6-2 6-0	180	Fr. R-So.	HS 1L	
14 15	Bryce Stephens Chris Harris	WR WR	5-10	181 186	R-Jr.	SQ	
15	Jaheim Singletary	DB	6-2	187	R-Fr.	TR	
16	Isaiah Sategna	WR	5-11	180	R-Fr.	RS	
17	Tyrone Broden	WR	6-7	195	R-Sr.	TR	
17	Hudson Clark	DB	6-2	188	R-Sr.	3L	
18	TJ Metcalf	DB	6-1	206	Fr.	HS	
18	Chris Rhodes	WR	6-0	179	R-So.	TR	
19	Rykar Acebo	QB	6-4	197	R-Fr.	RS	
19	Dallas Young	DB	6-0	194	Fr.	HS	
20	Dominique Johnson	RB	6-1	252	R-Jr.	2L	
20	Alex Sanford	LB	6-1	227	Fr.	HS	
21 21	Emmanuel Crawford	RB DB	5-10 6-0	168 182	Fr. R-Fr.	HS RS	
22	Jaylen Lewis Jezreel Bachert	RB	6-0 6-1	209	R-Fr.	HS	
22	Brad Spence	LB	6-2	237	Fr.	HS	
23	Isaiah Augustave	RB	6-2	208	Fr.	HS	
23	Carson Dean	LB	6-4	234	Fr.	HS	
24	LaDarrius Bishop	DB	6-0	183	*R-Sr.	4L	
24	Quincey McAdoo	DB	6-2	187	So.	1L	
25	Kee'yon Stewart	DB	6-0	185	R-Sr.	TR	
26	Christian Ford	DB	6-0	181	Fr.	HS	
27	Chris Paul Jr.	LB	6-1	233	R-So.	1L	
28	Blake Ford	K	6-1	225	R-Fr.	RS	
28 29	Jaheim Thomas Cam Little	LB K/P	6-4 6-2	240 179	R-Jr.	TR 2L	
30	Var'keyes Gumms	TE	6-3	242	Jr. R-So.	TR	
30	Ethan Joseph	DB	6-2	205	R-Fr.	RS	
30	Ashton Ngo	LS	5-11	233	Jr.	TR	
31	Max Fletcher	Р	6-5	174	So.	1L	
31	Courtney Snelling	DB	5-11	167	R-Sr.	SQ	
32	Landon Phipps	DB	6-0	191	R-Fr.	RS	
33	Dylan Hasz	DB	5-11	193	Fr.	HS	
34	Jabrae Shaw	DB	5-10	196	Fr.	HS	
34	Hunter Talley	TE	6-4	251	R-Fr.	RS	
35	Mani Powell	LB	6-3	231	So.	1L	
36	Jordan Crook	LB	6-0	220	So.	1L	
37	Devin Bale	P	6-3	211	Jr. Er	TR	L
38 39	Anton Pierce Tyler Larco	DB K/P	6-2 5-9	218 178	Fr. R-Jr.	HS TR	
39	Aidan McCowan	DB	5-9 5-10	160	R-Jr. R-Fr.	HS	
40	Landon Jackson	DL	6-7	281	Jr.	1L	
41	Kyle Thompson	DL	6-3	284	R-Fr.	RS	
43	Brooks Both	LB	6-0	230	R-Jr.	1L	
44	Kaden Henley	LB	6-2	230	R-Fr.	RS	
44	Francis Sherman	TE	6-3	247	Sr.	TR	
46	Owen Lawson	Р	6-3	185	R-Jr.	TR	

Hometown (High School/Previous School)
Maumelle, Ark. (Maumelle HS) Tulsa, Okla. (Union HS)
Sardis, Miss. (North Panola HS)
Lancaster, Texas (Lancaster HS/Baylor)
Dallas, Texas (Bishop Dunne HS/TAMUC)
Houston, Texas (Klein Oak HS/LSU)
Atlanta, Ga. (Mays HS/USF)
Kennesaw, Ga. (North Cobb HS)
Rison, Ark. (Rison HS) Hudsonville, Mich. (Unity Christian/Hillsdale)
Atlanta, Ga. (Tri-Cities HS)
Rockledge, Fla. (Rockledge HS)
Morrilton, Ark. (Morrilton HS/UNC)
Upper Marlboro, Md. (DeMatha Catholic HS/Pitt)
Ellenwood, Ga. (Cedar Grove HS)
Columbia, S.C. (Irmo HS/Missouri)
Cedartown, Ga. (Cedartown HS)
Leesburg, Ga. (Lee County HS) Mansfield, Texas (Mansfield Legacy HS)
Bixby, Okla. (Bixby HS)
Cincinnati, Ohio (Winton Woods HS/Maryland)
Suwanee, Ga. (North Gwinnett HS/USF)
Frisco, Texas (Lone Star HS)
Wilmington, N.C. (Laney HS/Baylor)
DeSoto, Texas (DeSoto HS)
Locust Grove, Ga. (Eagles Landing Christian)
Oklahoma City, Okla. (John Marshall HS)
Dumas, Ark. (Dumas HS) Jacksonville, Fla. (Riverside HS/Georgia)
Fayetteville, Ark. (Fayetteville HS)
Detroit, Mich. (West Bloomfield HS/BGSU)
Dallas, Texas (Highland Park HS)
Birmingham, Ala. (Pinson Valley HS)
Independence, Mo. (Truman HS/Butler CC)
Jonesboro, Ark. (Jonesboro HS)
Gardendale, Ala. (Gardendale HS)
Crowley, Texas (Crowley HS) Oxford, Miss. (Oxford HS)
Grove, Okla. (Grove HS)
Brownsville, Tenn. (Haywood HS)
Big Sandy, Texas (Big Sandy HS)
Houston, Texas (Klein Forest HS)
Naples, Fla. (Naples HS)
Frisco, Texas (Hebron HS)
Ashdown, Ark. (Ashdown HS)
Clarendon, Ark. (Clarendon HS) Houston, Texas (North Shore HS/TCU)
McKinney, Texas (McKinney HS)
Cordele, Ga. (Crisp County HS)
Arlington, Texas (Lamar HS)
Cincinnati, Ohio (Princeton HS/Cincinnati)
Moore, Okla. (Southmoore HS)
Houston, Texas (Dekaney HS/North Texas)
Alpharetta, Ga. (King's Ridge Christian)
Andover, Kan. (Andover HS/Hutchinson CC) Melbourne, Australia (ProKick Australia)
Little Rock, Ark. (Joe T. Robinson HS)
Springdale, Ark. (Springdale HS)
Bixby, Okla. (Bixby HS)
Pine Bluff, Ark. (Mills HS)
Siloam Springs, Ark. (Siloam Springs HS)
Fayetteville, Ark. (Fayetteville HS)
Duncanville, Texas (Duncanville HS)
La Jolla, Calif. (La Jolla HS/Northern Colorado) Little Rock, Ark. (Mills HS)
Miami, Fla. (Miami Palmetto HS/UT Martin)
Frisco, Texas (Frisco Independence HS)
Texarkana, Texas (Pleasant Grove HS/LSU)
Aledo, Texas (Aledo HS)
Harrison, Ark. (Harrison HS)
Springdale, Ark. (Shiloh Christian Academy)

Bay Village, Ohio (Bay HS/Louisville)

Kansas City, Mo. (Rockhurst HS/Coffeyvile CC)

51

24

Devon ManuelOL

Quincey McAdoo.....DB

NUMERICAL ROSTER

No.	Name	Pos.	Ht.	Wt.	CI.	Ехр	. Hometown (High School/Previous School)
47	Maddox Lassiter	TE	6-3	238	Fr.	HS	Warren, Ark. (Warren HS)
47	Braylon Watson	DB	6-2	201	R-Fr.	RS	Malvern, Ark. (Malvern HS)
48	Eli Stein	LS	6-3	231	So.	1L	Cambridge, Wisc. (Cambridge HS)
49	John Paul Pickens	DB	6-0	183	R-Fr.	RS	Jonesboro, Ark. (Jonesboro HS)
50	Cole Carson	0L	6-5	302	R-So.	SQ	Bogata, Texas (Rivercrest HS)
50	Eric Gregory	DL	6-4	318	R-Sr.	3L	Memphis, Tenn. (IMG Academy)
51	Devon Manuel	0L	6-9	310	R-So.	1L	Sunset, La. (Beau Chene HS)
52	Max Schmidly	LS	6-3	207	Fr.	HS	Charlotte, N.C. (Myers Park HS)
52	Donovan Whitten	LB	6-3	242	Fr.	HS	Arkadelphia, Ark. (Arkadelphia HS)
53	Ty'Kieast Crawford	0L	6-5	326	Sr.	2L	Carthage, Texas (Carthage HS/Charlotte)
54	Joey Su'a	0L	6-4	346	Fr.	HS	Bentonville, Ark. (Bentonville HS)
55	JJ Hollingsworth	DL	6-3	273	R-Fr.	RS	Greenland, Ark. (Greenland HS)
55	Beaux Limmer	0L	6-5	307	R-Sr.	3L	Tyler, Texas (Tyler Lee HS)
56	Amaury Wiggins	0L	6-3	310	R-So.	TR	Pensacola, Fla. (Pine Forrest HS/Coffeyville CC)
56	Zach Williams	DL	6-4	250	*Sr.	4L	Little Rock, Ark. (Joe T. Robinson HS)
57	Mason Schueck	LB	6-2	225	R-Fr.	RS	Little Rock, Ark. (Pulaski Academy)
58	Jashaud Stewart	DL	6-2	257	Sr.	3L	Jonesboro, Ark. (Jonesboro HS)
59	Eli Henderson	0L	6-4	290	R-Fr.	RS	Duncan, S.C. (Byrnes HS)
60	Luke Johnston	0L	6-5	231	Fr.	HS	Addison, Texas (Trinity Christian Academy)
62	Brady Latham	0L	6-5	312	R-Sr.	3L	Jenks, Okla. (Jenks HS)
63	Terry Wells	0L	6-5	310	R-So.	SQ	Parkin, Ark. (Wynne HS)
65	Aaron Smith	0L	6-6	289	Fr.	HS	Conway, Ark. (Conway HS)
66	Kai Hamilton	0L	6-4	299	R-Fr.	RS	Hope, Ark. (Hope HS)
67	Josh Street	0L	6-6	311	R-So.	1L	Bentonville, Ark. (Bentonville HS)
70	Paris Patterson	0L	6-6	350	Fr.	HS	East St. Louis, III. (East St. Louis HS)
71	Brock Burns	0L	6-4	272	R-Fr.	RS	Ozark, Ark. (Ozark HS)
72	Andrew Chamblee	0L	6-6	304	R-Fr.	RS	Maumelle, Ark. (Maumelle HS)
73	Brooks Edmonson	0L	6-4	315	R-Fr.	RS	Bryant, Ark. (Bryant HS)
74	Luke Brown	0L	6-6	313	Fr.	HS	Paris, Tenn. (Paris HS)
75	Patrick Kutas	0L	6-5	313	So.	1L	Memphis, Tenn. (Christian Brothers HS)
76	E'Marion Harris	0L	6-7	292	R-Fr.	RS	Little Rock, Ark. (Joe T. Robinson HS)
78	Joshua Braun	0L	6-6	348	R-Jr.	TR	Live Oak, Fla. (Suwanee HS/Florida)
79	Tommy Varhall	0L	6-8	345	R-So.	TR	Overland Park, Kan. (IMG Academy/Maryland)
80	Shamar Easter	TE	6-5	223	Fr.	HS	Ashdown, Ark. (Ashdown HS)
82	Kaylon Morris	WR	6-2	187	Fr.	HS	Fayetteville, Ark. (Fayetteville HS)
83	Dazmin James	WR	6-2	186	Fr.	HS	Clayton, N.C. (Clayton HS)
84	Marlon Crockett	WR	6-4	211	R-So.	TR	Searcy, Ark. (Cabot HS/Memphis)
85	Jace Petty	WR	5-8	170	R-Fr.	HS	Frisco, Texas (Frisco Independence HS)
86	Kalil Girault	WR	6-0	187	R-So.	SQ	Haslet, Texas (Eaton HS)
87	Kamron Bibby	WR	6-2	183	R-Fr.	RS	El Dorado, Ark. (El Dorado HS)
88	Davion Dozier	WR	6-4	205	Fr.	HS	Moody, Ala. (Moody HS)
89	Nathan Bax	TE	6-4	250	*R-Sr.	3L	Jefferson City, Mo. (Helias Catholic HS/III. St.)
90	Vito Calvaruso	K	6-3	200	Sr.	2L	Jefferson City, Mo. (Helias Catholic HS/Wisconsin)
90	Marcus Miller	DL	6-5	296	R-Sr.	3L	Warren, Ark. (Warren HS)
93	Keivie Rose	DL	6-3	303	R-Sr.	TR	Henderson, Texas (Henderson HS/La. Tech)
94	Jon Hill	DL	6-5	248	R-So.	SQ	Dumas, Ark. (Dumas HS)
95	lan Geffrard	DL	6-5	394	Fr.	HS	Mableton, Ga. (Whitefield Academy)
97	Quincy Rhodes Jr.	DL	6-6	289	Fr.	HS	North Little Rock, Ark. (N. Little Rock HS)
00	Valab James	DI	6.4	27/	F	110	Managerial Tarra (Managerial IIC)

Junior - 16 | Sophomore - 23 | Freshman - 55 Roster by Class: Senior - 28

FOOTBALL STAFF

Coaching Staff
Sam Pittman Head Coach4th Season
Jimmy Smith Associate HC/Running Backs4th Season
Scott Fountain Asst. HC/Special Teams Coord4th Season
Kenny Guiton Interim Offensive Coord./QBs3rd Season
Travis Williams Defensive Coordinator 1st Season
Marcus Woodson Co-Defensive Coordinator 1st Season
Deke Adams Defensive Line2nd Season
Cody Kennedy Offensive Line3rd Season
Derek Kief Interim Wide Receivers1st Season
Morgan Turner Tight Ends1st Season
Deron Wilson Secondary1st Season
Graduate Assistants
Branson Davis Defense1st Season
Trey Fitch Operations 1st Season
HT Fountain Special Teams1st Season
Tyrone Hopper Defense1st Season
Will Kennedy Offense2nd Season

Kaleb James

Quality Control/Analyst Sean Fogarty | Offense Kelvin Green | Defense.....

.....2nd Season Dan Sabock | Special Teams..... ...1st Season Nick Mathews | Defense......2nd Season Jake Trump | Defense De'Vion Warren | Offense2nd Season

Mansfield, Texas (Mansfield HS)

.2nd Season

Support Staff

Patrick Doherty Football Chief of Staff4th Seas										
Amanda Gilpin Football Operations4th Sea										
Ben Sowders Strength & Conditioning	1st Season									
Dave Polanski Athletic Training6th Seasor										
Dalton Withrow Equipment3rd Seaso										
Brian Overton Player Personnel2nd Season										
Danny Wheeler Player Development3rd Season										
Jacob Tepp Video3rd Season										

ALPHABETICAL ROSTER

No.	Name	Pos.
39	Aidan McCowan	
2	Dwight McGlothern	
18	TJ Metcalf	
90	Marcus Miller	
6	John Morgan III	
82	Kaylon Morris	
30	Ashton Ngo	
70	Paris Patterson	
27	Chris Paul Jr.	LB
85	Jace Petty	WR
32	Landon Phipps	
49	John Paul Pickens	
38	Anton Pierce	
35	Mani Powell	LB
18	Chris Rhodes	WR
97	Quincy Rhodes Jr.	DL
93	Keivie Rose	
5	Raheim Sanders	RB
20	Alex Sanford	LB
16	Isaiah Sategna	WR
57	Mason Schueck	LB
52	Max Schmidly	LS
34	Jabrae Shaw	DB
44	Francis Sherman	TE
15	Jaheim Singletary	
3	Malachi Singleton	QB
65	Aaron Smith	0L
31	Courtney Snelling	DB
22	Brad Spence	LB
48	Eli Stein	LS
14	Bryce Stephens	WR
58	Jashaud Stewart	DL
25	Kee'yon Stewart	DB
67	Josh Street	0L
54	Joey Su'a	
34	Hunter Talley	TE
4	Isaac TeSlaa	
28	Jaheim Thomas	LB
41	Kyle Thompson	
79	Tommy Varhall	
13	Alfahiym Walcott	
8	Ty Washington	
47	Braylon Watson	
63	Terry Wells	
52	Donovan Whitten	
56	Amaury Wiggins	
56	Zach Williams	
13	Jaedon Wilson	
19	Dallas Young	DB

PRONUNCIATIONS

- Hononom	-0.1.0
Isaiah Augustave	ah-guh-stov
Jezreel Bachert	jez-reel back-ert
Taurean Carter	tore-ee-an
Andrew Chamblee	cham-blee
Malik Chavis	ma-leek chav-iss
Ty'Kieast Crawford	ty-KEAST
Nico Davillier	dava-YAY
E'Marion Harris	eh-mary-0N
lan Geffrard	jeff-rard
Kalil Girault	juh-rault
Dylan Hasz	haz
Luke Hasz	haz
Trajan Jeffcoat	tray-JON
Lorando Johnson	luh-ran-doh
Patrick Kutas	koo-tas
Ashton Ngo	no
Mani Powell	manny
Keivie Rose	kee-vee
Isaiah Sategna	suh-TANE-ya
Jashaud Stewart	
Isaac TeSlaa	teh-SLAW
Alfahiym Walcott	al-fuh-heem



2023 (JUNIOR): Rushed four times for 22 yards (5.5 yards per carry) in season opening win vs. Western Carolina ... Made first career start in game two vs. Kent State, rushing 15 times for a team-leading 82 yards (5.5 yards per carry) on the ground ... Logged first career game with multiple rushing touchdowns after recording a career high two scores on the ground vs. BYU ... Finished with nine carries for 86 yards (9.6 ypc) against the Cougars ... Had a career-long 55-yard rushing touchdown vs. BYU ... First Razorback player to rush for two touchdowns and record a tackle in the same game since RB Broderick Green accomplished the feat against Eastern Michigan in 2009 ... Had six carries for 44 yards at Alabama ... Carried the ball four times for 13 yards vs. Mississippi State ... Rushed 10 times for 34 yards at Florida ... Hauled in his second career receiving touchdown in win against Florida ... Ran the ball twice for three yards vs. Auburn ... Carried the ball nine times for 23 yards (2.6 ypc) vs. FIU.

2022 (SOPHOMORE): Played in all 13 games, rushing for a career-best 414 yards on 87 carries with three touchdowns while adding six catches for 75 yards and eight kick returns for 127 yards ... Ran for 18 yards and one kick return for 16 yards in season-opening win over Cincinnati (Sept. 3) ... Carried nine times for 43 yards and his first touchdown of the season in win over South Carolina (Sept. 10) ... Returned a kick 34 yards, his longest of the season, in victory vs. Missouri State (Sept. 17) ... Gained 36 yards on nine carries against Texas A&M (Sept. 24) ... Scored his second TD of the year as part of an 18-yard, five carry game vs. Alabama (Oct. 1) ... Ran for 14 yards on six carries at Mississippi State (Oct. 8) ... Produced 51 rushing yards on 11 carries and 45 yards on a pair of receptions in win at BYU (Oct. 15) ... Carried the ball 10 times for 25 yards in victory at Auburn (Oct. 29) ... Gained 56 yards on six carries and 41 yards on three kick returns vs. Liberty (Nov. 5) ... Ran for 31 yards on seven carries vs. LSU (Nov. 12) ... Had 16 yards on five carries in win over Ole Miss (Nov. 19) ... Notched his first career 100-yard game in AutoZone Liberty Bowl win over Kansas (Dec. 28), running for 101 yards and a touchdown – a 20-yard run - on 13 carries to go with four catches for 30 yards.

2021 (FRESHMAN): Appeared in 12 games ... Totaled 227 yards and one touchdown on 47 rushing attempts, averaging 4.8 yards per carry ... Hauled in seven passes for 84 yards and a touchdown, averaging 12.0 yards per catch ... Recorded at least one reception in five games ... Accumulated 458 all-purpose yards during his freshman campaign ... Made his collegiate debut against Texas (Sept. 11), rushing for a career-high 67 yards and a touchdown on seven attempts ... Logged 37 yards on seven carries and caught two passes for 18 yards against Georgia Southern (Sept. 18) Had a career-long 48-yard reception, which resulted in his first collegiate receiving touchdown, against Texas A&M (Sept. 25) ... Averaged 4.7 yards per carry on six attempts at Georgia (Oct. 2) ... Rushed three times for 16 yards against Ole Miss (Oct. 9) ... Totaled 12 yards on four rushing attempts against Auburn (Oct. 16) ... Recorded a career-high nine rushing attempts for 36 yards, including a 29-yard scamper, against UAPB (Oct. 23) ... Tied career high in receptions with two at Alabama (Nov. 20) ... Totaled 26 yards on the ground, including a 17-yard run, on four attempts against Penn State (Jan. 1) in the Outback Bowl.

HIGH SCHOOL: Rated a four-star prospect by 247Sports and ESPN and a three-star prospect by Rivals ... Rated the No. 2 player in Oklahoma by 247Sports and No. 3 player in the state by ESPN ... Listed as an athlete by recruiting services ... Slotted in ESPN's Top 300 at No. 188 ... Played running back and cornerback for head coach Kirk Fridrich at Oklahoma power Union High School ... Named 6Al-2's co-MVP ... MaxPreps Preseason Oklahoma all-state ... His senior year rushed for 1,325 yards (7.8 ypc) and 19 touchdowns, leading Union to a state semifinal appearance ... During his senior season, ran for 808 yards and averaged 12.1

yards per carry over a five-game winning streak ... Scored five first half touchdowns (3 rushing, 2 receiving) in a win over Enid High School ... As a junior, rushed for 939 yards and nine touchdowns despite battling injuries ... Also competed in track and field, recording a wind-aided 10.38 time in the 100m dash at the Class 6A state meet as a freshman ... CHOSE ARKANSAS OVER: Oklahoma, Oklahoma State, LSU, Baylor, South Carolina, Texas Tech and others.

PERSONAL: Born Oct. 23, 2002.

	Regular Season Rushing/Receiving Statistics												
	RUSHING RECEIVING												
DATE	TEAM	GP	GS	NO.	YDS.	AVG.	LG	TD	NO.	YDS.	AVG.	LG	TD
2021	Arkansas	12	0	47	227	4.8	30	1	7	84	12.0	48	1
2022	Arkansas	13	0	87	414	4.8	35	3	6	75	12.5	30	0
2023	Arkansas	10	4	63	312	5.0	55	2	5	14	2.8	8	1
Totals		35	4	197	953	4.8	55	6	18	173	9.6	48	2

	Regular Season Return Statistics											
	KICKOFF RETURNS PUNT RETURNS											
DATE	TEAM	RET.	YDS.	AVG.	LG	TD	NO.	FC	YDS.	AVG.	LG	TD
2021	Arkansas	0	147	0.0	31	0	0	0	0	0.0	0	0
2022	Arkansas	0	127	0.0	34	0	0	0	0	0.0	0	0
2023	Arkansas	0	0	0.0	0	0	0	0	0	0.0	0	0
Totals		0	274	0.0	34	0	0	0	0	0.0	0	0

SINGLE-GAME HIGHS: RUSHING/RECEIVING

Rush Attempts 15 vs. Kent St., Sep 09, 2023

11 at BYU, Oct 15, 2022 10 at Florida, Nov 03, 2023 10 at Auburn, Oct 29, 2022 9 vs. BYU, Sep 16, 2023

...3 more at 9.

Rushing Yards 86 vs. BYU, Sep 16, 2023

82 vs. Kent St., Sep 09, 2023 67 vs. Texas, Sep 11, 2021 56 vs. Liberty, Nov 05, 2022 51 at BYU, Oct 15, 2022

Rushing Average 9.6 vs. Texas, Sep 11, 2021

9.6 vs. BYU, Sep 16, 20235.5 vs. Kent St., Sep 09, 20235.3 vs. Ga. Southern, Sep 18, 20214.8 vs. South Carolina, Sep 10, 2022

Rushing TDs 2 vs. BYU, Sep 16, 2023

1 vs. Alabama, Oct 01, 2022

1 vs. South Carolina, Sep 10, 2022

1 vs. Texas, Sep 11, 2021

Receptions 2 at BYU, Oct 15, 2022

2 at Alabama, Nov 20, 20212 vs. Ga. Southern, Sep 18, 20211 at Alabama, Oct 13, 2023

...6 more at 1.

Receiving Yards 48 vs. Texas A&M, Sep 25, 2021

45 at BYU, Oct 15, 2022

20 vs. Ga. Southern, Sep 18, 2021 10 at Alabama, Nov 20, 2021 9 vs. Texas, Sep 11, 2021 1 vs. Texas A&M, Sep 25, 2021

Receiving TDs
All-Purpose Yards

97 vs. Liberty, Nov 05, 2022 96 at BYU, Oct 15, 2022 93 vs. BYU, Sep 16, 2023 89 vs. Kent St., Sep 09, 2023

76 at Ole Miss, Oct 09, 2021

...1 more at 76.

Kickoff Return Yards 60 at Ole Miss, Oct 09, 2021

44 at LSU, Nov 13, 2021 41 vs. Liberty, Nov 05, 2022 34 vs. Missouri St., Sep 17, 2022 31 vs. Auburn, Oct 16, 2021

			2023	•	-Game Re SHING	gular Se	eason S	TATISTIC		sas) EIVING				
DATE	OPPONENT	P/S	NO.	YDS.	AVG.	LG	TD	NO.	YDS.	AVG.	LG	TD	W/L	SCORE
09/02	Western Caro.	Р	4	22	5.5	9	0	0	0	0.0	0	0	W	56-13
09/09	Kent St.	S	15	82	5.5	23	0	1	7	7.0	7	0	W	28-6
09/16	BYU	S	9	86	9.6	55	2	1	7	7.0	7	0	L	31-38
09/23	at LSU	S	3	0	0.0	0	0	0	0	0.0	0	0	L	31-34
09/29	at Texas A&M	Р	1	5	5.0	5	0	0	0	0.0	0	0	L	22-34
10/06	at Ole Miss	Р	0	0	0.0	0	0	1	-3	-3.0	0	0	L	20-27
10/13	at Alabama	Р	6	44	7.3	19	0	1	-5	-5.0	0	0	L	21-24
10/20	Mississippi St.					DI	D NOT I	PLAY					L	3-7
11/03	at Florida	S	10	34	3.4	9	0	1	8	8.0	8	1	W	39-36+
11/10	Auburn	Р	2	3	1.5	2	0	0	0	0.0	0	0	L	10-48
11/18	FIU	Р	9	23	2.6	9	0	0	0	0.0	0	0	W	44-20
2023 to	otals	10-4	59	299	5.1	55	2	5	14	2.8	8	1	4-7	

^{+ -} Overtime



2023 Manning Award Watch List

2023 Davey O'Brien Award Watch List

2023 Maxwell Award Watch List

2023 Preseason First-Team All-SEC (Athlon)

2023 Preseason Second-Team All-SEC (Media, Phil Steele)

2022 AutoZone Liberty Bowl MVP

2022 Outback Bowl MVP

Davey O'Brien Award Great 8 (Sept. 27 & Oct. 11, 2021)

2020 Fall SEC Academic Honor Roll

2023 (REDSHIRT SENIOR): Finished 18-for-23 with 246 yards and three passing touchdowns along with one rushing score in season opening win vs. Western Carolina ... Completed his first 12 passes vs. Western Carolina, making him the first Razorback quarterback to complete their first 12 passes of a game since QB Brandon Allen went 14-for-14 to start against Texas A&M in 2015 ... He finished by completing 13-of-19 passes for 136 yards and two scores vs. the Golden Flashes ... Finished 24-35-1-with 247 passing yards and a passing touchdown vs. BYU ... Completed 21 of 31 passing attempts for a season-high 289 yards and three touchdowns at LSU ... Finished 9-for-17 with 132 yards through the air and a passing touchdown vs. Texas A&M ... Went 25-39-2 for 250 yards and two passing touchdowns vs. Ole Miss ... Completed 14 of 24 passes for 150 yards and two scores at Alabama ... Had 19 completions for 97 yards and carried the ball 16 times for 38 yards vs. Mississippi State ... Completed 20-of-31 passes for 255 yards and two touchdowns vs. Florida ... Added 17 carries for 92 yards and a score on the ground against the Gators ... Has now thrown and rushed for a touchdown in a game 12 times in his career ... Completed 10 passes for 116 yards and ran the ball 15 times for 50 yards against Auburn ... Posted his 11th career game with at least three passing touchdowns vs. FIU ... 22 career games with multiple passing touchdowns ... Completed 15 of 28 passes for 187 yards and three touchdowns against FIU ... Became the school's leader in passing yards (7,909) and passing touchdowns (67) vs. FIU ... School leader in touchdown responsibility with 88 (67 passing, 21 rushing).

2022 (REDSHIRT JUNIOR): Posted another career year despite missing a pair of games due to injury as he continues his ascent up numerous all-time lists at Arkansas, starting 11 of the team's 13 games to enter the season with 26 career starts ... Passed for 2,648 yards and 24 touchdowns with five interceptions, completing 204-of-300 passes to go with 640 yards rushing and nine touchdowns on 158 carries ... Completed 68.0% of his passes, surpassing his 2021 percentage (67.3%) for second all-time at Arkansas ... Passed for at least one touchdown in each of his 11 starts, including multiple TDs in eight games with a career-high five at BYU (Oct. 16) ... Ran for a touchdown in each of the first games of the season and added a pair of two TD games on the ground against Auburn (Oct. 29) and Kansas (Dec. 28) ... Sits inside Arkansas' all-time Top 10 in completions (436 – 7th), yards (5,816 – 7th), touchdown passes (48 – 6th), 300-yard passing games (5 – 3rd), total plays (1,028 – 6th), total yards (7,245 – 5th) and touchdown responsibility (67 – 4th) ... Led team to season-opening win over Cincinnati (Sept. 3) going 18-for-26 for 223 yards and three scores to go with 62 yards rushing and another score ... Went an efficient 18-for-21 for 162 yards and a score through the air in victory vs. South Carolina (Sept. 10) with an additional score on the ground with 67 yards rushing ... Passed for a career-high 385 yards on 19-of-31 passing in win over Missouri State (Sept. 17) with a touchdown pass and one rushing TD

with 40 yards on nine carries ... Topped 100 yards rushing for the first time with 105 on 18 carries vs. Texas A&M (Sept. 24), passing for two touchdowns and 171 yards on 12-of-19 ... Tossed one TD on 13-of-24 for 155 yards vs. Alabama (Oct. 1) ... Set career-bests with five touchdown passes, 29 completions and 40 attempts with his fifth career 300-yard game going for 367 yards ... Five TD passes equaled third-most in a single game in school history and most since Brandon Allen's school record seven in 2015 ... Ran for a pair of scores and passed for a third in victory at Auburn going 16-for-24 with 234 yards passing and 45 yards rushing on 10 carries ... Played hurt vs. Liberty (Nov. 5) going 23-for-37 for 234 yards with one touchdown and a career-high two interceptions ... Threw three touchdown passes in win over Ole Miss (Nov. 19) and ran for 47 yards, passed for 168 yards on 17-of-22 ... Recorded his third straight game with 2+ touchdown passes with two at Missouri (Nov. 25), going 20-for-27 for 212 yards with 38 yards rushing and a touchdown ... Named AutoZone Liberty Bowl MVP after accounting for four total touchdowns (two rushing, two passing) and 417 total yards, including a career-high 130 yards rushing ... Passed for 287 yards on 19-of-29 on his way to earning his second straight bowl game MVP and leading Arkansas to their second consecutive bowl victory.

2021 (REDSHIRT SOPHOMORE): Started all 13 games at quarterback, completing 198-of-294 (67.3%) passes for 2,676 yards and 21 touchdowns ... Rushed for a team-leading 664 yards on 146 carries (4.5 ypc) with six scores on the ground ... His 2,676 passing yards rank ninth most in a single season in program history ... Wrote his name in the Arkansas record book in numerous places: season completions (198 - 8th), game completion percentage minimum 20 passes (.826 - 3rd), season completion percentage (.673 - 2nd), season passing yards (2,676 - 7th), game touchdown passes (4 - T8th), season TD passes (21 - 7th) ... Finished the year third in the SEC in average yards per completion (13.5) and in yards per pass attempt (9.1), ranking fourth in the league and 10th among all FBS quarterbacks in passing efficiency (164.7) ... Also ranked fourth in the league in completion percentage (67.3%), the second-best mark in a single season in Arkansas history ... Owns the highest single-season completion percentage in school history when attempting at least 250 passes ... Finished sixth in the SEC in total offense, generating 256.9 total yards of offense per game ... Finished the season as one of five FBS quarterbacks to total 20 or more touchdown passes with four or fewer interceptions ... One of eight FBS guarterbacks with 2,500+ passing yards, 20+ passing touchdowns, 500+ rushing yards and 5+ rushing scores on the season ... Totaled three games with 300+ passing yards and at least three touchdown passes, becoming the first Arkansas signal-caller to do so since Brandon Allen in 2015 ... His three 300+ yard passing games were the most for an Arkansas QB since Austin Allen produced four in 2016 ... First Razorback guarterback to have multiple games with at least two rushing touchdowns in the same season since 1997 ... Threw only four interceptions on the year and completed 171 consecutive passes without an interception, the second-longest streak in program history ... Totaled 89 yards on the ground with two rushing touchdowns in the season opener against Rice (Sept. 4), also threw for 128 yards and a touchdown on 12-of-21 (57.1%) passing ... First Arkansas player to run for at least two touchdowns and throw for a touchdown in a game since Rawleigh Williams did so against Mississippi State in 2014 ... Broke out for a career-high 366 passing yards and three touchdowns on 13 completions against Georgia Southern (Sept. 18), becoming only the fifth FBS guarterback since 2000 to throw for over 365 yards on 13 or fewer completions ... Hooked up with WR Treylon Burks for a 91-yard touchdown against Georgia Southern, the second longest touchdown pass in school history ... Completed 25-of-35 (71.4%) passes for 336 yards and three touchdowns while rushing for 85 yards and three scores in an epic performance at Ole Miss (Oct. 9) accounting for six touchdowns (3 passing, 3 rushing), the second most in program history ... Became one of only six SEC signal-callers since 2000 to have thrown for 3+ touchdowns and rushed for 3+ scores in a game, joining Texas A&M QB Johnny Manziel, Mississippi State QB Dak Prescott, Ole Miss QB Chad Kelly, LSU QB Joe Burrow and Ole Miss QB Matt Corral ... Threw for a career-best four touchdowns against UAPB (Oct. 23), completing a career-high 82.6% of his passes (19-of-23), the third-highest single-game completion percentage in school history (minimum of 20 attempts), for 191 yards and a touchdown against Mississippi State (Nov. 6) ... Connected on 14-of-19 (73.7%) passes for 98 yards against Penn State (Jan. 1) in the Outback Bowl with a careerbest 110 yards rushing and a touchdown on 20 carries, becoming the first Arkansas quarterback to rush for over 100 yards in a game since Matt Jones totaled 126 yards on the ground against Ole Miss in 2004 ... Earned Outback Bowl MVP honors for his performance, leading Arkansas to its first bowl game win since the 2016 Liberty Bowl and its first New Year's Day bowl game win since the 2000 Cotton Bowl ... Helped power the Razorbacks to a nine-win season, their most wins in a year since 2011 (10 wins).

2020 (REDSHIRT FRESHMAN): Played in five games, making one start ... Completed 20-of-41 (48.8%) passes for 295 yards and three touchdowns ... Rushed 28 times for 67 yards (2.4 ypc) and scored two touchdowns ... Saw first action of the season in the second half of the season opener against Georgia (Sept. 26), playing nine snaps and completing 1-of-2 passes for three yards and rushing for 16 yards ... Played two snaps at Mississippi State (Oct. 3) rushing twice ... Scored first rushing touchdown of the season on a 12-yard run in the fourth quarter at Florida (Nov. 14), seeing action in nine snaps ... Made his first start of the year and set multiple career marks, completing 18-of-33 passes for 274 yards with three touchdowns and also ran 13 times for

32 yards and a touchdown at Missouri (Dec. 5) ... Completed his first career touchdown pass in the first quarter, a 2-yard completion to tight end Blake Kern ... Hooked up with wide receiver Treylon Burks for a 68-yard touchdown pass, the longest throw of his career ... Registered the most passing yards by a Razorback freshman quarterback since 2008 ... Became the first Arkansas quarterback since 2010 to throw for at least 270 yards and three touchdowns while also rushing for a score ... First Razorback quarterback to throw for two or more touchdowns and rush for a score in SEC play since 2017 ... Engineered an offense that posted 566 total yards, Arkansas' highest total since 2016 ... Played a career-high 87 snaps ... Played 21 snaps coming off the bench in the season finale against Alabama (Dec. 12), completing 1-of-6 passes for 18 yards and rushing six times for 11 yards ... According to Pro Football Focus, played 128 snaps and received a 57.1 passing grade.

2019 (FRESHMAN): Played in three games, starting one, as a true freshman for the Razorbacks in 2019 ... Appeared in games against Mississippi State (Nov. 2) and Western Kentucky (Nov. 9), before making his first collegiate start at LSU on Nov. 23 ... Made his debut against the Bulldogs and immediately made his presence known, rushing for 21 yards on his first snap ... After a 32-yard pass to Treylon Burks, Jefferson completed his first collegiate drive (four plays, 75 yards) with a five-yard touchdown run ... Saw 40 snaps against WKU, throwing for 60 yards on 6-of-15 passing, while rushing for 32 yards on 16 carries, scoring on a two-yard run ... Started against the top-ranked Tigers, going 7-of-14 for 105 yards passing in Baton Rouge ... First 100-yard passing game by an Arkansas QB since Oct. 19 against Auburn.

HIGH SCHOOL: Four-star prospect by Rivals, 247Sports and ESPN ... Rated as the fourth-ranked dual-threat quarterback in the country by 247Sports ... Slotted as the 12th overall player in the state of Mississippi by Rivals ... Placed in the Rivals Top 250 at No. 248 ... Four-year varsity letterwinner in football and basketball at North Panola High School in Sardis, Mississippi ... Helped the Cougars to the Mississippi state 3A semifinals, finishing the 2018 campaign with a 12-2 overall record ... Racked up 3,180 yards through the air on 166 of 275 passing in 14 games for a .604 completion percentage ... Averaged 227.1 yards per game, 19.2 per reception, with 37 passing touchdowns ... Second on the team in rushing by 40 yards, carrying the ball 115 times for 916 yards and seven touchdowns ... Played in the 2018 Alabama vs. Mississippi All-Star Game on Dec. 17 and set to play for USA Football in the 2019 International Bowl ... Back-to-back years throwing for 3,000+ yards, also doing so in 2017 ... Totaled 3,028 yards on 150 of 236 passing as the starting QB for the Cougars as a junior ... Tossed 36 touchdowns and three interceptions for a .636 completion percentage, averaging 216.3 yards per game ... Had a career year on the ground, rushing for 1,325 yards on 139 carries, scoring eight times with six games over 100 yards rushing ... Dropped the state semifinal game, completing 2017 with a 13-1 mark ... Completed his high school career with 40 wins, 9,582 passing yards, 2,922 rushing yards and 143 total touchdowns, including 119 passing ... CHOSE ARKANSAS OVER: Georgia, Kentucky, Mississippi State, Missouri, Ole Miss, Texas A&M, Vanderbilt, Baylor and others.

PERSONAL: Kenneth Dewayne Jefferson Jr. ... Has two dogs: Apollo and GiGi ... Enjoys shopping, shoes and cars ... Born May 20, 2001 ... Son of Katorie and James Moore ... Has one sibling, Jakaelyn.

			Regu	lar Seaso	n Compari	ison: Passi	ng - Mis	souri				
DATE OPP	W/L	GP/GS	С	ATT	YDS.	AVG.	TD	LG	INT	SK	SKYD	RTG
12/5/2 Razorbacks 0 @ Tigers	L	S	18	33	274	8.3	3	68	0	1	7	112.4
11/26/ Razorbacks 21 vs. Tigers	W	S	15	19	262	13.8	1	55	0	3	15	136.3
11/25/ Razorbacks 22 @ Tigers	L	S	20	27	212	7.9	2	37	1	7	36	105.8
Totals	1/2	3/3	53	79	748	9.5	6	68	1	11	58	

					Regular	Season P	assing St	atistics						
DATE	TEAM	GP	GS	ATT.	CMP.	PCT.	YDS	AVG.	TD	INT.	LG	SK	LST	RATE
2019	Arkansas	3	1	31	14	45.2	197	6.4	0	1	38	5	45	52.8
2020	Arkansas	5	1	41	20	48.8	295	7.2	3	0	68	4	31	97.1
2021	Arkansas	13	13	294	198	67.3	2,676	9.1	21	4	91	27	161	114.3
2022	Arkansas	11	11	300	204	68.0	2,648	8.8	24	5	73	23	159	115.3
2023	Arkansas	10	10	294	188	63.9	2,105	7.2	19	8	65	41	271	95.4
Totals		42	36	960	624	65.0	7,921	8.3	67	18	91	100	667	106.1

				Regular Seaso	n Rushing Statistics	;		
DATE	TEAM	GP	GS	NO.	YDS.	AVG.	LG	TD
2019	Arkansas	3	1	30	58	1.9	21	2
2020	Arkansas	5	1	28	67	2.4	19	2
2021	Arkansas	13	13	146	664	4.5	49	6
2022	Arkansas	11	11	158	640	4.1	32	9
2023	Arkansas	10	10	159	432	2.7	26	2
Totals		42	36	521	1,861	3.6	49	21

					Regulai	r Seas	on Pas	sing/R	ushii	ng Sta	itisti	cs							
								PASS	ING							RUS	HING		
DATE	TEAM	GP	GS	ATT.	CMP.	PCT.	YDS	AVG.	TD	INT.	LG	SK	LST	RATE	NO.	YDS.	AVG.	LG	TD
2019	Arkansas	3	1	31	14	45.2	197	6.4	0	1	38	5	45	52.8	30	58	1.9	21	2
2020	Arkansas	5	1	41	20	48.8	295	7.2	3	0	68	4	31	97.1	28	67	2.4	19	2
2021	Arkansas	13	13	294	198	67.3	2,676	9.1	21	4	91	27	161	114.3	146	664	4.5	49	6
2022	Arkansas	11	11	300	204	68.0	2,648	8.8	24	5	73	23	159	115.3	158	640	4.1	32	9
2023	Arkansas	10	10	294	188	63.9	2,105	7.2	19	8	65	41	271	95.4	159	432	2.7	26	2
Totals		42	36	960	624	65.0	7,921	8.3	67	18	91	100	667	106.1	521	1,861	3.6	49	21

	SINGLE-GAME HIG	GHS: QUARTERBACK	
Pass Completions	29 at BYU, Oct 15, 2022	Rush Attempts	20 vs. Penn St., Jan 01, 2022
	25 at Ole Miss, Oct 06, 2023		20 at Ole Miss, Oct 09, 2021
	25 at Ole Miss, Oct 09, 2021		19 vs. South Carolina, Sep 10, 2022
	24 vs. BYU, Sep 16, 2023		18 at Texas A&M, Sep 29, 2023
	23 vs. Liberty, Nov 05, 2022		18 at Texas A&M, Sep 24, 2022
Yards Passing	385 vs. Missouri St., Sep 17, 2022		2 more at 18.
	367 at BYU, Oct 15, 2022	Rushing Yards	110 vs. Penn St., Jan 01, 2022
	366 vs. Ga. Southern, Sep 18, 2021		105 at Texas A&M, Sep 24, 2022
	326 at Alabama, Nov 20, 2021		92 at Florida, Nov 03, 2023
	326 at Ole Miss, Oct 09, 2021		89 vs. Rice, Sep 04, 2021
TD Passes	5 at BYU, Oct 15, 2022		85 at Ole Miss, Oct 09, 2021
	4 vs. ArkPine Bluff, Oct 23, 2021	Rushing Average	9.9 vs. Rice, Sep 04, 2021
	3 at LSU, Sep 23, 2023		7.3 vs. Texas, Sep 11, 2021
	3 vs. Western Caro., Sep 02, 2023		6.3 vs. Texas A&M, Sep 25, 2021
	3 vs. Ole Miss, Nov 19, 2022		5.9 vs. Ole Miss, Nov 19, 2022
	4 more at 3.		5.8 at Texas A&M, Sep 24, 2022
Completion Percenta	ge 85.7 vs. South Carolina, Sep 10, 2022	Rushing TDs	3 at Ole Miss, Oct 09, 2021
	82.6 vs. Mississippi St., Nov 06, 2021		2 at Auburn, Oct 29, 2022
	78.9 vs. Missouri, Nov 26, 2021		2 vs. Rice, Sep 04, 2021
	78.3 vs. Western Caro., Sep 02, 2023		1 at Florida, Nov 03, 2023
	77.3 vs. Ole Miss, Nov 19, 2022		1 vs. Western Caro., Sep 02, 2023
			5 more at 1.

		300-Yard Pa	ssing Games (5): Reg	ular Season		
DATE	TEAM	NO.	YDS. `´	AVG.	LG	TD
09/18/21	GA. SOUTHERN	13	366	28.2	91	3
10/09/21	at Ole Miss	25	326	13.0	46	3
11/20/21	at Alabama	22	326	14.8	66	3
09/17/22	MISSOURI ST.	19	385	20.3	73	2
10/15/22	at BYU	29	367	12.7	39	5

			2	2023 G	ame-B	y-Gam	ie Reg	ular S	easc	n ST	ATIS	STICS (A	kansas	s)					
							PA	SSIN	G					ŀ	RUSHI	ING			
DATE	OPPONENT	P/S	ATT	CMP	YDS	PCT	Y/A	Y/C	TD	INT	LG	SK/YD	RATE	ATT	YDS	LG	TD	W/L	SCORE
09/02	Western Caro.	S	23	18	246	78.3	10.7	13.7	3	0	65	1/13	150.8	5	11	17	1	W	56-13
09/09	Kent St.	S	19	13	136	68.4	7.2	10.5	2	0	36	2/15	39.6	13	48	18	0	W	28-6
09/16	BYU	S	35	24	247	68.6	7.1	10.3	1	1	30	4/19	79.2	13	21	19	0	L	31-38
09/23	at LSU	S	31	21	289	67.7	9.3	13.8	3	2	59	4/27	87.5	16	48	25	0	L	31-34
09/29	at Texas A&M	S	17	9	132	52.9	7.8	14.7	1	1	48	7/41	79.2	18	-3	10	0	L	22-34
10/06	at Ole Miss	S	39	25	250	64.1	6.4	10.0	2	2	34	5/33	39.6	17	11	16	0	L	20-27
10/13	at Alabama	S	24	14	150	58.3	6.3	10.7	2	0	25	4/38	79.2	14	26	23	0	L	21-24
10/20	Mississippi St.							D	ID N	OT P	LAY	•						L	3-7
11/03	at Florida	S	31	20	255	64.5	8.2	12.8	2	1	48	5/21	74.2	17	92	25	1	W	39-36+
11/10	Auburn	S	16	10	116	62.5	7.3	11.6	0	0	35	4/20	39.6	15	50	13	0	L	10-48
11/18	FIU	S	28	15	187	53.6	6.7	12.5	3	0	32	1/8	95.8	15	90	26	0	W	44-20
2023 to	otals	10-10	263	169	2,008	64.3	7.6	11.9	19	7	65	37/235	100.4	143	394	26	2	4-7	

^{+ -} Overtime



2023 (REDSHIRT JUNIOR): Made first start as a Razorback and finished with two solo stops, including a tackle for a loss of seven yards, in season opening win vs. Western Carolina ... Recorded a tackle for loss and PBU vs. Western Carolina ... Tallied one stop vs. BYU ... Totaled three stops at LSU ... Registered first career interception - a pick-six - vs. Texas A&M ... Part of a Razorback defense that has recorded three pick-sixes this season ... Also compiled two tackles vs. the Aggies ... Recorded five tackles at Ole Miss ... Had two stops at Alabama ... Racked up two tackles, including a tackle for a loss of one yard, vs. Mississippi State ... Dominated in win vs. Florida, recording five stops, including a career high 2.0 tackles for a loss of three yards, and a PBU ... Named SEC Defensive Player of the Week on Nov. 6 ... Had a tackle vs. Auburn ... Posted three tackles vs. FIU.

At Baylor

2022 (REDSHIRT SOPHOMORE): Played and started in 12 games, only missing the Armed Forces Bowl vs. Air Force ... Totaled 16 tackles, including 1.5 tackles for a loss with one forced fumble and five pass breakups ... Had two tackles at No. 21 BYU (9/10) ... Forced a fumble at lowa State (9/24) ... Had two tackles, including half a tackle for loss, and two pass breakups vs. No. 7 Oklahoma State (10/1) ... Had a pass breakup and a tackle at West Virginia (10/13) ... Broke up a pass vs. Kansas (10/22) ... Had three tackles in a win at Oklahoma (11/5) ... Had four tackles and a pass breakup at No. 23 Texas (11/25) ... Transferred to Arkansas following the season and went through spring practice with the Razorbacks.

2021 (REDSHIRT FRESHMAN): Played in eight games with one start in the Sugar Bowl against Ole Miss ... Missed six games due to injury after appearing in the first two games and returned for the TCU game (11/6) making four tackles with 0.5 sacks ... Recorded his first career tackle at TCU (11/6) ... Collected a solo tackle at Kansas State (11/20) ... Was credited with the half sack of his career against Texas Tech ... Notched a solo tackle against Ole Miss in the Sugar Bowl (1/1).

2020 (FRESHMAN): Redshirted during his first season at Baylor.

HIGH SCHOOL: Prepped at Lancaster High School for coach Chris Gilbert ... Led team to a 11-3 record in 2019 ... Top-ranked cornerback in the DFW area ... 2019 SportsDayHS First Team All-Area selection in 2019 after finishing his senior season with two interceptions and seven pass breakups ... Four-star prospect according to ESPN ... No. 252 nationally ... No. 41 in Texas ... No. 21 corner in the country ... 247 Sports rates as a four-star prospect ... No. 55 in Texas ... No. 28 corner nationally ... Rivals calls him a three-star recruit ... No. 52 in Texas ... Received a three-star ranking from Dave Campbell's Texas Football ... No. 58 in Texas ... Selected to DCTF 2019 Whataburger Super Team ... Dallas Morning-News ranked as No. 10 player overall in Metroplex ... Top ranked defensive back in Dallas-Forth Worth area ... Was named to the 2019 Preseason Texas All-State football team ... Named to the 2017 MaxPreps Sophomore All-America Second Team Defense ... Also competed in track & field ... Picked Baylor over 24 different schools, including Alabama, LSU, Texas A&M, TCU and Texas Tech.

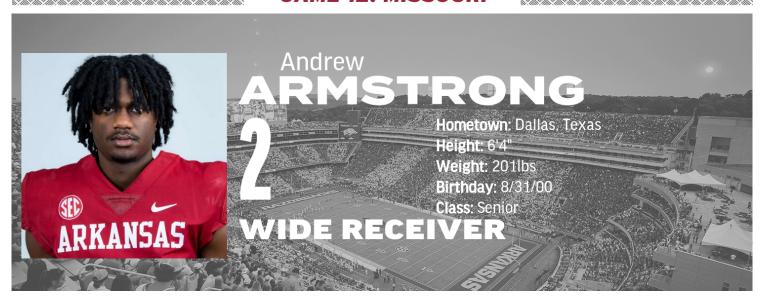
PERSONAL: Son of Stacy Johnson ... Has one sister, Raina Delee ... Nickname is Snaxx.

						R	egul	ar Se	asoı	n Def	ensi	ve S	tatist	ics													
							TAC	CKLE	S			IN	ΓERC	EPT	ION	IS		0. F	UM	В		,	ST			MIS	C
DATE	TEAM	GP	GS T	TK	S	Α	TFL	YDS	SK	YDS	QH	NO	YDS	LG	TD	PD	FF	FR	TD	YDS	TK	S.	A F	F F	R	S	Α
2021	Baylor	8	1	4	3	1	0	0	0.5	3.0	0	0	0	0	0	0	0	0	0	0	0	0	0	0	0	0	0
2022	Baylor	12	12	16	12	4	1	1	0.0	0.0	0	0	0	0	0	5	1	0	0	0	0	0	0	0	0	0	0
2023	Arkansas	10	10	27	19	8	4	4	1.0	2.0	0	1	20	20	1	3	0	0	0	0	0	0	0	0	0	0	0
Totals		30	23	47	34	13	5	6	1.5	5.0	0	1	20	20	1	8	1	0	0	0	0	0	0	0	0	0	0

	SINGLE-GAME HI	GHS: DEFENSIVE	
Total Tackles	5 at Florida, Nov 03, 2023	Forced Fumbles	1 at Iowa St., Sep 24, 2022
	5 at Ole Miss, Oct 06, 2023	Tackles For Loss	2 at Florida, Nov 03, 2023
	3 at LSU, Sep 23, 2023		1 vs. Mississippi St., Oct 20, 2023
	3 at Oklahoma, Nov 05, 2022		1 vs. Western Caro., Sep 02, 2023
	2 vs. Mississippi St., Oct 20, 2023		1 at Iowa St., Sep 24, 2022
	6 more at 2.	Interceptions	1 at Texas A&M, Sep 29, 2023
Solo Tackles	4 at Florida, Nov 03, 2023	Interception Return Yards	s 20 at Texas A&M, Sep 29, 2023
	4 at Ole Miss, Oct 06, 2023		
	2 at Alabama, Oct 13, 2023		
	2 vs. Western Caro., Sep 02, 2023		
	3 more at 2.		
Sacks	1.0 at Florida, Nov 03, 2023		
	0.5 vs. Texas Tech, Nov 26, 2021		
Passes Defensed	2 vs. Oklahoma St., Oct 01, 2022		
	1 at Florida, Nov 03, 2023		
	1 at Texas A&M, Sep 29, 2023		
	1 vs. Kent St., Sep 09, 2023		
	2 more at 1.		

				2	023 G		-	ame	Regi)							
					T.	CKL	ES			INT	TERC	EPT	ION	IS). F	UMI	В		S			MIS	SC		
DATE	OPPONENT	P/S	TK	S	A SK	YDS	TFL	YDS	QH	NO	YDS	LG	TD	PD	FF	FR	TD '	YDS ⁻	TK S	8 A	FF	FR	S	Α	W/L	SCORE
09/02	Western Caro.	S	2	2	0 0.0	0.0	1	1	0	0	0	0	0	0	0	0	0	0	0 (0 (0	0	0	0	W	56-13
09/09	Kent St.	S	1	0	1 0.0	0.0	0	0	0	0	0	0	0	1	0	0	0	0	0 (0 (0	0	0	0	W	28-6
09/16	BYU	S	1	0	1 0.0	0.0	0	0	0	0	0	0	0	0	0	0	0	0	0 (0 (0	0	0	0	L	31-38
09/23	at LSU	S	3	1	2 0.0	0.0	0	0	0	0	0	0	0	0	0	0	0	0	0 (0 (0	0	0	0	L	31-34
09/29	at Texas A&M	S	2	1	1 0.0	0.0	0	0	0	1	20	20	1	1	0	0	0	0	0 (0 0	0	0	0	0	L	22-34
10/06	at Ole Miss	S	5	4	1 0.0	0.0	0	0	0	0	0	0	0	0	0	0	0	0	0 (0 (0	0	0	0	L	20-27
10/13	at Alabama	S	2	2	0.0	0.0	0	0	0	0	0	0	0	0	0	0	0	0	0 (0 (0	0	0	0	L	21-24
10/20	Mississippi St.										DID	NOT	PL	ΑY											L	3-7
11/03	at Florida	S	5	4	1 1.0	2.0	2	2	0	0	0	0	0	1	0	0	0	0	0 (0 (0	0	0	0	W	39-36+
11/10	Auburn	S	1	1	0.0	0.0	0	0	0	0	0	0	0	0	0	0	0	0	0 (0 (0	0	0	0	L	10-48
11/18	FIU	S	3	3	0.0	0.0	0	0	0	0	0	0	0	0	0	0	0	0	0 (0 (0	0	0	0	W	44-20
2023 to	otals	10-10	25	18	7 1.0	2.0	3	3	0	1	20	20	1	3	0	0	0	0	0 (0	0	0	0	0	4-7	

^{+ -} Overtime



2023 (REDSHIRT SENIOR): Caught a team-high five passes for 78 yards and a touchdown in Arkansas' season opening win vs. Western Carolina ... Hauled in a team-high four receptions for 21 yards and two touchdowns against Kent State ... Has caught multiple touchdown receptions in a game six times in his career ... Caught a team-high nine passes for a team-high 98 yards vs. BYU ... Reeled in six receptions for 76 yards at LSU ... Has at least one reception in his last 27 games ... Tallied a team-leading three receptions for 78 yards and a touchdown vs. Texas A&M ... Caught a team-high eight passes for 86 yards at Ole Miss ... Led team in receptions (4) and receiving yards (48) at Alabama ... Had four receptions for 35 yards vs. Mississippi State ... Compiled his first 100-yard receiving game as a Razorback in win vs. Florida ... Seven career 100-yard receiving games (six 100-yard receiving games at Texas A&M-Commerce) ... Finished with three receptions for 103 yards (34.3 ypc) against the Gators ... Second Razorback with a 100-yard receiving game this season, joining freshman TE Luke Hasz ... Reeled in two receptions for 34 yards against Auburn ... Had four receptions for a team-high 67 yards vs. FIU.

At Texas A&M-Commerce

2022 (REDSHIRT JUNIOR): Played in 11 games and caught a team-leading 62 passes for a team-high 1,020 yards (16.5 ypc) and a team-best 13 touchdowns ...Averaged 92.7 receiving yards per game ... Finished the season as TAMUC's first 1,000-yard receiver since 2014 ... Eclipsed the 100-yard receiving mark in six of the Lions' 11 games ... Caught a touchdown in seven of 11 games, recording multiple touchdown receptions in four games ... Recorded at least three receptions in all 11 games ... Had three catches for 134 yards and a career-best three touchdowns against Lincoln (Calif.) (Sept. 1) ... Logged six receptions for 95 yards and a score at Tennessee Tech (Sept. 10) ... Posted seven catches for 104 yards at Sam Houston (Sept. 17) ... Matched his career best with three touchdowns on four receptions for 119 yards against North American (Sept. 24) ... Hauled in eight passes for a career-high 153 yards and a pair of touchdowns at No. 20/19 Southeastern Louisiana (Oct. 8) ... Turned in his third straight game with multiple receiving touchdowns at McNeese (Oct. 15), catching a career-best nine balls for 113 yards and two scores ... Had 102 receiving yards and a touchdown on six catches against Houston Christian (Oct. 22) ... Six catches for 42 yards against No. 9/8 UIW (Oct. 29) ... Posted four receptions for 83 yards and a touchdown against Northwestern State (Nov. 5) ... Tallied five catches for 38 yards at Nicholls (Nov. 12) ... Caught four passes for 37 yards in the season finale against Tennessee State (Nov. 19) ... Transferred to Arkansas following the season and participated in spring practice.

2021 (REDSHIRT SOPHOMORE): Played in 10 games ... Recorded 15 receptions for 297 yards (19.8 ypc) and three touchdowns ... First career reception came at No. 12 CSU Pueblo (Sept. 2) ... Caught one pass for a 74-yard touchdown against Western New Mexico (Oct. 16) ... Grabbed a season-high four catches for 36 yards at West Texas A&M (Oct. 23) ... Logged his first career multi-score game against UT-Permian Basin (Oct. 30), matching his season high with four catches for a season-best 81 yards and a pair of touchdowns.

2020 (REDSHIRT FRESHMAN): No season due to the COVID-19 pandemic.

2019 (FRESHMAN): Redshirt season ... Did not appear in any games.

HIGH SCHOOL: Two-year letter winner in football at Bishop Dunne High School ... Recorded 30 catches for 450 yards and seven touchdowns in his career... Was named Honorable Mention All-District ... National Honor Society member.

PERSONAL: Son of Kaprisha and Arthur Armstrong ... Has four siblings, Adonis Armstrong, Mark'll Walker, Arthur Armstrong Jr.

and Ariel Peterson ... Birthdate: Oct. 31, 2000.

				Regul	ar Season	Rushing/R	eceiving	Statisti	cs				
					REC	EIVING				RU	SHING		
DATE	TEAM	GP	GS	NO.	YDS.	AVG.	LG	TD	NO.	YDS.	AVG.	LG	TD
2021	Tex. A&M- Commerce	10	3	15	297	19.8	74	3	0	0	0.0	0	0
2022	Tex. A&M- Commerce	11	11	62	1,020	16.5	96	13	0	0	0.0	0	0
2023	Arkansas	10	10	52	724	13.9	48	4	1	3	3.0	3	0
Totals		31	24	129	2 041	15.8	96	20	1	3	3.0	3	U

Regular Season Return Statistics **KICKOFF RETURNS PUNT RETURNS** DATE TEAM YDS. AVG. LG TD NO. FC YDS. AVG. LG RET. TD 2021 Tex. A&M-0 0 0.0 0 0 0 0 0 0.0 0 0 Commerce Tex. A&M-0 2022 0 18 0.0 18 0 0 0 0 0.0 0 Commerce 2023 Arkansas 0 0 0.0 0 0 0 0 0 0.0 0 0

0

18

0.0

0

0

0

0

0.0

0

	SINGLE-GAME F	HIGHS: RECEIVING	
Receptions	9 vs. BYU, Sep 16, 2023	Receiving TDs	3 vs. North American, Sep 24, 2022
	9 at McNeese, Oct 15, 2022		3 vs. Lincoln (CA), Sep 01, 2022
	8 at Ole Miss, Oct 06, 2023		2 vs. Kent St., Sep 09, 2023
	8 at Southeastern La., Oct 08, 2022		2 at McNeese, Oct 15, 2022
	7 at Sam Houston, Sep 17, 2022		2 more at 2.
Receiving Yards	153 at Southeastern La., Oct 08, 2022	All-Purpose Yards	153 at Southeastern La., Oct 08, 2022
	134 vs. Lincoln (CA), Sep 01, 2022		134 vs. Lincoln (CA), Sep 01, 2022
	119 vs. North American, Sep 24, 2022		119 vs. North American, Sep 24, 2022
	113 at McNeese, Oct 15, 2022		113 at McNeese, Oct 15, 2022
	104 at Sam Houston, Sep 17, 2022		113 at Tennessee Tech, Sep 10, 2022
Receiving Average	e 44.7 vs. Lincoln (CA), Sep 01, 2022		
	34.3 at Florida, Nov 03, 2023		
	29.8 vs. North American, Sep 24, 2022		
	26.0 at Texas A&M, Sep 29, 2023		
	20.8 vs. Northwestern St., Nov 05, 2022		

0

Totals

18

		100-Yard	Receiving Games (7): Regular Season		
DATE	TEAM	NO.	YDS.	AVG.	LG	TD
09/01/22	LINCOLN (CA)	3	134	44.7	96	3
09/17/22	at Sam Houston	7	104	14.9	31	0
09/24/22	NORTH AMERICAN	4	119	29.8	49	3
10/08/22	at Southeast ern La.	8	153	19.1	77	2
10/15/22	at McNeese	9	113	12.6	48	2
10/22/22	HOUSTON CHRISTIAN	6	102	17.0	45	1
11/03/23	at Florida	3	103	34.3	48	0

	2023 Game-By-Game Regular Season STATISTICS (Arkansas)													
				REC	EIVING				RU:	SHING				
DATE	OPPONENT	P/S	NO.	YDS.	AVG.	LG	TD	NO.	YDS.	AVG.	LG	TD V	N/L	SCORE
09/02	Western Caro.	S	5	78	15.6	29	1	0	0	0.0	0	0	W	56-13
09/09	Kent St.	S	4	21	5.3	9	2	0	0	0.0	0	0	W	28-6
09/16	BYU	S	9	98	10.9	21	0	0	0	0.0	0	0	L	31-38
09/23	at LSU	S	6	76	12.7	22	0	0	0	0.0	0	0	L	31-34
09/29	at Texas A&M	S	3	78	26.0	48	1	0	0	0.0	0	0	L	22-34
10/06	at Ole Miss	S	8	86	10.8	21	0	0	0	0.0	0	0	L	20-27
10/13	at Alabama	S	4	48	12.0	21	0	0	0	0.0	0	0	L	21-24
10/20	Mississippi St.					DI	D NOT I	PLAY					L	3-7
11/03	at Florida	S	3	103	34.3	48	0	0	0	0.0	0	0	W	39-36+
11/10	Auburn	S	2	34	17.0	31	0	0	0	0.0	0	0	L	10-48
11/18	FIU	S	4	67	16.8	27	0	1	3	3.0	3	0	W	44-20
2023 to	otals	10-10	48	689	14.4	48	4	1	3	3.0	3	0 -	4-7	

^{+ -} Overtime



2023 Bronko Nagurski Watch List

2023 Preseason First-Team All-SEC (Athlon)

2023 Preseason Second-Team All-SEC (Media, Phil Steele)

2022 Second-Team All-SEC (Coaches)

2022 Third-Team All-SEC (PFF)

2023 (SENIOR): Recorded a tackle for a loss of four yards and an interception in season opening win against Western Carolina ... Dating back to 2022 Liberty Bowl, he recorded an interception in back-to-back games ... Part of a Razorback defense that picked off four passes vs. the Catamounts ... Had three stops, a forced fumble and PBU vs. BYU ... After intercepting LSU QB Jayden Daniels, McGlothern tallied his third forced turnover of the season (2 INT, 1 FF) ... It was his seventh career interception ... Had three tackles an an interception at LSU ... Registered two tackles, including a tackle for a loss of three yards and a PBU vs. Texas A&M ... Did not play due to injury vs. Ole Miss, Alabama and Mississippi State ... Matched his career high in PBUs with three vs. Florida ... Recorded five tackles, inlcuding one tackle for a loss of two yards, and three PBUs against the Gators ... Recorded his third interception of the season and returned it for 42 yards in the first quarter against Auburn ... Eight career interceptions, including seven in the last two seasons with the Hogs ... Finished with a tackle and a PBU vs. FIU.

2022 (JUNIOR): Made an immediate impact in his first season at Arkansas, earning Second-Team All-SEC honors from the league's coaches and third-team recognition from Pro Football Focus after leading the team and ranking second in the league with four interceptions ... Posted a career year with highs in tackles (52), interceptions (4), forced fumbles (2), fumbles recovered (1) and passes defended (10) ... Started all 13 games in the Arkansas secondary at cornerback ... Started his Razorback career with a bang, picking off a pass to go with four tackles in the season-opening win over Cincinnati (Sept. 3) ... Made it two in a row with an interception vs. South Carolina (Sept. 10), recording four tackles in the win ... Logged one stop vs. Missouri State (Sept. 17) and two vs. Texas A&M (Sept. 24) ... Intercepted his third pass in the team's first five games, picking off Alabama QB Bryce Young in the red zone vs. Crimson Tide (Oct. 1) ... Recorded three tackles and broke one pass at Mississippi State (Oct. 8) ... Forced a fumble and made five stops in win at BYU (Oct. 15) ... Broke up a pass and made seven tackles at Auburn (Oct. 29) ... Posted three tackles vs. Liberty (Nov. 5) and a pair of stops vs. his former team LSU (Nov. 12) ... Made eight stops in win over Ole Miss (Nov. 19) to go with a forced fumble and fumble recovery ... Broke up a pair of passes and recorded two tackles at Missouri (Nov. 25) ... Set a career-high with 10 tackles in AutoZone Liberty Bowl victory over Kansas (Dec. 28), picking off his fourth pass of the season in the win.

At LSU

2021 (SOPHOMORE): Played in 10 games with six starts, registering 32 tackles, six pass breakups, one forced fumble, one interception and a touchdown ... Made first collegiate start and finished with two solo tackles, including one tackle for loss against Central Michigan (Sept. 18) ... Accumulated five tackles against Mississippi State (Sept. 25) ... Finished with five unassisted stops, including one for loss, against Auburn (Oct. 2) ... Contributed one tackle and broke up a pass against Kentucky (Oct. 9) ... Picked off one pass and returned it 37 yards for a touchdown while also registering four solo tackles and three pass breakups against Florida (Oct. 16) ... Charted two tackles against Ole Miss (Oct. 23) ... Led the Tigers with a career-high eight tackles, including two for loss against Alabama (Nov. 6) ... Logged three tackles and broke up a pass against Arkansas (Nov. 13)

ARKANSASRAZORBACKS.COM

... Carded two tackles against Texas A&M (Nov. 27).

2020 (FRESHMAN): Played in seven games with no starts ... Came on strong at the end of the year, seeing significant action in wins over Florida and Ole Miss ... Had career-best four tackles and a pass breakup in win over Florida ... Followed that with a pair of tackles and a pass breakup in win over Ole Miss ... Had three tackles in win over Arkansas.

HIGH SCHOOL: One of the nation's top prep prospects for the Class of 2020 ... Ranked No. 19 in the 247Sports Composite Rankings and listed as a Top 300 overall prospect ... As a senior at Klein Oak, was a two-way standout ... Recorded four interceptions on the defensive side of the ball and caught 66 passes for 1,307 yards and 18 touchdowns on offense ... Totaled 15 interceptions during his prep career ... On offense, capped his career with 2,593 receiving yards and 34 touchdowns ... Competed in the 2020 All-American Bowl in San Antonio, where he recorded two interceptions.

PERSONAL: Born Feb. 6, 2002.

			Regu	lar Seaso	n Compar	ison: Defe	ensive - N	/lissour							
	TACKLES														
DATE OPP	W/L	GP/GS	TOT	SOLO	ASST	SACK	YDS.	INT	TFL	PD	QH	TD	FF	FR	
11/25/ Razorbacks 22 @ Tigers	L	S	2	2	0	0.0	0.0	0	0	2	0	0	0	0	
Totals	0/1	1/1	2	2	0	0.0	0.0	0	0	2	0	0	0	0	

	Regular Season Defensive Statistics																									
TACKLES DATE TEAM GP GS TK S A TFL YDS SK YDS Q									IN	ΓERC	EPT	101	IS		0. F	UM	В		S	T		MIS	SC			
DATE	TEAM	GP	GS	TK	S	Α	TFL	YDS S	SK Y	DS	QH	NO	YDS	LG	TD	PD	FF	FR	TD	YDS	TK	S A	\ FF	FR	S	Α
2020	LSU	6	0	9	8	1	0	0 0	.0	0.0	0	0	0	0	0	2	0	0	0	0	0	0 (0 0	0	0	0
2021	LSU	10	6	32	26	6	2	2 0	.0 (0.0	1	1	37	37	1	5	1	0	0	0	0	0 (0 (0	0	0
2022	Arkansas	13	13	52	43	9	1	1 0	.0 (0.0	0	4	48	51	0	10	2	1	0	0	0	0 (0 (0	0	0
2023	Arkansas	8	5	16	16	0	3	3 0	.0 (0.0	0	3	73	42	0	6	1	0	0	0	0	0 (0 (0	0	0
Totals		37	24	109	93	16	6	6 0	.0 (0.0	1	8	158	51	1	23	4	1	0	0	0	0 (0 (0	0	0

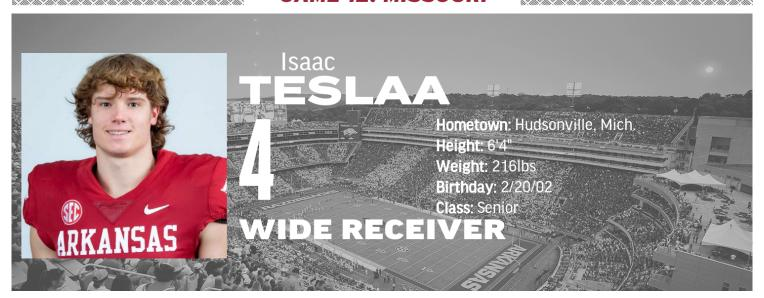
	SINGLE-GA	ME HIGHS: DEFENSIVE	
Total Tackles	8 vs. Ole Miss, Nov 19, 2022	Fumble Recoveries	1 vs. Ole Miss, Nov 19, 2022
	8 at Alabama, Nov 06, 2021	Tackles For Loss	1 at Florida, Nov 03, 2023
	7 at Auburn, Oct 29, 2022		1 at Texas A&M, Sep 29, 2023
	5 at Florida, Nov 03, 2023		1 vs. Western Caro., Sep 02, 2023
	5 at BYU, Oct 15, 2022		2 more at 1.
	2 more at 5.	Interceptions	1 at LSU, Sep 23, 2023
Solo Tackles	7 at Auburn, Oct 29, 2022		1 vs. Western Caro., Sep 02, 2023
	7 at Alabama, Nov 06, 2021		1 vs. Alabama, Oct 01, 2022
	6 vs. Ole Miss, Nov 19, 2022		3 more at 1.
	5 at Florida, Nov 03, 2023	Interception Return Ya	rds 51 vs. Cincinnati, Sep 03, 2022
	5 at BYU, Oct 15, 2022		37 vs. Florida, Oct 16, 2021
	1 more at 5.		16 vs. Western Caro., Sep 02, 2023
Passes Defensed	3 at Florida, Nov 03, 2023		15 at LSU, Sep 23, 2023
	2 vs. Florida, Oct 16, 2021		
	1 at Texas A&M, Sep 29, 2023		
	1 vs. BYU, Sep 16, 2023		
	1 vs. Ole Miss, Nov 19, 2022		
	9 more at 1.		
Forced Fumbles	1 vs. BYU, Sep 16, 2023		

	2023 Game-By-Game Regular Season STATISTICS (Arkansas)																									
					TA	CKL	ES			INT	ERC	EP1	ΙΟΝ	IS	(). F	UM	В		S	ſ		MI	SC		
DATE	OPPONENT	P/S	TK	S	A SK	YDS	TFL	YDS	QH	NO	YDS	LG	TD	PD	FF	FR	TD	YDS 1	rk s	8 A	FF	FR	S	Α	W/L	SCORE
09/02	Western Caro.	S	1	1	0.0	0.0	1	1	0	1	16	16	0	0	0	0	0	0	0 (0 0	0	0	0	0	W	56-13
09/09	Kent St.	S	0	0	0.0	0.0	0	0	0	0	0	0	0	0	0	0	0	0	0 (0 (0	0	0	0	W	28-6
09/16	BYU	Р	3	3	0.0	0.0	0	0	0	0	0	0	0	1	1	0	0	0	0 (0 (0	0	0	0	L	31-38
09/23	at LSU	S	3	3	0.0	0.0	0	0	0	1	15	15	0	0	0	0	0	0	0 (0 (0	0	0	0	L	31-34
09/29	at Texas A&M	S	2	2	0.0	0.0	1	1	0	0	0	0	0	1	0	0	0	0	0 (0 0	0	0	0	0	L	22-34
10/06	at Ole Miss								D	ID N	TO	PLA	.Υ (I	NJl	JRY)									L	20-27
10/13	at Alabama								D	ID N	TO	PLA	.Υ (I	NJl	JRY)									L	21-24
10/20	Mississippi St.								D	ID N	TON	PLA	.Υ (I	NJl	JRY)									L	3-7
11/03	at Florida	Р	5	5	0.0	0.0	1	1	0	0	0	0	0	3	0	0	0	0	0 (0 (0	0	0	0	W	39-36+
11/10	Auburn	S	1	1	0.0	0.0	0	0	0	1	42	42	0	0	0	0	0	0	0 (0 (0	0	0	0	L	10-48
11/18	FIU	Р	1	1	0.0	0.0	0	0	0	0	0	0	0	1	0	0	0	0	0 (0 (0	0	0	0	W	44-20
2023 to	otals	8-5	16	16	0.0	0.0	3	3	0	3	73	42	0	6	1	0	0	0	0 (0 (0	0	0	0	4-7	

^{+ -} Overtime

1 vs. Ole Miss, Nov 19, 2022 1 at BYU, Oct 15, 2022

...1 more at 1.



2023 (SENIOR): Hauled in three receptions for 66 yards and a touchdown in season opener vs. Western Carolina ... Totaled three receptions for a team-leading 51 yards against Kent State ... Caught four passes for 26 yards against BYU ... Had three receptions for 31 yards at LSU ... Had one reception vs. Texas A&M ... Logged one reception for seven yards at Ole Miss ... Finished with four receptions for 25 yards at Alabama ... Had two receptions for 11 yards against Mississippi State ... Led Arkansas in receptions with four for 31 yards vs. Florida ... Hauled in his second touchdown reception of the season - an 11-yard reception - against Auburn ... Caught a team-high three passes for 32 yards and a score vs. Auburn ... Four receptions for 37 yards vs. FIU.

At Hillsdale College

2022 (JUNIOR): Named the Great Midwest American Conference Offensive Player of the Year and team MVP after hauling in 68 passes for 1,325 yards and 13 touchdowns ... Earned All-American Honorable Mention recognition from Don Hansen Football Committee ... Caught at least one pass in all 11 games for Hillsdale while recording seven 100-yard receiving games and averaging 120.5 yards per game ... Opened the season with seven catches for 157 yards and a pair of scores in win at Lake Erie (9/3) ... Followed up with a career game in win over Walsh (9/10), posting career-bests in receptions (8), yards (189) and touchdowns (3) ... Caught five passes for 49 yards and a score in a loss to Truman (9/17) ... Matched his career-best with eight receptions at Missouri S&T (9/24), catching a TD pass for the fourth straight game with two scores and 177 yards ... Racked up 85 yards on six catches at Kentucky Wesleyan (10/1) but was held out of the end zone for the first time during the 2022 season ... Had only one reception for 55 yards against Tiffin (10/8) ... Caught seven passes for 96 yards and a TD at Northwood (10/15) ... Posted his first of four straight 100-yard games with six receptions for 107 yards and two touchdowns against Findlay (10/22) ... Tallied six catches for 116 in win over Ashland (10/29) ... Snagged a pair of scores on six catches for 146 yards against Michigan Tech (11/5) ... Matched his career-best for the third time during the season with eight receptions for 148 yards at Ohio Dominican in season finale ... Transferred to Arkansas following the season in order to participate in spring practice.

2021 (SOPHOMORE): Had a breakout season for the Chargers, seizing a starting job in the second week of the season and finishing the year as Hillsdale's leader in receptions (45), receiving yards (698) and receiving touchdowns (7) to earn second-team all-conference ... Finished fourth in the Great Midwest American Conference in receiving yards and third in touchdown catches with fewer catches than any other player in the top eight of either category (45) ... Recorded his first career 100-yard game with 166 yards and a score on nine catches against Indianapolis (9/11) ... Earned G-MAC Offensive Player of the Week honors after hauling in three touchdown passes and recording the eighth-most receiving yards in school history with 193 yards against Findlay (10/23) ... Named the team's Outstanding Offensive Back following the 2021 season.

2020-21 (FRESHMAN): Saw action on special teams before earning a spot in the starting lineup midseason as a true freshman ... Finished second on the team in total receiving yardage (93) and led the Chargers in yards per catch (18.6) in just three games ... His 51-yard reception against Ohio Dominican (4/24) was Hillsdale's longest offensive play from scrimmage in the Spring 2021 season, and his 69 yards against the Panthers were a team best during the season.

HIGH SCHOOL: Led Unity Christian to a MHSAA Division 5 state title in 2018 and a Division 4 semifinal appearance in 2019 as the team's QB ... Also starred on the hardwood for the Crusaders, winning the 2018-19 Division 2 state championship ... Earned OK Green All-Conference honors in both 2018 and 2019, and was named first-team All-State in Division 4 in 2019 ... As a senior,

ran for 1,139 yards and 14 touchdowns with 448 yards passing and 10 more touchdowns ... Won a Division 2 regional championship in the long jump in 2019, setting the Unity Christian school record with a distance of 22' 3.75" ... Graduated Summa Cum Laude from Unity Christian with a 4.0 GPA.

PERSONAL: Son of Mark and Stephanie TeSlaa ... Has three sisters - Maddie, Ellie and Josie ... Father played wide receiver at Hillsdale (1992-96), earning team MVP honors in 1996 ... The Athletic named him one of the top available transfers out of Hillsdale College ... TRANSFERRED TO ARKANSAS OVER: Arizona, Baylor, Colorado, Houston, Iowa, Iowa State, Miami, Oklahoma State, Ole Miss, Nebraska, Purdue, Texas A&M, Wisconsin, among others.

				Regul	ar Season	Rushing/R	eceiving	Statisti	cs				
					RECI	EIVING				RUS	SHING		
DATE	TEAM	GP	GS	NO.	YDS.	AVG.	LG	TD	NO.	YDS.	AVG.	LG	TD
2020	Hillsdale	3	0	5	93	18.6	51	0	0	0	0.0	0	0
2021	Hillsdale	12	10	45	698	15.5	81	6	0	0	0.0	0	0
2022	Hillsdale	11	11	68	1,325	19.5	76	13	0	0	0.0	0	0
2023	Arkansas	10	10	32	317	9.9	36	2	1	0	0.0	0	0
Totals		36	31	150	2,433	16.2	81	21	1	0	0.0	0	0

				Regular	Season	Return St	atistics					
			KICKOFF	RETURNS					PUNT RET	JRNS		
DATE	TEAM	RET.	YDS.	AVG.	LG	TD	NO.	FC	YDS.	AVG.	LG	TD
2020	Hillsdale	0	0	0.0	0	0	0	0	0	0.0	0	0
2021	Hillsdale	0	20	0.0	20	0	0	0	0	0.0	0	0
2022	Hillsdale	0	0	0.0	0	0	2	0	1	0.5	1	0
2023	Arkansas	0	0	0.0	0	0	0	0	0	0.0	0	0
Totals		0	20	0.0	20	0	2	0	1	0.5	1	0

	SINGLE-GAME HIGHS:	: RUSHING/RECEIVIN	IG
Rush Attempts	1 vs. BYU, Sep 16, 2023	Receiving Average	27.7 vs. Ulndy, Sep 11, 2021
Receptions	10 at Truman St., Sep 18, 2021		24.3 vs. Michigan Tech, Nov 05, 2022
	9 at Findlay, Oct 23, 2021		23.6 vs. Walsh, Sep 10, 2022
	8 at Missouri S&T, Sep 24, 2022		22.4 at Lake Erie, Sep 03, 2022
	8 vs. Walsh, Sep 10, 2022		22.1 at Missouri S&T, Sep 24, 2022
	7 at Northwood, Oct 15, 2022	Receiving TDs	3 vs. Walsh, Sep 10, 2022
	1 more at 7.		2 vs. Michigan Tech, Nov 05, 2022
Receiving Yards	193 at Findlay, Oct 23, 2021		2 vs. Findlay, Oct 22, 2022
	189 vs. Walsh, Sep 10, 2022		2 at Missouri S&T, Sep 24, 2022
	177 at Missouri S&T, Sep 24, 2022		2 more at 2.
	166 vs. Ulndy, Sep 11, 2021	All-Purpose Yards	193 at Findlay, Oct 23, 2021
	157 at Lake Erie, Sep 03, 2022		189 vs. Walsh, Sep 10, 2022
			177 at Missouri S&T, Sep 24, 2022
			166 vs. Ulndy, Sep 11, 2021
			157 at Lake Erie, Sep 03, 2022

		100-Yard Rece	eiving Games (9): Reg	Jular Season		
DATE	TEAM	NO.	YDS.	AVG.	LG	TD
09/11/21	UINDY	6	166	27.7	63	1
10/23/21	at Findlay	9	193	21.4	81	2
09/03/22	at Lake Erie	7	157	22.4	70	2
09/10/22	WALSH	8	189	23.6	53	3
09/24/22	at Missouri	8	177	22.1	76	2
	S&T					
10/22/22	FINDLAY	6	107	17.8	46	2
10/29/22	ASHLAND	6	116	19.3	41	0
11/05/22	MICHIGAN	6	146	24.3	42	2
	TECH					
11/12/22	at Ohio	8	148	18.5	42	0
	Dominican					

			2023	•	-Game Re EIVING	gular Se	eason S	TATISTIO		sas) SHING				
DATE	OPPONENT	P/S	NO.	YDS.	AVG.	LG	TD	NO.	YDS.	AVG.	LG	TD	W/L	SCORE
09/02	Western Caro.	S	3	66	22.0	31	1	0	0	0.0	0	0	W	56-13
09/09	Kent St.	S	3	51	17.0	36	0	0	0	0.0	0	0	W	28-6
09/16	BYU	S	4	26	6.5	15	0	1	0	0.0	0	0	L	31-38
09/23	at LSU	S	3	31	10.3	17	0	0	0	0.0	0	0	L	31-34
09/29	at Texas A&M	S	1	0	0.0	0	0	0	0	0.0	0	0	L	22-34
10/06	at Ole Miss	S	1	7	7.0	7	0	0	0	0.0	0	0	L	20-27
10/13	at Alabama	S	4	25	6.3	8	0	0	0	0.0	0	0	L	21-24
10/20	Mississippi St.					DI	D NOT I	PLAY					L	3-7
11/03	at Florida	S	4	31	7.8	18	0	0	0	0.0	0	0	W	39-36+
11/10	Auburn	S	3	32	10.7	12	1	0	0	0.0	0	0	L	10-48
11/18	FIU	S	4	37	9.3	13	0	0	0	0.0	0	0	W	44-20
2023 to	otals	10-10	30	306	10.2	36	2	1	0	0.0	0	0	4-7	

^{+ -} Overtime



2023 (REDSHIRT SOPHOMORE): Had two tackles in season opener vs. Western Carolina ... Finished with four stops, including one solo, against Kent State ... Totaled a career high six tackles at LSU ... Made start against Texas A&M, logging two tackles ... Had two tackles after making the start at Ole Miss ... Did not play at Alabama due to injury ... Totaled four stops, including a tackle for a loss of two yards, and a forced fumble against Mississippi State ... Had a tackle vs. Florida ... Posted four tackles vs. Auburn ... Recorded a tackle vs. FIU.

2022 (REDSHIRT FRESHMAN): Saw action in all 13 games, including his first career start vs. Kansas in the AutoZone Liberty Bowl (Dec. 28) ... Made a pair of stops, including a solo tackle, in the season opener vs. Cincinnati (Sept. 3) ... Recorded two tackles in win over South Carolina (Sept. 10) ... Racked up two tackles for third straight game in Missouri State (Sept. 17) victory ... Made one stop vs. Alabama (Oct. 1) ... Collected a career-best five tackles at Mississippi State (Oct. 8) ... Notched his first tackle for loss at BYU (Oct. 15) as part of a three-tackle afternoon ... At Auburn (Oct. 29) made two tackles ... Recorded two tackles, including a half tackle for loss, against Liberty (Nov. 5) ... Produced four stops vs. LSU (Nov. 12) ... Made two solo tackles and three total to go with a quarterback hurry in win over Ole Miss (Nov. 19) ... Recorded two stops at Missouri (Nov. 25) ... Made three tackles, including his first career sack, to go with a forced fumble in Liberty Bowl victory over Kansas.

2021 (FRESHMAN): Redshirt season ... Played in two games ... Made collegiate debut against Georgia Southern (Sept. 18) ... Notched his first career tackle against UAPB (Oct. 23).

HIGH SCHOOL: Rated a consensus three-star prospect by 247Sports, Rivals and ESPN ... Ranked the No. 35 defensive tackle in his class by Rivals ... Rated the No. 29 overall player in Georgia by 247Sports ... Played for head coach Cuevas Dargan at Tri-Cities High School ... Played in six games as a senior making 42 tackles with 6.0 tackles for loss and 4.0 sacks ... Also broke up three passes, recovered two fumbles and forced one fumble ... As a junior played in six games, making 30 tackles with 3.0 tackles for loss and 2.0 sacks ... Also recovered one fumble and forced two fumbles ... CHOSE ARKANSAS OVER: Arizona State, Georgia Tech, Duke, Minnesota, Boston College and others.

PERSONAL: Born Feb. 19, 2003.

			Regu	lar Seaso	n Compar	ison: Defe	ensive - N	/lissouri						
			T	ACKLES									MISC	
DATE OPP	W/L	GP/GS	TOT	SOLO	ASST	SACK	YDS.	INT	TFL	PD	QH	TD	FF	FR
11/25/ Razorbacks 22 @ Tigers	L	Р	2	1	1	0.0	0.0	0	0	0	0	0	0	0
Totals	0/1	1/0	2	1	1	0.0	0.0	0	0	0	0	0	0	0

						R	egul	ar Se	asor	n Def	ensi	ve S	tatisti	ics													
							TAC	CKLE	S			IN	TERC	EPT	TON	IS	ı	0. F	UM	В			ST			MIS	SC
DATE	TEAM	GP	GS T	K	S	Α	TFL	YDS	SK	YDS	QH	NO	YDS	LG	TD	PD	FF	FR	TD	YDS	TK	S.	A F	F I	FR	S	Α
2021	Arkansas	3	0	1	0	1	0	0	0.0	0.0	1	0	0	0	0	0	0	0	0	0	0	0	0	0	0	0	0
2022	Arkansas	13	1 3	1	9	22	2	2	1.0	4.0	1	0	0	0	0	0	1	0	0	0	0	0	0	0	0	0	0
2023	Arkansas	9	5 2	7	5	22	1	1	0.5	0.0	0	0	0	0	0	0	1	0	0	0	0	0	0	0	0	0	0
Totals		25	6 5	9 1	4	45	3	4	1.5	4.0	2	0	0	0	0	0	2	0	0	0	0	0	0	0	0	0	0

SINGLE-GAME HIGHS: DEFENSIVE

Total Tackles 6 at LSU, Sep 23, 2023

5 at Mississippi St., Oct 08, 2022 4 vs. Mississippi St., Oct 20, 2023 4 vs. Kent St., Sep 09, 2023 4 vs. LSU, Nov 12, 2022 2 vs. Ole Miss. Nov 19, 2022

Solo Tackles 2 vs. Ole Miss, Nov 19, 2022

2 at BYU, Oct 15, 2022

1 vs. Mississippi St., Oct 20, 2023

1 at LSU, Sep 23, 2023

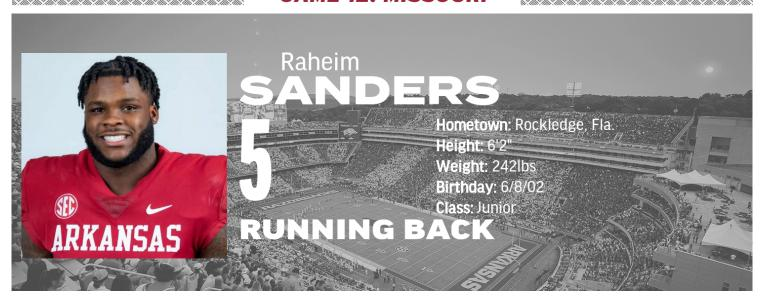
...3 more at 1.

Sacks 0.5 at LSU, Sep 23, 2023

Forced Fumbles 1 vs. Mississippi St., Oct 20, 2023
Tackles For Loss 1 vs. Mississippi St., Oct 20, 2023
1 at BYU, Oct 15, 2022

			:	2023 G	ame-	By-G	ame	Regu	ılar	Seas	on (STA	TIS	TIC	S (A	٩rka	ansas)							
				T.	ACKL	ES.			INT	ERCI	EPT	ION	S	(). F	UM	В		S			MIS	SC		
DATE	OPPONENT	P/S	TK S	A Sk	YDS	TFL	YDS	QH I	NO	YDS	LG	TD I	PD	FF	FR	TD	YDS T	rk s	S A	FF	FR	S	Α	W/L	SCORE
09/02	Western Caro.	Р	2 0	2 0.0	0.0	0	0	0	0	0	0	0	0	0	0	0	0	0 (0 0	0	0	0	0	W	56-13
09/09	Kent St.	Р	4 1	3 0.0	0.0	0	0	0	0	0	0	0	0	0	0	0	0	0 (0 (0	0	0	0	W	28-6
09/16	BYU	Р	1 0	1 0.0	0.0	0	0	0	0	0	0	0	0	0	0	0	0	0 (0 (0	0	0	0	L	31-38
09/23	at LSU	Р	6 1	5 0.5	0.0	0	0	0	0	0	0	0	0	0	0	0	0	0 (0 (0	0	0	0	L	31-34
09/29	at Texas A&M	S	2 0	2 0.0	0.0	0	0	0	0	0	0	0	0	0	0	0	0	0 (0 0	0	0	0	0	L	22-34
10/06	at Ole Miss	S	2 0	2 0.0	0.0	0	0	0	0	0	0	0	0	0	0	0	0	0 (0 (0	0	0	0	L	20-27
10/13	at Alabama							D	ID N	TOI	PLA	Y (II	NJl	JRY)									L	21-24
10/20	Mississippi St.									DID N	TOP	PL	ΑY											L	3-7
11/03	at Florida	S	1 0	1 0.0	0.0	0	0	0	0	0	0	0	0	0	0	0	0	0 (0 (0	0	0	0	W	39-36+
11/10	Auburn	S	4 1	3 0.0	0.0	0	0	0	0	0	0	0	0	0	0	0	0	0 (0 (0	0	0	0	L	10-48
11/18	FIU	S	11	0.0	0.0	0	0	0	0	0	0	0	0	0	0	0	0	0 (0 (0	0	0	0	W	44-20
2023 to		9-5	23 4	19 0.5	0.0	0	0	0	0	0	0	0	0	0	0	0	0	0 (0 (0	0	0	0	4-7	

+ - Overtime



2023 Walter Camp Award Watch List

2023 Doak Walker Award Watch List

2023 Maxwell Award Watch List

2023 Preseason First-Team All-SEC (Athlon, Phil Steele, Media)

2023 Preseason Second-Team All-American (Phil Steele)

2022 First-Team All-SEC (AP, USA Today)

2022 Second-Team All-SEC (Coaches, PFF)

2022 Fall SEC Academic Honor Roll

2021 SEC All-Freshman (Coaches)

2021 First-Year SEC Academic Honor Roll

2023 (JUNIOR): Recorded his sixth career game with multiple rushing touchdowns after finishing with 15 carries for 42 yards and two scores in season opener vs. Western Carolina ... Did not play vs. Kent State, BYU and LSU due to injury ... Returned to action vs. Texas A&M with 11 carries for 34 yards ... Also caught two passes for 36 yards, including a season-long 38-yard reception from QB KJ Jefferson vs. the Aggies ... Made start vs. Ole Miss and filed eight carries for 15 yards ... Also had three receptions for 26 yards at Ole Miss ... Did not play vs. Alabama and Mississippi State due to injury ... Registered ninth career 100-yard rushing game in win vs. Florida ... Ran the ball 18 times for 103 yards (5.7 ypc) vs. Florida ... First Arkansas player this season with a 100-yard rushing performance ... Had two carries for 15 yards (7.5 ypc) before leaving game due to injury vs. FIU.

2022 (SOPHOMORE): Started all 13 games, emerging as one of the nation's premiere running backs with 1,443 yards rushing and 10 touchdowns to go with 28 receptions for 271 yards and two scores ... His 1,443 rushing yards are the fourth-most by a Razorback all time and ranked second in the SEC and 13th nationally ... One of just 20 players at the FBS level to average of 100 yards rushing per game, averaging 111.0 yards per game ... His 6.50 yards per carry ranks fifth in school history and is the best since Felix Jones set the school record in 2007 ... 222 carries ranks 10th all time at Arkansas for a single season ... His seven 100-yard games are tied for the third-most in a season in school history and his eight 100-yard games in his career already put him 11th all time at Arkansas in just 26 career games ... Proved to be versatile out of the backfield, catching at least one pass in 11 of 13 games (is the team's leading returning receiver in receptions, yards and touchdowns) ... Ran for 117 yards on 20 carries with three catches for 12 yards in season-opening win over Cincinnati (Sept. 3) ... Scored twice and rolled to 156 yards on 24 carries to go with three more receptions and 30 yards in victory vs. South Carolina (Sept. 10) ... Found the end zone twice in win over Missouri State (Sept. 17), taking a shovel pass 73 yards for a score and rushing for 167 yards on 22 carries with another touchdown for a total of 242 yards, making him one of just two SEC players (Florida's Percy Harvin) in history since 2000 to record 150+ rushing yards with a rushing TD and 70+ receiving yards with a receiving TD ... Held under 100 yards for the first time during the season with 68 yards on 17 carries vs. Texas A&M (Sept. 24) ... Became just the sixth Razorback – first since Rakeem Boyd in 2018 – to rush for 100+ yards against Alabama (Oct. 1), gaining 101 yards on 22 carries with a touchdown ... Ran for 86 yards and a score on 20 carries with four receptions for 49 yards at Mississippi State (Oct. 8) ... Posted back-to-back games with 170+ yards rushing, going for 175 yards and two TDs on 15 carries in win at BYU (Oct. 15) and followed up with 171 yards on 16 carries in win at Auburn (Oct. 29) ... Performance at Auburn garnered him his first SEC Offensive Player of the Week

accolade ... Gained 60 yards on 17 carries vs. Liberty (Nov. 5) ... Rushed for 46 yards on 12 carries vs. LSU (Nov. 5) ... Recorded a career-best 232 yards – fifth-most in Arkansas history – with a career-high three touchdowns on 24 carries in bowl-clinching win over Ole Miss (Nov. 19) to earn his second SEC Offensive Player of the Week honor of the season ... Caught three passes for 22 yards and a score to go with 47 yards rushing on 10 carries at Missouri (Nov. 25) ... Injured early in AutoZone Liberty Bowl victory vs. Kansas (Dec. 28), rushing for just 17 yards on three carries.

2021 (FRESHMAN): Earned SEC All-Freshman honors from the league's coaches after playing in all 13 games finishing with 578 rushing yards (5.2 ypc) and five touchdowns on the ground while also contributing 11 receptions for 109 yards and a score ... Part of a Razorback rushing attack that saw four different Hogs gain over 500 yards for the first time since 1975 ... Tallied 706 all-purpose yards on the year ... Ranked second on the team in rushing yards ... Registered one 100-yard rushing game (at Ole Miss), logging three runs of 20+ yards on the season ... Had two games with multiple rushing touchdowns on the year ... In his collegiate debut, ran the ball seven times for 44 yards against Rice (Sept. 4) ... Rushed eight times for 50 yards while scoring his first collegiate touchdown against Texas (Sept. 11) ... Carried the ball 10 times for 43 yards against Georgia Southern (Sept. 18) ... Rushed the ball six times for 27 yards against Texas A&M (Sept. 25) ... Registered 21 rushing yards on six attempts and recorded his first collegiate reception for 22 yards at Georgia (Oct. 2) ... Went for a career-high 139 yards on 17 rushing attempts (8.2 ypc) with a long of 42 yards and added a career-best three receptions for 26 yards at Ole Miss (Oct. 9) ... His 139 rushing yards were the most by an Arkansas rusher during the season ... Racked up 64 yards on 16 carries and hauled in one reception for seven yards against Auburn (Oct. 16) ... Rushed for 46 yards on nine attempts against UAPB (Oct. 23) ... Tallied 26 yards on eight carries while tying his career high in receptions with three for 41 yards, including a long of 24 yards, against Mississippi State (Nov. 6) ... Had one reception at LSU (Nov. 13) ... Rushed the ball six times for 18 yards and carded two receptions for 16 yards and a score at Alabama (Nov. 20) ... Carried the ball eight times for 21 yards and a season high two touchdowns in victory against Missouri (Nov. 26) ... Charted 79 yards on 13 carries in bowl win over Penn State (Jan. 1).

HIGH SCHOOL: Rated a four-star prospect by 247Sports and Rivals and a three-star prospect by ESPN ... Rated the No. 19 player in Florida by 247Sports and No. 8 athlete in the country ... Slotted at No. 160 in the Top247 list ... Ranked No. 250 in Rivals250 ... Played running back, wide receiver and linebacker for head coach Wayne Younger at Rockledge High School ... As a senior, rushed for 317 yards (15.9 ypc) and four touchdowns while making 24 catches for 391 yards (16.3 ypc) with four touchdowns ... Also totaled 237 kick return yards with a touchdown ... As a junior rushed for 33 yards (6.6 ypc) and a touchdown, made 15 catches for 368 yards (24.5 ypc) with two scores and registered 225 kickoff return yards ... Defensively, made 24 tackles in his high school career, totaling 8.0 tackles for loss and 6.0 sacks as a junior ... Made a career-high six catches for 165 yards and two touchdowns in a win over Bayside High School ... Appeared in the state playoffs each of the last two seasons, finishing with a 7-2 record as a senior and an 8-2 record as a junior ... Also, played basketball and competed in track and field at Rockledge ... Averaged 9.5 points and 5.7 rebounds as a junior ... CHOSE ARKANSAS OVER: Oklahoma, Auburn, Miami (Fla.), Florida State, UCF and others.

PERSONAL: Born June 8, 2002 ... Has a son, Raheim Jr. ... Impressed in the weight room during the offseason, bench pressing 365 pounds and squatting 515 pounds to be among the team's best.

			Regular Seas	son Compariso	n: Receiving -	Missouri			
DATE OPP	W/L	GP/GS	REC	YDS.	AVG.	TD	LG	TGTS	YAC
11/25/ Razorbacks 22 @ Tigers	L	S	3	22	7.3	1	16	0	11
Totals	0/1	1/1	3	22	7.3	1	16	0	11

				Regul	ar Season l	Rushing/R	eceiving	Statisti	cs				
					RUS	HING				REC	EIVING		
DATE	TEAM	GP	GS	NO.	YDS.	AVG.	LG	TD	NO.	YDS.	AVG.	LG	TD
2021	Arkansas	13	0	114	578	5.1	42	5	11	109	9.9	24	1
2022	Arkansas	13	13	222	1,443	6.5	76	10	28	271	9.7	73	2
2023	Arkansas	6	4	62	209	3.4	19	2	10	75	7.5	38	0
Totals		32	17	398	2,230	5.6	76	17	49	455	9.3	73	3

ARKANSASRAZORBACKS.COM

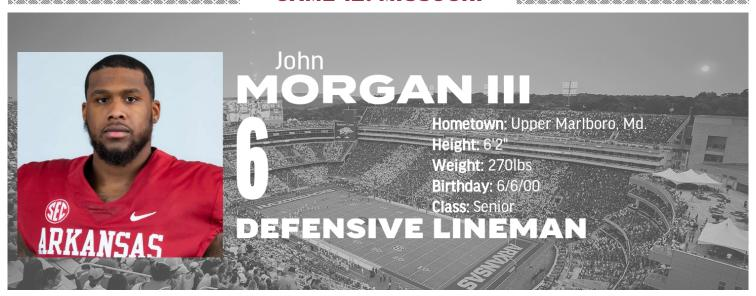
				Regular	Season	Return St	atistics					
			KICKOFF	RETURNS					PUNT RET	JRNS		
DATE	TEAM	RET.	YDS.	AVG.	LG	TD	NO.	FC	YDS.	AVG.	LG	TD
2021	Arkansas	0	19	0.0	19	0	0	0	0	0.0	0	0
2022	Arkansas	0	0	0.0	0	0	0	0	0	0.0	0	0
2023	Arkansas	0	0	0.0	0	0	0	0	0	0.0	0	0
Totals		0	19	0.0	19	0	0	0	0	0.0	0	0

	SINGLE-GAME HIGHS:	RUSHING/RECEIVING	
Rush Attempts	24 vs. Ole Miss, Nov 19, 2022 24 vs. South Carolina, Sep 10, 2022 22 vs. Alabama, Oct 01, 2022 22 vs. Missouri St., Sep 17, 2022 20 at Mississippi St., Oct 08, 2022	Receiving Yards	75 vs. Missouri St., Sep 17, 2022 49 at Mississippi St., Oct 08, 2022 41 vs. Mississippi St., Nov 06, 2021 36 at Texas A&M, Sep 29, 2023 30 vs. South Carolina, Sep 10, 2022
Rushing Yards	1 more at 20. 232 vs. Ole Miss, Nov 19, 2022 175 at BYU, Oct 15, 2022 171 at Auburn, Oct 29, 2022 167 vs. Missouri St., Sep 17, 2022	Receiving Average	13.7 vs. Mississippi St., Nov 06, 2021 12.3 at Mississippi St., Oct 08, 2022 10.0 vs. South Carolina, Sep 10, 2022 8.7 at Ole Miss, Oct 06, 2023 8.7 at Ole Miss, Oct 09, 2021
Rushing Average	156 vs. South Carolina, Sep 10, 2022 11.7 at BYU, Oct 15, 2022 10.7 at Auburn, Oct 29, 2022 9.7 vs. Ole Miss, Nov 19, 2022 8.2 at Ole Miss, Oct 09, 2021 7.6 vs. Missouri St., Sep 17, 2022	Receiving TDs All-Purpose Yards	1 vs. Missouri St., Sep 17, 2022 1 at Alabama, Nov 20, 2021 261 vs. Ole Miss, Nov 19, 2022 242 vs. Missouri St., Sep 17, 2022 186 vs. South Carolina, Sep 10, 2022 179 at BYU, Oct 15, 2022
Rushing TDs	3 vs. Ole Miss, Nov 19, 2022 2 vs. Western Caro., Sep 02, 2023 2 at BYU, Oct 15, 2022 2 vs. South Carolina, Sep 10, 2022 2 more at 2.	Kickoff Return Yards	177 at Auburn, Oct 29, 2022 19 vs. Texas, Sep 11, 2021
Receptions	5 vs. Ole Miss, Nov 19, 2022 4 at Mississippi St., Oct 08, 2022 3 at Ole Miss, Oct 06, 2023 3 vs. South Carolina, Sep 10, 2022 3 vs. Cincinnati, Sep 03, 2022 2 more at 3.		

		100-Yard R	ushing Games (9):	Regular Season		
DATE	TEAM	ATT.	YDS.	AVG.	LG	TD
10/09/21	at Ole Miss	17	139	8.2	42	0
09/03/22	CINCINNATI	20	117	5.9	37	0
09/10/22	SOUTH	24	156	6.5	47	2
	CAROLINA					
09/17/22	MISSOURI	22	167	7.6	43	1
	ST.					
10/01/22	ALABAMA	22	101	4.6	26	1
10/15/22	at BYU	15	175	11.7	64	2
10/29/22	at Auburn	16	171	10.7	76	0
11/19/22	OLE MISS	24	232	9.7	68	3
11/03/23	at Florida	18	103	5.7	19	0

			2023	Game-By RU S	-Game Re SHING	egular Se	eason S	TATISTIC		isas) EIVING				
DATE	OPPONENT	P/S	NO.	YDS.	AVG.	LG	TD	NO.	YDS.	AVG.	LG	TD	W/L	SCORE
09/02	Western Caro.	Р	15	42	2.8	14	2	2	-4	-2.0	0	0	W	56-13
09/09	Kent St.					DID NO	T PLAY	' (INJUR)	()				W	28-6
09/16	BYU					DID NO	T PLAY	' (INJUR)	/)				L	31-38
09/23	at LSU					DID NO	T PLAY	' (INJUR)	/)				L	31-34
09/29	at Texas A&M	S	11	34	3.1	9	0	2	36	18.0	38	0	L	22-34
10/06	at Ole Miss	S	8	15	1.9	5	0	3	26	8.7	20	0	L	20-27
10/13	at Alabama					DID NO	T PLAY	' (INJUR)	()				L	21-24
10/20	Mississippi St.					DID NO	T PLAY	' (INJUR)	()				L	3-7
11/03	at Florida	Р	18	103	5.7	19	0	2	14	7.0	10	0	W	39-36+
11/10	Auburn	S	8	0	0.0	3	0	1	3	3.0	3	0	L	10-48
11/18	FIU	S	2	15	7.5	15	0	0	0	0.0	0	0	W	44-20
2023 to	otals	6-4	62	209	3.4	19	2	10	75	7.5	38	0	4-7	

^{+ -} Overtime



2023 (REDSHIRT SENIOR): Compiled two tackles, including a sack for a loss of six yards, vs. Kent State ... Logged three tackles and a PBU vs. FIU.

At Pitt

2022 (REDSHIRT SENIOR): Played in 12 games with five starts ... Racked up 19 total tackles with 5.5 tackles for loss and 2.5 sacks ... Credited with six quarterback hurries ... Logged two forced fumbles ... Matched his career-high with four stops, including a career-best three tackles for loss, against West Virginia (Sept. 1) ... Recorded a sack and a forced fumble against the Mountaineers ... Also credited with three quarterback hurries ... Had two tackles with one tackle for loss against Rhode Island (Sept. 24) ... Made two tackles and forced a fumble against Virginia Tech (Oct. 8) ... Carded a pair of tackles with 1.5 tackles for loss at Virginia (Nov. 12), matching his career high with 1.5 sacks against the Cavaliers ... Transferred to Arkansas following the season and participated in spring practice.

2021 (REDSHIRT JUNIOR): Played in all 14 games, starting three at defensive end ... Starting assignments came against Massachusetts (Sept. 4), at Tennessee (Sept. 11) and vs. Michigan State (Dec. 30) in the Chick-fil-A Peach Bowl ... Totaled 27 tackles, 6.5 tackles for loss, 5.5 sacks and a forced fumble ... Two tackles for loss at Georgia Tech (Oct. 2) ... Logged a careerhigh four stops against Miami (Oct. 30) ... Had a career-high 1.5 sacks against Virginia (Nov. 20) ... Forced a Michigan State fumble that was returned for a 26-yard touchdown by teammate Cam Bright in the Chick-fil-A Peach Bowl.

2020 (REDSHIRT SOPHOMORE): Played in all 11 games as a reserve defensive end ... Collected 13 tackles, seven tackles for loss and four sacks on the year ... Had a season-high three tackles on two occasions: Austin Peay (Sept. 12) and at Miami (Oct. 17) ... Two tackles for loss, including a sack, at Miami ... Also logged sacks against Syracuse (Sept. 19), at Florida State (Nov. 7) and at Georgia Tech (Dec. 10).

2019 (REDSHIRT FRESHMAN): Played in all 13 games as a reserve defensive end ... Totaled 14 tackles, four tackles for loss and two sacks ... Had a season-best two tackles for loss against UCF (Sept. 19) ... Had a season-high three total stops on two occasions: at Duke (Oct. 5) and at Syracuse (Oct. 18) ... Had sacks at Georgia Tech (Nov. 2) and at Syracuse.

2018 (FRESHMAN): Played in three games as a true freshman, preserving a redshirt ... Made appearances at defensive end against Virginia Tech (Nov. 10), vs. Clemson (Dec. 1) in the ACC Championship and vs. Stanford (Dec. 31) in the Sun Bowl ... Had one tackle against the Hokies.

HIGH SCHOOL: Considered one of the top defensive linemen in Maryland ... Rated the No. 1 strong-side defensive end in the state by Rivals ... Rated the No. 11 overall prospect in Maryland by ESPN, No. 12 by Rivals and No. 14 by 247Sports ... Played on both sides of the ball for head coach Elijah Brooks at DeMatha Catholic High School in Hyattsville, Md. ... Excelled as a pass rusher, compiling eight sacks as a senior ... Also was a starter at tight end ... Earned All-Washington Catholic Athletic Conference honors ... Helped DeMatha to a combined 18-5 record (.783) over his final two varsity seasons ... As a junior, DeMatha finished 12-0, capturing the WCAC title and finishing No. 4 in the USA TODAY Super 25 high school rankings ... Selected to play in the Maryland Crab Bowl All-Star Game (Washington D.C. vs. Baltimore).

PERSONAL: Son of John and Tisa Morgan Jr. ... Has one brother and one sister... Father, John, played football at Bowie State ... Grandfather played basketball and ran track at Alabama A&M ... Birthdate: June 6, 2000.

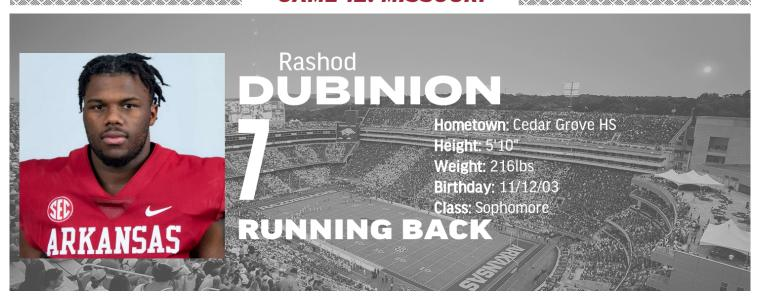
ARKANSASRAZORBACKS.COM

					F	Regul	ar Se	eason	Defen	sive	Sta	tistic	s													
						TA	CKL	ES			IN	ΓERC	EPT	101	VS	(0. F	UM	В		5	ST		N	ИIS	C
DATE	TEAM	GP	GS TK	S	Α	TFL	YDS	SK	YDS	QH	NO	YDS	LG	TD	PD	FF	FR	TD	YDS	ΤK	S	A F	FF	R	S	Α
2018	Pittsburgh	3	0 1	1	0	0	0	0.0	0.0	0	0	0	0	0	0	0	0	0	0	0	0	0	0	0	0	0
2019	Pittsburgh	13	0 14	8	6	4	4	2.0	7.0	4	0	0	0	0	1	0	0	0	0	0	0	0	0	0	0	0
2020	Pittsburgh	12	0 14	9	5	7	8	5.0	33.0	4	0	0	0	0	0	0	0	0	0	0	0	0	0	0	0	0
2021	Pittsburgh	14	3 27	17	10	6	6	5.5	34.0	11	0	0	0	0	1	1	0	0	0	0	0	0	0	0	0	0
2022	Pittsburgh	12	5 19	11	8	5	5	2.5	20.0	6	0	0	0	0	0	2	0	0	0	0	0	0	0	0	0	0
2023	Arkansas	9	0 10	4	6	2	2	2.0	12.0	0	0	0	0	0	1	1	0	0	0	0	0	0	0	0	0	0
Totals		63	8 85	50	35	24	26	17.0	106.0	25	0	0	0	0	3	4	0	0	0	0	0	0	0	0	0	0

	SINGLE-G	AME HIGHS: DEFENSIVE	
Total Tackles	4 vs. West Virginia, Sep 01, 2022	Passes Defensed	1 vs. New Hampshire, Sep 25, 2021
	4 vs. Miami (FL), Oct 30, 2021		1 vs. Miami (FL), Oct 26, 2019
	3 vs. North Carolina, Nov 11, 2021	Forced Fumbles	1 vs. BYU, Sep 16, 2023
	3 at Duke, Nov 06, 2021		1 vs. Virginia Tech, Oct 08, 2022
	5 more at 3.		1 vs. West Virginia, Sep 01, 2022
Solo Tackles	3 vs. West Virginia, Sep 01, 2022		1 more at 1.
	3 vs. Miami (FL), Oct 30, 2021	Tackles For Loss	3 vs. West Virginia, Sep 01, 2022
	2 at Florida, Nov 03, 2023		2 at Georgia Tech, Oct 02, 2021
	2 vs. Virginia Tech, Oct 08, 2022		2 vs. UCF, Sep 21, 2019
	7 more at 2.		1 vs. BYU, Sep 16, 2023
Sacks	1.5 at Virginia, Nov 12, 2022		1 vs. Kent St., Sep 09, 2023
	1.5 vs. Virginia, Nov 20, 2021		14 more at 1.
	1.0 vs. BYU, Sep 16, 2023		
	1.0 vs. Kent St., Sep 09, 2023		
	11 more at 1.0.		

					20	23 G	ame-	-By-G	ame	Re	gulai	Sea	son	STA	ATIS	STIC	CS (Ark	ansa	s)							
						T	ACKL	ES.			IN.	ΓERC	EP1	101	IS		D. F	UM	В		S	Ī		MIS	SC		
DATE	OPPONENT	P/S	Tł	(S	A	SK	YDS	TFL	YDS	QH	N0	YDS	LG	TD	PD	FF	FR	TD	YDS	TK S	A	FF	FR	S	Α	W/L	SCORE
09/02	Western Caro.	Р	•	1 0	1	0.0	0.0	0	0	0	0	0	0	0	0	0	0	0	0	0 0	0	0	0	0	0	W	56-13
09/09	Kent St.	Р	2	2 1	1	1.0	6.0	1	1	0	0	0	0	0	0	0	0	0	0	0 0	0	0	0	0	0	W	28-6
09/16	BYU	Р	•	1 1	0	1.0	6.0	1	1	0	0	0	0	0	0	1	0	0	0	0 0	0	0	0	0	0	L	31-38
09/23	at LSU	Р	() (0	0.0	0.0	0	0	0	0	0	0	0	0	0	0	0	0	0 0	0	0	0	0	0	L	31-34
09/29	at Texas A&M	Р	•	1 0	1	0.0	0.0	0	0	0	0	0	0	0	0	0	0	0	0	0 0	0	0	0	0	0	L	22-34
10/06	at Ole Miss											DID	NO	T PL	_AY											L	20-27
10/13	at Alabama	Р	() (0	0.0	0.0	0	0	0	0	0	0	0	0	0	0	0	0	0 0	0	0	0	0	0	L	21-24
10/20	Mississippi St.											DID	NO [°]	T Pl	_AY											L	3-7
11/03	at Florida	Р	2	2 2	0	0.0	0.0	0	0	0	0	0	0	0	0	0	0	0	0	0 0	0	0	0	0	0	W	39-36+
11/10	Auburn	Р	() (0	0.0	0.0	0	0	0	0	0	0	0	0	0	0	0	0	0 0	0	0	0	0	0	L	10-48
11/18	FIU	Р	(3 0	3	0.0	0.0	0	0	0	0	0	0	0	1	0	0	0	0	0 0	0	0	0	0	0	W	44-20
2023 to	otals	9-0	1() 4	6	2.0	12.0	2	2	0	0	0	0	0	1	1	0	0	0	0 0	0	0	0	0	0	4-7	

^{+ -} Overtime



2023 (SOPHOMORE): Carded 10 carries for 34 yards (3.4 yards per touch) and a score vs. Kent State ... Set career highs in rushing attemps (13) and rushing yards (47) vs. BYU ... Charted a career high 15 rushing attempts for 78 yards (5.2 ypc) ... Had six carries for three yards vs. Texas A&M ... Recorded four carries for 10 yards and caught two passes for 15 yards at Ole Miss ... Ran the ball 14 times for 26 yards at Alabama ... Also carded two receptions for 14 yards and a touchdown vs. the Crimson Tide ... Rushed 14 times for 47 yards (3.4 avg) vs. Mississisppi State ... Carried the ball once for three yards vs. Auburn.

2022 (FRESHMAN): Played in all 13 games as a true freshman, starting the AutoZone Liberty Bowl victory over Kansas (Dec. 28) ... Ran for 293 yards (fourth on the team) and five touchdowns (third-most on team) on 71 carries ... Added 12 catches for 108 yards and a score ... Made his collegiate debut in win over Cincinnati (Sept. 3) with two carries for 16 yards and a reception for 29 yards ... Carried the ball eight times for 15 yards and his first career touchdown, a one-yard run in win vs. South Carolina (Sept. 10) ... Ran for five yards on two carries in victory vs. Missouri State (Sept. 17) ... Ran for 17 yards on two carries vs. Texas A&M (Sept. 24) ... Gained 10 yards on four carries and hauled in one pass for 14 yards vs. Alabama (Oct. 1) ... Ran for a then career-best 28 yards on seven carries at Mississippi State (Oct. 8) ... Caught a career-best four passes for 40 yards and his first career receiving touchdown in win at BYU (Oct. 15), adding 16 yards rushing on four carries ... Scored twice on just five carries and 11 yards in win at Auburn (Oct. 29) ... Ran for 40 yards on six carries in win vs. Ole Miss (Nov. 19) ... Gained 26 yards on six carries at Missouri (Nov. 25) ... Produced his best game of the season in win over Kansas, running for 112 yards and two touchdowns on 20 carries to go with three receptions for 19 yards.

HIGH SCHOOL: Enrolled early at Arkansas and participated in spring practices ... Rated a four-star prospect by Rivals and a three-star prospect by 247Sports and ESPN ... The No. 37 player in Georgia and No. 21 athlete in the nation according to 247Sports ... Played for head coach John Adams at Cedar Grove High School ... Won a state championship, helping the team to a 12-3 record as a senior ... Ran 180 times for 1,565 yards (8.7 ypc) and 22 touchdowns and added 10 catches for 149 yards (14.9 ypc) with a touchdown ... Contributed three kick-off returns for 205 yards (68.3 ypr) and a touchdown ... As a junior rushed 72 times for 536 yards (7.4 ypc) and nine touchdowns and caught eight passes for 129 yards (16.1 ypc) and three touchdowns ... As a freshman, played for head coach Jimmy Smith at Cedar Grove, who is now Arkansas' running backs coach ... Totaled 61 rushes for 501 yards (8.2 ypc) and seven touchdowns and returned two punts for touchdowns on a 14-1 team that won the state championship ... CHOSE ARKANSAS OVER: Georgia, Baylor, Florida, Auburn, Ole Miss and others.

PERSONAL: Son of Byron Scott and Lawanda Dubinion ... Has two brothers, Jaquez and Armond, and two sisters, Arkeyviondra and Neeoriyah ... Born November 12, 2003.

			Regular Seas	on Compariso	n: Receiving -	Missouri			
DATE OPP	W/L	GP/GS	REC	YDS.	AVG.	TD	LG	TGTS	YAC
11/25/ Razorbacks 22 @ Tigers	L	Р	1	6	6.0	0	6	0	6
Totals	0/1	1/0	1	6	6.0	0	6	0	6

				Regul	ar Season	Rushing/R	leceiving	Statisti	cs				
					RUS	SHING				REC	EIVING		
DATE	TEAM	GP	GS	NO.	YDS.	AVG.	LG	TD	NO.	YDS.	AVG.	LG	TD
2022	Arkansas	13	1	71	293	4.1	26	5	12	108	9.0	29	1
2023	Arkansas	9	1	82	260	3.2	15	1	14	85	6.1	26	1
Totals		22	2	153	553	3.6	26	6	26	193	7.4	29	2

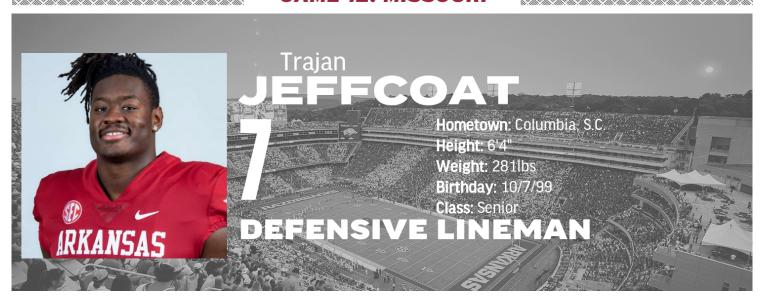
				Regular	Season	Return St	atistics					
			KICKOFF	RETURNS					PUNT RET	JRNS		
DATE	TEAM	RET.	YDS.	AVG.	LG	TD	NO.	FC	YDS.	AVG.	LG	TD
2022	Arkansas	0	0	0.0	0	0	1	0	3	3.0	3	0
2023	Arkansas	0	0	0.0	0	0	0	0	0	0.0	0	0
Totals		0	0	0.0	0	0	1	0	3	3.0	3	0

	SINGLE-GAME HIGHS	: RUSHING/RECEIVIN	G
Rush Attempts	15 at LSU, Sep 23, 2023	Receiving Yards	40 at BYU, Oct 15, 2022
	14 vs. Mississippi St., Oct 20, 2023		35 at LSU, Sep 23, 2023
	14 at Alabama, Oct 13, 2023		29 vs. Cincinnati, Sep 03, 2022
	13 vs. BYU, Sep 16, 2023		15 at Ole Miss, Oct 06, 2023
	10 vs. Kent St., Sep 09, 2023		14 at Alabama, Oct 13, 2023
Rushing Yards	78 at LSU, Sep 23, 2023		1 more at 14.
	47 vs. Mississippi St., Oct 20, 2023	Receiving Average	11.7 at LSU, Sep 23, 2023
	47 vs. BYU, Sep 16, 2023		10.0 at BYU, Oct 15, 2022
	40 vs. Ole Miss, Nov 19, 2022		2.2 vs. Mississippi St., Oct 20, 2023
	34 vs. Kent St., Sep 09, 2023	Receiving TDs	1 at Alabama, Oct 13, 2023
Rushing Average	5.2 at LSU, Sep 23, 2023		1 at BYU, Oct 15, 2022
	4.0 at Mississippi St., Oct 08, 2022	All-Purpose Yards	113 at LSU, Sep 23, 2023
	3.6 vs. BYU, Sep 16, 2023		58 vs. Mississippi St., Oct 20, 2023
	3.4 vs. Kent St., Sep 09, 2023		56 at BYU, Oct 15, 2022
	3.4 vs. Mississippi St., Oct 20, 2023		54 vs. BYU, Sep 16, 2023
Rushing TDs	2 at Auburn, Oct 29, 2022		45 vs. Cincinnati, Sep 03, 2022
	1 vs. Kent St., Sep 09, 2023		
	1 vs. South Carolina, Sep 10, 2022		
Receptions	5 vs. Mississippi St., Oct 20, 2023		
	4 at BYU, Oct 15, 2022		
	3 at LSU, Sep 23, 2023		
	2 at Ole Miss, Oct 06, 2023		
	1 at Alabama, Oct 13, 2023		
	6 more at 1.		

		100-Ya	ord Rushing Games (1)): Regular Season		
DATE	TEAM	ATT.	YDS.	AVG.	LG	TD
12/28/22	at Arkansas	20	112	5.6	26	2

			2023	•	-Game Re SHING	gular So	eason S	TATISTI		isas) EIVING				
DATE	OPPONENT	P/S	NO.	YDS.	AVG.	LG	TD	NO.	YDS.	AVG.	LG	TD	W/L	SCORE
09/02	Western Caro.	Р	3	15	5.0	7	0	1	1	1.0	1	0	W	56-13
09/09	Kent St.	Р	10	34	3.4	9	1	0	0	0.0	0	0	W	28-6
09/16	BYU	Р	13	47	3.6	15	0	1	7	7.0	7	0	L	31-38
09/23	at LSU	Р	15	78	5.2	15	0	3	35	11.7	26	0	L	31-34
09/29	at Texas A&M	Р	6	3	0.5	5	0	0	0	0.0	0	0	L	22-34
10/06	at Ole Miss	Р	4	10	2.5	11	0	2	15	7.5	16	0	L	20-27
10/13	at Alabama	S	14	26	1.9	5	0	1	14	14.0	14	1	L	21-24
10/20	Mississippi St.					D	ID NOT	PLAY					L	3-7
11/03	at Florida					D	ID NOT	PLAY					W	39-36+
11/10	Auburn	Р	1	3	3.0	3	0	1	2	2.0	2	0	L	10-48
11/18	FIU	Р	2	-3	-1.5	3	0	0	0	0.0	0	0	W	44-20
2023 to	otals	9-1	68	213	3.1	15	1	9	74	8.2	26	1	4-7	

^{+ -} Overtime



2023 Preseason Fourth-Team All-SEC (Phil Steele) 2020 First-Team All-SEC (AP, Coaches) 2020, 2021 SEC Academic Honor Roll

2023 (REDSHIRT SENIOR): Carded three tackles with 2.0 tackles for loss (-11), including 1.5 sacks for a loss of nine yards, in win against Kent State ... Recorded a career high 1.5 sacks in the win ... Named SEC Defensive Lineman of the Week (Sept. 11) ... Had two tackles for a loss of five yards vs. BYU ... Posted one tackle and a QB hurry vs. Texas A&M ... Tied his single game high in tackles for loss with three at Ole Miss ... Totaled four stops, including three tackles for loss, a sack and a QB hurry at Ole Miss ... Had one tackle at Alabama ... Recorded a QB hurry vs. Mississippi State ... Posted three tackles and a QB hurry vs. Florida ... Totaled a sack for a loss of five yards vs. Auburn ... Totaled a 0.5 sack for a loss of four yards vs. FIU.

At Missouri

2022 (REDSHIRT SENIOR): Saw action in all 13 games, making 11 starts, to run his total to 47 games in his career for the Tigers ... Finished the regular season with 21 total tackles, 2.5 TFLs and a sack ... Made three tackles and 0.5 tackles for loss at Auburn (Sept. 24) ... Had three tackles, 1.5 tackles for loss and a sack against Georgia (Oct. 1) ... Recorded three tackles against Kentucky (Nov. 5) ... Transferred to Arkansas following the season and participated in spring practice.

2021 (REDSHIRT JUNIOR): Started all 13 games on the defensive line with 34 tackles, 23 of which were solo stops ... Racked up 10 tackles for loss for 56 yards ... Had 3.5 sacks and tied for the team lead with four QB hurries ... Forced a fumble in the season opener against Central Michigan (Sept. 4) and recovered a fumble against South Carolina (Nov. 13) ... Recorded 3.5 TFL against Florida (Nov. 20) to earn SEC Defensive Lineman of the Week honors.

2020 (REDSHIRT SOPHOMORE): First-team All-SEC selection by the Associated Press and the league's coaches ... Recorded 23 tackles, 6.0 TFL, 6.0 sacks, seven quarterback hurries and a forced fumble ... His 6.0 sacks led the team and 6.0 TFL ranked third on the squad ... Recorded sacks in six of 10 games ... Made three tackles and notched a sack in first action vs. No. 2 Alabama (Sept. 26) ... Made three tackles and had 1.0 sack at No. 20 Tennessee (Oct. 3) ... Registered 1.0 sack, three tackles and four quarterback hurries vs. No. 17/16 LSU (Oct. 10) ... Recorded four tackles and 1.0 sack against No. 12/10 Georgia (Dec. 12) ... Had a career-high five tackles and 1.0 sack vs. Arkansas (Dec. 5).

2019 (SOPHOMORE): Redshirted during his second season at Missouri.

2018 (FRESHMAN): Saw action in all 13 games ... Totaled seven tackles, including one quarterback sack, which came in the regular-season finale against Arkansas (Nov. 23) as the Tigers pitched their first conference shutout (38-0) since 2010 ... Made two tackles in Mizzou's Homecoming win over Memphis (Oct. 20).

HIGH SCHOOL: Rivals.com rated him as a three-star prospect at DE and the No. 19 prospect in the state of South Carolina ... 247Sports.com rated him a two-star prospect ... Participated in the South Carolina Shrine Bowl ... Guided Irmo to its first six-win season since 2013 as a senior in 2017 ... Led the team with 13.0 sacks and 23 additional quarterback hurries ... Finished third on the team with 72 tackles from his defensive end spot ... Forced three fumbles as a senior.

PERSONAL: Son of Tawanna Jeffcoat and Chatric Darby ... Has two siblings, Raniyah Williams and Fa'Quon Jeffcoat.

ARKANSASRAZORBACKS.COM

						Re	egula	r Sea	ison l	Defer	isive	Sta	tistic	S												
							TAC	KLE	S			INT	ΓERC	EPT	101	IS	(). F	UMB	}		S	T		MI	SC
DATE	TEAM	GP	GS	TK	S	Α	TFL '	YDS	SK	YDS	QH	NO	YDS	LG	TD	PD	FF	FR	TD Y	'DS	TK	S A	A FF	FR	S	Α
2018	Missouri	13	0	7	6	1	1	1	1.0	2.0	3	0	0	0	0	0	0	0	0	0	0	0 (0 (0	0	0
2020	Missouri	9	6	23	18	5	6	6	6.0	32.0	7	0	0	0	0	0	1	0	0	0	0	0 (0 0	0	0	0
2021	Missouri	13	13	34	23	11	9	10	3.5	37.0	4	0	0	0	0	1	1	1	2	0	0	0 (0 (0	0	0
2022	Missouri	13	11	21	14	7	1	2	1.0	5.0	3	0	0	0	0	0	0	0	0	0	0	0 (0 0	0	0	0
2023	Arkansas	10	10	16	7	9	7	8	4.0	23.0	4	0	0	0	0	0	0	0	0	0	0	0 (0 0	0	0	0
Totals		58	40	101	68	33	24	28	15.5	99.0	21	0	0	0	0	1	2	1	2	0	0	0 (0 (0	0	0

	SINGLE-GA	ME HIGHS: DEFENSIVE	
Total Tackles	5 at Arkansas, Nov 26, 2021	Forced Fumbles	1 vs. Central Mich., Sep 04, 2021
	4 at Ole Miss, Oct 06, 2023	Fumble Recoveries	1 vs. South Carolina, Nov 13, 2021
	4 vs. Florida, Nov 20, 2021	Tackles For Loss	3 at Ole Miss, Oct 06, 2023
	3 at Florida, Nov 03, 2023		3 vs. Florida, Nov 20, 2021
	3 vs. Kent St., Sep 09, 2023		2 vs. BYU, Sep 16, 2023
	9 more at 3.		1 vs. Kent St., Sep 09, 2023
Solo Tackles	3 at Ole Miss, Oct 06, 2023		1 vs. Georgia, Oct 01, 2022
	3 vs. Florida, Nov 20, 2021		9 more at 1.
	3 at Boston College, Sep 25, 2021		
	1 more at 3.		
Sacks	1.5 vs. Kent St., Sep 09, 2023		
	1.0 at Ole Miss, Oct 06, 2023		
	1.0 vs. Georgia, Oct 01, 2022		
	1.0 vs. Florida, Nov 20, 2021		
	5 more at 1.0.		
Passes Defensed	1 vs. North Texas, Oct 09, 2021		

					20	23 G	ame-	By-G	ame	Reg	julai	Seas	son	STA	TIS	STIC	CS (Ark	ansa	s)							
						T/	ACKL	ES			IN.	ΓERC	EPT	ION	IS). F	UM	В		S	T		MIS	SC		
DATE	OPPONENT	P/S	Tł	< S	Α	SK	YDS	TFL	YDS	QH	NO	YDS	LG	TD	PD	FF	FR	TD	YDS	TK S	S A	FF	FR	S	Α	W/L	SCORE
09/02	Western Caro.	S	(0 0	0	0.0	0.0	0	0	0	0	0	0	0	0	0	0	0	0	0 (0 0	0	0	0	0	W	56-13
09/09	Kent St.	S	;	3 1	2	1.5	9.0	1	2	0	0	0	0	0	0	0	0	0	0	0 (0 (0	0	0	0	W	28-6
09/16	BYU	S	2	2 2	0	0.0	0.0	2	2	0	0	0	0	0	0	0	0	0	0	0 (0 0	0	0	0	0	L	31-38
09/23	at LSU	S	(0 0	0	0.0	0.0	0	0	0	0	0	0	0	0	0	0	0	0	0 (0 (0	0	0	0	L	31-34
09/29	at Texas A&M	S	•	1 0	1	0.0	0.0	0	0	1	0	0	0	0	0	0	0	0	0	0 (0 0	0	0	0	0	L	22-34
10/06	at Ole Miss	S	4	4 3	1	1.0	5.0	3	3	1	0	0	0	0	0	0	0	0	0	0 (0 0	0	0	0	0	L	20-27
10/13	at Alabama	S	•	1 0	1	0.0	0.0	0	0	0	0	0	0	0	0	0	0	0	0	0 (0 0	0	0	0	0	L	21-24
10/20	Mississippi St.											DID	NO7	「PL	AY.											L	3-7
11/03	at Florida	S	;	3 0	3	0.0	0.0	0	0	1	0	0	0	0	0	0	0	0	0	0 (0 (0	0	0	0	W	39-36+
11/10	Auburn	S	•	1 1	0	1.0	5.0	1	1	0	0	0	0	0	0	0	0	0	0	0 (0 0	0	0	0	0	L	10-48
11/18	FIU	S	•	1 0	1	0.5	4.0	0	0	0	0	0	0	0	0	0	0	0	0	0 (0 (0	0	0	0	W	44-20
2023 to	otals	10-10	10	5 7	9	4.0	23.0	7	8	3	0	0	0	0	0	0	0	0	0	0 (0 (0	0	0	0	4-7	

^{+ -} Overtime



2023 (JUNIOR): Totaled five tackles (four solo), one forced fumble and one interception in season opener vs. Western Carolina ... Part of a Razorback defense that picked off four passes vs. the Catamounts ... Had eight tackles (three solo) and 0.5 tackle for loss vs. Kent State ... Recorded three tackles at LSU ... Charted five tackles vs. Texas A&M ... Set a career high in tackles after leading the Hogs with 11 (four solo) at Ole Miss ... His 11-tackle performance was also his first double-digit tackle game ... Had three tackles and two PBUs at Alabama ... Posted five tackles, including a tackle for a loss of four yards, vs. Mississsippi State ... Tallied three tackles, a PBU and a QB hurry vs. Florida ... Compiled six tackles vs. Auburn ... Recorded four tackles vs. FIU.

2022 (SOPHOMORE): Played in 12 games with seven starts, making a career-best 35 tackles with 2.5 tackles for loss and a forced fumble ... Recorded a pair of tackles in season-opening win over Cincinnati (Sept. 3) ... Earned his first start of the season vs. South Carolina (Sept. 10), making three tackles, including a sack, to go with a forced fumble in the victory ... Tallied a career-best 1.5 tackles for loss as part of five-tackle game vs. Missouri State (Sept. 17) ... Recorded six stops vs. Texas A&M (Sept. 24) ... Made three tackles vs. Alabama (Oct. 1) ... Logged a pair of tackles at Mississippi State (Oct. 8) ... Posted a career-high eight tackles vs. LSU (Nov. 12) ... Finished the season with three tackles at Missouri (Nov. 25) and one stop in victory over Kansas in the AutoZone Liberty Bowl (Dec. 28).

2021 (FRESHMAN): Appeared in 11 games with three starts as a true freshman ... Finished with 24 tackles with nine being solo and 15 being assisted stops ... Totaled two tackles for loss ... According to Pro Football Focus, saw action in 337 snaps with 269 coming on defense and 68 on special teams ... Registered six games with multiple tackles ... Recorded first career tackle in season opening win over Rice (Sept. 4) ... Finished with two stops including a tackle for loss against Georgia Southern (Sept. 18) ... Compiled four tackles, including a tackle for a loss at Georgia (Oct. 2) ... Made one solo stop against Ole Miss (Oct. 9) ... Filed one assisted tackle versus Auburn (Oct. 16) ... Made first career start, tallying two assisted stops in win over UAPB (Oct. 23) ... Logged second straight start and totaled three tackles in win over Mississippi State (Nov. 6) ... Recorded third consecutive start, finishing with a career high six tackles in road win at LSU (Nov. 13) ... Charted three stops at Alabama (Nov. 20) ... Totaled one solo stop in Outback Bowl win over Penn State (Jan. 1).

HIGH SCHOOL: Consensus three-star prospect by 247Sports, Rivals and ESPN ... Rated the No. 44 safety in the country by ESPN ... Played on both sides of the ball, seeing time at quarterback, wide receiver, running back, cornerback and safety for head coach Jamie Abrams at Cedartown High School ... Named the No. 26 player in Georgia by 247Sports ... As a senior, rushed 48 times for 347 yards (7.2 ypc) and five touchdowns, made 17 receptions for 336 yards (19.8 ypc) and three touchdowns, while also adding 17 tackles, three interceptions, a pass deflection, a forced fumble and a fumble recovery ... As a senior, won a Region 7A-4 Conference championship ... CHOSE ARKANSAS OVER: South Carolina, Georgia Tech, Oklahoma, Kansas State, Virginia and others.

PERSONAL: Born July 22, 2003

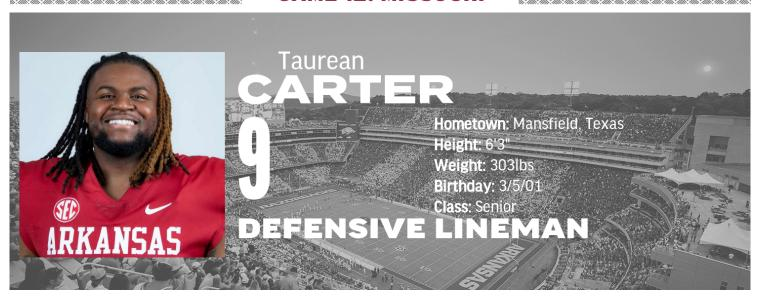
				lar Seasoi ACKLES	n Compar	rison: Defe	ensive - N	Missour	i			N	MISC	
DATE OPP	W/L	GP/GS	TOT	SOLO	ASST	SACK	YDS.	INT	TFL	PD	QH	TD	FF	FR
11/26/ Razorbacks 21 vs. Tigers	W	Р	1	1	0	0.0	0.0	0	0	0	0	0	0	0
11/25/ Razorbacks 22 @ Tigers	L	S	3	2	1	0.0	0.0	0	0	0	0	0	0	0
Totals	1/1	2/1	4	3	1	0.0	0.0	0	0	0	0	0	0	0

						Re	egula	r Sea	son	Defe	nsiv	e St	atisti	cs													
							TAC	KLES				IN	ΓERC	EPT	101	IS		0. F	UM	В		,	ST			MI	SC
DATE	TEAM	GP	GS	TK	S	Α	TFL	YDS	SK	YDS	QH	NO	YDS	LG	TD	PD	FF	FR	TD	YDS	TK	S.	A F	F	FR	S	Α
2021	Arkansas	11	3	24	9	15	2	2	0.0	0.0	0	0	0	0	0	0	0	0	0	0	0	0	0	0	0	0	0
2022	Arkansas	12	7	35	18	17	2	2	1.5	8.0	3	0	0	0	0	0	1	0	0	0	0	0	0	0	0	0	0
2023	Arkansas	10	8	55	26	29	1	1	0.0	0.0	1	1	0	0	0	3	1	0	0	0	0	0	0	0	0	0	0
Totals		33	18	114	53	61	5	6	1.5	8.0	4	1	0	0	0	3	2	0	0	0	0	0	0	0	0	0	0

	SINGLE-GAME H	IGHS: DEFENSIVE	
Total Tackles	11 at Ole Miss, Oct 06, 2023	Forced Fumbles	1 vs. Western Caro., Sep 02, 2023
	8 vs. Kent St., Sep 09, 2023		1 vs. South Carolina, Sep 10, 2022
	8 vs. LSU, Nov 12, 2022	Tackles For Loss	1 vs. Mississippi St., Oct 20, 2023
	6 at Texas A&M, Sep 24, 2022		1 vs. Missouri St., Sep 17, 2022
	6 at LSU, Nov 13, 2021		1 vs. South Carolina, Sep 10, 2022
Solo Tackles	4 vs. Mississippi St., Oct 20, 2023		2 more at 1.
	4 at Ole Miss, Oct 06, 2023	Interceptions	1 vs. Western Caro., Sep 02, 2023
	4 vs. Western Caro., Sep 02, 2023		
	3 vs. Kent St., Sep 09, 2023		
	3 more at 3.		
Sacks	1.0 vs. South Carolina, Sep 10, 2022		
	0.5 vs. Missouri St., Sep 17, 2022		
Passes Defensed	2 at Alabama, Oct 13, 2023		
	1 at Florida, Nov 03, 2023		

				20)23 Gar			ıme F	Regul)							
					TA	CKLE	S			INT	ERCE	₽T	'ION	IS	(). F	UMI	В		S			MI:	SC		
DATE	OPPONENT	P/S	TK	S	A SK	YDS	TFL	YDS	QH I	NO	YDS I	LG	TD I	PD	FF	FR	۲D ۱	YDS '	TK	S A	FF	FR	S	Α	W/L	SCORE
09/02	Western Caro.	S	5	4	1 0.0	0.0	0	0	0	1	0	0	0	0	1	0	0	0	0	0 0	0	0	0	0	W	56-13
09/09	Kent St.	S	8	3	5 0.0	0.0	0	0	0	0	0	0	0	0	0	0	0	0	0	0 0	0	0	0	0	W	28-6
09/16	BYU	Р	2	1	1 0.0	0.0	0	0	0	0	0	0	0	0	0	0	0	0	0	0 0	0	0	0	0	L	31-38
09/23	at LSU	S	3	1	2 0.0	0.0	0	0	0	0	0	0	0	0	0	0	0	0	0	0 0	0	0	0	0	L	31-34
09/29	at Texas A&M	Р	5	2	3 0.0	0.0	0	0	0	0	0	0	0	0	0	0	0	0	0	0 0	0	0	0	0	L	22-34
10/06	at Ole Miss	S	11	4	7 0.0	0.0	0	0	0	0	0	0	0	0	0	0	0	0	0	0 0	0	0	0	0	L	20-27
10/13	at Alabama	S	3	1	2 0.0	0.0	0	0	0	0	0	0	0	2	0	0	0	0	0	0 0	0	0	0	0	L	21-24
10/20	Mississippi St.									D	ID N	ОТ	PLA	۱Y											L	3-7
11/03	at Florida	S	3	2	1 0.0	0.0	0	0	1	0	0	0	0	1	0	0	0	0	0	0 0	0	0	0	0	W	39-36+
11/10	Auburn	S	6	2	4 0.0	0.0	0	0	0	0	0	0	0	0	0	0	0	0	0	0 0	0	0	0	0	L	10-48
11/18	FIU	S	4	2	2 0.0	0.0	0	0	0	0	0	0	0	0	0	0	0	0	0	0 0	0	0	0	0	W	44-20
2023 to	otals	10-8	50	22	28 0.0	0.0	0	0	1	1	0	0	0	3	1	0	0	0	0	0 0	0	0	0	0	4-7	

^{+ -} Overtime



2020, 2021, 2022 Fall SEC Academic Honor Roll

2023 (REDSHIRT SENIOR): Made three tackles, including a sack for a loss of four yards, and had a QB hurry in season opener vs. Western Carolina ... Had four tackles and a 0.5 tackle for a loss of a yard against Kent State ... Totaled four tackles and a 0.5 tackle for loss against BYU ... Registered one tackle at LSU ... Had a tackle vs. Texas A&M ... Had one tackle at Ole Miss ... Registered a tackle vs. Mississippi State ... Charted three tackles vs. Florida ... Finished with a season-high five tackles vs. Auburn ... Had a 0.5 sack for a loss of five yards vs. FIU.

2022 (REDSHIRT JUNIOR): Missed the entire season after enduring a knee injury near the end of spring practice.

2021 (REDSHIRT SOPHOMORE): Appeared in all 13 games totaling 24 tackles, three tackles for loss, one sack and one pass break-up ... Registered five games with multiple tackles ... According to Pro Football Focus, played in 262 snaps with 244 at defensive line and 18 on special teams ... Made a career high six tackles and 0.5 tackles for loss in season opening win over Rice (Sept. 4) ... Made one assisted stop and broke up one pass in win against Texas (Sept. 11) ... Collected four tackles in victory versus Georgia Southern (Sept. 18) ... Recorded one stop in win over Texas A&M (Sept. 25) ... Made two stops against Georgia (Oct. 2) ... Filed one assisted stop at Ole Miss (Oct. 09) ... Logged one solo stop against Auburn (Oct. 16) ... Finished with three tackles in win over UAPB (Oct. 23) ... Made first career sack in road victory over LSU (Nov. 13) ... Totaled one tackle for loss at Alabama (Nov. 20) ... Posted three assisted stops in win against Missouri (Nov. 26).

strong>REDSHIRT FRESHMAN (2020): Played in eight games and made one start against LSU (Nov. 21) ... Totaled 11 tackles (four solo) and one pass broken up ... Made two stops in the season opener and broke up a pass against Georgia (Sept. 26) ... Had one tackle at Texas A&M (Oct. 31) ... Totaled a career-high three tackles in the win against Tennessee (Nov. 7) ... Wrapped up one tackle at Florida (Nov. 14) ... Tied career-high with three stops against LSU (Nov. 21) ... Registered one tackle in the season finale against Alabama (Dec. 12) ... According to Pro Football Focus, played in 155 defensive and 10 special teams snaps ... Posted a season-best defensive game grade of 71.1 against Georgia ... Recorded three games with a tackling grade over 70.

FRESHMAN (2019): Did not play during the 2019 season.

HIGH SCHOOL: Three-star prospect by Rivals, 247Sports and ESPN ... Rated as the No. 30 defensive tackle in the country by Rivals ... Ranked No. 51 overall in the state of Texas by 247Sports ... Four-year varsity letterwinner at Mansfield Legacy High School in Mansfield, Texas ... Tallied 28 total tackles, eight for loss with four sacks, 15 quarterback hurries and a forced fumble in 2018 ... Invited to play in the Offense-Defense All-American Bowl on Dec. 31 ... Racked up 63 total tackles, 38 solo, with 14 for loss as a junior in 2017 ... Posted seven sacks with a forced fumble, helping the Broncos to a 10-3 overall record and a berth in the Texas High School Football 5A-II semifinals ... Had 66 tackles, 39 solo, with six for loss, all sacks, and seven QBH as a sophomore on the 11-3 state quarterfinal Mansfield Legacy squad ... CHOSE ARKANSAS OVER: Florida, Michigan State, Oklahoma State, Purdue, TCU, Texas, Texas Tech, Wisconsin and others.

PERSONAL: Taurean Carter (tour-ee-an) ... Born March 5, 2001 ... Son of Chantal Brown and Taurean Carter Sr. ... Has four siblings, Z'Kharyah, Anthony, Don and Natilya.

				lar Seasoi ACKLES	n Compar	ison: Defe	ensive - N	⁄lissouri				N	MISC	
DATE OPP	W/L	GP/GS	TOT	SOLO	ASST	SACK	YDS.	INT	TFL	PD	QH	TD	FF	FR
11/26/ Razorbacks 21 vs. Tigers	W	Р	3	0	3	0.0	0.0	0	0	0	0	0	0	0
Totals	1/0	1/0	3	0	3	0.0	0.0	0	0	0	0	0	0	0

						R	Regul	ar Se	asoı	n Defe	ensi	ve St	atisti	cs												
							TAC	CKLE	S			IN	ΓERC	EPT	ION	S	(0. F	UMI	В		5	T		MI	ISC
DATE	TEAM	GP	GS T	K	S	Α	TFL	YDS	SK	YDS	QH	NO	YDS	LG	TD	PD	FF	FR	TD	YDS	TK	S	A F	F FI	R S	Α
2020	Arkansas	8	1 1	11	4	7	0	0	0.0	0.0	0	0	0	0	0	1	0	0	0	0	0	0	0	0 (0 (0
2021	Arkansas	13	0 2	24	6	18	2	3	1.0	2.0	0	0	0	0	0	1	0	0	0	0	0	0	0	0 () 0	0
2022	Arkansas	1	0	0	0	0	0	0	0.0	0.0	0	0	0	0	0	0	0	0	0	0	0	0	0	0 () 0	0
2023	Arkansas	10	4 2	24	5	19	1	2	1.5	9.0	1	0	0	0	0	0	0	0	0	0	0	0	0	0 () 0	0
Totals		32	5 5	59	15	44	3	5.5	2.5	11.0	1	0	0	0	0	2	0	0	0	0	0	0	0	0 (0 0	0

SINGLE-GAME HIGHS: DEFENSIVE

Total Tackles 6 vs. Rice, Sep 04, 2021

4 vs. BYU, Sep 16, 2023

4 vs. Kent St., Sep 09, 2023

4 vs. Ga. Southern, Sep 18, 2021

3 at Florida, Nov 03, 2023

...3 more at 3.

Solo Tackles 2 vs. Western Caro., Sep 02, 2023

1 at Florida, Nov 03, 2023

1 at Texas A&M, Sep 29, 2023

1 vs. BYU, Sep 16, 2023

...6 more at 1.

Sacks 1.0 vs. Western Caro., Sep 02, 2023

1.0 at LSU, Nov 13, 2021

Passes Defensed 1 vs. Texas, Sep 11, 2021

1 vs. Georgia, Sep 26, 2020

Tackles For Loss 1 vs. Western Caro., Sep 02, 2023

1 at LSU, Nov 13, 2021

1 vs. Ark.-Pine Bluff, Oct 23, 2021

				202	3 Ga	ıme-	By-G	ame	Regi	ılar	Seas	on S	STA	TIS	TIC	S (A	\rka	ansas	;)							
					TA	CKL	ES			INT	ERCI	EPT	ION	S	C). F	UMI	В		S	Г	ا	MIS	SC		
DATE	OPPONENT	P/S	TK S	Α	SK	YDS	TFL	YDS	QH	NO	YDS	LG	TD I	PD	FF I	FR	TD '	YDS '	TK :	S A	FF	FR	S	Α	W/L	SCORE
09/02	Western Caro.	S	3 2	1	1.0	4.0	1	1	1	0	0	0	0	0	0	0	0	0	0	0 0	0	0	0	0	W	56-13
09/09	Kent St.	S	4 0	4	0.0	0.0	0	0	0	0	0	0	0	0	0	0	0	0	0	0 0	0	0	0	0	W	28-6
09/16	BYU	S	4 1	3	0.0	0.0	0	0	0	0	0	0	0	0	0	0	0	0	0	0 0	0	0	0	0	L	31-38
09/23	at LSU	S	1 0	1	0.0	0.0	0	0	0	0	0	0	0	0	0	0	0	0	0	0 0	0	0	0	0	L	31-34
09/29	at Texas A&M	Р	11	0	0.0	0.0	0	0	0	0	0	0	0	0	0	0	0	0	0	0 0	0	0	0	0	L	22-34
10/06	at Ole Miss	Р	1 0	1	0.0	0.0	0	0	0	0	0	0	0	0	0	0	0	0	0	0 0	0	0	0	0	L	20-27
10/13	at Alabama	Р	0 0	0	0.0	0.0	0	0	0	0	0	0	0	0	0	0	0	0	0	0 0	0	0	0	0	L	21-24
10/20	Mississippi St.										DID N	TOM	PL	ΑY											L	3-7
11/03	at Florida	Р	3 1	2	0.0	0.0	0	0	0	0	0	0	0	0	0	0	0	0	0	0 0	0	0	0	0	W	39-36+
11/10	Auburn	Р	5 0	5	0.0	0.0	0	0	0	0	0	0	0	0	0	0	0	0	0	0 0	0	0	0	0	L	10-48
11/18	FIU	Р	1 0	1	0.5	5.0	0	0	0	0	0	0	0	0	0	0	0	0	0	0 0	0	0	0	0	W	44-20
2023 to	otals	10-4	23 5	18	1.5	9.0	1	2	1	0	0	0	0	0	0	0	0	0	0	0 0	0	0	0	0	4-7	

^{+ -} Overtime



2023 (FRESHMAN): Recorded three tackles and a PBU vs. Western Carolina ... Making his first career start, compiled two stops and a PBU vs. BYU ... Had three tackles in start vs. Texas A&M ... Made start at Ole Miss, posting three tackles and two PBUs ... Did not play vs. Alabama due to injury ... Filed two tackles vs. Mississippi State ... Totaled four tackles (three solo) and a forced fumble that was returned for 33 yards for a touchdown in the first quarter ... His fumble return touchdown was the Razorbacks' nation-leading fourth defensive touchdown of the season ... Had three tackles, three PBUs and his first career interception vs. Auburn ... Did not play due to injury vs. FIU.

High School: A consensus four-star prospect according to 247Sports, Rivals, ESPN and On3 ... No. 141 prospect in Top247 rankings ... No. 217 prospect in ESPN 300 rankings ... No. 208 prospect in Rivals250 rankings ... Rated the No. 8 cornerback nationally and the No. 9 player in Texas by On3 ... Rated the No. 12 cornerback in the country and the No. 26 player in Texas by 247Sports ... Played on both sides of the ball for Jeff Rayburn at Lone Star High School in Frisco, Texas ... As a sophomore on the varsity squad, caught one pass for a 23-yard touchdown ... Racked up 20 tackles, recorded a pair of interceptions and totaled seven pass breakups ... Returned nine kickoffs for 275 yards (30.6 avg), including a season-long 82-yard touchdown return ... As a junior, totaled 38 receptions for 467 yards (12.3 ypc) and two touchdowns ... As a senior, caught 41 passes for 566 yards (13.8 ypc) and six touchdowns ... Also completed one pass for a 10-yard touchdown ... Totaled 27 tackles, including 1.0 tackle for loss ... Recorded 10 pass breakups and five interceptions ... Blocked one field goal ... Returned eight punts for 99 yards and a touchdown ... Had one kick return for 55 yards ... Son of Ronnie and Brandy Braxton ... Has two siblings, Braylon and Kaylah ... Brother, Braylon, plays football at Tulsa ... Birthdate: March 25, 2004 ... CHOSE ARKANSAS OVER: Baylor, Boston College, Cal, Colorado, Illinois, Kansas, Kansas State, LSU, Maryland Miami (FL), Michigan State, Nebraska, Northwestern, Oklahoma State, Ole Miss, Oregon State, Penn State, SMU, Stanford, TCU, Tennessee, Utah, Vanderbilt and others.

						R	legu	lar Se	easo	n De	fensi	ve S	Statis	tics													
							TA	CKLE	S			IN'	TERC	EPT	TION	S		0. F	UM	В			ST			MIS	SC
DATE	TEAM	GP	GS	TK	S	ΑŢ	TFL	YDS	SK	YDS	QH	NO	YDS	LG	TD	PD	FF	FR	TD	YDS	ΤK	S	Α	FF	FR	S	Α
2023	Arkansas	8	5	20	11	9	0	0	0.0	0.0	0	1	0	0	0	8	1	1	2	33	0	0	0	0	0	0	0
Totals		8	5	20	11	9	0	0	0.0	0.0	0	1	0	0	0	8	1	1	2	33	0	0	0	0	0	0	0

SINGLE-GAME HIGHS: DEFENSIVE

Total Tackles 3 at Ole Miss, Oct 06, 2023

3 at Texas A&M, Sep 29, 2023 3 vs. Western Caro., Sep 02, 2023

2 vs. Mississippi St., Oct 20, 2023

...1 more at 2.

Solo Tackles 2 at Texas A&M, Sep 29, 2023

2 vs. Western Caro., Sep 02, 2023

1 at Ole Miss, Oct 06, 2023 1 vs. BYU, Sep 16, 2023

Passes Defensed 2 at Ole Miss, Oct 06, 2023 1 at LSU, Sep 23, 2023 1 vs. BYU, Sep 16, 2023

1 vs. Western Caro., Sep 02, 2023

				202	3 Ga	me-E	By-G	ame l	Regu	lar S	eas	on S	STA	TIS	TIC	S (A	\rka	ansas	s)						
					TA	CKL	ES			INT	ERCE	PT	ION	S	(). F	UM	В	S	T		MI	SC		
DATE	OPPONENT	P/S	TK	S A	SK '	YDS	TFL	YDS	QH I	۷0 Y	'DS I	LG	TD F	PD	FF	FR	TD	YDS	TK S A	FF	FR	S	Α	W/L	SCORE
10/13	at Alabama								D	ID N	OT F	PLA	11) Y	۱JL	JRY)								L	21-24
10/06	at Ole Miss	S	3	1 2	0.0	0.0	0	0	0	0	0	0	0	2	0	0	0	0	0 0 0	0	0	0	0	L	20-27
11/03	at Florida	S	4	3 1	0.0	0.0	0	0	0	0	0	0	0	0	1	1	2	33	0 0 0	0	0	0	0	W	39-36+
10/20	Mississippi St.)ID N	IOT	PL	٩Y										L	3-7
11/10	Auburn	S	3	2 1	0.0	0.0	0	0	0	1	0	0	0	3	0	0	0	0	0 0 0	0	0	0	0	L	10-48
11/18	FIU								D	ID N	OT F	PLA	11) Y	۱JL	JRY)								W	44-20
09/02	Western Caro.	Р	3	2 1	0.0	0.0	0	0	0	0	0	0	0	1	0	0	0	0	0 0 0	0	0	0	0	W	56-13
09/09	Kent St.	Р	0	0 0	0.0	0.0	0	0	0	0	0	0	0	0	0	0	0	0	0 0 0	0	0	0	0	W	28-6
09/16	BYU	S	2	1 1	0.0	0.0	0	0	0	0	0	0	0	1	0	0	0	0	0 0 0	0	0	0	0	L	31-38
09/23	at LSU	Р	0	0 0	0.0	0.0	0	0	0	0	0	0	0	1	0	0	0	0	0 0 0	0	0	0	0	L	31-34
09/29	at Texas A&M	S	3	2 1	0.0	0.0	0	0	0	0	0	0	0	0	0	0	0	0	0 0 0	0	0	0	0	L	22-34
2023 to	otals	8-5	18	11 7	0.0	0.0	0	0	0	1	0	0	0	8	1	1	2	33	0 0 0	0	0	0	0	4-7	

^{+ -} Overtime



2023 (REDSHIRT SENIOR): Totaled two tackles and a PBU vs. Kent State ... Had three stops vs. BYU ... Logged a season high eight stops at LSU ... Had five tackles vs. Texas A&M ... Tallied seven tackles (three solo) at Ole Miss ... Recorded four tackles at Alabama ... Recorded five tackles and an interception vs. Mississippi State ... Compiled five tackles and a PBU vs. Florida ... Totaled eight tackles, including a 0.5 tackle for a a loss of one yard, vs. Auburn ... First Arkansas defender with two interceptions, including an interception return touchdown, in a game since DB Chris Houston did so at Mississippi State in 2006 after picking off two passes vs. FIU ... The feat was also Walcott's first career game with multiple interceptions. Walcott finished with five tackles and two interceptions ... Finished with five tackles and two interceptions, including his second pick-six of the season, against FIU.

At Baylor

2022 (REDSHIRT SENIOR): Earned Second-Team All-Big 12 honors from the Associated Press and Pro Football Network ... Also named Fourth-Team All-Big 12 by Phil Steele and earned honorable mention all-league honors from the league's coaches ... Played in all 13 games with 12 starts at the STAR position ... Played several early season games with a hard cast on his hand ... Finished the year ranked second on the team with 82 tackles, including 10 tackles for a loss and two sacks to go with three forced fumbles, one interception and four pass breakups ... Had two games with 10-plus tackles ... Opened the year with four stops and a breakup vs. Albany (9/3) ... Had four tackles and half a tackle for a loss at No. 21 BYU (9/10), also breaking up a pass ... Had nine tackles and forced a fumble in a win over Texas State (9/17) ... Went for seven stops and a tackle for a loss in a win at lowa State (9/24) ... Had seven tackles and 1.5 for a loss vs. No. 7 Oklahoma State (10/1) ... Finished with five tackles at West Virginia (10/13) ... Had four stops, including a sack and a pass breakup, in a win over Kansas (10/22) ... Had eight tackles, a tackle for a loss and an interception in a win at Texas Tech (10/29) ... Had seven tackles and a breakup in a win at Oklahoma (11/5) ... Totaled a season-best 11 tackles with two for a loss vs. No. 19 Kansas State (11/12) ... Had four tackles vs. No. 4 TCU (11/19) ... Recorded a 17-yard sack and forced two fumbles to go with 10 tackles at No. 23 Texas (11/25) ... Had two stops vs. Air Force in the Armed Forces Bowl (12/22) ... Was named preseason Fourth-Team All-Big 12 selection by Athlon.

2021 (REDSHIRT JUNIOR): Played 12 games starting the final eight games in 2021 ... Finished seventh on the team with 30 tackles ... Set a Sugar Bowl Record with a 96-yard interception return for a touchdown against Ole Miss ... Had one tackle in his season debut at Kansas (9/18) ... Notched six solo tackles including a tackle for loss and a pass breakup against lowa State (9/25) ... Recorded four solo tackles in his career-first start at Oklahoma State (10/2) ... Tallied five tackles against West Virginia (10/9) ... Had a pass breakup against BYU (10/16) ... Notched six tackles and a pass breakup against Texas (10/30) ... Recorded a pass breakup at TCU (11/6) ... Collected his first interception along with two tackles in an upset win over Oklahoma (11/13) ... Grabbed his second interception of the season and had one tackle at Kansas State (11/20) ... Made one tackle against Texas Tech (11/27) ... Contributed four tackles in a Big 12 Championship Game victory over Oklahoma State (12/4) ... Scored his career-first touchdown on the second-longest interception return in Baylor history (96 yards) against Ole Miss in the Sugar Bowl (1/1).

2020 (REDSHIRT SOPHOMORE): Played eight games, primarily on special teams ... Totaled three tackles on the year ... Made the first tackle of his Baylor career at Oklahoma (12/5) ... Tallied two tackles in the season finale vs. Oklahoma State (12/12).

At Butler CC

ARKANSASRAZORBACKS.COM

2019 (REDSHIRT FRESHMAN): Played one season at Butler (Kan.) Community College for coach Tim Schaffner ... Appeared in 13 games ... Helped team to 10-3 record and win over Trinity Valley CC in the Midwest Classic Bowl ... Tallied 70 tackles (52 solo) with three interceptions ... Added 3.0 tackles for loss and two forced fumbles ... Finished with 14 pass breakups ... Honorable Mention All-Jayhawk Conference ... Top game came on Aug. 31 against Snow College where he finished with eight tackles, an interception and a forced fumble ... Against Dodge City, totaled nine tackles with six solo stops, an interception and two pass breakups.

2018 (FRESHMAN): Redshirted 2018 season.

HIGH SCHOOL: Prepped at Laney High School in Wilmington, N.C. for coach Ashaad Yeoman ... Had 20 carries for 146 yards and two touchdowns as a senior ... Added 21 receptions for 349 yards and two touchdowns ... Three-star prospect ... No. 14 Junior College defensive back prospect according to 247Sports ... No. 123 on 247Sports' JUCO list ... No. 28 player in North Carolina ... ESPN's No. 15 junior college corner nationally ... Selected Baylor over Auburn.

PERSONAL: Son of Jocelyn Crawford.

						Re	gular	Seas	on I	Defen	sive	Sta	tistic	s												
							TAC	KLES				IN	ΓERC	EPT	101	IS	(). F	UM	В		S	T		MI	sc
DATE	TEAM	GP	GS	TK	S	Α	TFL	YDS	SK	YDS	QH	NO	YDS	LG	TD	PD	FF	FR	TD	YDS	TK :	S A	FF	FR	S	Α
2020	Baylor	8	0	3	2	1	0	0	0.0	0.0	0	0	0	0	0	0	0	0	0	0	0	0 0	0	0	0	0
2021	Baylor	12	8	30	27	3	1	1	0.0	0.0	0	3	101	96	1	5	0	0	0	0	0	0 0	0	0	0	0
2022	Baylor	13	12	82	43	39	8	10	2.0	20.0	0	1	4	4	0	4	3	0	0	0	0	0 0	0	0	0	0
2023	Arkansas	10	6	55	33	22	0	0	0.0	0.0	0	3	32	33	1	2	0	0	0	0	0	0 0	0	0	0	0
Totals		43	26	170	105	65	9	11.5	2.0	20.0	0	7	137	96	2	11	3	0	0	0	0	0 0	0	0	0	0

	SINGLE-GA	ME HIGHS: DEFENSIVE	
Total Tackles	11 vs. Kansas St., Nov 12, 2022	Forced Fumbles	1 vs. Texas St., Sep 17, 2022
	9 vs. Texas St., Sep 17, 2022	Tackles For Loss	2 vs. Kansas St., Nov 12, 2022
	8 at LSU, Sep 23, 2023		1 at Texas Tech, Oct 29, 2022
	8 at Texas Tech, Oct 29, 2022		1 vs. Kansas, Oct 22, 2022
	7 at Ole Miss, Oct 06, 2023		1 vs. Oklahoma St., Oct 01, 2022
	3 more at 7.		3 more at 1.
Solo Tackles	7 vs. Kansas St., Nov 12, 2022	Interceptions	1 vs. Mississippi St., Oct 20, 2023
	6 vs. lowa St., Sep 25, 2021		1 at Texas Tech, Oct 29, 2022
	5 at LSU, Sep 23, 2023		1 at Ole Miss, Jan 01, 2022
	5 at Texas Tech, Oct 29, 2022		2 more at 1.
	5 vs. Texas, Oct 30, 2021	Interception Return Y	ards 96 at Ole Miss, Jan 01, 2022
Sacks	1.0 vs. Kansas, Oct 22, 2022		5 at Kansas St., Nov 20, 2021
Passes Defensed	1 at Florida, Nov 03, 2023		4 at Texas Tech, Oct 29, 2022
	1 vs. Kent St., Sep 09, 2023		
	1 at Oklahoma, Nov 05, 2022		
	8 more at 1.		

				20)23 Gai			ıme F	Regul)							
					TA	CKLE	S			INT	ERCE	PΤ	ION	IS	(). F	UME	3		S		ا	MIS	SC		
DATE	OPPONENT	P/S	TK	S	A SK	YDS	TFL	YDS	QH I	' ОИ	YDS I	_G	TD I	PD	FF	FR	TD Y	/DS	TK :	S A	FF	FR	S	Α	W/L	SCORE
09/02	Western Caro.	S	3	2	1 0.0	0.0	0	0	0	0	0	0	0	0	0	0	0	0	0	0 0	0	0	0	0	W	56-13
09/09	Kent St.	S	2	1	1 0.0	0.0	0	0	0	0	0	0	0	1	0	0	0	0	0	0 0	0	0	0	0	W	28-6
09/16	BYU	S	3	2	1 0.0	0.0	0	0	0	0	0	0	0	0	0	0	0	0	0	0 0	0	0	0	0	L	31-38
09/23	at LSU	Р	8	5	3 0.0	0.0	0	0	0	0	0	0	0	0	0	0	0	0	0	0 0	0	0	0	0	L	31-34
09/29	at Texas A&M	Р	5	3	2 0.0	0.0	0	0	0	0	0	0	0	0	0	0	0	0	0	0 0	0	0	0	0	L	22-34
10/06	at Ole Miss	S	7	3	4 0.0	0.0	0	0	0	0	0	0	0	0	0	0	0	0	0	0 0	0	0	0	0	L	20-27
10/13	at Alabama	Р	4	4	0.0	0.0	0	0	0	0	0	0	0	0	0	0	0	0	0	0 0	0	0	0	0	L	21-24
10/20	Mississippi St.										ID N	OT	PLA	λY											L	3-7
11/03	at Florida	S	5	4	1 0.0	0.0	0	0	0	0	0	0	0	1	0	0	0	0	0	0 0	0	0	0	0	W	39-36+
11/10	Auburn	Р	8	6	2 0.0	0.0	0	0	0	0	0	0	0	0	0	0	0	0	0	0 0	0	0	0	0	L	10-48
11/18	FIU	S	5	2	3 0.0	0.0	0	0	0	2	32	33	1	0	0	0	0	0	0	0 0	0	0	0	0	W	44-20
2023 to	otals	10-6	50	32	18 0.0	0.0	0	0	0	2	32	33	1	2	0	0	0	0	0	0 0	0	0	0	0	4-7	

^{+ -} Overtime



2023 (REDSHIRT FRESHMAN): Caught two passes for 15 yards in season opener vs. Western Carolina ... Was Arkansas' primary punt and kickoff returner ... Returned two punts for 51 yards, including a 39-yard long return ... Totaled 46 yards after returning two kickoffs ... Tallied a team-best 111 all-purpose yards in Week 1 ... Had an 88-yard punt return in the first quarter vs. BYU, making him the first Razorback to return a punt for a touchdown since Bryce Stephens' 82-yard return vs. Missouri State in 2022 ... Longest punt return touchdown since Joe Adams' 97-yard return vs. Ole Miss in 2010 ... Recorded a career high 149 all-purpose yards (95 punt return, 49 kickoff return) vs. BYU ... Had a career-long 39-yard kickoff return vs. Texas A&M ... Filed 87 all-purpose yards (82 kickoff return yards) vs. the Aggies ... Caught two passes for 19 yards and hauled in his first career receiving touchdown at Alabama ... Had 108 all-purpose yards vs. Florida ... Caught three passes for 22 yards against the Gators ... Caught one pass for 35 yards vs. Auburn ... Had two receptions for 37 yards and a touchdown vs. FIU ... Racked up 165 all-purpose yards against the Panthers (28 rush, 37 receiving, 100 kick return).

2022 (FRESHMAN): Redshirted in first season.

HIGH SCHOOL: Consensus four-star prospect by 247Sports, Rivals and ESPN ... Member of Rivals250, coming in as the No. 159 overall prospect in the nation ... Top-rated prospect in the state of Arkansas and No. 29 wide receiver according to 247Sports ... No. 1 overall prospect in Arkansas and No. 24 wide receiver in the country by Rivals ... Played wide receiver for head coach and former Arkansas QB Casey Dick at Fayetteville High School ... 172 receptions for 3,261 yards and 25 touchdowns during his high school career, including 100 catches for a nation-leading 1,908 yards and 17 touchdowns as a senior for state runner-up Bulldogs ... Totaled six rushing attempts for 157 yards and three touchdowns on the ground in his career ... Also returned kickoffs, accumulating 484 total return yards (24.2 avg.) with one kickoff return touchdown during his high school career ... Competed in track & field at Fayetteville, checking in as the No. 4 prospect in the nation for the 2022 class by MileSplit ... Named 2021-22 Gatorade Arkansas Boys Track & Field Player of the Year ... CHOSE ARKANSAS OVER: Auburn, Baylor, Cincinnati, Colorado, Florida State, Oregon and others.

PERSONAL: Son of Mario and Dahlia Sategna ... Has one sister, Isabella ... Born July 11, 2003.

				Regul	ar Season	Rushing/R	Receiving	Statisti	cs				
					REC	EIVING				RUS	SHING		
DATE	TEAM	GP	GS	NO.	YDS.	AVG.	LG	TD	NO.	YDS.	AVG.	LG	TD
2022	Arkansas	4	0	2	12	6.0	10	0	0	0	0.0	0	0
2023	Arkansas	10	1	14	127	9.1	35	2	1	28	28.0	28	0
Totals		14	1	16	139	8.7	35	2	1	28	28.0	28	0

				Regula	ar Seasor	n Return :	Statistics					
			KICKOF	F RETURN	S				PUNT RE	TURNS		
DATE	TEAM	RET.	YDS.	AVG.	LG	TD	NO.	FC	YDS.	AVG.	LG	TD
2022	Arkansas	0	0	0.0	0	0	0	0	0	0.0	0	0
2023	Arkansas	0	495	0.0	36	0	14	0	181	12.9	88	1
Totals		0	495	0.0	36	0	14	0	181	12.9	88	1

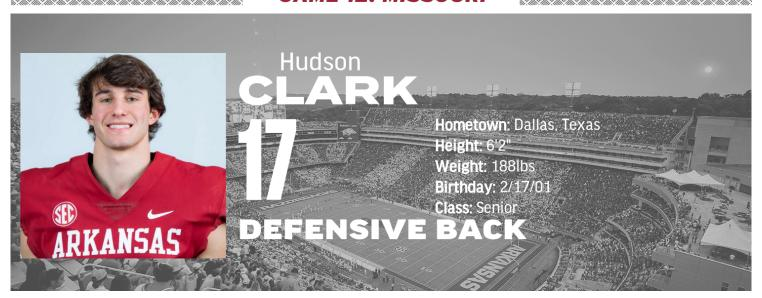
	SINGLE-GAME HIGHS	: RUSHING/RECEIVING	
Receptions	3 at Florida, Nov 03, 2023	Kickoff Return Yards	82 at Texas A&M, Sep 29, 2023
•	2 vs. Mississippi St., Oct 20, 2023		74 vs. BYU, Sep 16, 2023
	2 at Alabama, Oct 13, 2023		69 at Florida, Nov 03, 2023
	2 vs. Western Caro., Sep 02, 2023		46 vs. Western Caro., Sep 02, 2023
	1 at Texas A&M, Sep 29, 2023		36 at Alabama, Oct 13, 2023
	2 more at 1.	Punt Return Yards	95 vs. BYU, Sep 16, 2023
Receiving Yards	22 at Florida, Nov 03, 2023		51 vs. Western Caro., Sep 02, 2023
	19 at Alabama, Oct 13, 2023		17 at Florida, Nov 03, 2023
	14 vs. Western Caro., Sep 02, 2023		8 vs. Kent St., Sep 09, 2023
	10 at Auburn, Oct 29, 2022		5 at Alabama, Oct 13, 2023
	5 vs. BYU, Sep 16, 2023	Punt Returns	3 vs. BYU, Sep 16, 2023
Receiving Average	7.3 at Florida, Nov 03, 2023		2 at Florida, Nov 03, 2023
Receiving TDs	1 at Alabama, Oct 13, 2023		2 at Alabama, Oct 13, 2023
All-Purpose Yards	174 vs. BYU, Sep 16, 2023		2 vs. Western Caro., Sep 02, 2023
	111 vs. Western Caro., Sep 02, 2023		1 at Ole Miss, Oct 06, 2023
	108 at Florida, Nov 03, 2023		2 more at 1.
	87 at Texas A&M, Sep 29, 2023	Punt Return TDs	1 vs. BYU, Sep 16, 2023
	60 at Alabama, Oct 13, 2023	Punt Return Average	31.7 vs. BYU, Sep 16, 2023

	2023 Game-By-Game Regular Season STATISTICS (Arkansas) RECEIVING RUSHING													
				REC	EIVING				KU:	SHING				
DATE	OPPONENT	P/S	NO.	YDS.	AVG.	LG	TD	NO.	YDS.	AVG.	LG	TD	W/L	SCORE
09/02	Western Caro.	Р	2	14	7.0	13	0	0	0	0.0	0	0	W	56-13
09/09	Kent St.	Р	0	0	0.0	0	0	0	0	0.0	0	0	W	28-6
09/16	BYU	Р	1	5	5.0	5	0	0	0	0.0	0	0	L	31-38
09/23	at LSU	Р	0	0	0.0	0	0	0	0	0.0	0	0	L	31-34
09/29	at Texas A&M	Р	1	2	2.0	2	0	0	0	0.0	0	0	L	22-34
10/06	at Ole Miss	Р	0	0	0.0	0	0	0	0	0.0	0	0	L	20-27
10/13	at Alabama	Р	2	19	9.5	14	1	0	0	0.0	0	0	L	21-24
10/20	Mississippi St.					D	ID NOT	PLAY					L	3-7
11/03	at Florida	S	3	22	7.3	14	0	0	0	0.0	0	0	W	39-36+
11/10	Auburn	Р	1	35	35.0	35	0	0	0	0.0	0	0	L	10-48
11/18	FIU	Р	2	37	18.5	32	1	1	28	28.0	28	0	W	44-20
2023 to	otals	10-1	12	134	11.2	35	2	1	28	28.0	28	0	4-7	

^{+ -} Overtime

					By-Game F RETUR I	_	r Seaso	n STAT		(Arkans UNT RE T					
DATE	OPPONENT	P/S	RET	YDS	AVG	LG	TD	NO	FC	YDS	AVG	LG	TD	W/L	SCORE
09/02	Western Caro.	Р	0	46	0.0	28	0	2	0	51	25.5	39	0	W	56-13
09/09	Kent St.	Р	0	17	0.0	17	0	1	0	8	8.0	8	0	W	28-6
09/16	BYU	Р	0	74	0.0	29	0	3	0	95	31.7	88	1	L	31-38
09/23	at LSU	Р	0	19	0.0	19	0	0	0	0	0.0	0	0	L	31-34
09/29	at Texas A&M	Р	0	82	0.0	36	0	1	0	3	3.0	3	0	L	22-34
10/06	at Ole Miss	Р	0	0	0.0	0	0	1	0	2	2.0	2	0	L	20-27
10/13	at Alabama	Р	0	36	0.0	21	0	2	0	5	2.5	4	0	L	21-24
10/20	Mississippi St.						DID N	OT PLA	Υ					L	3-7
11/03	at Florida	S	0	69	0.0	30	0	2	0	17	8.5	19	0	W	39-36+
11/10	Auburn	Р	0	28	0.0	16	0	0	0	0	0.0	0	0	L	10-48
11/18	FIU	Р	0	100	0.0	28	0	2	0	0	0.0	1	0	W	44-20
2023 to	otals	10-1	0	471	0.0	36	0	14	0	181	12.9	88	1	4-7	

^{+ -} Overtime



2023 NFF Hampshire Honor Society Member

2022 First-Team All-SEC (USA Today)

2022 Burlsworth Trophy Nominee

2022 Jim Thorpe Award Player of the Week

2022 Fall Dean's List - Walton College of Business

2020 SEC Freshman of the Week

2020 Jim Thorpe Award Player of the Week

2020, 2021, 2022 Fall SEC Academic Honor Roll

2023 (REDSHIRT SENIOR): Compiled two solo stops, including one tackle for a loss of five yards, and intercepted a pass in season opening win vs. Western Carolina ...Part of a Razorback defense that picked off four passes vs. the Catamounts ... Logged two tackles, one fumble recovery and a PBU vs. BYU ... Recorded eight tackles at LSU ... Had six tackles and a PBU vs. Texas A&M ... Registered four stops, including a tackle for a loss of four yards, at Ole Miss ... Finished with five tackles, including a 0.5 tackle for a loss of three yards, at Alabama ... Had five tackles and a QB hurry vs. Mississippi State ... Recorded five tackles vs. Florida ... Logged five tackles vs. Auburn ... Compiled three tackles, including one tackle for a loss of seven yards, and a PBU vs. FIU.

2022 (REDSHIRT JUNIOR): Posted career bests in games (13), starts (10) and tackles (67) while seeing playing time and starting in multiple positions in the secondary while earning first-team All-SEC honors from USA Today ... Former walk-on nominated for Burlsworth Trophy ... His 67 tackles ranked fourth on the team with his 11 pass breakups leading the team ... His two forced fumbles and two fumble recoveries were tied for the team lead ... Made three tackles, forced a fumble and broke up a pass in season-opening win over Cincinnati (Sept. 3) ... Recovered a fumble and made three tackles with pass breakup in win over South Carolina (Sept. 10) ... Broke up a pass and made one tackle vs. Texas A&M (Sept. 24) ... Recorded his first tackle for loss of the season against Alabama (Oct. 1) to go with three stops and a forced fumble ... Saw his first significant action at safety at Mississippi State (Oct. 18), making eight tackles and break up three passes ... Enjoyed a monster performance in win at BYU (Oct. 15), earning SEC Defensive Player of the Week and Paycom Jim Thorpe Award Player of the Week honors after recording a career-best 11 tackles, recovering a fumble and picking off a pass to set up a touchdown before halftime ... Made four tackles, including one for loss, in win at Auburn (Oct. 29) ... Recorded seven tackles vs. Liberty (Nov. 5) ... Broke up a pair of passes and made nine tackles vs. LSU (Nov. 12) ... Notched eight stops in win over Ole Miss (Nov. 19) ... Logged a career-best two tackles for loss as part of his four stops at Missouri (Nov. 25) ... Made four tackles in AutoZone Liberty Bowl victory vs. Kansas (Dec. 28).

2021 (REDSHIRT SOPHOMORE): Played in 12 games with four starts ... Finished with 22 tackles, one tackle for loss and one pass breakup ... According to Pro Football Focus, played in 545 snaps with 392 on defense and 153 on special teams ... Recorded nine games with at least one tackleTotaled five games with multiple tackles ... Recorded one assisted stop in win over Texas (Sept. 11) ... Logged one solo tackle in win against Texas A&M (Sept. 25) ... Registered two stops at Georgia (Oct. 2) ... Made one solo tackle at Ole Miss (Oct. 9) ... Logged first start of the season against Auburn, filing three tackles against the Tigers (Oct. 16) ... Carded his second game of the season with three tackles in win over Mississippi State (Nov. 6) ... Recorded

one solo stop in road victory at LSU (Nov. 13) ... Tied his career high in tackles with seven and a tackle for loss in win over Missouri (Nov. 26) ... Finished with three tackles and a pass breakup in Outback Bowl win against Penn State (Jan. 1).

2020 (REDSHIRT FRESHMAN): Played in eight games and made seven starts at cornerback as a walk-on ... Team's fifth-leading tackler, posting 47 stops (32 solo) and tied for the team lead making three interceptions ... Tied for fifth on the team breaking up three passes ... Saw his first collegiate action in the win at Mississippi State (Oct. 3), playing 49 snaps and making two tackles ... Earned his first career start the following week at Auburn (Oct. 10), making seven tackles, all solo, with a pass broken up ... Turned in a career performance against Ole Miss (Oct. 17), registering five tackles and three interceptions in the win ... He tied the school record for second-most picks in a single-game and tied for third in the SEC record book ... First freshman in Arkansas history to intercept three passes in the same game and first SEC freshman since Mississippi State's Darren Williams in 2003 against Troy ... Earned SEC co-Freshman of the Week, Jim Thorpe Award Player of the Week and PFF College MVP for his performance against the Rebels ... Registered nine tackles at Texas A&M (Oct. 31), wrapping up seven solo stops ... Broke up his second pass of the year and made three tackles in the win over Tennessee (Nov. 7) ... Logged seven tackles at Florida (Nov. 14) ... Totaled first double-digit tackle game, making a career-high 10 stops with his first career tackle for loss at Missouri (Dec. 5) ... Did not play in the season finale against Alabama (Dec. 12) ... During the season, head coach Sam Pittman announced on SEC Network that Clark will receive a scholarship in January ... According to Pro Football Focus, saw action in 592 defensive and 53 special teams snaps ... Recorded a season-high defensive grade of 81.7 against Ole Miss.

2019 (FRESHMAN): Did not play during the 2019 season.

HIGH SCHOOL: Four-year letterwinner at Highland Park High School in Dallas, Texas, winning three 5A state championships ... First team all-state selection as a senior and first team all-district all-district as a senior and junior ... 31-1 as a varsity starter for his career, losing only his first start ... Tabbed academic all-state in 2015 and 2016 ... Team captain as a senior for the Scots, helping the team to a spotless 16-0 record and the program's third consecutive 5A State Championship ... Finished the year with 40 tackles, 31 solo, three for loss and nine interceptions ... Earned Dave Campbell's Texas Football Player to Watch and Dallas Morning News Player of the Week in senior season ... Posted 55 total stops as a junior in 2017, with 46 unassisted, along with 14 passes defended, two interceptions, two fumbles recovered and a fumble forced, pushing Highland Park to a 15-1 overall mark ... A three-sport athlete, also lettering in basketball and track and field as a junior and senior.

PERSONAL: Born Feb. 17, 2001 ... Son of Travis and Jennifer Clark, both graduates of the University of Arkansas ... Dad, Travis, works for the Dallas Cowboys as Senior Director of Suites & Events ... Grandfather, Ronnie Clark, is in the Arkansas High School Coaches Association Hall of Fame after a 27-year tenure as head football coach of Berryville ... Graduated Magna Cum Laude in the Fall of 2022 with a degree in finance and a minor in marketing ... Pursuing his MBA in finance at the Walton College of Business.

				lar Seaso ACKLES	n Compar	rison: Defe	ensive - N	⁄lissouri	i			ı	MISC	
DATE OPP	W/L	GP/GS	TOT	SOLO	ASST	SACK	YDS.	INT	TFL	PD	QH	TD	FF	FR
12/5/2 Razorbacks 0 @ Tigers	L	S	10	8	2	0.0	0.0	0	1	0	0	0	0	0
11/26/ Razorbacks 21 vs. Tigers	W	S	7	2	5	0.0	0.0	0	1	0	0	0	0	0
11/25/ Razorbacks 22 @ Tigers	L	S	7	5	2	0.0	0.0	0	2	1	0	0	0	0
Totals	1/2	3/3	24	15	9	0.0	0.0	0	4	1	0	0	0	0

						Reg	gular	Seas	on	Defer	ısive	e Sta	itistic	cs												
						,	TAC	KLES				IN.	TERC	EPT	101	IS	(0. F	UM	В		S	T		MIS	SC
DATE	TEAM	GP	GS	TK	S	Α	TFL	YDS	SK	YDS	QH	NO	YDS	LG	TD	PD	FF	FR	TD	YDS	TK :	S A	\ FF	FR	S	Α
2020	Arkansas	8	7	47	32	15	1	1	0.0	0.0	0	3	18	18	0	3	0	0	0	0	0	0 (0 (0	0	0
2021	Arkansas	12	4	22	9	13	1	1	0.0	0.0	0	0	0	0	0	1	0	0	0	0	0	0 (0 (0	0	0
2022	Arkansas	13	10	67	33	34	4	4	0.0	0.0	0	1	0	0	0	11	2	2	0	-5	0	0 (0 (0	0	0
2023	Arkansas	10	7	46	26	20	3	3	0.5	3.0	1	1	0	0	0	3	0	1	0	1	0	0 (0 (0	0	0
Totals		43	28	182	100	82	9	9.5	0.5	3.0	1	5	18	18	0	18	2	3	0	-4	0	0 (0	0	0	0

	SINCLE-CA	ME HIGHS: DEFENSIVE	
Total Tackles Solo Tackles	SINGLE-GA 11 at BYU, Oct 15, 2022 9 vs. LSU, Nov 12, 2022 8 at LSU, Sep 23, 2023 8 vs. Ole Miss, Nov 19, 2022 8 at Mississippi St., Oct 08, 2022 7 at Auburn, Oct 10, 2020 5 at Texas A&M, Sep 29, 2023 5 at LSU, Sep 23, 2023	ME HIGHS: DEFENSIVE Tackles For Loss Interceptions	1 at Ole Miss, Oct 06, 2023 1 vs. Western Caro., Sep 02, 2023 1 at Auburn, Oct 29, 2022 2 more at 1. 3 vs. Ole Miss, Oct 17, 2020 1 vs. Western Caro., Sep
Sacks Passes Defensed	4 at Alabama, Oct 13, 2023 4 at Auburn, Oct 29, 2022 1 more at 4. 0.5 at Alabama, Oct 13, 2023 3 at Mississippi St., Oct 08, 2022 2 vs. LSU, Nov 12, 2022 1 at Texas A&M, Sep 29, 2023 1 vs. BYU, Sep 16, 2023 1 at Auburn, Oct 29, 2022	Interception Return Yards Longest Opponent's Fumble Return Longest Own Fumble Return	02, 2023 1 at BYU, Oct 15, 2022 18 vs. Ole Miss, Oct 17, 2020 1 vs. BYU, Sep 16, 2023 1 vs. BYU, Sep 16, 2023
Forced Fumbles Fumble Recoveries	6 more at 1. 1 vs. Alabama, Oct 01, 2022 1 vs. Cincinnati, Sep 03, 2022 1 vs. BYU, Sep 16, 2023		
	1 at BYU, Oct 15, 2022 1 vs. South Carolina, Sep 10, 2022		

				20)23 Gai			ıme F	Regul)							
					TA	CKLE	S			INT	ERCE	PT	ION	IS	(). F	UME	3		S			MI:	SC		
DATE	OPPONENT	P/S	TK	S	A SK	YDS	TFL	YDS	QH I	NO	/DS I	LG	TD I	PD	FF	FR	TD Y	/DS	TK	S A	FF	FR	S	Α	W/L	SCORE
09/02	Western Caro.	Р	2	2	0.0	0.0	1	1	0	1	0	0	0	0	0	0	0	0	0	0 0	0	0	0	0	W	56-13
09/09	Kent St.	Р	1	0	1 0.0	0.0	0	0	0	0	0	0	0	0	0	0	0	0	0	0 0	0	0	0	0	W	28-6
09/16	BYU	Р	2	2	0.0	0.0	0	0	0	0	0	0	0	1	0	1	0	1	0	0 0	0	0	0	0	L	31-38
09/23	at LSU	S	8	5	3 0.0	0.0	0	0	0	0	0	0	0	0	0	0	0	0	0	0 0	0	0	0	0	L	31-34
09/29	at Texas A&M	S	6	5	1 0.0	0.0	0	0	0	0	0	0	0	1	0	0	0	0	0	0 0	0	0	0	0	L	22-34
10/06	at Ole Miss	S	4	2	2 0.0	0.0	1	1	0	0	0	0	0	0	0	0	0	0	0	0 0	0	0	0	0	L	20-27
10/13	at Alabama	S	5	4	1 0.5	3.0	0	0	0	0	0	0	0	0	0	0	0	0	0	0 0	0	0	0	0	L	21-24
10/20	Mississippi St.									D	ID N	OT	PL <i>F</i>	λY											L	3-7
11/03	at Florida	S	5	1	4 0.0	0.0	0	0	0	0	0	0	0	0	0	0	0	0	0	0 0	0	0	0	0	W	39-36+
11/10	Auburn	S	5	2	3 0.0	0.0	0	0	0	0	0	0	0	0	0	0	0	0	0	0 0	0	0	0	0	L	10-48
11/18	FIU	S	3	2	1 0.0	0.0	1	1	0	0	0	0	0	1	0	0	0	0	0	0 0	0	0	0	0	W	44-20
2023 to	otals	10-7	41	25	16 0.5	3.0	3	3	0	1	0	0	0	3	0	1	0	1	0	0 0	0	0	0	0	4-7	

^{+ -} Overtime



2023 (REDSHIRT SOPHOMORE): Made five stops in season opener vs. Western Carolina ... Posted five tackles, including a sack for a loss of six yards, against Kent State after missing the entire first half due to a targeting call in Week 1 ... Logged seven tackles and 1.5 tackles for a loss of six yards vs. BYU ... Registered eight tackles at LSU ... Charted a team-high nine tackles (seven solo), including a tackle for a loss of one yard, vs. Texas A&M ... Had three tackles and a PBU at Ole Miss ... Did not play at Alabama due to injury ... Led Arkansas in tackles vs. Mississippi State, tying his career high with 12, including a tackle for a loss of two yards ... Recorded five tackles, including a sack for a loss of two yards, and a QB hurry vs. Florida ... Notched eight tackles vs. Auburn ... Charted five tackles vs. FIU.

2022 (REDSHIRT FRESHMAN): Produced an outstanding season, earning Second-Team Freshman All-American from College Football News and The Athletic and Freshman All-SEC honors from the league's coaches ... Played in all 13 games, starting the final two games of the season, making 62 tackles along with eight tackles for loss, four sacks, one forced fumble and one fumble recovery... His eight tackles for loss ranked third on the team with his four sacks ranking fourth on the squad ... Made five tackles in season-opening win over Cincinnati (Sept. 3) ... Followed up with a career-best two tackles for loss, including a sack, as part of a five-tackle performance with a forced fumble and fumble recovery in South Carolina (Sept. 10) victory ... Picked up two more tackles in win over Missouri State (Sept. 17) ... Made one stop vs. Texas A&M (Sept. 24) and added two more vs. Alabama (Oct. 1) ... Recorded five stops at Mississippi State (Oct. 8) ... Logged three tackles, including a tackle for loss, at BYU (Oct. 15) ... Notched his second sack of the season in win at Auburn (Oct. 29) as part of a five-tackle game ... Made two tackles vs. Liberty (Nov. 5) ... Matched his career-best with two tackles for loss and set a career-high with a pair of sacks vs. LSU (Nov. 12) ... Recorded a TFL for the second straight game, making seven stops in win over Ole Miss (Nov. 19) ... Earned his first career start and made it three straight games with a tackle for loss at Missouri (Nov. 25), led the team with nine tackles ... Collected a career-high 12 tackles in AutoZone Liberty Bowl victory over Kansas (Dec. 28).

2021 (FRESHMAN): Redshirted during his first season ... Appeared in four games, seeing time against Georgia Southern (Sept. 18), against UAPB (Oct. 23), against Missouri (Nov. 26) and against Penn State (Jan. 1) in the Outback Bowl win ... Made first collegiate appearance against Georgia Southern ... Credited with his first career tackle and tackle for loss against UAPB.

HIGH SCHOOL: Rated a consensus three-star prospect by 247Sports, Rivals and ESPN ... Rated the No. 22 inside linebacker in his class ... Ranked the No. 61 player in Georgia by Rivals ... Played linebacker and running back for head coach Brad Barber at Crisp County High School ... As a senior, made 91 total tackles in 11 games and added 20.0 tackles for loss and 2.5 sacks ... Also forced one fumble and blocked one punt ... Offensively, rushed eight times for 67 yards (8.4 ypc) and a touchdown and made four grabs for 57 yards (14.3 ypc) and a touchdown ... As a junior, made 157 tackles with 10.0 tackles for loss and 4.5 sacks, leading Crisp County to an 11-4 record ... He also rushed 13 times for 113 yards (8.7 ypc) and three touchdowns and also made 10 catches for 112 yards (11.2 ypc) and two touchdowns ... As a sophomore, recorded 92 tackles, 12.0 tackles for loss and 6.5 sacks, while reaching the state championship game ... CHOSE ARKANSAS OVER: Nebraska, Cincinnati, Louisville, Tennessee and others.

PERSONAL: Born Nov. 4, 2002 ... Son of Velieka and Chris Paul Sr. ... Father is a United States Navy veteran ... Has six older sisters and one younger brother.

				lar Seaso	n Compar	ison: Defe	ensive - N	⁄lissouri				N	MISC	
DATE OPP	W/L	GP/GS	TOT	SOLO	ASST	SACK	YDS.	INT	TFL	PD	QH	TD .	FF	FR
11/25/ Razorbacks 22 @ Tigers	L	S	9	5	4	0.0	0.0	0	1	0	0	0	0	0
Totals	0/1	1/1	9	5	4	0.0	0.0	0	1	0	0	0	0	0

						Re	egula	ır Sea	son	Defe	nsiv	e St	atistic	cs													
							TAC	CKLES	;			IN	TERCI	EPT	ION	IS		0. F	UM	В		5	ST			MIS	C
DATE	TEAM	GP	GS	TK	S	Α	TFL	YDS	SK	YDS	QH	NO	YDS	LG	TD	PD	FF	FR	TD	YDS	TK	S	A F	FF	R	S	Α
2021	Arkansas	5	0	1	0	1	0	0	0.0	0.0	0	0	0	0	0	0	0	0	0	0	0	0	0	0	0	0	0
2022	Arkansas	13	2	62	38	24	8	8	4.0	31.0	3	0	0	0	0	0	1	1	0	0	0	0	0	0	0	0	0
2023	Arkansas	9	7	67	25	42	3	5	2.0	8.0	1	0	0	0	0	1	0	0	0	0	0	0	0	0	0	0	0
Totals		27	9	130	63	67	11	14	6.0	39.0	4	0	0	0	0	1	1	1	0	0	0	0	0	0	0	0	0

SINGLE-GAME HIGHS: DEFENSIVE

Total Tackles	12 vs. Mississippi St., Oct 20, 2023	Forced Fumbles
	9 at Texas A&M, Sep 29, 2023	Fumble Recoveri

8 at LSU, Sep 23, 2023 7 vs. BYU, Sep 16, 2023 7 vs. Ole Miss, Nov 19, 2022

Solo Tackles 7 at Texas A&M, Sep 29, 2023 5 vs. Ole Miss, Nov 19, 2022

5 vs. South Carolina, Sep 10, 2022

4 at Auburn, Oct 29, 2022

3 vs. Mississippi St., Oct 20, 2023

...5 more at 3.

2.0 vs. LSU, Nov 12, 2022 Sacks

> 1.0 at Florida, Nov 03, 2023 1.0 vs. Kent St., Sep 09, 2023 1.0 at Auburn, Oct 29, 2022

...1 more at 1.0.

Passes Defensed 1 at Ole Miss, Oct 06, 2023

1 vs. South Carolina, Sep 10, 2022 ries 1 vs. South Carolina, Sep 10, 2022

Tackles For Loss 2 vs. LSU, Nov 12, 2022

2 vs. South Carolina, Sep 10, 2022

1 at Florida, Nov 03, 2023

1 at Texas A&M, Sep 29, 2023

...4 more at 1.

				20)23 Gar		•	ıme F	Regu)							
					TA	CKLE	S			INT	ERCE	EPT	ION	IS	(). F	UMI	В		S			MI:	SC		
DATE	OPPONENT	P/S	TK	S	A SK	YDS	TFL	YDS	QH	' ОИ	YDS I	LG	TD I	PD	FF	FR	TD '	YDS	TK	S A	FF	FR	S	Α	W/L	SCORE
09/02	Western Caro.	Р	5	1	4 0.0	0.0	0	0	0	0	0	0	0	0	0	0	0	0	0	0 0	0	0	0	0	W	56-13
09/09	Kent St.	Р	5	3	2 1.0	6.0	0	1	0	0	0	0	0	0	0	0	0	0	0	0 0	0	0	0	0	W	28-6
09/16	BYU	S	7	3	4 0.0	0.0	1	1	0	0	0	0	0	0	0	0	0	0	0	0 0	0	0	0	0	L	31-38
09/23	at LSU	S	8	3	5 0.0	0.0	0	0	0	0	0	0	0	0	0	0	0	0	0	0 0	0	0	0	0	L	31-34
09/29	at Texas A&M	S	9	7	2 0.0	0.0	1	1	0	0	0	0	0	0	0	0	0	0	0	0 0	0	0	0	0	L	22-34
10/06	at Ole Miss	S	3	0	3 0.0	0.0	0	0	0	0	0	0	0	1	0	0	0	0	0	0 0	0	0	0	0	L	20-27
10/13	at Alabama								DI	DΝ	OT P	LA'	Y (IN	١JU	IRY))									L	21-24
10/20	Mississippi St.)ID N	ОТ	PLA	λY											L	3-7
11/03	at Florida	S	5	1	4 1.0	2.0	1	1	1	0	0	0	0	0	0	0	0	0	0	0 0	0	0	0	0	W	39-36+
11/10	Auburn	S	8	2	6 0.0	0.0	0	0	0	0	0	0	0	0	0	0	0	0	0	0 0	0	0	0	0	L	10-48
11/18	FIU	S	5	2	3 0.0	0.0	0	0	0	0	0	0	0	0	0	0	0	0	0	0 0	0	0	0	0	W	44-20
2023 to	otals	9-7	55	22	33 2.0	8.0	3	4	1	0	0	0	0	1	0	0	0	0	0	0 0	0	0	0	0	4-7	

^{+ -} Overtime



2023 (REDSHIRT JUNIOR): Started in season opening win vs. Western Carolina, totaling a team-high eight stops (four solo), including 1.5 tackles for a loss of eight yards, and broke up a pass ... Led all Razorbacks and tallied a career high 12 tackles with 2.0 tackles for a loss of eight yards and a sack vs. Kent State ... Finished with nine stops and a QB hurry vs. BYU ... Compiled 13 stops, including a 0.5 sack, at LSU ... Tallied his fourth career game with double-digit tackles and third of the season at LSU ... Recorded five tackles and a PBU vs. Texas A&M ... Totaled 11 stops (5 solo), including a tackle for loss, at Ole Miss ... Also recorded a career high three QB hurries against the Rebels ... Has registered 10+ tackles in five of seven games this season ... Posted his sixth career double-digit tackles performance after racking up 10 tackles, including a 0.5 tackle for a loss of three yards, at Alabama ... Carded five tackles vs. Mississisppi State ...Ranks fourth in the SEC in total tackles this season (87) ... Had five tackles and a QB hurry vs. Florida ... Posted eight tackles vs. Auburn.

At Cincinnati

2022 (REDSHIRT SOPHOMORE): Breakout redshirt season for the Bearcats ... Third on the team with 70 total tackles and second with 6.5 tackles for loss to go along with two sacks... Appeared in all 13 games, rotating with the first team at linebacker ... Filed a half-tackle for loss in each of first three games ... Opened the season with seven stops (five solo) and a half-tackle for loss at Arkansas (Sept. 3) ... Recorded nine tackles, a half-tackle for a loss of one yard and a quarterback hurry vs. Kennesaw State (Sept. 10) ... Made three stops and a half-tackle for loss vs. Indiana (Sept. 24) ... Had seven tackles (three solo) and two sacks for a loss of 17 yards at SMU (Oct. 22) Tallied five tackles against Navy (Nov. 5) and six stops against ECU (Nov. 11) ... Made six tackles, including two tackles for a loss of two yards, at Temple (Nov. 19) ... Notched a career high 11 tackles against Tulane (Nov. 25) ... Capped season with eight tackles and one tackle for a loss of a yard against Louisville (Dec. 17) in the Wasabi Fenway Bowl.

2021 (REDSHIRT FRESHMAN): Appeared in 12 games with one start ... Tallied 23 tackles (nine solo), a half-sack and a quarterback hurry on the year ... Compiled two tackles in back-to-back games against Miami (Sept. 4) and Murray State (Sept. 11) to open the season ... Made a solo stop vs. Indiana (Sept. 18) ... Had career-high seven stops against UCF (Oct. 16) ... In first career career start against Tulane (Oct. 30), had four tackles and a half-sack ... Finished with three stops against Houston (Dec. 4) in the AAC Championship... Appeared in College Football Playoff Semifinals against No. 1 Alabama (Dec. 31) at the 86th Goodyear Cotton Bowl Classic.

2020 (FRESHMAN): Redshirt season ... Saw action in four games as a true freshman ... Made his collegiate debut against Austin Peay (Sept. 19) ... Totaled two tackles, with one stop apiece against Austin Peay and USF (Oct. 3).

HIGH SCHOOL: Four-star recruit out of Cincinnati's Princeton High School ... Ranked as the No. 5 recruit in Ohio by 247sports.com and the No. 22 outside linebacker nationally ... Had 73 tackles, including 46 solo, as a senior ... Finished with 6.5 sacks, one forced fumble, one fumble recovery and one interception during 2019 season ... Chose Cincinnati over Michigan State, Tennessee, Kentucky, LSU, Maryland and Louisville.

						Reg	gular	Seas	on I	Defen	sive	Sta	tistic	S												
							TAC	KLES				IN ⁻	TERC	EPT	ION	IS	(). F	UMI	В		5	T		MI	SC
DATE	TEAM	GP	GS	TK	S	Α	TFL	YDS	SK	YDS	QH	NO	YDS	LG	TD	PD	FF	FR	TD '	YDS	TK	S	4 FF	FR	S	Α
2020	Cincinnati	4	0	2	0	2	0	0	0.0	0.0	0	0	0	0	0	0	0	0	0	0	0	0	0 0	0	0	0
2021	Cincinnati	11	1	23	9	14	0	0	0.5	3.0	1	0	0	0	0	0	0	0	0	0	0	0	0 0	0	0	0
2022	Cincinnati	13	0	70 2	25	45	4	6	2.0	17.0	1	0	0	0	0	0	0	0	0	0	0	0	0 0	0	0	0
2023	Arkansas	10	9	87 3	38	49	4	6	3.5	15.0	5	0	0	0	0	2	0	0	0	0	0	0	0 0	0	0	0
Totals		38	10	182 7	72	110	8	13.5	6.0	35.0	7	0	0	0	0	2	0	0	0	0	0	0	0 0	0	0	0

		SINGLE-GAME HIGHS: DEFENSIVE	
Total Tackles	13 at LSU, Sep 23, 2023	Passes Defensed	1 at Texas A&M, Sep 29, 2023
	12 vs. Kent St., Sep 09, 2023		1 vs. Western Caro., Sep 02, 2023
	11 at Ole Miss, Oct 06, 2023	Tackles For Loss	2 at SMU, Oct 22, 2022
	10 at Alabama, Oct 13, 2023		1 at Ole Miss, Oct 06, 2023
	10 vs. BYU, Sep 16, 2023		1 vs. BYU, Sep 16, 2023
Solo Tackles	7 vs. BYU, Sep 16, 2023		1 vs. Kent St., Sep 09, 2023
	6 at Alabama, Oct 13, 2023		2 more at 1.
	5 at Ole Miss, Oct 06, 2023		
	5 at Arkansas, Sep 03, 2022		
	4 at Texas A&M, Sep 29, 2023		
	1 more at 4.		
Sacks	2.0 at SMU, Oct 22, 2022		
	1.5 vs. Kent St., Sep 09, 2023		
	1.0 vs. BYU, Sep 16, 2023		
	0.5 at Alabama, Oct 13, 2023		

0.5 at LSU, Sep 23, 2023

...1 more at 0.5.

				20)23 Gar			me R	legul						TIC:	S (A	rkans	sas)							
					TA	CKLE	S			INT	ERCE	PT	ION	IS	(). F	UMB			S1		ا	MIS	SC		
DATE	OPPONENT	P/S	TK	S	A SK	YDS	TFL	YDS	QH	NO Y	'DS I	_G `	TD I	PD	FF	FR ⁻	TD YI	os i	TK S	S A	FF I	FR	S	Α	W/L	SCORE
09/02	Western Caro.	S	8	4	4 0.0	0.0	1	1	0	0	0	0	0	1	0	0	0	0	0 (0 0	0	0	0	0	W	56-13
09/09	Kent St.	S	12	3	9 1.5	8.0	1	2	0	0	0	0	0	0	0	0	0	0	0 (0 0	0	0	0	0	W	28-6
09/16	BYU	S	10	7	3 1.0	3.0	1	1	1	0	0	0	0	0	0	0	0	0	0 (0 0	0	0	0	0	L	31-38
09/23	at LSU	S	13	2	11 0.5	1.0	0	0	0	0	0	0	0	0	0	0	0	0	0 (0 0	0	0	0	0	L	31-34
09/29	at Texas A&M	S	5	4	1 0.0	0.0	0	0	0	0	0	0	0	1	0	0	0	0	0 (0 0	0	0	0	0	L	22-34
10/06	at Ole Miss	S	11	5	6 0.0	0.0	1	1	3	0	0	0	0	0	0	0	0	0	0 (0 0	0	0	0	0	L	20-27
10/13	at Alabama	S	10	6	4 0.5	3.0	0	0	0	0	0	0	0	0	0	0	0	0	0 (0 0	0	0	0	0	L	21-24
10/20	Mississippi St.									D	ID N	OT	PLA	·Υ											L	3-7
11/03	at Florida	S	5	4	1 0.0	0.0	0	0	1	0	0	0	0	0	0	0	0	0	0 (0 0	0	0	0	0	W	39-36+
11/10	Auburn	S	8	3	5 0.0	0.0	0	0	0	0	0	0	0	0	0	0	0	0	0 (0 0	0	0	0	0	L	10-48
11/18	FIU	Р	0	0	0.00	0.0	0	0	0	0	0	0	0	0	0	0	0	0	0 (0 0	0	0	0	0	W	44-20
2023 to	otals	10-9	82	38	44 3.5	15.0	4	6	5	0	0	0	0	2	0	0	0	0	0 (0 0	0	0	0	0	4-7	

^{+ -} Overtime



2023 (JUNIOR): Registered four tackles (two solo), including 1.5 tackles for a loss of 12 yards in season opener vs. Western Carolina ... Had two stops, including 1.5 sacks for a loss of 17 yards vs. Kent State ... Registered 1.5 sacks and a career high 3.5 tackles for loss vs. BYU ... Finished with five tackles (four solo) against the Cougars ... Made one tackle at LSU. ... Tallied three tackles, including a tackle for a loss of a yard, vs. Texas A&M ... Had five stops and a QB hurry at Ole Miss ... Set career highs in tackles (11), tackles for loss (3.5) and sacks (3.5) at Alabama for his first career game with 10+ tackles ... Jackson's 3.5 sacks are the most sacks by a Razorback defender against Alabama since Antwain Robinson finished with 2.5 sacks against Alabama in 2006 ... Only SEC player with 3.5 sacks in a single game this season ... Had four tackles, a PBU and QB hurry vs. Mississippi State ... Had one tackle for a loss of four yards vs. Florida ... Recorded three tackles, including a 0.5 tackle for loss vs. Auburn ... Tallied four tackles, including one sack for a loss of six yards and 1.5 tackles for a loss of seven yards, against FIU.

2022 (SOPHOMORE): Played in all 13 games, starting seven, while collecting 23 total tackles with three sacks, 3.5 tackles for loss and one forced fumble ... Three sacks ranked fifth on the team and ranks third among returners ... Made his Arkansas debut with a five-tackle game with a half sack in win over Cincinnati (Sept. 3) ... Recorded a sack as part of three-tackle performance in win vs. Missouri State (Sept. 17) ... Made it two games in a row with a sack with one vs. Texas A&M (Sept. 24), made three total tackles and forced a fumble ... Logged a pair of stops vs. Alabama (Oct. 1) ... Made three tackles at Mississippi State (Oct. 8) ... Blocked a field goal attempt at Auburn (Oct. 29) ... Chipped in three tackles vs. Liberty (Nov. 5) ... Made one stop vs. LSU (Nov. 12), including a half sack ... Made two tackles, including a half tackle for loss, in AutoZone Liberty Bowl victory over Kansas (Dec. 28).

At LSU

2021 (FRESHMAN): Played in five games, seeing all his action on special teams ... Did not record any statistics ... Joined the program as an early enrollee, graduating from high school in December and enrolling at LSU in January 2021.

HIGH SCHOOL: Consensus four-star prospect by 247Sports, Rivals and ESPN ... Rated the No. 7 defensive lineman nationally and the No. 19 prospect in the state of Texas by 247Sports ... Ranked the nation's No. 76 prospect in the class of 2021 by ESPN ... Played on the defensive line for head coach Josh Gibson at Pleasant Grove High School ... Racked up over 45 sacks in his high school career, including 17.0 in 2019 as a junior... As a junior, named the Texas Sports Writers Association 4A Defensive Player of the Year, MaxPreps First-Team All-American as he helped Pleasant Grove to a Texas 4A D-II state championship ... As a sophomore, unanimous first team all-district selection ... As a freshman, was named Texas District 7-4A-II Defensive Newcomer of the Year and helped Pleasant Grove to a state championship ... Sports Illustrated All-American candidate ... CHOSE LSU OVER: Alabama, Arizona, Arkansas, Baylor, Florida State, Tennessee and others.

PERSONAL: Son of Katie Peek and Larry Jackson ... Has two brothers, Lance Jackson and Bronx Peek, and one sister, Kensington Peek ... Born January 2, 2003.

						R	legul	ar Se	aso	n Def	ensi	ve St	atisti	cs													
							TA	CKLE	S			IN	ΓERC	EPT	ION	S		0. F	UM	В		5	ST			MIS	C
DATE	TEAM	GP	GS	TK	S	Α	TFL	YDS	SK	YDS	QH	NO	YDS	LG	TD	PD	FF	FR	TD	YDS	TK	S	A F	FF F	R	S	Α
2021	LSU	6	0	0	0	0	0	0	0.0	0.0	0	0	0	0	0	0	0	0	0	0	0	0	0	0	0	0	0
2022	Arkansas	13	7	23	9	14	1	3	3.0	23.0	2	0	0	0	0	1	1	0	0	0	0	0	0	0	0	0	0
2023	Arkansas	10	10	42	22	20	10	13	6.5	54.0	2	0	0	0	0	1	0	0	0	0	0	0	0	0	0	0	0
Totals		29	17	65	31	34	11	17	9.5	77.0	4	0	0	0	0	2	1	0	0	0	0	0	0	0	0	0	0

SINGLE-GAME HIGHS: DEFENSIVE

Total Tackles 11 at Alabama, Oct 13, 2023

5 at Ole Miss, Oct 06, 20235 vs. Cincinnati, Sep 03, 20224 vs. Mississippi St., Oct 20, 2023

4 vs. BYU, Sep 16, 2023

...2 more at 4.

Solo Tackles 7 at Alabama, Oct 13, 2023

4 vs. BYU, Sep 16, 2023

2 vs. Mississippi St., Oct 20, 20232 at Texas A&M, Sep 29, 20232 vs. Western Caro., Sep 02, 2023

...3 more at 2.

Sacks 3.5 at Alabama, Oct 13, 2023

1.0 vs. BYU, Sep 16, 20231.0 vs. Kent St., Sep 09, 20231.0 at Texas A&M, Sep 24, 2022

...1 more at 1.0.

Passes Defensed 1 vs. Mississippi St., Oct 20, 2023

1 at Mississippi St., Oct 08, 2022

Forced Fumbles 1 at Texas A&M, Sep 24, 2022

Tackles For Loss 3 at Alabama, Oct 13, 2023

3 vs. BYU, Sep 16, 2023

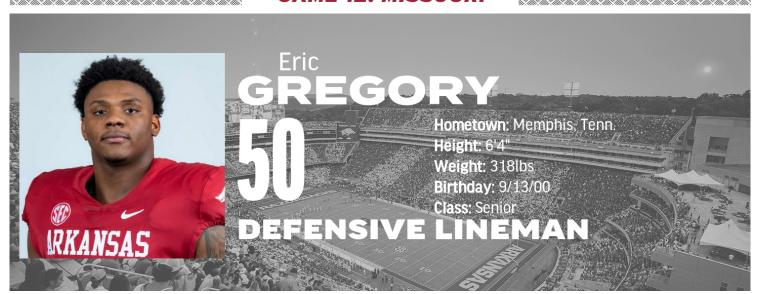
1 at Florida, Nov 03, 2023

1 at Texas A&M, Sep 29, 2023

...3 more at 1.

				20	023 Ga			me R										sas)							
					TA	CKLE	S			INT	ERCE	PT	ION	IS	(). F	UMB			S			MIS	SC		
DATE	OPPONENT	P/S	TK	S	A SK	YDS	TFL	YDS	QH I	NO Y	'DS I	_G	TD I	PD	FF	FR	TD YI	os i	TK:	S A	FF I	FR	S	Α	W/L	SCORE
09/02	Western Caro.	S	4	2	2 0.0	0.0	1	1	0	0	0	0	0	0	0	0	0	0	0	0 0	0	0	0	0	W	56-13
09/09	Kent St.	S	2	1	1 1.0	15.0	1	1	0	0	0	0	0	0	0	0	0	0	0	0 0	0	0	0	0	W	28-6
09/16	BYU	S	4	4	0 1.0	9.0	3	3	0	0	0	0	0	0	0	0	0	0	0	0 0	0	0	0	0	L	31-38
09/23	at LSU	S	1	0	1 0.0	0.0	0	0	0	0	0	0	0	0	0	0	0	0	0	0 0	0	0	0	0	L	31-34
09/29	at Texas A&M	S	3	2	1 0.0	0.0	1	1	0	0	0	0	0	0	0	0	0	0	0	0 0	0	0	0	0	L	22-34
10/06	at Ole Miss	S	5	1	4 0.0	0.0	0	0	1	0	0	0	0	0	0	0	0	0	0	0 0	0	0	0	0	L	20-27
10/13	at Alabama	S	11	7	4 3.5	24.0	3	3	0	0	0	0	0	0	0	0	0	0	0	0 0	0	0	0	0	L	21-24
10/20	Mississippi St.									D	ID N	TC	PLA	·Υ											L	3-7
11/03	at Florida	S	1	1	0.00	0.0	1	1	0	0	0	0	0	0	0	0	0	0	0	0 0	0	0	0	0	W	39-36+
11/10	Auburn	S	3	1	2 0.0	0.0	0	0	0	0	0	0	0	0	0	0	0	0	0	0 0	0	0	0	0	L	10-48
11/18	FIU	S	4	1	3 1.0	6.0	0	1	0	0	0	0	0	0	0	0	0	0	0	0 0	0	0	0	0	W	44-20
2023 to	otals	10-10	38	20	18 6.5	54.0	10	13	1	0	0	0	0	0	0	0	0	0	0	0 0	0	0	0	0	4-7	

^{+ -} Overtime



2021, 2022 Fall SEC Academic Honor Roll

2023 (REDSHIRT SENIOR): Registered two tackles at LSU ... Finished with three tackles, including a tackle for a loss of a yard, and a QB hurry vs. Texas A&M ... Had two tackles, a PBU and a QB hurry ... Posted one tackle at Alabama Recorded two tackles, including a sack for a loss of four yards, vs. Florida ... Had two tackles vs. Auburn ... Registered a QB hurry vs. FlU.

2022 (REDSHIRT JUNIOR): Started a career-best nine games, playing in all 13 and recording 19 tackles, including four tackles for loss and two sacks ... Earned the start in the season opening win vs. Cincinnati (Sept. 3), recording two quarterback hurries ... Made one tackle in win over South Carolina (Sept. 10) ... Picked up his first sack and two tackles for loss of the season as part of a three-tackle performance vs. Texas A&M (Sept. 24) ... Made three stops vs. Alabama (Oct. 1) ... Registered two tackles and a QB hurry in win at BYU (Oct. 15) ... Had a half tackle for loss as part of a three-tackle game vs. Liberty (Nov. 5) ... Logged his second sack of the season against LSU (Nov. 12) ... Made three tackles, including a half tackle for loss, in win over Ole Miss (Nov. 19) ... Recorded three solo stops at Missouri (Nov. 25).

2021 (REDSHIRT SOPHOMORE): Played in all 13 games with three starts ... Recorded 27 tackles with 4.0 tackles for loss ... Posted one sack and three QB hurries ... Carded one pass breakup on the year ... Notched three assisted tackles, including 0.5 tackles for loss, in season opener against Rice (Sept. 4) ... Made two tackles against Texas (Sept. 11) ... Charted a solo stop against Georgia Southern (Sept. 18) ... Turned in a three-tackle effort at Georgia (Oct. 2) ... Totaled three tackles for the second straight week at Ole Miss (Oct. 9) ... Made first start of the season against Auburn (Oct. 16), carding three total tackles for the third consecutive week along with a pass breakup ... Finished with two assisted stops in the win over UAPB (Oct. 23) ... Registered one tackle against Mississippi State (Nov. 6) ... Made second start of the season at LSU (Nov. 13) and recorded a season-high four total tackles ... Accounted for two tackles for loss at Alabama (Nov. 20) ... Accumulated three tackles, including 1.5 tackles for loss, against Penn State (Jan. 1) in Outback Bowl win.

2020 (REDSHIRT FRESHMAN): Played in nine games and made seven starts at defensive end ... Totaled 27 tackles and 3.0 tackles for loss ... Led the team with 2.5 sacks and also had one quarterback hurry and one interception ... Made three tackles with his first career quarterback hurry in the season opener against Georgia (Sept. 26) ... Recorded three tackles for the second straight week and tallied first sack of the year in his first career start in the win at Mississippi State (Oct. 3) ... Tallied a career-high six tackles with half-a-sack, recording a stop behind the line for the second week in a row, at Auburn (Oct. 10) ... Registered one tackle against Ole Miss (Oct. 17) and did not record any statistics at Texas A&M (Oct. 31) ... Totaled five tackles and 0.5 tackles for loss in the win over Tennessee (Nov. 7) and recorded his first career interception, picking off QB Harrison Bailey in the fourth quarter ... First interception by an Arkansas defensive lineman since JaMichael Winston in 2013 against Louisiana ... Logged four stops at Florida (Nov. 14) and sacked QB Kyle Trask for a 10-yard loss in the third quarter ... Did not play against LSU (Nov. 21) ... Started the final two games of the year, logging two tackles at Missouri (Dec. 5) and three against Alabama (Dec. 12) ... According to Pro Football Focus, saw action in 396 defensive and 42 special teams plays ... Posted highest defensive game grade of 70.8 against Tennessee ... Totaled five games with tackle grades of 70-plus, with a season-high of 77.1 against Tennessee.

2019 (FRESHMAN): Played in two games as a freshman in 2019, appearing against Auburn (Oct. 19) and Mississippi State (Nov. 2) ... Totaled 27 snaps, 25 on the defensive line, according to Pro Football Focus ... Recorded four tackles, with two coming

against Auburn and two against Mississippi State.

HIGH SCHOOL: Four-star prospect by Rivals and ESPN ... Rated as the No. 32 strongside defensive end in the country and 38th overall player in the state of Florida by Rivals ... Three-year varsity letterwinner, playing his final high school season at IMG Academy in Bradenton, Florida ... Totaled 17 tackles, 10 solo, along with 3.5 tackles for loss, including 1.5 sacks as a senior ... Helped IMG Academy to a 7-1 record in 2018 ... Racked up 56 tackles, 16 for loss, with 12 sacks as a junior at Memphis Central High School in 2017 ... CHOSE ARKANSAS OVER: Auburn, LSU, Mississippi State, Ole Miss, South Carolina, Tennessee, Memphis and others.

PERSONAL: Born Sept. 13, 2000 ... Son of Aneesah Wallace ... Has one sibling, Aariona.

			Regu	lar Seaso	n Compar	ison: Defe	ensive - N	/lissouri						
			T	ACKLES								1	MISC	
DATE OPP	W/L	GP/GS	TOT	SOLO	ASST	SACK	YDS.	INT	TFL	PD	QH	TD	FF	FR
12/5/2 Razorbacks 0 @ Tigers	L	S	2	0	2	0.0	0.0	0	0	0	0	0	0	0
11/26/ Razorbacks 21 vs. Tigers	W	Р	0	0	0	0.0	0.0	0	0	0	2	0	0	0
11/25/ Razorbacks 22 @ Tigers	L	S	3	3	0	0.0	0.0	0	0	0	0	0	0	0
Totals	1/2	3/2	5	3	2	0.0	0.0	0	0	0	2	0	0	0

						F	Regul	ar Se	asor	n Defe	ensiv	e St	atistic	cs												
							TA	CKLE	S			IN ⁻	TERCI	EPT	ION	S	-	0. F	UMB			S	T		MI	SC
DATE	TEAM	GP	GS	ΤK	S	Α	TFL	YDS	SK	YDS	QH	NO	YDS	LG	TD	PD	FF	FR	TD Y	DS	TK	S A	\ FF	FR	S	Α
2019	Arkansas	2	0	4	1	3	0	0	0.0	0.0	0	0	0	0	0	0	0	0	0	0	0	0 (0 (0	0	0
2020	Arkansas	9	7	27	12	15	2	3	2.5	21.0	1	1	0	0	0	0	0	0	0	0	0	0 0	0 (0	0	0
2021	Arkansas	13	3	27	7	20	3	4	1.0	9.0	3	0	0	0	0	1	0	0	0	0	0	0 0	0 (0	0	0
2022	Arkansas	13	10	19	8	11	3	4	2.0	11.0	4	0	0	0	0	0	0	0	0	0	0	0 0	0 (0	0	0
2023	Arkansas	10	10	16	8	8	2	2	1.0	4.0	6	0	0	0	0	1	0	0	0	0	0	0 0	0 (0	0	0
Totals		47	30	93	36	57	10	13.5	6.5	45.0	14	1	0	0	0	2	0	0	0	0	0	0 (0 (0	0	0

SINGLE-GAME HIGHS: DEFENSIVE

Total Tackles 6 at Auburn, Oct 10, 2020

4 at LSU, Nov 13, 2021

3 vs. Kent St., Sep 09, 2023 3 vs. Ole Miss, Nov 19, 2022 3 vs. Liberty, Nov 05, 2022

...9 more at 3.

Solo Tackles 4 at Auburn, Oct 10, 2020

2 at Texas A&M, Sep 29, 2023 2 at Texas A&M, Sep 24, 2022 2 vs. Penn St., Jan 01, 2022

...1 more at 2.

Sacks 1.0 at Florida, Nov 03, 2023

1.0 vs. LSU, Nov 12, 2022

1.0 at Texas A&M, Sep 24, 2022

...2 more at 1.0.

Passes Defensed

sed 1 at Ole Miss, Oct 06, 2023

1 vs. Auburn, Oct 16, 2021

Tackles For Loss 2 at Texas A&M, Sep 24, 2022

2 at Alabama, Nov 20, 2021 1 at Florida, Nov 03, 2023 1 at Texas A&M, Sep 29, 2023

...3 more at 1.

					2	023 G	ame	-By-C	ame	Reg	gula	r Sea	SOI	า S	TA	TIS	TIC	CS (Ark	ansas	s)								
						T	ACKL	.ES			IN.	TERC	EP	TIC	ON	S	(). F	UM	В		S	T			MI	SC		
DATE	OPPONENT	P/S	TI	Κ :	3 /	A SK	YDS	TFL	YDS	QH	NO	YDS	LG	T	D F	PD	FF	FR	TD	YDS 1	ΓK	S A	۱ <i>۱</i>	FF I	FR	S	Α	W/L	SCORE
09/02	Western Caro.	S	,	1 '	1 (0.0	0.0	0	0	0	0	0	0		0	0	0	0	0	0	0	0 ()	0	0	0	0	W	56-13
09/09	Kent St.	S	;	3	1 :	2 0.0	0.0	0	0	1	0	0	0)	0	0	0	0	0	0	0	0 ()	0	0	0	0	W	28-6
09/16	BYU	S		1 ()	1 0.0	0.0	0	0	1	0	0	0)	0	0	0	0	0	0	0	0 ()	0	0	0	0	L	31-38
09/23	at LSU	S	:	2 () :	2 0.0	0.0	0	0	1	0	0	0)	0	0	0	0	0	0	0	0 ()	0	0	0	0	L	31-34
09/29	at Texas A&M	S	,	2 :	2 (0.0	0.0	1	1	1	0	0	0)	0	0	0	0	0	0	0	0 ()	0	0	0	0	L	22-34
10/06	at Ole Miss	S	:	2 '	1	1 0.0	0.0	0	0	1	0	0	0)	0	1	0	0	0	0	0	0 ()	0	0	0	0	L	20-27
10/13	at Alabama	S		1 ()	1 0.0	0.0	0	0	0	0	0	0)	0	0	0	0	0	0	0	0 ()	0	0	0	0	L	21-24
10/20	Mississippi St.											DID	NC	T	PL	ΑY												L	3-7
11/03	at Florida	S	:	2 '	1	1 1.0	4.0	1	1	0	0	0	0)	0	0	0	0	0	0	0	0 ()	0	0	0	0	W	39-36+
11/10	Auburn	S		2 :	2	0.0	0.0	0	0	0	0	0	0)	0	0	0	0	0	0	0	0 ()	0	0	0	0	L	10-48
11/18	FIU	S	(0 () (0.0	0.0	0	0	1	0	0	0)	0	0	0	0	0	0	0	0 ()	0	0	0	0	W	44-20
2023 to		10-10	1	6	3	8 1.0	4.0	2	2	6	0	0	0)	0	1	0	0	0	0	0	0 ()	0	0	0	0	4-7	

+ - Overtime



2022 First-Team All-Conference USA 2021 Honorable Mention All-Conference USA 2020 C-USA Commissioner's Honor Roll

2023 (REDSHIRT SENIOR): Made two stops, including 1.5 tackles for a loss of eight yards in season opener vs. Western Carolina ... Had sack for a loss of seven yards vs. the Catamounts ... Had three tackles with 0.5 tackle for a loss of six yards vs. Kent State ... Recorded a sack for a loss of eight yards at LSU ... Registered a solo stop vs. Texas A&M ... Had one tackle at Ole Miss ... Totaled one tackle against Mississippi State ... Tallied a tackle vs. Florida ... Had two tackles vs. Auburn ... Recorded a tackle vs. FIU.

At Louisiana Tech

2022 (REDSHIRT JUNIOR): Started in all 12 games at defensive tackle ... Picked up First-Team All-Conference USA honors ... Posted 24 total tackles, including 18 solo stops, with 4.0 tackles for loss and two sacks ... Forced two fumbles ... Registered three quarterback hurries ... Tallied a quarterback hurry in back-to-back games against SFA (Sept. 10) and Clemson (Sept. 17) ... Recorded first career forced fumble vs. Rice (Oct. 22) ... Had a dominant outing vs. Middle Tennessee (Nov. 5), compiling two tackles, include one sack for a loss of seven yards, while forcing a fumble ... Made a season high four tackles and one sack vs. Charlotte (Nov. 19) ... Notched at least one tackle in 11 of 12 games ... Registered five games with multiple stops.

2021 (REDSHIRT SOPHOMORE): Started in all 12 games at defensive tackle ... Filed 25 total tackles, including 11 solo stops with 4.0 tackles for loss and a sack ... Recorded four quarterback hurries and two pass breakups ... Had a tackle in nine of 12 games ... Registered four tackles in four games ... Posted four tackles, including two tackles for loss, and a sack vs. Rice (Nov. 27).

2020 (REDSHIRT FRESHMAN): Saw action in all 10 games and made eight starts at defensive tackle ... Recorded 23 total tackles, including eight solo stops, 1.5 tackles for loss and one pass breakup ... Totaled a season high five tackles in back-to-back games at UTSA (Oct. 24) and UAB (Oct. 31) ... Registered at least one tackle in eight of 10 games.

2019 (FRESHMAN): Redshirted in his first season, playing in just one game ... Made his collegiate debut at Texas (Aug. 31).

HIGH SCHOOL: Rated a three-star prospect by 247Sports out of Henderson High School in Henderson, Texas ... Helped lead Henderson to a 9-5 record and a quarterfinal appearance in state playoffs as a senior ... Named all-district as a senior in 2018.

PERSONAL: Del'Keiveon Ke'Unta Rose ... Nickname is "Keivie" ... Son of Lakeyshia Medford ... Has two siblings, Missy and Jay ... Birthdate: Dec. 14, 2000.

				lar Seasoi	n Compar	ison: Defe	ensive - N	/lissouri				,	ALCO	
DATE ODD	1A//I	00/00		ACKLES	леет	CVCK	VDC	INIT	TEI	DD	ОΠ		AISC FF	FR
DATE OPP	W/L	GP/GS	TOT	SOLO	ASST	SACK	YDS.	INT	TFL	PD	QH	TD	ГГ	ГK
9/1/22 Bulldogs @ Tigers	L	S	1	1	0	0.0	0.0	0	0	0	0	0	0	0
Totals	0/1	1/1	1	1	0	0.0	0.0	0	0	0	0	0	0	0

ARKANSASRAZORBACKS.COM

						R	egula	ar Se	asor	n Defe	ensiv	e St	atisti	cs												
							TAC	CKLE	S			INT	ΓERC	EPT	ION	IS	(). F	UMB			S			MI	SC
DATE	TEAM	GP	GS	ΤK	S	Α	TFL	YDS	SK	YDS	QH	NO	YDS	LG	TD	PD	FF I	FR	TD Y	DS	TK :	S A	FF	FR	S	Α
2019	Louisiana Tech	1	0	0	0	0	0	0	0.0	0.0	0	0	0	0	0	0	0	0	0	0	0	0 0	0	0	0	0
2020	Louisiana Tech	10	8	22	6	16	0	1	0.5	1.0	0	0	0	0	0	1	0	0	0	0	0	0 0	0	0	0	0
2021	Louisiana Tech	12	12	26	11	15	3	4	1.0	1.0	4	0	0	0	0	2	0	0	0	0	0	0 0	0	0	0	0
2022	Louisiana Tech	12	12	24	18	6	4	4	2.0	11.0	3	0	0	0	0	0	2	0	0	0	0	0 0	0	0	0	0
2023	Arkansas	10	1	14	6	8	2	3	2.5	21.0	0	0	0	0	0	0	0	0	0	0	0	0 0	0	0	0	0
Totals		45	33	86	41	45	9	13.5	6.0	34.0	7	0	0	0	0	3	2	0	0	0	0	0 0	0	0	0	0

Total Tackles 5 at Old Dominion, Oct 30, 2021 Passes Defense

5 vs. UAB, Oct 31, 2020 5 at UTSA, Oct 24, 2020 4 vs. Charlotte, Nov 13, 2021

...1 more at 4.

Solo Tackles 3 at UTSA, Oct 24, 2020

2 vs. Kent St., Sep 09, 2023 2 at UTSA, Nov 12, 2022 2 at FIU, Oct 28, 2022

...2 more at 2.

Sacks 1.0 at LSU, Sep 23, 2023

1.0 vs. Western Caro., Sep 02, 2023 1.0 vs. Middle Tenn., Nov 05, 2022 0.5 vs. Kent St., Sep 09, 2023 Passes Defensed 1 at Old Dominion, Oct 30, 2021

1 at NC State, Oct 02, 2021

1 vs. Houston Christian, Sep 26, 2020

Forced Fumbles 1 vs. Middle Tenn., Nov 05, 2022

1 vs. Rice, Oct 22, 2022

Tackles For Loss 1 at LSU, Sep 23, 2023

1 vs. Western Caro., Sep 02, 2023

1 at UTSA, Nov 12, 2022

...2 more at 1.

					20)23 G	ame-	By-G	ame	Re	gulai	Seas	son	STA	TIS	STIC	CS (Ark	ansa	s)							
						T	ACKL	ES.			IN.	ΓERC	EPT	101	IS). F	UM	В		S	Γ		MI:	SC		
DATE	OPPONENT	P/S	T	K S	S A	SK	YDS	TFL	YDS	QH	NO	YDS	LG	TD	PD	FF	FR	TD	YDS	TK S	A	FF	FR	S	Α	W/L	SCORE
09/02	Western Caro.	Р		2 1	1 1	1.0	7.0	1	1	0	0	0	0	0	0	0	0	0	0	0 0	0	0	0	0	0	W	56-13
09/09	Kent St.	Р		3 2	2 1	0.5	6.0	0	0	0	0	0	0	0	0	0	0	0	0	0 0	0	0	0	0	0	W	28-6
09/16	BYU	Р		1 () 1	0.0	0.0	0	0	0	0	0	0	0	0	0	0	0	0	0 0	0	0	0	0	0	L	31-38
09/23	at LSU	Р		1 1	1 (1.0	8.0	1	1	0	0	0	0	0	0	0	0	0	0	0 0	0	0	0	0	0	L	31-34
09/29	at Texas A&M	Р		1 1	1 (0.0	0.0	0	0	0	0	0	0	0	0	0	0	0	0	0 0	0	0	0	0	0	L	22-34
10/06	at Ole Miss	Р		1 () 1	0.0	0.0	0	0	0	0	0	0	0	0	0	0	0	0	0 0	0	0	0	0	0	L	20-27
10/13	at Alabama	S		0 () (0.0	0.0	0	0	0	0	0	0	0	0	0	0	0	0	0 0	0	0	0	0	0	L	21-24
10/20	Mississippi St.											DID	NO ⁻	ΓPL	AY.											L	3-7
11/03	at Florida	Р		1 1	1 (0.0	0.0	0	0	0	0	0	0	0	0	0	0	0	0	0 0	0	0	0	0	0	W	39-36+
11/10	Auburn	Р		2 () 2	0.0	0.0	0	0	0	0	0	0	0	0	0	0	0	0	0 0	0	0	0	0	0	L	10-48
11/18	FIU	Р		1 () 1	0.0	0.0	0	0	0	0	0	0	0	0	0	0	0	0	0 0	0	0	0	0	0	W	44-20
2023 to	otals	10-1	1	3 6	5 7	2.5	21.0	2	3	0	0	0	0	0	0	0	0	0	0	0 0	0	0	0	0	0	4-7	

^{+ -} Overtime

GAME 1 | | | WESTERN CAROLINA

Western Carolina (0-1)	.13
RV/RV Arkansas (1-0)	56

SCORING SUMMARY 4th Final 1st 2nd 3rd Western Carolina 3 0 7 3 13 Arkansas 21 14 14 56 QTR. TEAM SCORING PLAY ARK J.Wilson 65 yd pass from K.Jefferson (C.Little kick), 2-79, 00:36 ARK R.Sanders 3 yd rush (C.Little kick), 7-47, 03:26 ARK I.TeSlaa 31 yd pass from K.Jefferson (C.Little kick), 1-31, 00:07 WCU R.McCollum 34 yd FG, 8-59, 02:41 2nd ARK K.Jefferson 17 yd rush (C.Little kick), 5-32, 02:18 ARK R.Sanders 1 yd rush (C.Little kick), 8-47, 02:44 3rd WCU D.Reid 2 yd rush (R.McCollum kick), 6-53, 02:12 ARK A.Armstrong 16 yd pass from K.Jefferson (C.Little kick), 9-69, 04:39 4th D.Dozier 14 yd pass from J.Criswell (C.Little kick), 7-48, 03:51 ARK ARK B.Spence 85 yd interception return (C.Little kick), 03:36 WCU R.McCollum 33 yd FG, 13-60, 04:19

	W. CAROLINA	ARKANSAS
FIRST DOWNS		
RUSHES-YARDS (NET)		
PASSING YDS (NET)	227	274
Passes Comp-Att-Int	25-40-4	20-25-0
TOTAL OFFENSE PLAYS-YARDS	70-291	61-379
Fumble Returns-Yards		
Punt Returns-Yards	2-1	2-51
Kickoff Returns-Yards	2-37	2-46
Interception Returns-Yards	0-0	4-10
Punts (Number-Avg)	5-44.4	5-49.0
Fumbles-Lost	1-1	2-(
Penalties-Yards	3-30	7-8 <i>6</i>
Possession Time	30:43	29:17
Third-Down Conversions	4-15	6-13
Fourth-Down Conversions	1-2	2-7
Red-Zone Scores-Chances	3-4	5-5
Sacks By: Number-Yards		



QB KJ JEFFERSON accounted for four scores in the season-opening win over Western Carolina, throwing for three and running for one to move into second all-time on the school touchdown responsibility list with 71.

FIELD GOALS

Made

Att.

Long

Kicks

September 2, 2023 | Little Rock, Ark. War Memorial Stadium | Time: Noon | Attendance: 44,397 TV: SECN+ > Eric Frede (PBP), Jordan Reid (Analyst)

WESTERN CARC RUSHING Branson Adams Markel Townsend Brody Palhegyi Desmond Reid Camury Reid Marlin Cochran TEAM Cole Gonzales Totals:	OLINA Att. 4 6 3 11 1 1 1 3 3 30	Gain 38 20 14 21 3 0 0 99	Lost 0 0 0 10 0 12 13 35	Net 38 20 14 11 3 3 -12 -13 64	TD 0 0 0 1 0 0 0 0 1	22 7 10 8 3 3 0 0	Avg. 9.5 3.3 4.7 1.0 3.0 3.0 -12.0 -4.3 2.1
PASSING Charlie Dean Cole Gonzales Brody Palhegyi Totals:	Comp. 15 9 1 25	Att. 23 14 3 40	Int 3 1 0 4	Yds 98 118 11 227	TDs 0 0 0 0	24 40 11 40	Sack (
RECEIVING Calvin Jones Censere Lee Corey Washington Desmond Reid Branson Adams David White Ajay Belanger De'Andre Tamarez Zion Booker Markel Townsend Camury Reid Marlin Cochran Totals:	No. 4 3 3 3 2 2 1 1 1 1 25	Yds 32 41 39 35 -4 18 15 21 13 11 6 0 227	YAC 17 4 4 31 6 9 5 3 0 14 8 6 107	TD 0 0 0 0 0 0 0 0 0 0 0 0 0 0 0 0 0 0 0	15 40 24 23 7 15 9 21 13 11 6 0 40		
PUNTING Stephen Brantley	No. 5	Yds 222	Avg. 44.4	Long 52	120 2	TB 0	
FIELD GOALS Richard McCollum	Made 2	Att. 2	Long 34	Kicks 34,33			
ARKANSAS RUSHING Raheim Sanders AJ Green Isaiah Augustave Rashod Dubinion Dominique Johnson KJ Jefferson Jacolby Criswell TEAM Totals:	Att. 15 4 4 3 3 5 1 1 36	Gain 53 22 20 15 14 24 0 0 148	11 0 0 0 0 0 13 0 19 43	Net 42 22 20 15 14 11 0 -19	TD 2 0 0 0 0 1 0 0 3	Long 14 9 8 7 7 17 0 0 17	Avg. 2.8 5.5 5.0 5.0 4.7 2.2 0.0 -19.0 2.9
PASSING KJ Jefferson	Comp. 18	Att. 23	Int 0	Yds 246	TDs 3	Long 65	Sack
Jacolby Criswell Totals:	2 20	2 25	0	28 274	1 4	14 65	0
	2	2	0	28	1	14	0 1
Totals: RECEIVING Andrew Armstrong Jaedon Wilson Isaac TeSlaa Luke Hasz Isaiah Sategna Raheim Sanders Davion Dozier Tyrone Broden Rashod Dubinion	2 20 No. 5 3 3 2 2 2 2 1 1	2 25 Yds 78 83 66 19 14 -4 14 3	0 0 12 75 10 2 5 4 0 5 5	28 274 TD 1 1 0 0 0 1 0 0	1 4 Long 29 65 31 14 13 0 14 3	14	0 1

GAME 2 ||| KENT STATE

Kent State (0-2) RV/RV Arkansas (2-0)

SCORING SUMMARY 1st 4th Final Kent State 3 3 0 0 6 Arkansas 28 QTR. TEAM SCORING PLAY KSU A.Glass 48 yd FG, 11-51, 06:52 ARK A.Grier 25 yd interception return (C.Little kick), 00:08 KSU A.Glass 38 yd FG, 10-52, 05:48 2nd ARK A.Armstrong 5 yd pass from K.Jefferson (C.Little kick), 8-75, 04:09 3rd ARK R.Dubinion 1 yd rush (C.Little kick), 12-91, 06:28 ARK A.Armstrong 9 yd pass from K.Jefferson (C.Little kick), 15-73, 07:54 4th

FIRST ROUGE	KENT STATE	
FIRST DOWNS	14	19
RUSHES-YARDS (NET)	36-26	45-172
PASSING YDS (NET)	174	136
Passes Comp-Att-Int	11-17-1	13-19- ⁻
TOTAL OFFENSE PLAYS-YARDS	200	308
Fumble Returns-Yards	0-0	0-0
Punt Returns-Yards	0-0	1-8
Kickoff Returns-Yards	0-0	1-17
Interception Returns-Yards	0-0	1-25
Punts (Number-Ava)	5-36.4	3-44.7
Fumbles-Lost	0-0	1-0
Penalties-Yards	5-39	4-34
Penalties-Yards Possession Time	27:44	32:16
Third-Down Conversions	4-12	9-14
Fourth-Down Conversions	η-1	1-2
Red-Zone Scores-Chances	1-2	3-3
Sacks By: Number-Yards	2-15	7-50



LB JAHEIM THOMAS stuffed the stat sheet in the home opener with a career-high 12 tackles and 1.5 sacks as part of the Razorbacks' seven sacks in the win.

September 9, 2023 | Fayetteville, Ark.

Donald W. Reynolds Razorback Stadium | Time: 3 p.m. | Attendance: 73,173 TV: SECN > Dave Neal (PBP), Derek Mason (Analyst), Taylor Davis (Sideline)

KENT STATE

KENI SIAIE							
RUSHING	Att.	Gain	Lost	Net	TD	Long	Avg.
Gavin Garcia	18	73	5	68	0	15	3.8
Xavier Williams	2	3	0	3	0	3	1.5
Jaylen Thomas	5	5	4	1	0	4	0.2
Michael Alaimo	11	4	50	-46	0	2	-4.2
Totals:	36	85	59	26	0	15	0.7
PASSING	Comp.	Att.	Int	Yds	TDs	Long	Sack
Michael Alaimo	11	17	1	174	0	36	7
Michael Alainio	"	"	'	114	U	30	,
RECEIVING	No.	Yds	YAC	TD	Long		
Trell Harris	4	78	28	0	36		
Justin Holmes	4	49	39	0	13		
Luke Floriea	2	14	4	0	8		
Chrishon McCray	1	33	28	0	33		
Totals:	11	174	99	0	36		
PUNTING	No.	Yds	Ava	Long	120	ТВ	
		182	Avg.	•			
Josh Smith	5	102	36.4	41	2	0	
FIELD GOALS	Made	Att.	Long	Kicks			
Andrew Glass	2	2	48	48,38			
ARKANSAS							
RUSHING	Att.	Gain	Lost	Net	TD	Long	Avg.
AJ Green	15	84	2	82	0	23	5.5
KJ Jefferson	13	63	15	48	0	18	3.7
Rashod Dubinion	10	36	2	34	1	9	3.4
Dominique Johnson	7	15	7	8	0	4	1.1
Totals:	45	198	26	172	1	23	3.8
P. COLLIG							
PASSING	Comp.	Att.	Int	Yds	TDs	Long	Sack
KJ Jefferson	13	19	0	136	2	36	2
RECEIVING	No.	Yds	YAC	TD	Long		
Andrew Armstrong	4	21	13	2	9		
Isaac TeSlaa	3	51	10	0	36		
Luke Hasz	3	26	7	0	10		
Jaedon Wilson	2	31	9	0	31		
AJ Green	1	7	13	0	7		
Totals:	13	136	52	2	36		
PUNTING	No.	Yds	Avg.	Long	120	ТВ	
Max Fletcher	NO.	134	44.7	Long 47		0	
max i lettilei	J	134	44.1	41	ı	U	
FIELD GOALS	Made	Att.	Long	Kicks			

GAME 3 ||| BYU

BYU (3-0)	38
RV/RV Arkansas (2-1)	31

		1st	2nd	3rd	4th	Final
BYU		14	7	10	7	38
Arkan	sas	14	10	7	0	31
QTR.	TEAM	SCORING PLAY				
1st	ARK	A.Green 55 yd rush (C.	Little kick). 4	1-75. 01:39		
	ARK	I.Sategna 88 yd punt i				
	BYU	D.Smith 37 yd pass fro				, 00:52
	BYU	L.Martin 45 vd rush (V	-			
2nd	BYU	L.Martin 1 yd rush (W.F	errin kick), 1	0-70, 03:20		
	ARK	L.Hasz 19 yd pass fron	n K.Jefferson	(C.Little kick), 10-70, 05:3	32
	ARK	C.Little 26 yd FG, 5-36,	01:34			
3rd	ARK	A.Green 7 yd rush (C.L	ittle kick), 4-	53, 01:57		
	BYU	W.Ferrin 43 yd FG, 6-24	1, 02:31			
	BYU	P.Kingston 20 yd pass	from K.Slovi	s (W.Ferrin ki	ck), 1-20, 00:	10
	BYU	C.Roberts 7 yd pass fr				

	5,	
FIRST DOWNS	BYU	ARKANSAS
FIRST DOWNS		۷
RUSHES-YARDS (NET)	31-11	39-1//
PASSING YDS (NET)	204	241
Passes Comp-Att-Int	14-26-0	24-35-
TOTAL OFFENSE PLAYS-YARDS		
Fumble Returns-Yards		
Punt Returns-Yards	2-11	3-95
Kickoff Returns-Yards	2-56	3-49
Interception Returns-Yards	1-24	0-(
Punts (Number-Avg)	7-45 4	6-39 8
Fumbles-Lost	2-1	2-
Penalties-Yards		
Possession Time	24.20	35.10
Third-Down Conversions		
Fourth-Down Conversions		
Red-Zone Scores-ChancesSacks By: Number-Yards		



WR ISAIAH SATEGNA returned a punt 88 yards for a touchdown in the first quarter for his first career TD.

September 16, 2023 | Fayetteville, Ark.

Donald W. Reynolds Razorback Stadium | Time: 6:30 p.m. | Attendance: 74,821 TV: ESPN2 > Brian Custer (PBP), Rod Gilmore (Analyst), Lauren Sisler (Sideline)

BYU							
RUSHING	Att.	Gain	Lost	Net	TD	Long	Avg.
LJ Martin	23	92	15	77	2	45	3.3
Deion Smith	2	5	0	5	0	5	2.5
Parker Kingston	1	3	0	3	0	3	3.0
Kody Epps	1	2	0	2	0	2	2.0
Kedon Slovis	4	8	18	-10	0	8	-2.5
Totals:	31	110	33	77	2	45	2.5
PASSING	Comp.	Att.	Int	Yds	TDs	Long	Sack
Kedon Slovis	13	25	0	167	2	37	3
Parker Kingston	1	1	0	37	1	37	0
Totals:	14	26	0	204	3	37	3
RECEIVING	No.	Yds	YAC	TD	Long		
Isaac Rex	4	57	35	0	26		
Parker Kingston	3	46	34	1	20		
Chase Roberts	2	12	5	1	7		
LJ Martin	2	11	17	0	11		
Keelan Marion	1 1	37	8 7	0	37		
Deion Smith	-	37	<i>ι</i> 5	1	37		
Mata'ava Ta'ase Totals:	1 14	4 204	5 111	3	4 37		
IOLdIS.	14	204	III	3	31		
PUNTING	No.	Yds	Avg.	Long	120	TB	
Ryan Rehkow	7	318	45.4	54	1	0	
FIELD GOALS	Made	Att.	Long	Kicks			
Will Ferrin	maue 1	Att. 2	Long 43	43,x50			
WIIITEITIII	1	۷	43	43,830			
ARKANSAS							
RUSHING	ALL	C-:-	14	Net	TD	Long	Avg.
KUSHINU	Att.	Gain	Lost	Net	עו	Luliy	Avg.
AJ Green	Att. 9	6ain 89	3	86	2	55	9.6
						•	-
AJ Green Rashod Dubinion KJ Jefferson	9 13 13	89 47 40	3 0 19	86 47 21	2 0 0	55	9.6 3.6 1.6
AJ Green Rashod Dubinion KJ Jefferson Dominique Johnson	9 13 13 2	89 47 40 14	3 0 19 0	86 47 21 14	2 0 0 0	55 15 19 13	9.6 3.6 1.6 7.0
AJ Green Rashod Dubinion KJ Jefferson Dominique Johnson Tyrone Broden	9 13 13 2	89 47 40 14 9	3 0 19 0	86 47 21 14 9	2 0 0 0 0	55 15 19 13 9	9.6 3.6 1.6 7.0 9.0
AJ Green Rashod Dubinion KJ Jefferson Dominique Johnson Tyrone Broden Isaac TeSlaa	9 13 13 2 1	89 47 40 14 9	3 0 19 0 0	86 47 21 14 9	2 0 0 0 0	55 15 19 13 9	9.6 3.6 1.6 7.0 9.0 0.0
AJ Green Rashod Dubinion KJ Jefferson Dominique Johnson Tyrone Broden	9 13 13 2	89 47 40 14 9	3 0 19 0	86 47 21 14 9	2 0 0 0 0	55 15 19 13 9	9.6 3.6 1.6 7.0 9.0
AJ Green Rashod Dubinion KJ Jefferson Dominique Johnson Tyrone Broden Isaac TeSlaa	9 13 13 2 1	89 47 40 14 9	3 0 19 0 0	86 47 21 14 9	2 0 0 0 0	55 15 19 13 9	9.6 3.6 1.6 7.0 9.0 0.0
AJ Green Rashod Dubinion KJ Jefferson Dominique Johnson Tyrone Broden Isaac TeSlaa Totals:	9 13 13 2 1 1 1 39	89 47 40 14 9 0	3 0 19 0 0 0 22	86 47 21 14 9 0	2 0 0 0 0 0 2	55 15 19 13 9 0 55	9.6 3.6 1.6 7.0 9.0 0.0 4.5
AJ Green Rashod Dubinion KJ Jefferson Dominique Johnson Tyrone Broden Isaac TeSlaa Totals: PASSING KJ Jefferson	9 13 13 2 1 1 39 Comp.	89 47 40 14 9 0 199 Att. 35	3 0 19 0 0 0 22 Int	86 47 21 14 9 0 177 Yds 247	2 0 0 0 0 0 2 TDs	55 15 19 13 9 0 55	9.6 3.6 1.6 7.0 9.0 0.0 4.5
AJ Green Rashod Dubinion KJ Jefferson Dominique Johnson Tyrone Broden Isaac TeSlaa Totals: PASSING KJ Jefferson RECEIVING	9 13 13 2 1 1 39 Comp. 24	89 47 40 14 9 0 199 Att. 35	3 0 19 0 0 0 22 Int 1	86 47 21 14 9 0 177 Yds 247	2 0 0 0 0 0 2 TDs 1	55 15 19 13 9 0 55	9.6 3.6 1.6 7.0 9.0 0.0 4.5
AJ Green Rashod Dubinion KJ Jefferson Dominique Johnson Tyrone Broden Isaac TeSlaa Totals: PASSING KJ Jefferson RECEIVING Andrew Armstrong	9 13 13 2 1 1 39 Comp. 24 No. 9	89 47 40 14 9 0 199 Att. 35 Yds 98	3 0 19 0 0 0 22 Int 1 YAC	86 47 21 14 9 0 177 Yds 247 TD	2 0 0 0 0 0 2 TDs 1 Long 21	55 15 19 13 9 0 55	9.6 3.6 1.6 7.0 9.0 0.0 4.5
AJ Green Rashod Dubinion KJ Jefferson Dominique Johnson Tyrone Broden Isaac TeSlaa Totals: PASSING KJ Jefferson RECEIVING Andrew Armstrong Luke Hasz	9 13 13 2 1 1 39 Comp. 24 No. 9	89 47 40 14 9 0 199 Att. 35 Yds 98 78	3 0 19 0 0 0 22 Int 1 YAC 41	86 47 21 14 9 0 177 Yds 247 TD 0	2 0 0 0 0 0 2 TDs 1 Long 21 30	55 15 19 13 9 0 55	9.6 3.6 1.6 7.0 9.0 0.0 4.5
AJ Green Rashod Dubinion KJ Jefferson Dominique Johnson Tyrone Broden Isaac TeSlaa Totals: PASSING KJ Jefferson RECEIVING Andrew Armstrong Luke Hasz Isaac TeSlaa	9 13 13 2 1 1 39 Comp. 24 No. 9 4	89 47 40 14 9 0 199 Att. 35 Yds 98 78 26	3 0 19 0 0 0 22 Int 1 YAC 41 15 21	86 47 21 14 9 0 177 Yds 247 TD 0 1	2 0 0 0 0 0 2 TDs 1 Long 21 30 15	55 15 19 13 9 0 55	9.6 3.6 1.6 7.0 9.0 0.0 4.5
AJ Green Rashod Dubinion KJ Jefferson Dominique Johnson Tyrone Broden Isaac TeSlaa Totals: PASSING KJ Jefferson RECEIVING Andrew Armstrong Luke Hasz Isaac TeSlaa Jaedon Wilson	9 13 13 2 1 1 39 Comp. 24 No. 9 4 4 2	89 47 40 14 9 0 199 Att. 35 Yds 98 78 26 16	3 0 19 0 0 0 22 Int 1 YAC 41 15 21 3	86 47 21 14 9 0 177 Yds 247 TD 0 1 0	2 0 0 0 0 2 TDs 1 Long 21 30 15 13	55 15 19 13 9 0 55	9.6 3.6 1.6 7.0 9.0 0.0 4.5
AJ Green Rashod Dubinion KJ Jefferson Dominique Johnson Tyrone Broden Isaac TeSlaa Totals: PASSING KJ Jefferson RECEIVING Andrew Armstrong Luke Hasz Isaac TeSlaa Jaedon Wilson Tyrone Broden	9 13 13 2 1 1 39 Comp. 24 No. 9 4 4 2	89 47 40 14 9 0 199 Att. 35 Yds 98 78 26 16 12	3 0 19 0 0 0 22 Int 1 5 21 3 2	86 47 21 14 9 0 177 Yds 247 TD 0 1 0 0	2 0 0 0 0 2 TDs 1 Long 21 30 15 13	55 15 19 13 9 0 55	9.6 3.6 1.6 7.0 9.0 0.0 4.5
AJ Green Rashod Dubinion KJ Jefferson Dominique Johnson Tyrone Broden Isaac TeSlaa Totals: PASSING KJ Jefferson RECEIVING Andrew Armstrong Luke Hasz Isaac TeSlaa Jaedon Wilson Tyrone Broden AJ Green	9 13 13 2 1 1 39 Comp. 24 No. 9 4 4 2 1	89 47 40 14 9 0 199 Att. 35 Yds 98 78 26 16 12 7	3 0 19 0 0 0 22 Int 1 5 21 3 2 6	86 47 21 14 9 0 177 Yds 247 TD 0 1 0 0 0	2 0 0 0 0 2 TDs 1 Long 21 30 15 13 12 7	55 15 19 13 9 0 55	9.6 3.6 1.6 7.0 9.0 0.0 4.5
AJ Green Rashod Dubinion KJ Jefferson Dominique Johnson Tyrone Broden Isaac TeSlaa Totals: PASSING KJ Jefferson RECEIVING Andrew Armstrong Luke Hasz Isaac TeSlaa Jaedon Wilson Tyrone Broden AJ Green Rashod Dubinion	9 13 13 2 1 1 39 Comp. 24 No. 9 4 4 2 1 1	89 47 40 14 9 0 199 Att. 35 Yds 98 78 26 16 12 7	3 0 19 0 0 0 22 Int 1 5 21 3 2 6 3	86 47 21 14 9 0 177 Yds 247 TD 0 1 0 0 0 0 0	2 0 0 0 0 2 TDs 1 Long 21 30 15 13 12 7	55 15 19 13 9 0 55	9.6 3.6 1.6 7.0 9.0 0.0 4.5
AJ Green Rashod Dubinion KJ Jefferson Dominique Johnson Tyrone Broden Isaac TeSlaa Totals: PASSING KJ Jefferson RECEIVING Andrew Armstrong Luke Hasz Isaac TeSlaa Jaedon Wilson Tyrone Broden AJ Green Rashod Dubinion Isaiah Sategna	9 13 13 2 1 1 39 Comp. 24 No. 9 4 4 2 1 1 1 1 1	89 47 40 14 9 0 199 Att. 35 Yds 98 78 26 16 12 7 7	3 0 19 0 0 0 22 Int 1 5 21 3 2 6 3 0	86 47 21 14 9 0 177 Yds 247 TD 0 0 0 0 0 0 0	2 0 0 0 0 2 TDs 1 Long 21 30 15 13 12 7 7	55 15 19 13 9 0 55	9.6 3.6 1.6 7.0 9.0 0.0 4.5
AJ Green Rashod Dubinion KJ Jefferson Dominique Johnson Tyrone Broden Isaac TeSlaa Totals: PASSING KJ Jefferson RECEIVING Andrew Armstrong Luke Hasz Isaac TeSlaa Jaedon Wilson Tyrone Broden AJ Green Rashod Dubinion	9 13 13 2 1 1 39 Comp. 24 No. 9 4 4 2 1 1	89 47 40 14 9 0 199 Att. 35 Yds 98 78 26 16 12 7	3 0 19 0 0 0 22 Int 1 5 21 3 2 6 3	86 47 21 14 9 0 177 Yds 247 TD 0 1 0 0 0 0 0	2 0 0 0 0 2 TDs 1 Long 21 30 15 13 12 7	55 15 19 13 9 0 55	9.6 3.6 1.6 7.0 9.0 0.0 4.5
AJ Green Rashod Dubinion KJ Jefferson Dominique Johnson Tyrone Broden Isaac TeSlaa Totals: PASSING KJ Jefferson RECEIVING Andrew Armstrong Luke Hasz Isaac TeSlaa Jaedon Wilson Tyrone Broden AJ Green Rashod Dubinion Isaiah Sategna Dominique Johnson Totals:	9 13 13 2 1 1 39 Comp. 24 No. 9 4 4 2 1 1 1 1 1 2	89 47 40 14 9 0 199 Att. 35 Yds 98 78 26 16 12 7 7 5 -2 247	3 0 19 0 0 0 22 Int 1 1 5 21 3 2 6 3 0 3 94	86 47 21 14 9 0 177 Yds 247 TD 0 0 0 0 0 0 1	2 0 0 0 0 2 TDs 1 Long 21 30 15 13 12 7 7 5 0 30	55 15 19 13 9 0 55 Long 30	9.6 3.6 1.6 7.0 9.0 0.0 4.5
AJ Green Rashod Dubinion KJ Jefferson Dominique Johnson Tyrone Broden Isaac TeSlaa Totals: PASSING KJ Jefferson RECEIVING Andrew Armstrong Luke Hasz Isaac TeSlaa Jaedon Wilson Tyrone Broden AJ Green Rashod Dubinion Isaiah Sategna Dominique Johnson Totals:	9 13 13 2 1 1 39 Comp. 24 No. 9 4 4 2 1 1 1 1 1 24 No.	89 47 40 14 9 0 199 Att. 35 Yds 98 78 26 16 12 7 7 5 -2 247 Yds	3 0 19 0 0 0 22 Int 1 15 21 3 2 6 3 0 3 94	86 47 21 14 9 0 177 Yds 247 TD 0 0 0 0 0 1 Long	2 0 0 0 0 2 TDs 1 Long 21 30 15 13 12 7 7 5 0 30	55 15 19 13 9 0 55 Long 30	9.6 3.6 1.6 7.0 9.0 0.0 4.5
AJ Green Rashod Dubinion KJ Jefferson Dominique Johnson Tyrone Broden Isaac TeSlaa Totals: PASSING KJ Jefferson RECEIVING Andrew Armstrong Luke Hasz Isaac TeSlaa Jaedon Wilson Tyrone Broden AJ Green Rashod Dubinion Isaiah Sategna Dominique Johnson Totals:	9 13 13 2 1 1 39 Comp. 24 No. 9 4 4 2 1 1 1 1 1 2	89 47 40 14 9 0 199 Att. 35 Yds 98 78 26 16 12 7 7 5 -2 247	3 0 19 0 0 0 22 Int 1 1 5 21 3 2 6 3 0 3 94	86 47 21 14 9 0 177 Yds 247 TD 0 0 0 0 0 0 1	2 0 0 0 0 2 TDs 1 Long 21 30 15 13 12 7 7 5 0 30	55 15 19 13 9 0 55 Long 30	9.6 3.6 1.6 7.0 9.0 0.0 4.5
AJ Green Rashod Dubinion KJ Jefferson Dominique Johnson Tyrone Broden Isaac TeSlaa Totals: PASSING KJ Jefferson RECEIVING Andrew Armstrong Luke Hasz Isaac TeSlaa Jaedon Wilson Tyrone Broden AJ Green Rashod Dubinion Isaiah Sategna Dominique Johnson Totals: PUNTING Max Fletcher	9 13 13 2 1 1 39 Comp. 24 No. 9 4 4 2 1 1 1 1 1 24 No. 6	89 47 40 14 9 0 199 Att. 35 Yds 98 78 26 16 12 7 7 5 -2 247 Yds	3 0 19 0 0 0 22 Int 1 1 5 21 3 2 6 3 0 3 94 Avg. 39.8	86 47 21 14 9 0 177 Yds 247 TD 0 0 0 0 0 1 Long 54	2 0 0 0 0 2 TDs 1 Long 21 30 15 13 12 7 7 5 0 30	55 15 19 13 9 0 55 Long 30	9.6 3.6 1.6 7.0 9.0 0.0 4.5
AJ Green Rashod Dubinion KJ Jefferson Dominique Johnson Tyrone Broden Isaac TeSlaa Totals: PASSING KJ Jefferson RECEIVING Andrew Armstrong Luke Hasz Isaac TeSlaa Jaedon Wilson Tyrone Broden AJ Green Rashod Dubinion Isaiah Sategna Dominique Johnson Totals:	9 13 13 2 1 1 39 Comp. 24 No. 9 4 4 2 1 1 1 1 1 24 No.	89 47 40 14 9 0 199 Att. 35 Yds 98 78 26 16 12 7 7 5 -2 247 Yds	3 0 19 0 0 0 22 Int 1 15 21 3 2 6 3 0 3 94	86 47 21 14 9 0 177 Yds 247 TD 0 0 0 0 0 1 Long	2 0 0 0 0 2 TDs 1 Long 21 30 15 13 12 7 7 5 0 30	55 15 19 13 9 0 55 Long 30	9.6 3.6 1.6 7.0 9.0 0.0 4.5

GAME 4 ||| at LSU

12/13 LSU (3-1, 1-0).....

		SCORIN	ig sui	MAR	"	
	-	1st	2nd	3rd	4th	Final
Arkan	sas	3	10	3	15	3
LSU		0	10	14	10	34
QTR.	TEAM	SCORING PLAY				
1st	ARK	C.Little 23 yd FG, 12-51	, 06:53			
2nd	ARK	C.Little 23 yd FG, 12-75	, 06:51			
	LSU	D.Ramos 24 yd FG, 8-6	8, 02:31			
	ARK	T.Broden 19 yd pass fr	om K.Jeffers	on (C.Little ki	ck), 8-75, 03	:14
	LSU	B.Thomas Jr. 49 yd pa	ss from J.Dar	niels (D.Ramo	s kick), 3-75,	, 00:18
3rd	LSU	B.Thomas Jr. 49 yd pa	ss from J.Dar	niels (D.Ramo	s kick), 3-75,	, 01:00
	ARK	C.Little 40 yd FG, 15-53	3, 08:16			
	LSU	M.Nabers 8 yd pass fr	om J.Daniels	(D.Ramos kic	k), 9-75, 04:0	04
4th	ARK	L.Hasz 59 yd pass from I	K.Jefferson (L.F	lasz pass from	K.Jefferson),	6-75, 02:2
	LSU	M.Nabers 20 yd pass f	rom J.Daniel	s (D.Ramos k	ick), 10-75, 0	4:28
	ARK	L.Hasz 11 yd pass from	K.Jefferson	(C.Little kick)	, 10-75, 04:3	7
	LSU	D.Ramos 20 vd FG, 9-7	2 05:01			

FIRST DOWNS	ARKANSAS	LSU
FIRST DOWNS	25 27 127	20.100
RUSHES-YARDS (NET)PASSING YDS (NET)		29 ⁻ 107
Passes Comp-Att-Int		20-20-
TOTAL OFFENSE PLAYS-YARDS		
Fumble Returns-Yards		
Punt Returns-Yards		٠٠٠٠٠٠٠٠٠٠٠٠٠٠٠٠٠٠٠٠٠٠٠٠٠٠٠٠٠٠٠٠٠٠٠٠٠٠
Kickoff Returns-Yards		
Interception Returns-Yards	1-15	2-0
Punts (Number-Avg)	1-53.0	2-38 (
Fumbles-Lost	2-0	0-0
Penalties-Yards	11-69	5-5
Possession Time	34:72	25:38
Third-Down Conversions	8-13	6-10
Fourth-Down Conversions	1-1	0-0
Red-Zone Scores-Chances	5-5	4-4
Sacks By: Number-Yards		



TE LUKE HASZ became the first Arkansas tight end to go over 100 yards receiving in a game since Hunter Henry in 2015. Hasz's two TD, 100-yard effort was the first by a Razorback freshman since 2012.

September 23, 2023 | Baton Rouge, La.

Tiger Stadium | Time: 6 p.m. | Attendance: 99,648

TV: ESPN > Chris Fowler (PBP), Kirk Herbstreit (Analyst), Holly Rowe (Sideline)

ARKANSAS

AKKANSAS							
RUSHING	Att.	Gain	Lost	Net	TD	Long	Avg.
Rashod Dubinion	15	84	6	78	0	15	5.2
KJ Jefferson	16	75	27	48	0	25	3.0
Max Fletcher	1	8	0	8	0	8	8.0
Dominique Johnson	2	3	0	3	0	2	1.5
AJ Green	3	0	0	0	0	0	0.0
Totals:	37	170	33	137	0	25	3.7
PASSING	Comp.	Att.	Int	Yds	TDs	Long	Sack
KJ Jefferson	21	31	2	289	3	59	4
RECEIVING	No.	Yds	YAC	TD	Long		
Luke Hasz	6	116	43	2	59		
Andrew Armstrong	6	76	31	0	22		
Rashod Dubinion	3	35	37	0	26		
Tyrone Broden	3	31	2	1	19		
Isaac TeSlaa	3	31	4	0	17		
Totals:	21	289	117	3	59		
DUNTING		W.(-			120		
PUNTING	No.	Yds	Avg.	Long	120	ТВ	
Max Fletcher	1	53	53.0	53	1	0	
FIELD GOALS	Made	Att.	Long	Kicks			
Cam Little	3	3	40	23,23,4	Λ		
Cam Little	3	3	10	20,20,1	O		
LSU							
RUSHING	Att.	Gain	Lost	Net	TD	Long	Avg.
Logan Diggs	14	97	0	97	0	21	6.9
Josh Williams	1	41	0	41	0	41	41.0
Jayden Daniels	10	45	9	36	0	12	3.6
Kaleb Jackson	2	12	0	12	0	8	6.0
John Emery Jr.	2	3	0	3	0	3	1.5
Totals:	29	198	9	189	0	41	6.5
PASSING	Comp.	Att.	Int	Yds	TDs	Long	Sack
Jayden Daniels	20	29	1	320	4	49	2
RECEIVING	No.	Yds	YAC	TD	Long		
Malik Nabers	8	130	19	2	36		
Brian Thomas Jr.	5	133	38	2	49		
Mason Taylor	3	33	27	0	20		
Aaron Anderson	2	14	9	0	9		
Josh Williams	1	7	8	0	7		
Logan Diggs	1	3	4	0	3		
Totals:	20	320	105	4	49		
PUNTING	No.	Yds	Avg.	Long	120	ТВ	
Jay Bramblett	2	76	38.0	40	0	1	
ouy Diamblett	۷	10	50.0	TU	U	1	
FIELD GOALS	Made	Att.	Long	Kicks			
Damian Ramos	2	2	24	24,20			

GAME 5 || vs. Texas A&M

RV/RV Texas A&M (4-1, 2-0)34	1
NR/NR Arkansas (2-3, 0-2)	2

SCORING SUMMARY 1st 2nd 4th Final Texas A&M 7 10 10 7 34 3 3 10 22 Arkansas 6 QTR. TEAM SCORING PLAY ARK C.Little 52 yd FG, 15-42, 08:15 A&M E.Stewart 32 yd pass from M.Johnson (R.Bond kick), 8-75, 04:09 ARK C.Little 25 yd FG, 10-69, 04:30 2nd A&M R.Bond 42 yd FG, 8-51, 02:34 E.Crownover 2 yd pass from #14 M.Johnson (R.Bond kick), 8-39, 02:36 A&M 3rd ARK L.Johnson 20 yd interception return (C.Little kick), 00:06 A&M R.Bond 34 yd FG, 8-58, 03:43 ARK C.Little 50 vd FG, 4-3, 00:44 A&M C.Russell Jr. 16 yd interception return (R.Bond kick), 00:36 4th A&M A.Smith 82 yd punt return (R.Bond kick), 02:19 ARK A.Armstrong 48 yd pass from K.Jefferson (I.Sategna rush failed), 4-64, 01:05

	TEXAS A&M	ARKANSAS
FIRST DOWNS		
RUSHES-YARDS (NET)	39-204	39-42
PASSING YDS (NET)		
Passes Comp-Att-Int	17-28-1	9-17-1
TOTAL OFFENSE PLAYS-YARDS	67-414	56-174
Fumble Returns-Yards	0-0	0-0
Punt Returns-Yards		
Kickoff Returns-Yards		
Interception Returns-Yards	1-16	1-20
Punts (Number-Avg)	2-52.5	6-54.7
Fumbles-Lost	3-2	2-0
Penalties-Yards	6-40	0-0
Possession Time		

0-1

7-41

0-1

TEAM STATISTICS



K CAM LITTLE booted a pair of 50+ yard field goals to become the first Razorback since 1976 to make two 50+ yard field goals in a game. His 52-yard kick established a new career long.

September 30, 2023 | Arlington, Texas

AT&T Stadium | Time: 11 a.m. | Attendance: 59,437

TV: SECN > Dave Neal (PBP), Matt Stinchcomb (Analyst), Alyssa Lang (Sideline)

	S A	

TEXAS A&M							
RUSHING	Att.	Gain	Lost	Net	TD	Long	Avg.
Le'Veon Moss	17	108	1	107	0	30	6.3
Max Johnson	9	61	4	57	0	32	6.3
Amari Daniels	10	37	1	36	0	14	3.6
Rueben Owens	2	7	0	7	0	4	3.5
Evan Stewart	1	0	3	-3	0	0	-3.0
Totals:	39	213	9	204	0	32	5.2
PASSING	Comp.	Att.	Int	Yds	TDs	Long	Sack
Max Johnson	17	28	1	210	2	32	0
RECEIVING	No.	Yds	YAC	TD	Long		
Ainias Smith	4	71	27	0	29		
Le'Veon Moss	3	27	24	0	12		
Evan Stewart	2	50	8	1	32		
Jake Johnson	2	21	2	0	15		
	_		_	-			
Max Wright	2	20	10	0	13		
Moose Muhammad III	1	10	11	0	10		
Noah Thomas	1	6	2	0	6		
Amari Daniels	1	3	1	0	3		
Earnest Crownover	1	2	1	1	2		
Totals:	17	210	86	2	32		
B							
PUNTING	No.	Yds	Avg.	Long	120	ТВ	
Nik Constantinou	2	105	52.5	53	2	0	
FIELD GOALS	Made	Att.	Long	Kicks			
I ILLU OUALS							
Randy Bond	2	4	42	42,x49,	34,x48		
Randy Bond	2	4	42	42,x49,	34,x48		
	2	4	42	42,x49,	34,x48		
Randy Bond	2 Att.	4 Gain	42 Lost	42,x49,	34,x48 TD	Long	Avg.
Randy Bond ARKANSAS	_					Long 9	Avg. 3.1
Randy Bond ARKANSAS RUSHING	Att.	Gain	Lost	Net	TD	-	-
Randy Bond ARKANSAS RUSHING Raheim Sanders	Att.	Gain 37	Lost 3	Net 34	TD 0	9	3.1
RARKANSAS RUSHING Raheim Sanders AJ Green Rashod Dubinion	Att. 11 1 6	Gain 37 5	Lost 3 0	Net 34 5	TD 0 0 0	9 5 5	3.1 5.0 0.5
RANSAS RUSHING Raheim Sanders AJ Green Rashod Dubinion Dominique Johnson	Att. 11 1 6	Gain 37 5 11 2	Lost 3 0 8 0	Net 34 5 3	TD 0 0 0 0	9 5 5 2	3.1 5.0 0.5 2.0
Randy Bond ARKANSAS RUSHING Raheim Sanders AJ Green Rashod Dubinion Dominique Johnson Isaiah Augustave	Att. 11 1 6 1 2	Gain 37 5 11 2	Lost 3 0 8 0 0	Net 34 5 3 2 1	TD 0 0 0 0 0 0	9 5 5 2	3.1 5.0 0.5 2.0 0.5
Randy Bond ARKANSAS RUSHING Raheim Sanders AJ Green Rashod Dubinion Dominique Johnson Isaiah Augustave KJ Jefferson	Att. 11 1 6 1 2 18	Gain 37 5 11 2 1 41	3 0 8 0 0 44	Net 34 5 3 2 1 -3	TD 0 0 0 0 0 0 0 0 0	9 5 5 2 1	3.1 5.0 0.5 2.0 0.5 -0.2
Randy Bond ARKANSAS RUSHING Raheim Sanders AJ Green Rashod Dubinion Dominique Johnson Isaiah Augustave	Att. 11 1 6 1 2	Gain 37 5 11 2	Lost 3 0 8 0 0	Net 34 5 3 2 1	TD 0 0 0 0 0 0	9 5 5 2	3.1 5.0 0.5 2.0 0.5
Randy Bond ARKANSAS RUSHING Raheim Sanders AJ Green Rashod Dubinion Dominique Johnson Isaiah Augustave KJ Jefferson Totals: PASSING	Att. 11 1 6 1 2 18 39 Comp.	Gain 37 5 11 2 1 41	3 0 8 0 0 44	Net 34 5 3 2 1 -3 42 Yds	TD 0 0 0 0 0 0 0 0 0	9 5 5 2 1 10 10	3.1 5.0 0.5 2.0 0.5 -0.2
Randy Bond ARKANSAS RUSHING Raheim Sanders AJ Green Rashod Dubinion Dominique Johnson Isaiah Augustave KJ Jefferson Totals:	Att. 11 1 6 1 2 18 39	Gain 37 5 11 2 1 41 97	Lost 3 0 8 0 0 44 555	Net 34 5 3 2 1 -3 42	TD 0 0 0 0 0 0 0 0 0 0 0 0 0	9 5 5 2 1 10 10	3.1 5.0 0.5 2.0 0.5 -0.2
Randy Bond ARKANSAS RUSHING Raheim Sanders AJ Green Rashod Dubinion Dominique Johnson Isaiah Augustave KJ Jefferson Totals: PASSING	Att. 11 1 6 1 2 18 39 Comp.	Gain 37 5 11 2 1 41 97	Lost 3 0 8 0 0 44 55	Net 34 5 3 2 1 -3 42 Yds	TD 0 0 0 0 0 0 0 0 TDs	9 5 5 2 1 10 10	3.1 5.0 0.5 2.0 0.5 -0.2 1.1
Randy Bond ARKANSAS RUSHING Raheim Sanders AJ Green Rashod Dubinion Dominique Johnson Isaiah Augustave KJ Jefferson Totals: PASSING KJ Jefferson	Att. 11 1 6 1 2 18 39 Comp. 9	Gain 37 5 11 2 1 41 97 Att. 17	Lost 3 0 8 0 0 44 55 Int 1	Net 34 5 3 2 1 -3 42 Yds 132	TD 0 0 0 0 0 0 0 0 TDs 1	9 5 5 2 1 10 10	3.1 5.0 0.5 2.0 0.5 -0.2 1.1
Randy Bond ARKANSAS RUSHING Raheim Sanders AJ Green Rashod Dubinion Dominique Johnson Isaiah Augustave KJ Jefferson Totals: PASSING KJ Jefferson RECEIVING Andrew Armstrong	Att. 11 1 6 1 2 18 39 Comp. 9 No. 3	Gain 37 5 11 2 1 41 97 Att. 17 Yds 78	Lost 3 0 8 0 0 44 55 Int 1 YAC	Net 34 5 3 2 1 -3 42 Yds 132 TD 1	TD 0 0 0 0 0 0 0 TDs 1 Long 48	9 5 5 2 1 10 10	3.1 5.0 0.5 2.0 0.5 -0.2 1.1
Randy Bond ARKANSAS RUSHING Raheim Sanders AJ Green Rashod Dubinion Dominique Johnson Isaiah Augustave KJ Jefferson Totals: PASSING KJ Jefferson RECEIVING Andrew Armstrong Raheim Sanders	Att. 11 1 6 1 2 18 39 Comp. 9 No. 3 2	Gain 37 5 11 2 1 41 97 Att. 17 Yds 78 36	Lost 3 0 8 0 0 44 55 Int 1 YAC 13 40	Net 34 5 3 2 1 -3 42 Yds 132 TD 1 0	TD 0 0 0 0 0 0 0 TDs 1 Long 48 38	9 5 5 2 1 10 10	3.1 5.0 0.5 2.0 0.5 -0.2 1.1
Randy Bond ARKANSAS RUSHING Raheim Sanders AJ Green Rashod Dubinion Dominique Johnson Isaiah Augustave KJ Jefferson Totals: PASSING KJ Jefferson RECEIVING Andrew Armstrong Raheim Sanders Luke Hasz	Att. 11 1 6 1 2 18 39 Comp. 9 No. 3 2 1	Gain 37 5 11 2 1 41 97 Att. 17 Yds 78 36 14	Lost 3 0 8 0 0 44 55 Int 1 YAC 13 40 9	Net 34 5 3 2 1 -3 42 Yds 132 TD 0 0	TD 0 0 0 0 0 0 0 TDs 1 Long 48 38 14	9 5 5 2 1 10 10	3.1 5.0 0.5 2.0 0.5 -0.2 1.1
Randy Bond ARKANSAS RUSHING Raheim Sanders AJ Green Rashod Dubinion Dominique Johnson Isaiah Augustave KJ Jefferson Totals: PASSING KJ Jefferson RECEIVING Andrew Armstrong Raheim Sanders Luke Hasz Isaiah Sategna	Att. 11 1 6 1 2 18 39 Comp. 9 No. 3 2 1 1	Gain 37 5 11 2 1 41 97 Att. 17 Yds 78 36 14 2	Lost 3 0 8 0 0 44 555 Int 1 YAC 13 40 9 4	Net 34 5 3 2 1 -3 42 Yds 132 TD 0 0 0	TD 0 0 0 0 0 0 0 TDs 1 Long 48 38 14 2	9 5 5 2 1 10 10	3.1 5.0 0.5 2.0 0.5 -0.2 1.1
Randy Bond ARKANSAS RUSHING Raheim Sanders AJ Green Rashod Dubinion Dominique Johnson Isaiah Augustave KJ Jefferson Totals: PASSING KJ Jefferson RECEIVING Andrew Armstrong Raheim Sanders Luke Hasz Isaiah Sategna Var'Keyes Gumms	Att. 11 1 6 1 2 18 39 Comp. 9 No. 3 2 1 1 1	Gain 37 5 11 2 1 41 97 Att. 17 Yds 78 36 14 2 2	Lost 3 0 8 0 0 44 555 Int 1 YAC 13 40 9 4 6	Net 34 5 3 2 1 -3 42 Yds 132 TD 0 0 0 0	TD 0 0 0 0 0 0 0 TDs 1 Long 48 38 14 2 2	9 5 5 2 1 10 10	3.1 5.0 0.5 2.0 0.5 -0.2 1.1
Randy Bond ARKANSAS RUSHING Raheim Sanders AJ Green Rashod Dubinion Dominique Johnson Isaiah Augustave KJ Jefferson Totals: PASSING KJ Jefferson RECEIVING Andrew Armstrong Raheim Sanders Luke Hasz Isaiah Sategna Var'Keyes Gumms Isaac TeSlaa	Att. 11 1 6 1 2 18 39 Comp. 9 No. 3 2 1 1 1 1	Gain 37 5 11 2 1 41 97 Att. 17 Yds 78 36 14 2 2 0	Lost 3 0 8 0 0 44 555 Int 1 YAC 13 40 9 4 6 1	Net 34 5 3 2 1 -3 42 Yds 132 TD 0 0 0 0 0	TD 0 0 0 0 0 0 0 TDs 1 Long 48 38 14 2 2 0 0	9 5 5 2 1 10 10	3.1 5.0 0.5 2.0 0.5 -0.2 1.1
Randy Bond ARKANSAS RUSHING Raheim Sanders AJ Green Rashod Dubinion Dominique Johnson Isaiah Augustave KJ Jefferson Totals: PASSING KJ Jefferson RECEIVING Andrew Armstrong Raheim Sanders Luke Hasz Isaiah Sategna Var'Keyes Gumms	Att. 11 1 6 1 2 18 39 Comp. 9 No. 3 2 1 1 1	Gain 37 5 11 2 1 41 97 Att. 17 Yds 78 36 14 2 2	Lost 3 0 8 0 0 44 555 Int 1 YAC 13 40 9 4 6	Net 34 5 3 2 1 -3 42 Yds 132 TD 0 0 0 0	TD 0 0 0 0 0 0 0 TDs 1 Long 48 38 14 2 2	9 5 5 2 1 10 10	3.1 5.0 0.5 2.0 0.5 -0.2 1.1
Randy Bond ARKANSAS RUSHING Raheim Sanders AJ Green Rashod Dubinion Dominique Johnson Isaiah Augustave KJ Jefferson Totals: PASSING KJ Jefferson RECEIVING Andrew Armstrong Raheim Sanders Luke Hasz Isaiah Sategna Var'Keyes Gumms Isaac TeSlaa	Att. 11 1 6 1 2 18 39 Comp. 9 No. 3 2 1 1 1 1	Gain 37 5 11 2 1 41 97 Att. 17 Yds 78 36 14 2 2 0	Lost 3 0 8 0 0 44 555 Int 1 YAC 13 40 9 4 6 1	Net 34 5 3 2 1 -3 42 Yds 132 TD 0 0 0 0 0	TD 0 0 0 0 0 0 0 TDs 1 Long 48 38 14 2 2 0 0	9 5 5 2 1 10 10	3.1 5.0 0.5 2.0 0.5 -0.2 1.1
Randy Bond ARKANSAS RUSHING Raheim Sanders AJ Green Rashod Dubinion Dominique Johnson Isaiah Augustave KJ Jefferson Totals: PASSING KJ Jefferson RECEIVING Andrew Armstrong Raheim Sanders Luke Hasz Isaiah Sategna Var'Keyes Gumms Isaac TeSlaa Totals:	Att. 11 1 6 1 2 18 39 Comp. 9 No. 3 2 1 1 1 9	Gain 37 5 11 2 1 41 97 Att. 17 Yds 78 36 14 2 2 0 132	Lost 3 0 8 0 0 44 555 Int 1 YAC 13 40 9 4 6 1 73	Net 34 5 3 2 1 -3 42 Yds 132 TD 0 0 0 0 1	TD 0 0 0 0 0 0 0 0 TDs 1 Long 48 38 14 2 2 0 48	9 5 5 2 1 10 10 Long 48	3.1 5.0 0.5 2.0 0.5 -0.2 1.1
Randy Bond ARKANSAS RUSHING Raheim Sanders AJ Green Rashod Dubinion Dominique Johnson Isaiah Augustave KJ Jefferson Totals: PASSING KJ Jefferson RECEIVING Andrew Armstrong Raheim Sanders Luke Hasz Isaiah Sategna Var'Keyes Gumms Isaac TeSlaa Totals: PUNTING Max Fletcher	Att. 11 1 6 1 2 18 39 Comp. 9 No. 3 2 1 1 1 9 No. 6	Gain 37 5 11 2 1 41 97 Att. 17 Yds 78 36 14 2 2 0 132 Yds 328	Lost 3 0 8 0 0 44 555 Int 1 YAC 13 40 9 4 6 1 73 Avg. 54.7	Net 34 5 3 2 1 -3 42 Yds 132 TD 0 0 0 0 1 Long 64	TD 0 0 0 0 0 0 0 0 TDs 1 Long 48 38 14 2 2 0 48 L20	9 5 5 2 1 10 10 Long 48	3.1 5.0 0.5 2.0 0.5 -0.2 1.1
Randy Bond ARKANSAS RUSHING Raheim Sanders AJ Green Rashod Dubinion Dominique Johnson Isaiah Augustave KJ Jefferson Totals: PASSING KJ Jefferson RECEIVING Andrew Armstrong Raheim Sanders Luke Hasz Isaiah Sategna Var'Keyes Gumms Isaac TeSlaa Totals:	Att. 11 1 6 1 2 18 39 Comp. 9 No. 3 2 1 1 1 9 No.	Gain 37 5 11 2 1 41 97 Att. 17 Yds 78 36 14 2 2 0 132 Yds	Lost 3 0 8 0 0 44 555 Int 1 YAC 13 40 9 4 6 1 73 Avg.	Net 34 5 3 2 1 -3 42 Yds 132 TD 0 0 0 0 1 Long	TD 0 0 0 0 0 0 0 0 0 0 0 0 0 0 0 0 0 0 0	9 5 5 2 1 10 10 Long 48	3.1 5.0 0.5 2.0 0.5 -0.2 1.1

Third-Down Conversions... Fourth-Down Conversions

Red-Zone Scores-Chances.. Sacks By: Number-Yards

GAME 6 ||| at Ole Miss

NR/NR Arkansas (2-4, 0-3)......20 16/15 Ole Miss (5-1, 2-1)

		1st	2nd	3rd	4th	Final
Arkar	ısas	7	0	6	7	20
Ole M	iss	10	7	0	10	27
QTR.	TEAM	SCORING PLAY				
1st	ARK	T.Washington 3 yd pas	s from K.Jeff	erson (C.Littl	e kick), 15-8	0, 07:46
	OM	C.Davis 27 yd FG, 10-66	5, 03:21			
	OM	Q.Judkins 1 yd rush (C	.Davis kick), 4	4-3, 01:45		
2nd	OM	D.Wade 6 yd pass fron	n J.Dart (C.Da	vis kick), 5-50	0, 01:02	
3rd	ARK	C.Little 56 yd FG, 10-37	, 04:53			
	ARK	C.Little 26 yd FG, 11-31,	05:12			
4th	ARK	T.Washington 17 yd pa	ss from K.Jef	ferson (C.Litt	le kick), 6-72	2, 02:52
	OM	U.Bentley IV 7 yd rush	(C.Davis kick	(), 12-75, 05:22	2	
	OM	C.Davis 22 vd FG, 8-63	03.01			

	ARKANSAS	OLE MISS
FIRST DOWNS		
RUSHES-YARDS (NET)	29-36	45-196
PASSING YDS (NET)	250	153
Passes Comp-Att-Int	25-39-2	16-25-0
TOTAL OFFENSE PLAYS-YARDS	68-286	70-349
Fumble Returns-Yards		
Punt Returns-Yards	2-2	2-11
Kickoff Returns-Yards	0-0	0-0
Interception Returns-Yards	0-0	2-38
Punts (Number-Avg)	5-44.6	4-46.8
Fumbles-Lost	2-0	1-0
Fumbles-LostPenalties-Yards	10-70	5-44
Possession Time	32:32	27:28
Third-Down Conversions	7-16	4-14
Fourth-Down Conversions	1-1	2-3
Red-Zone Scores-Chances	3-3	5-5
Sacks By: Number-Yards	2-16	5-33



TE TY WASHINGTON caught a career-best seven passes for 90 yards and two touchdowns. Washington joined Andrew Armstrong and Luke Hasz with two-TD games this season.

October 7, 2023 | Oxford, Miss.

Vaught-Hemingway Stadium | Time: 6:30 p.m. | Attendance: 65,478 TV: SECN > Tom Hart (PBP), Cole Cubelic (Analyst), Alyssa Lang (Sideline)

	ĸ	Λ		

Caden Davis

ARKANSAS							
RUSHING	Att.	Gain	Lost	Net	TD	Long	Avg.
Raheim Sanders	8	15	0	15	0	5	1.9
KJ Jefferson	17	47	36	11	0	16	0.6
Rashod Dubinion	4	15	5	10	0	11	2.5
Totals:	29	77	41	36	0	16	1.2
PASSING	Comp.	Att.	Int	Yds	TDs	Long	Sack
KJ Jefferson	25	39	2	250	2	34	5
RECEIVING	No.	Yds	YAC	TD	Long		
Andrew Armstrong	8	86	40	0	21		
Ty Washington	7	90	38	2	34		
Raheim Sanders	3	26	37	0	20		
Tyrone Broden	2	23	0	0	16		
Rashod Dubinion	2	15	12	0	16		
Isaac TeSlaa	1	7	1	0	7		
Jaedon Wilson	1	6	0	0	6		
AJ Green	1	-3	3	0	0		
Totals:	25	250	131	2	34		
PUNTING	No.	Yds	Avg.	Long	120	ТВ	
Max Fletcher	5	223	44.6	56	0	1	
FIELD GOALS	Made	Att.	Long	Kicks			
Cam Little	2	2	56	56,26			
OLE MISS							
RUSHING	Att.	Gain	Lost	Net	TD	Long	Avg.
Ulysses Bentley IV	13	94	0	94	1	32	7.2
Quinshon Judkins	18	79	14	65	1	34	3.6
Jaxson Dart	12	50	17	33	0	17	2.8
Dayton Wade	1	5	0	5	0	5	5.0
TEAM	1	0	1	-1	0	0	-1.0
Totals:	45	228	32	196	2	34	4.4
PASSING	Comp.	Att.	Int	Yds	TDs	Long	Sack
Jaxson Dart	16	25	0	153	1	26	2
RECEIVING	No.	Yds	YAC	TD	Long		
Jordan Watkins	7	86	23	0	19		
Dayton Wade	4	23	18	1	17		
Quinshon Judkins	3	18	9	0	11		
Tre Harris	1	26	13	0	26		
Ulysses Bentley IV	1	0	4	0	0		
Totals:	16	153	67	1	26		
PUNTING	No.	Yds	Avg.	Long	120	ТВ	
Fraser Masin	4	187	46.8	51	1	0	
FIELD GOALS	Made	Att.	Long	Kicks			
Cadan Davia	2	2	27	27 v 40 2	າາ		

27,x49,22

GAME 7 ||| at Alabama

NR/NR Arkansas (2-5, 0-4)......21 11/10 Alabama (6-1, 4-0).....

		1st	2nd	3rd	4th	Final
Arkar	ısas	6	0	7	8	21
Alaba	ma	7	14	3	0	24
QTR.	TEAM	SCORING PLAY				
1st	ARK	C.Little 55 yd FG, 7-27,	02:22 3-0			
	ARK	C.Little 49 yd FG, 8-49	, 04:15 6-0			
	ALA	K.Prentice 79 yd pass	from J.Milroe	(W.Reichard	kick), 3-75, (01:07
2nd	ALA	J.Milroe 1 yd rush (W.F	Reichard kick)	, 10-83, 05:13	6-14	
	ALA	A.Niblack 29 yd pass 1	rom J.Milroe	(W.Reichard	kick), 5-64, 0	2:01
3rd	ALA	W.Reichard 30 yd FG,	7-77, 03:15			
	ARK	I.Sategna 5 yd pass fr	om K.Jefferso	on (C.Little ki	ck), 10-77, 04	1:22
4th	ARK	R.Dubinion 14 yd pass from	K.Jefferson (A.Arı	mstrong pass fro	om K.Jefferson)	9-69.02:59

	ARKANSAS	
FIRST DOWNS	13	18
RUSHES-YARDS (NET)	36-100	42-177
PASSING YDS (NET)	150	238
Passes Comp-Att-Int	14-24-0	10-21-0
TOTAL OFFENSE PLAYS-YARDS	60-250	63-215
Fumble Returns-Yards	0-0	0-0
Punt Returns-Yards	2-5	1-1
Kickoff Returns-Yards		
Interception Returns-Yards	0-0	0-0
Punts (Number-Avg)	7-53.9	7-49.9
Fumbles-Lost	0-0	1-(
Penalties-Yards Possession Time	2-13	5-45
Possession Time	30:11	29:49
Third-Down Conversions	4-14	6-14
Fourth-Down Conversions	0-0	0-(
Red-Zone Scores-Chances	2-2	2-7
Sacks By: Number-Yards	5-34	4-38



DL LANDON JACKSON'S 3.5 sacks at Alabama are the most by a Razorback in a single game since Trey Flowers recorded 3.5 sacks vs. Auburn in 2012.

October 14, 2023 | Tuscaloosa, Ala.

Bryant-Denny Stadium | Time: 11 a.m. | Attendance: 100,077

TV: ESPN > Dave Pasch (PBP), Dusty Dvoracek (Analyst), Tom Luginbill (Sideline)

٨				
	κ			

ARKANSAS							
RUSHING	Att.	Gain	Lost	Net	TD	Long	Avg.
AJ Green	6	44	0	44	0	19	7.3
Rashod Dubinion	14	29	3	26	0	5	1.9
KJ Jefferson	14	64	38	26	0	23	1.9
Dominique Johnson	2	4	0	4	0	4	2.0
Totals:	36	141	41	100	0	23	2.8
PASSING	Comp.	Att.	Int	Yds	TDs	Long	Sack
KJ Jefferson	14	24	0	150	2	25	4
RECEIVING	No.	Yds	YAC	TD	Long		
Andrew Armstrong	4	48	37	0	21		
Isaac TeSlaa	4	25	36	0	8		
Isaiah Sategna	2	19	17	1	14		
Var'Keyes Gumms	1	25	23	0	25		
Ty Washington	1	24	11	0	24		
Rashod Dubinion	1	14	0	1	14		
AJ Green	1	-5	0	0	0		
Totals:	14	150	124	2	25		
PUNTING	No.	Yds	Avg.	Long	120	ТВ	
Max Fletcher	7	377	53.9	70	4	0	
FIELD GOALS	Made	Att.	Long	Kicks			
Cam Little	2	2	55	55,49			
ALABAMA							
RUSHING	Att.	Gain	Lost	Net	TD	Long	Avg.
RUSHING Jase McClellan	Att. 16	Gain 83	Lost 0	Net 83	TD 0	Long 18	Avg. 5.2
							-
Jase McClellan	16	83	0	83	0	18	5.2
Jase McClellan Roydell Williams	16 7	83 68	0	83 68	0	18 35	5.2 9.7
Jase McClellan Roydell Williams Jamarion Miller	16 7 4	83 68 40	0 0 0	83 68 40	0 0 0	18 35 19	5.2 9.7 10.0
Jase McClellan Roydell Williams Jamarion Miller Justice Haynes	16 7 4 2	83 68 40 11	0 0 0	83 68 40 11	0 0 0	18 35 19 10	5.2 9.7 10.0 5.5
Jase McClellan Roydell Williams Jamarion Miller Justice Haynes TEAM	16 7 4 2 2	83 68 40 11 0	0 0 0 0 6	83 68 40 11 -6	0 0 0 0	18 35 19 10 0	5.2 9.7 10.0 5.5 -3.0
Jase McClellan Roydell Williams Jamarion Miller Justice Haynes TEAM Jalen Milroe	16 7 4 2 2	83 68 40 11 0	0 0 0 0 6 34	83 68 40 11 -6 -19	0 0 0 0 0	18 35 19 10 0 7	5.2 9.7 10.0 5.5 -3.0 -1.7
Jase McClellan Roydell Williams Jamarion Miller Justice Haynes TEAM Jalen Milroe Totals:	16 7 4 2 2 11 42	83 68 40 11 0 15 217	0 0 0 0 6 34 40	83 68 40 11 -6 -19	0 0 0 0 0 1 1	18 35 19 10 0 7 35	5.2 9.7 10.0 5.5 -3.0 -1.7 4.2
Jase McClellan Roydell Williams Jamarion Miller Justice Haynes TEAM Jalen Milroe Totals:	16 7 4 2 2 11 42 Comp.	83 68 40 11 0 15 217	0 0 0 0 6 34 40	83 68 40 11 -6 -19 177	0 0 0 0 0 1 1	18 35 19 10 0 7 35	5.2 9.7 10.0 5.5 -3.0 -1.7 4.2
Jase McClellan Roydell Williams Jamarion Miller Justice Haynes TEAM Jalen Milroe Totals: PASSING Jalen Milroe	16 7 4 2 2 11 42 Comp.	83 68 40 11 0 15 217 Att.	0 0 0 0 6 34 40 Int	83 68 40 11 -6 -19 177 Yds 238	0 0 0 0 0 1 1 1 TDs	18 35 19 10 0 7 35	5.2 9.7 10.0 5.5 -3.0 -1.7 4.2
Jase McClellan Roydell Williams Jamarion Miller Justice Haynes TEAM Jalen Milroe Totals: PASSING Jalen Milroe RECEIVING	16 7 4 2 2 11 42 Comp. 10	83 68 40 11 0 15 217 Att. 21	0 0 0 0 6 34 40 Int 0	83 68 40 11 -6 -19 177 Yds 238	0 0 0 0 1 1 1 TDs 2	18 35 19 10 0 7 35	5.2 9.7 10.0 5.5 -3.0 -1.7 4.2
Jase McClellan Roydell Williams Jamarion Miller Justice Haynes TEAM Jalen Milroe Totals: PASSING Jalen Milroe RECEIVING Kobe Prentice	16 7 4 2 2 11 42 Comp. 10	83 68 40 11 0 15 217 Att. 21 Yds 93	0 0 0 0 6 34 40 Int 0 YAC	83 68 40 11 -6 -19 177 Yds 238	0 0 0 0 1 1 1 TDs 2 Long	18 35 19 10 0 7 35	5.2 9.7 10.0 5.5 -3.0 -1.7 4.2
Jase McClellan Roydell Williams Jamarion Miller Justice Haynes TEAM Jalen Milroe Totals: PASSING Jalen Milroe RECEIVING Kobe Prentice Jermaine Burton	16 7 4 2 2 11 42 Comp. 10 No. 2 2	83 68 40 11 0 15 217 Att. 21 Yds 93 60	0 0 0 0 6 34 40 Int 0 YAC 43 6	83 68 40 11 -6 -19 177 Yds 238 TD	0 0 0 0 1 1 1 TDs 2 Long 79 44	18 35 19 10 0 7 35	5.2 9.7 10.0 5.5 -3.0 -1.7 4.2
Jase McClellan Roydell Williams Jamarion Miller Justice Haynes TEAM Jalen Milroe Totals: PASSING Jalen Milroe RECEIVING Kobe Prentice Jermaine Burton Amari Niblack	16 7 4 2 2 11 42 Comp. 10 No. 2 2 2	83 68 40 11 0 15 217 Att. 21 Yds 93 60 43	0 0 0 0 6 34 40 Int 0 YAC 43 6 0	83 68 40 11 -6 -19 177 Yds 238 TD 1 0	0 0 0 0 1 1 TDs 2 Long 79 44 29	18 35 19 10 0 7 35	5.2 9.7 10.0 5.5 -3.0 -1.7 4.2
Jase McClellan Roydell Williams Jamarion Miller Justice Haynes TEAM Jalen Milroe Totals: PASSING Jalen Milroe RECEIVING Kobe Prentice Jermaine Burton Amari Niblack Ja'Corey Brooks	16 7 4 2 2 11 42 Comp. 10 No. 2 2 2	83 68 40 11 0 15 217 Att. 21 Yds 93 60 43 25	0 0 0 0 6 34 40 Int 0 YAC 43 6 0	83 68 40 11 -6 -19 177 Yds 238 TD 1 0	0 0 0 0 1 1 1 TDs 2 Long 79 44 29 25	18 35 19 10 0 7 35	5.2 9.7 10.0 5.5 -3.0 -1.7 4.2
Jase McClellan Roydell Williams Jamarion Miller Justice Haynes TEAM Jalen Milroe Totals: PASSING Jalen Milroe RECEIVING Kobe Prentice Jermaine Burton Amari Niblack Ja'Corey Brooks Isaiah Bond	16 7 4 2 2 11 42 Comp. 10 No. 2 2 2 1	83 68 40 11 0 15 217 Att. 21 Yds 93 60 43 25 8	0 0 0 0 6 34 40 Int 0 YAC 43 6 0 2	83 68 40 11 -6 -19 177 Yds 238 TD 1 0	0 0 0 0 1 1 1 TDs 2 Long 79 44 29 25 8	18 35 19 10 0 7 35	5.2 9.7 10.0 5.5 -3.0 -1.7 4.2
Jase McClellan Roydell Williams Jamarion Miller Justice Haynes TEAM Jalen Milroe Totals: PASSING Jalen Milroe RECEIVING Kobe Prentice Jermaine Burton Amari Niblack Ja'Corey Brooks Isaiah Bond Jase McClellan	16 7 4 2 2 11 42 Comp. 10 No. 2 2 2 2 1	83 68 40 11 0 15 217 Att. 21 Yds 93 60 43 25 8	0 0 0 0 6 34 40 Int 0 YAC 43 6 0 2 4	83 68 40 11 -6 -19 177 Yds 238 TD 1 0 0	0 0 0 0 1 1 1 TDs 2 Long 79 44 29 25 8 5	18 35 19 10 0 7 35	5.2 9.7 10.0 5.5 -3.0 -1.7 4.2
Jase McClellan Roydell Williams Jamarion Miller Justice Haynes TEAM Jalen Milroe Totals: PASSING Jalen Milroe RECEIVING Kobe Prentice Jermaine Burton Amari Niblack Ja'Corey Brooks Isaiah Bond Jase McClellan Malik Benson	16 7 4 2 2 11 42 Comp. 10 No. 2 2 2 2 1 1	83 68 40 11 0 15 217 Att. 21 Yds 93 60 43 25 8 5	0 0 0 0 6 34 40 Int 0 YAC 43 6 0 2 4 10	83 68 40 11 -6 -19 177 Yds 238 TD 1 0 0 0	0 0 0 0 1 1 1 TDs 2 Long 79 44 29 25 8 5	18 35 19 10 0 7 35	5.2 9.7 10.0 5.5 -3.0 -1.7 4.2
Jase McClellan Roydell Williams Jamarion Miller Justice Haynes TEAM Jalen Milroe Totals: PASSING Jalen Milroe RECEIVING Kobe Prentice Jermaine Burton Amari Niblack Ja'Corey Brooks Isaiah Bond Jase McClellan Malik Benson Totals:	16 7 4 2 2 11 42 Comp. 10 No. 2 2 2 1 1 1 1	83 68 40 11 0 15 217 Att. 21 Yds 93 60 43 25 8 5 4 238	0 0 0 0 6 34 40 Int 0 YAC 43 6 0 2 4 10 0 65	83 68 40 11 -6 -19 177 Yds 238 TD 1 0 0 0 0	0 0 0 0 1 1 1 TDs 2 Long 79 44 29 25 8 5 4 79	18 35 19 10 0 7 35 Long 79	5.2 9.7 10.0 5.5 -3.0 -1.7 4.2
Jase McClellan Roydell Williams Jamarion Miller Justice Haynes TEAM Jalen Milroe Totals: PASSING Jalen Milroe RECEIVING Kobe Prentice Jermaine Burton Amari Niblack Ja'Corey Brooks Isaiah Bond Jase McClellan Malik Benson Totals:	16 7 4 2 2 11 42 Comp. 10 No. 2 2 1 1 1 1 1 1 No.	83 68 40 11 0 15 217 Att. 21 Yds 93 60 43 25 8 5 4 238	0 0 0 0 6 34 40 Int 0 YAC 43 6 0 2 4 10 0 65 Avg.	83 68 40 11 -6 -19 177 Yds 238 TD 1 0 0 0 2 Long	0 0 0 0 1 1 1 TDs 2 Long 79 44 29 25 8 5 4 79	18 35 19 10 0 7 35 Long 79	5.2 9.7 10.0 5.5 -3.0 -1.7 4.2

GAME 8 || MISSISSIPPI STATE


NR/NR Mississippi State (4-3, 1-3)..... NR/NR Arkansas (2-6, 0-5).....

SCORING SUMMARY 1st 2nd 4th Final Mississippi State 0 7 0 0 3 0 0 0 3 Arkansas

QTR. TEAM SCORING PLAY

1st Ark C.Little 24 yd FG, 6-29, 01:55 2nd MSU J.Marks 2 yd pass from M.Wright (#80 K.Ferrie kick), 9-69, 04:32

TEAM STATISTICS MISSISSIPPI STATE **ARKANSAS** FIRST DOWNS. RUSHES-YARDS (NET). 36-120.. 37-103 PASSING YDS (NET)... . 85. ...97 Passes Comp-Att-Int.. .19-31-1 TOTAL OFFENSE PLAYS-YARDS. 48-205. 68-200 Fumble Returns-Yards. ..0-0.. .0-0 .0-0 Punt Returns-Yards.. .2-128. .2-130 Kickoff Returns-Yards Interception Returns-Yards. ... 1-3... ...1-0 Punts (Number-Avg)... 8-369 6-47.8 Fumbles-Lost.. ...2-1 .5-60 Penalties-Yards.. ..8-49.. Possession Time..... 28:35. 31:25 Third-Down Conversions.. ..1-10.. . 5-17 Fourth-Down Conversions 0-0.1-4 Red-Zone Scores-Chances. Sacks By: Number-Yards. 4-36



LB CHRIS PAUL JR. made a career-high 12 tackles, including one tackle for loss, against Mississippi State.

October 21, 2023 | Fayetteville, Ark.

Donald W. Reynolds Razorback Stadium | Time: 11 a.m. | Attendance: 71,505 TV: ESPN > Mark Jones (PBP), Louis Riddick (Analyst), Quint Kessenich (Sideline)

MISSISSIPPI STATE

RUSHING	Att.	Gain	Lost	Net	TD	Long	Avg.
Mike Wright	11	74	14	60	0	26	5.5
Jo'quavious Marks	17	46	4	42	0	9	2.5
Seth Davis	3	16	2	14	0	9	4.7
Lideatrick Griffin	2	6	0	6	0	5	3.0
Jeffery Pittman	2	2	0	2	0	2	1.0
Zavion Thomas	1	0	4	-4	0	0	-4.0
Totals:	36	144	24	120	0	26	3.3
PASSING	Comp.	Att.	Int	Yds	TDs	Long	Sack
Mike Wright	8	12	1	85	1	30	1
RECEIVING	No.	Yds	YAC	TD	Long		
Lideatrick Griffin	3	20	22	0	10		
Justin Robinson	2	40	2	0	30		
Zavion Thomas	2	23	19	0	12		
Jo'quavious Marks	1	2	4	1	2		
Totals:	8	85	47	1	30		
PUNTING	No.	Yds	Avg.	Long	120	ТВ	
Keelan Crimmins	6	226	37.7	43	2	0	
Andrew Osteen	2	69	34.5	35	1	0	
Totals:	8	295	36.9	43	3	0	
FIELD GOALS	Made	Att.	Long	Kicks			
Kyle Ferrie	0	1		x29			
ARKANSAS							
RUSHING	Att.	Gain	Lost	Net	TD	Long	Avg.
Rashod Dubinion	14	47	0	47	0	8	3.4
KJ Jefferson	16	74	36	38	0	13	2.4
AJ Green	4	13	0	13	0	6	3.2
Dominique Johnson	3	5	0	5	0	3	1.7
Totals:	37	139	36	103	0	13	2.8
PASSING	Comp.	Att.	Int	Yds	TDs	Long	Sack
KJ Jefferson	19	31	1	97	0	19	4
RECEIVING	No.	Yds	YAC	TD	Long		
Rashod Dubinion	5	11	18	0	8		
Andrew Armstrong	4	35	16	0	19		
Tyrone Broden	2	15	12	0	9		
Isaac TeSlaa	2	11	4	0	7		
Jaedon Wilson	2	7	9	0	4		
Isaiah Sategna	2	-7 10	1	0	0		
Ty Washington	1	19	2	0	19		
Dominique Johnson Totals:	1 19	6 97	2 64	0	6 19		
				_			
PUNTING Max Fletcher	No. 6	Yds 287	Avg. 47.8	Long 62	120 4	TB 0	
					•	ŭ	
FIELD GOALS	Made	Att.	Long	Kicks			
Cam Little	1	1	24	24			

GAME 9 ||| at Florida

NR/NR Arkansas (3-6, 1-5)	39
NR/RV Florida (5-4-3-3)	36

SCORING SUMMARY 1st 2nd 3rd 4th OT1 Final Arkansas 14 3 3 13 6 39 Florida 14 3 10 3 36 6 QTR. TEAM SCORING PLAY A.Green 8 yd pass from K.Jefferson (C.Little kick), 7-75, 02:54 J.Braxton 33 yd fumble return (C.Little kick), 00:12 ARK ARK E.Wilson III 19 yd pass from G.Mertz (T.Smack kick), 6-33, 02:49 FI A E.Wilson III 6 yd pass from G.Mertz (T.Smack kick), 4-42, 02:13 FI A 2nd ARK C.Little 37 yd FG, 8-64, 02:55 T.Smack 47 yd FG, 12-46, 04:10 FLA 3rd ARK C.Little 41 yd FG, 7-57, 02:15 R.Pearsall 32 yd pass from G.Mertz (J.Crawshaw rush failed), 1-32, 00:08 4th ARK C.Little 22 yd FG, 10-66, 03:36 T.Smack 34 yd FG, 12-59, 04:56 FLA ARK K.Jefferson 25 yd rush (C.Little kick), 10-84, 03:27 T.Etienne 26 yd rush (T.Smack kick), 3-72, 01:17 FLA C.Little 49 yd FG, 8-44, 02:18 ARK 0T1 FLA T.Smack 39 yd FG, 4-4 T.Broden 4 yd pass from K.Jefferson, 3-25 ARK

	ARKANSAS	FLORIDA
FIRST DOWNS	23	20
RUSHES-YARDS (NET)	47-226	28-112
PASSING YDS (NET)	255	282
Passes Comp-Att-Int	20-31-1	26-42-0
TOTAL OFFENSE PLAYS-YARDS	481	394
Fumble Returns-Yards	1-33	0-0
Punt Returns-Yards	2-17	2-56
Kickoff Returns-Yards	3-69	3-83
Interception Returns-Yards	0-0	1-(-1)
Punts (Number-Avg)	3-48.7	6-49.8
Fumbles-Lost	3-1	1-1
Penalties-Yards	6-45	7-55
Possession Time	29:46	30:14
Third-Down Conversions	8-18	8-17
Fourth-Down Conversions		
Red-Zone Scores-Chances	4-4	3-3
Sacks By: Number-Yards		



QB KJ JEFFERSON set the all-time school record for completions while matching the school record for touchdown passes in Arkansas' first-ever win at Florida.

November 4, 2023 | Gainesville, Fla.

Ben Hill Griffin Stadium | Time: 11 a.m. | Attendance: 89,782

TV: ESPN2 > Roy Philpott (PBP), Roddy Jones (Analyst), Taylor McGregor (Sideline)

ARKANSAS

ARKANSAS							
RUSHING	Att.	Gain	Lost	Net	TD	Long	Avg.
Raheim Sanders	18	103	0	103	0	19	5.7
KJ Jefferson	17	113	21	92	1	25	5.4
AJ Green	10	36	2	34	0	9	3.4
TEAM	2	0	3	-3	0	0	-1.5
Totals:	47	252	26	226	1	25	4.8
PASSING	Comp.	Att.	Int	Yds	TDs	Long	Sack
KJ Jefferson	20	31	1	255	2	48	5
RECEIVING	No.	Yds	YAC	TD	Long		
Isaac TeSlaa	4	31	30	0	18		
Andrew Armstrong	3	103	51	0	48		
Isaiah Sategna	3	22	10	0	14		
Tyrone Broden	3	15	8	1	10		
Ty Washington	2	37	34	0	25		
Jaedon Wilson	2	25	5	0	16		
Raheim Sanders	2	14	17	0	10		
AJ Green	1	8	5	1	8		
Totals:	20	255	160	2	48		
PUNTING	No.	Yds	Avg.	Long	120	TB	
Max Fletcher	3	146	48.7	53	0	1	
FIELD GOALS	Made	Att.	Long	Kicks			
Cam Little	Maue 4	A 11.	49		50,22,49		
Calli Little	4	J	47	31,41,1	JU,ZZ, 4 7		
FLORIDA							
RUSHING	Att.	Gain	Lost	Net	TD	Long	Avg.
Trevor Etienne	12	81	1	80	1	32	6.7
Montrell Johnson Jr.	12	39	4	35	0	10	2.9
Graham Mertz	4	5	8	-3	0	5	-0.8
Totals:	28	125	13	112	1	32	4.0
	20	.20					
PASSING	Comp.	Att.	Int	Yds	TDs	Long	Sack
Graham Mertz	26	42	0	282	3	41	3
RECEIVING	No.	Yds	YAC	TD	Long		
Eugene Wilson III	8	90	58	2	19		
Ricky Pearsall	5	55	22	1	32		
Arlis Boardingham	4	49	14	0	20		
Kahleil Jackson	3	23	16	0	9		
Montrell Johnson Jr.			24	0	14		
	3	17	24	U			
Trevor Etienne	3 2	17 43	52	0	41		
Trevor Etienne Hayden Hansen	_			_			
	2	43	52	0	41		
Hayden Hansen Totals:	2 1 26	43 5 282	52 5 191	0 0 3	41 5 41		
Hayden Hansen Totals: PUNTING	2 1 26	43 5 282 Yds	52 5 191 Avg.	0 0 3 Long	41 5 41 120	TB	
Hayden Hansen Totals:	2 1 26	43 5 282	52 5 191	0 0 3	41 5 41	TB	
Hayden Hansen Totals: PUNTING	2 1 26	43 5 282 Yds	52 5 191 Avg.	0 0 3 Long	41 5 41 120		
Hayden Hansen Totals: PUNTING Jeremy Crawshaw	2 1 26 No. 6	43 5 282 Yds 299	52 5 191 Avg. 49.8	0 0 3 Long 59	41 5 41 120 3		

GAME 10 ||| AUBURN

NR/NR Auburn (6-4, 3-4)	48
NR/NR Arkansas (3-7, 1-6)	10

SCORING SUMMARY 1st 2nd 4th Final Auburn 21 3 21 0 48 Arkansas 3 0 0 10 QTR. TEAM SCORING PLAY P.Thorne 12 yd rush (A.McPherson kick), 6-75, 02:23 AUB AUB K.Scott 74 yd punt return (A.McPherson kick), 01:49 AUB R.Fairweather 11 yd pass from P.Thorne (A.McPherson kick), 6-56, 02:37 ARK C.Little 39 yd FG, 4-2, 01:36 2nd AUB A.McPherson 39 yd FG, 13-73, 05:40 A.McPherson 31 yd FG, 3-11, 00:21 AUB 3rd AUB J.Johnson 14 yd pass from P.Thorne (A.McPherson kick), 9-67, 03:59 R.Fairweather 11 yd pass from P.Thorne (A.McPherson kick), 1-11, 00:04 AUB AUB B.Battie 7 yd rush (A.McPherson kick), 8-65, 05:13 48-3 4th ARK I.TeSlaa 11 yd pass from J.Criswell (C.Little kick), 3-75, 00:39

	AUBURN	ARKANSAS
FIRST DOWNS	32	10
RUSHES-YARDS (NET)	354	120
PASSING YDS (NET)	163	135
Passes Comp-Att-Int	12-21-2	12-20-0
TOTAL OFFENSE PLAYS-YARDS		
Fumble Returns-Yards		
Punt Returns-Yards	3-83	0-0
Kickoff Returns-Yards	1-18	2-28
Interception Returns-Yards	0-0	2-42
Punts (Number-Ava)	2-38.0	8-43.9
Fumbles-Lost	0-0	2-2
Penalties-Yards	2-10	4-35
Possession Time	38:15	21:45
Third-Down Conversions	7-12	1-12
Fourth-Down Conversions	1-2	1-1
Red-Zone Scores-Chances	7-7	2-3
Sacks By: Number-Yards	5-28	1-5



DB DWIGHT McGLOTHERN picked off his team-best third pass of the season in the first quarter to set up an Arkansas field goal. McGlothern has seven interceptions a Razorback.

November 11, 2023 | Fayetteville, Ark.

Donald W. Reynolds Razorback Stadium | Time: 3 p.m. | Attendance: 72,033 TV: SECN > Dave Neal (PBP), Derek Mason (Analyst), Alex Chappell (Sideline)

AUBURN							
RUSHING	Att.	Gain	Lost	Net	TD	Long	Avg.
Jarquez Hunter	16	109	0	109	0	19	6.8
Payton Thorne	12	93	5	88	1	20	7.3
Damari Alston	12	64	0	64	0	9	5.3
Brian Battie	7	42	0	42	1	11	6.0
Robby Ashford	2	32	0	32	0	21	16.0
Jeremiah Cobb	6	24	5	19	0	15	3.2
Totals:	55	364	10	354	2	21	6.4
PASSING	Comp.	Att.	Int	Yds	TDs	Long	Sack
Payton Thorne	12	20	1	163	3	45	1
Robby Ashford	0	1	1	0	0	0	0
Totals:	12	21	2	163	3	45	1
RECEIVING	No.	Yds	YAC	TD	Long		
Ja'Varrius Johnson	3	53	33	1	27		
Rivaldo Fairweather	3	28	17	2	11		
Jay Fair	2	16	23	0	17		
	2	14	23 10	0	11		
Jarquez Hunter				-			
Caleb Burton	1	45	30	0	45		
Tyler Fromm	1	7	9	0	7		
Totals:	12	163	122	3	45		
PUNTING	No.	Yds	Avg.	Long	120	ТВ	
Oscar Chapman	2	76	38.0	44	2	0	
FIELD GOALS	Made	Att.	Long	Kicks			
Alex McPherson	2	2	39	39,31			
AICK MCI HCI 30H	_	_	37	37,01			
ARKANSAS							
ARKANSAS RUSHING	Att.	Gain	Lost	Net	TD	Long	Avg.
	Att. 6	Gain 73	Lost	Net 64	TD 0	Long 60	Avg. 10.7
RUSHING						•	-
RUSHING Jacolby Criswell	6	73	9	64	0	60	10.7
RUSHING Jacolby Criswell KJ Jefferson	6 15	73 70	9 20	64 50	0	60 13	10.7 3.3
RUSHING Jacolby Criswell KJ Jefferson AJ Green	6 15 2	73 70 3	9 20 0	64 50 3	0 0 0	60 13 2	10.7 3.3 1.5
RUSHING Jacolby Criswell KJ Jefferson AJ Green Rashod Dubinion	6 15 2	73 70 3 3	9 20 0 0	64 50 3 3	0 0 0 0	60 13 2 3	10.7 3.3 1.5 3.0
RUSHING Jacolby Criswell KJ Jefferson AJ Green Rashod Dubinion Raheim Sanders	6 15 2 1 8	73 70 3 3	9 20 0 0	64 50 3 3 0	0 0 0 0	60 13 2 3 3	10.7 3.3 1.5 3.0 0.0
RUSHING Jacolby Criswell KJ Jefferson AJ Green Rashod Dubinion Raheim Sanders Totals:	6 15 2 1 8 32	73 70 3 3 11 160	9 20 0 0 11 40	64 50 3 3 0 120	0 0 0 0 0	60 13 2 3 3 60	10.7 3.3 1.5 3.0 0.0 3.8
RUSHING Jacolby Criswell KJ Jefferson AJ Green Rashod Dubinion Raheim Sanders Totals: PASSING	6 15 2 1 8 32	73 70 3 3 11 160 Att.	9 20 0 0 11 40	64 50 3 3 0 120	0 0 0 0 0 0	60 13 2 3 3 60	10.7 3.3 1.5 3.0 0.0 3.8
RUSHING Jacolby Criswell KJ Jefferson AJ Green Rashod Dubinion Raheim Sanders Totals: PASSING KJ Jefferson	6 15 2 1 8 32 Comp.	73 70 3 3 11 160 Att.	9 20 0 0 11 40 Int	64 50 3 3 0 120 Yds 116	0 0 0 0 0 0 TDs	60 13 2 3 3 60 Long 35	10.7 3.3 1.5 3.0 0.0 3.8 Sack
RUSHING Jacolby Criswell KJ Jefferson AJ Green Rashod Dubinion Raheim Sanders Totals: PASSING KJ Jefferson Jacolby Criswell	6 15 2 1 8 32 Comp. 10 2	73 70 3 3 11 160 Att. 16 4	9 20 0 0 11 40 Int 0	64 50 3 3 0 120 Yds 116 19	0 0 0 0 0 0 TDs	60 13 2 3 3 60 Long 35	10.7 3.3 1.5 3.0 0.0 3.8 Sack 4
RUSHING Jacolby Criswell KJ Jefferson AJ Green Rashod Dubinion Raheim Sanders Totals: PASSING KJ Jefferson Jacolby Criswell Totals:	6 15 2 1 8 32 Comp. 10 2 12	73 70 3 3 11 160 Att. 16 4 20	9 20 0 0 11 40 Int 0 0	64 50 3 3 0 120 Yds 116 19 135	0 0 0 0 0 0 TDs 0	60 13 2 3 3 60 Long 35	10.7 3.3 1.5 3.0 0.0 3.8 Sack 4
RUSHING Jacolby Criswell KJ Jefferson AJ Green Rashod Dubinion Raheim Sanders Totals: PASSING KJ Jefferson Jacolby Criswell Totals: RECEIVING	6 15 2 1 8 32 Comp. 10 2 12	73 70 3 3 11 160 Att. 16 4 20 Yds 32	9 20 0 0 11 40 Int 0 0 0 7 YAC	64 50 3 3 0 120 Yds 116 19 135	0 0 0 0 0 0 TDs 0 1 1	60 13 2 3 3 60 Long 35	10.7 3.3 1.5 3.0 0.0 3.8 Sack 4
RUSHING Jacolby Criswell KJ Jefferson AJ Green Rashod Dubinion Raheim Sanders Totals: PASSING KJ Jefferson Jacolby Criswell Totals: RECEIVING Isaac TeSlaa Andrew Armstrong	6 15 2 1 8 32 Comp. 10 2 12 No. 3	73 70 3 3 11 160 Att. 16 4 20 Yds 32 34	9 20 0 0 11 40 Int 0 0	64 50 3 3 0 120 Yds 116 19 135 TD	0 0 0 0 0 0 TDs 0 1 1 1	60 13 2 3 3 60 Long 35	10.7 3.3 1.5 3.0 0.0 3.8 Sack 4
RUSHING Jacolby Criswell KJ Jefferson AJ Green Rashod Dubinion Raheim Sanders Totals: PASSING KJ Jefferson Jacolby Criswell Totals: RECEIVING Isaac TeSlaa Andrew Armstrong Nathan Bax	6 15 2 1 8 32 Comp. 10 2 12 No. 3 2	73 70 3 3 11 160 Att. 16 4 20 Yds 32 34 15	9 20 0 0 11 40 Int 0 0 0 YAC 9 14	64 50 3 3 0 120 Yds 116 19 135 TD	0 0 0 0 0 0 TDs 0 1 1 1 Long 12 31 10	60 13 2 3 3 60 Long 35	10.7 3.3 1.5 3.0 0.0 3.8 Sack 4
RUSHING Jacolby Criswell KJ Jefferson AJ Green Rashod Dubinion Raheim Sanders Totals: PASSING KJ Jefferson Jacolby Criswell Totals: RECEIVING Isaac TeSlaa Andrew Armstrong Nathan Bax Isaiah Sategna	6 15 2 1 8 32 Comp. 10 2 12 No. 3 2 2	73 70 3 3 11 160 Att. 16 4 20 Yds 32 34 15 35	9 20 0 0 11 40 Int 0 0 0 7	64 50 3 3 0 120 Yds 116 19 135 TD 1 0	0 0 0 0 0 0 TDs 0 1 1 1 Long 12 31 10 35	60 13 2 3 3 60 Long 35	10.7 3.3 1.5 3.0 0.0 3.8 Sack 4
RUSHING Jacolby Criswell KJ Jefferson AJ Green Rashod Dubinion Raheim Sanders Totals: PASSING KJ Jefferson Jacolby Criswell Totals: RECEIVING Isaac TeSlaa Andrew Armstrong Nathan Bax Isaiah Sategna Francis Sherman	6 15 2 1 8 32 Comp. 10 2 12 No. 3 2 2 1	73 70 3 3 11 160 Att. 16 4 20 Yds 32 34 15 35 8	9 20 0 0 11 40 Int 0 0 0 7	64 50 3 3 0 120 Yds 116 19 135 TD 1 0 0	0 0 0 0 0 0 TDs 0 1 1 1 Long 12 31 10 35 8	60 13 2 3 3 60 Long 35	10.7 3.3 1.5 3.0 0.0 3.8 Sack 4
RUSHING Jacolby Criswell KJ Jefferson AJ Green Rashod Dubinion Raheim Sanders Totals: PASSING KJ Jefferson Jacolby Criswell Totals: RECEIVING Isaac TeSlaa Andrew Armstrong Nathan Bax Isaiah Sategna Francis Sherman Tyrone Broden	6 15 2 1 8 32 Comp. 10 2 12 No. 3 2 2 1 1 1	73 70 3 3 11 160 Att. 16 4 20 Yds 32 34 15 35 8 6	9 20 0 0 11 40 Int 0 0 0 7 7	64 50 3 3 0 120 Yds 116 19 135 TD 1 0 0	0 0 0 0 0 0 TDs 0 1 1 1 Long 12 31 10 35 8 6	60 13 2 3 3 60 Long 35	10.7 3.3 1.5 3.0 0.0 3.8 Sack 4
RUSHING Jacolby Criswell KJ Jefferson AJ Green Rashod Dubinion Raheim Sanders Totals: PASSING KJ Jefferson Jacolby Criswell Totals: RECEIVING Isaac TeSlaa Andrew Armstrong Nathan Bax Isaiah Sategna Francis Sherman Tyrone Broden Raheim Sanders	6 15 2 1 8 32 Comp. 10 2 12 No. 3 2 2 1 1 1	73 70 3 3 11 160 Att. 16 4 20 Yds 32 34 15 35 8 6 3	9 20 0 0 11 40 Int 0 0 0 7 7 0	64 50 3 3 0 120 Yds 116 19 135 TD 1 0 0 0	0 0 0 0 0 0 TDs 0 1 1 1 Long 12 31 10 35 8 6 3	60 13 2 3 3 60 Long 35	10.7 3.3 1.5 3.0 0.0 3.8 Sack 4
RUSHING Jacolby Criswell KJ Jefferson AJ Green Rashod Dubinion Raheim Sanders Totals: PASSING KJ Jefferson Jacolby Criswell Totals: RECEIVING Isaac TeSlaa Andrew Armstrong Nathan Bax Isaiah Sategna Francis Sherman Tyrone Broden	6 15 2 1 8 32 Comp. 10 2 12 No. 3 2 2 1 1 1	73 70 3 3 11 160 Att. 16 4 20 Yds 32 34 15 35 8 6	9 20 0 0 11 40 Int 0 0 0 7 7	64 50 3 3 0 120 Yds 116 19 135 TD 1 0 0	0 0 0 0 0 0 TDs 0 1 1 1 Long 12 31 10 35 8 6	60 13 2 3 3 60 Long 35	10.7 3.3 1.5 3.0 0.0 3.8 Sack 4
RUSHING Jacolby Criswell KJ Jefferson AJ Green Rashod Dubinion Raheim Sanders Totals: PASSING KJ Jefferson Jacolby Criswell Totals: RECEIVING Isaac TeSlaa Andrew Armstrong Nathan Bax Isaiah Sategna Francis Sherman Tyrone Broden Raheim Sanders Rashod Dubinion Totals:	6 15 2 1 8 32 Comp. 10 2 12 No. 3 2 2 1 1 1 1 1 1 12	73 70 3 3 11 160 Att. 16 4 20 Yds 32 34 15 35 8 6 3 2 135	9 20 0 0 11 40 Int 0 0 0 YAC 9 14 9 7 0 1 10 7	64 50 3 3 0 120 Yds 116 19 135 TD 0 0 0 0 0	0 0 0 0 0 0 TDs 0 1 1 1 Long 12 31 10 35 8 6 3 2 35	60 13 2 3 3 60 Long 35 11 35	10.7 3.3 1.5 3.0 0.0 3.8 Sack 4
RUSHING Jacolby Criswell KJ Jefferson AJ Green Rashod Dubinion Raheim Sanders Totals: PASSING KJ Jefferson Jacolby Criswell Totals: RECEIVING Isaac TeSlaa Andrew Armstrong Nathan Bax Isaiah Sategna Francis Sherman Tyrone Broden Raheim Sanders Rashod Dubinion Totals:	6 15 2 1 8 32 Comp. 10 2 12 No. 3 2 2 1 1 1 1 1 1 1 1 1 1 No.	73 70 3 3 11 160 Att. 16 4 20 Yds 32 34 15 35 8 6 3 2 135	9 20 0 0 11 40 Int 0 0 0 YAC 9 14 9 7 0 1 10 7 57	64 50 3 3 0 120 Yds 116 19 135 TD 0 0 0 0 0	0 0 0 0 0 0 TDs 0 1 1 1 Long 12 31 10 35 8 6 3 2 35	60 13 2 3 3 60 Long 35 11 35	10.7 3.3 1.5 3.0 0.0 3.8 Sack 4
RUSHING Jacolby Criswell KJ Jefferson AJ Green Rashod Dubinion Raheim Sanders Totals: PASSING KJ Jefferson Jacolby Criswell Totals: RECEIVING Isaac TeSlaa Andrew Armstrong Nathan Bax Isaiah Sategna Francis Sherman Tyrone Broden Raheim Sanders Rashod Dubinion Totals:	6 15 2 1 8 32 Comp. 10 2 12 No. 3 2 2 1 1 1 1 1 1 12	73 70 3 3 11 160 Att. 16 4 20 Yds 32 34 15 35 8 6 3 2 135	9 20 0 0 11 40 Int 0 0 0 YAC 9 14 9 7 0 1 10 7	64 50 3 3 0 120 Yds 116 19 135 TD 0 0 0 0 0	0 0 0 0 0 0 TDs 0 1 1 1 Long 12 31 10 35 8 6 3 2 35	60 13 2 3 3 60 Long 35 11 35	10.7 3.3 1.5 3.0 0.0 3.8 Sack 4
RUSHING Jacolby Criswell KJ Jefferson AJ Green Rashod Dubinion Raheim Sanders Totals: PASSING KJ Jefferson Jacolby Criswell Totals: RECEIVING Isaac TeSlaa Andrew Armstrong Nathan Bax Isaiah Sategna Francis Sherman Tyrone Broden Raheim Sanders Rashod Dubinion Totals:	6 15 2 1 8 32 Comp. 10 2 12 No. 3 2 2 1 1 1 1 1 1 1 1 1 1 No.	73 70 3 3 11 160 Att. 16 4 20 Yds 32 34 15 35 8 6 3 2 135	9 20 0 0 11 40 Int 0 0 0 YAC 9 14 9 7 0 1 10 7 57	64 50 3 3 0 120 Yds 116 19 135 TD 0 0 0 0 0	0 0 0 0 0 0 TDs 0 1 1 1 Long 12 31 10 35 8 6 3 2 35	60 13 2 3 3 60 Long 35 11 35	10.7 3.3 1.5 3.0 0.0 3.8 Sack 4

GAME 11 ||| FLORIDA INTERNATIONAL

NR/NR FIU (4-7, 1-6)	20
NR/NR Arkansas (4-7, 1-6)	14

SCORING SUMMARY 1st 4th Final 13 0 0 20 Arkansas 24 44 6 QTR. TEAM SCORING PLAY ARK J.Wilson 10 yd pass from K.Jefferson (C.Little kick), 5-32, 01:20 FIU K.Jenkins 1 yd rush (C.Gabriel kick), 3-75, 01:40 D.Patterson 12 yd pass from K.Jenkins (C.Gabriel kick missed), 9-75, 04:36 2nd ARK T.Broden 4 yd pass from K.Jefferson (C.Little kick), 12-75, 04:17 ARK A.Walcott 33 yd interception return (C.Little kick), 01:05 13-21 C.Little 31 yd FG, 10-66, 03:35 13-24 ARK ARK D.Johnson 31 yd rush (C.Little kick), 5-65, 01:39 13-31 K.Mitchell 12 yd pass from K.Jenkins (L.Matias kick), 7-80, 02:42 3rd FIU ARK I.Sategna 32 yd pass from K.Jefferson (C.Little kick), 6-66, 02:08 4th ARK C.Little 39 yd FG, 7-25, 02:36 ARK C.Little 41 yd FG, 6-17, 03:13

	FIU	ARKANSAS
FIRST DOWNS	14	24
RUSHES-YARDS (NET)	23-76	54-323
PASSING YDS (NET)	265	187
Passes Comp-Att-Int	21-36-2	16-29-0
TOTAL OFFENSE PLAYS-YARDS		
Fumble Returns-Yards	0-0	0-0
Punt Returns-Yards	0-0	2-0
Kickoff Returns-Yards	0-0	4-100
Interception Returns-Yards	0-0	2-32
Punts (Number-Avg)	7-39.6	3-42.7
Fumbles-Lost	0-0	0-(
Penalties-Yards		
Possession Time	26:08	33:52
Third-Down Conversions	3-13	6-15
Fourth-Down Conversions	0-1	1-
Red-Zone Scores-ChancesSacks By: Number-Yards	3-4	3-4



QB KJ JEFFERSON broke a pair of school records in the win, setting the all-time mark for passing TDs with three touchdowns to push his career total to 67 and passing yards with 187 to reach 7,909 yards for his career.

November 18, 2023 | Fayetteville, Ark.

Donald W. Reynolds Razorback Stadium | Time: 6:30 p.m. | Attendance: 61,442 TV: ESPNU > Brian Custer (PBP), Rod Gilmore (Analyst), Lauren Sisler (Sideline)

FI ORIDA I	TIANIAI

FLORIDA INTE							
RUSHING	Att.	Gain	Lost	Net	TD	Long	Avg.
Kejon Owens	6	66	7	59	0	46	9.8
Shomari Lawrence	6	25	1	24	0	15	4.0
Jalen Bracey	2	7	0	7	0	5	3.5
Dean Patterson	1	1	0	1	0	1	1.0
Antonio Patterson	1	0	0	0	0	0	0.0
Keyone Jenkins	7	7	22	-15	1	4	-2.1
Totals:	23	106	30	76	1	46	3.3
1010101							0.0
PASSING	Comp.	Att.	Int	Yds	TDs	Long	Sack
Keyone Jenkins	21	36	2	265	2	80	3
,			_		_		-
RECEIVING	No.	Yds	YAC	TD	Long		
Kris Mitchell	6	157	72	1	80		
Rocky Beers	4	36	12	0	19		
Kejon Owens	4	17	23	0	9		
Dean Patterson	3	41	4	1	15		
Josiah Miamen	1	6	5	0	6		
Jalen Bracey	1	5	1	0	5		
Shomari Lawrence	1	3		-	3		
	-		6	0			
Eric Rivers	1	0	5	0	0		
Totals:	21	265	128	2	80		
DUNTING	N -	V.1.			120		
PUNTING	No.	Yds	Avg.	Long	120	TB	
Daton Montiel	7	277	39.6	48	0	1	
FIELD COALC	Mada			Viale.			
FIELD GOALS	Made	Att.	Long	Kicks			
Chase Gabriel	0	1	-	x35			
ABKANGAG							
ARKANSAS							
RUSHING	Att.	Gain	Lost	Net	TD	Long	Avg.
Isaiah Augustave	14	101	0	101	0	25	7.2
KJ Jefferson	15	98	8	90	0	26	6.0
			-		-		
Dominique Johnson	6	62	0	62	1	31	10.3
Dominique Johnson Isaiah Sategna	1	62 28	0	62 28	1 0	31 28	10.3 28.0
Dominique Johnson Isaiah Sategna AJ Green	1 9	62 28 29	0 0 6	62 28 23	1 0 0	31 28 9	10.3 28.0 2.6
Dominique Johnson Isaiah Sategna AJ Green Raheim Sanders	1 9 2	62 28 29	0 0 6 0	62 28 23 15	1 0 0 0	31 28 9 15	10.3 28.0 2.6 7.5
Dominique Johnson Isaiah Sategna AJ Green Raheim Sanders Jaedon Wilson	1 9 2 1	62 28 29 15 4	0 0 6 0	62 28 23 15 4	1 0 0 0	31 28 9 15 4	10.3 28.0 2.6 7.5 4.0
Dominique Johnson Isaiah Sategna AJ Green Raheim Sanders Jaedon Wilson Andrew Armstrong	1 9 2	62 28 29 15 4 3	0 0 6 0	62 28 23 15 4 3	1 0 0 0	31 28 9 15 4 3	10.3 28.0 2.6 7.5
Dominique Johnson Isaiah Sategna AJ Green Raheim Sanders Jaedon Wilson Andrew Armstrong Jacolby Criswell	1 9 2 1 1	62 28 29 15 4 3	0 0 6 0	62 28 23 15 4	1 0 0 0	31 28 9 15 4 3	10.3 28.0 2.6 7.5 4.0
Dominique Johnson Isaiah Sategna AJ Green Raheim Sanders Jaedon Wilson Andrew Armstrong	1 9 2 1	62 28 29 15 4 3	0 0 6 0 0	62 28 23 15 4 3	1 0 0 0 0	31 28 9 15 4 3	10.3 28.0 2.6 7.5 4.0 3.0
Dominique Johnson Isaiah Sategna AJ Green Raheim Sanders Jaedon Wilson Andrew Armstrong Jacolby Criswell	1 9 2 1 1	62 28 29 15 4 3	0 0 6 0 0	62 28 23 15 4 3	1 0 0 0 0 0	31 28 9 15 4 3	10.3 28.0 2.6 7.5 4.0 3.0 3.0
Dominique Johnson Isaiah Sategna AJ Green Raheim Sanders Jaedon Wilson Andrew Armstrong Jacolby Criswell Rashod Dubinion	1 9 2 1 1 1 2	62 28 29 15 4 3 3	0 0 6 0 0 0	62 28 23 15 4 3 3	1 0 0 0 0 0 0	31 28 9 15 4 3 3	10.3 28.0 2.6 7.5 4.0 3.0 3.0
Dominique Johnson Isaiah Sategna AJ Green Raheim Sanders Jaedon Wilson Andrew Armstrong Jacolby Criswell Rashod Dubinion TEAM Totals:	1 9 2 1 1 1 2 2 54	62 28 29 15 4 3 3 0	0 0 6 0 0 0 0 0 6 3 23	62 28 23 15 4 3 -3 -3 323	1 0 0 0 0 0 0 0 0	31 28 9 15 4 3 3 3 0	10.3 28.0 2.6 7.5 4.0 3.0 3.0 -1.5 -1.5 6.0
Dominique Johnson Isaiah Sategna AJ Green Raheim Sanders Jaedon Wilson Andrew Armstrong Jacolby Criswell Rashod Dubinion TEAM	1 9 2 1 1 1 2 2	62 28 29 15 4 3 3 0	0 0 6 0 0 0 0 0 6 3	62 28 23 15 4 3 3 -3 -3	1 0 0 0 0 0 0 0	31 28 9 15 4 3 3 0	10.3 28.0 2.6 7.5 4.0 3.0 3.0 -1.5
Dominique Johnson Isaiah Sategna AJ Green Raheim Sanders Jaedon Wilson Andrew Armstrong Jacolby Criswell Rashod Dubinion TEAM Totals:	1 9 2 1 1 1 2 2 54	62 28 29 15 4 3 3 0	0 0 6 0 0 0 0 0 6 3 23	62 28 23 15 4 3 -3 -3 323	1 0 0 0 0 0 0 0 0	31 28 9 15 4 3 3 3 0	10.3 28.0 2.6 7.5 4.0 3.0 3.0 -1.5 -1.5 6.0
Dominique Johnson Isaiah Sategna AJ Green Raheim Sanders Jaedon Wilson Andrew Armstrong Jacolby Criswell Rashod Dubinion TEAM Totals:	1 9 2 1 1 1 1 2 2 54 Comp.	62 28 29 15 4 3 3 3 0 346	0 0 6 0 0 0 0 6 3 23	62 28 23 15 4 3 3 -3 -3 323	1 0 0 0 0 0 0 0 0 0	31 28 9 15 4 3 3 0 31	10.3 28.0 2.6 7.5 4.0 3.0 3.0 -1.5 -1.5 6.0
Dominique Johnson Isaiah Sategna AJ Green Raheim Sanders Jaedon Wilson Andrew Armstrong Jacolby Criswell Rashod Dubinion TEAM Totals:	1 9 2 1 1 1 2 2 5 4 Comp. 15	62 28 29 15 4 3 3 0 346 Att. 28	0 0 6 0 0 0 0 6 3 23	62 28 23 15 4 3 3 -3 -3 323 Yds	1 0 0 0 0 0 0 0 0 0 0 1 TDs	31 28 9 15 4 3 3 0 31 Long	10.3 28.0 2.6 7.5 4.0 3.0 -1.5 -1.5 6.0 Sack
Dominique Johnson Isaiah Sategna AJ Green Raheim Sanders Jaedon Wilson Andrew Armstrong Jacolby Criswell Rashod Dubinion TEAM Totals: PASSING KJ Jefferson Jacolby Criswell	1 9 2 1 1 1 2 2 5 4 Comp. 15 1	62 28 29 15 4 3 3 0 346 Att. 28	0 0 6 0 0 0 0 6 3 23 Int	62 28 23 15 4 3 -3 -3 323 Yds 187 0	1 0 0 0 0 0 0 0 0 0 1 TDs	31 28 9 15 4 3 3 3 0 31 Long	10.3 28.0 2.6 7.5 4.0 3.0 -1.5 -1.5 6.0 Sack
Dominique Johnson Isaiah Sategna AJ Green Raheim Sanders Jaedon Wilson Andrew Armstrong Jacolby Criswell Rashod Dubinion TEAM Totals: PASSING KJ Jefferson Jacolby Criswell	1 9 2 1 1 1 2 2 5 4 Comp. 15 1	62 28 29 15 4 3 3 0 346 Att. 28	0 0 6 0 0 0 0 6 3 23 Int	62 28 23 15 4 3 -3 -3 323 Yds 187 0	1 0 0 0 0 0 0 0 0 0 1 TDs	31 28 9 15 4 3 3 3 0 31 Long	10.3 28.0 2.6 7.5 4.0 3.0 -1.5 -1.5 6.0 Sack
Dominique Johnson Isaiah Sategna AJ Green Raheim Sanders Jaedon Wilson Andrew Armstrong Jacolby Criswell Rashod Dubinion TEAM Totals: PASSING KJ Jefferson Jacolby Criswell Totals:	1 9 2 1 1 1 2 2 5 4 Comp. 15 1 16	62 28 29 15 4 3 3 0 346 Att. 28 1 29	0 0 6 0 0 0 0 6 3 23 Int 0 0	62 28 23 15 4 3 3 -3 -3 323 Yds 187 0 187	1 0 0 0 0 0 0 0 0 0 1 TDs	31 28 9 15 4 3 3 3 0 31 Long	10.3 28.0 2.6 7.5 4.0 3.0 -1.5 -1.5 6.0 Sack
Dominique Johnson Isaiah Sategna AJ Green Raheim Sanders Jaedon Wilson Andrew Armstrong Jacolby Criswell Rashod Dubinion TEAM Totals: PASSING KJ Jefferson Jacolby Criswell Totals:	1 9 2 1 1 1 2 2 5 4 Comp. 15 1 16 No.	62 28 29 15 4 3 3 0 346 Att. 28 1 29	0 0 6 0 0 0 0 6 3 23 Int 0 0	62 28 23 15 4 3 3 -3 -3 323 Yds 187 0 187	1 0 0 0 0 0 0 0 0 0 1 1 TDs 3 0 3	31 28 9 15 4 3 3 3 0 31 Long	10.3 28.0 2.6 7.5 4.0 3.0 -1.5 -1.5 6.0 Sack
Dominique Johnson Isaiah Sategna AJ Green Raheim Sanders Jaedon Wilson Andrew Armstrong Jacolby Criswell Rashod Dubinion TEAM Totals: PASSING KJ Jefferson Jacolby Criswell Totals: RECEIVING Andrew Armstrong	1 9 2 1 1 1 2 2 5 4 Comp. 15 1 16 No. 4	62 28 29 15 4 3 3 0 346 Att. 28 1 29 Yds	0 0 0 6 0 0 0 0 6 3 23 Int 0 0 0	62 28 23 15 4 3 3 -3 -3 323 Yds 187 0 187 TD	1 0 0 0 0 0 0 0 0 1 TDs 3 0 3	31 28 9 15 4 3 3 3 0 31 Long	10.3 28.0 2.6 7.5 4.0 3.0 -1.5 -1.5 6.0 Sack
Dominique Johnson Isaiah Sategna AJ Green Raheim Sanders Jaedon Wilson Andrew Armstrong Jacolby Criswell Rashod Dubinion TEAM Totals: PASSING KJ Jefferson Jacolby Criswell Totals: RECEIVING Andrew Armstrong Isaac TeSlaa	1 9 2 1 1 1 2 2 5 4 Comp. 15 1 16 No. 4 4	62 28 29 15 4 3 3 0 346 Att. 28 1 29 Yds 67 37	0 0 6 0 0 0 0 6 3 23 Int 0 0 0 7	62 28 23 15 4 3 3 -3 -3 323 Yds 187 0 187	1 0 0 0 0 0 0 0 0 1 TDs 3 0 3 Long 27	31 28 9 15 4 3 3 3 0 31 Long	10.3 28.0 2.6 7.5 4.0 3.0 -1.5 -1.5 6.0 Sack
Dominique Johnson Isaiah Sategna AJ Green Raheim Sanders Jaedon Wilson Andrew Armstrong Jacolby Criswell Rashod Dubinion TEAM Totals: PASSING KJ Jefferson Jacolby Criswell Totals: RECEIVING Andrew Armstrong Isaac TeSlaa Jaedon Wilson	1 9 2 1 1 1 2 2 5 4 Comp. 15 1 16 No. 4 4 3	62 28 29 15 4 3 3 0 346 Att. 28 1 29 Yds 67 37	0 0 0 6 0 0 0 0 6 3 23 Int 0 0 0 7	62 28 23 15 4 3 3 -3 -3 323 Yds 187 0 187 TD 0	1 0 0 0 0 0 0 0 0 0 1 TDs 3 0 3 Long 27 13 15	31 28 9 15 4 3 3 3 0 31 Long	10.3 28.0 2.6 7.5 4.0 3.0 -1.5 -1.5 6.0 Sack
Dominique Johnson Isaiah Sategna AJ Green Raheim Sanders Jaedon Wilson Andrew Armstrong Jacolby Criswell Rashod Dubinion TEAM Totals: PASSING KJ Jefferson Jacolby Criswell Totals: RECEIVING Andrew Armstrong Isaac TeSlaa Jaedon Wilson Isaiah Sategna	1 9 2 1 1 1 2 2 5 4 Comp. 15 1 16 No. 4 4 3 2 2	62 28 29 15 4 3 3 0 346 Att. 28 1 29 Yds 67 37 31 37	0 0 0 6 0 0 0 0 6 3 23 Int 0 0 0 YAC	62 28 23 15 4 3 3 -3 -3 323 Yds 187 0 187 TD 0	1 0 0 0 0 0 0 0 0 1 TDs 3 0 3 Long 27 13 15 32	31 28 9 15 4 3 3 3 0 31 Long	10.3 28.0 2.6 7.5 4.0 3.0 -1.5 -1.5 6.0 Sack
Dominique Johnson Isaiah Sategna AJ Green Raheim Sanders Jaedon Wilson Andrew Armstrong Jacolby Criswell Rashod Dubinion TEAM Totals: PASSING KJ Jefferson Jacolby Criswell Totals: RECEIVING Andrew Armstrong Isaac TeSlaa Jaedon Wilson Isaiah Sategna Tyrone Broden	1 9 2 1 1 1 2 2 5 4 Comp. 15 1 16 No. 4 4 3 2 2 2	62 28 29 15 4 3 3 0 346 Att. 28 1 29 Yds 67 37 31 37 4	0 0 0 6 0 0 0 0 6 3 23 Int 0 0 0 0 7	62 28 23 15 4 3 3 -3 -3 323 Yds 187 0 187 TD 0 0	1 0 0 0 0 0 0 0 0 1 TDs 3 0 3 Long 27 13 15 32 4	31 28 9 15 4 3 3 3 0 31 Long	10.3 28.0 2.6 7.5 4.0 3.0 -1.5 -1.5 6.0 Sack
Dominique Johnson Isaiah Sategna AJ Green Raheim Sanders Jaedon Wilson Andrew Armstrong Jacolby Criswell Rashod Dubinion TEAM Totals: PASSING KJ Jefferson Jacolby Criswell Totals: RECEIVING Andrew Armstrong Isaac TeSlaa Jaedon Wilson Isaiah Sategna Tyrone Broden Nathan Bax	1 9 2 1 1 1 2 2 5 4 Comp. 15 1 16 No. 4 4 3 2 2 1	62 28 29 15 4 3 3 0 346 Att. 28 1 29 Yds 67 37 31 37 4 11	0 0 0 6 0 0 0 0 6 3 23 Int 0 0 0 0 7 4 4 5 5 7 8 8 8 8 8 8 8 8 8 8 8 8 8 8 8 8 8	62 28 23 15 4 3 3 -3 -3 323 Yds 187 0 187 TD 0 0 1 1	1 0 0 0 0 0 0 0 0 1 TDs 3 0 3 Long 27 13 15 32 4 11	31 28 9 15 4 3 3 3 0 31 Long	10.3 28.0 2.6 7.5 4.0 3.0 -1.5 -1.5 6.0 Sack
Dominique Johnson Isaiah Sategna AJ Green Raheim Sanders Jaedon Wilson Andrew Armstrong Jacolby Criswell Rashod Dubinion TEAM Totals: PASSING KJ Jefferson Jacolby Criswell Totals: RECEIVING Andrew Armstrong Isaac TeSlaa Jaedon Wilson Isaiah Sategna Tyrone Broden Nathan Bax	1 9 2 1 1 1 2 2 5 4 Comp. 15 1 16 No. 4 4 3 2 2 1	62 28 29 15 4 3 3 0 346 Att. 28 1 29 Yds 67 37 31 37 4 11	0 0 0 6 0 0 0 0 6 3 23 Int 0 0 0 0 7 4 4 5 5 7 8 8 8 8 8 8 8 8 8 8 8 8 8 8 8 8 8	62 28 23 15 4 3 3 -3 -3 323 Yds 187 0 187 TD 0 0 1 1	1 0 0 0 0 0 0 0 0 1 TDs 3 0 3 Long 27 13 15 32 4 11	31 28 9 15 4 3 3 3 0 31 Long	10.3 28.0 2.6 7.5 4.0 3.0 -1.5 -1.5 6.0 Sack
Dominique Johnson Isaiah Sategna AJ Green Raheim Sanders Jaedon Wilson Andrew Armstrong Jacolby Criswell Rashod Dubinion TEAM Totals: PASSING KJ Jefferson Jacolby Criswell Totals: RECEIVING Andrew Armstrong Isaac TeSlaa Jaedon Wilson Isaiah Sategna Tyrone Broden Nathan Bax Totals:	1 9 2 1 1 1 2 2 5 4 Comp. 15 1 16 No. 4 4 3 2 2 1 1 16	62 28 29 15 4 3 3 0 346 Att. 28 1 29 Yds 67 37 31 37 4 11 187	0 0 0 6 0 0 0 0 6 3 23 Int 0 0 0 7 4 5 7 7 7 7 7 7 7 7 7 7 7 7 7 7 7 7 7	62 28 23 15 4 3 3 -3 -3 323 Yds 187 0 187 TD 0 0 1 1 1	1 0 0 0 0 0 0 0 0 0 1 TDs 3 0 3 SLong 27 13 15 32 4 11 32	31 28 9 15 4 3 3 3 0 31 Long 32 0 32	10.3 28.0 2.6 7.5 4.0 3.0 -1.5 -1.5 6.0 Sack
Dominique Johnson Isaiah Sategna AJ Green Raheim Sanders Jaedon Wilson Andrew Armstrong Jacolby Criswell Rashod Dubinion TEAM Totals: PASSING KJ Jefferson Jacolby Criswell Totals: RECEIVING Andrew Armstrong Isaac TeSlaa Jaedon Wilson Isaiah Sategna Tyrone Broden Nathan Bax Totals:	1 9 2 1 1 1 2 2 5 4 Comp. 15 1 16 No. 4 4 3 2 2 1 1 16 No. No.	62 28 29 15 4 3 3 0 346 Att. 28 1 29 Yds 67 37 31 37 4 11 187	0 0 0 6 0 0 0 0 6 3 23 Int 0 0 0 7 4 8 8 8 3 5 5 7 7	62 28 23 15 4 3 3 -3 -3 323 Yds 187 0 187 TD 0 0 1 1 1 0 3	1 0 0 0 0 0 0 0 0 0 1 1 TDs 3 0 3 15 32 4 11 32 120	31 28 9 15 4 3 3 3 0 31 Long 32 0 32	10.3 28.0 2.6 7.5 4.0 3.0 -1.5 -1.5 6.0 Sack
Dominique Johnson Isaiah Sategna AJ Green Raheim Sanders Jaedon Wilson Andrew Armstrong Jacolby Criswell Rashod Dubinion TEAM Totals: PASSING KJ Jefferson Jacolby Criswell Totals: RECEIVING Andrew Armstrong Isaac TeSlaa Jaedon Wilson Isaiah Sategna Tyrone Broden Nathan Bax Totals:	1 9 2 1 1 1 2 2 5 4 Comp. 15 1 16 No. 4 4 3 2 2 1 1 16 No. No.	62 28 29 15 4 3 3 0 346 Att. 28 1 29 Yds 67 37 31 37 4 11 187	0 0 0 6 0 0 0 0 6 3 23 Int 0 0 0 7 4 8 8 8 3 5 5 7 7	62 28 23 15 4 3 3 -3 -3 323 Yds 187 0 187 TD 0 0 1 1 1 0 3	1 0 0 0 0 0 0 0 0 0 1 1 TDs 3 0 3 15 32 4 11 32 120	31 28 9 15 4 3 3 3 0 31 Long 32 0 32	10.3 28.0 2.6 7.5 4.0 3.0 -1.5 -1.5 6.0 Sack
Dominique Johnson Isaiah Sategna AJ Green Raheim Sanders Jaedon Wilson Andrew Armstrong Jacolby Criswell Rashod Dubinion TEAM Totals: PASSING KJ Jefferson Jacolby Criswell Totals: RECEIVING Andrew Armstrong Isaac TeSlaa Jaedon Wilson Isaiah Sategna Tyrone Broden Nathan Bax Totals: PUNTING Max Fletcher	1 9 2 1 1 1 2 2 5 4 Comp. 15 1 16 No. 4 4 3 2 2 1 1 16 No. 3	62 28 29 15 4 3 3 0 346 Att. 28 1 29 Yds 67 37 31 37 4 11 187 Yds	0 0 0 6 0 0 0 0 6 3 23 Int 0 0 0 7 4 8 8 3 5 5 7 7 4 4 2.7	62 28 23 15 4 3 3 -3 -3 323 Yds 187 0 187 TD 0 0 1 1 1 1 0 3 3 Long 45	1 0 0 0 0 0 0 0 0 0 1 1 TDs 3 0 3 15 32 4 11 32 120	31 28 9 15 4 3 3 3 0 31 Long 32 0 32	10.3 28.0 2.6 7.5 4.0 3.0 -1.5 -1.5 6.0 Sack

TEAM **STATISTICS**

	ARK	OPF
Scoring	305	287
Points per game	27.7	26.1
Points Off Turnovers	77	34
First Downs	195	209
Rushing	89	91
Passing	92	98
Penalty	14	20
Rushing Yardage	1541	1595
Yards gained rushing	1927	1889
Yards lost rushing	386	294
Rushing attempts	431	394
Average per rush	3.6	4.0
Average per game	140.1	145.0
TDs Rushing	8	10
Passing Yardage	2152	2321
Comp-Att-Int	193-301-8	180-297-12
Average per pass	7.1	7.8
	11.2	12.9
Average per catch	195.6	211.0
Average per game TDs Passing	21	211.0
Total offense	3693	3916
Total plays	732	691
Average per play	5.0	5.7
Average per game	335.7	356.0
Kick returns: #-Yards	22-495	8-194
Punt returns: #-Yards	14-181	16-335
Int returns: #-Yards	12-235	8-80
Kick return average	22.5	24.3
Punt return average	12.9	20.9
Int return average	19.6	10.0
Fumbles-Lost	18-5	11-5
Penalties-Yards	69-607	58-450
Average per game	55.2	40.9
Punts-Yards	53-2511	55-2386
Average per punt	47.4	43.4
Net punt average	39.9	39.1
Kickoffs-Yards	62-3981	59-3716
Average per kick	64.2	63.0
Net kick average	39.8	40.1
Time of possession / game	30:55	29:05
3rd-down conversion	61/160	55/145
3rd-down pct	38%	38%
4rd-down conversion		
4rd-down pct	9/15	4/10
·	60%	
Sacks by-Yards	29-176	42-285
Misc Yards	0	0
Touchdowns scored	35	34
Field goals - attempts	20-24	17-24
On-Side kicks	0-1	0-0
Red-zone scores	(32-35) 91%	(35-40) 88%
Red-zone touchdowns	(21-35) 60%	(22-40) 55%
PAT-attempts	(31-31) 100%	(32-33) 97%
2-point conversion-attempts	(2-3) 67%	(0-1) 0%
	(= -, -, -, -,	
·	397371	355255
Attendance Games / Avg per game	397371 6/66229	35525 5 4/88814

Score by Periods

Team	1st	2nd	3rd	4th	ОТ	тот
Arkansas	88	71	57	83	6	305
Opponents	92	67	78	47	3	287

ARKANSAS GAME-BY-GAME STATISTICS

			Rushi	ng		Receiving Passing					Passing			Kick Returns			ns	Punt Returns				tot
Date	Opponent	no.	yds	td	lg	no.	yds	td	lg	cmp-att-int	yds	td	lg	no.	yds	td	lg	no.	yds	td	lg	off
09/02/2023	Western Caro.	36	105	3	17	20	274	4	65	20-25-0	274	4	65	2	46	0	28	2	51	0	39	379
09/09/2023	Kent St.	45	172	1	23	13	136	2	36	13-19-0	136	2	36	1	17	0	17	1	8	0	8	308
09/16/2023	BYU	39	177	2	55	24	247	1	30	24-35-1	247	1	30	3	74	0	29	3	95	1	88	424
09/23/2023	at LSU	37	137	0	25	21	289	3	59	21-31-2	289	3	59	1	19	0	19	0	0	0	0	426
09/30/2023	vs Texas A&M	39	42	0	10	9	132	1	48	9-17-1	132	1	48	3	82	0	36	1	3	0	3	174
10/07/2023	at Ole Miss	29	36	0	16	25	250	2	34	25-39-2	250	2	34	0	0	0	0	1	2	0	2	286
10/14/2023	at Alabama	36	100	0	23	14	150	2	25	14-24-0	150	2	25	2	36	0	21	2	5	0	4	250
10/21/2023	Mississippi St.	37	103	0	13	19	97	0	19	19-31-1	97	0	19	1	24	0	24	0	0	0	0	200
11/04/2023	at Florida	47	226	1	25	20	255	2	48	20-31-1	255	2	48	3	69	0	30	2	17	0	19	481
11/11/2023	Auburn	32	120	0	60	12	135	1	35	12-20-0	135	1	35	2	28	0	16	0	0	0	0	255
11/18/2023	FIU	54	323	1	31	16	187	3	32	16-29-0	187	3	32	4	100	0	28	2	0	0	1	510
Arkansas		431	1541	8	60	193	2152	21	65	193-301-8	2152	21	65	22	495	0	36	14	181	1	88	3693
Opponents	•	394	1595	10	46	180	2321	21	80	180-297-12	2321	21	80	8	194	0	46	16	335	2	76	3916

Arkansas Averages

Games	Avg/ rush	Avg/ catch	Pass effic	KR avg	PR avg	All purpose avg/game	Total offense avg/game
11	3.6	11.2	141.9	22.5	12.9	418.5	335.7

			Т	ackle	:S	Sacks	Fu	mble	Pass D	Defer	ıse	blkd	PAT a	ttemp	ots		off	
Date	Opponent	ua	a	total	tfl-yds	no-yds	ff	fr-yds	int-yds	qbh	brup	kick	kick	rush	rcv	saf	t/o	pts
09/02/2023	Western Caro.	36	36	72	10.0-50	2-11	1	1-0	4-101	1	2	0	8-8	0	0	0	28	56
09/09/2023	Kent St.	21	44	65	11.0-59	7-50	0	0-0	1-25	1	2	0	4-4	0	0	0	7	28
09/16/2023	BYU	33	22	55	9.0-33	3-18	2	1-1	0-0	4	5	0	4-4	0	0	0	3	31
09/23/2023	at LSU	24	36	60	2.0-9	2-9	0	0-0	1-15	1	2	0	2-2	0	1	0	0	31
09/30/2023	vs Texas A&M	39	24	63	4.0-6	0-0	1	2-0	1-20	2	4	0	1-1	0	0	0	16	22
10/07/2023	at Ole Miss	29	50	79	8.0-35	2-16	0	0-0	0-0	6	4	0	2-2	0	0	0	0	20
10/14/2023	at Alabama	36	24	60	5.0-34	5-34	0	0-0	0-0	1	3	0	1-1	0	1	0	0	21
10/21/2023	Mississippi St.	14	38	52	6.0-14	1-4	1	0-0	1-0	3	1	0	0-0	0	0	0	3	3
11/04/2023	at Florida	39	28	67	6.0-15	3-8	1	1-33	0-0	4	6	0	3-3	0	0	0	7	39
11/11/2023	Auburn	34	50	84	3.0-11	1-5	0	0-0	2-42	0	3	0	1-1	0	0	0	3	10
11/18/2023	FIU	24	26	50	6.0-30	3-21	0	0-0	2-32	4	3	0	5-5	0	0	0	10	44
Arkansas		329	378	707	70.0-296	29-176	6	5-34	12-235	27	35	0	31-31	0	2	0	77	305
Opponents		359	478	837	80.0-395	42-285	13	5-77	8-80	26	28	0	32-33	0	0	0	34	287

					Punt	ting					Field	l Goa	ls		Kic	koffs		
Date	Opponent	no.	yds	avg	long	blkd	tb	fc	50+	i20	md-att	long	blkd	no.	yds	avg	tb	ob
09/02/2023	Western Caro.	5	245	49.0	52	0	0	2	3	2	0-0	0	0	8	513	64.1	6	0
09/09/2023	Kent St.	3	134	44.7	47	0	0	3	0	1	0-0	0	0	5	325	65.0	5	0
09/16/2023	BYU	6	239	39.8	54	0	0	2	2	1	1-2	26	0	5	314	62.8	3	0
09/23/2023	at LSU	1	53	53.0	53	0	0	1	1	1	3-3	40	0	7	455	65.0	7	0
09/30/2023	vs Texas A&M	6	328	54.7	64	0	1	1	4	0	3-3	52	0	5	325	65.0	5	0
10/07/2023	at Ole Miss	5	223	44.6	56	0	1	0	2	0	2-2	56	0	5	325	65.0	5	0
10/14/2023	at Alabama	7	377	53.9	70	0	0	1	4	4	2-2	55	0	5	325	65.0	5	0
10/21/2023	Mississippi St.	6	287	47.8	62	0	0	1	2	4	1-1	24	0	2	130	65.0	2	0
11/04/2023	at Florida	3	146	48.7	53	0	1	0	2	0	4-5	49	0	8	511	63.9	5	0
11/11/2023	Auburn	8	351	43.9	71	0	0	1	1	3	1-1	39	0	3	173	57.7	1	0
11/18/2023	FIU	3	128	42.7	45	0	0	3	0	1	3-5	41	0	9	585	65.0	9	0
Arkansas		53	2511	47.4	71	0	3	15	21	17	20-24	56	0	62	3981	64.2	53	0
Opponents	1	55	2386	43.4	59	0	4	23	16	18	17-24	48	0	59	3716	63.0	32	1

OPPONENT GAME-BY-GAME STATISTICS

			Rushii	ng		F	Receiv	ing		Pas	sing			Kic	k Re	tur	ns	Pu	nt Re	tur	ns	tot
Date	Opponent	no.	yds	td	lg	no.	yds	td	lg	cmp-att-int	yds	td	lg	no.	yds	td	lg	no.	yds	td	lg	off
09/02/2023	Western Caro.	30	64	1	22	25	227	0	40	25-40-4	227	0	40	2	37	0	20	2	1	0	1	291
09/09/2023	Kent St.	36	26	0	15	11	174	0	36	11-17-1	174	0	36	0	0	0	0	0	0	0	0	200
09/16/2023	BYU	31	77	2	45	14	204	3	37	14-26-0	204	3	37	2	56	0	46	2	11	0	7	281
09/23/2023	at LSU	29	189	0	41	20	320	4	49	20-29-1	320	4	49	0	0	0	0	0	0	0	0	509
09/30/2023	vs Texas A&M	39	204	0	32	17	210	2	32	17-28-1	210	2	32	0	0	0	0	3	131	1	76	414
10/07/2023	at Ole Miss	45	196	2	34	16	153	1	26	16-25-0	153	1	26	0	0	0	0	2	11	0	13	349
10/14/2023	at Alabama	42	177	1	35	10	238	2	79	10-21-0	238	2	79	0	0	0	0	1	11	0	11	415
10/21/2023	Mississippi St.	36	120	0	26	8	85	1	30	8-12-1	85	1	30	0	0	0	0	1	31	0	31	205
11/04/2023	at Florida	28	112	1	32	26	282	3	41	26-42-0	282	3	41	3	83	0	33	2	56	0	40	394
11/11/2023	Auburn	55	354	2	21	12	163	3	45	12-21-2	163	3	45	1	18	0	18	3	83	1	74	517
11/18/2023	FIU	23	76	1	46	21	265	2	80	21-36-2	265	2	80	0	0	0	0	0	0	0	0	341
Opponents		394	1595	10	46	180	2321	21	80	180-297-12	2321	21	80	8	194	0	46	16	335	2	76	3916
Arkansas		431	1541	8	60	193	2152	21	65	193-301-8	2152	21	65	22	495	0	36	14	181	1	88	3693

Opponents Averages

Games	Avg/ rush	Avg/ catch	Pass effic	KR avg	PR avg	All purpose avg/game	Total offense avg/game
11	4.0	12.9	141.5	24.3	20.9	411.4	356.0

			Т	ackle	s	Sacks	Fu	mble	Pass D	efer	ıse	blkd	PAT a	ttemp	ots		off	
Date	Opponent	ua	а	total	tfl-yds	no-yds	ff	fr-yds	int-yds	qbh	brup	kick	kick	rush	rcv	saf	t/o	pts
09/02/2023	Western Caro.	31	40	71	4.0-28	1-13	1	0-0	0-0	1	1	0	1-1	0	0	0	0	13
09/09/2023	Kent St.	27	50	77	6.0-26	2-15	0	0-0	0-0	0	1	0	0-0	0	0	0	0	6
09/16/2023	BYU	31	50	81	6.0-30	4-25	2	1-0	1-24	1	3	0	5-5	0	0	0	7	38
09/23/2023	at LSU	30	52	82	6.0-33	4-27	2	0-0	2-0	4	3	0	4-4	0	0	0	0	34
09/30/2023	vs Texas A&M	32	34	66	15.0-57	7-41	2	0-0	1-16	2	4	0	4-4	0	0	0	7	34
10/07/2023	at Ole Miss	23	54	77	10.0-44	5-33	1	0-0	2-38	6	4	0	3-3	0	0	0	7	27
10/14/2023	at Alabama	35	32	67	7.0-46	4-38	0	0-0	0-0	4	1	0	3-3	0	0	0	0	24
10/21/2023	Mississippi St.	36	40	76	7.0-48	4-36	1	1-0	1-3	1	3	0	1-1	0	0	0	0	7
11/04/2023	at Florida	42	44	86	6.0-23	5-21	2	1-0	11	3	2	0	3-3	0	0	0	6	36
11/11/2023	Auburn	31	28	59	8.0-40	5-28	2	2-77	0-0	1	5	0	6-6	0	0	0	7	48
11/18/2023	FIU	41	54	95	5.0-20	1-8	0	0-0	0-0	3	1	0	2-3	0	0	0	0	20
Opponents		359	478	837	80.0-395	42-285	13	5-77	8-80	26	28	0	32-33	0	0	0	34	287
Arkansas		329	378	707	70.0-296	29-176	6	5-34	12-235	27	35	0	31-31	0	2	0	77	305

					Punt	ting					Field	d Goa	ls		Kid	koffs		
Date	Opponent	no.	yds	avg	long	blkd	tb	fc	50+	i20	md-att	long	blkd	no.	yds	avg	tb	ob
09/02/2023	Western Caro.	5	222	44.4	52	0	0	2	2	2	2-2	34	0	3	192	64.0	1	0
09/09/2023	Kent St.	5	182	36.4	41	0	0	3	0	2	2-2	48	0	3	195	65.0	2	0
09/16/2023	BYU	7	318	45.4	54	0	0	2	3	1	1-2	43	0	7	452	64.6	4	0
09/23/2023	at LSU	2	76	38.0	40	0	1	0	0	0	2-2	24	0	7	403	57.6	4	0
09/30/2023	vs Texas A&M	2	105	52.5	53	0	0	0	2	2	2-4	42	0	7	421	60.1	2	1
10/07/2023	at Ole Miss	4	187	46.8	51	0	0	1	1	1	2-3	27	0	6	390	65.0	6	0
10/14/2023	at Alabama	7	349	49.9	59	0	1	2	5	2	1-1	30	0	5	323	64.6	3	0
10/21/2023	Mississippi St.	8	295	36.9	43	0	0	6	0	3	0-1	0	0	2	128	64.0	1	0
11/04/2023	at Florida	6	299	49.8	59	0	1	2	3	3	3-4	47	0	7	448	64.0	4	0
11/11/2023	Auburn	2	76	38.0	44	0	0	1	0	2	2-2	39	0	8	517	64.6	5	0
11/18/2023	FIU	7	277	39.6	48	0	1	4	0	0	0-1	0	0	4	247	61.8	0	0
Opponents		55	2386	43.4	59	0	4	23	16	18	17-24	48	0	59	3716	63.0	32	1
Arkansas		53	2511	47.4	71	0	3	15	21	17	20-24	56	0	62	3981	64.2	53	0

TEAM COMPARISON GAME-BY-GAME STATISTICS

			First D	owns		Rushing	Passing		Total Offense	Return	Turn-
Opponent	Score	Total	Rush	Pass	Pen	Number-Yards	Comp-AttInt	Yards	Plays-Yards	Yards	Overs
Western Caro.	56-13	21 / 18	8/3	12 / 10	1/5	36-105 / 30-64	20-25-0 / 25-40-4	274 / 227	61-379 / 70-291	198 / 38	0/5
Kent St.	28-6	19 / 14	11 / 4	6/8	2/2	45-172 / 36-26	13-19-0 / 11-17-1	136 / 174	64-308 / 53-200	50 / 0	0/1
BYU	31-38	21 / 17	9/4	11 / 10	1/3	39-177 / 31-77	24-35-1 / 14-26-0	247 / 204	74-424 / 57-281	170 / 91	2/1
LSU	31-34	25 / 26	9/9	13 / 14	3/3	37-137 / 29-189	21-31-2 / 20-29-1	289 / 320	68-426 / 58-509	34 / 0	2/1
Texas A&M	22-34	10 / 19	4/10	5/9	1/0	39-42 / 39-204	9-17-1 / 17-28-1	132 / 210	56-174 / 67-414	105 / 147	1/3
Ole Miss	20-27	17 / 21	5/11	11 / 7	1/3	29-36 / 45-196	25-39-2 / 16-25-0	250 / 153	68-286 / 70-349	2 / 49	2/0
Alabama	21-24	13 / 18	5 / 11	6/7	2/0	36-100 / 42-177	14-24-0 / 10-21-0	150 / 238	60-250 / 63-415	41 / 11	0/0
Mississippi St.	3-7	12 / 10	9/5	3/3	0/2	37-103 / 36-120	19-31-1 / 8-12-1	97 / 85	68-200 / 48-205	24 / 34	2/1
Florida	39-36	23 / 20	11 / 7	9 / 13	3/0	47-226 / 28-112	20-31-1 / 26-42-0	255 / 282	78-481 / 70-394	119 / 138	2/1
Auburn	10-48	10 / 32	4 / 23	6/8	0/1	32-120 / 55-354	12-20-0 / 12-21-2	135 / 163	52-255 / 76-517	70 / 178	2/2
FIU	44-20	24 / 14	14 / 4	10/9	0/1	54-323 / 23-76	16-29-0 / 21-36-2	187 / 265	83-510 / 59-341	132 / 0	0/2
Totals	305-287	195 / 209	89 / 91	92 / 98	14 / 20	431-1541 / 394-1595	193-301-8 / 180-297-12	2152 / 2321	732-3693 / 691-3916	945 / 686	13 / 17

	3rd Down	4th Down	Time of	ТОР	Avg	Avg	Avg	Punting	Penalties	
Opponents	Conversion	Conversion	Possession	Margin	Yds/Rush	Yds/Pass	Yds/Play	Number-Avg	Number-Yards	Sacks
Western Caro.	6-13 / 4-15	2-2 / 1-2	29:17 / 30:43	-01:26	2.9 / 2.1	11.0 / 5.7	6.2 / 4.2	5-49.0 / 5-44.4	7-86.0 / 3-30.0	2/1
Kent St.	9-14 / 4-12	1-2 / 0-1	32:16 / 27:44	04:32	3.8 / 0.7	7.2 / 10.2	4.8 / 3.8	3-44.7 / 5-36.4	4-34.0 / 5-39.0	7/2
BYU	2-13 / 4-13	1-2 / 0-0	35:10 / 24:50	10:20	4.5 / 2.5	7.1 / 7.8	5.7 / 4.9	6-39.8 / 7-45.4	14-125.0 / 7-45.0	3 / 4
LSU	8-13 / 6-10	1-1 / 0-0	34:22 / 25:38	08:44	3.7 / 6.5	9.3 / 11.0	6.3 / 8.8	1-53.0 / 2-38.0	11-69.0 / 5-51.0	2/4
Texas A&M	5-15 / 8-15	0-1 / 0-1	29:27 / 30:33	-01:06	1.1 / 5.2	7.8 / 7.5	3.1 / 6.2	6-54.7 / 2-52.5	0-0.0 / 6-40.0	0/7
Ole Miss	7-16 / 4-14	1-1 / 2-3	32:32 / 27:28	05:04	1.2 / 4.4	6.4 / 6.1	4.2 / 5.0	5-44.6 / 4-46.8	10-70.0 / 5-44.0	2/5
Alabama	4-14 / 6-14	0-0 / 0-0	30:11 / 29:49	00:22	2.8 / 4.2	6.3 / 11.3	4.2 / 6.6	7-53.9 / 7-49.9	2-13.0 / 5-45.0	5/4
Mississippi St.	5-17 / 1-10	1-4 / 0-0	31:25 / 28:35	02:50	2.8 / 3.3	3.1 / 7.1	2.9 / 4.3	6-47.8 / 8-36.9	5-60.0 / 8-49.0	1/4
Florida	8-18 / 8-17	0-0 / 0-0	29:46 / 30:14	-00:28	4.8 / 4.0	8.2 / 6.7	6.2 / 5.6	3-48.7 / 6-49.8	6-45.0 / 7-55.0	3/5
Auburn	1-12 / 7-12	1-1 / 1-2	21:45 / 38:15	-16:30	3.8 / 6.4	6.8 / 7.8	4.9 / 6.8	8-43.9 / 2-38.0	4-35.0 / 2-10.0	1/5
FIU	6-15 / 3-13	1-1 / 0-1	33:52 / 26:08	07:44	6.0 / 3.3	6.4 / 7.4	6.1 / 5.8	3-42.7 / 7-39.6	6-70.0 / 5-42.0	3/1
Totals	61-160 / 55-145	9-15 / 4-10	340:03 / 319:57	20:06	3.6 / 4.0	7.1 / 7.8	5.0 / 5.7	53-47.4 / 55-43.4	69-607.0 / 58-450.0	29 / 42

ARKANSAS INDIVIDUAL STATISTICS

Rushing

Player	gp	att	gain	loss	net	avg	td	lg	avg/g
KJ Jefferson	11	159	709	277	432	2.7	2	26	39.3
AJ Green	11	63	325	13	312	5.0	2	55	28.4
Rashod Dubinion	10	82	290	30	260	3.2	1	15	26.0
Raheim Sanders	6	62	234	25	209	3.4	2	19	34.8
Isaiah Augustave	10	20	122	0	122	6.1	0	25	12.2
Dominique Johnson	9	26	119	7	112	4.3	1	31	12.4
Jacolby Criswell	3	8	76	9	67	8.4	0	60	22.3
Isaiah Sategna	11	1	28	0	28	28.0	0	28	2.5
Tyrone Broden	11	1	9	0	9	9.0	0	9	0.8
Max Fletcher	11	1	8	0	8	8.0	0	8	0.7
Jaedon Wilson	11	1	4	0	4	4.0	0	4	0.4
Andrew Armstrong	11	1	3	0	3	3.0	0	3	0.3
Isaac TeSlaa	11	1	0	0	0	0.0	0	0	0.0
Team	11	5	0	25	-25	-5.0	0	0	-2.3
Total	11	431	1927	386	1541	3.6	8	60	140.1
Opponents	11	394	1889	294	1595	4.0	10	46	145.0

Passing

Player	gp	effic	comp-att-int	pct	yds	td	lg	avg/g
KJ Jefferson	11	140.0	188-294-8	63.9	2105	19	65	191.4
Jacolby Criswell	3	222.1	5-7-0	71.4	47	2	14	15.7
Total	11	141.9	193-301-8	64.1	2152	21	65	195.6
Opponents	11	141.5	180-297-12	60.6	2321	21	80	211.0

Receiving

Player	gp	no.	yds	avg	td	lg	avg/g
Andrew Armstrong	11	52	724	13.9	4	48	65.8
Isaac TeSlaa	11	32	317	9.9	2	36	28.8
Luke Hasz	5	16	253	15.8	3	59	50.6
Tyrone Broden	11	15	109	7.3	3	19	9.9
Jaedon Wilson	11	15	199	13.3	2	65	18.1
Rashod Dubinion	10	14	85	6.1	1	26	8.5
Isaiah Sategna	11	14	127	9.1	2	35	11.5
Ty Washington	9	11	170	15.5	2	34	18.9
Raheim Sanders	6	10	75	7.5	0	38	12.5
AJ Green	11	5	14	2.8	1	8	1.3
Nathan Bax	10	3	26	8.7	0	11	2.6
Dominique Johnson	9	2	4	2.0	0	6	0.4
Var'Keyes Gumms	10	2	27	13.5	0	25	2.7
Francis Sherman	10	1	8	8.0	0	8	0.8
Davion Dozier	3	1	14	14.0	1	14	4.7
Total	11	193	2152	11.2	21	65	195.6
Opponents	11	180	2321	12.9	21	80	211.0

ARKANSAS INDIVIDUAL STATISTICS

Scoring

				PAT	Ī				
Player	td	fg	kick	rush	rcv	pass	dxp	saf	pts
Cam Little	-	20-24	31-31	-	-	-	-	-	91
Andrew Armstrong	4	-	-	-	1	-	-	-	26
Luke Hasz	3	-	-	-	1	-	-	-	20
Tyrone Broden	3	-	-	-	-	-	-	-	18
AJ Green	3	-	-	-	-	-	-	-	18
Isaiah Sategna	3	-	-	-	-	-	-	-	18
KJ Jefferson	2	-	-	-	-	2	-	-	12
Isaac TeSlaa	2	-	-	-	-	-	-	-	12
Raheim Sanders	2	-	-	-	-	-	-	-	12
Jaedon Wilson	2	-	-	-	-	-	-	-	12
Rashod Dubinion	2	-	-	-	-	-	-	-	12
Ty Washington	2	-	-	-	-	-	-	-	12
Antonio Grier	1	-	-	-	-	-	-	-	6
Lorando Johnson	1	-	-	-	-	-	-	-	6
Alfahiym Walcott	1	-	-	-	-	-	-	-	6
Dominique Johnson	1	-	-	-	-	-	-	-	6
Jaylon Braxton	1	-	-	-	-	-	-	-	6
Davion Dozier	1	-	-	-	-	-	-	-	6
Brad Spence	1	-	-	-	-	-	-	-	6
Total	35	20-24	31-31	0	2	2	0	0	305
Opponents	34	17-24	32-33	0	0	0	0	0	287

Field Goals

Player	fg	pct.	01-19	20-29	30-39	40-49	50-99	lg	blk
Cam Little	20-24	83.3	0-0	7-7	4-5	5-7	4-5	56	0
Opponents	17-24	70.8	0-0	4-5	9-10	4-8	0-1	48	0

FG Sequence

Team Name	Arkansas	Opponents
BYU	(26),49	(43),50
LSU	(23),(23),(40)	(24),(20)
Texas A&M	(52),(25),(50)	(42),49,(34),48
Ole Miss	(56),(26)	(27),49,(22)
Alabama	(55),(49)	(30)
Mississippi St.	(24)	29
Florida	(37),(41),50,(22),(49)	(47),(34),44,(39)
Auburn	(39)	(39),(31)
FIU	(31),34,48,(39),(41)	35
Western Caro.		(34),(33)
Kent St.		(48),(38)

Numbers in (parentheses) indicate field goal was made

Total Offense

Player	g	plays	rush	pass	total	avg/g
KJ Jefferson	11	453	432	2105	2537	230.6
AJ Green	11	63	312	0	312	28.4
Rashod Dubinion	10	82	260	0	260	26.0
Raheim Sanders	6	62	209	0	209	34.8
Isaiah Augustave	10	20	122	0	122	12.2
Jacolby Criswell	3	15	67	47	114	38.0
Dominique Johnson	9	26	112	0	112	12.4
Isaiah Sategna	11	1	28	0	28	2.5
Tyrone Broden	11	1	9	0	9	0.8
Max Fletcher	11	1	8	0	8	0.7
Jaedon Wilson	11	1	4	0	4	0.4
Andrew Armstrong	11	1	3	0	3	0.3
Team	11	0	-25	0	-25	-2.3
Total	11	732	1541	2152	3693	335.7
Opponents	11	691	1595	2321	3916	356.0

Punting

Player	no.	yds	avg	lg	tb	fc	i20	50+	blk
Max Fletcher	53	2511	47.4	71	3	15	17	21	0
Total	53	2511	47.4	71	3	15	17	21	0
Opponents	55	2386	43.4	59	4	23	18	16	0

Kickoffs

Player	no.	yds	avg	tb	ob	retn	net	ydln
Cam Little	60	3851	64.2	51	0			
Blake Ford	2	130	65.0	2	0			
Total	62	3981	64.2	53	0	8	39.8	25
Opponents	59	3716	63.0	32	1	23	40.1	24

Numbers in (pa	i Circile 3 e 3	o, marcate n	ciu guai w	us maue									
				GAN	1E-BY	-GAN	IE OI	FFEI	VSIV	E LI	NE S	IAN	PS
Player	Total	WCU	KENT	BYU	LSU	TAMU	MISS	ALA	MSU	FLA	AUB	FIU	MIZ
Beaux Limmer	744	55	65	79	71	58	69	63	69	83	53	79	
Josh Braun	725	55	46	79	71	58	69	63	69	83	53	79	
Brady Latham	689	-	65	79	71	58	69	63	69	83	53	79	
Patrick Kutas	551	55	65	76	71	58	69	63	69	25	-	-	
Andrew Chamblee	405	49	42	72	17	16	69	63	28	36	18	5	
Devon Manuel	352	31	23	-	54	42	-	-	41	47	35	79	
Ty'Kieast Crawford	265	55	20	0	0	0	-	-	-	58	53	79	
E'Marion Harris	22	7	-	10	-	-	0	0	0	-	-	5	
Amaury Wiggins	13	8	-	-	-	-	-	-	-	-	-	5	
Josh Street	7	7	-	0	0	0	0	0	0	0	0	0	
Brooks Edmonson	5	-	0	0	0	0	0	0	0	0	0	5	
Aaron Smith	5	-	-	-	-	-	-	-	-	-	-	5	

ARKANSAS INDIVIDUAL STATISTICS

All Purpose

Player	g	rush	rcv	pr	kr	ir	total	avg/g
Isaiah Sategna	11	28	127	181	495	0	831	75.5
Andrew Armstrong	11	3	724	0	0	0	727	66.1
KJ Jefferson	11	432	0	0	0	0	432	39.3
Rashod Dubinion	10	260	85	0	0	0	345	34.5
AJ Green	11	312	14	0	0	0	326	29.6
Isaac TeSlaa	11	0	317	0	0	0	317	28.8
Raheim Sanders	6	209	75	0	0	0	284	47.3
Luke Hasz	5	0	253	0	0	0	253	50.6
Jaedon Wilson	11	4	199	0	0	0	203	18.5
Ty Washington	9	0	170	0	0	0	170	18.9
Isaiah Augustave	10	122	0	0	0	0	122	12.2
Tyrone Broden	11	9	109	0	0	0	118	10.7
Dominique Johnson	9	112	4	0	0	0	116	12.9
Brad Spence	10	0	0	0	0	85	85	8.5
Dwight McGlothern	8	0	0	0	0	73	73	9.1
Jacolby Criswell	3	67	0	0	0	0	67	22.3
Alfahiym Walcott	11	0	0	0	0	32	32	2.9
Var'Keyes Gumms	10	0	27	0	0	0	27	2.7
Nathan Bax	10	0	26	0	0	0	26	2.6
Antonio Grier	10	0	0	0	0	25	25	2.5
Lorando Johnson	11	0	0	0	0	20	20	1.8
Davion Dozier	3	0	14	0	0	0	14	4.7
Francis Sherman	10	0	8	0	0	0	8	0.8
Max Fletcher	11	8	0	0	0	0	8	0.7
Team	11	-25	0	0	0	0	-25	-2.3
Total	11	1541	2152	181	495	235	4604	418.5
Opponents	11	1595	2321	335	194	80	4525	411.4

Punt Returns

Player	no.	yds	avg	td	lg
Isaiah Sategna	14	181	12.9	1	88
Total	14	181	12.9	1	88
Opponents	16	335	20.9	2	76

Interceptions

Player	no.	yds	avg	td	lg
Alfahiym Walcott	3	32	10.7	1	33
Dwight McGlothern	3	73	24.3	0	42
Hudson Clark	1	0	0.0	0	0
Antonio Grier	1	25	25.0	1	25
Lorando Johnson	1	20	20.0	1	20
Jayden Johnson	1	0	0.0	0	0
Jaylon Braxton	1	0	0.0	0	0
Brad Spence	1	85	85.0	1	85
Total	12	235	19.6	4	85
Opponents	8	80	10.0	1	28

Kick Returns

Player	no.	yds	avg	td	lg
Isaiah Sategna	22	495	22.5	0	36
Total	22	495	22.5	0	36
Opponents	8	194	24.3	0	46

Fumble Returns

Player	no.	yds	avg	td	lg
Jaylon Braxton	1	33	33.0	1	33
Hudson Clark	1	1	1.0	0	1
Antonio Grier	1	0	0.0	0	0
TJ Metcalf	1	0	0.0	0	0
Brad Spence	1	0	0.0	0	0
Total	5	34	6.8	1	33
Opponents	5	77	15.4	0	74

ARKANSAS DEFENSIVE STATISTICS

				Та	ckles		Sacks	Pass o	defens	se	Fumb	les	blk	d
##	Player	gp	ua	а	tot	tfl/yds	no-yds	int-yds	brup	qbh	fr-yds	ff	kick	saf
28	Jaheim Thomas	11	38	49	87	6.5-24	3.5-15		2	5				
27	Chris Paul Jr.	10	25	42	67	5.5-17	2-8		1	1				
13	Alfahiym Walcott	11	33	22	55	0.5-1		3-32	2					
8	Jayden Johnson	11	26	29	55	1.5-4		1-0	3	1		1		
17	Hudson Clark	11	26	20	46	3.5-19	0.5-3	1-0	3	1	1-1			
40	Landon Jackson	11	22	20	42	13.5-78	6.5-54		1	2				
3	Antonio Grier	10	10	20	30			1-25			1-0			
5	Cameron Ball	10	5	22	27	1.5-2	0.5-0					1		
1	Lorando Johnson	11	19	8	27	4-11	1-2	1-20	3					
9	Taurean Carter	11	5	19	24	2.5-10	1.5-9			1				
36	Jordan Crook	11	7	17	24	1-6	1-6			1		1		
11	Jaylon Braxton	9	11	9	20			1-0	8		1-33	1		
10	Anthony Booker Jr.	10	5	12	17	2-1	0.5-0			1				
2	Dwight McGlothern	8	16		16	3-9		3-73	6			1		
7	Trajan Jeffcoat	11	7	9	16	8.5-38	4-23			4				
50	Eric Gregory	11	8	8	16	2.5-6	1-4		1	6				
22	Brad Spence	10	7	9	16	1.5-6		1-85			1-0			
18	TJ Metcalf	11	9	6	15						1-0			
15	Jaheim Singletary	9	9	5	14	0.5-1			4					\Box
93	Keivie Rose	11	6	8	14	3.5-22	2.5-21							
25	Kee'yon Stewart	9	8	2	10					1				
6	John Morgan III	10	4	6	10	2-12	2-12		1			1		
0	Nico Davillier	11	4	6	10	3.5-10	1-4			1				\Box
56	Zach Williams	11	2	7	9									
58	Jashaud Stewart	5	2	5	7	2-8	0.5-4			2				
35	Mani Powell	9	3	2	5									
4	Malik Chavis	7	2	3	5	1-11	1-11							
94	Jon Hill	1		4	4									
24	LaDarrius Bishop	10	2	1	3									
95	lan Geffrard	4		2	2									
0	AJ Green	11	2		2									\Box
21	Jaylen Lewis	1		2	2									
75	Patrick Kutas	9	2		2									\Box
41	Kyle Thompson	1		2	2									
17	Tyrone Broden	11	1		1									
48	Eli Stein	11		1	1									
2	Andrew Armstrong	11	1		1									
20	Alex Sanford	10	1		1									
97	Quincy Rhodes Jr.	8	1		1									
33	Dylan Hasz	11		1	1									
	Totals	11	329	378	707	70-296	29-176	12-235	35	27	5-34	6	0	0
	Opponents	11	359	:	837	80-395	42-285	8-80	:	:	5-77	13	0	!

ARKANSAS INDIVIDUAL GAME HIGHS

RUSHES	18	Raheim Sanders at Florida (11/04/2023)
	18	KJ Jefferson vs Texas A&M (N) (09/30/2023)
YARDS RUSHING	103	Raheim Sanders at Florida (11/04/2023)
TD RUSHES	2	AJ Green vs BYU (09/16/2023)
	2	Raheim Sanders vs Western Caro. (09/02/2023)
LONG RUSH	60	Jacolby Criswell vs Auburn (11/11/2023)
PASS ATTEMPTS	39	KJ Jefferson at Ole Miss (10/07/2023)
PASS COMPLETIONS	25	KJ Jefferson at Ole Miss (10/07/2023)
YARDS PASSING	289	KJ Jefferson at LSU (09/23/2023)
TD PASSES	3	KJ Jefferson vs FIU (11/18/2023)
	3	KJ Jefferson at LSU (09/23/2023)
	3	KJ Jefferson vs Western Caro. (09/02/2023)
LONG PASS	65	KJ Jefferson vs Western Caro. (09/02/2023)
RECEPTIONS	9	Andrew Armstrong vs BYU (09/16/2023)
YARDS RECEIVING	116	Luke Hasz at LSU (09/23/2023)
TD RECEPTIONS		Ty Washington at Ole Miss (10/07/2023)
	2	Luke Hasz at LSU (09/23/2023)
	2	Andrew Armstrong vs Kent St. (09/09/2023)
LONG RECEPTION	65	Jaedon Wilson vs Western Caro. (09/02/2023)
PUNTS	8	Max Fletcher vs Auburn (11/11/2023)
PUNTING AVG	54.7	Max Fletcher vs Texas A&M (N) (09/30/2023)
LONG PUNT	71	Max Fletcher vs Auburn (11/11/2023)
PUNTS INSIDE 20	4	Max Fletcher vs Mississippi St. (10/21/2023)
	4	Max Fletcher at Alabama (10/14/2023)
LONG PUNT RETURN	88	Isaiah Sategna vs BYU (09/16/2023)
LONG KICKOFF RETURN	36	Isaiah Sategna vs Texas A&M (N) (09/30/2023)
TACKLES	13	Jaheim Thomas at LSU (09/23/2023)
SACKS	3.5	Landon Jackson at Alabama (10/14/2023)
TACKLES FOR LOSS	3.5	Landon Jackson at Alabama (10/14/2023)

ARKANSAS TEAM GAME HIGHS

RUSHES	54	FIU (11/18/2023)
YARDS RUSHING	323	FIU (11/18/2023)
YARDS PER RUSH	6.0	FIU (11/18/2023)
TD RUSHES	3	Western Caro. (09/02/2023)
PASS ATTEMPTS	39	at Ole Miss (10/07/2023)
PASS COMPLETIONS	25	at Ole Miss (10/07/2023)
YARDS PASSING	289	at LSU (09/23/2023)
YARDS PER PASS	11.0	1 1 1 1
TD PASSES	4	Western Caro. (09/02/2023)
TOTAL PLAYS	83	FIU (11/18/2023)
TOTAL OFFENSE	510	FIU (11/18/2023)
YARDS PER PLAY		at LSU (09/23/2023)
POINTS	56	Western Caro. (09/02/2023)
SACKS BY	7	Kent St. (09/09/2023)
FIRST DOWNS	25	at LSU (09/23/2023)
PENALTIES	14	BYU (09/16/2023)
PENALTY YARDS	125	BYU (09/16/2023)
TURNOVERS	2	1 (==,==,===,
	2	at Florida (11/04/2023)
	2	Mississippi St. (10/21/2023)
	2	at Ole Miss (10/07/2023)
	2	at LSU (09/23/2023)
	2	BYU (09/16/2023)
PUNTS	8	Auburn (11/11/2023)
PUNTING AVG	54.7	vs Texas A&M (N) (09/30/2023)
LONG PUNT	71	Auburn (11/11/2023)
PUNTS INSIDE 20	4	Mississippi St. (10/21/2023)
	4	at Alabama (10/14/2023)
LONG PUNT RETURN	88	BYU (09/16/2023)

OPPONENT INDIVIDUAL GAME HIGHS

RUSHES	23	LJ Martin vs BYU (09/16/2023)
YARDS RUSHING	109	Jarquez Hunter vs Auburn (11/11/2023)
TD RUSHES	2	LJ Martin vs BYU (09/16/2023)
LONG RUSH	46	Kejon Owens vs FIU (11/18/2023)
PASS ATTEMPTS	42	Graham Mertz at Florida (11/04/2023)
PASS COMPLETIONS	26	Graham Mertz at Florida (11/04/2023)
YARDS PASSING	320	Jayden Daniels at LSU (09/23/2023)
TD PASSES	4	Jayden Daniels at LSU (09/23/2023)
LONG PASS	80	Keyone Jenkins vs FIU (11/18/2023)
RECEPTIONS	1	Eugene Wilson III at Florida (11/04/2023)
	8	Malik Nabers at LSU (09/23/2023)
YARDS RECEIVING	157	Kris Mitchell vs FIU (11/18/2023)
TD RECEPTIONS	2	Rivaldo Fairweather vs Auburn (11/11/2023)
	2	Eugene Wilson III at Florida (11/04/2023)
	2	Brian Thomas Jr. at LSU (09/23/2023)
	2	Malik Nabers at LSU (09/23/2023)
LONG RECEPTION	80	Kris Mitchell vs FIU (11/18/2023)
FIELD GOALS	3	Trey Smack at Florida (11/04/2023)
LONG FIELD GOALS	48	Andrew Glass vs Kent St. (09/09/2023)
PUNTS	7	Daton Montiel vs FIU (11/18/2023)
	7	James Burnip at Alabama (10/14/2023)
	7	Ryan Rehkow vs BYU (09/16/2023)
PUNTING AVG		Nik Constantinou vs Texas A&M (N) (09/30/2023)
LONG PUNT	!	Jeremy Crawshaw at Florida (11/04/2023)
		James Burnip at Alabama (10/14/2023)
PUNTS INSIDE 20		Jeremy Crawshaw at Florida (11/04/2023)
LONG PUNT RETURN		Ainias Smith vs Texas A&M (N) (09/30/2023)
LONG KICKOFF RETURN		Parker Kingston vs BYU (09/16/2023)
TACKLES	14	Nathaniel Watson vs Mississippi St. (10/21/2023)
SACKS		Jalen McLeod vs Auburn (11/11/2023)
TACKLES FOR LOSS	4	Jalen McLeod vs Auburn (11/11/2023)
INTERCEPTIONS	1	Jordan Castell at Florida (11/04/2023)
	1	,
	1	John Saunders Jr. at Ole Miss (10/07/2023)
	1	Ashanti Cistrunk at Ole Miss (10/07/2023)
	1	Chris Russell Jr. vs Texas A&M (N) (09/30/2023)
	1	Andre Sam at LSU (09/23/2023)
	1	-,
	1	Max Tooley vs BYU (09/16/2023)

OPPONENT TEAM GAME HIGHS

RUSHES	55	Auburn (11/11/2023)
YARDS RUSHING	354	Auburn (11/11/2023)
YARDS PER RUSH	6.5	at LSU (09/23/2023)
TD RUSHES	2	Auburn (11/11/2023)
	2	at Ole Miss (10/07/2023)
	2	BYU (09/16/2023)
PASS ATTEMPTS	42	at Florida (11/04/2023)
PASS COMPLETIONS	26	at Florida (11/04/2023)
YARDS PASSING	320	at LSU (09/23/2023)
YARDS PER PASS	11.3	at Alabama (10/14/2023)
TD PASSES	4	at LSU (09/23/2023)
TOTAL PLAYS	76	Auburn (11/11/2023)
TOTAL OFFENSE	517	Auburn (11/11/2023)
YARDS PER PLAY	8.8	at LSU (09/23/2023)
POINTS	48	Auburn (11/11/2023)
SACKS BY	7	vs Texas A&M (N) (09/30/2023)
FIRST DOWNS	32	Auburn (11/11/2023)
PENALTIES	8	Mississippi St. (10/21/2023)
PENALTY YARDS	55	at Florida (11/04/2023)
TURNOVERS	5	Western Caro. (09/02/2023)
PUNTS	8	Mississippi St. (10/21/2023)
PUNTING AVG	52.5	vs Texas A&M (N) (09/30/2023)
LONG PUNT	59	at Florida (11/04/2023)
	59	at Alabama (10/14/2023)
PUNTS INSIDE 20	3	at Florida (11/04/2023)
	3	Mississippi St. (10/21/2023)
LONG PUNT RETURN	76	vs Texas A&M (N) (09/30/2023)

ARKANSAS 3RD-DOWN CONVERSIONS

Date	Opponent		Score	Over	all	1st	Qtr	2nd	Qtr	3rd	Qtr	4th	Qtr	Overtime
09/02/2023	Western Caro.	W	56-13	6-13	46.2	2-3	66.7	1-5	20.0	2-3	66.7	1-2	50.0	0-0 0.0
09/09/2023	Kent St.	W	28-6	9-14	64.3	1-3	33.3	2-3	66.7	4-5	80.0	2-3	66.7	0-0 0.0
09/16/2023	BYU	L	31-38	2-13	15.4	0-4	0.0	0-2	0.0	2-3	66.7	0-4	0.0	0-0 0.0
09/23/2023	at LSU	L	31-34	8-13	61.5	2-4	50.0	2-3	66.7	1-3	33.3	3-3	100.0	0-0 0.0
09/30/2023	vs Texas A&M	L	22-34	5-15	33.3	4-5	80.0	0-3	0.0	0-3	0.0	1-4	25.0	0-0 0.0
10/07/2023	at Ole Miss	L	20-27	7-16	43.8	2-4	50.0	1-5	20.0	3-5	60.0	1-2	50.0	0-0 0.0
10/14/2023	at Alabama	L	21-24	4-14	28.6	2-5	40.0	0-3	0.0	0-3	0.0	2-3	66.7	0-0 0.0
10/21/2023	Mississippi St.	L	3-7	5-17	29.4	1-4	25.0	1-3	33.3	1-3	33.3	2-7	28.6	0-0 0.0
11/04/2023	at Florida	Wot1	39-36	8-18	44.4	1-4	25.0	1-4	25.0	3-5	60.0	3-5	60.0	0-0 0.0
11/11/2023	Auburn	L	10-48	1-12	8.3	0-4	0.0	1-5	20.0	0-2	0.0	0-1	0.0	0-0 0.0
11/18/2023	FIU	W	44-20	6-15	40.0	2-4	50.0	1-3	33.3	3-6	50.0	0-2	0.0	0-0 0.0
Arkansas				61-160	38.1	17-44	38.6	10-39	25.6	19-41	46.3	15-36	41.7	0.0
	Opponents			55-145	37.9	13-34	38.2	15-40	37.5	6-26	23.1	21-44	47.7	0-1 0.0

ARKANSAS 4TH-DOWN CONVERSIONS

Date	Opponent		Score	Ove	erall	1s	t Qtr	2n	d Qtr	3rc	d Qtr	4tl	ı Qtr	Over	time
09/02/2023	Western Caro.	W	56-13	2-2	100.0	0-0	0.0	2-2	100.0	0-0	0.0	0-0	0.0	0-0	0.0
09/09/2023	Kent St.	W	28-6	1-2	50.0	0-0	0.0	0-0	0.0	0-1	0.0	1-1	100.0	0-0	0.0
09/16/2023	BYU	L	31-38	1-2	50.0	0-0	0.0	0-0	0.0	0-1	0.0	1-1	100.0	0-0	0.0
09/23/2023	at LSU	L	31-34	1-1	100.0	0-0	0.0	0-0	0.0	1-1	100.0	0-0	0.0	0-0	0.0
09/30/2023	vs Texas A&M	L	22-34	0-1	0.0	0-0	0.0	0-1	0.0	0-0	0.0	0-0	0.0	0-0	0.0
10/07/2023	at Ole Miss	L	20-27	1-1	100.0	1-1	100.0	0-0	0.0	0-0	0.0	0-0	0.0	0-0	0.0
10/14/2023	at Alabama	L	21-24	0-0	0.0	0-0	0.0	0-0	0.0	0-0	0.0	0-0	0.0	0-0	0.0
10/21/2023	Mississippi St.	L	3-7	1-4	25.0	0-0	0.0	0-0	0.0	0-1	0.0	1-3	33.3	0-0	0.0
11/04/2023	at Florida	Wot1	39-36	0-0	0.0	0-0	0.0	0-0	0.0	0-0	0.0	0-0	0.0	0-0	0.0
11/11/2023	Auburn	L	10-48	1-1	100.0	0-0	0.0	1-1	100.0	0-0	0.0	0-0	0.0	0-0	0.0
11/18/2023	FIU	W	44-20	1-1	100.0	0-0	0.0	1-1	100.0	0-0	0.0	0-0	0.0	0-0	0.0
Arkansas					60.0	1-1	100.0	4-5	80.0	1-4	25.0	3-5	60.0	0-0	0.0
Opponents					40.0	1-2	50.0	0-0	0.0	1-3	33.3	2-5	40.0	0-0	0.0

ARKANSAS TIME OF POSSESSION

Date	Opponent		Score	Overall	1st Qtr	2nd Qtr	3rd Qtr	4th Qtr	Overtime
09/02/2023	Western Caro.	W	56-13	29:17	06:37	09:48	06:35	06:17	00:00
09/09/2023	Kent St.	W	28-6	32:16	03:25	06:31	08:21	13:59	00:00
09/16/2023	BYU	L	31-38	35:10	09:40	09:04	08:10	08:16	00:00
09/23/2023	at LSU	L	31-34	34:22	08:20	10:35	08:16	07:11	00:00
09/30/2023	vs Texas A&M	L	22-34	29:27	08:21	08:20	05:11	07:35	00:00
10/07/2023	at Ole Miss	L	20-27	32:32	08:19	08:10	10:05	05:58	00:00
10/14/2023	at Alabama	L	21-24	30:11	07:58	06:47	07:47	07:39	00:00
10/21/2023	Mississippi St.	L	3-7	31:25	06:28	06:58	09:33	08:26	00:00
11/04/2023	at Florida	Wot1	39-36	29:46	07:19	06:36	06:22	09:29	00:00
11/11/2023	Auburn	L	10-48	21:45	06:28	06:52	05:30	02:55	00:00
11/18/2023	FIU	W	44-20	33:52	04:50	09:53	08:10	10:59	00:00
	Arkansas		Total	340:03	77:45	89:34	84:00	88:44	00:00
	Opponents		Total	319:57	71:08	91:33	61:43	95:33	00:00
			Avg.	29:05	06:28	08:19	05:37	08:41	00:00

ARKANSAS PASSING GAME-BY-GAME STATISTICS

#1 KJ Jefferson	Comp	Att	Int	Pct	Yards	TD	Long	Sacked	Effic.
Western Caro.	18	23	0	78.3	246	3	65	1-13	211.1
Kent St.	13	19	0	68.4	136	2	36	2-15	163.3
BYU	24	35	1	68.6	247	1	30	4-19	131.6
LSU	21	31	2	67.7	289	3	59	4-27	165.1
Texas A&M	9	17	1	52.9	132	1	48	7-41	125.8
Ole Miss	25	39	2	64.1	250	2	34	5-33	124.6
Alabama	14	24	0	58.3	150	2	25	4-38	138.3
Mississippi St.	19	31	1	61.3	97	0	19	4-36	81.1
Florida	20	31	1	64.5	255	2	48	5-21	148.5
Auburn	10	16	0	62.5	116	0	35	4-20	123.4
FIU	15	28	0	53.6	187	3	32	1-8	145.0
Totals	188	294	8	63.9	2105	19	65	41-271	140.0

#6 Jacolby Criswell	Comp	Att	Int	Pct	Yards	TD	Long	Sacked	Effic.
Western Caro.	2	2	0	100.0	28	1	14	0-0	382.6
Auburn	2	4	0	50.0	19	1	11	1-8	172.4
FIU	1	1	0	100.0	0	0	0	0-0	100.0
Totals	5	7	0	71.4	47	2	14	1-8	222.1

ARKANSAS RUSHING/RECEIVING GAME-BY-GAME STATISTICS

Player	No-Yds/TD	WCU	KentSt	BYU	LSU	TA&M	ОМ	Bama	MSU	UF	AUB	FIU
KJ Jefferson	159-432/2	5-11/1	13-48/0	13-21/0	16-48/0	183/0	17-11/0	14-26/0	16-38/0	17-92/1	15-50/0	15-90/0
Rashod Dubinion	82-260/1	3-15/0	10-34/1	13-47/0	15-78/0	6-3/0	4-10/0	14-26/0	14-47/0	DNP	1-3/0	23/0
AJ Green	63-312/2	4-22/0	15-82/0	9-86/2	3-0/0	1-5/0	-	6-44/0	4-13/0	10-34/0	2-3/0	9-23/0
Raheim Sanders	62-209/2	15-42/2	DNP	DNP	DNP	11-34/0	8-15/0	DNP	DNP	18-103/0	8-0/0	2-15/0
Dominique Johnson	26-112/1	3-14/0	7-8/0	2-14/0	2-3/0	1-2/0	DNP	2-4/0	3-5/0	DNP	-	6-62/1
Isaiah Augustave	20-122/0	4-20/0	-	-	-	2-1/0	-	-	-	-	DNP	14-101/0
Jacolby Criswell	8-67/0	1-0/0	DNP	6-64/0	1-3/0							
Isaiah Sategna	1-28/0	-	-	-	-	-	-	-	-	-	-	1-28/0
Tyrone Broden	1-9/0	-	-	1-9/0	-	-	-	-	-	-	-	-
Max Fletcher	1-8/0	-	-	-	1-8/0	-	-	-	-	-	-	-
Jaedon Wilson	1-4/0	-	-	-	-	-	-	-	-	-	-	1-4/0
Andrew Armstrong	1-3/0	-	-	-	-	-	-	-	-	-	-	1-3/0
Isaac TeSlaa	1-0/0	-	-	1-0/0	-	-	-	-	-	-	-	-

Receiving

receiving												
Player	No-Yds/TD	WCU	KentSt	BYU	LSU	TA&M	ОМ	Bama	MSU	UF	AUB	FIU
Andrew Armstrong	52-724/4	5-78/1	4-21/2	9-98/0	6-76/0	3-78/1	8-86/0	4-48/0	4-35/0	3-103/0	2-34/0	4-67/0
Isaac TeSlaa	32-317/2	3-66/1	3-51/0	4-26/0	3-31/0	1-0/0	1-7/0	4-25/0	2-11/0	4-31/0	3-32/1	4-37/0
Luke Hasz	16-253/3	2-19/0	3-26/0	4-78/1	6-116/2	1-14/0	DNP	DNP	DNP	DNP	DNP	DNP
Jaedon Wilson	15-199/2	3-83/1	2-31/0	2-16/0	-	-	1-6/0	-	2-7/0	2-25/0	-	3-31/1
Tyrone Broden	15-109/3	1-3/0	-	1-12/0	3-31/1	-	2-23/0	-	2-15/0	3-15/1	1-6/0	2-4/1
Isaiah Sategna	14-127/2	2-14/0	-	1-5/0	-	1-2/0	-	2-19/1	27/0	3-22/0	1-35/0	2-37/1
Rashod Dubinion	14-85/1	1-1/0	-	1-7/0	3-35/0	-	2-15/0	1-14/1	5-11/0	DNP	1-2/0	-
Ty Washington	11-170/2	-	-	-	-	-	7-90/2	1-24/0	1-19/0	2-37/0	DNP	DNP
Raheim Sanders	10-75/0	24/0	DNP	DNP	DNP	2-36/0	3-26/0	DNP	DNP	2-14/0	1-3/0	-
AJ Green	5-14/1	-	1-7/0	1-7/0	-	-	13/0	15/0	-	1-8/1	-	-
Nathan Bax	3-26/0	-	-	-	-	-	DNP	-	-	-	2-15/0	1-11/0
Var'Keyes Gumms	2-27/0	-	-	-	-	1-2/0	DNP	1-25/0	-	-	-	-
Dominique Johnson	2-4/0	-	-	12/0	-	-	DNP	-	1-6/0	DNP	-	-
Davion Dozier	1-14/1	1-14/1	DNP	DNP	DNP	DNP	DNP	DNP	DNP	DNP	-	-
Francis Sherman	1-8/0	-	-	-	DNP	-	-	-	-	-	1-8/0	-

ARKANSAS RETURNS GAME-BY-GAME STATISTICS

Punt Returns

Player	No-Yds	wcu	KentSt	BYU	LSU	TA&M	ОМ	Bama	MSU	UF	AUB	FIU
Isaiah Sategna	14-181	2-51	1-8	3-95	-	1-3	1-2	2-5	-	2-17	-	2-0

Kick Returns

Player	No-Yds	wcu	KentSt	BYU	LSU	ТА&М	ОМ	Bama	MSU	UF	AUB	FIU
Isaiah Sategna	22-495	2-46	1-17	3-74	1-19	3-82	-	2-36	1-24	3-69	2-28	4-100

Interceptions Returns

Player	No-Yds	wcu	KentSt	BYU	LSU	ТА&М	ОМ	Bama	MSU	UF	AUB	FIU
Dwight McGlothern	3-73	1-16	-	-	1-15	-	DNP	DNP	DNP	-	1-42	-
Alfahiym Walcott	3-32	-	-	-	-	-	-	-	1-0	-	-	2-32
Brad Spence	1-85	1-85	-	-	-	-	-	-	-	DNP	-	-
Antonio Grier	1-25	DNP	1-25	-	-	-	-	-	-	-	-	-
Lorando Johnson	1-20	-	-	-	-	1-20	-	-	-	-	-	-
Jayden Johnson	1-0	1-0	-	-	-	-	-	-	-	-	-	-
Jaylon Braxton	1-0	-	-	-	-	-	-	DNP	-	-	1-0	DNP
Hudson Clark	1-0	1-0	-	-	-	-	-	-	-	-	-	-

Fumble Returns

Player	No-Yds	wcu	KentSt	BYU	LSU	TA&M	ОМ	Bama	MSU	UF	AUB	FIU
Jaylon Braxton	1-33	-	-	-	-	-	-	DNP	-	1-33	-	DNP
Hudson Clark	1-1	-	-	1-1	-	-	-	-	-	-	-	-
Antonio Grier	1-0	DNP	-	-	-	1-0	-	-	-	-	-	-
TJ Metcalf	1-0	1-0	-	-	-	-	-	-	-	-	-	-
Brad Spence	1-0	-	-	-	-	1-0	-	-	-	DNP	-	-

ARKANSAS TACKLES FOR LOSS GAME-BY-GAME STATISTICS

Player	UA-A	Total	wcu	KentSt	BYU	LSU	TA&M	ОМ	Bama	MSU	UF	AUB	FIU
Landon Jackson	10-7	13.5	1.5-12	1.5-17	3.0-13	-	1.0-1	-	3.5-24	-	1.0-4	0.5-0	1.5-7
Trajan Jeffcoat	7-3	8.5	-	2.0-11	2.0-5	-	-	3.0-13	-	-	-	1.0-5	0.5-4
Jaheim Thomas	4-5	6.5	1.5-8	2.0-8	1.0-3	0.5-1	-	1.0-1	0.5-3	-	-	-	-
Chris Paul Jr.	3-5	5.5	-	1.0-6	1.5-6	-	1.0-1	-	DNP	1.0-2	1.0-2	-	-
Lorando Johnson	4-0	4.0	1.0-7	-	-	-	-	-	-	1.0-1	2.0-3	-	-
Nico Davillier	3-1	3.5	-	-	-	-	-	1.5-5	-	1.0-4	-	-	1.0-1
Hudson Clark	3-1	3.5	1.0-5	-	-	-	-	1.0-4	0.5-3	-	-	-	1.0-7
Keivie Rose	2-3	3.5	1.5-8	0.5-6	-	1.0-8	-	-	-	0.5-0	-	-	-
Dwight McGlothern	3-0	3.0	1.0-4	-	-	-	1.0-3	DNP	DNP	DNP	1.0-2	-	-
Eric Gregory	2-1	2.5	-	0.5-1	-	-	1.0-1	-	-	-	1.0-4	-	-
Taurean Carter	1-3	2.5	1.0-4	0.5-1	0.5-0	-	-	-	-	-	-	-	0.5-5
John Morgan III	2-0	2.0	-	1.0-6	1.0-6	-	-	DNP	-	-	-	-	-
Anthony Booker Jr.	1-2	2.0	1.0-1	0.5-0	-	DNP	-	-	-	-	-	-	0.5-0
Jashaud Stewart	1-2	2.0	DNP	1.0-3	-	DNP	DNP	DNP	0.5-4	0.5-1	-	DNP	DNP
Cameron Ball	1-1	1.5	-	-	-	0.5-0	-	-	DNP	1.0-2	-	-	-
Jayden Johnson	1-1	1.5	-	0.5-0	-	-	-	-	-	1.0-4	-	-	-
Brad Spence	1-1	1.5	-	-	-	-	-	0.5-1	-	-	DNP	1.0-5	-
Malik Chavis	1-0	1.0	DNP	DNP	DNP	DNP	-	1.0-11	-	-	-	-	-
Jordan Crook	0-2	1.0	-	-	-	-	-	-	-	-	-	-	1.0-6
Alfahiym Walcott	0-1	0.5	-	-	-	-	-	-	-	-	-	0.5-1	-
Jaheim Singletary	0-1	0.5	0.5-1	-	-	-	-	-	-	-	-	DNP	DNP

ARKANSAS SACKS GAME-BY-GAME STATISTICS

Player	UA-A	Total	wcu	KentSt	BYU	LSU	TA&M	ОМ	Bama	MSU	UF	AUB	FIU
Landon Jackson	5-3	6.5	-	1-15	1-9	-	-	-	3.5-24	-	-	-	1-6
Trajan Jeffcoat	3-2	4	-	1.5-9	-	-	-	1-5	-	-	-	1-5	0.5-4
Jaheim Thomas	2-3	3.5	-	1.5-8	1-3	0.5-1	-	-	0.5-3	-	-	-	-
Keivie Rose	2-1	2.5	1-7	0.5-6	-	1-8	-	-	-	-	-	-	-
John Morgan III	2-0	2	-	1-6	1-6	-	-	DNP	-	-	-	-	-
Chris Paul Jr.	1-2	2	-	1-6	-	-	-	-	DNP	-	1-2	-	-
Taurean Carter	1-1	1.5	1-4	-	-	-	-	-	-	-	-	-	0.5-5
Nico Davillier	1-0	1	-	-	-	-	-	-	-	1-4	-	-	-
Lorando Johnson	1-0	1	-	-	-	-	-	-	-	-	1-2	-	-
Malik Chavis	1-0	1	DNP	DNP	DNP	DNP	-	1-11	-	-	-	-	-
Eric Gregory	1-0	1	-	-	-	-	-	-	-	-	1-4	-	-
Jordan Crook	0-2	1	-	-	-	-	-	-	-	-	-	-	1-6
Cameron Ball	0-1	0.5	-	-	-	0.5-0	-	-	DNP	-	-	-	-
Anthony Booker Jr.	0-1	0.5	-	0.5-0	-	DNP	-	-	-	-	-	-	-
Hudson Clark	0-1	0.5	-	-	-	-	-	-	0.5-3	-	-	-	-
Jashaud Stewart	0-1	0.5	DNP	-	-	DNP	DNP	DNP	0.5-4	-	-	DNP	DNP

ARKANSAS TOTAL TACKLES GAME-BY-GAME STATISTICS

Player	S-A	Total	wcu	KentSt	BYU	LSU	TA&M	ОМ	Bama	MSU	UF	AUB	FIU
Jaheim Thomas	38-49	87	4-4	3-9	7-3	2-11	4-1	5-6	6-4	0-5	4-1	3-5	-
Chris Paul Jr.	25-42	67	1-4	3-2	3-4	3-5	7-2	0-3	DNP	3-9	1-4	2-6	2-3
Alfahiym Walcott	33-22	55	2-1	1-1	2-1	5-3	3-2	3-4	4-0	1-4	4-1	6-2	2-3
Jayden Johnson	26-29	55	4-1	3-5	1-1	1-2	2-3	4-7	1-2	4-1	2-1	2-4	2-2
Hudson Clark	26-20	46	2-0	0-1	2-0	5-3	5-1	2-2	4-1	1-4	1-4	2-3	2-1
Landon Jackson	22-20	42	2-2	1-1	4-0	0-1	2-1	1-4	7-4	2-2	1-0	1-2	1-3
Antonio Grier	10-20	30	DNP	1-2	-	-	1-1	1-4	2-5	-	1-2	1-3	3-3
Lorando Johnson	19-8	27	2-0	0-1	0-1	1-2	1-1	4-1	2-0	1-1	4-1	1-0	3-0
Cameron Ball	5-22	27	0-2	1-3	0-1	1-5	0-2	0-2	DNP	1-3	0-1	1-3	1-0
Jordan Crook	7-17	24	1-1	0-1	-	-	2-3	1-3	0-2	0-1	1-0	0-4	2-2
Taurean Carter	5-19	24	2-1	0-4	1-3	0-1	1-0	0-1	-	0-1	1-2	0-5	0-1
Jaylon Braxton	11-9	20	2-1	-	1-1	-	2-1	1-2	DNP	0-2	3-1	2-1	DNP
Anthony Booker Jr.	5-12	17	1-0	0-1	0-1	DNP	-	0-3	1-0	-	1-3	2-3	0-1
Dwight McGlothern	16-0	16	1-0	-	3-0	3-0	2-0	DNP	DNP	DNP	5-0	1-0	1-0
Eric Gregory	8-8	16	1-0	1-2	0-1	0-2	2-0	1-1	0-1	-	1-1	2-0	-
Trajan Jeffcoat	7-9	16	-	1-2	2-0	-	0-1	3-1	0-1	-	0-3	1-0	0-1
Brad Spence	7-9	16	0-2	1-2	1-0	-	2-2	0-2	1-1	-	DNP	2-0	-
TJ Metcalf	9-6	15	4-0	-	1-0	-	-	-	1-1	-	2-1	1-4	-
Jaheim Singletary	9-5	14	4-2	0-1	-	2-1	2-1	-	1-0	-	-	DNP	DNP
Keivie Rose	6-8	14	1-1	2-1	0-1	1-0	1-0	0-1	-	0-1	1-0	0-2	0-1
Kee'yon Stewart	8-2	10	DNP	1-0	0-1	DNP	-	-	4-0	-	-	-	3-1
Nico Davillier	4-6	10	0-1	0-1	-	-	-	1-1	-	1-0	-	1-2	1-1
John Morgan III	4-6	10	0-1	1-1	1-0	-	0-1	DNP	-	-	2-0	-	0-3
Zach Williams	2-7	9	-	0-2	-	-	-	0-1	1-0	0-1	0-2	0-1	1-0
Jashaud Stewart	2-5	7	DNP	1-1	1-1	DNP	DNP	DNP	0-1	0-2	-	DNP	DNP
Mani Powell	3-2	5	-	-	1-1	DNP	0-1	DNP	1-0	-	1-0	-	-
Malik Chavis	2-3	5	DNP	DNP	DNP	DNP	-	1-1	0-1	0-1	1-0	-	-
Jon Hill	0-4	4	0-4	DNP	DNP	DNP	DNP	DNP	DNP	DNP	DNP	DNP	DNP
LaDarrius Bishop	2-1	3	0-1	-	-	-	-	-	-	DNP	-	2-0	-
AJ Green	2-0	2	-	-	1-0	-	-	-	-	-	1-0	-	-
Patrick Kutas	2-0	2	-	-	1-0	-	-	1-0	-	-	-	DNP	DNP
Jaylen Lewis	0-2	2	0-2	DNP	DNP	DNP	DNP	DNP	DNP	DNP	DNP	DNP	DNP
Kyle Thompson	0-2	2	0-2	DNP	DNP	DNP	DNP	DNP	DNP	DNP	DNP	DNP	DNP
Ian Geffrard	0-2	2	0-2	DNP	DNP	-	-	-	DNP	DNP	DNP	DNP	DNP
Andrew Armstrong	1-0	1	-	-	-	-	-	-	-	-	-	1-0	-
Tyrone Broden	1-0	1	1-0	-	-	-	-	-	-	-	-	-	-
Alex Sanford	1-0	1	-	-	DNP	-	-	-	-	-	1-0	-	-
Quincy Rhodes Jr.	1-0	1	1-0	DNP	DNP	DNP	-	-	-	-	-	-	-
Dylan Hasz	0-1	1	0-1	-	-	-	-	-	-	-	-	-	-
Eli Stein	0-1	1	-	-	0-1	-	-	-	-	-	-	-	-

ARKANSAS FUMBLES GAME-BY-GAME STATISTICS

Fumbles

Player	No-Lost	wcu	KentSt	BYU	LSU	TA&M	ОМ	Bama	MSU	UF	AUB	FIU
KJ Jefferson	12-1	1-0	-	2-0	2-0	-	2-0	-	2-1	2-0	1-0	-
Isaiah Sategna	2-0	-	-	-	-	2-0	-	-	-	-	-	-
AJ Green	1-1	-	-	-	-	-	-	-	-	1-1	-	-
Raheim Sanders	1-1	-	DNP	DNP	DNP	-	-	DNP	DNP	-	1-1	-

Fumbles Forced

Player	Number	wcu	KentSt	BYU	LSU	TA&M	ОМ	Bama	MSU	UF	AUB	FIU
Dwight McGlothern	1	-	-	1	-	-	DNP	DNP	DNP	-	-	-
Cameron Ball	1	-	-	-	-	-	-	DNP	1	-	-	-
John Morgan III	1	-	-	1	-	-	DNP	-	-	-	-	-
Jayden Johnson	1	1	-	-	-	-	-	-	-	-	-	-
Jaylon Braxton	1	-	-	-	-	-	-	DNP	-	1	-	DNP
Jordan Crook	1	-	-	-	-	1	-	-	-	-	-	-

Fumbles Recovered

Player	Number	wcu	KentSt	BYU	LSU	TA&M	ОМ	Bama	MSU	UF	AUB	FIU
Antonio Grier	1	DNP	-	-	-	1	-	-	-	-	-	-
Jaylon Braxton	1	-	-	-	-	-	-	DNP	-	1	-	DNP
Hudson Clark	1	-	-	1	-	-	-	-	-	-	-	-
TJ Metcalf	1	1	-	-	-	-	-	-	-	-	-	-
Brad Spence	1	-	-	-	-	1	-	-	-	DNP	-	-

WEEKLY MEDIA SCHEDULE: MISSOURI

No media availability

Presser: Coach Pittman

TUES

Zoom: Student-Athletes

No media availability

No media availability

Missouri Kickoff - 3 p.m. TV - CBS

Postgame Presser Coach Pittman & Student-Athletes

No media availability

ARKANSAS COMMUNICATIONS



KYLE PARKINSON Associate AD/Communications

Cell(479) 387-4753 Email.....kparkin@uark.edu Twitter......@TheOtherKP



OLIVER GRIGG Assistant Director/Communications

Cell (479) 502-6577 Email.....ogrigg@uark.edu Twitter.....@Oliver Grigg



GRACE TAFOLLA Assistant Director/Communications

Cell(319) 310-4576 Email.....gtafolla@uark.edu Twitter.....@GraceTafolla

Office: (479) 575-2751 Fax: (479) 575-7481

Fayetteville Press Box: (479) 575-6622 Little Rock Press Box: (501) 663-0514

Mailing Address:

Arkansas Communications P.O. Box 7777 Fayetteville, AR 72701

Overnight/Physical Address:

University of Arkansas **Arkansas Communications** 350 N Razorback Road Fayetteville, AR 72701

GAME CREDENTIAL REQUESTS

All requests for media and/or photo credentials must be made online at SportsSystems.com/Arkansas. Requests should be made at least 10 days in advance. Credentials must be requested and will be granted on a game-by-game basis only. No multi-game or full season credentials will be issued.

Credentials will not be mailed. They may be picked up beginning three hours prior to kickoff at the media will call station at the base of the elevator at both Donald W. Reynolds Razorback Stadium in Fayetteville and War Memorial Stadium in Little Rock. Photo identification is required when picking up credentials

ARKANSAS FTP SITE

An FTP site is available for members of the media. For more information concerning the FTP site, contact Michelle Glover (mlglover@uark.edu).

SEC COACHES TELECONFERENCE

In conjunction with the Southeastern Conference, head coach Sam Pittman will participate each week in the league's teleconference of football coaches. The teleconferences will be conducted each Wednesday from Aug. 30 to Nov. 15 from 10 a.m. CT to 12:30 p.m. CT.

Accredited media members only may access the broadcast-quality teleconference. Callers may participate in the question-and-answer session with an individual coach or all SEC coaches. For more information and the teleconference number, contact the SEC Media Relations Office at (205) 458-3000.

10 a.m	Brian Kelly, LSU
10:10 a.m	Kirby Smart, Georgia
10:20 a.m	Billy Napier, Florida
10:30 a.m	OPEN
10:40 a.m	Sam Pittman, Arkansas
10:50 a.m	Josh Heupel, Tennessee
11 a.m	Nick Saban, Alabama
11:10 a.m	Shane Beamer, South Carolina
11:20 a.m	Eliah Drinkwitz, Missouri
11:30 a.m	Elijah Robinson, Texas A&M
11:40 a.m	Mark Stoops, Kentucky
11:50 a.m	Greg Knox, Mississippi State
Noon	Lane Kiffin, Ole Miss
12:10 p.m	Hugh Freeze, Auburn
12:20 p.m	Clark Lea, Vanderbilt

SAM PITTMAN LIVE

"Sam Pittman Live," Coach Pittman's weekly radio show presented by Lindsey and Westrock Coffee Company airs on Wednesday nights starting at 7 p.m. For the 14th straight year, the one-hour radio show will be broadcast live from the Catfish Hole.

The show will be carried throughout the state of Arkansas on the Razorback Sports Network and locally in Fayetteville on 105.3 FM, 99.5 FM, 92.1 FM and 1290 AM.

RAZORBACK FOOTBALL WITH SAM PITTMAN

"Razorback Football with Sam Pittman" is the official television coach's show of Razorback football. The one-hour show will air statewide and throughout the region on numerous television affiliates.

A total of 12 shows will air throughout the season on the following stations: KATV (Sunday at 10:30 p.m.), KFSM (Sunday at 10:30 p.m.) and KNXW (Sunday at 9:30

RADIO AFFILIATES

Batesville	KWOZ-FM	103.3
Camden	KCXY-FM	95.3
Camden	KAMD-FM	97.1
Crossett	KAGH-FM	104.9
Crossett	KAGH-AM	800
DeQueen	KDQN-FM	92.1
DeWitt	KDEW-FM	97.3
El Dorado	KMRX-FM	96.1
Fayetteville	KQSM-FM	92.1
Fayetteville	KAKS-FM	99.5
Fayetteville	K237GR	95.3
Forrest City	KBFC-FM	93.5
Fort Smith	KERX-FM	95.3
Glenwood	KHGZ-FM	98.9
Glenwood	KHGZ-AM	670
Hot Springs/Mena	KTTG-FM	96.3
Jonesboro	KEGI-FM	100.5
Joplin, Mo	KHST-FM	101.7
Little Rock	KABZ-FM	103.7
Magnolia	KZHE-FM	100.5
Marshall	KBCN-FM	104.3
Mena	KENA-FM	104.1
Monett, Mo	KKBL-FM	95.9
Monticello	KGPQ-FM	99.9
Morrilton	KCON-FM	99.3
Mountain Home	KOMT-FM	93.5
Ozark	KDYN-FM	96.7
Ozark	KDYN-AM	1540
Searcy	KRZS-FM	99.1
Texarkana	KKTK-AM	1400
Tulsa, Okla	KYAL-FM	99.9
Tulsa, Okla	KYAL-AM	1550
Wynne	KWYN-FM	92.5