

FOOTBALL GAME NOTES

2024 SCHEDULE

DATE	OPPONENT/TV	TIME (CT)
Sept. 1	vs. USC^ (ABC)	L, 27-20
Sept. 7	vs. Nicholls (SECN+/ESPN+)	W, 44-21
Sept. 14	at South Carolina* (ABC)	W, 36-33
Sept. 21	vs. UCLA (ABC)	W, 34-17
Sept. 28	vs. South Alabama (SECN)	W, 42-10
Oct. 12	vs. Ole Miss* (ABC)	W, 29-26
Oct. 19	at Arkansas* (ESPN)	6.00
OCL. 19	at Ai Kai isas" (ESPIN)	6:00 p.m.
Oct. 19	at Texas A&M* (TBA)	Flex
	• • •	
Oct. 26	at Texas A&M* (TBA)	Flex
Oct. 26 Nov. 9	at Texas A&M* (TBA) vs. Alabama* (TBA)	Flex Flex
Oct. 26 Nov. 9 Nov. 16	at Texas A&M* (TBA) vs. Alabama* (TBA) at Florida* (TBA)	Flex Flex Flex
Oct. 26 Nov. 9 Nov. 16 Nov. 23	at Texas A&M* (TBA) vs. Alabama* (TBA) at Florida* (TBA) vs. Vanderbilt* (TBA)	Flex Flex Flex Night

* - Denotes SEC Games | ^ - neutral site All dates & times are Central and Subject to Change

COACH LOCATIONS

On The Field

Brian Kelly, Head Coach Blake Baker, Defensive Coordinator Bo Davis, Defensive Line Coach Brad Davis, Offensive Line Coach Cortez Hankton, Co-OC/Wide Receivers Coach Kevin Peoples, Edge Rushers Coach Corey Raymond, Secondary Coach Frank Willson III, Running Backs Coach

In The Press Box

Slade Nagle, Special Teams Coordinator/TE Jake Olsen, Safeties Coach Joe Sloan, Offensive Coordinator/QB Coach

BY THE NUMBERS

Sacks allowed by LSU this year (fewest in the SEC)

18

Second half points allowed (1 TD, 4 FGs) in 2 SEC games

LSU has thrown a TD pass in 21 straight games

ON THE AIR



Chris Blair, Play-By-Play Jacob Hester, Analyst Gordy Rush, Reporter



Mark Jones, Plav-bv-Plav Roddy Jones, Analyst Quint Kessenich, Reporter

LSU Media Central

Media can access the current media guide, updated statistics and game notes all in one location at www.LSUsports.net/media.

GAME SEVEN



October 19, 2024 Razorback Stadium · Fayetteville, Ark. 6:00 p.m. CT · ESPN



Record 5-1, 2-0 SEC Ranking 8 - AP | 8 - Coaches Oct. 12, 2024 vs. Ole Miss Last Game

W, 29-26 (OT)

Head Coach Brian Kelly Career Record 309-105-2 Record at LSU 25-8 BK vs. Arkansas 2-0 LSU vs. Arkansas 44-23-2

Arkansas

Record 4-2, 2-1 SEC

Ranking NR - AP | NR - Coaches Oct. 5. 2024 vs. Tennessee Last Game

W, 19-14

Head Coach Sam Pittman

Career Record 27-27 Record at Arkansas 27-27

Top 10 LSU Travels To Face Arkansas in Annual Battle for the Boot

LSU (5-1, 2-0 SEC), ranked No. 8 in both polls, plays the first of two straight SEC road games on Saturday when the Tigers travel to face Arkansas (4-2, 2-1 SEC) at 6 p.m. The game will be televised on ESPN with Mark Jones (pxp), Roddy Jones (analyst) and Quint Kessenich (sideline) on the call. LSU, winners of 5 straight, is coming off a thrilling 29-26 overtime win over No. 8 Ole Miss on Saturday, while Arkansas enjoyed an open date last week. The Razorbacks beat Top 10 Tennessee, 19-14, in their last action on Oct. 5. LSU beat the Razorbacks, 34-31, last year in Tiger Stadium. LSU has won 7 of the last 8 games in the series with the only loss during that span coming in Tiger Stadium in overtime, 16-13, in 2021. The game also serves as the annual Battle for the Boot, a 24-karat, 200-pound trophy shaped to resemble the states of Louisiana and Arkansas. The Battle for the Boot dates back to 1996 and LSU has won the trophy 19 times during that span and the Tigers currently have possession have the trophy. LSU enters the game averaging 34.2 points and 460.3 total yards per game (123.3 rushing, 337.0 passing). Defensively, LSU is allowing 22.3 points and 372.0 total yards per game (127.7 rushing, 244.3 passing). Junior QB Garrett Nussmeier leads the SEC in passing TDs (18). His 331.5 yards passing per game ranks No. 2 in the league and No. 6 nationally. In 5 games, Nussmeier has completed 160-of-249 passes for 1,989 yards, 18 TDs and 6 interceptions. Freshman Caden Durham leads the Tigers in rushing with 281 yards and 3 TDs on 41 carries. LSU has 4 players with at least 20 receptions led by TE Mason Taylor (33 rec., 323 yards, 1TD). Kyren Lacy leads the SEC in TD receptions (6). LBs Whit Weeks (59 tackles, 6.0 TFL, 1.5 sacks) and Greg Penn (47 tackles) lead the Tiger defense. DEs Bradyn Swinson (7 sacks, 8.5 TFL, 2 FF) and Sai'vion Jones (4.5 sacks, 5.5 TFL, 2 FF, 1 FR) have the most impact plays for the Tiger defense.

LSU Coach Brian Kelly: Winningest Active Coach In NCAA Football

Brian Kelly, in his third season with the Tigers, has guided LSU to a 25-8 overall mark. He entered 2024 riding a streak of seven straight 10-win seasons. Kelly is the winningest active coach in NCAA football (no matter division) with an on-field record of 309-105-2. After inheriting a roster with only 39 scholarship players, Kelly quickly turned LSU into a 10-win team in his first season in 2022 as the Tigers went 10-4 overall, beat Top 10 teams in Ole Miss and Alabama and won the SEC Western Division. Kelly, the most accomplished hire in LSU football history when he was named to the position in December of 2021, took over the program after 12 years and 113 wins at Notre Dame, His coaching resume includes 12 10-win seasons at the FBS level (7 at Notre Dame, 3 at Cincinnati, 2 at LSU), along with 15 bowl/CFP playoff appearances and 3 National Coach of the Year honors. He won two Division II National Championships at Grand Valley State.

QUICK NOTES

- · QB Garrett Nussmeier leads the SEC and ranks No. 4 in the nation in passing TDs with 18. He's coming off a 3-TD passing performance against Ole Miss, which included a game-tying TD with less than a minute remaining in the contest followed by the game-winner on LSU's first play in overtime.
- · In 7 career starts, Nussmeier has led LSU to a 6-1 mark. He's guided the Tigers to fourth quarter comebacks in 3 of his 7 starts, including last week vs. Ole Miss.
- · WR Kyren Lacy, who caught the game-winning TD pass on LSU's first play in overtime against Ole Miss, had his second straight 100-yard receiving game with 111 yards and a TD on 5 receptions vs. the Rebels. Lacy has 30 receptions for 463 vards and 6 TDs (No. 1 in SEC) in 2024.
- · LSU won its eighth game under Brian Kelly after trailing by double-figures in the first half last week vs. Ole Miss. LSU trailed 10-0 in the 2Q vs. Ole Miss and came back to win, 29-26, in overtime. Earlier this year, LSU trailed South Carolina, 17-0, in the 2Q and won, 36-33.
- · LSU is 7-3 under **BK** in games decided by one score. The list includes a 2-0 mark vs. Arkansas – LSU won 13-10 in Fayetteville (2022) and 34-31 in Tiger Stadium (2023). LSU is 2-1 in 1-score games in 2024.
- · The Ole Miss game marked only the third time in school history LSU won a game without leading until the final snap of the contest. The other 2 were a 9-6 OT win over Alabama in 2011 and a 16-13 OT win over Alabama in 2005 - both of those games were in Tuscaloosa.
- \cdot TE Mason Taylor is the first player at his position in LSU

history to catch 100 passes and have 1,000 receiving yards. Taylor has 107 career receptions for 1,085 yards and 5 TDs.

- · LB Whit Weeks had a career-best 18 tackles, including a sack for a 6-yard loss, in the win over Ole Miss. Whit Weeks currently leads the SEC in total tackles with 59 (9.83 per game).
- · DE Bradyn Swinson had his third game in 2024 with at least 2 sacks last week vs. Ole Miss. Swinson is No. 2 in the SEC and No. 5 nationally in sacks with 7.0.
- · LSU has recorded 19 sacks in its last 4 games (5 vs. South Carolina, 5 vs. UCLA, 3 vs. South Alabama, 6 vs. Ole Miss). LSU's ranks second in the SEC and No. 5 in the nation in total sacks (21). LSU's 3.5 sacks/game is No. 4 nationally and first
- · In its last 5 games, LSU has given up only 32 second half/ overtime points combined. LSU allowed only 9 points (3 field goals) in the second half and overtime last week against Ole Miss
- · LSU's starting offensive line has combined for 128 career starts at LSU. LT Will Campbell, a preseason All-America, and RG Miles Frazier lead the way with 32 starts apiece. RT Emery Jones (30), LG Garrett Dellinger (28) and C DJ Chester (6) round out the lineup.
- · LSU is riding back-to-back 10-win seasons, the first for LSU since going 10-3 in 2018 followed by a 15-0 mark and the national championship in 2019. LSU still reached the 10-win mark in both 2022 and 2023 after opening the season with

Arkansas Week

MONDAY Brian Kelly Press Conference 12:00 p.m. - Team Room in Football

TUESDAY Player Interviews 5:45 p.m. - Team Room in Football

Ops

WEDNESDAY Teleconference 10 a.m. - BK on call

THURSDAY **BK Post-Practice Press Conference** 4:45 p.m. - Team Room in Football Ops

> **Brian Kelly Radio** Show 7:00 p.m. - TJ Ribs on Acadian Thruway

No Media Availability

SATURDAY Gameday LSU at Arkansas 6:00 p.m. on ESPN No Media Availability

LSU Media Services

Brian Kelly Interviews

Monday Press Conference:

LSU head coach Brian Kelly meets with the media each Monday of game week in the Team Room at Football Ops. A link to download the press conference will be emailed to members of the media each Monday afternoon during the season. Email Michael Bonnette at mbonnet@lsu.edu to be placed on the distribution list.

Listen To Brian Kelly's Weekly Press Conference

Members of the media can access the audio portion of Coach Kelly's Weekly Press Conference each Monday starting at 12:00 p.m. CT at www.LSUsports.net/live or over the radio in the Baton Rouge area on 104.5 FM.

SEC Teleconference

The 16 SEC coaches are featured on a weekly teleconference each **Wednesday at 10** a.m. CT during the regular season. Coach Kelly speaks for 10 minutes starting at 10 a.m. Contact the LSU Sports Information Department to obtain the phone number to access the call.

Thursday Post-Practice

Coach Kelly meets with the media in a typical game week in the Team Meeting Room of the Football Ops Building at approx. 4:45 p.m. each Thursday during the regular

LSU Player Interviews

LSU players are available to the media during a typical game week on Tuesday at 5:45 p.m. in the Team Room at Football Ops. Members of the media are not permitted to contact players on their cell phones under any circumstance.

LSU Video Newsfeed

LSU will be distributing video interviews via BOX during the 2024 season. A link to download the newsfeed will be emailed to members of the media each Monday afternoon during the season. Email Michael Bonnette at mbonnet@lsu.edu to be placed on the distribution list.

LSU Football on Social Media

facebook.com/LSUfootball x.com/LSUfootball instagram.com/LSUfootball x.com/CoachBrianKelly x.com/LSUMediaAlerts LSUsports.net/connect







Communications Office (225) 578-8226

Michael Bonnette · Assoc. AD/Communications

Coach Kelly and Player Interview Requests | E-mail: mbonnet@lsu.edu

Kent Lowe · Sr. Assoc. Communications Director Credentials | E-mail: clowe@lsu.edu

Brandon Berrio · Executive Director of Social Media and Branding

E-mail: bberri1@lsu.edu

Kirby Koch · Graduate Assistant

E-mail: kkoch11@lsu.edu

Will Franques · Graduate Assistant

wfranq1@lsu.edu

Laura Starkey · Student Assistant

E-mail: lstark7@lsu.edu

South Stadium Productions

Zach Greenwell · Sr. Associate AD/External Affairs/ **Chief Communications Officer**

Branding | E-mail: zgreenwell@lsu.edu

Jason Feirman · Executive Director/Creative Design

Logos | E-mail: ifeirman@lsu.edu

Lindsey Thompson · Director of Football Design

Graphics | E-mail: lthompson1@lsu.edu

Gus Stark · Director of Football Photography

Photos | E-mail: astar18@lsu.edu

LSU Director of Digital Media

Todd Politz - todd@lsusp.com **Network Operations/SEC Network** John Schiebe - jschieb@lsu.edu **Director of Radio Broadcasting** Chris Blair - chris@lsusp.com

LSUsports.net/media

The Official Website of LSU Athletics is home to all the football information you need. Schedules, results, rosters, bios, statistics and game notes can be found and are always up to date. The Media section has SID emails, credential requests and branding information.

CollegePressBox.com

Collegepressbox is the official media website for Division I football. Access and download game notes, quotes, statistics, media guides, headshots, logos and more for all FBS schools, conferences, postseason games, awards and the College Football Playoff. For access, please register for an account at collegepressbox.com/register.



Brian Kelly

Head Coach

@CoachBrianKelly

Overall Record: 309-105-2 LSU Record: 25-8

- · Winningest Active NCAA Coach (309 victories)
- · SEC Western Division Champion 2022
- · National Coach of the Year 2009, 2012, 2018
- · College Football Playoff Berths 2018, 2020
- · BCS Championship Finalist 2012
- · All-Time Winningest Coach at Notre Dame (113)
- · NCAA Division II National Champion 2002, 2003

THE KELLY FILE

Year at LSU: Third Birthdate: October 25, 1961 in Everett, Mass. Wife: Paqui Children: Patrick, Grace, and Kenzel High School: St. John's Prepatory School (Danvers, Mass.) College: Assumption College (Mass.), 1983

OVERALL HEAD COACHING RECORD

SCHOOL	YEARS	OVERALL RECORD
Grand Valley State	1991-2003	118-35-2 (.761)
Central Michigan	2004-06	19-16 (.543)
Cincinnati	2006-09	34-6 (.850)
Notre Dame	2010-21	113-39 (.743)
LSU	2022-pres.	25-8 (.756)
Overall	1991-2024	309-105-2

PLAYING EXPERIENCE

1979-83 Assumption College (club) - Linebacker

COACHING EXPERIENCE

1987-89	Grand Valley State (graduate assistant)	
1989-90	Grand Valley State (defensive coordinator)	
1991-2003	Grand Valley State (head coach)	
2004-06	Central Michigan (head coach)	
2006-09	Cincinnati (head coach)	
2010-21	Notre Dame (head coach)	
2022-pres.	LSU (head coach)	

YEAR-BY-YEAR HEAD COACHING RECORD

YEAR	SCHOOL	OVERALL RECORD
1991	Grand Valley State	9-3
1992	Grand Valley State	8-3
1993	Grand Valley State	6-3-2
1994	Grand Valley State	8-4
1995	Grand Valley State	8-3
1996	Grand Valley State	8-3
1997	Grand Valley State	9-2
1998	Grand Valley State	9-3
1999	Grand Valley State	5-5
2000	Grand Valley State	7-4
2001	Grand Valley State	13-1
2002	Grand Valley State	14-0
2003	Grand Valley State	14-1
2004	Central Michigan	4-7
2005	Central Michigan	6-5
2006	Central Michigan	9-4
2006	Cincinnati	1-0
2007	Cincinnati	10-3
2008	Cincinnati	11-3
2009	Cincinnati	12-0
2010	Notre Dame	8-5
2011	Notre Dame	8-5
2012	Notre Dame	12-1
2013	Notre Dame	9-4
2014	Notre Dame	8-5
2015	Notre Dame	10-3
2016	Notre Dame	4-8
2017	Notre Dame	10-3
2018	Notre Dame	12-1
2019	Notre Dame	11-2
2020	Notre Dame	10-2
2021	Notre Dame	11-1
2022	LSU	10-4
2023	LSU	10-3
2024	LSU	5-1
TOTAL		309-105-2

When Brian Kelly was hired away from Notre Dame in December of 2021, LSU announced at the time that "the search for LSU Football's next championship head coach is over."

Willel Blain Kelly Was Illied away froll in Note Daffiel In December of 2021. LSU announced at the time that "the search for LSU Football's next championship head coach is over."

The most accomplished hire in program history with 309 career victories, Kelly wasted little time in making his impact felt, leading the Tigers to a 10-win season and the SEC Western Division title in his first year. Despite inheriting a roster with only 39 scholarship players remaining from the 2021 season, Kelly led the Tigers to Top 10 wins over Ole Miss and Alabama along with road victories over Auburn, Florida and Arkansas in his first year with the Tigers.

LSU capped the 2022 season with a resounding 63-7 win over Purdue in the Citrus Bowl completing one of the biggest turnarounds in college football.

Building off of the 2022 season, Kelly again guided the Tigers to a 10-win season capped with a victory over Wisconsin in the ReliaQuest Bowl. In doing so, Kelly joined Miles as the only coaches in LSU history to led the Tigers to 10-wins seasons in their first two years with the program. Kelly has now won at least 10 games for seven straight years, the longest active streak among all FBS coaches.

Behind the play of Heisman Trophy quarterback Jayden Daniels, LSU won seven of its final eight games to finish with a 10-3 record. All three of LSU's losses came to teams either in the CFP Playoffs (Alabama) or playing in a New Year's Six Bowl (Florida State, Ole Miss). LSU's signature win came in a 49-39 victory over Missouri – a team that finished ranked No. 9 in the nation.

In 2023, the Tigers featured the top offense in college football, leading the nation in scoring (45.5) and total yards (543.5). LSU was the only FBS team to rank among the Top 10 in both rushing (No. 10 at 204.5) and passing (33.9) yards per game.

Behind an offensive line that was a finalist for the Joe Moore Award, LSU topped 40-points and the 500-yard mark nine times in 2023. Daniels became only the fifth player in SEC history to account for 50 touchdowns (40

yards.
In LSU's November win over Florida, the Tigers racked up 701 total yards – the most ever given up by the Gators – with Daniels setting the SEC record for total yards with 606. In that game, Daniels became the first player in FBS history to rush for 200 yards (234) and pass for 350 yards (376) in a game. A week later, Daniels tied Joe Burrow's LSU record for touchdowns in a game with eight [2] sushing 6 passing)

in FBS history to rush for 200 yards (234) and pass for 350 yards (376) in a game. A week later, Daniels tied Joe Burrow's LSU record for touchdowns in a game with eight (2 rushing, 6 passing).

Daniels solidified his standing as the Heisman Trophy favorite against Texas A&M when he directed the Tigers to three fourth quarter touchdowns as LSU overcame a 10-point third quarter deficit to beat the Aggies, 42-30. In what was his final game as a Tiger, Daniels accounted for four touchdowns and 355 yards (120 rushing, 235 passing) against Texas A&M.

LSUs 2023 offense ranked No. 2 in program history for points in a season (592), points per game (45.5), total yards (7,065), total yards per game (34.5), passing yards (4.406) and passing yards of yards (36.904). Nabers led the nation in receiving yards per game (120.7), catching an SEC-best 89 passes for 1,569 yard and 14 touchdowns. Teammate Brian Thomas Jr. led the nation in receiving TD's with 17. The duo combined for 157 receptions for 2746 yards and 31 touchdowns making them the most productive tandem in the FBS.

In his first year at LSU, the Tiger offense gave a glimpse into what the 2023 season may hold. After a slow start – LSU completed only eight passes for 80 yards in a win over Auburn on Oct. 1 – the Tigers found their identity beginning with a 45-35 victory over Florida in Gainesville two weeks later.

A week later, Kelly picked up his first Top 10 win at LSU as the Tigers rolled past No. 7 Ole Miss, 45-20, in Tiger Stadium. Following an open date, the Tigers picked up their second consecutive Top 10 win, knocking off No. 6 Alabama, 32-31, in Death Valley.

Down a touchdown after Alabama's first possession in overtime, Daniels scored on a 25-yard run on LSU's first play pulling the Tigers to within 31-30. Instead of kicking the extra-point to send the game into a second overtime, Kelly opted to go for two setting the stage for one of Tiger Stadium's lop one of the top moments.

With 102.000 fans on their feet, Daniels found tight end Mason Taylor in the

a successful two-point conversion, sending Tiger Stadium into a frenzy.

That call – and that game – are widely considered two of the top moments in the history of Tiger Stadium. The victory over Alabama put LSU in the driver's seat in the SEC Western Division as the Tigers went on to claim a spot in the league's title game with a win over Arkansas in Fayetteville the following week.

Kelly became only the fourth first-year coach in SEC history to lead a team to the league's championship game, joining Les Miles (LSU in 2005), Gus Malzahn (Auburn in 2013) and Jim McElwain (Florida, 2015).

Kelly and Paul Dietzel are the only coaches in LSU history to lose a season-opener and still go on to win 10 games. Kelly has now done it twice – 2022 and 2023 –

while Dietzel did it in 1961.
LSU's 2022 season saw the Tigers rack up some of the top offensive numbers in school history – at the time ranking No. 2 in program record books for total yards (6,344). No. 3 in yards per game (453.1) and total passing yards (3,770). The 2022 set the program mark for rushing touchdowns with 39, breaking the previous record of 37 set in 2013.
Kelly, who has more victories than any active coach in major college football with 309, was named LSU's 34th head football coach on December 1, taking over a program that has won four national championships. He joined the Tigers after 12 seasons at Notre Dame.
In 34 years as a collegiate head coach, Kelly has put together a 309-105-2 overall mark and is the winningest coach in Notre Dame history. He's now won 10 or more games 12 times at the FBS level and he's reached doubledigit win 18 times in his 34-year coaching career. He's had teams win nine games on five other occasions.
Other coaching stops for Kelly include 13 seasons at Grand Valley State, three at Central Michigan, four at Cincinnati, and 12 at Notre Dame.
His overall mark of 309-104-2 puts him ahead of North Carolina's Mack Brown (279) on the list of most victories by an active FBS head coach. Only twice during Kelly's 34-year coaching career has he had a team finish below 500.
Kelly is also one of only five active FBS coaches who have guided their programs to multiple undefeated

Kelly is also one of only five active FBS coaches who have guided their programs to multiple undefeated regular seasons since 2009 and he's led teams to a berth in the BCS National Championship Game and to a pair of College Football Playoff appearances. Overall, his teams have appeared in bowl games 15 times.

Prior to taking over at LSU in 2022, Kelly spent 12 years as the head coach at Notre Dame where he became the school's winningest coach with 113 victories, moving past legendary Knute Rockne for the top spot on the list. Kelly left Notre Dame with a 113-40 overall mark and his teams averaged 10 wins a season over his last five years – 54-9 during that span – with Irish.

Kelly surpassed Rockne as the winningest coach in the storied history of Notre Dame when the Irish beat Wisconsin, 41-13, on Sept. 25, 2021 at Soldier Field in Chicago.

Kelly surpassed Rockne as the winningest coach in the storied history of Notre Dame when the Irish beat Wisconsin, 41-13, on Sept. 25, 2021 at Soldier Field in Chicago.

During his Notre Dame career, Kelly led the Irish to the 2012 BCS national title game as well as College Football Playoff appearances in 2018 and 2020. He was named National Coach of the Year by numerous outlets in 2012 and 2018. He's the only coach to win the Home Depot Coach of the Year Award more than once, and he's done it three times (2009, 2012, and 2018).

In 12 seasons at Notre Dame, Kelly's teams won at least 10 games seven times, including 2021, as the Irish posted an 11-1 mark and were ranked as high as No. 5 in the nation during his final season in South Bend, Kelly's final five seasons at Notre Dame saw the Irish win at least 10 games each year, including a 12-1 mark in 2018 and 11-2 in 2019.

Individually, Notre Dame players claimed eight consensus All-America honors playing for Kelly, while the Irish had players win nine national awards during that span. Kelly's Notre Dame teams produced 55 NFL Draft picks since 2012, including 10 in the first round.

Academically under Kelly, the Irish had eight players earn the prestigious CoSIDA Academic All-America honor, and three were selected as National Football Foundation Scholar-Athletes. As a team, Notre Dame consistently ranked among the nation's top four in the NCAA's Graduation Success Rate.

Prior to joining the Irish, Kelly transformed Cincinnati into a football powerhouse, winning Big East titles in 2008 and 2009. In three years at Cincinnati, the Bearcats won 34 games and appeared in the Orange and Sugar Bowls. In 2007, Kelly led Cincinnati to the school's first-ever 10-win season with a 10-3 mark and a win in the PapaJohns.com Bowl. In his final season at Cincinnati, Kelly's first Division I head coaching position came in 2004 when he took over at Central Michigan in three years with the Chippewas, Kelly's teams won 19 games, claimed the Mid-American Conference title in 2006 an

KELLY'S SUPERLATIVES AT LSU

MOST POINTS

72 - vs. Grambling State (9/9/2023)

MOST POINTS (BY QUARTER)

1Q: 37 - vs. Southern (9/10/22)

2Q: 28 - vs. Grambling St. (9/9/23)

3Q: 21 - vs. Florida (11/11/23)

21 - vs. Nicholls (9/7/24)

4Q: 22 - vs. Missouri (10/7/23)

OT: 8 - vs. Alabama (11/5/22)

Overall: 2Q - 382 points (since 2022)

MOST POINTS IN A HALF

1H: 51 - vs. Southern (9/10/22)

2H: 35 - vs. Florida (11/11/23)

Overall: 1H - 651 points (since 2022)

MOST RUSH ATTEMPTS

51 - vs. Arkansas (11/12/22)

MOST RUSHING YARDS

329 - vs. Florida (11/11/23)

MOST YARDS PER RUSH

9.4 - vs. Florida (11/11/23)

MOST RUSHING TDS

5 - vs. Grambling State (9/9/23)

MOST PASS ATTEMPTS

52 - vs. Georgia (12/3/22)

51 - vs. Ole Miss (10/12/24)

MOST PASS COMPLETIONS

33 - vs. New Mexico (9/24/22)

MOST PASSING YARDS

502 - vs. Georgia (12/3/22)

MOST YARDS PER PASS

15.3 - vs. Ole Miss (10/12/24)

14.8 - vs. South Alabama (9/28/24)

MOST PASSING TDS

6 - vs. Georgia State (11/18/23)

6 - vs. Nicholls (9/7/24)

MOST RECEIVING YARDS

502 - vs. Georgia (12/3/22)

MOST YARDS OF TOTAL OFFENSE

701 - vs. Florida (11/11/23)

MOST FIRST DOWNS

35 - vs. Ole Miss (10/22/22)

MOST TACKLES

94 - vs. Ole Miss (9/30/23)

MOST TACKLES FOR LOSS

9 - vs. Arkansas (11/12/22)

9 - vs. South Carolina (9/14/24)

9 - vs. South Alabama (9/28/24)

9 - vs. Ole Miss (10/12/24)

MOST SACKS

6 - vs. Ole Miss (10/12/24)

5 - vs. Wisconsin (1/1/24)

5 - vs. South Carolina (9/14/24)

5 - vs. UCLA (9/21/24)

MOST FORCED FUMBLES

4 - vs. South Carolina (9/14/24)

MOST QUARTERBACK HURRIES

12 - vs. Alabama (11/5/22)

MOST PASS BREAKUPS

12 - vs. Ole Miss (10/12/24)

7 - vs. Grambling State (9/9/23)

7 - vs. USC (9/1/24)

MOST PATS MADE IN A SINGLE GAME

10 - vs. Grambling State (9/9/23)

FEWEST POINTS ALLOWED

0 - vs. Army (10/21/23)

LONGEST PUNT

66 - vs. Tennessee (10/8/22)

LONGEST FIELD GOAL

48 - vs. Missouri (10/7/23)

KELLY'S INDIVIDUAL SUPERLATIVES AT LSU

MOST RUSH ATTEMPTS

24 - Logan Diggs vs. Missouri (10/7/23)

MOST RUSHING YARDS

234 - Jayden Daniels vs. Florida (11/11/23)

YARDS PER RUSH (MIN. 5 RUSHES)

19.5 - Jayden Daniels vs. Florida (11/11/23)

18.3 - Caden Durham vs. South Alabama (9/28/24)

MOST RUSHING TDS

- 3 John Emery Jr. vs. Texas A&M (11/26/22)
- 3 Noah Cain vs. UAB (11/19/22)
- 3 Jayden Daniels vs. Ole Miss (10/22/22)
- 3 Jayden Daniels vs. Florida (10/15/22)

LONGEST RUSH

86 - Caden Durham vs. South Alabama (9/28/24)

85 - Jayden Daniels vs. Florida (11/11/23)

MOST PASS ATTEMPTS

51 - Garrett Nussmeier vs. Ole Miss (10/12/24)

45 - Jayden Daniels vs. Tennessee (10/8/22)

45 - Garrett Nussmeier vs. Wisconsin (1/1/24)

MOST PASS COMPLETIONS

32 - Jayden Daniels vs. Tennessee (10/8/22)

32 - Garrett Nussmeier vs. UCLA (9/21/24)

MOST PASSING YARDS

414 - Jayden Daniels vs. Ole Miss (9/30/23)

YARDS PER PASS

19.6 - Garrett Nussmeier vs. Georgia (12/3/22)

MOST PASSING TDS

6 - Jayden Daniels vs. Georgia State (11/18/23)

6 - Garrett Nussmeier vs. Nicholls (9/7/24)

LONGEST PASS

86 - Jayden Daniels vs. Army (10/21/23)

MOST RECEPTIONS

13 - Malik Nabers vs. Mississippi St. (9/16/23)

MOST RECEIVING YARDS

239 - Malik Nabers vs. Mississippi St. (9/16/23)

MOST TD RECEPTIONS

- 3 Brian Thomas Jr. vs. Ole Miss (9/30/23)
- 3 Kyren Lacy vs. Nicholls (9/7/24)

LONGEST RECEPTION

86 - Brian Thomas Jr. vs. Army (10/21/23)

MOST TACKLES

- 18 Whit Weeks vs. Ole Miss (10/12/24)
- 15 Micah Baskerville vs. Tennessee (10/8/22)

MOST TACKLES FOR LOSS

- 3 Harold Perkins Jr. vs. Arkansas (11/12/22)
- 3 Bradyn Swinson vs. South Carolina (9/14/24)

MOST SACKS

- 3 Harold Perkins Jr. vs. Arkansas (11/12/22)
- 3 Bradyn Swinson vs. South Carolina (9/14/24)

MOST FORCED FUMBLES

- 2 Harold Perkins Jr. vs. Arkansas (9/23/23)
- 2 Harold Perkins Jr. vs. Arkansas (11/12/22)

PATS MADE IN A SINGLE GAME

9 - Damian Ramos vs. Grambling State (9/9/23)

LONGEST PUNT

66 - Jay Bramblett vs. Tennessee (10/8/22)

LONGEST FIELD GOAL

48 - Damian Ramos vs. Missouri (10/7/23)



WINNINGEST ACTIVE FBS HEAD COACHES

RANK	NAME	SCHOOL	YEARS	WINS	
1.	Brian Kelly	LSU	33	309	
2.	Mack Brown	North Carolina	35	279	
3.	Kirk Ferentz	lowa	28	212	
4.	Willie Fritz	Houston	26	210	
5.	Dabo Swinney	Clemson	16	175	

NOTABLE HONORS

2018

Home Depot National Coach of the Year Stallings National Coach of the Year Bobby Dodd National Coach of the Year AP National National Coach of the Year

2012

AP National Coach of the Year Walter Camp National Coach of the Year Sporting News National Coach of the Year Home Depot National Coach of the Year Liberty Mutual National Coach of the Year AFCA National Coach of the Year

2009

Home Depot National Coach of the Year

BOWL EXPERIENCE

DOAAFE	APERIENCE			
SEASON	BOWL	TEAM	OPPONENT	RESULTS
2006	International	Cincinnati	Western Michigan	W, 27-24
2007	Papajohns.com	Cincinnati	Southern Mississippi	W, 31-21
2008	Orange	Cincinnati	Virginia Tech	L, 20-7
2010	Sun	Notre Dame	Miami	W, 33-17
2011	Champs Sports	Notre Dame	Florida State	L, 18-14
2012	BCS Championship	Notre Dame	Alabama	L, 42-14
2014	Music City	Notre Dame	LSU	W, 31-28
2015	Fiesta	Notre Dame	Ohio State	L, 44-28
2017	Citrus	Notre Dame	LSU	W, 21-17
2018	Cotton (CFP Semi)	Notre Dame	Clemson	L, 30-3
2019	Camping World	Notre Dame	Iowa State	W, 33-9
2020	Rose (CFP Semi)	Notre Dame	Alabama	L, 31-14
2023	Citrus	LSU	Purdue	W, 63-7
2024	ReliaQuest	LSU	Wisconsin	W, 35-31



LSU President William F. Tate, Coach Brian Kelly and Athletics Director Scott Woodward.



Brian Kelly with (I-r) daughter Grace, wife Paqui, sons Kenzel and Patrick.

TRACKING THE TIGERS

WEEK	AP	COACHES	CFP
Preseason	13	12	
Week 2	18	19	
Week 3	16	17	
Week 4	16	16	
Week 5	14	13	
Week 6	13	12	
Week 7	13	10	
Week 8	8	8	
Week 9			
Week 10			
Week 11			
Week 12			
Week 13			
Week 14			
Week 15			

COACHES POLL

RK.	TEAM	REC.	POINTS	PREV
1	Texas (53)	6-0	1373	1
2	Oregon (2)	6-0	1332	3
3	Penn State	6-0	1220	5
4	Georgia	5-1	1189	2
5	Ohio State	5-1	1141	2
6	Miami	6-0	1105	6
7	Alabama	5-1	1010	7
8	LSU	5-1	914	10
9	Clemson	5-1	904	11
10	Tennessee	5-1	891	9
11	Notre Dame	5-1	838	12
12	Iowa State	6-0	823	13
13	BYU	6-0	686	15
14	Texas A&M	5-1	636	14
15	Ole Miss	5-2	524	8
16	Mizzou	5-1	521	18
17	Kansas State	5-1	472	19
18	Indiana	6-0	462	20
19	Boise State	5-1	373	22
20	Pittsburgh	6-0	340	24
21	Illinios	5-1	231	23
22	Michigan	4-2	223	21
23	SMU	5-1	183	25
24	Army	6-0	104	NR
25	Nebraska	5-1	90	NR

AP POLL

RK.	TEAM	REC	POINTS	PREV
1	Texas (56)	6-0	1544	1
2	Oregon (6)	6-0	1493	3
3	Penn State	6-0	1380	4
4	Ohio State	5-1	1357	2
5	Georgia	5-1	1300	5
6	Miami	6-0	1232	6
7	Alabama	5-1	1127	7
8	LSU	5-1	994	13
9	Iowa State	6-0	982	11
10	Clemson	5-1	980	10
11	Tennessee	5-1	959	8
12	Notre Dame	5-1	914	11
13	BYU	6-0	889	14
14	Texas A&M	5-2	744	15
15	Boise State	5-1	597	17
16	Indiana	6-0	580	18
17	Kansas State	5-1	567	18
18	Ole Miss	5-2	511	9
19	Missouri	5-1	409	21
20	Pittsburgh	6-0	397	22
21	SMU	5-1	260	25
22	Illinios	5-1	249	23
23	Army	6-0	137	NR
24	Michigan	4-2	133	24
25	Navy	5-0	84	NR

NOTEBOOK

LSU and Arkansas Battle for The Golden Boot on ESPN Saturday Night

LSU, winners of 5 straight, returns to action on Saturday when the Tigers travel to face Arkansas (4-2, 2-1 SEC) in Fayetteville. Kickoff is scheduled for 6 p.m. on ESPN. LSU enters the game coming off a 29-26 overtime win over then-No. 8 Ole Miss, while Arkansas enjoyed an open date. In its last outing, Arkansas knocked off then-No. 4 Tennessee, 19-14, in Fayetteville. The October playing date for the LSU-Arkansas game marks the second-earliest the teams have met during the 69-game series between the teams. With the adjustments to the league schedule, the Tigers and Razorbacks played in September for the first time ever last year. This year's October 19 playing date is the second-earliest the teams have ever met. When Arkansas joined the SEC in 1992, the Tigers and Razorbacks played in the final game of the regular-season from 1992-2013. That changed in 2014 when LSU closed out its regular-season with Texas A&M for nine years (with the exception coming during the Covid-shortened 2020 season).

12 Points Has Been The Difference In Past 4 Outcomes Between LSU and Arkansas

If the golden boot – the trophy LSU and Arkansas play for each year – looks a little grey, its because the past 4 meetings between the teams have been decided by a total of 12 points – 3 points in each game. In 2020, LSU scored the go-ahead TD with 3:59 remaining and then blocked a potential game-tying field goal with 84 seconds left to win, 27-24, in Fayetteville. The following year, Arkansas kicked a 37-yard field goal in overtime to win, 16-13, in Tiger Stadium. In **Brian Kelly's** first year at LSU in 2022, the Tigers forced an Arkansas fumble with 1:19 to go in the game as LSU ran out the clock in a 13-10 victory in Fayetteville. Last year, **Damian Ramos** kicked a 20-yard field goal with 5 seconds remaining to lift LSU to a 34-31 victory in Tiger Stadium. Here's a quick recap of the past 4 meetings between the teams:

Year Results Go-Ahead Score

2020 LSU won 27-24 LSU's TJ Finley 13-pass to Jaray Jenkins with 3:59 left in 4Q

- LSU trailed 24-20 following Arkansas 22-yard field goal with 12:42 in 4Q
- 2021 Arkansas won 16-13 (OT) Arkansas' Little 37-yard field goal in OT
- Nussmeier pass intercepted in endzone on LSU's overtime possession LSU got ball first 2022 LSU won 13-10 Damian Ramos 29-yard FG in 2Q to put LSU up 6-3
- · Arkansas' Landers scored on a 40-pass from Fortin with 13:17 left in 4Q to get within 13-10
- · LSU forced an Arkansas fumble with 1:19 to play to clinch the win
- 2023 LSU won 34-31 Damian Ramos 20-yard FG with 5 seconds left broke 31-31 tie

LSU-Arkansas Series: LSU leads 44-23-2

LSU has won 2 straight and 7 of the past 8 meetings with Arkansas dating back to a 38-10 victory in Fayetteville in 2016. LSU has won 4 straight in Fayetteville with Arkansas' last win against the Tigers in Razorback Stadium coming in 2014 by a 17-0 count. Saturday's contest marks the 70th overall between the teams with LSU holding a 44-23-2 advantage in the series that dates back to 1901 when the Tigers posted a 15-0 win in Baton Rouge. Since Arkansas joined the SEC in 1992, LSU is 21-11 against the Razorbacks, which includes a 5-2 mark at Razorback Stadium. Of the 32 games played between the teams as SEC foes, the contest has been decided by a touchdown or less 14 times. Prior to Arkansas joining the SEC, the teams played 23 times from 1913-36 in Shreveport, La., as par of the State Fair Classic. LSU and Arkansas also met twice in the Cotton Bowl – the first being what's dubbed the "Ice Bowl" on Jan. 1, 1947 as the teams battled to a scoreless tie. LSU beat No. 2-ranked Arkansas, 14-7, in the 1966 Cotton Bowl. The teams didn't play again until Arkansas joined the SEC in 1992.

LSU vs. Arkansas Trophy Game: The Golden Boot

First introduced prior to the 1996 season, LSU and Arkansas face each other every year for the Golden Boot, a 24-karat gold, 200-pound trophy molded to resemble the states of Louisiana and Arkansas. The Boot is valued at over \$10,000 and is believed to be one of the heaviest trophies awarded in a college football rivalry. LSU currently has possession of the Boot following last year's 34-31 win in Baton Rouge. Since being introduced in 1996, LSU has won the Boot 19 times, while the Razorbacks have won the game and taken possession of the trophy 9 times. The Boot will sit on the LSU sideline during the game on Saturday.

Tigers To Wear All White Against Arkansas

For only the sixth time, LSU will wear an all-white uniform combination (helmets, jersey, pants) on Saturday when the Tigers face Arkansas. LSU last wore the all-white uniform combination against Texas A&M in the 2023 season-finale in Tiger Stadium. LSU wore an all-white uniform combination for the first time in 2011 when the Tigers donned the Nike Pro Combat uniform in the win over Auburn in Tiger Stadium. LSU is 3-2 in games in which they have worn all-white. Here's a look at the games in which LSU's worn all-white:

Year	Opponent	Results
2011	Auburn	W, 45-10
2015	at Ole Miss	L, 38-17
2021	Texas A&M	W, 27-24
2022	Tennessee	L, 40-13
2023	Texas A&M	W, 42-30

Last Time Out: LSU 29, Ole Miss 26

LSU won its fifth straight game with a 29-26 thrilling OT win over Ole Miss in Tiger Stadium on Oct. 12. LSU scored a TD with 27 seconds left in regulation to tie the game at 23 and took the lead in the first overtime period on a 25-yard pass from **Garrett Nussmeier** to **Kyren Lacy**. LSU's defense put together an outstanding effort, limiting the Rebel offense to 26 points, which is 16 points lower than their average on the season. The Tiger defense recorded 6 sacks, 9 TFLs, 12 PBUs, and 2 forced fumbles. The five-game winning streak ties for the longest under head coach **Brian Kelly**.

LSU in the Polls

The Tigers moved up to No. 8 in the AP Poll and AFCA Coaches Poll following the 29-26 overtime win over then-No. 8 Ole Miss. The No. 8 ranking is the highest for LSU since opening the 2023 season at No. 5. It's the highest LSU has been ranked this deep into a season since November of 2022 when the Tigers were No. 7 following their 32-31 overtime win over Alabama. LSU has played 25 consecutive games as a Top 25 team, a streak that dates back to the Alabama game on November 5, 2022. LSU has been ranked in the AP Top 25 for 31 consecutive weeks, a stretch that ranks as the nation's seventh-longest active streak and third among SEC teams.

Kelly vs. Pittman

LSU coach **Brian Kelly** will face Arkansas coach Sam Pittman for the third time on Saturday night. **BK** is 2-0 vs. Pittman, with both matchups coming as the LSU head coach. **Kelly** faced Pittman in 2022, defeating the Razorbacks 13-10, and played them again in 2023, beating Pittman's squad 34-31.

LSU's Arkansas Ties

LSU offensive line coach **Brad Davis** spent the 2020 season on the staff at Arkansas. Arkansas' roster features 1 former LSU player in DE Landon Jackson, who played at LSU in 2021. In addition, Arkansas offensive line coach Eric Mateos served as a graduate assistant coach at LSU in 2016.

Nuss Now 6-1 As LSU's Starting Quarterback

Junior **Garrett Nussmeier** ran his record to 6-1 as the starting quarterback for the Tigers with the victory over Ole Miss. **Nuss** went 1-0 in 2023 (win over Wisconsin in the ReliaQuest Bowl) and has LSU off to a 5-1 start this year. The 6-1 start is the best by an LSU quarterback since Joe Burrow went 6-1 in 2018. Burrow eventually went 7-1 before the Tigers dropped a 27-19 decision to Florida in week 8. Here's a look at other LSU quarterbacks who won 6 of their first 7 starts and the record they led LSU to before suffering their second defeat (since 1980):

Quarterback	Record Thru 7 Games	Record Before Losing 2nd Game	
Herb Tyler	7-0	10-1	
Matt Mauck	6-1	10-1	
JaMarcus Russell	6-1	15-1	
Matt Flynn	6-1	10-1	
Jordan Jefferson	6-1	6-1	
Zach Mettenberger	6-1	7-1	
Brandon Harris	6-1	7-1	
Joe Burrow	6-1	7-1	
Garrett Nussmeier	6-1		

Trio of Tigers Earn SEC Player of the Week Honors vs. Ole Miss

A trio of LSU players - QB Garrett Nussmeier, LB Whit Weeks, and DE Bradyn Swinson - have been recognized as SEC Players of the Week for their performance in the 29-26 overtime win over No. 8 Ole Miss on Saturday in Tiger Stadium. Nussmeier earned SEC Offensive Player of the Week honors, while Weeks was tabbed as the league's defensive player of the week and Swinson the defensive lineman of the week. The honor is the second for Nussmeier this year, while Swinson garnered his third player of the week honor in 2024. Nussmeier, a junior, directed the Tigers on a game-tying drive late in the fourth quarter and then hit Kyren Lacy with a 25-yard TD pass on LSU's first play in overtime to secure the win over the Rebels. Nussmeier, who leads the SEC in touchdown passes with 18, completed 22-of-51 passes for 337 yards and three TDs in the overtime win. After the Tigers fell behind 23-16 with 3:15 to play, **Nussmeier** led LSU on a 13-play, 75-yard drive capped with a 23-yard TD pass to **Aaron Anderson** on fourth-and-5 to tie the game at 23-23. In seven career starts, Nussmeier has led the Tigers to fourth quarter comebacks three times, including a road victory over South Carolina earlier this year and the ReliaQuest Bowl win over Wisconsin. Earlier on that possession, Nussmeier converted a fourth-and-6 situation with a 14-yard completion to Mason Taylor that kept LSU's chances for the win alive. Nussmeier also rushed for a pair of first downs in the game as LSU overcame a 10-0 deficit to beat Ole Miss for the eighth straight time in Tiger Stadium. Weeks recorded a career-best 18 tackles, including 2.0 tackles for loss, a sack and a forced fumble, in an inspiring performance that held Ole Miss to only three field goals in the second half and overtime. Ole Miss entered the contest averaging 44.0 points a contest. Weeks' forced fumble with less than a minute to go in second quarter led to an LSU field goal and pulled the Tigers to within 17-13 at halftime. He also sacked Ole Miss quarterback Jaxson Dart for a 6-yard loss on final play of regulation, sending game to overtime. Swinson also tallied a career-high eight tackles, including 2.5 tackles for loss, a pair of sacks, and batted down two passes in the victory. As a unit, LSU sacked Dart six times.

LSU's 2024 SEC Player of the Week Honors

Game	Player	SEC Honor
South Carolina	DE Bradyn Swinson	Defensive Player of the Week
UCLA	QB Garrett Nussmeier	Offensive Player of the Week
UCLA	DE Bradyn Swinson	Defensive Lineman of the Week
Ole Miss	QB Garrett Nussmeier	Offensive Player of the Week
Ole Miss	LB Whit Weeks	Defensive Player of the Week
Ole Miss	DE Bradyn Swinson	Defensive Lineman of the Week

LSU O-Line Listed On Joe Moore Midseason Honor Roll

LSU's offensive line – 1 of 3 finalists for the Joe Moore Award in 2023 – is among 12 FBS units listed on the award's midseason honor roll. LSU's offensive line – consisting of LT Will Campbell, LG Garrett Dellinger, C DJ Chester, RG Miles Frazier, and RT Emery Jones – has allowed only 2 sacks all season, none coming in the second half. LSU QB Garrett Nussmeier has been pressured only 17.2 percent on 279 pass blocking opportunities. Nussmeier has only been hit 9 as defined by PFF all season. LSU's offensive line is coached by Brad Davis, who is in his fourth season with the Tigers. LSU won the Joe Moore Award in 2019.

TIGER TRENDS			
	2024	Kelly	
August	0-0	0-0	W1
September	4-1	10-4	W4
October November	1-0 0-0	7-1 6-2	W6 W3
December-January	0-0	2-1	W2
LSU's Conference Record		2-1	VVZ
at home	1-0	8-1	W7
on the road	1-0	5-5	W1
LSU's Non-Conference Rec	ord		
at home	3-0	9-0	W9
on the road	0-0	0-0	L1
neutral	0-1	2-3	L1
LSU vs. Ranked Opponents at home	1-0	3-0	W3
on the road	0-0	1-3	L1
neutral	0-1	0-2	L2
LSU's Record in Games			
decided by 7 pts or less	2-1	7-3	W2
decided by 3 pts or less	2-0	6-1	W6
Away/neutral during day	1-0	7-1	W5
Away/neutral at night	0-1	1-6	L5
Home during day	1-0	2-1	W2
Home at night	3-0	13-0	W15
LSU's Record When Scoring less than 20 points	9 0-0	1-1	W1
20+ points	2-1	18-5	W2
30+ points	2-0	18-2	W8
LSU's Record When Allowin	ng		
14 or fewer points	1-0	9-0	W9
24 or fewer points	3-0	14-1	W11
25+ points	2-1	10-7	W2
LSU's Record When	0.0	11 1	\A/11
Leading after the 1st qtr Trailing after the 1st qtr	2-0 3-0	11-1 12-5	W11 W4
Tied after the 1st qtr	0-1	1-2	L1
Leading at halftime	2-0	15-1	W8
Trailing at halftime	2-0	9-5	W7
Tied at halftime	1-1	1-2	W1
Leading after the 3rd qtr	3-1	17-2	W3
Trailing after the 3rd qtr	2-0	6-6	W4
Tied after the 3rd qtr	0-0	0-0	L1
LSU's Record With	00.0	14/0	
less than 300 yds total off. 0	-02-0 5-1	W2	W5
300+ yards total offense 400+ yards total offense	4-1	20-6 17-4	W4
500+ yards total offense	1-0	15-2	W6
600+ yards total offense	1-0	4-1	W2
less than 100 yards rush	2-0	3-2	W2
100+ yards rushing	3-1	17-4	W3
150+ yards rushing	1-0	17-2	W6
200+ yards rushing	1-0	9-2	W2
250+ yards rushing	0-0	5-0	W5
less than 200 yards pass	0-0 5-1	3-1	L1
200+ yards passing 300+ yards passing	4-1	22-6 16-4	W5 W4
350+ yards passing	2-0	10-4	W6
400+ yards passing	1-0	3-2	W2
LSU's Record When Allowin			
less than 200 total yards	0-0	2-0	W2
less than 300 total yards	2-0	10-0	W10
less than 400 total yards	3-0	13-1	W13
400+ yards total offense	1-1	8-7	W1
less than 100 yards rush	1-1	7-1	W1
100+ yards rush less than 200 yards pass	4-0 2-0	18-6 12-1	W7 W7
less than 300 yards pass	3-0	16-4	W5
300+ yards pass	0-1	5-3	L1
7 [

#NFLSU

Practice Squad

Kwon Alexander

Micah Baskerville

K'Lavon Chaisson

Ty Davis-Price

Austin Deculus

Chasen Hines

Jaray Jenkins

Terrace Marshall

Neil Farrell

Jalen Mills

Jaquelin Roy

Andre' Sam

Active NFL Rosters		
Updated as of Oct. 3, 2024		
Jamal Adams	S	TEN
Jarrick Bernard-Converse	CB	NYJ
Kayshon Boutte	WR	NE
Anthony Bradford	OG	SEA
Joe Burrow	QB	CIN
Ja'Marr Chase	WR	CIN
Will Clapp	С	BUF
Damone Clark	LB	DAL
Lloyd Cushenberry	С	DEN
Jayden Daniels	QB	WAS
Grant Delpit	S	CLE
Blake Ferguson	LS	MIA
Reid Ferguson	LS	BUF
Cordale Flott	DB	NYG
Kristian Fulton	CB	LAC
Ali Gaye	DE	TEN
Davon Godchaux	DT	NE
Danielle Hunter	DE	MIN
Ed Ingram	G	MIN
Donte Jackson	CB	CAR
Jordan Jefferson	NT	JAX
Justin Jefferson	WR	MIN
Arden Key	DE	TEN
Damien Lewis	OG	SEA
Tyrann Mathieu	DB	NO
Foster Moreau	TE	NO
Malik Nabers	WR	NYG
Ethan Pocic	С	CLE
Patrick Queen	LB	BAL
Duke Riley	LB	MIA
Maason Smith	DT	JAX
Omar Speights	LB	LAR
Derek Stingley Jr.	CB	HOU
Brian Thomas Jr.	WR	JAX
Jay Ward	CB	MIN
Devin White	LB	TAM
Tre'Davious White	CB	LAR
Mekhi Wingo	DT	DET
Injured Reserve		
Odell Beckham Jr.	WR	MIA
DJ Chark	WR	LAC
Clyde Edwards-Helaire	RB	KC
Breiden Fehoko	DT	PIT
BJ Ojulari	LB	ARI

DFN

CHI

IV

PHI

NO

KC

MIA

PIT

SF

NE

PHI

NY.J

LB

ΙB

ΙB

RB

OI

DT

G

WR

WR

CB

DT

S

NOTEBOOK

Nussmeier Engineers Third Fourth-Quarter Comeback In 7 Career Starts

QB Garrett Nussmeier engineered his third fourth-quarter comeback – in only 7 starts – against Ole Miss. Down 23-16 following an Ole Miss field goal with 3:14 to play, **Nuss** directed the Tigers on a 13-play, 75-yard drive capped with a 23-yard TD pass to Aaron Anderson – on fourth-and-5 – with 27 seconds left to tie the game. **Nuss** completed the comeback with a 25-yard TD pass to **Kyren Lacy** on LSU's first play in overtime. The following is a look at **Nuss**' fourth-quarter comebacks:

Game	Situat	ion		Dr	ive	
	_			_		_

Wisconsin Down 31-28 w/6:10 to play 8-plays, 98-yards, 2:02

- Nuss completed passes of 37 and 43 yards before hitting B. Thomas with a 4-yard TD to put the Tigers up 35-31 with 3:03 left in ReliaQuest Bowl win over Wisconsin
- South Carolina Down 33-29 w/3:46 to play 8-plays, 55-yards, 2:34
- Nuss completed pass of 29 yards to Lacy to setup 1-yard TD run by J. Williams
- Ole Miss Down 23-16 w/3:14 to play 13-plays, 75-yards, 2:47
- · Converted to fourth downs along with completions of 14, 18, 19, and 10 yards before game-tying 23-yard TD pass to Aaron Anderson on fourth-and-5 with 20 seconds remaining

Ole Miss Comeback Eighth Under BK When Trialing By Double-Digits In First Half

LSU has come from behind to win 8 games under **Brian Kelly** when trailing by double-digits in the first half – most recently against Ole Miss when the Tigers fell behind 10-0 in the second quarter. It's the second time this year – both in SEC games – the Tigers have overcome a double-digit first half lead to win. Against South Carolina, LSU trailed 17-0 in the second quarter and rallied for a 36-33 road win. Here's a look at games LSU has won under **BK** after trailing by double-digits in the first half:

Game (Year)	Deficit	Turning Point	Final
Miss. State (2022)	13-0 2Q	LSU scores just before half	LSU, 31-16
at Auburn (2022)	17-0 2Q	Jay Ward fumble return TD in 2Q	LSU, 21-17
Ole Miss (2022)	17-3 2Q	Joe Foucha INT in 3Q	LSU, 45-20
Arkansas (2023)	13-3 2Q	Thomas TD reception before half	LSU, 34-31
at Missouri (2023)	22-7 2Q	Perkins INT at 5:08 mark in 2Q	LSU, 49-39
vs. Wisconsin (2023)	14-0 1Q	Back-to-back TD drives in 3Q	LSU, 35-31
at So.Carolina (2024)	17-0 2Q	Durham 26-yard TD run	LSU, 36-33
Ole Miss (2024)	17-7 2Q	Anderson game-tying reception	LSU, 29-26 OT

Ole Miss Win A Rarity in LSU's Football History – It's Only Happened 3 Times

For only the third time in LSU football history, the Tigers won a game despite not leading until the final play of the contest when they beat Ole Miss in overtime. LSU never led against Ole Miss, trailing by as many as 10 points in second quarter, and finally tied the game at 23-23 with 27 seconds left in regulation. After holding Ole Miss to a field goal on its overtime possession, the Tigers won on their first play in overtime when **Garrett Nussmeier** connected with **Kyren Lacy** on a 25-yard TD pass. The following is a look at games in LSU history the Tigers have won after not leading until the final play of the contest:

Year	Opponent	Results	Noteworthy				
2005	at No. 5 Alabama	W, 16-13 OT	LSU trailed 10-0 at halftime; tied game at 10-10 in 3Q				
·LSU	won game in overtime w	hen JaMarcus	Russell hit Dwayne Bowe with 11-yard TD pass				
2011	at No. 2 Alabama	W, 9-6 OT	Game of the Century; LSU trailed 3-0 and 6-3				
 Drew 	Drew Alleman tied game at 6-6 with early 4Q FG; Alleman won game in OT with 25-yard FG						
2024	No. 8 Ole Miss	W, 29-26 OT	LSU trailed 10-0 in 2Q; tied game at 23-23 late in 4Q				
LSU won when Nussmeier connected with Kyren Lacy for a 25-yard TD on 1st play in OT							

LSU is 7-3 In One-Score Games Under BK

LSU ran its second in one-score games under **Brian Kelly** to 7-3 with its overtime win over No. 8 Ole Miss. LSU is 2-1 in one-score games this year with wins over South Carolina (36-33) and Ole Miss (29-26). LSU dropped a 27-20 decision to Southern Cal in the season-opener. LSU has won two one-score games against Arkansas, 13-10, in Fayetteville in 2022 followed by a 34-31 victory last year in Tiger Stadium. Here's a look at the one-score games for LSU under **BK**:

Year	Game	Score	Noteworthy
2022	vs. Florida State	L, 24-23	LSU game-tying PAT blocked in 4Q
2022	at Auburn	W, 21-17	LSU trailed 17-0 in 2Q
2022	Alabama	W, 32-31 OT	LSU wins by going for 2 in OT
2022	at Arkansas	W, 13-10	LSU forces fumble on final Arkansas possession
2023	Arkansas	W, 34-31	D. Ramos game-winning FG with 5 seconds to play
2023	at Ole Miss	L, 55-49	Potential game-winning TD batted away in endzone
2023	vs. Wisconsin	W, 35-31	LSU overcomes 14-0 1Q deficit; Nuss first career start
2024	vs. Southern Cal	L, 27-20	USC breaks tie with TD w/8 seconds left
2024	at South Carolina	W, 36-33	LSU overcomes 17-0 2Q deficit
2024	Ole Miss	W. 29-26 OT	LSU defense holds Ole Miss to 3 FGs in 2nd Half/OT

LSU's 14 SEC Victories Since Start of 2022 Season Ranks No. 3 in League

LSU picked up its 14th SEC victory since the start of the 2022 season against Ole Miss on Oct. 12. The 14 wins rank as the third-highest total in the SEC, trailing only Georgia (20) and Alabama (17). LSU went 6-2 in both 2022 and 2023 and stands at 2-0 this season. Tennessee (13) and Ole Miss (12) are ahead of Missouri with 11 victories since the start of the 2022 season. Others around the league include Texas A&M (11), South Carolina (8), Florida (8), Kentucky (7), Mississippi State (5), Auburn (5), Arkansas (8), and Vanderbilt (5)

LSU Plays In 18th Overtime Game in Program History vs. Ole Miss

LSU played the 18th overtime game in school history when the Tigers beat Ole Miss on Oct. 12. LSU is 10-8 all-time in overtime games, which includes an 8-5 mark in Tiger Stadium. Prior to the Ole Miss game, LSU's last overtime contest came against Alabama in Tiger Stadium in 2022 when the Tigers beat the Crimson Tide, 32-31. **Brian Kelly** is 2-0 in overtime games at LSU.

Bradyn Swinson Records Third Multi-Sack Game vs. Ole Miss; Has 7 Sacks in 2024

DE Bradyn Swinson had his third multi-sack game of the season against Ole Miss with 2 sacks to go along with a career-best 8 tackles. Of his 8 tackles, 2.5 went for losses totaling 11 yards. **Swinson** also batted down 2 passes and added a pair of QB hurries. As a unit, LSU's defense sacked Ole Miss QB Jaxson Dart 6 times. In LSU's road win over South Carolina, **Swinson** recorded 3 sacks and a week later against UCLA, he tallied 2 sacks in the win over the Bruins. Through 6 games, **Swinson** has 26 tackles, 8.5 TFLs and 7 sacks. His 7 sacks rank No. 2 in the SEC and No. 5 in the FBS.

LSU vs. AP Top 10 Teams

With LSU's 29-26 overtime win over No. 9 Ole Miss, the Tigers' record against AP Top 10 teams improved to 36-31 since the turn of the century. Since head coach **Brian Kelly** arrived in Baton Rouge in 2022, LSU has three victories over top 10 teams, including Ole Miss and Alabama in 2022, and Ole Miss in 2024. **Kelly** is 3-4 overall when facing an AP Top 10 opponent. The most recent top 10 win over the Rebels was a thrilling game from start to finish that culminated in the first overtime period, where **QB Garrett Nussmeier** connected with **WR Kyren Lacy** on the first play. **Lacy** played a significant role in taking down the top 10 Rebels by reeling in 5 catches for 111 yards. He averaged 22 yards per reception.

LSU In October Games Under BK

With the win over Ole Miss, LSU ran its record in October game under **Brian Kelly** to 7-1. LSU's only October loss under **Kelly** came against No. 8 Tennessee, 40-13, in Tiger Stadium on Oct. 8, 2022. Of LSU's 7 October wins, 3 have come against Top 25 teams – def. No. 7 Ole Miss, 45-20, on Oct. 22, 2022; def. No. 21 Missouri, 49-39, on Oct. 7, 2023; and last week against No. 8 Ole Miss.

LSU Brings 5-Game Winning Streak Into Arkansas Contest

LSU brings a 5-game winning streak into the Arkansas contest on Saturday. The Tigers have reeled off 5 straight wins since dropping the season-opener to Southern Cal in Las Vegas. Dating back to last year, LSU has won 9 of its last 10 games and 12 of its last 15. LSU's only 3 losses during the 15-game span dating back to last year came to ranked opponents – No. 20 Ole Miss and No. 8 Alabama in 2023 and No. 23 Southern Cal this year. LSU's current 5-game winning streak matches the longest for the Tigers under **BK**. LSU won 5 consecutive games in 2022 before dropping the regular-season finale against Texas A&M. The 5-game winning streaks is also the longest for the Tigers since the 2018-19 seasons when LSU won 16 consecutive games (Fiesta Bowl to end 2018 season; all 15 games in 2019).

Whit Weeks Tallies 18 Tackles In Win Over Ole Miss

LB Whit Weeks put together one of the best all-around defensive efforts in Tiger Stadium history in the win over Ole Miss, recording a career-high 18 tackles to go along with a sack, 2 tackles for loss and a forced fumble in the overtime win. The 18 tackles were the most for an LSU player since Damone Clark had 20 tackles against Ole Miss in 2021. The 18 tackles rank No. 12 on LSU's all-time single-game list. The school record for tackles is 21 held by Al Richardson (vs. South Carolina, 1982) and Charles Smith (vs. Houston, 1999).

The Garrett Nussmeier & Aaron Anderson Connection

Since returning to his home state of Louisiana, **WR Aaron Anderson** has tried to find his footing in the LSU offense. In 2023, **Anderson** recorded 59 receiving yards in 11 appearances, but in 2024, **Anderson** has seen a meteoric rise with **QB Garrett Nussmeier** at the helm. In 6 games, **Anderson** has tallied 60 or more receiving yards in all 6 appearances - the last 2 out of 3 games being starts for the speedy New Orleans native. **Anderson** has caught 30 passes for 452 yards this season. **Nussmeier** has found **Anderson** 3 times for TDs, but none were more crucial than a 23-yard TD reception on 4th and 5 with 27 seconds remaining in regulation against Ole Miss. The clutch pass and catch led to an overtime period, where LSU came out victorious, 29-26, on its first play of the first period.

The LSU Offensive Line Stymies Nation's Best Pass Rush

Coming into the Ole Miss game, the Rebels led the nation in sacks with 24. The LSU offensive line consisting of LT Will Campbell, LG Garrett Dellinger, C DJ Chester, RG Miles Frazier, and RT Emery Jones Jr., prevented one of the best front 7s to affect Garrett Nussmeier in the pocket. As one of the most experienced offensive lines in the country with 128 combined starts, the group has only allowed two sacks all season. LSU leads the SEC in that category.

Nuss Tosses Career High 409 Passing Yards vs. South Alabama

LSU **QB Garrett Nussmeier** continued his torrid start to the 2024 season with another impressive passing performance against South Alabama in Tiger Stadium. **Nussmeier** threw for a career-best 409 yards and 2 TDs against the Jaguars. The 409 passing yards bettered this previous mark of 395 set against Wisconsin the ReliaQuest Bowl last January. In 7 total starts, **Nussmeier** has led the Tigers to a 6-1 mark and he's topped the 300-yard mark 6 times. Through 6 games, **Nussmeier** currently leads the SEC in passing TDs (18) and completions (160) and he's second in the league in passing yards (1,989) and passing yards per game (331.5).

Nussmeier Turns Into A Rushing QB; Scores 2 Through The Air & Two On the Ground

With 2 passing TDs and 2 rushing TDs against South Alabama, **QB Garrett Nussmeier** joined 4 other LSU QBs since 2000 who have passed and rushed for 2-plus TDs in the same game. The list that now features **Nuss** includes Jayden Daniels (Florida, Ole Miss in 2022; Miss. State, Florida, Georgia State in 2023); Max Johnson (vs. Ole Miss in 2020) Joe Burrow (vs. Texas A&M in 2018); and Marcus Randall (vs. Arkansas, 2004) **Nussmeier's** season totals improved to 18 passing TDs and 2 rushing TDs. Through 6 games, **Nuss** ranks No. 2 in the SEC and No. 7 nationally in points responsible for per game at 20.0. He has accounted for 120 total points (18 passing TDs, 2 rushing TDs).

FUTURE FOOTBALL 2025 Aug. 30 at Clemson LA TECH Sept. 6 Nov. 22 WESTERN KENTUCKY TBA ARKANSAS TRA FI ORIDA TBA TEXAS A&M TBA SOUTH CAROLINA TBA at Alabama TBA at Ole Miss TBA at Oklahoma TBA at Vanderbilt 2026 Sept. 5 **CLEMSON** UTSA Sept. 12 2027 Sept. 11 UTSA 2029 ARIZONA STATE Sept. 8 TBA **MCNEESE** Sept. 29 RICE 2030 Sept. 7 at Arizona State

Home games in ALL CAPS

STATISTICAL COMPARISON (2024 Season)

			CONF. (FBS	S) RANKING
Category	LSU	ARK	LSU	ARK
Record:	5-1	4-2		
Conference:	2-0	2-1		
3rd Down Conversion:	.481	.528	5(24)	1(8)
Opp. 3rd Down Conversion:	.390	.333	13(76)	9(33)
4th Down Conversion	.500	.462	10(73)	12(94)
4th Down Conversion Defense	.417	.500	3(28)	6(45)
Fewest Penalties	41	39	9(83)	6(72)
Fewest Penalty Yards	322	324	5(62)	6(65)
1st Down Defense	113	103	11(57)	8(27)
1st Down Offense	149	161	3(13)	2(5)
Kickoff Return Defense	22.75	20.13	15(111)	12(80)
Kickoff Returns	23.27	20.50	3(32)	9(56)
Net Punting	36.68	46.00	16(108)	1(3)
Passing Offense	337.0	285.3	2(6)	5(24)
Passing Yards Allowed	244.3	215.0	15(100)	11(69)
Punt Returns	4.56	9.40	16(109)	6(55)
Punt Return Defense	8.80	2.75	12(86)	5(15)
Red Zone Offense	.852	.759	9(70)	16(114)
Red Zone Defense	.737	.875	6(19)	16(88)
Rushing Defense	127.7	106.5	13(52)	5(28)
Rushing Offense	123.3	199.5	15(100)	4(33)
Sacks Allowed	.33	2.33	1(4)	11(87)
Scoring Defense	22.3	19.2	13(56)	9(30)
Scoring Offense	34.2	33.0	6(31)	9(39)
Passing Efficiency	150.69	130.44	8(37)	14(86)
Passing Efficiency Defense	137.20	122.62	14(93)	9(49)
Sacks	3.50	2.33	1(4)	7(36)
Tackles for Loss	6.8	5.0	6(25)	15(96)
Time of Possession	30:56	33:05	7(53)	2(12)
Total Defense	372	321.5	14(76)	9(34)
Total Offense	460.3	484.8	5(25)	3(8)
Turnover Margin	.17	33	9(57)	14(82)
Turnovers Gained	8	7	8(58)	10(82)
Turnovers Lost	7	.667	7(49)	9(40)

THE LAST MEETING

Arkansas 31 LSU 34

September 23, 2023 · Baton Rouge, LA. · Tiger Stadium

Placekicker Damien Ramos connected on a 20-yard field goal with five seconds remaining to lift No. 12 LSU over Arkansas, 34-31, in a back and forth affair on Saturday night in Tiger Stadium. Quarterback Jayden Daniels, who finished 20-of-29 for 320 yards, four touchdown passes and one interception, led the offense down the field for a nine play, 72-yard drive, spanning 5:01, setting up the eventual game-winning field goal by Ramos to keep the Golden Boot in Baton Rouge. After falling behind 13-3 late in the second quarter, LSU's offense responded when they needed it most with a 49-yard touchdown connection between Daniels and Brian Thomas with 30 seconds to play in the half, a big momentum shifter before the teams hit the locker room. Daniels would find Thomas again on the first drive of the second half for another 49-yard touchdown score, giving the Tigers a 17-13 lead behind a three play drive lasting just one minute. The LSU offense would account for 509 yards of total offense, 320 coming through the air, with 189 coming on the ground.

Series Notes: LSU will meet Arkansas for the 70th time in program history in Fayetteville. LSU is coming off a 10-win season in 2023, while Arkansas finished its 2023 season with a 4-8 overall record and a 1-7 record in conference play. The Tigers lead the series 44-23-2. The 2023 matchup was hosted in Baton Rouge with the Tigers coming out victorious. Brian Kelly is 2-0 against Arkansas throughout his career with both victories coming during his stint at LSU.

NOTEBOOK

G. Nussmeier 1,989

Nuss Off To One of the Best Starts for a QB in LSU History

Junior **Garrett Nussmeier** is off to one of fastest starts for a quarterback in LSU history, passing for 1,989 yards and 18 TDs in 6 games. He's accounted for 20 total TDs as he rushed for a pair of scores in the win over South Alabama in week 5. Here's how **Nuss**' 6-game start to the season compares with the two other most prolific passers in LSU history – Heisman Trophy winners Joe Burrow (2019) and Jayden Daniels (2023).

Nuss (2024) vs. Joe (2019) and Jayden (2023)- First 6 Games of a Season Player Passing Yards Passing TDs Completions 300-+Yard Games Total TDs J. Burrow 2.157 25 148 4 27 J. Daniels 1.969 19 132 4 23

160

5

20

Nuss vs. Joe and Jayden - First 7 Career Starts to Begin LSU Career					
Player	Passing Yards	Passing TDs	Completions	300-+Yard Games	Total
TDs					
J. Burrow	1,414	6	104	0	10
J. Daniels	1,564	10	145	2	16
G. Nussmeier	2.384	21	191	6	23

Nuss Has Directed 3 90-Plus Yard Scoring Drives This Year

18

QB Garrett Nussmeier has engineered 3 scoring drives of 90-plus yards this year – the first 2 coming on consecutive possessions in the second half in the win over UCLA and the third coming in the second half in the victory over South Alabama. The back-to-back 90-yard scoring drives against UCLA marked the first time LSU has accomplished such a feat since the 2003 season when the Tigers did it in the second quarter in a 33-7 win over South Carolina (97 and 91 yards). Here's a look at LSU's 90-yard drives this year:

Game	Drive	Results	Score
UCLA	3Q: 14 plays, 96-yards	Josh Williams 2-yard run	LSU, 24-17
UCLA	4Q: 11 plays, 92-yards	Durham 35-pass from Nussmeier	LSU, 31-17
So. Alabama	4Q: 12 plays, 99-yards	Josh Williams 4-vard run	LSU, 42-10

LSU Scores 2 TDs in Under 3 Plays vs. South Alabama

LSU **RB Caden Durham** got the LSU offense off to a fast start against the Jaguars by taking the opening pass from **QB Garrett Nussmeier** 71 yards for a touchdown It was the first time LSU scored on the first play from scrimmage since Dalton Hilliard scored on a 16-yard run against Ole Miss on Oct. 30, 1982 after the Rebels fumbled the opening kickoff. On LSU's second possession against South Alabama, **Durham** ripped off an 86-yard run to the Jaguar 1-yard. **Nussmeier** scored on the following play, giving the Tigers 2 TDs in 3 offensive plays to start the game against South Alabama. The two scores within three plays marked the first time LSU accomplished the feat since Oct. 11, 1997, when LSU scored on consecutive 1-play drives - a 40-yard TD run from Herb Tyler and a 7-yard TD run from Tommy Banks that followed an interception by the Tiger defense.

Caden Durham Flashes Once Again vs. South Alabama

On two of the first three plays from scrimmage against South Alabama, **RB Caden Durham** ripped off a 71-yard run (from a **Garrett Nussmeier** pass in the flat) and an 86-yard run that got LSU to the 1-yard line. In just two attempts, **Durham** had 157 total yards to his name. **Durham** finished the night with 128 rushing yards on 7 attempts. He would close the night with 217 all-purpose yards. Heading into the Ole Miss matchup, **Durham** has 244 rushing yards on 29 attempts with 3 TDs and 8.4 yards per rush. **Durham** is the first LSU true freshman to rush for 100-plus yards since 2015 when Derrius Guice had 161 yards and a TD on 16 carries against South Carolina. He's also the 15th LSU true freshmen to reach the 100-yard rushing mark in a single-game.

LSU's Defense Has Been Strong In Second Half of Last 5 Games

LSU's defense has come up big in the second half in its last 5 games – allowing only 29 total points (7 to Nicholls, 9 to South Carolina, 7 to South Alabama, and 6 to Ole Miss). LSU has outscored the opposition in the second half of the last 4 games – all wins – by a 75-29 margin. Here's a look at LSU's defensive production in the second half of the last 3 games:

Opponent	Pts.	Poss.	Total Yards	Misc.
Nicholls	7	6	161	3 punts, 1 TO downs, 1 forced fumble
South Carolina	9	7	135	3 punts, 1 forced fumble, 1 missed FG
UCLA	0	4	89	3 punts, 1 interception
South Alabama	7	4	199	1 punt, 2 TO downs, 1 TD
Ole Miss	6	6	153	2 punts, 1 INT, 2 FG, end of regulation

Double-Trouble at Linebacker with Whit Weeks and Penn

In its first game without All-SEC linebacker **Harold Perkins**, the Tigers got a combined 25 tackles and 3.0 tackles for loss from **Greg Penn** and **Whit Weeks** in the win over South Alabama. **Penn** registered a career-best 14 tackles, while **Weeks** had 11 tackles, 2.5 tackles for loss and combined for a sack. **Penn** added a half-tackle for loss and recorded a pair of QB hurries in the win over South Alabama. **Weeks** came up big in the third quarter, when he stopped South Alabama QB Gio Lopez at the goal line on fourth-down with a jarring hit (knocked Lopez' helmet off) – a defensive stop the resulted in a 99-yard TD drive by the Tiger offense that put the game out of reach at 42-10. Through 6 games, **Weeks** (59 tackles) and **Penn** (47) are LSU's top two tacklers. In the duos second outing without **Perkins**, they combined for 27 tackles, 1.5 sacks and 2.5 TFL in the win over Ole Miss. **Weeks** led the Tigers with 18 tackles, while **Penn** had 9 as LSU limited the Rebels to only 3 second half/overtime field goals in the 29-26 victory.

True Freshman Making An Impact on LSU Defense

RB Caden Durham isn't the only true freshman making an impact for the Tigers as LSU has 6 rookies play significant snaps on the defensive side of the ball. LSU started 3 true freshmen on defense in the win over South Alabama – **S Dashawn Spears, CB PJ Woodland** and **DT Ahmad Breaux**. **Spears** has started 3 consecutive games as safety and appears to be well on his way to becoming a force in the secondary for the Tigers. Here's a look at some of the highlights from LSU true freshmen on the defensive side of the ball through 6 games:

10 Dashawn Spears (S): started 3 straight games, 17 total tackles – 5 vs. South Alabama, 3 vs. UCLA, 2 vs. Ole Miss

93 Ahmad Breaux (DT): starts vs. UCLA and South Alabama; TFL 3-yard loss vs. South Alabama; 2 tackles vs. Ole Miss

11 PJ Woodland (CB): starts vs. Nicholls and South Alabama; 10 total tackles, 1 FF, 1 FR; 1 PBU vs. Ole Miss

96 Dominick McKinley (DT): sack for 5-yard loss vs. UCLA; 1 FR vs. Ole Miss

19 Gabriel Reliford (DE): TFL 4-yard loss vs. South Alabama; half-sack vs. South Alabama; 1 tackle vs. Ole Miss

Zavion Thomas - A Game-Changer in Return Game

Zavion Thomas has become a game-changer in the return game – both punts and kickoffs – for the Tigers so far this season. **Thomas**, a native of New Orleans who joined the Tigers after 2 years at Mississippi State – has returned 10 kickoffs for 242 yards, including a season-long 51-yarder vs. South Alabama. He has returned 9 punts for 41 yards with a long of 15 yards against Southern Cal in the opener.

Ramos PAT Streak at 112; Second-Longest Streak in LSU History

Junior **PK Damian Ramos** ran his streak of successful PATs to 112 with two point-after conversions in the win over Ole Miss. **Ramos**' 112 consecutive PATs trail only Cade York, who converted 118 straight PATs during his career from 2019-21. **Ramos**' streak started in the second quarter of LSU's week 12 game against Texas A&M in 2022. **Ramos** made all 77 of his PATs last year and he's 23-of-23 this season. **Ramos**' last miss of a PAT came in the third quarter against UAB in week 11 of the 2022 season.

Transfer Portal Additions Making An Impact

LSU landed a handful of players in the transfer portal since the end of last season with several making an impact in their first year with the Tigers. Here's a look at the transfer portal additions and how they have contributed this year:

O Zavion Thomas, RS/WR (Mississippi State) – Freshman All-America return specialist at Mississippi State in 2022. Averaged 12.4 yards every time in he touched the ball in 2023. Returned kickoff 94 yards for a TD vs. Texas A&M (2023) and returned a punt 63 yards for a score vs. Georgia (2022). Handles both kickoff and punt returns for the Tigers as well as being part of the rotation at wide receiver.

2024: 9 PR for 41 yards (4.4); 10 KOR for 242 yards (24.2); 51-yard return vs. South Alabama; 14 receptions for 136 yards and 2 TDs; TDs vs. Nicholls and UCLA

2 Jardin Gilbert, S (Texas A&M) – LSU's starting safety after spending three years at Texas A&M. A Baton Rouge native who played his high school football on the LSU campus at University High School. Played in 25 games (12 starts) with the Aggies, recording 79 tackles, 2 interceptions and 8 passes defended.

2024: 6 GP/2 GS; in rotation at safety; 15 tackles, 1 interception (vs. UCLA); half sack for -3 yards; 2 PBUs, 1 FF

4 CJ Daniels, WR (Liberty) – 1,000-yard receiver in 2023 at Liberty, where he earned second-team All-Conference USA honors for a Flames team that won the league title and played Oregon in the Fiesta Bowl. Joins for his final season after a 4-year career at Liberty with 106 receptions for 1,954 yards and 21 touchdowns.

2024: 5 GP/5 GS; 20 receptions for 239 yards

12 JK Johnson, CB (Ohio State) – actually joined the Tigers in 2023, but suffered a lower leg injury early in preseason camp and missed the entire season.

2024: 6 GP; part of cornerback rotation; 3 tackles

17 Jyaire Brown (Ohio State) – Joined the Tigers in January of 2024 after 2 years at Ohio State, where he appeared in 14 games with 1 start.

2024: 3 GP; plays in LSU's dime formation in secondary; 3 tackles

SFE	RIES HIS	TORY	
YEAR	RESULTS		(LSU/OPP.) DATE (SITE)
1901	LSU, 15-0	NR/NR	Dec. 5 at Baton Rouge
1906	Tie, 6-6	NR/NR	Nov. 29 at Baton Rouge
1907	LSU, 17-12	NR/NR	Nov. 6 at Baton Rouge
1908	LSU, 36-4	NR/NR	Nov. 26 at Little Rock
1909	UA, 16-0	NR/NR	Nov. 13 at Memphis
1910	UA, 51-0	NR/NR	Nov. 24 at Little Rock
1911 1912	UA, 11-0 LSU, 7-6	NR/NR NR/NR	Nov. 30 at Little Rock Nov. 16 at Little Rock
1913	LSU, 12-7	NR/NR	Nov. 8 at Shreveport
1914	UA, 20-12	NR/NR	Nov. 7 at Shreveport
1915	LSU, 13-7	NR/NR	Nov. 5 at Shreveport
1916	LSU, 17-7	NR/NR	Nov. 5 at Shreveport
1917	UA, 14-0	NR/NR	Nov. 3 at Shreveport
1919	LSU, 20-0	NR/NR	Oct. 25 at Shreveport
1920	LSU, 3-0	NR/NR	Nov. 6 at Shreveport
1921 1922	LSU, 10-7 UA, 40-6	NR/NR NR/NR	Nov. 5 at Shreveport Oct. 28 at Shreveport
1923	UA, 26-13	NR/NR	Oct. 28 at Shreveport Oct. 27 at Shreveport
1924	UA, 10-7	NR/NR	Nov. 1 at Shreveport
1925	UA, 12-0	NR/NR	Oct. 31 at Shreveport
1926	LSU, 14-0	NR/NR	Nov. 6 at Shreveport
1927	UA, 28-0	NR/NR	Oct. 29 at Shreveport
1928	UA, 7-0	NR/NR	Nov. 3 at Shreveport
1929	UA, 32-0	NR/NR	Nov. 2 at Shreveport
1930	LSU, 27-12	NR/NR	Nov. 1 at Shreveport
1931 1932	LSU, 13-6 LSU, 14-0	NR/NR	Oct. 24 at Shreveport Oct. 22 at Shreveport
1933	LSU, 14-0 LSU, 20-0	NR/NR NR/NR	Oct. 21 at Shreveport
1934	LSU, 16-0	NR/NR	Oct. 20 at Shreveport
1935	LSU, 13-7	NR/NR	Oct. 19 at Shreveport
1936	LSU, 19-7	#13/NR	Oct. 24 at Shreveport
1947	Tie, 0-0	NR/NR	Jan. 1 at Dallas
			(Cotton Bowl)
1953	LSU, 9-8	NR/NR	Nov. 21 at Little Rock
1954	LSU, 7-6	NR/#9	Nov. 20 at Shreveport
1955 1956	LSU, 13-7 LSU, 21-7	NR/NR NR/NR	Nov. 19 at Little Rock Nov. 24 at Shreveport
1966	LSU, 21-7 LSU, 14-7	NR/NR NR/#2	Jan. 1 at Dallas
1900	L30, 14-7	ININ/#Z	(Cotton Bowl)
1992	UA, 30-6	NR/NR	Nov. 27 at Fayetteville
1993	UA, 42-24	NR/NR	Nov. 27 at Baton Rouge
1994	LSU, 30-12	NR/NR	Nov. 26 at Little Rock
1995	LSU, 28-0	NR/#14	Nov. 18 at Baton Rouge
1996	LSU, 17-7	#19/NR	Nov. 29 at Little Rock
1997	LSU, 31-21	#17/NR	Nov. 28 at Baton Rouge
1998	UA, 41-14	NR/#13	Nov. 27 at Little Rock
1999	LSU, 35-10 UA, 14-3	NR/#17 #24/NR	Nov. 26 at Baton Rouge Nov. 24 at Little Rock
2000	LSU, 41-38	NR/#24	Nov. 23 at Baton Rouge
2002	UA, 21-20	#18/NR	Nov. 29 at Little Rock
2003	LSU, 55-24	#3/NR	Nov. 28 at Baton Rouge
2004	LSU, 43-14	#14/NR	Nov. 26 at Little Rock
2005	LSU, 19-17	#3/NR	Nov. 25 at Baton Rouge
2006	LSU, 31-26	#9/#5	Nov. 24 at Little Rock
2007	UA, 50-48 30T	#1/NR	Nov. 23 at Baton Rouge
2008	UA, 31-30	NR/NR #17/NR	Nov. 28 at Little Rock
2009	LSU, 33-30 от UA, 31-23	#1//NR #6/#13	Nov. 28 at Baton Rouge Nov. 27 at Little Rock
2010	LSU, 41-17	#1/#3	Nov. 25 at Baton Rouge
2012^	LSU, 20-13	#8/NR	Nov. 23 at Fayetteville
2013^	LSU, 31-27	#15/NR	Nov. 29 at Baton Rouge
2014	UA, 17-0	#20/NR	Nov. 15 at Fayetteville
2015	UA, 31-14	#9/NR	Nov. 14 at Baton Rouge
2016	LSU, 38-10	#19/NR	Nov. 12 at Fayetteville
2017	LSU, 33-10	NR/NR	Nov. 11 at Baton Rouge
2018	LSU, 24-17 LSU, 56-20	#9/NR #1/ND	Nov. 10 at Fayetteville
2019 2020	LSU, 56-20 LSU, 27-24	#1/NR NR/NR	Nov. 23 at Baton Rouge Nov. 21 at Fayetteville
2020	UA, 16-13 ot	NR/NR	Nov. 13 at Baton Rouge
2022	LSU, 13-10	#6/NR	Nov. 12 at Fayetteville
2023	LSU, 34-31		Sept. 23 at Baton Rouge

^- Vacated by 2023 NCAA Decision At Baton Rouge: LSU leads 14-3-1 (NCAA: 13-3-1) At Fayetteville: LSU leads 5-2 (NCAA:4-2) At Little Rock: LSU leads 8-7 At Shreveport: LSU leads 16-9 At Other Neutral Sites: Tied 1-1-1 Brian Kelly vs. Arkansas: 2-0

PRESEASON HONORS

WALTER CAMP PRESEASON ALL-AMERICA

FIRST TEAM - WILL CAMPBELL, OT SECOND TEAM - HAROLD PERKINS JR., LB

ESPN.COM PRESEASON ALL-AMERICA

LB HAROLD PERKINS JR. OT WILL CAMPBELL

AP PRESEASON ALL-AMERICA

FIRST TEAM - WILL CAMPBELL, OT; HAROLD PERKINS JR., LB

ALL-SEC TEAMS (MEDIA VOTING)

SECOND TEAM - WR KYREN LACY, TE MASON TAYLOR, OT EMERY JONES JR., S MAJOR BURNS, RS ZAVION THOMAS

THIRD TEAM - LS SLADE ROY

COACHES' PRESEASON ALL-SEC

 $\label{thm:campbell} \textbf{FIRST TEAM} \cdot \text{OT WILL CAMPBELL}, \\ \textbf{LB HAROLD PERKINS JR}, \\ \textbf{AP ZAVION THOMAS}$

SECOND TEAM - WR KYREN LACY, OT EMERY JONES JR., RS ZAVION THOMAS THIRD TEAM - LS SLADE ROY, TE MASON TAYLOR, RS ZAVION THOMAS

MAXWELL (MOST OUTSTANDING PLAYER)

QB GARRETT NUSSMEIER WR KYREN LACY

PATRICK MANNELLY (BEST LONG SNAPPER)

LS SLADE ROY

OUTLAND (BEST OFFENSIVE LINEMAN)

LT WILL CAMPBELL RT EMERY JONES JR.

NAGURSKI (NATION'S TOP DEFENDER)

LB HAROLD PERKINS JR.

WUERFFEL (COMMUNITY SERVICE)

LT WILL CAMPBELL

WALTER CAMP (PLAYER OF THE YEAR)

LB HAROLD PERKINS JR.

BILETNIKOFF (BEST WIDE RECEIVER)

WR CJ DANIELS

MACKEY (MOST OUTSTANDING COLLEGIATE TE)

TE MASON TAYLOR

BEDNARIK (BEST DEFENSIVE PLAYER)

LB HAROLD PERKINS JR.

BUTKUS (TOP LINEBACKER)

LB HAROLD PERKINS JR.

JOHNNY UNITAS GOLDEN ARM PRESEASON WATCH LIST

QB GARRETT NUSSMEIER

LOMBARDI AWARD (OUTSTANDING LINEMAN)

OT WILL CAMPBELL LB HAROLD PERKINS JR. OT EMERY JONES JR.

NOTEBOOK

31 Jay'viar Suggs, DT (Grand Valley State) – the last addition to the LSU roster, joining the Tigers during the summer of 2024 after two productive seasons at Division II powerhouse Grand Valley State.

2024: 6 GP; part of LSU's defensive tackle rotation; 6 tackles, 1 sack (vs. UCLA); 2 PBUs, 1 QBH

99 Gio Paez, DT (Wisconsin) – adds experience and depth to the LSU defensive line. Pegged as a starter alongside senior Jacobian Guillory on the defensive front. Tallied 36 tackles in 36 career games (6 starts) in four years with the Badgers. Played against LSU in the ReliaQuest Bowl in January of 2024. 2024: 6 GP/6 GS; key part of LSU's defensive line; 13 tackles, 2.5 TFL, 1 sack, 2 QBH

99 Blake Ochsendorf, P (Louisiana Tech) – joined the Tigers during the summer and is in a battle with Peyton Todd for starting punting duties. Earned All-Conference USA honors in 2023 in his lone season at Louisiana Tech. Entering his seventh season of college football having first played at Minnesota State-Moorhead (2018-19), followed by Eastern Michigan (2020-22) and Louisiana Tech (2023).

2024: LSU's short-yardage punter; Aussie style kicker; 4 punts for 40.5 avg; all 4 punts downed inside the 20-yard line.

Campbell and Taylor Have Both Won National Player of the Week Awards in 2024

LT Will Campbell and TE Mason Taylor have both picked up national player of the week accolades this season. Campbell, a junior from Monroe, La., earned Outland Trophy National Lineman of the Week honors for his play in LSU's win over UCLA, while Taylor picked up Mackey Player of the Week honors for his performance in the win over South Carolina. Against UCLA, Campbell had the highest passing grade of any FBS offensive tackle that week, grading out at 90.1 in the win over the Bruins. Taylor earned his honor caught 6 passes for 58 yards, 41 coming after the catch, in the comeback win over South Carolina. Three of Taylor's receptions against South Carolina resulted in first downs. He observed the SU's all-time leader for receptions by a tight end with 91, moving past previous record holder Richard Dickson, who caught 90 passes from 2006-09.

Josh Williams Named Semifinalist for Campbell Trophy

LSU senior running back Josh Williams has been selected as a semifinalist for the 2024 William V. Campbell Trophy, the National Football Foundation & College Football Hall of Fame announced. It's the second consecutive year Williams - now in his sixth season with the Tigers - has been named a semifinalist for the Campbell Trophy. The William V. Campbell Trophy is presented annually to college football's premier student-athlete. A record 203 players were nominated for this year's award. Former Tiger Rudy Niswanger won the award in 2005. In addition to Niswanger, LSU has had seven players earn the National Football Foundation Scholar-Athlete Award. The list includes Robert Dugas, 1978; James Britt, 1982; Nacho Albergamo, 1987; Sol Graves, 1990; Chad Kessler, 1997; Bradie James, 2002; and Rodney Reed, 2003. Williams earned his undergraduate degree from LSU in marketing, graduating with a 3.4 grade point average. He followed that with a Master's in business administration in December of 2023. Williams has been named to the SEC Academic Honor Roll times and is also a member of the NFF Hampshire Honor Society as well as LSU's Omicron Delta Kappa Honor Society. As LSU's starting running back, Williams has helped the Tigers to a 5-1 mark and a No. 8 national ranking thus far in 2024. He currently has rushed for 200 yards and 3 TDs. He's averaging 4.0 yards per carry. He scored the game-winning touchdown in LSU's comeback win over South Carolina on Sept. 14. Prior to the season, Williams was awarded the No. 18 jersey, which is worn by a player who demonstrates all of the traits of an all-around outstanding LSU football player.

Mason Taylor Continues to Rewrite LSU Record Book

Junior **TE Mason Taylor** is the first player at his position in LSU history to reach the 100-reception, 1,000-yard mark in a career. He topped both marks against South Alabama and enters the Arkansas game with 107 career receptions for 1,085 yards. **Taylor** is currently LSU's top receiver with 33 receptions for 323 yards and a TD. He's caught at least one pass in 31 of his 32 appearances since arriving at LSU in 2022. The only game in which **Taylor** didn't have a reception came against Arkansas in 2022. Enters the Arkansas game having caught a pass in 22 consecutive games, a streak that dates back to the UAB game in November of 2022.

LSU Injury Report

LSU has had several season-ending injuries through the first half of the season. Here's a look at LSU's season-ending injuries as the Tigers head into the Arkansas game:

Player	Pos.	When Injury Occurred
Princeton Malbrue	DE	Special teams vs. Southern Cal
John Emery	RB	Non-contact drill in practice on Sept. 10
Jacobian Guillory	DT	First half vs. Nicholls
Harold Perkins	LB	UCLA
Kyle Parker	WR	Practice during open date

Caden Durham Shines In SEC Debut

RB Caden Durham shined in his SEC debut against South Carolina, rushing for 98 yards and 2 TDs on 11 carries – all career highs. **Durham** became the first LSU true freshman to rush for 2 TDs in his SEC debut since Charles Scott had a pair of TDs against Mississippi State on Sept. 30, 2006. Against South Carolina, **Durham** sparked the Tigers running game with a shifty 26-yard touchdown run in the second quarter to pull LSU to within 17-7. He added a 9-yard TD run in the third quarter that pulled the Tigers to within 24-22. Against the Gamecocks, **Durham** had 50 yards after contact and forced seven missed tackles. **Durham** added a 25-yard receiving TD - the first of his career - against UCLA in the 4Q to extend LSU's lead to 31-17 en route to the Tigers' third win of the season.

True Freshman Running Back With Breakout Game vs. South Carolina Looked Familiar

RB Caden Durham's performance against South Carolina brought back memories of another breakout effort by a pair of LSU true freshman running backs in Columbia. In 2003, with starting running backs Shyrone Carey and Joseph Addai out with injuries, LSU turned to a pair of true freshmen in Alley Broussard and Justin Vincent against the Gamecocks. They responded in fine fashion, combining to rush for 185 yards and 2 TDs in a 33-7 win over the Gamecocks. Broussard, making his first collegiate start, rushed for 108 yards, while Vincent added 77 yards and 2 TDs (a pair of 1-yard runs). Vincent went on to rush for 1,001 yards and 10 TDs, while Broussard tallied 389 yards and 4 scores in helping the Tigers to a 13-1 overall mark and the 2003 BCS National Championship.

LSU's Defense Comes Up Big With Havoc Plays Against South Carolina

LSU's defense – which is counting on as many as 7 freshmen and sophomores to contribute significant snaps – came up big when it was needed against South Carolina on Saturday. The Tiger defense recorded 5 sacks, 9 tackles for loss, forced 4 fumbles – recovering 2 – and picked off a pair of passes in the victory. LSU's defense limited South Carolina to only 43 passing yards in the second half as the Tigers overcame a 17-0 first half deficit to win, 36-33. After falling behind 17-0 at the 12:19 in the second quarter, LSU's defense allowed only 2 TDs and a field goal on South Carolina's final 10 possessions of the game. During that span, LSU forced 2 turnovers (both fumbles), 3 punts, a turnover on downs and a missed field goal to end the game. Outside of South Carolina's TD runs of 66 and 75 yards, the Tigers limited the Gamecocks to 83 total yards on 35 plays over their final 10 possessions of the contest.

Game Ball

Following each win dating back to the beginning of head coach **Brian Kelly's** tenure in 2022, he and the staff present the "game ball" to a player who had the biggest impact on the win. **CB Zy Alexander** was awarded the game ball for his performance against Ole Miss, which included an INT in the endzone. **LB Greg Penn III** was handed the third game ball of the season for his 14-tackle performance in the South Alabama game, where **Penn** recorded a half TFL and 2 quarterback hurries. **QB Garrett Nussmeier** earned the second game ball of the season vs. UCLA after throwing for 300-plus yards, 3 TDs and no INTs. **Nuss'** 352 passing yards mark the fourth out of five starts he has surpassed 300 yards through the air. **RB Caden Durham** received the first game ball of the 2024 season after his breakout performance against South Carolina on the road. **Durham**, the native of Oklahoma City, sparked the Tiger offense with a 26-yard TD run in the second quarter. It was LSU's first rushing touchdown this season. Durham rushed 11 times for 98 yards and 2 TDs. The following is a look at LSU's game ball recipients this year:

LSU's Game Ball Game	Recipient
South Carolina	RB Caden Durham
UCLA	QB Garrett Nussmeier
South Alabama	LB Greg Penn III
Ole Miss	CB Zy Alexander

LSU is 19-7 As Top 25 Team Under BK

LSU is 19-7 in games it has played as a Top 25 team under head coach **Brian Kelly**. The Tigers were 4-3 in 2022 as a ranked team, followed by a 10-3 mark in 2023. LSU is 5-1 in 2024 while being ranked in the top 25. Overall, LSU has played 26 of its 33 games ranked in the Top 25 under **Kelly**.

Nuss Ranks In Top 10 in Several Passing Categories

Junior **QB Garrett Nussmeier** enters the Arkansas game ranked No. 5 in the nation in passing TDs with 18. He's also fourth nationally in completions (160) and sixth in passing yards per game (331.5) and No. 6 in passing yards (1,989). In 6 games, **Nussmeier** has completed 160-of-249 passes for 1,989 yards, 18 TDs and 6 interceptions. He's had 1 400-yard game (409 vs. South Alabama) and 4 300-yard games (304 vs. Southern Cal, 302 vs. Nicholls, 352 vs. UCLA, 337 vs. Ole Miss).

Nuss Joins Burrow and Daniels With 6 TD Passes In A Game vs. Nicholls

Junior **QB Garrett Nussmeier** joined Joe Burrow (twice) and Jayden Daniels (once) – both Heisman Trophy winners – as LSU players to throw 6 TD passes in a game. Burrow holds the school record with 7 vs. Oklahoma in the 2019 CFP Semifinals. He also threw 6 against Vanderbilt in 2019. Daniels tossed 6 passes in last year's win over Georgia State.

Lacy Ranks No. 2 in SEC in Receiving TDs with 6

Senior **WR Kyren Lacy** ranks No. 2 in the SEC in receiving TDs with 6 through the first 6 games of the season. **Lacy** has caught 30 passes for 463 yards and 6 scores.

Eight Freshmen (4 True, 4 Redshirts) Have Earned Starts This Year

LSU has started 8 freshmen (8 true, 4 redshirts) through the season's first five weeks. Against South Alabama, **RB Caden Durham** flanked **Garrett Nussmeier** to begin the game and finished with 128 rushing yards on 7 attempts and caught 3 passes for 89 yards. Against UCLA, **DT Ahmad Breaux** earned his first LSU start and recorded 1 tackle. Against South Carolina, **S Dashawn Spears** started for the first time in his opening season and recorded 2 tackles. Against Nicholls, true freshman **CB PJ Woodland** earned his first collegiate start and responded with 4 tackles, 1 TFL (-2), a forced fumble, and a fumble recovery. He was joined in the lineup against Nicholls by a trio of redshirt freshmen in **C DJ Chester, LG Tyree Adams**, and **WR Shelton Sampson**. **Chester** has started in all 5 games at center, while **Adams** started in place of injured senior **Garrett Dellinger**. **Dellinger** is expected back this week. In the season-opener against USC, RS-Freshman **Kyle Parker** started at wide receiver for the Tigers.

Ju'Juan Johnson Shifts to Running Back

True freshman **Ju'Juan Johnson** made the move from secondary to running back the week of the Nicholls game due to **John Emery's** season-ending injury. In just 3 days, **Johnson** learned enough of the playbook to see action against Nicholls, scoring his first collegiate TD on a 4-yard pass from **Garrett Nussmeier**. **Johnson** finished the game with 3 receptions for 16 yards. **Johnson** enjoyed one of the best careers in Louisiana prep history, setting the state's all-time mark for total offense with 14,451 total yards and 171 total touchdowns accounted for as a quarterback at Lafayette Christian.

First-Time Tigers

The Tigers have had 29 players see their first action in an LSU uniform this season. The list of 29 first-time Tigers included 7 transfers, 16 true freshmen, 5 redshirt freshmen, and 1 sophomore. Here's a look at players to see their first LSU action:

Transfers (7)

AP/RS Zavion Thomas (return team, offense); S Austin Ausberry; CB Jyaire Brown; RB Ty'son Edwards (special teams); S Skip Velotta; DL Shone Washington; LB Kenzel Kelly

True Freshmen (16)

TE Trey'Dez Green, S Ju'Juan Johnson (return team), PK Aeron Burrell, S Dashawn Spears, DT Ahmad Breaux, DE Kolaj Cobbins, DE Gabriel Reliford, CB PJ Woodland, CB Wallace Foster IV, RB Caden Durham, WR Jelani Watkins, LB Xavier Atkins, LB Davhon Keys, OL Weston Davis, and OL Coen Echols; DT Dominick McKinley

Redshirt Freshmen (5)

CB JK Johnson (special teams), OL Paul Mubenga; CB Craig Walton Jr., WR Isaiah Stone, WR Cowinn Helaire

Sophomore (1)

S Tyson Short

14 Tigers Have Earned Their First Start in an LSU Uniform This Season

14 players started for the first time in an LSU uniform this season, a list featuring five second-year players (DJ Chester, Kyle Parker, Shelton Sampson Jr., Tyree Adams, and two-year transfer Paris Shand), one third-year player (Jordan Allen), four transfers (CJ Daniels, Jardin Gilbert, Gio Paez, Zavion Thomas), and four true freshmen (PJ Woodland, Dashawn Spears, Ahmad Breaux, Caden Durham). The following is a game-by-game breakdown of first-time starters in an LSU uniform this year:

Game	First-Time Starters at LSU
USC	C DJ Chester, WR CJ Daniels, WR Kyle Parker, S Jardin Gilbert,
	S Jordan Allen, DT Gio Paez
Nicholls	LG Tyree Adams, WR Shelton Sampson Jr., CB PJ Woodland
South Carolina	S Dashawn Spears, DT Paris Shand
UCLA	DT Ahmad Breaux
South Alabama	RB Caden Durham
Ole Miss	WR Zavion Thomas

16 True Freshmen Have Played This Season

LSU has played 16 true freshmen this year with 4 earning starts. **S Dashawn Spears** has started 3 games at safety to lead all LSU true freshmen. Other true freshmen with starts include: **DT Ahmad Breaux** (2), **CB PJ Woodland** (2) and **RB Caden Durham** (1). Here's the list of true freshmen who have seen action this year:

Player	Games Played (Started)
14 Trey'Dez Green * TE	6 (0)
8 Ju'Juan Johnson * RB	6 (0)
10 Dashawn Spears * S	6 (3)
93 Ahmad Breaux * DT	6 (2)
19 Gabriel Reliford * DE	6 (0)
11 PJ Woodland * CB	6 (2)
30 Xavier Atkins * LB	4 (0)
32 Aeron Burrell * PK	5 (0)
29 Caden Durham * RB	5 (1)
17 Jelani Watkins * WR	3 (0)
42 Davhon Keys * LB	4 (0)
75 Weston Davis * OL	2 (0)
78 Coen Echols * C	2 (0)
96 Dominick McKinley * DT	3 (0)
48 Kolaj Cobbins * DE	1(0)
29 Wallace Foster IV * CB	1(0)

Campbell and Jones Back As O-Line Bookends

Juniors **Will Campbell** and **Emery Jones** form the nation's best offensive tackle tandem as the duo has helped pave the way for some of the most explosive offensive outputs in school history. **Campbell** and **Jones** have 62 combined starts (**Campbell** 32, **Jones** 30) between them. Since joining the Tigers in 2022, **Campbell** and **Jones** have been on the field together for 2,246 snaps. They have started 30 games together with LSU going 23-7 in those games. **Campbell** was listed as a preseason first-team All-America by every major publication, while **Jones** was tabbed second-team by ESPN.com.

Coaching Staff Features 5 New Faces - All With Previous LSU Experience

LSU's coaching staff features 5 new faces this year – all joining the staff with previous experience with the Tigers. Defensive line coach Bo Davis and secondary coach Corey Raymond both played at LSU and later coached with the Tigers. Here's a look at the 5 new faces on the LSU coaching staff and their previous experience with the Tigers:

Coach	Previous Experience at LSU
DC Blake Baker	Coached LBs at LSU in 2021
DL Bo Davis	Played at LSU from 1990-92; staff member from 1995-97 and 2002-05
TE/ST Slade Nagle	Worked with LSU special teams in 2009
S Jake Olsen	Analyst working with LBs in 2021
DB Corey Raymond	Played at LSU from 1988-91; staff member in 2006-08; DBs 2012-21

Blake Baker Takes Over Defensive Play-Calling; Named Defensive Coordinator on Jan. 5

Blake Baker, who helped Missouri to an 11-win season and a Top 10 national ranking in 2023, enters his first year as LSU's defensive coordinator in 2024. Baker previously served as linebackers coach for the Tigers in 2021 before taking the defensive coordinator role at Missouri for two years (2022-23). He brings eight years of defensive coordinator experience to the LSU program. Baker's 2023 Missouri defense played a huge role in the Tigers going 11-2 overall and capping the season with a 14-3 win over No. 7 Ohio State in the Cotton Bowl. Missouri's 11 wins were the most for the school in nearly a decade. In the win over Ohio State, Missouri held the Buckeyes without a touchdown for the first time since the 2016 season. As a unit in 2023, Missouri ranked No. 4 in the SEC in scoring defense (20.8 points per game) and No. 5 in the league in both rushing defense (122.8) and total defense (336.1). Missouri led the SEC and ranked No. 4 nationally in fumbles forced (17), and they were No. 11 in the nation in sacks with 39. The Tigers were also among the Top 20 in the nation in fumbles recovered (No. 16 with 10) and tackles for loss (No. 18 with 88). Missouri's 2023 defense featured three players who earned All-SEC honors – defensive end Darius Robinson, linebacker Ty'Ron Hopper and defensive back Kris Abrams-Draine. In his previous season at LSU in 2021, Baker's top linebacker was All-America Damone Clark, who became a fifthround NFL Draft pick and is currently a starter for the Dallas Cowboys. Clark had a breakout season under Baker in 2021, ranking No. 2 in the nation in tackles with 135 tackles to go along with 5.5 sacks and 15.5 tackles for loss. Clark was a finalist for the Butkus Award that year.

Joe Sloan Promoted to Offensive Coordinator; Cortez Hankton Named Co-OC

Joe Sloan was named LSU's offensive coordinator, while Cortez Hankton will serve as co-offensive coordinator in January 2024. BK revealed that Hankton's role is implementing and organizing the offense daily while serving as wide receiver coach. Sloan and Hankton were instrumental in LSU's offensive explosion in 2023, as the Tigers led the nation in scoring offense (45.5), total offense (543.5), and pass efficiency. The Tigers scored 40 or more points nine times, and LSU had nine games in which they reached 500 yards of offense with a season-high of 701 in the win over Florida. LSU was the only FBS team to rank in the Top 10 in both rushing and passing offense, averaging 338.9 yards (No. 3) through the air and 204.5 yards (No. 10) on the ground. They served as co-offensive coordinators for LSU's ReliaQuest Bowl win over Wisconsin. In that game with first-time starter QB Garrett Nussmeier at quarterback, the Tigers racked up 492 total yards, including 395 through the air, in the 35-31 victory. Sloan and Hankton are both in their third year at LSU, as they were among the first hires for Kelly when he took over the program in December of 2021.

Brian Kelly's Won At Least 10 Games For Seven Straight Seasons; Nation's Longest Active Streak

LSU coach **Brian Kelly** extended his streak of 10-win seasons to seven seasons against Wisconsin on Jan. 1 by coming away with the 35-31 victory over the Badgers in the ReliaQuest Bowl. The Tigers are 24-8 overall after going 10-3 in **Kelly's** second year at LSU. **Kelly's** streak of at least 10 wins goes back to 2017 at Notre Dame when the Irish were 10-3 overall. He followed that with a 12-1 mark in 2018, 11-2 in 2019, 10-2 in 2020, and 11-1 in 2021. His seven consecutive seasons of at least 10 wins stand as the longest active FBS streak.

Brian Kelly Earned 10 Wins Each In First Two Seasons; 25-8 Through 33 Games

LSU head coach **Brian Kelly** enters the Arkansas game with a 25-8 mark as the Tiger's leader of the football program. **BK** is one of two LSU coaches to earn 10 wins in his first two seasons, joining Les Miles, who went 11-2 in 2005 and 2006. LSU has won at least 10 games 19 times in its history, most recently in 2023, when the Tigers went 10-3 in Kelly's second season in Baton Rouge. Twelve of LSU's 18 10-win seasons have come since the Tigers went 10-3 in 2001. **Kelly** joined Mike Archer (10 wins in 1987) and Les Miles (11 wins in 2005) as the only first-year coaches in school history to win 10 games in their initial season with the Tigers. The one difference between the three is that **Kelly** took over a team coming off a losing season (6-7 in 2021), Archer took over a 9-3 squad that won the SEC title in 1986, and Miles took over a 9-3 team from Nick Saban.

BK and Dietzel Only Coaches In LSU History To Lead Tigers to 10 Wins After Dropping Opener

In 2022, **Brian Kelly** joined Paul Dietzel as the only coaches in LSU history to lead their teams to a 10-win season after dropping the season-opener. In 2023, **Kelly** and the Tigers were able to eclipse the 10-win mark for the second straight season after falling in the opener vs. Florida State. LSU lost to the Seminoles, 45-24, in Orlando and then went on to win 10 games, including a victory over Cotton Bowl champion Missouri Tigers. In 1961, fifth-ranked LSU fell to unranked Rice, 16-3, in Houston and then reeled off 10 straight victories to go 10-1 overall and win the SEC title. LSU won its 10th game in the Orange Bowl that year, beating No. 7 Colorado, 25-7.

Brian Kelly's Undeniable Success In Year Three

LSU head coach **Brian Kelly** enters his third season leading the Tigers' football program. Throughout **Kelly's** coaching career, it is well-documented how elite he is at building a program from the top down. In his 34 years as a collegiate head coach, **Kelly** has proven he can quickly take a program to national prominence. After winning two Division II national championships at Grand Valley State, **Kelly** moved into the Division I level at Central Michigan. Since then, **BK** has shown Year Three is when his program-building prowess takes shape. The following is a look at **Kelly's** record in his first two years, followed by his team's accomplishments during his third season as a Division I head coach:

Central Michigan (2004-06)

Y1: 4-7

Y2: 6-5

Y3: 9-4 (won first MAC Championship in school's first appearance; led his team to first bowl appearance since 1994)

Cincinnati (2007-09)

Y1: 10-3

Y2: 11-3

Y3: 12-0 (led the Bearcats to their first 12-0 regular season and an appearance in a NY6 bowl game - Sugar Bowl)

Notre Dame (2010-21)

Y1: 8-5

Y2: 8-5

Y3: 12-1 (National Championship appearance vs. Alabama)

LSU (2022-pres.)

Y1: 10-4 (SEC Championship game appearance)

Y2: 10-3

Y3: 5-1

Williams Enters 6th Year at LSU With 1,000 Career-Rushing Yards

RB Josh Williams entered his sixth and final season at LSU with 1,000 career rushing yards to his credit. He goes into the Arkansas game with 1,212 yards and 1 TDs on 247 carries. He's also caught 47 passes for 421 yards and 1 TD. **Williams** is a four-time member of the SEC Academic Honor Roll and a two-time LSU graduate.

Williams and Penn Wearing No. 18 in 2024

Senior **RB Josh Williams** and senior LB Greg Penn will wear number 18 for LSU in 2024. The players were presented with their new number following practice in Tiger Stadium on Aug. 22.

"The number 18 jersey has great historical significance with our program," **Kelly** told the team at midfield in Tiger Stadium. "Matt Mauck was the first to wear it. He came to this program after playing professional baseball and won a national championship wearing the number 18. He epitomized all the intangibles of a teammate – he had all the things we talk about when it comes to great traits. He passed that number on to another great LSU player in Jacob Hester who led his team to another national championship. Throughout the last 25 years the number 18 has been passed down to a player who brings all those traits of a great teammate. Somebody who has given himself up for the team. A guy you can count on, a guy you want next to you when adversity hits, a guy that's going to be there when you need him. That's number 18."

Williams, a two-time LSU graduate and four-time member of the SEC Academic Honor Roll, told his teammates after being presented with the number 18 jersey, "I've had a long journey, coming here as a walk-on in 2019 and now in my sixth season. Being able to represent LSU with the number 18 jersey means a lot to me. Seeing the number 18s that I have played with over the years and seeing what they meant to the team and what they mean to LSU, I just want to thank coach Kelly and the coaching staff for giving me the opportunity to wear this special number."

Penn was one of the most productive players on LSU's defense last year with 89 tackles, 6.5 tackles for loss, 4.0 sacks and an interception that helped the spark the Tigers to a comeback win over Texas A&M.

"He (Greg Penn) kept our defense together last year," **Kelly** said. "We won 10 games last year and he kept our unit together through some difficult times, because he was about LSU football. He was about, when we brought a transfer in at his position, all he did was work harder. He represents all the principles of being a great teammate and a guy you can count on."

Here is a look at the players to wear No. 18:

Years	Player	Position
2003	Matt Mauck	QB
2004-07	Jacob Hester	RB
2008-09	Richard Dickson	TE
2010	Richard Murphy	RB
2011	Brandon Taylor	S
2012	Bennie Logan	DT
2013	=Lamin Barrow	LB
2014	Terrence Magee	RB
2015-16	Tre'Davious White	CB
2017	Christian LaCouture	DL
2017	John David Moore	FB/TE
2018	Foster Moreau	TE
2019	Lloyd Cushenberry III	С
2019	K'Lavon Chaisson	LB
2020	Chris Curry	RB
2020-21	Damone Clark	LB
2021	Avery Atkins	PK
2022	BJ Ojulari	LB
2023	Mekhi Wingo	DT
2024	Josh Williams	RB
2024	Greg Penn III	LB

Perkins and Campbell Wearing No. 7 in 2024

For the second straight year, **LT Will Campbell** has been awarded the No. 7 jersey. He is joined this year with No. 7 by **LB Harold Perkins**. The No. 7 jersey tradition started with Patrick Peterson in 2008 and has been carried forward since; the significance of the jersey has altered since the arrival of **Brian Kelly** as he wanted it to be worn by the best playmaker who calls Louisiana home. **Campbell** is a native of Monroe, while **Perkins** is from New Orleans. As an offensive lineman, the rules of college football prevent **Campbell** from actually wearing the No. 7 jersey, so instead, his No. 66 jersey will be accompanied by a No. 7 patch.

When presenting the number 7 jersey, **Kelly** told the team, who were all huddled in the middle of the field in Tiger Stadium, "(this number) is about somebody that brings an incredible ability, is from the state and calls the Louisiana his home. This number is about a player that brings up others around him. You can't just be a great player, if it's just about him, the number 7 jersey doesn't work. You have to bring others up around him and that's what these two do. They elevate the play of these ground him."

Before **Kelly** presented **Perkins** with his jersey, **Campbell** offered the following about the newest number 7, "he comes to work and sets the tone for us every day on defense. I think he's the most electrifying player in college football and this year's he going to show it."

Perkins, also a first-team preseason All-America, has become a game-wrecker for opposing offenses in his first two seasons with the Tigers, tallying 26 tackles for loss, 13 sacks and being credited with nine forced turnovers. It's what **Perkins** has done during the offseason and in preseason camp that made him a natural selection for number 7.

"He has uplifted the other 10 players on the defensive side of the ball and he's ready to wear this jersey," **Kelly** said.

Outside of Billy Cannon's retired No. 20 jersey, the Nos. 18 and 7 are two of the most iconic LSU football numbers and have been worn by some of the all-time greats in school history.

LSU No. 7 (since the tradition started in 2008)

Years	Player	Position
2008-10	Patrick Peterson	CB/Return Specialist
2011	Tyrann Mathieu	CB/Return Specialist
2014-16	Leonard Fournette	RB
2017	DJ Chark	WR
2019	Grant Delpit	S
2020	Ja'Marr Chase	WR
2021	Derek Stingley Jr.	CB
2022	Kayshon Boutte	WR
2023-24	Will Campbell	LT
2024	Harold Perkins	LB

Emery and Josh Williams Only Players Remaining from 2019 National Championship Team

Running backs **John Emery** and **Josh Williams** – both 1,000-yard career rushers for the Tigers – remain as the only players still active from LSU's 2019 national championship team. **Emery** was a true freshman in 2019, appearing in 10 games with 188 rushing yards and 4 TDs. **Williams** earned a spot on the team as a walk-on in 2019 and was a scout team contributor during LSU's 15-0 season. **Williams** has since been awarded a scholarship, earned two degrees from LSU, and has rushed for 1,212 yards and 14 TDs in 53 appearances.

LSU Roster Features 14 College Graduates

LSU's roster features 14 players who have already earned their college degrees. The following is a look at LSU's college graduates:

WR CJ Daniels (Liberty, 2024)

RB John Emery Jr. (LSU, 2024)

RB Josh Williams (LSU, 2023 (MBA); LSU, 2022 (Marketing))

DT Jay'viar Suggs (Grand Valley State, 2024)

LS Jonathan Ferguson (LSU, 2023)

P Blake Ochsendorf (La. Tech; Eastern Michigan, 2023 (Business Administration))

DT Gio Paez (Wisconsin, 2024)

LB Kenzel Kelly (Grand Valley State, 2024)

DL Jacobian Guillory (LSU, 2024)

LS Slade Roy (LSU, 2024)

DE Bradyn Swinson (LSU, 2024)

OL Miles Frazier (LSU, 2024)

DL Paris Shand (LSU, 2023)

DL Princeton Malbrue (LSU, 2024)

BK Coaching Tree

Brian Kelly has seen 16 of his former assistant coaches become head coaches, with two currently serving as head coaches in the SEC – Mike Elko (Texas A&M) and Clark Lea (Vanderbilt). In addition, two former **Kelly** assistants are NFL head coaches – Matt LaFleur (Green Bay) and Robert Saleh (New York Jets). The following is a look at former assistants under **Kelly** who have gone on to become head coaches:

Name Team

Bob Diaco Connecticut (former)

Autry Denson Charleston Southern (former)

Mike Elko Texas A&M
Marcus Freeman Notre Dame
Butch Jones Arkansas State
Ernest Jones Alcorn State (former)
Matt LaFleur Green Bay Packers
Clark Lea Vanderbilt
Chuck Martin Miami (Ohio)

Charley Molnar Massachusetts (former)
Todd Monken Southern Miss (former)

Jeff Quinn Buffalo (former)

Robert Saleh New York Jets (former)

Mike Sanford Western Kentucky (former)
Lance Taylor Western Michigan
Brian Van Gorder Georgia Southern (former)

Football Program Continues Community Service Tradition at Greater Baton Rouge Food Bank

For the third straight season under head coach **Brian Kelly**, the LSU football program has participated in a community service event near the start of Fall camp. This year, like the first two times, **Kelly** and his players headed to the Greater Baton Rouge Food Bank to fight food insecurity in Louisiana. LSU packaged supplies like rice, okra, cereal, water, and other drinks. **BK** said, "The ability to get in here and do some valuable work for the Baton Rouge Food Bank is something that for us is very important, and another great community service event for our football team to be part of." One of LSU's best players and a native of the state of Louisiana, **Will Campbell**, said, "It's always good to come and be able to give back to this community. They do so much for us, and they're so supportive of us, so anytime that we can go and do something to, you know, help other people out, it's awesome."

RECORD BOOK WATCH

COMPLETIONS

O,	HIVIL		
1.	35	Rohan Davey vs. Alabama	2001
_		(44 atts., 528 yards)	4000
2.	33	Jeff Wickersham vs. Mississippi State	1983
		(51 atts., 368 yards)	
3.	32	Garrett Nussmeier vs. UCLA	2024
		(44 atts., 352 yards)	
	32	Jayden Daniels vs. Tennessee	2022
		(44 atts., 300 yards)	
	32	Joe Burrow at Ole Miss	2019
		(42 atts., 489 yards)	
	32	Joe Burrow vs. Auburn	2019
		(42 atts., 321 yards)	
6.	31	Garrett Nussmeier vs. Wisconsin	2024
		(45 atts., 395 yards)	
	31	Joe Burrow vs. Clemson	2019
	31		2019
		Joe Burrow vs. Clemson (49 atts., 463 yards) Joe Burrow at Alabama	
	31	(49 atts., 463 yards) Joe Burrow at Alabama	2019 2019
	31	(49 atts., 463 yards) Joe Burrow at Alabama (42 atts., 393 yards)	2019
		(49 atts., 463 yards) Joe Burrow at Alabama (42 atts., 393 yards) Joe Burrow at Texas	
	31	(49 atts., 463 yards) Joe Burrow at Alabama (42 atts., 393 yards) Joe Burrow at Texas (39 atts.,471 yards)	2019 2019
	31	(49 atts., 463 yards) Joe Burrow at Alabama (42 atts., 393 yards) Joe Burrow at Texas (39 atts.,471 yards) Rohan Davey vs. Illinois	2019
	31 31 31	(49 atts., 463 yards) Joe Burrow at Alabama (42 atts., 393 yards) Joe Burrow at Texas (39 atts.,471 yards) Rohan Davey vs. Illinois (31 atts., 444 yards)	2019 2019 2001
	31	(49 atts., 463 yards) Joe Burrow at Alabama (42 atts., 393 yards) Joe Burrow at Texas (39 atts.,471 yards) Rohan Davey vs. Illinois (31 atts., 444 yards) Tommy Hodson vs. Tennessee	2019 2019
	31 31 31	(49 atts., 463 yards) Joe Burrow at Alabama (42 atts., 393 yards) Joe Burrow at Texas (39 atts.,471 yards) Rohan Davey vs. Illinois (31 atts., 444 yards)	2019 2019 2001

ATTEMPTS

(42 atts., 294 yards)

_		_

GΑ	ME		
1.	58	Josh Booty vs. Auburn	1999
		(29 comp., 285 yards)	
2.	53	Rohan Davey vs. Illinois	2001
		(31 comp., 444 yards)	
3.	51	Garrett Nussmeier vs. Ole Miss	2024
		(22 comp., 337 yards)	
	51	Max Johnson vs. Ole Miss	2020
		(27 comp., 435 yards)	
	51	Brandon Harris vs. Ole Miss	2015
		(26 comp., 324 yards)	
	51	Jeff Wickersham vs. Mississippi State	1983
		(33 comp., 368 yards)	
6.	49	Joe Burrow vs. Clemson	2019
		(31 comp, 463 yards)	
	49	Tommy Hodson vs. Tennessee	1989
		(31 comp., 438 yards)	
8.	48	Myles Brennan at Missouri	2020
		(29 comp., 430 yards)	
9.	47	Matt Flynn vs. Arkansas	2007
		(22 comp., 209 yards)	
10.	46	Max Johnson vs. Auburn	2021
		(26 comp., 325 yards)	
	46	Max Johnson at UCLA	2021
		(26 comp., 330 yards)	
	46	Myles Brennan vs. Mississippi State	2020
		(27 comp., 345 yards)	

300-399 YARD PASSING GAMES (58)

NAME	OPPONENT	YARDS
Joe Burrow	Vanderbilt, 2019	398
Garrett Nussmeier	Wisconsin, 2023*	395
Joe Burrow	UCF, 2018 *	394
Jesse Daigle	Mississippi State, 1991	394
Joe Burrow	Alabama, 2019	393
Rohan Davey	Kentucky, 2001	383
Tommy Hodson	Ole Miss, 1989	381
Joe Burrow	Northwestern State,2019	373
Jayden Daniels	Florida, 2023	372
Max Johnson	Central Michigan, 2021	372
Zach Mettenberger	Georgia, 2013	372
Jeff Wickersham	Mississippi State, 1983	368
Jayden Daniels	Mississippi State, 2023	361
Rohan Davey	Arkansas, 2001	359
Rohan Davey	Tennessee, 2001	356
Jamie Howard	Rice, 1995	356
Matt Flynn	Alabama, 2007	353
Garrett Nussmeier	UCLA, 2024	352
Joe Burrow	Texas A&M, 2019	352
Jayden Daniels	Florida, 2022	349
Joe Burrow	Georgia, 2019	349
Danny Etling	Texas A&M, 2017	347
Jayden Daniels	Florida State, 2023	346
Myles Brennan	Mississippi State, 2020	345
Joe Burrow	Utah State, 2019	344

Jeff Wickersham Zach Mettenberger Jamie Howard Chad Loup Garrett Nussmeier Myles Brennan JaMarcus Russell Max Johnson JaMarcus Russell Jamie Howard Jamie Burrow Joe Burrow Joe Burrow Jayden Daniels Max Johnson Danny Etling Brandon Harris Joe Burrow Jayden Daniels Max Johnson Matt Flynn Rohan Davey Rohan Davey Rohan Davey Jamie Howard Matt Mauck	Alabama, 1983 Mississippi State, 2013 Florida, 1995 Arkansas, 1993 Ole Miss, 2024 Vanderbilt, 2020 Notre Dame, 2006 * UCLA, 2021 Mississippi State, 2006 Furman, 2013 Troy, 2004 Arkansas, 2019 Mississippi State, 2019 Auburn, 2023 Auburn, 2021 Texas A&M, 2016 Ole Miss, 2015 Auburn, 2019 Arkansas, 2023 ULM, 2021 Auburn, 2019 Arkansas, 2023 ULM, 2021 Auburn, 2007 Middle Tennessee, 2001 Tennessee, 2000 Southern Miss, 1994 Louisiana Tech, 2003	344 340 339 337 337 332 330 328 328 327 327 325 324 324 321 320 319 318 318 318 314
,		

400-499 YARD PASSING GAMES (11)

100 100 17	1110 1 7001110 0	~:·· (
NAME	OPPONENT	YARDS
Joe Burrow	Oklahoma, 2019*	493
Joe Burrow	Ole Miss, 2019	489
Joe Burrow	Texas, 2019	471
Joe Burrow	Clemson, 2019*	463
Rohan Davey	Illinois, 2001*	444
Tommy Hodson	Tennessee, 1989	438
Max Johnson	Ole Miss, 2020	435
Myles Brennan	Missouri, 2020	430
Jayden Daniels	Ole Miss, 2023	414
Jayden Daniels	Georgia State, 2023	413
Garrett Nussmeier	South Alabama, 2024	409

RECEPTIONS BY A TIGHT END

SEASON

1.	47	Thaddeus Moss	2019
2.	38	Mason Taylor	2022
3.	36	Mason Taylor	2023
4.	35	Arik Gilbert	2020
5.	34	Mitch Andrews	1985
	34	Malcolm Scott	1981
7.	33	Mason Taylor	2024
8.	32	Richard Dickson	2007
9.	31	Richard Dickson	2008
10.	30	David LaFleur	1996

CAREER

1.	107	Mason Taylor	2022-present
2.	90	Richard Dickson	2006-09
3.	87	Mitch Andrews	1982-85
4.	79	Malcolm Scott	1979-82
5.	71	David LaFleur	1993-96
6.	59	Robert Royal	1998-01
7.	56	Brad Boyd	1971-74
8.	52	Foster Moreau	2015-18
	52	Chris Hill	1992-95
10.	48	Brian Kinchen	1984-87

YARDS RECEIVING BY A TIGHT END

SE	EASON	
1.	570	

1.	570	Thaddeus Moss	2019
2.	439	David LaFleur	1996
3.	433	Malcolm Scott	1981
4.	414	Mason Taylor	2022
5.	375	Richard Dickson	2007
	323	Mason Taylor	2024

CAREER

1.	1,085	Mason Taylor	2022-present
2.	952	Richard Dickson	2006-09
3.	881	David LaFleur	1993-96
4.	877	Malcolm Scott	1982-85
5.	865	Mitch Andrews	1982-85

RECORD BOOK WATCH

TD RECEPTIONS BY A TIGHT END SEASON

SEASON				
5	Richard Dickson	2008		
5	Richard Dickson	2007		
5	Robert Royal	2000		
5	Brad Boyd	1972		
4	Thaddeus Moss	2019		
4	Brian Kinchen	1986		
4	Ken Kavanaugh Jr.	1971		
4	Billy Hendrix	1958		
3 15 times (last: Mason Taylor, 2022)		22)		
	5 5 5 4 4 4	5 Richard Dickson 5 Richard Dickson 5 Robert Royal 5 Brad Boyd 4 Thaddeus Moss 4 Brian Kinchen 4 Ken Kavanaugh Jr. 4 Billy Hendrix		

CAREER

	5	Mason Taylor	2022-present
	6	Brian Kinchen	1984-87
	6	Eric Edwards	2000-03
4.	6	Foster Moreau	2015-18
3.	7	Robert Royal	1998-01
	10	Brad Boyd	1972-74
1.	10	Richard Dickson	2006-09
~			

TOUCHDOWN PASSES

GAME

GF	(IVIL		
1.	*7	Joe Burrow vs. Oklahoma	2019
2.	6	Garrett Nussmeier vs. Nicholls	2024
	6	Jayden Daniels vs. Georgia State	2023
	6	Joe Burrow at Vanderbilt	2019
4.	5	Jayden Daniels vs. Grambling State	2023
	5	Max Johnson vs. Central Michigan	2021
	5	Joe Burrow vs. Clemson	2019
	5	Joe Burrow at Ole Miss	2019
	5	Joe Burrow vs. Utah State	2019
	5	Joe Burrow vs. Georgia Southern	2019
	5	Zach Mettenberger vs. UAB	2013
11.	4	Jayden Daniels vs. Texas A&M	2023
	4	Jayden Daniels at Ole Miss	2023
	4	Jayden Daniels vs. Arkansas	2023
	4	Max Johnson at Mississippi State	2021
	4	Myles Brennan at Vanderbilt	2020
	4	Myles Brennan at Missouri	2020
	4	Joe Burrow vs. Georgia	2019
	4	Joe Burrow at Mississippi State	2019
	4	Joe Burrow at Texas	2019
	4	Joe Burrow vs. UCF	2018
	4	Matt Flynn vs. Ohio State	2008
	4	Matt Mauck vs. Western Illinois	2003
	4	Matt Mauck vs. Louisiana Tech	2003
	4	Matt Mauck vs. Arkansas	2003
	4	Rohan Davey vs. Tennessee	2000
	4	Josh Booty vs. Alabama	2000
	4	Herb Tyler vs. Akron	1997
	4	Jamie Howard vs. Rice	1995
	4	Tommy Hodson vs. Ohio	1989
	4	Tommy Hodson vs. Tennessee	1989
	4	Steve Ensminger vs. Rice	1977

^{* -} SEC Record

SCORING · POINTS

SEASON

OL	70014		
1.	152	Cade York (21 FG, 89 PAT)	2019
2.	147	Colt David (1 TD, 26 FG, 63 PAT)	2007
3.	138	Leonard Fournette (34 TDs)	2015
4.	129	Cole Tracy (29 FG, 42 PAT)	2018
5.	122	Ja'Marr Chase (20 TD, 12-PT Conv.)	2019
6.	120	Josh Jasper (28 FG, 36 PAT)	2010
7.	114	LaBrandon Toefield (19 TD)	2001
8.	113	Damian Ramos (12 FG, 77 PAT)	2023
9.	110	Drew Alleman (16 FG, 62 PAT)	2011
10.	108	Damian Ramos (12 FG, 72 PAT)	2023
	108	Justin Jefferson (18 TD)	2019
	108	Charles Scott (18 TD)	2008

CAF	CAREER					
1.	369	Colt David (54 FG, 201 PAT, 1 TD)	2005-08			
2.	326	Cade York (54 FG, 164 PAT)	2018-21			
3.	318	Kevin Faulk (53 TDs)	1995-98			
4.	300	Dalton Hilliard (50 TDs)	1982-85			
5.	292	David Browndyke (61 FG, 109 PAT)	1986-89			
6.	279	John Corbello (50 FG, 129 PAT)	1999-02			
7.	254	Charles Alexander (42 TDs, 12-PT Conv.)	1975-78			
8.	252	Leonard Fournette (42 TDs)	2014-16			
9	245	Damian Ramos (30 FG, 154 PAT)	2022-present			
10.	235	Colby Delahoussaye (35 FG, 130 PAT)	2013-16			

PAT KICKS MADE GAME

1.	10	Bobby Moreau vs. Rice	1977	
2.	9	Damian Ramos vs. Grambling State	2023	
	9	Cade York vs. Oklahoma*	2019	
	9	Cade York at Vanderbilt	2019	
	9	Colby Delahoussaye vs. New Mexico St.	2014	
	9	Drew Alleman vs. Idaho	2012	
	9	Wade Richey vs. New Mexico State	1996	
6.	8	Damian Ramos vs. Georgia State	2023	
	8	Damian Ramos vs. Southern	2022	
	8	Cade York vs. Arkansas	2019	
	8	Cade York vs. Northwestern State	2019	
	8	Trend Domingue vs. Texas Tech*	2015	
	8	Colby Delahoussaye at Mississippi St.	2013	
	8	Colby Delahoussaye vs. UAB	2013	
	8	Colt David vs. North Texas	2005	
	8	Pedro Suarez vs. Arkansas State	1991	
	8	David Browndyke vs. Cal State Fullerton	1987	
	8	Mark Lumpkin vs. Ole Miss	1970	
	8	Mike Conway vs. Oregon	1977	
*	* Danatas Bowl Gama			

^{* -} Denotes Bowl Game

SEASON

1.	*89	Cade York	2019
2.	77	Damian Ramos	2023
3.	63	Colt David	2007
4.	62	Drew Alleman	2011
5.	56	Colby Delahoussaye	2013
6.	55	Damian Ramos	2022
7.	50	Colt David	2006
8.	49	Trent Domingue	2015
	47	Juan Betanzos	1982
9.	45	Colt David	2005

^{* -} SEC Record

CAREER

1.	201	Colt David	2005-08
2.	164	Cade York	2019-21
3.	155	Damian Ramos	2022-present
4.	130	Colby Delahoussaye	2013-16
5.	129	John Corbello	1999-2002
6.	109	David Browndyke	1986-89
7.	106	Drew Alleman	2011-12
8.	92	Mark Lumpkin	1968-70
9.	90	Juan Betanzos	1982-84
10.	88	Mike Conway	1975-78

CONSECUTIVE PAT KICKS MADE

1.	118	Cade York	2019-21
2.	112	Damian Ramos	2022-present
3.	109	David Browndyke	1986-89
4.	106	Drew Alleman	2011-12
5.	104	Colt David	2006-08
6.	77	Colt David	2005-06
7.	69	André LeFleur	1993-95
8.	56	Josh Jasper	2008-10
9.	49	Wade Richey	1997-97
10.	47	John Corbello	1999-02

TOTAL POINTS SCORED BY KICKING SEASON

1.	*152	Cade York (21 FG, 89 PAT)	2019
2.	141	Colt David (26 FG, 63 PAT)	2007
3.	129	Cole Tracy (29 FG, 42 PAT)	2018
4.	120	Josh Jasper (28 FG, 36 PAT)	2010
5	113	Damian Ramos (12 FG,77 PAT)	2023
6.	110	Drew Alleman (16 FG, 62 PAT)	2011
7.	107	Drew Alleman (21 FG, 44 PAT)	2012
8.	95	Colby Delahoussaye (13 FG, 56 dPAT)	2013
9.	91	Colt David (16 FG, 44 PAT)	2008
10.	90	Cade York (18 FG, 36 PAT)	2020
* - 5	SEC Re	cord	

CAREER

-			
1.	363	Colt David (54 FG, 201 PAT)	2005-08
2.	326	Cade York (54 FG, 164 PAT)	2019-21
3.	292	David Browndyke (61 FG, 109 PAT)	1986-89
4.	279	John Corbello (33 FG, 95 PAT)	1999-02
5.	245	Damian Ramos (30 FG, 154 PAT)	2022-present
6.	235	Colby Delahoussaye (35 FG, 130 PAT)	2013-16
7.	217	Drew Alleman (37 FG, 106 PAT)	2011-12
8.	216	Josh Jasper (47 FG, 75 PAT)	2008-10
9.	198	Juan Betanzos (36 FG, 90 PAT)	1982-84
10.	189	Andre Lafleur (37 FG, 78 PAT)	1993-95

RECORD BOOK WATCH

SACKS

GAME

1. 4 2. 3 Chuck Wiley at South Carolina 1995

Many Times

Last: Bradyn Swinson at South Carolina 2024

1,000-YARD RECEIVERS · CAREER (43)

1,000-YARD	RECEIVE	K2 ·		(43)			
PLAYER	YEARS	GP	CATCHES	YARDS	AVG.	TDS	LONG
Malik Nabers	2021-2023	38	189	3,003	15.9	21	75
Josh Reed	1999-2001	31	167	3,001	18	17	75
Wendell Davis	1984-1987	36	183	2,708	14.8	19	67
Eric Martin	1981-1984		152	2,625	17.3	14	80
Michael Clayton	2001-2003	39	182	2,582	14.2	21	67
Brandon LaFell	2006-2009	51	175	2,517	14.4	25	58
Justin Jefferson	2017-2019	34	165	2,415	14.6	24	71
Dwayne Bowe	2003-2006	46	154	2,403	15.6	26	58
Odell Beckham Jr.	2011-2013	40	143	2,340	16.4	12	63
Tony Moss	1986-1989	44	132	2,196	16.6	16	55
Craig Davis	2003-2006	42	141	2,117	15	7	51
Ja'Marr Chase	2018-2019	27	107	2,093	19.6	23	78
Andy Hamilton	1969-1971		100	1,995	20	18	73
Early Doucet	2004-2007	45	160	1,943	12.1	20	58
Todd Kinchen	1989-1991	30	112	1,911	17.1	10	79
Brian Thomas Jr.	2021-2023	38	127	1,897	14.9	24	86
Jerel Myers	1999-2002	47	149	1,843	12.4	6	58
Terrence Toliver	2007-2010	53	126	1,820	14.4	12	71
Jarvis Landry	2011-2013	40	137	1,809	13.2	15	45
Kayshon Boutte	2020-2022	27	131	1,782	13.6	16	64
Abram Booty	1997-2000	32	117	1,768	15.1	8	51
Larry Foster	1996-1998	32	125	1,747	14	12	53
Carlos Carson	1977-1979	33	89	1,728	19.4	14	82
Travin Dural	2013-2016	47	100	1,716	17.2	13	94
Rueben Randle	2009-2011	40	97	1,634	16.8	13	75
Malachi Dupre	2014-2016	36	98	1,609	16.4	14	63
Terrace Marshall Jr.		32	106	1,594	15	23	75
Eddie Kennison	1993-1995	32	98	1,554	15.9	10	74
Sheddrick Wilson	1992-1995	44	121	1,536	12.7	9	52
Brett Bech	1991-1994	39	89	1,438	16.2	9	81
Rogie Magee	1984-1987		92	1,428	15.5	9	60
Jaray Jenkins	2019-2022	43	89	1,370	15.4	14	54
DJ Chark	2016-2017	25	66	1,340	20.3	6	80
Devery Henderson	2000-2003	44	81	1,335	16.5	19	75
Kyren Lacy	2022-pres.	32	84	1,289	15.3	13	57
Orlando McDaniel	1978-1981		64	1,184	18.5	3	76
Reggie Robinson	1998-2002	43	84	1,180	14	6	80
Demetrius Byrd	2007-2008	27	72	1,134	15.8	11	62
Dalton Hilliard	1982-1985	44	120	1,133	9.4	6	60
Skyler Green	2002-2005	44	111	1,129	10.2	9	67
Scott Ray	1990-1993	38	77	1,103	14.3	3	55
Tommy Morel	1966-1968		80	1,068	13.4	6	51
Wesley Jacob	1989-1992	41	71	1,061	14.9	7	73

1,000-YARD RUSHERS · CAREER (54) PLAYER (YEARS) YARDS

i EATER (TEARS)	TARBO
Kevin Faulk (1995-98)	4,557
Dalton Hilliard (1982-85)	4,050
Charles Alexander (1975-78)	4,035
Leonard Fournette (2014-16)	3,830
LSU (2015-17)	3,074
Harvey Williams (1986-90)	2,860
Joseph Addai (2001-05)	2,576
Terry Robiskie (1973-76)	2,517
Charles Scott (2006-09)	2,317
Rondell Mealey (1996-99)	2,238
Garry James (1982-85)	2,217
Brad Davis (1972-74)	2,163
Jeremy Hill (2012-13)	2,156
LaBrandon Toefield (2000-02)	2,149
Clyde Edwards-Helaire (2017-19)	2,103
Domanick Davis (1999-02)	2,056
Justin Vincent (2003-06)	2,021
Jayden Daniels (2022-23)	2,019
Billy Cannon (1957-59)	1,867
Eddie Fuller (1986-89)	1,816
Jacob Hester (2004-07)	1,780
Tyrion Davis-Price (2019-21)	1,744
Keiland Williams (2006-09)	1,699
Darrel Williams (2014-17)	1,651
Art Cantrelle (1969-71)	1,644
Hokie Gajan (1977-80)	1,563
Kenny Hilliard (2011-14)	1,557
Alley Broussard (2003-06)	1,537
Chris Dantin (1970-72)	1,502
Gene Knight (1943-46)	1,491
Don Schwab (1963-65)	1,424
Stevan Ridley (2008-10)	1,419
Michael Ford (2011-12)	1,392
Sammy Martin (1984-97)	1,359
Nick Brossette (2015-18)	1,345
Billy Baggett (1948-50)	1,337
Terrence Magee (2011-14)	1,330
Jimmy Taylor (1956-57)	1,314

Tommy Allen (1966-68)	1,287
Joe Labruzzo (1963-65)	1,260
Steve Rogers (1972-74)	1,260
Alfred Blue (2010-13)	1,253
Spencer Ware (2010-12)	1,249
Jimmy Dousay (1965-67)	1,223
Josh Williams (2019-24)	1,212
Chuck Johns (1952-55)	1,152
John Emery Jr. (2019-24)	1,123
John Emery Jr. (2019-24) Jesse Myers (1979-82)	1,123 1,118
Jesse Myers (1979-82)	1,118
Jesse Myers (1979-82) Jerry Stovall (1960-62)	1,118 1,081
Jesse Myers (1979-82) Jerry Stovall (1960-62) Dan Sandifer (1944-47)	1,118 1,081 1,076
Jesse Myers (1979-82) Jerry Stovall (1960-62) Dan Sandifer (1944-47) Robert Toomer (1992-95)	1,118 1,081 1,076 1,030
Jesse Myers (1979-82) Jerry Stovall (1960-62) Dan Sandifer (1944-47) Robert Toomer (1992-95) Jerry Marchand (1952-53)	1,118 1,081 1,076 1,030 1,027

300-YARD+ PASSING GAMES SEASON

0_		•	
1.	13	Joe Burrow	2019
2.	7	Jayden Daniels	2023
	7	Rohan Davey	2001
4.	5	Garrett Nussmeier	2024
	5	Max Johnson	2021
6.	3	Myles Brennan	2020
	3	Zach Mettenberger	2013
8.	2	Jayden Daniels	2022
	2	Joe Burrow	2018
	2	Matt Flynn	2007
	2	JaMarcus Russell	2006
	2	Matt Mauck	2003
	2	Tommy Hodson	1989
	2	Jeff Wickersham	1983

CARFER

CF	KEEK		
1.	15	Joe Burrow	2018-19
2.	9	Jayden Daniels	2022-23
3.	7	Rohan Davey	1998-2001
4.	6	Garrett Nussmeier	2021-present
	6	Max Johnson	2020-21
6.	3	Myles Brennan	2020-21
	3	Zach Mettenberger	2011-13
	3	Jamie Howard	1992-95

ASSISTANT COACHES



Blake Baker Defensive Coordinator

YEAR AT LSU: Second July 10, 1982 BIRTHDATE: HOMETOWN: Houston, Texas Roslyn

CHILDREN: Anderson, Byron, and Brady COLLEGE:

Tulane, 2008



Jake Olsen Safeties Coach

YEAR AT LSU: BIRTHDATE: HOMETOWN: COLLEGE:

First October 11, 1989 Hillsboro, N.D. Valley City (N.D.) State, 2012



Bo Davis Defensive Line Coach

YEAR AT LSU: Fifth May 17, 1970 BIRTHDATE: HOMETOWN: Magee, Miss. WIFE: Omeika CHILDREN:

COLLEGE:

Beau, Jackson, Juliana

LSU, 1992



Kevin Peoples Edge Rushers Coach

YEAR AT LSU: BIRTHDATE: Aug. 21, 1970 HOMETOWN: Butte, Mont. WIFE:

Rebecca COLLEGE: Carroll College, 1992



Brad Davis Offensive Line Coach

YEAR AT LSU: Fourth BIRTHDATE: February 17, 1980

HOMETOWN: Baton Rouge, La. WIFE: Anecia CHILDREN: Bradley, Brayden COLLEGE: Oklahoma, 2003



Corey Raymond Secondary Coach

YEAR AT LSU:

BIRTHDATE: Sept. 28, 1969

HOMETOWN: New Iberia, La.

Cody, Ariel, Christopher, Madison LSU, 1993 CHILDREN:

COLLEGE:



Cortez Hankton Co-Offensive Coordinator/Wide Receivers

YEAR AT LSU: Third BIRTHDATE: Jan 20, 1981 HOMETOWN: New Orleans, La.

FIANCEE: Shon CHILDREN: Trip, Cruz COLLEGE:

Texas Southern, 2002



Joe Sloan Offensive Coordinator/QBs Coach

YEAR AT LSU: BIRTHDATE: HOMETOWN: WIFE:

CHILDREN:

COLLEGE:

Third December 6, 1986 Chester, Va. Taylor Whitley, Lottie East Carolina, 2008



Slade Nagle ST Coordinator/Tight Ends Coach

YEAR AT LSU: BIRTHDATE: HOMETOWN:

March 23 1980 Lake Charles, La. Kirby McNeese, 2001 COLLEGE:



Frank Wilson Associate Head Coach/Running Backs Coach

YEAR AT LSU: BIRTHDATE: HOMETOWN: CHILDREN: COLLEGE:

Ninth Nov. 5, 1973 New Orleans, La. Alaina, Sa'bree, Quad Nicholls, 1997

GAME-BY-GAME NOTABLES Coin Kickoff/ LSU Game Game Opponent **Captains** Toss Receive 1st Poss. Time (CT) Length Jerseys Result vs. USC Campbell, Williams, Penn III, Perkins Jr. Won Recieve Downs 6:44 p.m. 3:30 White L. 27-20 vs. Nicholls We. Weeks, Wh. Weeks, Taylor Lost Recieve Punt 6:32 p.m. 3:19 White W, 44-21 Punt Shand, Jones Jr. Won 11:22 a.m. 3:59 W, 36-33 at South Carolina Kick White vs. UCLA Swinson, Lacy Won Receive TD 2:45 p.m. 3:22 Purple W, 34-17 vs. South Alabama Thomas, Ryan Lost Receive TD 6:55 p.m. 3:04 White W, 42-10 Nussmeier, Whit Weeks Won Recieve Punt 6:44 p.m. 4:16 White W, 29-26 vs. Ole Miss at Arkansas at Texas A&M vs. Alabama at Florida vs. Vanderbilt vs. Oklahoma

LSU CAREER STARTS/PARTICIPATION

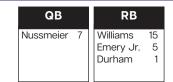
Games Played/Starts							
T 11 01	2020	2021	2022	2023	2024	Total	Consecutive Starts
Tyree Adams, OL				1/0	5/1	6/1	-
Zy Alexander, DB				8/8	4/3	12/11	1
Jordan Allen, DB			4/0	7/0	5/2	16/2	-
Aaron Anderson, WR				11/2	6/3	17/5	1
Xavier Atkins, LB					4/0	4/0	-
Joey August, DT							-
Brandon Augustus, OL							-
Austin Ausberry, S					5/0	5/0	-
Kylan Billiot, WR							-
Bo Bordelon, OL			3/0	13/0	6/0	22/0	-
Ahmad Breaux, DT					6/2	6/2	-
Jyaire Brown, CB					3/0	3/0	-
Major Burns, S		5/5	9/5	13/13	6/6	33/29	21
Aeron Burrell, PK					5/0	5/0	-
Ethan Calloway, OT							_
Will Campbell, OL			13/13	13/13	6/6	32/32	32
Dylan Carpenter, DE					1/0	1/0	- -
· ·					1/0		
Bernard Causey, CB					6/6		
DJ Chester, OL				4/0		10/6	6
Kolaj Cobbins, DE					1/0	1/0	-
Rickie Collins, QB				1/0	1/0	2/0	-
Aidan Corbello, PK							-
Landon Craig, TE							-
Thomas Crawford, OL							-
CJ Daniels, WR					5/5	5/5	-
Jake Davis, LS							-
Weston Davis, OT					2/0	2/0	-
Garrett Dellinger, OL		12/4	9/6	13/13	5/5	39/28	4
Nathan Dibert, PK			11/0	12/0	1/0	24/0	-
Caden Durham, RB					5/1	5/1	-
Knox Dyson, QB							-
Joseph Ebun, RB							-
Justin Echols, CB							-
Coen Echols, OL					2/0	2/0	
Ty'son Edwards, RB					6/0	6/0	
John Emery Jr., RB	10/0	9/3	11/2	7/0	1/0	38/5	
		1/0	1/0	1/0		3/0	
Jonathon Ferguson, LS		1/0			1/0		
Wallace Foster IV, CB						1/0	
Miles Frazier, OL			13/12	13/13	6/6	32/31	19
Jardin Gilbert, S					6/2	6/2	1
Trey'Dez Green, TE					6/0	6/0	-
Jacobian Guillory, DL	1/0	11/0	14/2	13/1	2/2	41/5	-
Badger Hargett, P							-
Cowinn Helaire, WR					1/0	1/0	-
Chris Hilton, WR		4/2	4/1	11/2		19/5	-
Trey Holly, RB							-
Colin Hurley, QB							-
Landon Ibieta, WR			1/0			1/0	-
Jake Ibieta, LB							-
CJ Jackson, DE							-
Kaleb Jackson, RB				13/0	6/0	19/0	-
Kylin Jackson, S				5/0	6/0	11/0	-
JK Johnson, CB					6/0	6/0	
OR OUT II ISUI I, CD					0/0	0/0	

 $\begin{tabular}{ll} \textbf{Note}: John Emery Jr. and Josh Williams are the only remaining LSU players from the 2019 National Championship roster. \end{tabular}$

Ju'Juan Johnson, S					6/0	6/0	-
De'Myrion Johnson, DT							-
Emery Jones, OL			14/12	12/12	6/6	32/30	30
Sai'vion Jones, DE		11/0	14/3	13/13	6/6	44/22	20
Kenzel Kelly, LB					2/0	2/0	-
DJ Kency Jr., RB							-
Davhon Keys, LB					5/0	5/0	-
Kyren Lacy, WR			14/2	13/10	6/6	33/18	9
Malachi Lane, RB					3/0	3/0	-
Jalen Lee, DT				4/0	3/0	7/0	-
Khayree Lee Jr., OL							-
Gabe Leonards, TE					2/0	2/0	_
Kimo Makane'ole, OL			5/0	4/0	4/0	13/0	
Princeton Malbrue, DE			5/0	13/0	1/0	19/0	
Aaron McDaniel, OL					1/0		_
Dominic McKinley, DT					3/0	3/0	
						3/0	
Paul Mubenga, OL					3/0	3/0	
Noah Nash, WR							
Javen Nicholas, WR	-		4/0	10/0	4/0	18/0	-
Garrett Nussmeier, QB		4/0	7/0	7/1	6/6	24/7	7
Blake Ochsendorf, P		-			4/0	4/0	-
Gio Paez, DT			-		6/6	6/6	6
Kyle Parker, WR				4/0	4/2	8/2	-
Greg Penn III, LB		10/1	14/14	13/11	6/6	42/32	18
Harold Perkins, LB			14/8	13/13	4/4	31/25	-
Givanni Peterson, TE			3/0	7/0	6/0	16/0	-
Ka'Morreun Pimpton, TE				8/0	5/0	13/0	-
Damian Ramos, K			14/0	13/0	6/0	33/0	-
Gabriel Reliford, DE					6/0	6/0	-
Kobe Roberts, OL			_				-
Joel Rogers, S			-				-
Slade Roy, LS			14/0	13/0	6/0	33/0	-
Sage Ryan, DB		4/2	14/1	13/9	6/4	37/16	2
Shelton Sampson, WR			-	3/0	5/1	8/1	-
Paris Shand, DT			_	12/0	6/2	18/2	1
Tyson Short, S					1/0	1/0	
Tylen Singleton, LB			_				
					6/3	6/3	
Dashawn Spears, S				11 / /			
Ashton Stamps, DB				11/4	6/6	17/10	10
Christian Stamps, OL							-
Isaiah Stone, WR		-			1/0	1/0	-
Jay'Viar Suggs, DT		-	-		6/0	6/0	-
AJ Swann, QB			-				
Bradyn Swinson, DE				12/1	6/6	18/7	6
Mason Taylor, TE			14/13	12/12	6/6	32/31	16
Zavion Thomas, WR			14/13	12/12	6/6 6/1	32/31 6/1	1
					6/1	6/1	
Zavion Thomas, WR				12/12 1/0			1
Zavion Thomas, WR Jalen Thomas, DT		-			6/1	6/1	1 -
Zavion Thomas, WR Jalen Thomas, DT Peyton Todd, P		-	 1/0	 1/0	6/1 6/0	6/1 8/0	1 - -
Zavion Thomas, WR Jalen Thomas, DT Peyton Todd, P Javien Toviano, DB		 	 1/0	 1/0 13/3	6/1 6/0 6/0	6/1 8/0 19/3	1 - - -
Zavion Thomas, WR Jalen Thomas, DT Peyton Todd, P Javien Toviano, DB Michael Turner Jr., CB	 	 	 1/0 	 1/0 13/3 	6/1 6/0 6/0	6/1 8/0 19/3 	1 - - -
Zavion Thomas, WR Jalen Thomas, DT Peyton Todd, P Javien Toviano, DB Michael Turner Jr., CB Skip Velotta, S	 	 	 1/0 	 1/0 13/3 	6/1 6/0 6/0 3/0	6/1 8/0 19/3 3/0	1 - - -
Zavion Thomas, WR Jalen Thomas, DT Peyton Todd, P Javien Toviano, DB Michael Turner Jr., CB Skip Velotta, S Craig Walton Jr., CB	 	 	 1/0 	 1/0 13/3 	6/1 6/0 6/0 3/0 2/0	6/1 8/0 19/3 3/0 2/0	1 - - - - -
Zavion Thomas, WR Jalen Thomas, DT Peyton Todd, P Javien Toviano, DB Michael Turner Jr., CB Skip Velotta, S Craig Walton Jr., CB Shone Washington, DT	 	 	 1/0 	 1/0 13/3 	6/1 6/0 6/0 3/0 2/0 5/0	6/1 8/0 19/3 3/0 2/0 5/0	1
Zavion Thomas, WR Jalen Thomas, DT Peyton Todd, P Javien Toviano, DB Michael Turner Jr., CB Skip Velotta, S Craig Walton Jr., CB Shone Washington, DT Jelani Watkins, WR West Weeks, LB	 	 	 1/0 	 1/0 13/3 13/0	6/1 6/0 6/0 3/0 2/0 5/0 3/0 2/0	6/1 8/0 19/3 3/0 2/0 5/0 3/0 29/0	1 - - - - - - -
Zavion Thomas, WR Jalen Thomas, DT Peyton Todd, P Javien Toviano, DB Michael Turner Jr., CB Skip Velotta, S Craig Walton Jr., CB Shone Washington, DT Jelani Watkins, WR West Weeks, LB Whit Weeks, LB	 	 	 1/0 14/0	 1/0 13/3 13/0 11/3	6/1 6/0 6/0 3/0 2/0 5/0 3/0 2/0 6/4	6/1 8/0 19/3 3/0 2/0 5/0 3/0 29/0 17/7	1 - - - - - - - - - 4
Zavion Thomas, WR Jalen Thomas, DT Peyton Todd, P Javien Toviano, DB Michael Turner Jr., CB Skip Velotta, S Craig Walton Jr., CB Shone Washington, DT Jelani Watkins, WR West Weeks, LB Whit Weeks, LB Josh Williams, RB	 10/0	 	 1/0 14/0	 1/0 13/3 13/0 11/3 13/3	6/1 6/0 6/0 3/0 2/0 5/0 3/0 2/0 6/4 6/5	6/1 8/0 19/3 3/0 2/0 5/0 3/0 29/0 17/7 52/16	1
Zavion Thomas, WR Jalen Thomas, DT Peyton Todd, P Javien Toviano, DB Michael Turner Jr., CB Skip Velotta, S Craig Walton Jr., CB Shone Washington, DT Jelani Watkins, WR West Weeks, LB Whit Weeks, LB Josh Williams, RB Ory Williams, OT	 	 13/0	 1/0 14/0 11/6	 1/0 13/3 13/0 11/3	6/1 6/0 6/0 3/0 2/0 5/0 3/0 2/0 6/4	6/1 8/0 19/3 3/0 2/0 5/0 3/0 29/0 17/7	1 4 1
Zavion Thomas, WR Jalen Thomas, DT Peyton Todd, P Javien Toviano, DB Michael Turner Jr., CB Skip Velotta, S Craig Walton Jr., CB Shone Washington, DT Jelani Watkins, WR West Weeks, LB Whit Weeks, LB Josh Williams, RB Ory Williams, OT Quad Wilson, S	 10/0	 13/0	 1/0 14/0 11/6	 1/0 13/3 13/0 11/3 13/3 	6/1 6/0 6/0 3/0 2/0 5/0 3/0 2/0 6/4 6/5 	6/1 8/0 19/3 3/0 2/0 5/0 3/0 29/0 17/7 52/16	1 4 1 1
Zavion Thomas, WR Jalen Thomas, DT Peyton Todd, P Javien Toviano, DB Michael Turner Jr., CB Skip Velotta, S Craig Walton Jr., CB Shone Washington, DT Jelani Watkins, WR West Weeks, LB Whit Weeks, LB Josh Williams, RB Ory Williams, OT	 10/0	 13/0	 1/0 14/0 11/6	 1/0 13/3 13/0 11/3 13/3 	6/1 6/0 6/0 3/0 2/0 5/0 3/0 2/0 6/4 6/5 	6/1 8/0 19/3 3/0 2/0 5/0 3/0 29/0 17/7 52/16	1

GA	ME-BY-GAN	ME PA	ARTIC	:IPAT	TION											
NO.	PLAYER	GP/GS	USC	NICH	sc	UCLA	USA	ОМ	ARK	A&M	ВАМА	FLA	VAN	OKLA		
0	Paris Shand	6/2	XXX	XXX	START	XXX	XXX	START								
1	Zavion Thomas Aaron Anderson	6/1 6/3	XXX	XXX	XXX START	XXX START	XXX	START START								
1	Ashton Stamps	6/6	START	START	START	START	START	START								
2	Jardin Gilbert Kyren Lacy	6/2 6/6	START START	START	XXX START	XXX START	XXX START	START START								
3	Chris Hilton Jr.	0/0	 START	 START	 XXX	 XXX	 START	 START								
3	Sage Ryan CJ Daniels	6/4 5/5	START	START	START	START	START	START								
4	Bradyn Swinson	6/6	START	START	START	START	START	START								
6	Jordan Allen Shelton Sampson Jr.	5/2 5/1	START 	START START	XXX	XXX	XXX	XXX								
7	Harold Perkins Jr. Major Burns	4/4 6/6	START START	START START	START START	START START	 START	 START								
8	Ju'Juan Johnson	6/0	XXX	XXX	XXX	XXX	XXX	XXX								
10 10	Rickie Collins Dashawn Spears	2/0 6/3	XXX	XXX	 START	 START	XXX START	 XXX								
11	PJ Woodland	6/2	XXX	START	XXX	XXX	START	XXX								
12 12	JK Johnson Kyle Parker	6/0 4/2	XXX START	XXX	XXX	XXX	XXX START	XXX								
13 14	Garrett Nussmeier Zy Alexander	6/6 4/3	START	START XXX	START START	START	START	START START								
14	Trey'Dez Green	6/0	XXX	XXX	XXX	XXX	XXX	XXX								
15 15	AJ Swann Da'Shawn Womack	0/0 5/0	 XXX	 XXX		XXX	XXX	 XXX								
16	Colin Hurley	0/0														
17 17	Jyaire Brown Jelani Watkins	3/0	XXX	 XXX	XXX		XXX									
18 18	Greg Penn III Josh Williams	6/6 6/5	START	START	START	START	START	START								
19	Javen Nicholas	5/0	START 	START XXX	START XXX	START	XXX	XXX								
19 21	Gabriel Reliford Knox Dyson	6/0 0/0	XXX	XXX	XXX	XXX	XXX	XXX								
21	Michael Turner Jr.	0/0														
22 22	John Emery Jr. Joel Rogers	1/O O/O	XXX													
23	Kylin Jackson	6/0	XXX	XXX	XXX	XXX	XXX	XXX								
24 25	Landon Ibieta Trey Holly	0/0														
25 26	Javien Toviano Cowinn Helaire	6/0	XXX	XXX	XXX	XXX	XXX	XXX								
26	Quad Wilson	0/0														
27 28	Austin Ausberry Bernard Causey III	5/0 0/0	XXX		XXX	XXX	XXX	XXX								
28	Kaleb Jackson	6/0	XXX	XXX	XXX	XXX	XXX	XXX								
29 29	Caden Durham Wallace Foster IV	5/1 1/0	 XXX	XXX	XXX	XXX	START	XXX								
30	Xavier Atkins	4/0		XXX	XXX		XXX	XXX								
30 31	Malachi Lane Nathan Dibert	3/0 2/0	XXX	XXX		XXX 	XXX									
31 32	Jay'viar Suggs	6/0 5/0	XXX	XXX	XXX	XXX	XXX	XXX								
32	Aeron Burrell Joseph Ebun	0/0	XXX		XXX 		XXX 	XXX 								
33 33	DK Kency Jr. West Weeks	0/0 2/0	 XXX	 XXX												
34	Damian Ramos	6/0	XXX	XXX	XXX	XXX	XXX	XXX								
34 35	Skip Velotta Sai'vion Jones	3/0 6/6	START	XXX START	 START	XXX START	XXX START	 START								
36	Aidan Corbello	0/0														
37 38	Craig Walton Jr. Peyton Todd	2/0 6/0	XXX	XXX	XXX	XXX	XXX	XXX								
39 40	Tyson Short Whit Weeks	1/0 6/4	 XXX	 XXX	 START	 START	XXX START	 START								
41	Justin Echols	0/0														
42 43	Davhon Keys Ty'son Edwards	5/0 6/0	XXX	XXX	XXX	XXX	XXX	XXX								
44	Slade Roy	6/0	XXX	XXX	XXX	XXX	XXX	XXX								
45 45	Jake Davis GiVanni Peterson	0/0 6/0	XXX	XXX	XXX	XXX	XXX	XXX								
46 46	Badger Hargett Tylen Singleton	0/0														
48	Kolaj Cobbins	1/0	XXX													
49 50	Jonathan Ferguson Emery Jones	0/0 6/6	START	 START	 START	START	START	 START								
50	Kenzel Kelly	2/0				XXX	XXX									
51 52	Thomas Crawford Princeton Malbrue	0/0	 XXX													
52 53	Kobe Roberts Aaron McDaniel	0/0														
55	Jake Ibieta	0/0														
55 55	Khayree Lee Jr. Kimo Makane'ole	0/0 4/0		 XXX	 XXX	 XXX	 XXX									
65	Paul Mubenga	2/0	 START	XXX	 START	START	XXX	XXX								
66 70	Will Campbell Miles Frazier	6/6 6/6	START	START START	START	START	START START	START START								
71 72	Tyree Adams Garrett Dellinger	5/1 5/5	XXX START	START	XXX START	XXX START	XXX START	 START								
73	Ethan Calloway	0/0														
74 75	Braden Augustus Weston Davis	0/0 2/0		 XXX			XXX									
76	Christian Stamps	0/0														
77 78	Ory Williams Coen Echols	0/0 2/0		 XXX			 XXX									
79	DJ Chester	6/6	START	START	START	START	START	START								
80 81	Isaiah Stone Landon Craig	1/O O/O					XXX									
82 85	Kylan Billiot Gabe Leonards	0/0 2/0				 XXX	 XXX								_	
86	Mason Taylor	6/6	START	START	START	START	START	START								
87 87	Joey August Noah Nash	0/0														
88	Ka'Morreun Pimpton	5/0	XXX		XXX	XXX	XXX	XXX								
88 89	Jalen Thomas Bo Bordelon	0/0 6/0	 XXX	 XXX	 XXX	XXX	XXX	 XXX								
89	CJ Jackson	0/0														
90 92	Jacobian Guillory Jalen Lee	2/2 3/0	START XXX	START XXX	XXX											
93 95	Ahmad Breaux Shone Washington	6/2 5/0	XXX	XXX	XXX	START XXX	START XXX	XXX								
96	Dominick McKinley	3/0				XXX	XXX	XXX								
97 98	Dylan Carpenter De'Myrion Johnson	1/0 0/0		XXX												
99	Blake Ochsendorf	4/0	XXX	XXX		XXX	XXX									
99	Gio Paez	6/6	START	START	START	START	START	START								

CAREER STARTS BY POSITION



WR Daniels 5 Thomas 1
















LI	
Campbell	32
Dellinger	3



VVIK	
Lacy	18
Hilton Jr.	5




















S	
Burns	24
Ryan	5
Allen	2

GAME	LT	LG	С	RG	RT	TE	WR	WR	RB	WR	QB
vs. USC	Campbell	Dellinger	Chester	Frazier	Jones	Taylor	Parker	Daniels	Williams	Lacy	Nussmeier
vs. Nicholls	Campbell	Adams	Chester	Frazier	Jones	Taylor	Sampson Jr.	Daniels	Williams	Lacy	Nussmeier
at South Carolina	Campbell	Dellinger	Chester	Frazier	Jones	Taylor	Anderson	Daniels	Williams	Lacy	Nussmeier
vs. UCLA	Campbell	Dellinger	Chester	Frazier	Jones	Taylor	Anderson	Daniels	Williams	Lacy	Nussmeier
vs. South Alabama	Campbell	Dellinger	Chester	Frazier	Jones	Taylor	Parker	Daniels	Durham	Lacy	Nussmeier
vs. Ole Miss	Campbell	Dellinger	Chester	Frazier	Jones	Taylor	Anderson	Thomas	Williams	Lacy	Nussmeier
at Arkansas											
at Texas A&M											
vs. Alabama											
at Florida											
rs. Vanderbilt											
rs. Oklahoma											

Game	DE	DT	DT	JACK	LB	LB	СВ	S	S	S	CB
vs. USC	Jones	Paez	Guillory	Swinson	Perkins	Penn III	Stamps	Allen	Burns	Gilbert	Ryan
vs. Nicholls	Jones	Paez	Guillory	Swinson	Perkins	Penn III	Stamps	Allen	Burns	Ryan	Woodland
at South Carolina	Jones	Paez	Shand	Swinson	Perkins	Penn III	Stamps	Spears	Burns	Weeks (LB)	Alexander
vs. UCLA	Jones	Paez	Breaux	Swinson	Perkins	Penn III	Stamps	Spears	Burns	Weeks (LB)	Alexander
vs. South Alabama	Jones	Paez	Breaux	Swinson	Weeks	Penn III	Stamps	Spears	Burns (STA	R) Ryan	Woodland
vs. Ole Miss	Jones	Paez	Shand	Swinson	Weeks	Penn III	Stamps	Gilbert	Burns (STA	R) Ryan	Alexander
at Arkansas											
at Texas A&M											
vs. Alabama											
at Florida											
vs. Vanderbilt											
vs. Oklahoma											

TEAM STATIST	ICS	
TEAM STATISTICS	LSU	OPP
Scoring	205	134
Points per game	34.2	22.3
Points Off Turnovers	13	3
First Downs	149	113
Rushing	35	42
Passing	98	62
Penalty	16	9
Rushing Yardage	740	766
Yards gained rushing	791	994
Yards lost rushing	51	228
Rushing attempts	158	198
Average per rush Average per game	4.7 123.3	3.9
TDs Rushing	123.3 8	127.7 9
Passing Yardage	2022	1466
Comp-Att-Int	164-253-6	
Average per pass	8.0	7.8
Average per catch	12.3	12.1
Average per game	337.0	244.3
TDs Passing	18	6
Total o ense	2762	2232
Total plays	411	386
Average per play	6.7	5.8
Average per game	460.3	372.0
Kick returns: #-Yards	11-256	4-91
Punt returns: #-Yards	9-41	5-44
Int returns: #-Yards	3-0	6-54
Kick return average	23.3	22.8
Punt return average	4.6	8.8
Int return average	0.0	9.0
Fumbles-Lost	1-1	12-5
Penalties-Yards	41-322	53-478
Average per game	53.7	79.7
Punts-Yards	19-741	23-1043
Average per punt	39.0	45.3
Net punt average	38.3	43.3
Kicko s-Yards	39-2486	31-1945
Average per kick	63.7	62.7
Net kick average	39.0	38.9
Time of possession / ga		29:04
3rd-down conversion 3rd-down pct	37/77 48%	32/82 39%
4rd-down conversion	40%	5/12
	50%	42%
4rd-down pct Sacks by-Yards	21-139	2-24
Misc Yards	0	0
Touchdowns scored	26	15
Field goals - attempts	8-10	10-13
On-Side kicks	0-0	0-0
	(23-27) 85%	
Red-zone touchdowns		
		(14-14) 100%
2-point conversion-atte		
Attendance	404912	79531
Games / Avg per game	4/101228	1/79531
Neutral site games	-	1/63969

Team	1st	2nd	3rd	4th	OT	TOT
LSU	37	77	44	41	6	205
Opponents	24	61	20	26	3	134

GAME RESULTS											
Date	Opponent	Score	Overall	Conf	Time	Attend					
09/01/2024	vs. USC	20-27	0-1	0-0	6:30 PM	63,969					
09/07/2024	vs. Nicholls St.	44-21	1-1	0-0	6:30 PM	100,242					
09/14/2024	at South Carolina	36-33	2-1	1-0	11:00 AM	79,531					
09/21/2024	vs. UCLA	34-17	3-1	1-0	2:45 PM	100,315					
09/28/2024	vs. South Alabama	42-10	4-1	1-0	6:45 PM	102,143					
10/12/2024	vs. Ole Miss	29-26	5-1	2-0	6:30 PM	102,212					
10/19/2024	at Arkansas										
10/26/2024	at Texas A&M										
11/09/2024	vs. Alabama										
11/16/2024	at Florida										
11/23/2024	vs. Vanderbilt										
11/30/2024	vs. Oklahoma										

SCORING									
					PATs				
	TD	FGs	Kick	Rush	Rcv	Pass	DXP	Saf	Point
Damian Ramos	-	8-10	23-23	-	-	-	-	-	47
Kyren Lacy	6	-	-	-	-	-	-	-	36
Caden Durham	5	-	-	-	-	-	-	-	30
Josh Williams	3	-	-	-	-	-	-	-	18
Aaron Anderson	3	-	-	-	-	-	-	-	18
Garrett Nussmeier	2	-	-	-	-	-	-	-	12
Zavion Thomas	2	-	-	-	-	-	-	-	12
Trey'Dez Green	2	-	-	-	-	-	-	-	12
Mason Taylor	1	-	-	-	_	-	-	-	6
Kyle Parker	1	-	-	-	_	-	-	-	6
Ju'Juan Johnson	1	-	_	-	_	-	-	-	6
Total	26	8-10	23-23	0	0	0	0	1	205
Opponents	15	10-13	14-14	0	0	0	0	0	134

TOTAL OFFENS	SE					
	g	plays	rush	pass	total	avg/g
Garrett Nussmeier	6	257	11	1989	2000	333.3
Caden Durham	5	41	281	0	281	56.2
Josh Williams	6	50	200	0	200	33.3
Kaleb Jackson	6	35	115	0	115	19.2
John Emery Jr.	1	10	61	0	61	61.0
Rickie Collins	2	8	18	33	51	25.5
Zavion Thomas	6	3	43	0	43	7.2
Ju'Juan Johnson	6	5	13	0	13	2.2
Team	6	0	-2	0	-2	-0.3
Total	6	411	740	2022	2762	460.3
Opponents	6	386	766	1466	2232	372.0

RUSHING									
	gp	att	gain	loss	net	avg	td	lg	avg/g
Caden Durham	5	41	289	8	281	6.9	3	86	56.2
Josh Williams	6	50	206	6	200	4.0	3	23	33.3
Kaleb Jackson	6	35	120	5	115	3.3	0	19	19.2
John Emery Jr.	1	10	67	6	61	6.1	0	39	61.0
Zavion Thomas	6	3	43	0	43	14.3	0	26	7.2
Rickie Collins	2	4	18	0	18	4.5	0	11	9.0
Ju'Juan Johnson	6	5	13	0	13	2.6	0	5	2.2
Garrett Nussmeier	6	8	35	24	11	1.4	2	14	1.8
Team	6	2	0	2	-2	-1.0	0	0	-0.3
Total	6	158	791	51	740	4.7	8	86	123.3
Opponents	6	198	994	228	766	3.9	9	75	127.7

RUSHING									
	gp	att	gain	loss	net	avg	td	lg	avg/g
Caden Durham	5	41	289	8	281	6.9	3	86	56.2
Josh Williams	6	50	206	6	200	4.0	3	23	33.3
Kaleb Jackson	6	35	120	5	115	3.3	0	19	19.2
John Emery Jr.	1	10	67	6	61	6.1	0	39	61.0
Zavion Thomas	6	3	43	0	43	14.3	0	26	7.2
Rickie Collins	2	4	18	0	18	4.5	0	11	9.0
Ju'Juan Johnson	6	5	13	0	13	2.6	0	5	2.2
Garrett Nussmeier	6	8	35	24	11	1.4	2	14	1.8
Team	6	2	0	2	-2	-1.0	0	0	-0.3
Total	6	158	791	51	740	4.7	8	86	123.3
Opponents	6	198	994	228	766	3.9	9	75	127.7

PASSING								
	GP	Effic	Cmp-Att-Int	Pct	Yards	TD	Long	Avg/G
Garrett Nussmeier	6	150.4	160-249-6	64.3	1989	18	71	331.5
Rickie Collins	2	169.3	4-4-0	100.0	33	0	12	16.5
Total	6	150.7	164-253-6	64.8	2022	18	71	337.0
Opponents	6	137.2	121-188-3	64.4	1466	6	47	244.3

RECEIVING							
	GP	No.	Yards	Avg	TD	Long	Avg/G
Mason Taylor	6	33	323	9.8	1	33	53.8
Kyren Lacy	6	30	463	15.4	6	35	77.2
Aaron Anderson	6	30	452	15.1	3	46	75.3
CJ Daniels	5	20	239	12.0	0	34	47.8
Zavion Thomas	6	14	136	9.7	2	21	22.7
Caden Durham	5	9	141	15.7	2	71	28.2
Josh Williams	6	7	84	12.0	0	23	14.0
Ju'Juan Johnson	6	5	22	4.4	1	11	3.7
Kaleb Jackson	6	4	32	8.0	0	12	5.3
Javen Nicholas	5	3	24	8.0	0	11	4.8
Kyle Parker	4	3	55	18.3	1	45	13.8
Trey'Dez Green	6	3	22	7.3	2	12	3.7
Ka'Morreun Pimpton	5	2	19	9.5	0	14	3.8
John Emery Jr.	1	1	10	10.0	0	10	10.0
Total	6	164	2022	12.3	18	71	337.0
Opponents	6	121	1466	12.1	6	47	244.3

ALL-PURPOSE								
	GP	Rush	Rcv	PR	KR	IR	Total	Avg/G
Kyren Lacy	6	0	463	0	0	0	463	77.2
Zavion Thomas	6	43	136	41	242	0	462	77.0
Aaron Anderson	6	0	452	0	0	0	452	75.3
Aaron Anderson	6	0	371	0	0	0	371	74.2
Caden Durham	5	281	141	0	0	0	422	84.4
Mason Taylor	6	0	323	0	0	0	323	53.8
Josh Williams	6	200	84	0	14	0	298	49.7
CJ Daniels	5	0	239	0	0	0	239	47.8
Kaleb Jackson	6	115	32	0	0	0	147	24.5
John Emery Jr.	1	61	10	0	0	0	71	71.0
Kyle Parker	4	0	55	0	0	0	55	13.8
Ju'Juan Johnson	6	13	22	0	0	0	35	5.8
Javen Nicholas	5	0	24	0	0	0	24	6.0
Ka'Morreun Pimpton	4	0	19	0	0	0	19	4.8
Rickie Collins	2	18	0	0	0	0	18	9.0
Trey'Dez Green	6	0	22	0	0	0	22	3.7
Garrett Nussmeier	6	11	0	0	0	0	11	1.8
Total	6	740	2022	41	256	0	3059	509.8
Opponents	6	766	1466	44	91	54	2421	403.5

PUNT RET	URNS				
	No.	Yards	Avg	TD	Long
Zavion Thomas	9	41	4.6	0	15
Total	9	41	4.6	0	15
Opponents	5	44	8.8	0	16

INTERCEPT	FIONS				
	No.	Yards	Avg	TD	Long
Zy Alexander	2	0	0.0	0	0
Jardin Gilbert	1	0	0.0	0	0
Total	3	0	0.0	0	0
Opponents	6	54	9.0	0	24

KICK RET	URNS				
	No.	Yards	Avg	TD	Long
Zavion Thomas	10	242	24.2	0	51
Josh Williams	1	14	14.0	0	14
Total	11	256	23.3	0	51
Opponents	4	91	22.8	0	46

FUMBLE	RE	ΓURI	NS							
<u> </u>		No.	Yard	s Av	g .	TD	Lor	ng		
Harold Perkins Jr.		1	1	1.0	(0	1			
Major Burns		1	0	0.0) (0	0			
Sai'vion Jones		1	0	0.0) (0	0			
PJ Woodland		1	0	0.0) (0	0			
Dominick McKinley	y	1	0	0.0) (0	0			
Total		5	1	0.2	2 (0	1			
Opponents		1	0	0.0) (0	0			
PUNTING										
	No.	Yards	Avg	Long	ТВ	FC	120	50+	Blkd	
Peyton Todd	14	579	41.4	48	0	7	3	0	0	
Blake Ochsendorf	4	162	40.5	49	0	1	4	0	0	
Team	1	0	0.0	0	0	0	0	0	1	
					_	_	_	_		

Total	19	741	39.0	49	0	8	7	0	1	
Opponents	23	1043	45.3	61	1	9	9	8	0	
KICKOFF	5									
	No.	Yards	Avg	тв	ОВ	Re	etn	Net	YdLn	
Aeron Burrell	31	2014	65.0	29	0					
A1 11 D2 1	-	40.4	000	~ -	_					

Nathan Dibert	7	434	62.0	5	0		
Damian Ramos	1	38	38.0	0	0		
Total	39	2486	63.7	34	0	4	39 25
Opponents	31	1945	62.7	18	0	11	38.926

FIELD GOALS

FG Pct 01-19 20-29 30-39 40-49 50-99 Lg Blk Damian Ramos 8-10 80.0 0-0 2-2 3-4 3-4 0-0 45 0 10-13 76.9 0-0 2-3 3-4 4-5 1-1 Opponents 57 O

FG SEQUENCE

Vanderbilt Oklahoma

	LSU	Opponents
USC	(45), (31)	(22), 29, (35)
Nicholls State	39	-
South Carolina	(28)	(28),(42),49
UCLA	(22), (32)	(47)
South Alabama		(49)
Ole Miss	(33),(45),46,(41)	32,(49),(35),(37),(57)
Arkansas		
Texas A&M		
Alabama		
Florida		

Numbers in (parentheses) indicate field goal was made.

D	EFENSIVE LEAD	DERS												
			Tackle	es			Sacks	Pass De	fense		Fumbles		Blkd	
DEF	ENSIVE LEADERS	GP	Solo	Ast	Total	TFL-Yds	No-Yds	Int-Yds	BU	Qbh	Rcv-Yds	FF	Klck	Saf
40	Whit Weeks	6	32	27	59	6-12	1.5-6		1	2		1		
18	Greg Penn III	6	22	25	47	2-12	0.5-4			2		1		
8	Major Burns	6	16	17	33	4-14	1.5-11		1	2	1-0	1		
4	Bradyn Swinson	6	16	10	26	8.5-61	7-56		3	4		2		
1	Ashton Stamps	6	16	7	23			1.	6	1				
35	Sai'vion Jones	6	12	9	21	5.5-24	4.5-22	1.	1	2	1-0	2		
3	Sage Ryan	6	10	8	18	2-16	1-15	1.	1			1		
10	Dashawn Spears	6	9	8	17			Ϊ.	1					
7	Harold Perkins Jr.	4	5	11	16	1.5-2		1.			1-1			
2	Jardin Gilbert	6	8	7	15	0.5-3	0.5-3	1-0	2			1		
6	Jordan Allen	5	6	8	14				1					
99	Gio Paez	6	4	9	13	2.5-4	1-2	1.		2				
14	Zy Alexander	4	11	1	12			2-0	3					
0	Paris Shand	6	2	9	11	2-6			1	2				
11	PJ Woodland	6	3	7	10	1.5-3		1.	2		1-0	1		
93	Ahmad Breaux	6	5	4	9	1-3								
19	Gabriel Reliford	6	2	6	8	1-4	0.5-4							
15	Da'Shawn Womack	5	2	4	6	1-4	1-4		4	3				
95	Shone Washington	5	2	4	6		1.							
31	Jay'Viar Suggs	6	1	5	6	1-7	1-7		2	1				
33	West Weeks	2	2	3	5			1.						
23	Kylin Jackson	6	1	3	4					1				
17	Jyaire Brown	3	3		3									
12	JK Johnson	6	2	1	3									
30	Xavier Atkins	4	1	2	3									
2	Kyren Lacy	6	1		1									
27	Austin Ausberry	5	1		1									
96	Dominick McKinley	3	1		1	1-5	1-5				1-0			
70	Miles Frazier	6	1		1									
42	Davhon Keys	5		1	1		1.							
32	Aeron Burrell	5	1		1		1.							
90	Jacobian Guillory	2		1	1									
43	Ty'son Edwards	6		1	1		1.							
44	Slade Roy	6	1		1									
38	Peyton Todd	6	1		1				•			•		
56	Kimo Makane'ole	4		1	1		i .	† :	<u> </u>		1			
1	Aaron Anderson	6	1		1			1.						
19	Javen Nicholas	5		1	1			<u> </u>	<u> </u>			<u> </u>		
50	Emery Jones Jr.	6	1		1			1.						
Tota		6	202	200	402	41-180	21-139	3-0	29	22	5-1	10	0	1
	oonents	6	222	154	376	17-58	2-24	6-54	24	20	1-0	0	1	0

PASSING							
	Comp-Att-Int	Pct	Yards	TD	Long	Sack-Yds	Effic
#13 Garrett Nussmeier	-				-		
vs. USC	30-39-1	76.9	308	2	41	0-0	155.1
vs. Nicholls St.	27-37-0	73.0	302	6	34	0-0	195.1
at South Carolina	24-40-1	60.0	285	2	46	2-24	131.35
vs. UCLA	32-44-0	72.7	352	3	45	0-0	260.80
vs. South Alabama	26-39-2	66.7	409	2	71	0-0	161.43
vs. Ole Miss	22-51-2	43.1	337	3	46	0-0	110.21
Totals	160-249-6	64.3	1,989	18	71	2-24	150.4
#10 Rickie Collins							
vs. Nicholls St.	1-1-0	100.0	12	0	12	0-0	200.8
vs. South Alabama	3-3-0	100.0	21	0	11	0-0	158.8
Totals	4-4-0	100.0	33	0	12	0-0	169.30

RUSHING													
PLAYER	NO-YDS/TD	USC	NSU	sc	UCLA	USA	ОМ	ARK	TA&M	ВАМА	FLA	VANDY	OU
Josh Williams	36-134/2	9-33/0	4-19-0	10-20/1	13-62/1	5-32/1	9-34/0						
Caden Durham	22-116-2	-	5-4-0	11-98/2	6-14/0	7-128/1	12-37/0						
Kaleb Jackson	27-86/0	5-14/0	9-19-0	7-27/0	6-26/0	7-19/0	13/0						
John Emery Jr.	10-61/0	10-61/0	-	-	-	-	-						
Zavion Thomas	2-17/0	1-5/0	0-0-0	1-12/0	0-0	1-26/0	0-0/0						
Rickie Collins	2-4-0	-	2-4-0	-	-	2-14/0	-						
Ju'Juan Johnson	2-1-0	-	-	-	2-1-0	3-12/0	-						
Garrett Nussmeier	211-0	0-0-0	2-13-0	224/0	0-0-0	2-6/2	2-16/0						

RECEIVING	;												
PLAYER	NO-YDS/TD	USC	NSU	sc	UCLA	USA	ОМ	ARK	TA&M	ВАМА	FLA	VANDY	OU
Mason Taylor	25-237/1	7-62/0	4-40/0	6-58/1	8-77/0	3-43/0	5-43/0						
Aaron Anderson	21-298/1	5-64/1	5-63/0	5-96/0	6-75/0	6-73/1	3-81-1						
Kyren Lacy	20-245/5	7-94/1	5-65/3	5-63/1	3-23/0	5-107/0	5-111/1						
CJ Daniels	17-19/0	3-19/0	4-71/0	4-53/0	6-56/0	3-40/0	-						
Zavion Thomas	10-76/2	2-23/0	5-50/1	11/0	2-4/1	2-24/0	2-36/0						
Kaleb Jackson	5-36/0	2-13/0	0-0/0	-	3-23/0	0-0/0	0-0/0						
Josh Williams	3-18/0	1-3/0	0-0/0	2-15/0	0-0/0	1-23/0	3-43/0						
Ju'Juan Johnson	3-16/1	-	3-16/1	-	0-0/0	2-6/0	-						
Caden Durham	3-41/1	-	-	1-1/0	2-40/1	3-89/1	3-11/0						
Kyle Parker	2-51/1	1-6/0	-	0-0/0	1-45/1	1-4/0	-						
Trey'Dez Green	2-10/1	0-0/0	1-1/1	-	1-9/0	0-0/0	1-12/1						
John Emery Jr.	1-10/0	1-10/0	-	-	-	-	-						
Javen Nicholas	1-8/0	-	1-8/0	-	0-0/0	2-16/0	0-0/0						
Ka'Morreun Pimpton	1-14/0	1-14/0	-	0-0/0	0-0/0	1-5/0	-						

OFFENSIVE LIN	E SN	APS											
PLAYER	USC	NICH	sc	UCLA	USA	ОМ	ARK	A&M	ВАМА	FLA	VAN	OKLA	тот
Will Campbell (LT)	64	60	78	75	59	79							415
Garrett Dellinger (LG)	64	0	78	75	59	79							355
DJ Chester (C)	64	60	78	75	59	79							415
Miles Frazier (RG)	64	61	78	75	59	79							416
Emery Jones (RT)	64	60	78	73	59	79							413
Tyree Adams (LG)	0	38	0	2	11	0							51
Bo Bordelon (RG)	0	6	3	0	13	0							22
Paul Mubenga (LG)	0	28	0	0	11	0							39
Weston Davis (RT)	0	3	0	0	11	0							14
Coen Echols (C)	0	3	0	0	11	0							14

LSU CAREER I	HIGHS					
	Attempts (GM)	Yards (GM)	TDs (GM)	Long (GM)	100-Yd Games	
RUNNING BACKS						
Trey Holly	6 (ARMY, 2023)	91 (ARMY, 2023)	1 (ARMY, 2023)	67 (ARMY, 2023)	-	
Josh Williams	18 (ARK, 2022)	118 (ARK, 2022)	1 (SOUTH, 2024)	50 (UF, 2022)	2	
Kaleb Jackson	11 (GrSt., 2023)	62 (GrSt., 2023)	2 (GrSt., 2023)	21 (GrSt., 2023)	-	
John Emery	18 (SC, 2020)	103 (VAN, 2020)	3 (TAMU, 2022)	54 (BAMA, 2020)	1	
Cadem Durham	11 (SC, 2024)	128 (SOUTH, 2024)	2 (SC, 2024)	86 (SOUTH, 2024)	1	
Other Rushers						
Rickie Collins	3 (GrSt., 2023)	19 (GrSt., 2023)	-	13 (GrSt., 2023)	-	
	Attempts (GM)	Completions (GM)	Yards (GM)	TDs (GM)	Long (GM)	INT (GM)
QUARTERBACKS	•	•				
Garrett Nussmeier	51 (UM, 2024)	32 (UCLA, 2024)	409 (SOUTH, 2024)	6 (NSU, 2024)	75 (PURD, 2022)	2 (SOUTH, 2024)
Rickie Collins	3 (SOUTH, 2024)	3 (SOUTH, 2024)	12 (NSU, 2024)		12 (NSU, 2024)	
	. , , , , ,	. , , , ,	•			

	Receptions (GM)	Yards (GM)	TDs (GM)	Long (GM)	100-Yard Games
WIDE RECEIVERS/TIGHT ENDS					
Aaron Anderson	6 (SOUTH, 2024)	81 (UM, 2024)	1 (UM, 2024)	46 (UM, 2024)	-
Kyren Lacy	9 (NSU, 2024)	111 (UM, 2024)	3 (GSU, 2023)	57 (AUB, 2023)	3
Shelton Sampson	-	-	-	-	-
Chris Hilton	5 (WISC, 2024)	95 (WISC, 2024)	1 (WISC, 2024)	81 (KanSt, 2021)	-
Mac Markway	2 (Miss.St, 2023)	8 (Gr.St., 2023)	1 (GSU, 2023)	8 (GrSt., 2023)	-
Mason Taylor	8 (UCLA, 2024)	88 (WISC, 2024)	1 (SC, 2024)	38 (OM, 2022)	-
Kyle Parker	1 (SOUTH, 2024)	45 (UCLA, 2024)	1 (UCLA, 2024)	45 (UCLA, 2024)	
Zavion Thomas	5 (NSU, 2024)	50 (NSU, 2024)	1 (UCLA, 2024)	12 (USC, 2024)	
Ka'Marreun Pimpton	1 (USC, 2024)	14 (USC, 2024)	1 (NSU, 2024)	17 (NSU, 2024)	
Other Receivers					
Josh Williams	4 (MSU, 2022)	45 (UF, 2023)	-	45 (UF, 2023)	-
Kaleb Jackson	3 (UCLA, 2024)	23 (UCLA, 2024)	-	12 (UCLA, 2024)	-
CJ Daniels	8 (UO, 2023)	157 (SMU, 2023)	2 (ODU, 2023)	75 (UB, 2023)	

		•	r Damia							ting for I	•					
Year	120 2	20-29	30-39	40-49	50+	Long		Year	No.	Yards	Avg.	120	50+	FC	BL	LG
2022	0-0 2	2-2	6-9	2-3	0-0	47 (UF)		2024	14	579	42.0	3				48
2023	0-0 5	5-6	5-5	2-3	O-1	48 (MIZZ)										
2024	0-0 2	2-2	3-4	3-4	0-0	45 (USC)		Caree	r Pun	ting for I	Blake O	chse	ndorf	F		
FG Str	eak:1							Year	No.	Yards	Avg.	LG	TB	FC	120	50+
Last M	iss: vs.	Ole Mis	ss (Misse	d, 46 ya	rds, 20	24)	at Minnesota State	2018	60	2,115	35.2	68	3	25	14	4
							at Minnesota State	2019	67	2,664	39.8	61	2	18	18	14
Caree	Place	kicking	for Dan	nian Raı	nos		at Eastern Michigan	2020	0	0	0	0	0	0	0	0
	PAT	Pct.	FG	Pct.	LG	Pts.	at Eastern Michigan	2021	Ο	0	0	0	0	0	0	0
year	55 5	7 96.59	6 10-14	71.4%	47	85	at Eastern Michigan	2022	0	0	0	0	0	0	0	0
Year 2022	00-0		10 15	80%	48	113	at Louisiana Tech	2023	53	2,423	45.7	70	5	25	18	17
		7 100%	12-15	00%	70											
2022	77-7	7 100% 3 100%		77%	45	44	at LSU	2024	4	162	49.0	4				49
2022 2023 2024	77-7	3 100%				44	at LSU	2024	4	162	49.0	4				49

st Miss: vs. UAB, 3Q (2022)	Caree	r Kick	offs for	Aeron	Burrell	
	Year	No.	Yards	ТВ	ОВ	
	2024	31	1999	29	0	

Harold Perkins, LB 8 (UGA, 2022) 7 (SOU, 2022) 10 (UGA, 2022) 1 3 (ARK, 2022) 3 (AI Major Burns, S 9 (WISC, 2024)) 7 (OM, 2023) 13 (WISC, 2024) 3 2.5 (UM, 2022) 1.5 (U Bradyn Swinson, DE 5 (UM, 2024) 5 (GSU, 2023) 8 (UM, 2024) 3 (SC, 2024) 3 (SC Zy Alexander, CB 7 (MIZZ, 2023) 3 (ARK, 2023) 8 (AUB, 2023) Javien Toviano, S 5 (UF, 2023) 6 (UF, 2023) 11 (UF, 2023) 1	CKS (G) RK, 2022) UM, 2023) C, 2024)
Major Burns, S 9 (WISC, 2024)) 7 (OM, 2023) 13 (WISC, 2024) 3 2.5 (UM, 2022) 1.5 (US) Bradyn Swinson, DE 5 (UM, 2024) 5 (GSU, 2023) 8 (UM, 2024) 3 (SC, 2024) 3 (SC, 2024) 3 (SC, 2024) 3 (SC, 2024) 3 (SC, 2024) 3 (SC, 2024) 3 (SC, 2024) 3 (SC, 2024) 3 (SC, 2024) 3 (SC, 2024) 3 (SC, 2024) 3 (SC, 2024) 3 (SC, 2024) 3 (SC, 2024) 3 (SC, 2024) 3 (SC, 2024) 3 (SC, 2024) 3 (SC, 2024) 3 (SC, 2024) 3 (SC, 2024) 3 (SC, 2024) 3 (SC, 2024) 3 (SC, 2024) 3 (SC, 2024) 3 (SC, 2024) 3 (SC, 2024) 3 (SC, 2024) 3 (SC, 2024) 3 (SC, 2024) 3 (SC, 2024) 3 (SC, 2024) 3 (SC, 2024) 3 (SC, 2024) 3 (SC, 2024) 3 (SC, 2024) 3 (SC, 2024) 3 (SC, 2024) 3 (SC, 2024) 3 (SC, 2024) 3 (SC, 2024) 3 (SC, 2024) 3 (SC, 2024) 3 (SC, 2024) 3 (SC, 2024) 3 (SC, 2024) 3 (SC, 2024) 3 (SC, 2024) 3 (SC, 2024) 3 (SC, 2024) 3 (SC, 2024) 3 (SC, 2024) 3 (SC, 2024) 3 (SC, 2024) 3 (SC, 2024) 3 (SC, 2024) 3 (SC, 2024) 3 (SC, 2024) 3 (SC, 2024) 3 (SC, 2024) 3 (SC, 2024) <th>JM, 2023)</th>	JM, 2023)
Bradyn Swinson, DE 5 (UM, 2024) 5 (GSU, 2023) 8 (UM, 2024) 3 (SC, 2024) 3 (SC 2024) Zy Alexander, CB 7 (MIZZ, 2023) 3 (ARK, 2023) 8 (AUB, 2023) Javien Toviano, S 5 (UF, 2023) 6 (UF, 2023) 11 (UF, 2023) 1	. , ,
Zy Alexander, CB 7 (MIZZ, 2023) 3 (ARK, 2023) 8 (AUB, 2023) Javien Toviano, S 5 (UF, 2023) 6 (UF, 2023) 11 (UF, 2023) 1	C 2024)
Javien Toviano, S 5 (UF, 2023) 6 (UF, 2023) 11 (UF, 2023) 1	0, 2024)
Grog Popp LB 7 (SOLITH 2024) 0 (ADK 2023) 14 (SOLITH 2024) 5 2.5 (ADK 2022) 1 (TA	
0169 F61111, LD 1 (3001111, 2024) 3 (ARR, 2020) 14 (300111, 2024) 3 2.3 (ARR, 2022) 1 (1A	MU, 2023)
Sai'vion Jones, DE 4 (SC, 2024) 6 (TAMU, 2023) 6 (TAMU, 2023) 2 (USC, 2024) 2 (USC, 2024)	SC, 2024)
Whit Weeks, LB 11 (UM, 2024) 7 (UM, 2024) 18 (UM, 2024) 2 1.5 (USC, 2024) 1 (UM, 2024)	M, 2024)
Jacobian Guillory, DT 2 (PURD, 2022) 5 (FSU, 2023) 5 (UF, 2023) 1 (KanSt, 2021) 0.5 ((GSU, 2021)
Paris Shand, DE 2 (TAMU, 2023) 5 (AUB, 2023) 6 (AUB, 2023) 1.5 (AUB, 2023) 0.5 ((SOUTH, 2024)
Ahmad Breaux, DT 2 (UM, 2024) 2 (NSU, 2024) 3 (SOUTH, 2024) 1 (SOUTH, 2024)	
Gio Paez, DT 2 (SC, 2024) 3 (UM, 2024) 4 (USC, 2024) 1 (USC, 2024) 0.5 ((UM, 2024)
Jay'viar Suggs, DT 4 (MI, 2023) 3 (NWMS, 2023) 4 (MI, 2023) 2 (MINES, 2023) 2 (M	IINES, 2024)
Da'Shawn Womack, DE 3 (UCLA, 2024) 2 (ARMY, 2023) 4 (GRAMB, 2023) 1 (ARK, 2023) 1 (AF	RK, 2023)
West Weeks, LB 5 (VT, 2021) 5 (GRAMB, 2023) 8 (PITT, 2021) 2 (UNM, 2022) 1 (VT	Γ, 2021)
Astton Stamps, CB 8 (GSU, 2023) 3 (UCLA, 2024) 8 (GSU, 2023	
JK Johnson, CB 1 (UCLA, 2024) 1 (SC, 2024) 2 (SC, 2024)	
Jardin Gilbert, S 3 (UM, 2024) 3 (UM, 2024) 6 (UM, 2024) 0.5 (SOUTH, 2024) 0.5 ((SOUTH, 2024)
Dashawn Spears, S 3 (SOUTH, 2024) 4 (NSU, 2024) 5 (SOUTH, 2024) 0.5 (SOUTH, 2024) 0.5 ((SOUTH, 2024)
Jordan Allen, S 2 (USC, 2024) 4 (USC, 2024) 6 (USC, 2024) 1 (SU, 2022)	
Kylin Jackson, S 1 (USC, 2024) 1 (UM, 2024) 1 (USC, 2024)	
Sage Ryan, S 5 (WISC, 2023) 4 (UM, 2023) 7 (WISC, 2023) 2 (SC, 2024) 1 (SC	C, 2024)
PJ Woodland, CB 2 (NSU, 2024) 2 (NSU, 2024) 4 (NSU, 2024) 1 (NSU, 2024)	
Sage Ryan, S 5 (WISC, 2023) 4 (UM, 2023) 7 (WISC, 2023) 2 (SC, 2024) 1 (SC	C, 2024)
PJ Woodland, CB 2 (NSU, 2024) 2 (NSU, 2024) 4 (NSU, 2024) 1(NSU, 2024)	

LSU IE	LSU TEAM STATISTICS																					
		Rusi	ning			Rec	eiving			Passing				Kic	k Ret			Pι	ınt Re	et	- 1	tot
Date	Opponent	no.	yds	td	lg	no.	yds	td	lg	c-a-i	yds	td	lg	no.	yds	td	lg	no	.yds	td	lg	off
09/01/2024	vs. USC	25	113	0	39	30	308	2	41	30-39-1	308	2	41	2	30	0	16	2	16	0	15	421
09/07/2024	vs. Nicholls St.	21	68	0	12	28	314	6	34	28-38-0	314	6	34	4	114	0	51	1	6	0	6	382
09/14/2024	at South Carolina	32	132	3	26	24	285	2	46	24-40-1	285	2	46	3	50	0	24	2	4	0	4	417
09/21/2024	vs. UCLA	28	104	1	23	32	352	3	45	32-44-0	352	3	45	0	0	0	0	1	10	0	10	454
09/28/2024	vs. South Alabama	27	238	4	86	29	430	2	71	26-39-2	409	2	71	2	62	0	39	2	-1	0	3	667
10/12/2024	vs. Ole Miss	24	84	0	14	51	337	3	46	22-51-2	337	3	46	0	0	0	0	1	6	0	6	421
10/19/2024	at Arkansas																					
10/26/2024	at Texas A&M																					
11/09/2024	vs. Alabama																					
11/16/2024	at Florida																					
11/23/2024	vs. Vanderbilt																					
11/30/2024	vs. Oklahoma																					
LSU		158	740	8	86	164	2022	18	71	164-253-6	2022	18	71	11	256	0	51	9	41	0	15	2762
Opponents		198	766	9	75	121	1466	6	47	121-188-3	1466	6	47	4	91	0	46	5	44	0	16	2232

Games: 6 Avg/rush: 4.7 Avg/catch: 12.3 Pass effic: 150.69 KR avg: 23.3 PR avg: 8.8 All purpose avg/game: 509.8 Total offense avg/gm: 460.3

				Sacks	Fum	ble	Pass De	fense		blkd	PAT At	tempts	off					
Date	Opponent	solo	ast	total	tfl-yds	no-yds	ff	fr-yds	int-yds	qbh	brup	kick	kicks	rush	rcv	saf	t/o	pts
09/01/2024	vs. USC	25	40	65	7-22	2-8	2	0-0	0-0	2	8	0	2-2	0	0	0	0	0
09/07/2024	vs. Nicholls St.	26	48	74	2.0-7	0-0	1	1-0	0-0	1	2	0	6-6	0	0	1	7	44
09/14/2024	at South Carolina	41	18	59	9.0-50	5-42	4	2-1	1-0	2	2	0	3-3	0	0	0	0	36
09/21/2024	vs. UCLA	31	18	49	5.0-41	5-41	1	1-0	1-0	6	3	0	4-4	0	0	0	0	34
09/28/2024	vs. South Alabama	73	42	115	8.5	2.5-15	0	0-0	0-0	6	3	0	6-6	0	0	0	0	42
10/12/2024	vs. Ole Miss	46	38	84	9.0-36	6.0-33	2	1-0	1-0	7	12	0	2-2	0	0	0	0	29
10/19/2024	at Arkansas																	
10/26/2024	at Texas A&M																	
11/09/2024	vs. Alabama																	
11/16/2024	at Florida																	
11/23/2024	vs. Vanderbilt																	
11/30/2024	vs. Oklahoma																	
LSU		202	200	402	41-180	21-139	10	5-1	3-0	29	22	0	23-23	0	0	1	7	205
Opponents		222	154	376	17-58	2-24	0	1-0	6-54	24	20	1	14-14	0	0	0	0	134

		Punti	ng						Field G	oals		Kicko	ffs					
Date	Opponent	no.	yds	avg	long	blkd	tb	fc	50+	in20	m-a	long	blkd	no.	yds	avg	tb	ob
09/01/2024	vs. USC	4	153	38.3	40	0	0	3	0	2	2-2	45	0	5	302	60.4	3	0
09/07/2024	vs. Nicholls St.	4	167	41.8	48	0	0	2	0	2	0-1	0	0	7	434	62.0	5	0
09/14/2024	at South Carolina	4	122	30.5	42	1	0	2	0	0	1-1	28	0	7	455	65.0	7	0
09/21/2024	vs. UCLA	1	37	37.0	37	0	0	0	0	1	2-2	32	0	7	455	65.0	7	0
09/28/2024	vs. South Alabama	2	94	47.0	49	0	0	0	0	1	0-0	0	0	7	455	65.0	7	0
10/12/2024	vs. Ole Miss	4	168	42.0	44	0	0	0	0	1	3-4	45	0	6	385	64.2	5	0
10/19/2024	at Arkansas																	
10/26/2024	at Texas A&M																	
11/09/2024	vs. Alabama																	
11/16/2024	at Florida																	
11/23/2024	vs. Vanderbilt																	
11/30/2024	vs. Oklahoma																	
LSU		19	741	39.0	49	1	0	8	0	7	8-10	45	0	39	2486	63.7	34	0
Opponents		23	1043	45.3	61	0	1	9	8	9	10-13	57	0	31	1945	62.2	12	0

OPPON	ENT TEAM ST	ATIS	STIC	S																		
		Rush	ning			Rec	eiving			Passing				Kic	k Re	t		Pu	nt Re	t		tot
Date	Opponent	no.	yds	td	lg	no.	yds	td	lg	c-a-i	yds	td	lg	no.	yds	td	lg	no.	yds	td lg	9	off
09/01/2024	vs. USC	23	93	2	17	27	378	1	41	27-37-0	378	1	41	2	54	0	46	1	0	0	0	447
09/07/2024	vs. Nicholls St.	38	150	2	67	16	145	1	18	16-22-0	145	1	18	1	12	0	12	1	0	0	0	295
09/14/2024	at South Carolina	41	243	4	75	11	155	0	39	11-10-1	155	0	39	0	0	0	0	2	43	0	16	398
09/21/2024	vs. UCLA	22	14	0	17	22	281	2	32	22-36-1	281	2	32	0	0	0	0	0	0	0	0	295
09/28/2024	vs. South Alabama	32	138	0	21	21	223	1	38	21-31-0	223	1	38	0	0	0	0	0	0	0	0	333
10/12/2024	vs. Ole Miss	42	180	1	50	24	284	1	47	24-42-1	284	1	47	1	25	0	25	1	1	0	1	464
10/19/2024	at Arkansas																					
10/26/2024	at Texas A&M																					
11/09/2024	vs. Alabama																					
11/16/2024	at Florida																					
11/23/2024	vs. Vanderbilt																					
11/30/2024	vs. Oklahoma																					
Opponents		198	766	975	5	121	1466	6	47	121-188-3	1466	6	47	4	91	0	46	5	44	0	16	2232
LSU		158	740	886	6	164	2022	18	71	164-253-6	2022	18	3 71	11	256	0	51	9	41	0	15	2762

Games: 6 Avg/rush: 3.9 Avg/catch: 12.1 Pass effic: 137.2 KR avg: 22.0 PR avg: 8.8 All purpose avg/game: 403.5 Total offense avg/gm: 372.0

		Tack	les			Sacks	Fui	mble	Pass Def	ense		blkd	PAT	Atte	mpts	off		
Date	Opponent	solo	ast	total	tfl-yds	no-yds	ff	fr-yds	int-yds	qbh	brup	kick	kicks	rush	rcv	saf	t/o	pts
09/01/2024	vs. USC	37	34	71	3-7	0-0	0	0-0	1-0	3	1	0	3-3	0	0	0	0	27
09/07/2024	vs. Nicholls St.	29	34	63	1.0-5	0-0	0	0-0	0-0	2	1	0	3-3	0	0	0	0	21
09/14/2024	at South Carolina	49	10	59	6.0-31	2-24	0	0-0	1-20	6	4	1	4-4	0	0	0	0	33
09/21/2024	vs. UCLA	43	20	63	2.0-2	0-0	0	0-0	0-0	3	3	0	2-2	0	0	0	0	17
09/28/2024	vs. South Alabama	35	36	71	2.0-6	0-0	0	0-0	2-24	4	3	0	1-1	0	0	0	0	10
10/12/2024	vs. Ole Miss	30	20	50	3.0-7	0-0	0	0-0	2-10	5	9	0	2-2	0	0	0	0	26
10/19/2024	at Arkansas																	
10/26/2024	at Texas A&M																	
11/09/2024	vs. Alabama																	
11/16/2024	at Florida																	
11/23/2024	vs. Vanderbilt																	
11/30/2024	vs. Oklahoma																	
Opponents		222	154	376	17-58	2-24	0	1-0	6-54	24	20	1	14-14	0	0	0	0 '	134
LSU		202	200	402	41-180	21-139	10	5-1	3-0	29	22	0	23-23	0	0	1	7 :	205

						Puntir	ng				Field	Goals		Kicl	coffs			
Date	Opponent	no.	yds	avg	long	blkd	tb	fc	50+	in20	m-a	long	blkd	no.	yds	avg	tb	ob
09/01/2024	vs. USC	3	166	55.3	57	0	0	0	3	1	2-3	35	0	6	375	62.5	4	0
09/07/2024	vs. Nicholls St	4	139	34.8	40	0	1	2	0	1	0-0	0	0	5	311	62.2	1	0
09/14/2024	at South Carolina	3	130	43.3	47	0	0	1	0	0	2-3	42	0	7	433	61.9	3	0
09/21/2024	vs. UCLA	4	197	49.2	61	0	0	1	1	1	1-1	47	0	4	260	65.0	4	0
09/28/2024	vs. South Alabama	6	273	45.5	50	0	0	3	0	2	1-1	49	0	3	176	58.6	0	0
10/12/2024	vs. Ole Miss	3	138	46.0	55	0	0	3	0	2	4-5	57	0	6	390	65.0	6	0
10/19/2024	at Arkansas																	
10/26/2024	at Texas A&M																	
11/09/2024	vs. Alabama																	
11/16/2024	at Florida																	
11/23/2024	vs. Vanderbilt																	
11/30/2024	vs. Oklahoma																	
Opponents		23	1043	3 45.3	61	0	1	9	8	9	10-13	57	0	31	194	562.2	12	0
LSU		19	741	39.0	49	1	0	8	0	7	8-10	45	0	39	248	6 63.7	34	0

TACKLES	_													
	UA-A	TOTAL	USC	NSU	SC	UCLA	USA	OM	ARK	TA&M	BAMA	FLA	VAN	OU
Whit Weeks	32-26	59	2-3	3-2	8-3	3-4	4-7	11-7						
Greg Penn III	22-25	47	2-1	4-5	2-4	3-4	8-6	4-5						
Major Burns	16-18	34	3-3	2-4	1-2	4-0	2-6	4-3						
Bradyn Swinson	16-10	26	0-2	2-2	4-1	3-2	2-0	5-3						
Ashton Stamps	16-7	23	4-3	3-3	4-0	2-3	1-2	3-1						
Sai'vion Jones	12-9	21	5-4	2-0	5-4	3-1	1-3	0-1						
Sage Ryan	10-8	18	0-4	1-2	2-1	1-0	2-0	4-1						
Harold Perkins Jr.	5-12	17	1-7	1-2	2-1	1-1	-	-						
Dashawn Spears	8-8	16	-	1-4	2-0	3-0	3-2	0-2						
Jardin Gilbert	8-7	15	1-1	-	3-0	0-0	1-3	3-3						
Jordan Allen	6-8	14	3-3	1-3	-	1-0	1-1	0-1						
Gio Paez	4-9	13	1-3	1-1	2-1	0-0	0-1	0-3						
Zy Alexander	11-1	12	-	2-1	2-0	2-0	-	5-0						
Gabriel Reliford	2-8	10	-	2-4	0-1	-	0-2	0-1						
Paris Shand	2-8	10	0-3	0-2	1-1	0-1	0-0	1-1						
PJ Woodland	3-7	10	0-0	2-2	-	-	0-3	1-2						
Ahmad Breaux	5-4	9	-	0-2	1-0	0-1	2-1	2-0						
West Weeks	2-4	6	2-1	0-3	-	-	0-0	-						
Jay'Viar Suggs	1-5	6	0-2	0-1	0-1	1-0	0-1	-						
Da'Shawn Womack	2-4	6	0-1	0-1	-	0-0	2-1	0-1						
Shone Washington	2-4	6	-	2-1	0-1	0-1	0-0	0-1						
JK Johnson	2-1	4	-	-	1-1	1-0	0-0	-						
Jyaire Brown	3-0	3	1-0		-	2-0	0-0	-						
Kylin Jackson	1-1	2	1-0	0-1	-	0-0	0-1	-						
Jacobian Guillory	0-1	1	0-1	-	-	-	-	-						
Ty'son Edwards	0-1	1	-	0-1	-	-	0-0	0-0						
Kimo Makane'ole	0-1	1	-	0-1	-	-	0-0	0-0						
Davhon Keys	0-1	1	0-0	0-0	-	-	0-1	0-0						
Austin Ausberry	1-0	1	1-0	-	-	0-0	-							
Javen Nicholas	1-0	1	-	0-0	0-0	0-0	0-0							
Aeron Burrell	1-0	1	1-0	0-0	0-0	0-0	0-0							

TACKLES FOR LOSS														
	UA-A	TOTAL	USC	NSU	SC	UCLA	USA	ОМ	ARK	TA&M	BAMA	FLA	VAN	OU
Bradyn Swinson	8.5-0	8.5	0-0	1-0	3-0	2-0	0-0	2.5-0						
Whit Weeks	6.0-0	6.0	1.5-0	0-0	0-0	0-0	2.5-0	2.0-0						
Sai'vion Jones	4-0	5.5	2-0	0-0	1-0	1-0	1.5-0							
Major Burns	4-0	4.0	0-0	0-0	1-0	0-0	0.5-0	2.5-0						
Gio Paez	2.5-0	2.5	1-0	0-0	0-0	0-0	0.5-0	1.0-0						
Sage Ryan	2-0	2	0-0	0-0	2-0	0-0	0-0							
Paris Shand	2-0	2	0-0	0-0	2-0	0-0	0-0							
Harold Perkins Jr.	1.5-0	1.5	0.5-0	0-0	1-0	0-0	-							
Greg Penn III	2-0	2.0	1-0	0-0	0-0	0-0	0.5-0	0.5-0						
PJ Woodland	1-0	1	0-0	1-0	0-0	0-0	0-0							
Jay'Viar Suggs	1-0	1	0-0	0-0	0-0	1-0	0-0							
Dominick Mckinley	1-0	1	-	-	-	1-0	0-0							
Gabriel Reliford	1-0	1	-	0-0	-	-	1-0							
Jardin Gilbert	0.5-0	0.5	0-0	0-0	0-0	0-0	0.5-0							
Da'Shawn Womack	1-0	1.0-0	0-0	0-0	0-0	0-0	0.5-0	0.5-0						
Gio Paez	0.5-0	0.5-0	0-0	0-0	0-0	0-0	0.5-0							

LSU'S 20-YARD PLAYS

	reakdown
Pass	29
Rush	6
TOTAL	35
By Gai	
vs. USC	3
vs. NICH	3
vs. SC	7
vs. UCLA	7
vs. USA	9
vs. OM	6
vs. ARK vs. A&M	0
vs. AQIVI	0
vs. FLA	0
vs. VAN	0
vs. OKLA	0
By Qua	arter
1st	6
2nd	15
3rd	6
4th	6
Overtime	1
Rushir	na
	• 9 µrham3
	s1
John Eme	ery Jr1
Josh Willi	iams1
Passin	
Garrett No	ussmeier27
Dooois	zi
Receiv	derson7
	cy7 ls6
	s3
	ırham2
	er1
	nomas1
20 or I	More Touchdowns
Caden Du	ırham2
Kyle Parke	er1
Aaron An	derson1
Kyren Lac	ev 1

20-Plus Yard Plays of 2024

YARDS	TYPE	DIAYS OF 2024 PLAYER	OPP.	QTR.
86	Rush	Caden Durham	USA	1
71	Pass	Caden Durham from Garrett Nussmeier*	USA	1
46	Pass	Aaron Anderson from Garrett Nussmeier	OM	3
46	Pass	Aaron Anderson from Garrett Nussmeier	SC	3
45	Pass	Kyle Parker from Garrett Nussmeier*	UCLA	2
41	Pass	Aaron Anderson from Garrett Nussmeier	USC	4
39	Rush	John Emery Jr.	USC	3
35	Pass	Caden Durham from Garrett Nussmeier*	UCLA	4
35	Pass	Kyren Lacy from Garrett Nussmeier	USA	4
34	Pass	CJ Daniels from Garrett Nussmeier	NICH	2
33	Pass	Mason Taylor from Garrett Nussmeier	UCLA	3
32	Pass	Kyren Lacy from Garrett Nussmeier	NICH	2
30	Pass	Mason Taylor from Garrett Nussmeier	USA	2
29	Pass	CJ Daniels from Garrett Nussmeier	USA	1
28	Pass	Kyren Lacy from Garrett Nussmeier	OM	2
26	Rush	CJ Daniels	USA	2
26	Pass	Aaron Anderson from Garrett Nussmeier	NICH	2
26	Rush	Caden Durham	SC	2
26	Pass	Kyren Lacy from Garrett Nussmeier	USC	2
26	Pass	Kyren Lacy from Garrett Nussmeier	SC	4
25	Pass	Kyren Lacy from Garrett Nussmeier*	OM	OT1
25	Pass	Kyren Lacy from Garrett Nussmeier	OM	1
25	Pass	Kyren Lacy from Garrett Nussmeier	USA	2
23	Pass	Aaron Anderson from Garrett Nussmeier*	OM	4
23	Pass	Aaron Anderson from Garrett Nussmeier*	USA	2
23	Pass	Josh Williams from Garrett Nussmeier	USA	3
23	Pass	Aaron Anderson from Garrett Nussmeier	SC	2
23	Pass	CJ Daniels from Garrett Nussmeier	UCLA	2
23	Rush	Josh Williams	UCLA	1
21	Pass	Zavion Thomas from Garrett Nussmeier	OM	2
21	Pass	Aaron Anderson from Garrett Nussmeier	UCLA	1
20	Rush	Caden Durham*	SC	3
20	Pass	CJ Daniels from Garrett Nussmeier	SC	2
20	Pass	CJ Daniels from Garrett Nussmeier	UCLA	4
20	Pass	Mason Taylor from Garrett Nussmeier	SC	2
* D				

^{* -} Denotes play resulted in touchdown

LSU TEAM	GAME	HIGHS
Rushes	32	at South Carolina (Sept. 14, 2024)
Yards Rushing	237	vs. South Alabama (Sept. 28, 2024)
Yards Per Rush	8.8	vs. South Alabama (Sept. 28, 2024)
TD Rushes	4	vs. South Alabama (Sept. 28, 2024)
Pass attempts	51	vs. Ole Miss (Oct. 12, 2024)
Pass completions	32	vs. UCLA (Sept. 21, 2024)
Yards Passing	430	vs. South Alabama (Sept. 28, 2024)
Yards Per Pass	10.2	vs. South Alabama (Sept. 28, 2024)
TD Passes	6	vs. Nicholls (Sept. 7, 2024)
Total Plays	75	vs. Ole Miss (Oct. 12, 2024)
Total Offense	667	vs. South Alabama (Sept. 28, 2024)
Yards Per Play	9.7	vs. South Alabama (Sept. 28, 2024)
Points	44	vs. Nicholls (Sept. 7, 2024)
Sacks By	6	vs. Ole Miss (Oct. 12, 2024)
First Downs	29	vs. South Alabama (Sept. 28, 2024)
Penalties	10	vs. USC (Sept. 1, 2024)
Penalty Yards	99	vs. USC (Sept. 1, 2024)
Turnovers	2	at South Carolina (Sept. 14, 2024)
Interceptions By	1	at South Carolina (Sept. 14, 2024)
	1	vs. UCLA (Sept. 21, 2024)
	1	vs. Ole Miss (Oct. 12, 2024)
Punts	4	vs. USC (Sept. 1, 2024)
	4	vs. Nicholls (Sept. 7, 2024)
	4	vs. Ole Miss (Oct. 12, 2024)
Punting Avg	47.0	vs. South Alabama (Sept. 28, 2024)
Long Punt	49	vs. South Alabama (Sept. 28, 2024)
Punts inside 20	2	vs. USC (Sept. 1, 2024)
	2	vs. Nicholls (Sept. 7, 2024)
Long Punt Return	15	vs. USC (Sept. 1, 2024)

LSU INDIVID	UAL (GAME HIGHS
Rushes	13	Josh Williams vs. UCLA (Sept. 21, 2024)
Yards Rushing	128	Caden Durham vs. South Alabama (Sept. 28, 2024)
TD Rushes	2	Caden Durham at South Carolina (Sept. 14, 2024)
	2	Garrett Nussmeier vs. South Alabama (Sept. 28, 2024)
Long Rush	86	Caden Durham vs. South Alabama (Sept. 28, 2024)
Pass attempts	51	Garrett Nussmeier vs. Ole Miss (Oct. 12, 2024)
Pass completions	32	Garrett Nussmeier vs. UCLA (Sept. 21, 2024)
Yards Passing	409	Garrett Nussmeier vs. South Alabama (Sept. 28, 2024)
TD Passes	6	Garrett Nussmeier vs. Nicholls (Sept. 7, 2024)
Long Pass	71	Garrett Nussmeier vs. South Alabama (Sept. 28, 2024)
Receptions	8	Mason Taylor vs. UCLA (Sept. 21, 2024)
Yards Receiving	111	Kyren Lacy vs. Ole Miss (Oct. 12, 2024)
TD Receptions	3	Kyren Lacy vs. Nicholls (Sept. 7, 2024)
Long Reception	71	Caden Durham vs. South Alabama (Sept. 28, 2024)
Field Goals	3	Damian Ramos vs. Ole Miss (Oct. 12, 2024)
Long Field Goal	45	Damian Ramos vs. USC (Sept. 1, 2024)
	45	Damian Ramos vs. Ole Miss (Oct. 12, 2024)
Punts	4	Peyton Todd vs. Ole Miss (Oct. 12, 2024)
Punting Avg	49.0	Blake Ochsendorf vs. South Alabama (Sept. 28, 2024)
Long Punt	49	Blake Ochsendorf vs. South Alabama (Sept. 28, 2024)
Punts inside 20	1	Peyton Todd vs. USC (Sept. 1, 2024)
	1	Blake Ochsendorf vs. USC (Sept. 1, 2024)
	1	Peyton Todd vs. Nicholls (Sept. 7, 2024)
	1	Blake Ochsendorf vs. Nicholls (Sept. 7, 2024)
	1	Blake Ochsendorf vs. UCLA (Sept. 21, 2024)
	1	Blake Ochsendorf vs. South Alabama (Sept. 28, 2024)
	1	Peyton Todd vs. Ole Miss (Oct. 12, 2024)
Long Punt Return	16	Zavion Thomas vs. USC (Sept. 1, 2024)
Long Kickoff Return	51	Zavion Thomas vs. Nicholls (Sept. 7, 2024)
Tackles	18	Whit Weeks vs. Ole Miss (Oct. 12, 2024)
Sacks	3	Bradyn Swinson at South Carolina (Sept. 14, 2024)
Tackles For Loss	3.0	Bradyn Swinson at South Carolina (Sept. 14, 2024)
Interceptions	1	Zy Alexander at South Carolina (Sept. 14, 2024)
	1	Jardin Gilbert vs. UCLA (Sept. 21, 2024)
	1	Zy Alexander vs. Ole Miss (Oct. 12, 2024)

OPPONENT	TEAM	GAME HIGHS
Rushes	42	vs. Ole Miss (Oct. 12, 2024)
Yards Rushing	243	at South Carolina (Sept. 14, 2024)
Yards Per Rush	5.9	at South Carolina (Sept. 14, 2024)
TD Rushes	4	at South Carolina (Sept. 14, 2024)
Pass attempts	42	vs. Ole Miss (Oct. 12, 2024)
Pass completions	27	vs. USC (Sept. 1, 2024)
Yards Passing	378	vs. USC (Sept. 1, 2024)
Yards Per Pass	10.2	vs. USC (Sept. 1, 2024)
TD Passes	2	vs. UCLA (Sept. 21, 2024)
Total Plays	84	vs. Ole Miss (Oct. 12, 2024)
Total Offense	464	vs. Ole Miss (Oct. 12, 2024)
Yards Per Play	7.5	vs. USC (Sept. 1, 2024)
Points	33	at South Carolina (Sept. 14, 2024)
Sacks By	2	at South Carolina (Sept. 14, 2024)
First Downs	24	vs. USC (Sept. 1, 2024)
Penalties	13	at South Carolina (Sept. 14, 2024)
Penalty Yards	123	at South Carolina (Sept. 14, 2024)
Turnovers	2	vs. South Alabama (Sept. 28, 2024)
	2	vs. Ole Miss (Oct. 12, 2024)
Interceptions By	2	vs. South Alabama (Sept. 28, 2024)
	2	vs. Ole Miss (Oct. 12, 2024)
Punts	6	vs. South Alabama (Sept. 28, 2024)
Punting Avg	55.3	vs. USC (Sept. 1, 2024)
Long Punt	61	vs. UCLA (Sept. 21, 2024)
Punts inside 20	3	vs. UCLA (Sept. 21, 2024)
Long Punt Return	15	at South Carolina (Sept. 14, 2024)

OPPONENT II	NDIV	IDUAL GAME HIGHS
Rushes	25	Collin Guggenheim vs. Nicholls (Sept. 7, 2024)
Yards Rushing	145	Collin Guggenheim vs. Nicholls (Sept. 7, 2024)
TD Rushes	2	Woody Marks vs. USC (Sept. 1, 2024)
	2	Collin Guggenheim vs. Nicholls (Sept. 7, 2024)
	2	Raheim Sanders at South Carolina (Sept. 14, 2024)
	2	LaNorris Sellers at South Carolina (Sept. 14, 2024)
Long Rush	75	LaNorris Sellers at South Carolina (Sept. 14, 2024)
Pass attempts	42	Jaxson Dart vs. Ole Miss (Oct. 12, 2024)
Pass completions	27	Miller Moss vs. USC (Sept. 1, 2024)
Yards Passing	378	Miller Moss vs. USC (Sept. 1, 2024)
TD Passes	2	Ethan Garbers vs. UCLA (Sept. 21, 2024)
Long Pass	47	Jaxson Dart vs. Ole Miss (Oct. 12, 2024)
Receptions	9	Cayden Lee vs. Ole Miss (Oct. 12, 2024)
Yards Receiving	132	Cayden Lee vs. Ole Miss (Oct. 12, 2024)
TD Receptions	1	Ja'Kobi Lane vs. USC (Sept. 1, 2024)
	1	Lee Negrotto vs. Nicholls (Sept. 7, 2024)
	1	Logan Loya vs. UCLA (Sept. 21, 2024)
	1	Jack Pedersen vs. UCLA (Sept. 21, 2024)
	1	Anthony Eager vs. South Alabama (Sept. 28, 2024)
	1	Tre Harris vs. Ole Miss (Oct. 12, 2024)
Long Reception	47	Tre Harris vs. Ole Miss (Oct. 12, 2024)
Field Goals	4	Caden Davis vs. Ole Miss (Oct. 12, 2024)
Long Field Goal	49	Caden Davis vs. Ole Miss (Oct. 12, 2024)
Punts	6	Aleksi Pulkkinen vs. South Alabama (Sept. 28, 2024)
Punting Avg	55.3	Eddie Czaplicki vs. USC (Sept. 1, 2024)
Long Punt	61	Brody Richter vs. UCLA (Sept. 21, 2024)
Punts inside 20	3	Brody Richter vs. UCLA (Sept. 21, 2024)
Long Punt Return	15	Maurice Brown at South Carolina (Sept. 14, 2024)
Long Kickoff Return	46	Zachariah Branch vs. USC (Sept. 1, 2024)
Tackles	13	Eli Ennis vs. Nicholls (Sept. 7, 2024)
Sacks	1.5	Kyle Kennard at South Carolina (Sept. 14, 2024)
Tackles For Loss	2.5	Kyle Kennard at South Carolina (Sept. 14, 2024)
Interceptions	1	Mason Cobb vs. USC (Sept. 1, 2024)
	1	Nick Emmanwori at South Carolina (Sept. 14, 2024)
	1	Jaden Voisin vs. South Alabama (Sept. 28, 2024)
	1	Lardarius Webb Jr. vs. South Alabama (Sept. 28, 2024)
	1	Trey Amos vs. Ole Miss (Oct. 12, 2024)
	1	Jamarious Brown vs. Ole Miss (Oct. 12, 2024)

DRIVE SUPERLATIVES Longest Drive Opponents No. of Plays 14 vs. UCLA (Sept. 21, 2024) results in a TD 13 vs. Nicholls (Sept. 7, 2024) results in a TD 13 vs. Nicholls (Sept. 7, 2024) results in a TD 13 vs. SC (Sept. 14, 2024) results in a FG By No. of Yards 99 vs. South Alabama (Sept. 28, 2024) results in a TD 87 vs. USC (Sept. 1, 2024) results in a TD By Time of Possession 7:09 vs. USC (Sept. 1, 2024) results in a Loss of Downs 7:59 vs. USC (Sept. 1, 2024) results in a TD **Shortest Drive** LSU **Opponents** 1 vs. USC (Sept. 1, 2024) results in a Interception 1 vs. USC (Sept. 1, 2024) results in End of Game By No. of Plays 1 vs. UCLA (Sept. 21, 2024) results in End of Half 1 vs. Nicholls (Sept. 7, 2024) results in Fumble 1 vs. Nicholls (Sept. 7, 2024) results in End of Game 1 vs. South Alabama (Sept. 28, 2024) results in a TD 1 vs. Ole Miss (Oct. 12, 2024) results in a Interception 1 vs. SC (Sept. 14, 2024) results in a TD 1 vs. Ole Miss (Oct. 12, 2024) results in a TD 1 vs. SC (Sept. 14, 2024) results in a TD

SCORING D	SCORING DRIVE BREAKDOWN											
Wassala sa	LSU		Oppo									
Yardage No. Drive	TD -	FG -	TD -	FG -								
Neg. Yards	-	-	-	1								
0-9	-	2	-	1								
10-19	-	-	1	-								
20-29	2	-	-	1								
30-39	-	2	-	1								
40-49	3	1	-	1								
50-59	1	2	1	4								
60-69	2	1	1	1								
70-79	13	-	10	-								
80-89	2	-	2	-								
90-99	3	-	-	-								
TOTALS	26	8	15	10								

-7 vs. USC (Sept. 1, 2024) results in Punt

0:00 vs. Ole Miss (Oct. 12, 2024) results in a TD

By No. of Yards

By Time of Possession

THREE AND OUTS									
THREE	LSU AND OUTS/DRIVES	Opponent THREE AND OUTS/DRIVES							
vs. USC	2/10	2/11							
vs. Nicholls	3/11	3/11							
at South Carolina	3/13	4/14							
vs. UCLA	0/10	1/9							
vs. South Alabama	1/11	3/11							
vs. Ole Miss	2/14	2/15							
at Arkansas									
at Texas A&M									
vs. Alabama									
at Florida									
vs. Vanderbilt									
vs. Oklahoma									
TOTALS	10/69	15/71							

1 vs. Ole Miss (Oct. 12, 2024) results in a Fumble 1 vs. Ole Miss (Oct. 12, 2024) results in End of Half

-16 vs. UCLA (Sept. 21, 2024) results in a Punt

0:00 vs. Ole Miss (Oct. 12, 2024) results in a FG

GAME OPENING DRIVES							
vs. USC	LSU PTS	1STS	YDS 74	Oppo PTS	nent 1STS	YDS 24	
	0	1		0	0		
vs. Nicholls		•	19		•	-19	
at South Carolina	0	0	9	7	4	75	
vs. UCLA	7	3	75	7	3	75	
vs. South Alabama	7	1	71	0	1	18	
vs. Ole Miss	0	0	7	0	0	0	
at Arkansas							
at Texas A&M							
vs. Alabama							
at Florida							
vs. Vanderbilt							
vs. Oklahoma							
TOTALS	14	9	255	14	9	173	

SECOND-HALF OPENING DRIVES									
	LSU			Oppo	nent				
	PTS	1STS	YDS	PTS	1STS	YDS			
vs. USC	0	0	9	0	0	7			
vs. Nicholls	7	5	72	7	1	75			
at South Carolina	0	3	74	0	0	5			
vs. UCLA	7	5	96	7	5	75			
vs. South Alabama	0	3	51	7	5	75			
vs. Ole Miss	0	1	54	0	3	18			
at Arkansas									
at Texas A&M									
vs. Alabama									
at Florida									
vs. Vanderbilt									
vs. Oklahoma									
TOTALS	14	17	356	21	14	255			

LSU	DRIVE CI	HARTS			
USC					
QTR 1	TIME 14:55	START LSU 23	PL-YDS 13-74	TOP 7:09	RESULT Downs
1	04:29	LSU 17	8-31	4:40	Punt
2	11:00	LSU 25	9-75	3:56	TD
2	04:21	LSU 25	8-47	3:13	FG
3	13:29	LSU 28	3-9	2:02	Punt
3	07:07	LSU 22	7-78	3:25	TD
3	01:07	LSU 23	5-23	2:42	Punt
4	08:38	LSU 36	3-8	1:41	Punt
4	05:44	LSU 25	9-61	3:57	FG
4	80:00	LSU 25	1-0	0:04	INT
NICH					
QTR	TIME	START	PL-YDS	TOP	RESULT
1	15:00	LSU 15	4-19	01:54	Punt
1	11:04	NSU 27	7-27	03:13	TD
1	00:23	LSU 27	8-73	03:06	TD
2	04:18	LSU 25	5-75	02:25	TD
2	00:56	LSU 46	5-32	00:56	FGA
3	13:47	LSU 28	11-72	04:44	TD
3	08:53	NSU 41	5-41	02:10	TD
3	05:05	NSU 45	7-45	03:56	TD
4 4	13:01	LSU 13	26	02:27	Punt
	07:21	LSU 20	3-7	01:31	Punt
4 SC	02:25	LSU 38	3-7	02:06	Punt
QTR	TIME	START	PL-YDS	TOP	RESULT
G i R 1	12:08	LSU 22	3-9	01:24	Punt
1	08:15	LSU 20	6-13	03:02	Punt
2	13:42	LSU 26	4-15	01:16	Punt
2	12:19	LSU 25	8-75	04:11	TD
2	06:00	USC 18	4-7	01:32	FG
2	04:15	LSU 25	6-75	02:55	TD
3	15:00	LSU 25	9-74	04:33	Downs
3	08:25	USC 45	5-45	01:38	TD
3	04:59	LSU 20	10-80	05:03	TD
4	13:45	LSU 14	4-10	01:48	Fumble
4	10:34	LSU 25	3-9	01:38	Punt
4	07:02	USC 12	31	01:04	INT
4	03:46	LSU 45	8-55	02:34	TD
UCLA					
QTR	TIME	START	PL-YDS	TOP	RESULT
1	15:00	LSU 25	6-75	02:41	TD
1	08:10	LSU 30	9-26	04:41	Downs
1	00:17	LSU 25	4-75	01:20	TD
2	12:11	LSU 40	6-17	02:00	Punt
2	06:46	UCL 38	7-33	03:01	FG
2	00:02	LSU 25	11	00:02	Half
3	12:44	LSU 04	14-96	06:33	TD
3	01:30	LSU 08	11-92	05:15	TD
4	09:25	UCL 45	8-31	03:37	FG
4	04:26	LSU 20	8-25	04:26	Half
USA					
QTR	TIME	START	PL-YDS	TOP	RESULT
1	14:50	LSU 29	1-71	00:14	TD
1	11:41	LSU 13	2-87	00:54	TD
	09:00	LSU 21	11-79	04:15	TD
			F 00	02:11	TD
2	14:06	LSU 40	5-60		
2 2	14:06 09:16	LSU 24	3-9	01:20	Punt
2 2 2	14:06 09:16 06:04	LSU 24 LSU 31	3-9 4-69	01:20 01:37	Punt TD
2 2 2 2	14:06 09:16	LSU 24 LSU 31 LSU 07	3-9 4-69 7-34	01:20 01:37 01:27	Punt TD INT
2 2 2 2 3	14:06 09:16 06:04 01:48 10:17	LSU 24 LSU 31 LSU 07 LSU 25	3-9 4-69 7-34 8-51	01:20 01:37 01:27 02:12	Punt TD INT INT
2 2 2 2 2 3 3	14:06 09:16 06:04 01:48 10:17 04:47	LSU 24 LSU 31 LSU 07 LSU 25 LSU 01	3-9 4-69 7-34 8-51 12-99	01:20 01:37 01:27 02:12 05:39	Punt TD INT INT TD
1 2 2 2 2 3 3 4 4	14:06 09:16 06:04 01:48 10:17	LSU 24 LSU 31 LSU 07 LSU 25	3-9 4-69 7-34 8-51	01:20 01:37 01:27 02:12	Punt TD INT INT

OPPO	DNENT D	RIVE CH	ARTS		
USC					
QTR	TIME	START	PL-YDS	TOP	RESULT
1	07:46	USC 3	5-24	3:17	Punt
2	14:49	USC 13	8-87	3:49	TD
2	06:56	LSU 43	5-38	2:35	FG
2	01:08	USC 25	9-63	1:08	FGA
3	15:00	USC 25	37	1:31	Punt
3	11:27	USC 23	9-59	4:14	FG
3	03:38	USC 20	3-3	2:31	Punt
4	13:25	USC 15	9-49	4:47	Downs
4	06:57	USC 36	3-64	1:13	TD
4	01:47	USC 25	8-75	1:39	TD
4	00:04	LSU 40	13	0:04	Half
NICH	00.01	200 10	1 0	0.01	T IGH
QTR	TIME	START	PL-YDS	TOP	RESULT
1	13:06	NSU 19	419	01:51	Safety
1	07:47	NSU 16	13-84	07:17	TD
2	12:17	NSU 25	13-75	07:59	TD
2	01:53	NSU 25	3-2	00:57	Punt
3	15:00	NSU 25	2-75	01:08	TD
3	09:03	NSU 25	1-16	00:10	Fumble
3	06:43	NSU 25	3-3	01:38	Punt
3	01:09	NSU 25	7-28	03:08	Punt
4	10:34	NSU 45	6-15	03:13	Punt
4	05:50	NSU 38	7-24	03:25	Downs
4	00:19	NSU 18	17	00:19	Half
SC					
QTR	TIME	START	PL-YDS	TOP	RESULT
1	15:00	USC 25	7-75	02:46	TD
<u>.</u> 1	10:44	USC 42	6-28	02:29	INT
1	05:13	USC 25	13-65	06:24	FG
2	12:26	LSU 10	1-10	00:24	TD
2		USC 25	46		Fumble
2	08:08			02:08	
2	04:28	USC 25	1-75	00:13	TD
2	01:20	USC 25	6-33	01:20	Downs
3	10:27	USC 01	3-5	02:02	Punt
3	06:47	USC 25	34	01:48	Punt
4	14:56	USC 25	3-75	01:05	TD
4	11:57	LSU 24	4-0	01:23	FG
4	08:56	USC 25	313	01:54	Fumble
4	05:58	USC 10	3-2	02:12	Punt
4	01:12	USC 25	7-44	01:12	FGA
UCLA					
QTR	TIME	START	PL-YDS	TOP	RESULT
1	12:19	UCL 25	8-75	04:09	TD
1	03:29	UCL 44	7-27	03:12	FG
2	13:57	UCL 25	316	01:46	Punt
	10:11	UCL 06	8-32	03:25	Fumble
2	03:45	UCL 25	11-75	03:43	TD
3	15:00	UCL 25	4-21	03.43	Punt
3	06:11				
3		UCL 25	8-35	04:41	Punt
	11:15	UCL 25	5-7	01:50	INT
4	05:48	UCL 25	5-1	01:22	Punt
USA					
QTR	TIME	START	PL-YDS	TOP	RESULT
1	14:36	USA 25	5-18	02:55	Punt
1	10:47	USA 25	3-5	01:47	Punt
1	04:45	USA 25	10-44	05:30	FG
2	11:55	USA 25	5-6	02:39	Punt
2	07:56	USA 22	3-6	01:52	Punt
2	04:27	USA 25	5-18	02:39	Punt
2 2	00:21	USA 38	4-7	00:21	Half
3	15:00	USA 25	9-75	04:43	TD
3	08:05	USA 32	7-67	03:18	Downs
4	14:08	USA 25	35	03.16	Punt
4			10-62		
7	10:17	USA 03	10-02	03:39	Downs

LSU	DRIVE CH	HARTS			
OM QTR 1	TIME 15:00	START LSU 25	PL-YDS 3-7	TOP 00:49	RESULT Punt
1	12:54	LSU 38	21	01:11	Punt
1	06:54	LSU 20	2-1	00:39	INT
1	04:45	LSU 05	6-35	02:18	Punt
2	14:55	LSU 25	10-34	05:08	Downs
2	08:39	LSU 25	6-75	03:06	TD
2	01:42	LSU 25	8-59	01:08	FG
2	00:26	OM 28	4-0	00:21	FG
3	10:38	LSU 18	7-54	03:21	FGA
3	04:41	LSU 25	10-51	03:31	FG
4	11:02	LSU 20	1-0	80:00	INT
4	10:04	LSU 15	6-11	03:43	Punt
4	03:14	LSU 25	13-75	02:47	TD
OT1	00:00	OM 25	1-25	00:00	TD

OPP	ONENT D	RIVE CH	ARTS		
OM QTR	TIME	START	PL-YDS	ТОР	RESULT
1	14:11	OM 24	3-0	01:17	Punt
1	11:43	OM 20	11-65	04:49	FGA
1	06:15	LSU 13	4-9	01:30	Downs
1	02:27	OM 17	6-51	02:32	FG
2	09:47	OM 41	4-59	01:08	TD
2	05:33	OM 25	11-75	03:51	TD
2	00:34	OM 25	1-3	80:00	Fumble
2	00:05	OM 25	11	00:05	Half
3	15:00	OM 25	12-18	04:22	Punt
3	07:17	OM 28	10-54	02:36	FG
3	01:10	OM 25	8-40	05:08	INT
4	10:54	OM 39	39	00:50	Punt
4	06:21	OM 27	7-54	03:07	FG
4	00:20	OM 30	4-11	00:20	Half
OT1	00:00	LSU 25	415	00:00	FG

at Texas A&M

	Forced	by LSU				Forced B	y Oppor	ent	
Opponent	Fum	Int	Tot	Pts Off	Margin	Fum	Int	Tot	Pts Off
vs. USC	2	0	2	0	-1	0	1	1	0
vs. Nicholls	1	0	0	7	1	0	0	0	0
at South Carolina	1	1	2	3	1	0	1	1	0
vs. UCLA	0	1	1	3	2	0	0	0	0
vs. South Alabama	0	0	0	0	0	0	2	2	0
vs. Ole Miss	0	1	1	0	-1	0	2	2	0
at Arkansas									
at Texas A&M									
vs. Alabama									
at Florida									
vs. Vanderbilt									
vs. Oklahoma									
TOTALS	4	3	6	13	2	0	6	6	0

LSU BIG PLAY	LSU BIG PLAYS									
Opponent	Rushing 10-19	20-29	30-39	40+	Passing 20-29	30-39	40-49	50+	Special Block	Teams Ret. TD
vs. USC	3	0	1	0	1	0	1	0	0	0
vs. Nicholls	2	0	0	0	1	2	Ü	0	Ü	Ü
at South Carolina	4	2	0	0	4	0	1	0	0	0
vs. UCLA	0	1	0	0	3	2	1	0	0	0
vs. South Alabama	4	1	0	1	4	2	0	1	0	0
vs. Ole Miss	2	0	0	0	5	0	1	0	0	0
at Arkansas										

vs. Alabama										
at Florida										
vs. Vanderbilt										
vs. Oklahoma										
TOTALS	15	4	1	1	18	6	4	1	0	0

OPPONENT BIG	PLAY	S								
	Rushing	9			Passing]			Special 1	Teams
Opponent	10-19	20-29	30-39	40+	20-29	30-39	40-49	50+	Block	Ret. TD
vs. USC	3	0	0	0	5	1	1	0	0	0
vs. Nicholls	1	0	0	1	0	0	0	0	0	0
at South Carolina	4	1	0	2	0	1	1	0	1	0
vs. UCLA	4	0	0	0	4	1	0	0	0	0
vs. South Alabama	2	1	0	0	2	1	0	0	0	0
vs. Ole Miss	6	0	0	1	2	1	1	0		
at Arkansas										
at Texas A&M										
vs. Alabama										
at Florida										
vs. Vanderbilt										
vs. Oklahoma										
TOTALS	20	2	0	4	13	5	3	0	1	0

THE LAST TIME...

Games against Ranked Teams

Beat a top 25 team

#9 Ole Miss, 29-26, in Baton Rouge (10/12/24)

Beat a top 10 team

#9 Ole Miss, 29-26, in Baton Rouge (10/12/24)

Beat a top 5 team

#3 Clemson, 42-25, in CFP National Championship (01/13/20)

Beat an FBS No. 1 team (AP or Coaches Poll) #1 Ohio State, 38-24 (01/07/08 - BCS Championship Game)

Beat an FBS No. 1 team (AP or Coaches Poll) at home #1 Florida, 28-21 (10/11/97)

Beat a ranked opponent at home

#9 Ole Miss, 29-26, in Baton Rouge (10/12/24)

Beat a ranked opponent on the road

#21 Missouri, 49-39, in Columbia (10/07/23)

Beat a ranked opponent at a neutral site

#3 Clemson, 42-25, in CFP National Championship (01/13/20)

Beat back-to-back ranked opponents

#7 Ole Miss, 45-20, in Baton Rouge (10/22/22) & #6 Alabama, 32-31, in Baton

Beat a ranked team in three straight games

12/07/19 - 01/13/20 #4 Georgia (SEC CG), #4 Oklahoma (Chick-fil-A Peach Bowl), #3 Clemson (CFP National Championship)

Beat a ranked team in four straight games 11/23/01 - 01/01/02 vs. #22 Arkansas, #24 Auburn, #2 Tennessee (SEC CG), #7 Illinois (Sugar Bowl)

Lost to a ranked opponent at home

#22 Auburn, 24-19 (10/02/21)

Lost to a ranked opponent on the road

at #8 Alabama, 42-28 (11/04/23)

Lost to a ranked opponent at a neutral site

#23 Southern California, 27-20 (09/01/24)

Lost to an unranked opponent at home

vs. Arkansas, 16-13 (11/13/21)

Lost to an unranked opponent on the road

at Texas A&M, 38-23 (11/26/22)

Special Situations

Won on the last play of the game

#9 Ole Miss, 29-26, in Baton Rouge (10/12/24); 25 yard pass to Kyren Lacy by Garrett Nussmeier in overtime

Lost on the last play of the game vs. Arkansas (16-13, 11/13/21); In overtime on a field goal Came back and won from 10 or more down in 4th quarter

vs. #14 Wisconsin, 28-24 (08/30/14); down 24-13 entering 4th quarter

Lost when leading by 10 or more in 4th quarter

#14 Clemson, 25-24 in Chick-fil-A Bowl (12/31/12); led 24-13 entering fourth

Lost when leading by 20 points or more

Tennessee, 30-27 OT (09/26/05); led 21-0 at halftime

Scored on the first play from scrimmage

Caden Durham (71-yard pass from QB Garrett Nussmeier) vs. South Alabama

A QB caught a pass on a designed play

Jayden Daniels (5-yards from WR Malik Nabers) vs Purdue (01/02/23)

A RB threw a TD pass on a designated play

Clyde Edwards-Helaire (11 yards to Tory Carter) at Texas A&M in fifth overtime

Had two RB rush for at least 100 yards each

Derrius Guice (127 yards) and Darrel Williams (106 yards) vs. Texas A&M

A player gained 100 yards receiving and 100 yards rushing

Darrel Williams (103 yards rushing, 105 yards receiving) vs. Ole Miss (10/21/17)

Had a player be responsible for six touchdowns

Joe Burrow (6) vs. #3 Clemson in CFP National Championship (01/13/20)

Returns/Special Teams/Defense

Returned a KO for a TD

Trey Palmer, 93 yards vs. South Carolina (10/24/20)

Returned a Punt for a TD

Trey Palmer, 54 yards vs. Northwestern State (09/14/19)

Returned an INT for a TD

Major Burns, 17 yards at Missouri (10/07/23)

Returned 2 INTs for TDs

Ronald Martin (45 yards) & Lavar Edwards (23 yards) vs. Idaho (09/15/12) **Returned 3 INTs for TDs**

3 vs. Arkansas State (C. Raymond, D. Walkup, C. Buckels) (10/12/91)

Recovered a fumble in endzone for a TD

William Clapp at Ole Miss (11/21/15)

Returned a fumble for a TD

Jay Ward, 23-yard fumble recovery and return vs. Auburn (10/01/22) Scored two defensive TDs in a game

2 vs. UL-Monroe (R. Brooks, INT; L. Edwards, FUM) (11/13/10)

Faked a field goal for a touchdown

Trent Domingue (kicker), 16-yard run (10/17/15 vs. Florida)

Faked a punt for a first down

Avery Atkins, 26-yd pass to Jack Mashburn in 1st quarter (11/6/21)

Faked a field goal for a first down

Josh Jasper, 5-yard run in 4th quarter (10/09/10 at Florida)

A player kicked the PAT after scoring the TD

Trent Domingue vs. Florida (10/17/15)

Blocked a FG

Jay Ward, 52-yard Anders Carlson attempt in third quarter against Auburn (10/2/21)

Returned a blocked FG for a TD

Patrick Peterson, 53 yards on the block of Ole Miss' 47-yard FG attempt (11/21/09)

Blocked a PAT (kick)

Neil Farrell Jr., kick attempt by Jace Christmann (10/16/21 vs. No. 20 Florida)

Returned a PAT for a Defensive Extra Point

Mark Roman, kick attempt by Seth Hanson (10/17/98 vs. Kentucky)

Blocked a punt

Micah Baskerville at Vanderbilt (09/21/19)

Blocked a punt for a safety

Micha Baskerville, on an Robens Beuplan punt (09/10/22 vs. Southern)

Returned a blocked punt for TD

Micah Baskerville, 23 yards, off Micah Baskerville's block at Vanderbilt (09/21/19)

Recovered an onside kick

vs. Auburn (10/26/19); recovered by Derrick Dillon with 2:32 left in Fourth quar-

Recovered an onside kick to start the game

vs. Auburn (12/01/01)

Recorded a Safety (Team)

vs. Nicholls State (09/07/24); snap sailed over the quarterbacks head and he kicked it out the back of the endzone

Recorded a Safety (Individual tackle)

Neil Farrell Jr. vs. Texas A&M (11/30/19)

Recorded six interceptions (Team)

6 at Mississippi State (08/30/07) Had a player record two interceptions

2 by Andre Sam vs. Army (10/21/23) Had a player record three interceptions

3 by Craig Steltz at Mississippi State (08/30/07) Had a player record 15 tackles

20 by Damone Clark at Ole Miss (10/23/21)

Had six sacks as a team 8 vs. Louisville (12/31/16-Buffalo Wild Wings Citrus Bowl)

Opened scoring with a safety vs. Nicholls State (09/07/24); snap sailed over the quarterbacks head and

he kicked it out the back of the endzone

Opponent Returns/Special Teams

Returned a KO for a TD

Jerrion Ealy of Ole Miss, 100 yards in 2nd Quarter (12/19/20 in Baton Rouge)

Returned a Punt for a TD

Antonio Callaway of Florida, 72 yards in 3rd Quarter (10/17/15 in Baton Rouge) Returned an INT for a TD Devonni Reed of Central Michigan, 20 yards in 3rd Quarter (09/18/21 in Baton

Rouge)

Returned 3 INTs for TDs Ken Alvis, Fred Smith, and Brian Robinson of Auburn on Jamie Howard (09/17/94 at Auburn)

Recovered a fumble in endzone for a TD

Chris Shelling of Auburn recovered fumble by Jermaine Sharp in 2nd Quarter (09/17/94 at Auburn)

Christian Tutt of Auburn, 20 yards on TJ Finley fumble in 2nd Quarter (10/13/20

at Auburn) Blocked a FG Nazir Stackhouse of Georgia on kick by Damian Ramos in 1st Quarter (12/02/22

in Atlanta)

Blocked a punt Jordan Pouncey of Florida on a punt by Avery Atkins in 1st guarter (10/16/21) in

Baton Rouge) **Blocked two punts**

Justin Hamilton and Jason Lallis of Virginia Tech on punts by Donnie Jones (09/01/02 at Virginia Tech)

Blocked a punt for a safety

Returned a fumble for a TD

Justin Hamilton of Virginia Tech on punt by Donnie Jones (09/01/02 at Virginia Tech)

Recorded a Safety (Team)

Parris Bennett of Syracuse on rush by Darrel Williams in 3rd Quarter (09/23/17 in Baton Rouge)

Blocked a PAT (kick)

Johnathon Calvin of Mississippi State on PAT attempt by Colby Delahousse in 2nd Quarter (09/17/16 in Baton Rouge)

Returned a PAT for a Defensive Extra Point

Eric Kelly of Kentucky off a bad snap in the 2nd Quarter (10/17/98 in Baton Rouge)

Faked a field goal for a TD

Damon Duval of Auburn 1 yard run in 1st Quarter (09/18/99 in Baton Rouge)

Recovered an onside kick

Dez Harris of Mississippi State in 4th Quarter (09/17/16 in Baton Rouge)

THE LAST TIME...

Scored 30 or more points

All Games: 42 vs South Alabama (09/28/24) SEC Games: 36 vs. South Carolina (09/15/24) Scored 40 or more points

All Games: 42 vs South Alabama (09/28/24) SEC Games: 42 vs. Texas A&M (11/25/23)

Scored 50 or more points

All Games: 56 vs Georgia State (11/18/23) SEC Games: 52 vs. Florida (11/12/23)

Scored 60 or more points

All Games: 62 vs Army (10/21/23) SEC Games: 72 at Texas A&M, 7 OTs (11/24/18)

Scored 70 or more points

All Games: 72 vs Grambling State (09/09/23) SEC Games: 72 at Texas A&M, 7 OTs (11/24/18)

Total Offense

Had more than 400 total yards

All Games: 667 vs. South Alabama (09/28/24) SEC Games: 421 vs. Ole Miss (19/12/24)

Had more than 450 total yards

All Games: 667 vs. South Alabama (09/28/24) SEC Games: 701 vs. Florida (11/12/23)

Had more than 500 total yards

All Games: 667 vs. South Alabama (09/28/24) SEC Games: 701 vs. Florida (11/12/23)

Had more than 550 total yards

All Games: 667 vs. South Alabama (09/28/24) SEC Games: 701 vs. Florida (11/12/23)

Had more than 600 total yards

All Games: 667 vs. South Alabama (09/28/24) SEC Games: 701 vs. Florida (11/12/23)

Had More than 625 total yards

All Games: 667 vs. South Alabama (09/28/24) SEC Games: 701 vs. Florida (11/12/23)

Had more than 650 total yards

All Games: 667 vs. South Alabama (09/28/24) SEC Games: 701 vs. Florida (11/12/23)

Had more than 700 total yards

All Games: 714 at Ole Miss (11/16/19) SEC Games: 701 vs. Florida (11/12/23)

Rushing Offense

Rushed for 150 or more yards

All Games: 169 vs Georgia State (11/18/23) SEC Games: 154 vs. Texas A&M (11/25/23)

Rushed for 200 or more yards

All Games: 237 vs. South Alabama (09/28/24) SEC Games: 329 vs. Florida (11/12/23)

Rushed for 250 or more yards

All Games: 302 vs. Grambling State (09/09/23) SEC Games: 329 vs. Florida (11/12/23)

Rushed for 300 or more yards

All Games: 302 vs. Grambling State (09/09/23) SEC Games: 329 vs. Florida (11/12/23)

Rushed for 350 or more yards

All Games: 393 vs Ole Miss (10/21/17)

SEC Games: 393 vs Ole Miss (10/21/17) Rushed for 400 or more yards

All Games: 418 vs. Missouri (10/01/16) SEC Games: 418 vs. Missouri (10/01/16)

Rushed for 425 or more yards

All Games: 433 vs. Houston (09/07/96) SEC Games: 426 vs. Ole Miss (10/30/76)

Rushed for 500 or more yards

All Games: 503 vs. Oregon (10/22/77)

SEC Games: Never

Passing Offense

Passed for 250 or more yards

All Games: 430 vs. South Alabama (09/28/24) SEC Games: 337 vs. Ole Miss (19/12/24)

Passed for 300 or more yards

All Games: 430 vs. South Alabama (09/28/24) SEC Games: 337 vs. Ole Miss (19/12/24)

Passed for 350 or more yards

All Games: 430 vs. South Alabama (09/28/24) SEC Games: 372 vs. Florida (11/12/23)

Passed for 400 or more yards

All Games: 430 vs. South Alabama (09/28/24) SEC Games: 414 at Ole Miss (09/30/23)

Passed for 450 or more yards

All Games: 463 vs. Clemson (01/13/20) SEC Games: 502 vs. Georgia (12/03/22)

Passed for 500 or more yards

All Games: 532 vs. Oklahoma, (12/28/19) SEC Games: 502 vs. Georgia (12/03/22)

Scoring Defense

Allowed 0 points

All Games: 10 vs. South Alabama (09/28/24) SEC Games: 0 at Mississippi State (08/30/07)

Allowed 3 or fewer points....

All Games: 10 vs. South Alabama (09/28/24) SEC Games: 3 vs. Mississippi State (10/20/18)

Allowed 7 or fewer points....

All Games: 10 vs. South Alabama (09/28/24) SEC Games: 7 at Vanderbilt (10/03/20)

Allowed 10 or fewer points..

All Games: 10 vs. South Alabama (09/28/24) SEC Games: 7 at Vanderbilt (10/03/20)

Allowed 14 or fewer points

All Games: 14 vs Georgia State (11/18/23) SEC Games: 14 at Mississippi State (09/16/23)

Total Defense

Allowed fewer than 75 total yards

All Games: 70 vs. Louisiana-Lafayette (10/05/02) SEC Games: 69 at Kentucky (10/15/66)

Allowed fewer than 100 total yards

All Games: 88 vs. New Mexico (09/24/22) SEC Games: 90 vs. Auburn (10/13/73)

Allowed fewer than 125 total yards

All Games: 88 vs. New Mexico (09/24/22) SEC Games: 114 vs. Kentucky (10/19/85)

Allowed fewer than 150 total yards

All Games: 88 vs. New Mexico (09/24/22) SEC Games: 135 vs. Vanderbilt (09/11/10)

Allowed fewer than 175 total yards

All Games: 88 vs. New Mexico (09/24/22) SEC Games: 169 vs. Texas A&M, (11/30/19)

Allowed fewer than 200 total yards

All Games: 193 vs Army (10/21/23)

SEC Games: 169 vs. Texas A&M, (11/30/19)

Allowed fewer than 225 total yards

All Games: 193 vs Army (10/21/23) SEC Games: 201 at Mississippi State (09/16/23)

Allowed fewer than 250 total yards

All Games: 193 vs Army (10/21/23)

SEC Games: 201 at Mississippi State (09/16/23)

Allowed fewer than 275 total yards

All Games: 193 vs Army (10/21/23)

SEC Games: 201 at Mississippi State (09/16/23)

Allowed fewer than 300 total yards

All Games: 295 vs. UCLA (09/22/24) SEC Games: 293 vs Auburn (10/14/23)

Rushing Defense

Allowed fewer than 0 yards

All Games: -5 vs. BYU (09/02/17)

SEC Games: 0 at South Carolina (10/18/03)

Allowed fewer than 10 yards

All Games: 6 at Alabama (11/6/21) SEC Games: 6 at Alabama (11/6/21)

Allowed fewer than 20 yards

All Games: 14 at UCLA (09/22/24)

SEC Games: 6 at Alabama (11/6/21)

Allowed fewer than 30 yards

All Games: 14 at UCLA (09/22/24) SEC Games: 6 at Alabama (11/6/21)

Allowed fewer than 40 yards

All Games: 14 at UCLA (09/22/24)

SEC Games: 6 at Alabama (11/6/21) Allowed fewer than 50 yards

All Games: 14 at UCLA (09/22/24)

SEC Games: 6 at Alabama (11/6/21) Allowed fewer than 60 yards

All Games: 14 at UCLA (09/22/24)

SEC Games: 54 vs. Texas A&M (11/27/21)

Allowed fewer than 70 yards

All Games: 14 at UCLA (09/22/24) SEC Games: 54 vs. Texas A&M (11/27/21)

Allowed fewer than 80 yards

All Games: 14 at UCLA (09/22/24)

SEC Games: 75 vs. Mississippi State (09/17/22)

Allowed fewer than 90 yards

All Games: 14 at UCLA (09/22/24)

SEC Games: 75 vs. Mississippi State (09/17/22)

Allowed fewer than 100 yards

All Games: 14 at UCLA (09/22/24)

SEC Games: 96 vs. Texas A&M (11/25/23)

Passing Defense

Allowed 0 passing yards

All Games: 0 vs. Alabama (11/06/71) SEC Games: 0 vs. Alabama (11/06/71)

Allowed 25 or fewer passing yards

All Games: 24 vs. Georgia Southern (08/31/19) SEC Games: 23 vs. Arkansas (11/27/93)

Allowed 50 or fewer passing yards

All Games: 42 vs Army (10/21/23)

SEC Games: 47 at Ole Miss (11/19/11)

Allowed 75 or fewer passing yards All Games: 42 vs Army (10/21/23)

SEC Games: 59 vs. Mississippi State (10/20/18)

Allowed 100 or fewer passing yards

All Games: 42 vs Army (10/21/23)

SEC Games: 97 vs. Texas A&M, (11/30/19)

Allowed 125 or fewer passing yards

All Games: 42 vs Army (10/21/23) SEC Games: 107 at Mississippi State (09/16/23)

Allowed 150 or fewer passing yards

All Games: 145 vs. Nicholls (09/07/24)

SEC Games: 107 at Mississippi State (09/16/23) Allowed 175 or fewer passing yards

All Games: 155 vs. South Carolina (09/15/24)

SEC Games: 155 vs. South Carolina (09/15/24)

Allowed 200 or fewer passing yards All Games: 155 vs. South Carolina (09/15/24) SEC Games: 155 vs. South Carolina (09/15/24)

THE LAST TIME...

Individual Rushing

Had a player rush for 100 or more yards

All Games: 128 by Caden Durham vs. South Alabama (09/28/24) SEC Games: 120 by Jayden Daniels vs. Texas A&M (11/25/23)

Had a player rush for 150 or more yards

All Games: 287 by Tyrion Davis-Price vs. Florida (10/16/21) SEC Games: 234 by Jayden Daniels vs. Florida (11/12/23)

Had a player rush for 200 or more yards

All Games: 287 by Tyrion Davis-Price vs. Florida (10/16/21) SEC Games: 234 by Jayden Daniels vs. Florida (11/12/23)

Had a player rush for 225 or more yards

All Games: 287 by Tyrion Davis-Price vs. Florida (10/16/21) SEC Games: 234 by Jayden Daniels vs. Florida (11/12/23)

Had a player rush for 2 or more TDs

All Games: 2 by Garrett Nussmeie vs. South Alabama (09/28/24) SEC Games: 2 by Caden Durham vs. South Carolina (09/15/24)

Had a player rush for 3 or more TDs

All Games: 3 by Noah Cain vs. UAB (11/19/22)

SEC Games: 3 by John Emery Jr. vs. Texas A&M (11/26/22)

Had a player rush for 4 or more TDs

All Games: 4 by Derrius Guice at Texas A&M (11/24/16) SEC Games: 4 by Derrius Guice at Texas A&M (11/24/16)

Had a player rush for 5 or more TDs

All Games: 5 by Kevin Faulk at Kentucky (11/01/97) SEC Games: 5 by Kevin Faulk at Kentucky (11/01/97)

Individual Passing

Had a player pass for 200 or more yards

All Games: 409 by Garrett Nussmeier vs. South Alabama (09/28/24) SEC Games: 337 by Garrett Nussmeier vs. Ole Miss (10/12/24)

Had a player pass for 250 or more yards

All Games: 409 by Garrett Nussmeier vs. South Alabama (09/28/24) SEC Games: 337 by Garrett Nussmeier vs. Ole Miss (10/12/24)

Had a player pass for 300 or more yards.

All Games: 409 by Garrett Nussmeier vs. South Alabama (09/28/24) SEC Games: 337 by Garrett Nussmeier vs. Ole Miss (10/12/24)

Had a player pass for 350 or more yards

All Games: 409 by Garrett Nussmeier vs. South Alabama (09/28/24) SEC Games: 372 by Jayden Daniels vs. Florida (11/12/23)

Had a player pass for 400 or more yards

All Games: 409 by Garrett Nussmeier vs. South Alabama (09/28/24) SEC Games: 414 by Jayden Daniels at Ole Miss (09/30/23)

Had a player pass for 450 or more yards

All Games: 463 by Joe Burrow vs. Clemson (01/13/20) SEC Games: 489 by Joe Burrow at Ole Miss (11/16/19)

Had a player pass for 500 or more yards

All Games: 528 by Rohan Davey at Alabama (11/03/01) SEC Games: 528 by Rohan Davey at Alabama (11/03/01)

Had a player pass for 2 or more TDs

All Games: 2 by Garrett Nussmeier vs. South Alabama (09/28/24) SEC Games: 3 by Garrett Nussmeier vs. Ole Miss (10/12/24)

Had a player pass for 3 or more TDs

All Games: 3 by Garrett Nussmeier vs. UCLA (09/22/24) SEC Games: 3 by Garrett Nussmeier vs. Ole Miss (10/12/24)

Had a player pass for 4 or more TDs

All Games: 6 by Garrett Nussmeier vs. Nicholls (09/07/24) SEC Games: 4 by Jayden Daniels vs. Texas A&M (11/25/23)

Had a player pass for 5 or more TDs

All Games: 6 by Garrett Nussmeier vs. Nicholls (09/07/24), 6 by Jayden Daniels vs Georgia State (11/18/23)

SEC Games: 5 by Max Johnson at Mississippi State (09/25/21)

Had a player complete 20 or more passes

All Games: 26 by Garrett Nussmeier vs. South Alabama (09/28/24) SEC Games: 22 by Garrett Nussmeier vs. Ole Miss (10/12/24)

Had a player complete 25 or more passes

All Games: 26 by Garrett Nussmeier vs. South Alabama (09/28/24) SEC Games: 27 by Jayden Daniels at Ole Miss (09/30/23)

Had a player complete 30 or more passes

All Games: 32 by Garrett Nussmeier vs. UCLA (09/22/24) SEC Games: 30 by Jayden Daniels at Mississippi State (09/16/21)

Had a player complete 35 or more passes

All Games: 35 by Rohan Davey at Alabama (11/03/01) SEC Games: 35 by Rohan Davey at Alabama (11/03/01)

Had a player complete 15 straight passes

All Games: 17 by Rohan Davey vs. Arkansas-6 (11/26/99), vs. Western Carolina-11 (09/02/00) and 17 by Matt Mauck vs. Arizona-11 (09/06/03), vs. Western Illinois-6 (09/13/03) and 17 by Joe Burrow at Ole Miss (11/16/19)

Had a player throw 30 or more passes

All Games: 39 by Garrett Nussmeier vs. South Alabama (09/28/24) SEC Games: 51 by Garrett Nussmeier vs. Ole Miss (10/12/24)

Had a player throw 35 or more passes

All Games: 39 by Garrett Nussmeier vs. South Alabama (09/28/24) SEC Games: 51 by Garrett Nussmeier vs. Ole Miss (10/12/24)

Had a player throw 40 or more passes

All Games: 44 by Garrett Nussmeier vs. UCLA (09/22/24) SEC Games: 51 by Garrett Nussmeier vs. Ole Miss (10/12/24)

Had a player throw 45 or more passes

All Games: 45 by Jayden Daniels vs. Tennessee (10/08/22) SEC Games: 51 by Garrett Nussmeier vs. Ole Miss (10/12/24)

Had a player throw 50 or more passes

All Games: 51 by Max Johnson vs. Ole Miss (12/19/20) SEC Games: 51 by Garrett Nussmeier vs. Ole Miss (10/12/24)

Individual Receiving

Had a player with 9 or more receptions in a game

All Games: 9 by Kyren Lacy vs. Nicholls (09/07/24) SEC Games: 9 by Malik Nabers vs. Texas A&M (11/25/23)

Had a player with 10 or more receptions in a game

All Games: 14 by Kayshon Boutte vs. Ole Miss (12/19/20) SEC Games: 17 by Malik Nabers vs. Alabama (11/04/23)

Had a player with 11 or more receptions in a game

All Games: 14 by Kayshon Boutte vs. Ole Miss (12/19/20) SEC Games: 17 by Malik Nabers vs. Alabama (11/04/23)

Had a player with 12 or more receptions in a game

All Games: 14 by Kayshon Boutte vs. Ole Miss (12/19/20) SEC Games: 17 by Malik Nabers vs. Alabama (11/04/23)

Had a player with 13 or more receptions in a game All Games: 14 by Kayshon Boutte vs. Ole Miss (12/19/20)

SEC Games: 17 by Malik Nabers vs. Alabama (11/04/23)

Had a player with 14 or more receptions in a game

All Games: 14 by Kayshon Boutte vs. Ole Miss (12/19/20) SEC Games: 17 by Malik Nabers vs. Alabama (11/04/23)

Had a player with 15 or more receptions in a game

All Games: 19 by Josh Reed at Alabama (11/03/01)

SEC Games: 17 by Malik Nabers vs. Alabama (11/04/23) **Had a player receive 100 or more yards**

All Games: 107 by Kyren Lacy vs. South Alabama (09/28/24)

SEC Games: 111 by Kyren Lacy vs. Ole Miss (10/12/24)

Had a player receive 150 or more yards

All Games: 163 by Malik Nabers vs. Purdue (01/02/23

SEC Games: 150 by Brian Thomas vs. Florida (11/12/23)

Had a player receive 200 or more yards

All Games: 235 by Terrace Marshall Jr. at Missouri (10/10/20) SEC Games: 239 by Malik Nabers at Mississippi State (09/16/23)

Had a player receive 250 or more yards

All Games: 293 by Josh Reed at Alabama (11/03/01) - school record SEC Games: 293 by Josh Reed at Alabama (11/03/01) - school record

Had a player receive for 2 or more TDs

All Games: 3 by Kyren Lacy vs. Nicholls (09/07/24)

SEC Games: 2 by Malik Nabers vs. Texas A&M (11/25/23)

Had a player receive for 3 or more TDs

All Games: 3 by Kyren Lacy vs. Nicholls (09/07/24) SEC Games: 3 by Brian Thomas at Ole Miss (09/30/23)

Had a player receive for 4 or more TDs

All Games: 4 by Justin Jefferson vs Oklahoma (12/28/19) SEC Games: 4 by Ja'Marr Chase at Vanderbilt (09/21/19)

Had a player receive for 5 or more TDs

All Games: 5 by Carlos Carson vs. Rice (09/24/77)

SEC Games: Never

No. 23 USC No. 13 LSU				27 O	Alleg	ember jiant St /egas, l)69)	adium		
RUSHING John Emery Jr. Josh Williams Kaleb Jackson Zavion Thomas	Att. 10 9 5 1	Gain 67 34 14 5	Lost 6 1 0 0	Net 61 33 14 5	TD 0 0 0 0	Long 39 12 4 5	Avg. 6.1 3.7 2.8 5.0		
PASSING Garrett Nussmeier	Att. 39	Com ₁	p int 1	Yds 308	TD 2	Long 41	Sack 0	s	
RECEIVING Kyren Lacy Aaron Anderson Mason Taylor Zavion Thomas CJ Daniels Ka'Morreun Pimpton John Emery Jr. Kaleb Jackson Kyle Parker Josh Williams	No. 7 5 7 2 3 1 1 2 1 1	Yds. 94 64 62 23 19 14 10 13 6 3	1 1 0 0 0 0 0 0 0 0 0 0 0 0 0 0 0 0 0 0	Long 26 41 15 12 12 14 10 9 6 3					
PUNTING Blake Ochsendorf Peyton Todd	No. 1 3	Yds. 39 114	Avg. 39 38	Long 39 40	120 1	TB 0 0			
FIELD GOALS Damian Ramos Damian Ramos	Att. 1	Made 45 31	Long						
KICKOFFS Damian Ramos Aeron Burrell	No. 1 4	Yard 38 264	sAvg. 1 4	TB 0 3	OB 0 0				
ALL RETURNS Zavion Thomas Josh Williams	Punt No. 2 0	Yds. 16 0	Lg. 15 0	Kicko No. 1	offs Yds. 16 14	Lg. 16 14	Interest No. 0	Yds. 0	
USC RUSHING Woody Marks Quinten Joyner Miller Moss	Att. 16 4 2	Gain 81 12 0	Lost 13 0 8	Net 68 12 -8	TD 2 0 0	Long 17 5 0	Avg. 4.3 3.0 -4.0		
PASSING Miller Moss	Att. 36	Com ₁ 27	olnt.	Yds. 378	TD 1	Long 41	Sack 2	s	
RECEIVING Kyron Hudson Lacke McRee Zachariah Branch Ja'Kobi Lane Duce Robinson Kyle Ford Makai Lemon Woody Marks Kade Eldridge Quinten Joyner	No. 5 5 4 3 2 2 1 3 1 1	Yds. 83 56 56 50 49 45 22 7 6 4	TD 0 0 0 1 0 0 0 0 0 0 0 0 0 0 0	Long 24 19 19 28 38 41 5 6 4					
PUNTING Eddie Czaplicki	No. 3	Yds. 166	Avg. 55.3	Long 57	I20 1	TB 0			
FIELD GOALS Michael Lantz Michael Lantz Michael Lantz	Att. 1 1	Made 22 29 35	e Long						
KICKOFFS Michael Lantz	No. 6	Yds. 375	Avg.	TB 4	OB 0				
Punts ALL RETURNS Marion Cobb Zachariah Branch Makai Lemon	No. 0 1 0	Kicke Yds. 0 0		No. 0 1 1	Interv Yds. 0 46 8	ceptior Lg. 0 46 8	No. 1 0	Yds. 0 0	Lg. 0 0 0

Late Touchdown Lifts No. 23 USC Past No. 13 LSU, 27-20

USC tailback Woody Marks scored on a 13-yard touchdown run with eight seconds remaining in the game to lift the 23rd-ranked Trojans to a 27-20 win over No. 13 LSU in the season opener for both teams. Marks' TD capped an eight-play, 75-yard march that began with 1:47 left on the clock and broke a 20-20 tie. LSU grabbed a 17-13 lead at the 3:42 mark of the third quarter when Tigers quarterback Garrett Nussmeier connected with wide receiver Aaron Anderson on a 13-yard TD pass. USC regained the lead with 5:44 left in the contest when quarterback Miller Moss hit wide receiver Ja'Kobi Lane with a 28-yard scoring strike. The Tigers responded by moving 61 yards in nine plays, tying the game with a 31-yard field goal by Damian Ramos at the 1:47 mark prior to USC's game-winning drive. Nussmeier completed 30-of-39 passes for 308 yards and two touchdowns, as the Tigers accumulated 421 yards of total offense. Running back John Emery Jr. contributed 10 carries for 94 yards, including a 39-yard barst. Wide receiver Kyren Lacy posted seven catches for 94 yards, including a 19-yard pass from Nussmeier in the second quarter. Tight end Mason Taylor contributed seven catches for 62 yards for the Tigers. LSU linebacker Harold Perkins Jr. recorded a team-high nine tackles, while linebacker Whit Weeks added six tackles, including 1.5 stops for losses. Defensive end Sai'vion Jones recorded two sacks from his edge rush position. Moss finished with 378 yards passing for the Trojans, completing 27-of-36 attempts with one TD.

Scoring USC LSU	l		1 0 0	2 10 10	3 3 7	4 14 3	F 27 20
USC	2Q	11:00	Marks 2	yd TD RUS	SH (Lantz kid	ci)	
LSU	2Q	7:04	Lacy 19	yd TD PAS	S from Nus	smeier (Ramos kick	:)
USC	2Q	4:21	Lantz 22	2 yd FG			
LSU	2Q	1:08	Ramos 4	45 yd FG			
USC	3Q	7:13	Lantz 35	yd FG			
LSU	3Q	3:42	Anderso	on 13 yd TD	PASS from	Nussmeier (Ramos	s kick)
USC	4Q	5:44	Lane 28	yd TD PAS	SS from Mos	ss (Lantz kick)	
LSU	4Q	1:47	Ramos 3	31 yd FG			
USC	4Q	0:08	Marks 13	3 yd TD RU	SH (Lantz ki	ick)	

Team Stats	USC	LSU
FIRST DOWNS	24	21
Rushing	5	4
Passing	16	17
Penalty	3	0
NET YARDS RUSHING	69	113
Rushing Attempts	23	25
Average Per Rush	3.0	4.5
Rushing Touchdowns	2	0
Yards Gained Rushing	93	120
Yards Lost Rushing	24	7
NET YARDS PASSING	378	308
Completions-Attempts-Int	27-37-0	30-39-1
Avg. Per Attempt	10.2	7.9
Avg. Per Completion	14.0	10.3
Passing Touchdowns	1	2
TOTAL OFFENSE YARDS	447	421
Total offense plays	60	64
Avg. Gain Per Play	7.4	6.6
Fumbles: Number-Lost	2-0	0-0
Penalties: Number-Yards	6-50	10-99
PUNTS-YARDS	3-166	4-153
Avg. Yard Per Punt	55.3	38.2
Net Yards Per Punt	50.0	38.2
Inside 20	1	2
50+ Yards	3	0
Touchbacks	0	0
Fair Catch	0	3
KICKOFF-YARDS	6-375	5-302
Avg. Yard Per Kickoff	62.5	60.4
Net Yards Per Kickoff	40.8	34.6
Touchbacks	4	3
Punt Returns: Number-Yds-TD	1-0-0	2-16-0
Avg. Punt Return	0	8.0
Kick Returns: Number-Yds-TD	2-54-0	2-30-0
Avg. Per Return	27.0	15.0
Interception: Number-Yds-TD	1-0-0	0-0-0
Fumble Returns: Number-Yds-TD	0-0	0-0
Miscellaneous Yards	0	0
Possession Time	27:00	33:00
1st Quarter	3:17	11:43
2nd Quarter	7:40	7:20
3rd Quarter	8:20	6:40
4th Quarter	7:43	7:17
Third Down Conversions	3-9	5-13
Fourth Down Conversions	0-1	1-2
Red-Zone: Scores-Chances	4-5	3-4
Touchdowns	2	2
Field Goals	2-3	1-1
Sacks By: Number-Yds	3.0-7	7.0-22
PAT Kicks	3-3	2-2
2Pts Conversions	0-0	0-0
Field Goals	2-3	2-2
Points off Turnover	0	0

Nicholls No. 18 LSU			_	21 4	Tige	r Stadiı n Roug	
RUSHING Kaleb Jackson Josh Williams Garrett Nussmeier Caden Durham Rickie Collins	Att. 8 4 2 5 2	Gain 28 19 13 9	Lost 0 0 0 5	Net 28 19 13 4 4	TD 0 0 0 0 0	Long 9 12 12 4 3	Avg. 3.5 4.8 6.5 0.8 2.0
PASSING Garrett Nussmeier Rickie Collins	Att. 37	Com 27 1	o 0 0	Yds 302 12	TD 6 0	Long 34 12	Sacks 0 0
RECEIVING Kyren Lacy Aaron Anderson Zavion Thoms CJ Daniels Mason Taylor Ju'Juan Johnson Javen Nicholas Tre'Dez Green Shelton Sampson Jr.	No. 5 5 5 4 4 3 1 1 0	Yds. 65 63 50 71 40 16 8 1 0	3 0 1 0 0 1 0 1 0 0 1 0 0	Long 32 26 17 34 17 8 8 1 0			
PUNTING Peyton Todd Blake Ochsendorf	No. 3 1	Yds. 130 37	Avg. 43.3 37.0		I20 1 1	TB 0 0	
FIELD GOALS Damian Ramos	Att. 1	Made 39	Long				
KICKOFFS Nathan Dibert	No. 6 Punt	373	sAvg. 62.2	TB 5 Kicko	OB O		Interceptions
ALL RETURNS Zavion Thomas	No.	Yds.	Lg. 6	No. 4	Yds. 114	Lg. 51	No. Yds. Lg.
Nicholls RUSHING Collin Guggenheim Marquese Albert Corey Warren Jr. Pat McQuaide Jayden Milton	Att. 25 4 4 2 1	Gain 147 13 11 7 0	Lost 2 0 0 0 0	Net 145 13 11 7 0	TD 2 0 0 0 0	Long 67 5 4 0	Avg. 5.8 3.2 2.8 3.5 0.0
PASSING Pat McQuaide Christian Arcenaux Collin Guggenheim Quincy Brown	Att. 16 4 1 1	Com ₁ 12 2 1 1	0 0 0 0	Yds. 113 19 -5 18	TD 0 0 0 1	Long 16 12 0 18	Sacks 0 0 0 0 0
RECEIVING Quincy Brown Jackson Dufrene Terry Matthews Lee Negrotto Marquese Albert Tank McMath Collin Guggenheim Dany'e Brooks Karaaz Johnson	No. 5 4 3 2 1 1 0 0 0 0	Yds. 48 41 36 20 5 -5 0 0	TD 0 0 0 0 0 0 0 0 0 0 0 0 0 0	Long 16 13 16 18 5 0 0 0			
PUNTING Kylan Dupre	No. 4	Yds. 139	Avg. 34.8	Long 40	120	TB 1	
FIELD GOALS	Att.	Made	Long				
KICKOFFS Gabe Showater Kylan Dupre	No. 4	Yds. 253 58	Avg. 63.2 58.0	1	OB 0 0		
ALL RETURNS Terry Matthews Marquese Albert	Punt No. 1	Yds. 0 0	Lg. 0 0	Kicko No. O 1	offs Yds. 0 12	Lg. 0 12	Interceptions No. Yds. Lg. Co. Co.

Football Pulls Away from Nicholls in Home Opener, 44-21

LSU quarterback Garrett Nussmeier fired six touchdown passes, and the Tigers scored 21 unanswered points in the third quarter to post a 44-21 victory over Nicholls in Death Valley, LSU improved to 1-1 on the season, while Nicholls dropped to 0-2 in the schools' first-ever meeting on the gridiron. The Tigers' home opener kicked off the 100-year anniversary season of iconic Tiger Stadium, which played host to its first game in 1924. Nussmeier completed 27-of-37 passes for 302 yards and six touchdowns, joining Joe Burrow and Jayden Daniels as the only LSU quarterbacks to throw for six TDs in a single game. Wide receiver Kyren Lacy caught three of Nussmeier's TD strikes and finished with five catches for 65 yards. LSU led, 23-14, at halftime, but the Colonels closed the gap to 23-21 at the 13:52 mark of the third quarter when running back Collin Guggenheim took a direct snap from center and raced 67 yards to the end zone. Nussmeier responded by driving the Tigers 72 yards in 11 plays, with the march culminating in a six-yard TD strike to Lacy. After LSU cornerback PJ Woodland forced and recovered a fumble on Nicholls' next possession, Nussmeier moved the Tigers 41 yards in five plays, capping the drive with a seven-yard scoring pass to Lacy. The Tigers' defense then forced a three-and-out, and Nussmeier again directed a touchdown drive, connecting with wide receiver Zavion Thomas on a four-yard scoring pass at the 1:09 mark of the third period to finish a seven-play, 45-yard march.

Scoring Nicholls LSU			1 7 9	2 7 14	3 7 21	4 0 0	F 21 44
LSU LSU NSU LSU NSU LSU NSU LSU NSU LSU LSU LSU LSU LSU	1Q 1Q 1Q 2Q 2Q 2Q 3Q 3Q 3Q 3Q	11:15 07:51 0:30 12:17 4:18 1:53 13:52 9:03 6:43 1:09	Guggenh Lacy 32 y Negrotto Johnson Guggenh Lacy 6 yo Lacy 7 yo	neim 2 yd yd pass fi 18 yd pa 4 yd pas neim 67 y d pass fro d pass fro	rush (Showa rom Nussmei ss from Brow s from Nussr d rush (Show om Nussmeie om Nussmeie	er (Ramos kick) n (Showalter kick) neier (Ramos kick)	

•	•	
Team Stats	NSU	LSU
FIRST DOWNS	16	24
Rushing	6	7
Passing	9	12
Penalty	1	5
NET YARDS RUSHING	150	68
Rushing Attempts	38	21
Average Per Rush	3.9	3.2
Rushing Touchdowns	2	0
Yards Gained Rushing	178	73
Yards Lost Rushing	28	5
NET YARDS PASSING	145	314
Completions-Attempts-Int	16-22-0	28-38-0
Avg. Per Attempt	6.6	8.3
Avg. Per Completion	9.1	11.2
Passing Touchdowns	1	6
TOTAL OFFENSE YARDS	295	382
Total offense plays	60	59
Avg. Gain Per Play	4.9	6.5
Fumbles: Number-Lost	1-1	0-0
Penalties: Number-Yards	8-80	7-41
PUNTS-YARDS	4-139	4-167
Avg. Yard Per Punt	34.8	41.8
Net Yards Per Punt	28.2	41.8
Inside 20	1	2
50+ Yards	0	0
Touchbacks	1	0
Fair Catch	2	2
KICKOFF-YARDS	5-311	7-434
Avg. Yard Per Kickoff	62.2	62.0
Net Yards Per Kickoff	34.4	39.1
Touchbacks	1	5
Punt Returns: Number-Yds-TD	1-0-0	1-6-0
Avg. Punt Return	0.0	6.0
Kick Returns: Number-Yds-TD	1-12-0	4-114-0
Avg. Per Return	12.0	28.5
Interception: Number-Yds-TD	0-0-0	0-0-0
Fumble Returns: Number-Yds-TD	0-0-0	0-0-0
Miscellaneous Yards	0	0
Possession Time	31:09	28:51
1st Quarter	9:12	5:48
2nd Quarter	8:56	6:04
3rd Quarter	4:05	10:55
4th Quarter	8:56	6:04
Third Down Conversions	6-13	4-9
Fourth Down Conversions	1-3	1-1
Red-Zone: Scores-Chances	2-2	5-5
Touchdowns	2	5
Field Goals	0	0
Sacks By: Number-Yds	0-0	0-0
PAT Kicks	3-3	6-6
2Pts Conversions	0-0	0-0
Field Goals	0-0	0-1
Points off Turnover	0	7

No. 16 LSU South Carolina			36 September 14, 2024 Williams-Brice Stadiu Columbia, SC (79,531)			ice Stadium	
RUSHING Caden Durham Kaleb Jackson Josh Williams Zavion Thomas Garrett Nussmeier	Att. 11 7 10 1 2	Gain 98 28 24 12 0	Lost 0 1 4 0 24	Net 98 27 20 12 -24	TD 2 0 1 0 0		Avg. 8.9 3.9 2.0 12.0 -12.0
PASSING Garrett Nussmeier	Att. 40	Com _l 24	plnt 1	Yds 285	TD 2	Long 46	Sacks 2
RECEIVING Mason Taylor Aaron Anderson Kyren Lacy CJ Daniels Josh Williams Caden Durham Zavion Thomas Kyle Parker Shelton Sampson Jr. Ka'Morreun Pimpton	No. 6 5 5 4 2 1 1 0 0 0 0	Yds. 58 96 63 53 15 1 -1 0 0 0	TD 1 0 1 0 0 0 0 0 0 0 0 0 0 0 0	Long 20 46 29 20 1 1 0 0 0			
PUNTING Peyton Todd Team	No. 3	Yds. 122 0	Avg. 40.7 0.0	Long 42	0 0	TB 0 0	
FIELD GOALS Damian Ramos	Att. 1	Made 28	Long				
KICKOFFS Aeron Burrell	No. 7 Punt	455	sAvg. 65.0		OB 0		Interceptions
ALL RETURNS Zavion Thomas Zy Alexander	No. 2	Yds. 4 0	Lg. 4 0	No. 3	Yds. 50	Lg. 24	No. Yds. Lg. 0 0 0 1 0 0
South Carolina	-						_
RUSHING Raheim Sanders	Att. 19	Gain 148	Lost 5	Net 143	TD 2	Long 66	Avg. 7.5
LaNorris Sellers	10	107	19	88	2	75	8.8
Robby Ashford Oscare Adaway III	11 1	35 1	24 0	11 1	0	15 1	1.0 1.0
PASSING	Att.	Com	olnt.	Yds.	TD	Long	Sacks
LaNorris Sellers Robby Ashford	16 4	9	1 0	113 42	0	39 31	2
Robby Asiliora	7	۷	O	72	O	01	5
RECEIVING	No.	Yds.	TD	Long			
Jared Brown Joshua Simon	3 3	48 40	0	39 17			
Nyck Harbor	2	18	0	17			
Vandrevius Jacobs	1	31	0	31			
Raheim Sanders Mazeio Bennett Jr.	1	11 7	0	11 7			
Michael Smith	0	0	0	0			
PUNTING Kai Kroeger	No. 3	Yds. 130	Avg. 43.3	Long 47	120 0	TB 0	
FIELD GOALS	Att.	Made	Long				
Alex Herrera Alex Herrera	1 1	28 42					
Alex Herrera Alex Herrera	1	49					
KICKOFFS Alex Herrera	No. 7	Yds. 433	Avg. 61.9	TB 3	OB O		
ALL RETURNS	Punt No.	s Yds.	Lg.	Kicko No.	ffs Yds.	Lg.	Interceptions No. Yds. Lg.
Juju McDowell	1	12	12	0	0	0	0 0 0
Maurice Brown	1	15	15	0	0	0	0 0 0
Buddy Mack III	0	16	16	0	0	0	0 0 0

0

43 16 0

0

0

0

Nick Emmanwori

Totals...

0 0 20 20

20

1

Football Erases 17-Point Deficit to Beat South Carolina, 36-33

LSU running back Josh Williams scored on a two-yard TD burst with 1:12 remaining in the game, lifting the 16th-ranked Tigers to a 36-33 win over South Carolina. LSU, which trailed 17-0 in the second quarter, matched its second-largest comeback in a road victory. LSU improved to 2-1 on the season, 1-0 in the SEC, while South Carolina dropped to 2-1 overall and 1-1 in conference play in the schools' first meeting in Columbia since 2008. LSU, which last lost to South Carolina in 1994, extended its winning streak over the Gamecocks to eight games. Trailing 33-29, the LSU defense forced a punt deep in South Carolina territory with 3:46 left in the contest. Quarterback Garrett Nussmeier then directed the Tigers on an eight-play, 55-yard march that culminated in Williams' go-ahead score. The Gamecocks moved to the LSU 31-yard line in the game's final minute, but placekicker Alex Herrera missed a 49-yard field goal attempt as time expired. Nussmeier completed 24-of-40 passes for 285 yards and two touchdowns, while true freshman running back Caden Durham enjoyed a fantastic SEC debut, rushing for 98 yards and two TDs on 11 carries. LSU wide receiver Aaron Anderson caught five passes for 96 yards, and Mason Taylor established the school career record for receptions by a tight end (91), as he had six catches for 58 yards and one touchdown. Defensive end Bradyn Swinson sparked the Tigers' defense with three sacks, and linebacker Whit Weeks recorded a team-high 11 tackles.

Scoring LSU South Carolina	1	1 2 3 4 F 0 16 6 14 36 7 17 0 9 33					
USC 1Q USC 2Q USC 2Q LSU 2Q LSU 2Q USC 2Q LSU 3Q LSU 4Q USC 4Q USC 4Q USC 4Q USC 4Q USC 4Q USC 4Q	12:14 13:49 12:19 8:08 4:28 4:15 1:20 6:47 14:56 13:51 10:34 1:12	Herrera Sanders Durham Ramos 2 Sellers 7 Lacy 12 Durham Taylor 2 Sanders Herrera	28 yd FG 5 10 yd rush 26 yd rush 28 yd FG 5 yd rush yd pass fro 9 yd rush yd pass fr 5 66 yd rus 42 yd FG	(pass from N om Nussme	ck) (k) (r) er (Jones pass fr Aussmeier failed) ier (Ramos kick) Ashford failed)		

FIRST DOWNS 26 18 Rushing 7 8 Passing 14 7 Penalty 5 3 NET YARDS RUSHING 132 243 Rushing Attempts 32 41 Average Per Rush 4.1 5.9 Rushing Touchdowns 3 4 Yards Lost Rushing 162 291 Yards Lost Rushing 30 48 NET YARDS PASSING 285 155 Completions-Attempts-Int 24-40-1 11-20-1 Avg. Per Attempt 7.1 7.8 Avg. Per Completion 11.9 14.1 Avg. Per Completion 11.9 14.1 Passing Touchdowns 2 0 TOTAL OFFENSE YARDS 417 398 Total offense plays 72 61 Avg. Gain Per Play 5.8 6.5 Fumbles: Number-Lost 1-1 4-2 Penalties: Number-Yards 9-75 13-123 PUNTS-YARDS <td< th=""><th>Team Stats</th><th>LSU</th><th>USC</th></td<>	Team Stats	LSU	USC
Passing	FIRST DOWNS	26	18
Penalty 5 3 NET YARDS RUSHING 132 243 Rushing Attempts 32 41 Average Per Rush 4.1 5.9 Rushing Touchdowns 3 4 Yards Gained Rushing 162 291 Yards Lost Rushing 30 48 NET YARDS PASSING 285 155 Completions-Attempts-Int 24-40-1 11-20-1 Avg. Per Attempt 7.1 7.8 Avg. Per Completion 11.9 14.1 Passing Touchdowns 2 0 TOTAL OFFENSE YARDS 417 398 Total offense plays 72 61 Avg. Gain Per Play 5.8 6.5 Fumbles: Number-Lost 1-1 4-2 Penalties: Number-Yards 9-75 13-123 PUNTS-YARDS 4-122 3-130 Avg. Yard Per Punt 30.5 43.3 Net Yards Per Punt 27.5 47 Inside 20 0 0 0 <tr< td=""><td>Rushing</td><td>7</td><td>8</td></tr<>	Rushing	7	8
NET YARDS RUSHING 132 243 Rushing Attempts 32 41 Average Per Rush 4.1 5.9 Rushing Touchdowns 3 4 Yards Gained Rushing 162 291 Yards Lost Rushing 30 48 NET YARDS PASSING 285 155 Completions-Attempts-Int 24-40-1 11-20-1 Avg. Per Attempt 7.1 7.8 Avg. Per Completion 11.9 14.1 Passing Touchdowns 2 0 TOTAL OFTENSE YARDS 417 398 Total offense plays 72 61 Avg. Gain Per Play 5.8 6.5 Fumbles: Number-Lost 1-1 4-2 Penalties: Number-Yards 9-75 13-123 PUNTS-YARDS 4-122 3-130 Avg. Yard Per Punt 30.5 43.3 Net Yards Per Punt 27.5 47 Inside 20 0 0 50+ Yards 0 0 Tou	Passing	14	7
Rushing Attempts 32 41 Average Per Rush 4.1 5.9 Rushing Touchdowns 3 4 Yards Gained Rushing 162 291 Yards Lost Rushing 30 48 NET YARDS PASSING 285 155 Completions-Attempts-Int 24-40-1 11-20-1 Avg. Per Attempt 7.1 7.8 Avg. Per Completion 11.9 14.1 Passing Touchdowns 2 0 TOTAL OFFENSE YARDS 417 398 Total offense plays 72 61 Avg. Gain Per Play 5.8 6.5 Fumbles: Number-Lost 1-1 4-2 Penalties: Number-Yards 9-75 13-123 PUNTS-YARDS 4-122 3-130 Avg. Yard Per Punt 30.5 43.3 Net Yards Per Punt 27.5 47 Inside 20 0 0 50+ Yards 0 0 70- Yards 0 0 70- Yards	Penalty	5	3
Average Per Rush Rushing Touchdowns 3 4 Yards Gained Rushing Yards Lost Rushing NET YARDS PASSING Completions-Attempts-Int Avg. Per Attempt Avg. Per Completion Passing Touchdowns 10 119 11-20-1 11-20-1 11-20-1 11-20-1 11-20-1 11-20-1 11-20-1 11-20-1 11-20-1 11-20-1 11-20-1 11-20-1 11-20-1 11-20-1 11-20-1 11-20-1 11-20-1 11-20-1 11-20-1 11-20-1 11-20-1 11-20-1 11-20-1 11-20-1 11-20-1 11-20-1 11-20-1 11-20-1 11-20-1 11-20-1 11-20-1 11-20-1 11-20-1 11-20-1 11-20-1 11-20-1 11-20-1 11-20-1 11-20-1 11-20-1 11-20-1 11-20-1 11-20-1 11-20-1 11-20-1 11-20-1 11-20-1 11-20-1 11-20-1 11-20-1 11-20-1 11-20-1 11-20-1 11-20-1 11-20-1 11-20-1 11-20-1 11-20-1 11-20-1 11-20-1 11-20-1 11-20-1 11-20-1 11-20-1 11-20-1 11-20-1 11-20-1 11-20-1 11-20-1 11-20-1 11-20-1 11-20-1 11-20-1 11-20-1 11-20-1 11-20-1 11-20-1 11-20-1 11-20-1 11-20-1 11-20-1 11-20-1 11-20-1 11-20-1 11-20-1 11-20-1 11-20-1 11-20-1 11-20-1 11-20-1 11-20-1 11-20-1 11-20-1 11-20-1 11-20-1 11-20-1 11-20-1 11-20-1 11-20-1 11-20-1 11-20-1 11-20-1 11-20-1 11-20-1 11-20-1 11-20-1 11-20-1 11-20-1 11-20-1 11-20-1 11-20-1 11-20-1 11-20-1 11-20-1 11-20-1 11-20-1 11-20-1 11-20-1 11-20-1 11-20-1 11-20-1 11-20-1 11-20-1 11-20-1 11-20-1 11-20-1 11-20-1 11-20-1 11-20-1 11-20-1 11-20-1 11-20-1 11-20-1 11-20-1 11-20-1 11-20-1 11-20-1 11-20-1 11-20-1 11-20-1 11-20-1 11-20-1 11-20-1 11-20-1 11-20-1 11-20-1 11-20-1 11-20-1 11-20-1 11-20-1 11-20-1 11-20-1 11-20-1 11-20-1 11-20-1 11-20-1 11-20-1 11-20-1 11-20-1 11-20-1 11-20-1 11-20-1 11-20-1 11-20-1 11-20-1 11-20-1 11-20-1 11-20-1 11-20-1 11-20-1 11-20-1 11-20-1 11-20-1 11-20-1 11-20-1 11-20-1 11-20-1 11-20-1 11-20-1 11-20-1 11-20-1 11-20-1 11-20-1 11-20-1 11-20-1 11-20-1 11-20-1 11-20-1 11-20-1 11-20-1 11-20-1 11-20-1 11-20-1 11-20-1 11-20-1 11-20-1 11-20-1 11-20-1 11-20-1 11-20-1 11-20-1 11-20-1 11-20-1 11-20-1 11-20-1 11-20-1 11-20-1 11-20-1 11-20-1 11-20-1 11-20-1 11-20-1 11-20-1 11-20-1 11-20-1 11-20-1 11-20-1 11-20-1 11-20-1 11-20-1 11-20-1 11-20-1 11-20-1 11-20-1 11-20-1 11-20-1 11-20-1 11-20-1 11-20-1 11-20-1 11-20-1 11-20-1 11-2	NET YARDS RUSHING	132	243
Rushing Touchdowns 3 4 Yards Gained Rushing 162 291 Yards Lost Rushing 30 48 NET YARDS PASSING 285 155 Completions-Attempts-Int 24-40-1 11-20-1 Avg. Per Completion 11.9 14.1 Passing Touchdowns 2 0 TOTAL OFFENSE YARDS 417 398 Total offense plays 72 61 Avg. Gain Per Play 5.8 6.5 Fumbles: Number-Lost 1-1 4-2 Penalties: Number-Yards 9-75 13-123 PUNTS-YARDS 4-122 3-130 Avg. Yard Per Punt 30.5 43.3 Net Yards Per Punt 27.5 47 Inside 20 0 0 Touchbacks 0 0 Fair Catch 1 1 KICKOFF-YARDS 7-455 7-433 Avg. Yard Per Kickoff 65.0 61.9 Net Yards Per Kickoff 66.0 61.9	Rushing Attempts	32	41
Yards Gained Rushing 162 291 Yards Lost Rushing 30 48 NET YARDS PASSING 285 155 Completions-Attempts-Int 24-40-1 11-20-1 Avg. Per Attempt 7.1 7.8 Avg. Per Completion 119 14.1 Passing Touchdowns 2 0 TOTAL OFFENSE YARDS 417 398 Total offense plays 72 61 Avg. Gain Per Play 5.8 6.5 Fumbles: Number-Lost 1-1 4-2 Penalties: Number-Lost 1-1 4-2 Penalties: Number-Lost 1-1 4-2 Penalties: Number-Lost 1-1 4-2 Penalties: Number-Vards 9-75 13-123 PUNTS-YARDS 4-122 3-130 Avg. Yard Per Punt 30.5 43.3 Net Yards Per Punt 27.5 47 Inside 20 0 0 50+ Yards 0 0 Touchbacks 7 7-455 7-433 <td>Average Per Rush</td> <td>4.1</td> <td>5.9</td>	Average Per Rush	4.1	5.9
Yards Lost Rushing 30 48 NET YARDS PASSING 285 155 Completions-Attempts-Int 24-40-1 11-20-1 Avg. Per Attempt 7.1 7.8 Avg. Per Completion 11.9 14.1 Passing Touchdowns 2 0 TOTAL OFFENSE YARDS 417 398 Total offense plays 72 61 Avg. Gain Per Play 5.8 6.5 Fumbles: Number-Lost 1-1 4-2 Penalties: Number-Lost 1-1 4-2 Penalties: Number-Yards 9-75 13-123 PUNTS-YARDS 4-122 3-130 Avg. Yard Per Punt 30.5 43.3 Net Yards Per Punt 27.5 47 Inside 20 0 0 50+ Yards 0 0 Touchbacks 0 0 Fair Catch 1 1 KICKOFF-YARDS 7-455 7-433 Avg. Yard Per Kickoff 65.0 61.9 Net Yards	Rushing Touchdowns	3	4
NET YARDS PASSING 285 155 Completions-Attempts-Int 24-40-1 11-20-1 Avg. Per Attempt 7.1 7.8 Avg. Per Completion 11.9 14.1 Passing Touchdowns 2 0 TOTAL OFFENSE YARDS 417 398 Total offense plays 72 61 Avg. Gain Per Play 5.8 6.5 Fumbles: Number-Lost 1-1 4-2 Penalties: Number-Lost 1-1 4-2 Penalties: Number-Yards 9-75 13-123 PUNTS-YARDS 4-122 3-130 Avy. Yard Per Punt 30.5 43.3 Net Yards Per Punt 27.5 47 Inside 20 0 0 50+ Yards 0 0 Touchbacks 0 0 Fair Catch 1 1 KICKOFF-YARDS 7-455 7-433 Avg. Yard Per Kickoff 65.0 61.9 Net Yards Per Kickoff 40 40.4 Touch	Yards Gained Rushing	162	291
Completions-Attempts-Int 24-40-1 11-20-1 Avg. Per Attempt 7.1 7.8 Avg. Per Completion 11.9 14.1 Passing Touchdowns 2 0 TOTAL OFFENSE YARDS 417 398 Total offense plays 72 61 Avg. Gain Per Play 5.8 6.5 Fumbles: Number-Lost 1-1 4-2 Penalties: Number-Yards 9-75 13-123 PUNTS-YARDS 4-122 3-130 Avg. Yard Per Punt 30.5 43.3 Net Yards Per Punt 27.5 47 Inside 20 0 0 0 50+ Yards 0 0 0 Touchbacks 0 0 0 Fair Catch 1 1 1 KICKOFF-YARDS 7-455 7-433 Avg. Yard Per Kickoff 65.0 61.9 Net Yards Per Kickoff 65.0 61.9 40.4 40.4 Touchbacks 7 3 7 3 <td>Yards Lost Rushing</td> <td>30</td> <td>48</td>	Yards Lost Rushing	30	48
Avg. Per Attempt 7.1 7.8 Avg. Per Completion 11.9 14.1 Passing Touchdowns 2 0 TOTAL OFFENSE YARDS 417 398 Total offense plays 72 61 Avg. Gain Per Play 5.8 6.5 Fumbles: Number-Lost 1-1 4-2 Penalties: Number-Yards 9-75 13-123 PUNTS-YARDS 4-122 3-130 Avg. Yard Per Punt 30.5 43.3 Net Yards Per Punt 27.5 47 Inside 20 0 0 50+ Yards 0 0 Touchbacks 0 0 Fair Catch 1 1 KICKOFF-YARDS 7-455 7-433 Avg. Yard Per Kickoff 65.0 61.9 Net Yards Per Kickoff 40 40.4 Touchbacks 7 3 Punt Returns: Number-Yds-TD 2-4-0 2-43-0 Avg. Pant Return 16.7 0.0 Kick Returns: Number-	NET YARDS PASSING	285	155
Avg. Per Completion 11.9 14.1 Passing Touchdowns 2 0 0 TOTAL OFFENSE YARDS 417 398 Total offense plays 72 61 Avg. Gain Per Play 5.8 6.5 Fumbles: Number-Lost 1-1 4-2 Penalties: Number-Lost 9-75 13-123 PUNTS-YARDS 4122 3-130 Avg. Yard Per Punt 30.5 43.3 Net Yards Per Punt 27.5 47 Inside 20 0 0 0 50+ Yards 0 0 0 0 0 0 0 0 0 0 0 0 0 0 0 0 0 0 0	Completions-Attempts-Int	24-40-1	
Passing Touchdowns 2 0 TOTAL OFFENSE YARDS 417 398 Total offense plays 72 61 Avg. Gain Per Play 5.8 6.5 Fumbles: Number-Lost 1-1 4-2 Penalties: Number-Yards 9-75 13-123 PUNTS-YARDS 4-122 3-130 Avg. Yard Per Punt 30.5 43.3 Net Yards Per Punt 27.5 47 Inside 20 0 0 50+ Yards 0 0 Touchbacks 0 0 Fair Catch 1 1 KICKOFF-YARDS 7-455 7-433 Avg. Yard Per Kickoff 65.0 61.9 Net Yards Per Kickoff 40 40.4 Touchbacks 7 3 Punt Returns: Number-Yds-TD 2-4-0 2-43-0 Avg. Punt Return 16.7 0.0 Kick Returns: Number-Yds-TD 1-0-0 1-20-0 Fumble Returns: Number-Yds-TD 1-1-0 0-0-0		7.1	7.8
TOTAL OFFENSE YARDS 417 398 Total offense plays 72 61 Avg. Gain Per Play 5.8 6.5 Fumbles: Number-Lost 1-1 4-2 Penalties: Number-Yards 9-75 13-123 PUNTS-YARDS 4-122 3-130 Avg. Yard Per Punt 30.5 43.3 Net Yards Per Punt 27.5 47 Inside 20 0 0 50+ Yards 0 0 Touchbacks 0 0 Fair Catch 1 1 KICKOFF-YARDS 7-455 7-433 Avg. Yard Per Kickoff 65.0 61.9 Net Yards Per Kickoff 65.0 61.9 Net Yards Per Kickoff 40 40.4 Touchbacks 7 3 Punt Returns: Number-Yds-TD 2-4-0 2-43-0 Avg. Part Return 16.7 0.0 Kick Returns: Number-Yds-TD 1-0-0 1-20-0 Fumble Returns: Number-Yds-TD 1-1-0 0-0-0 <	Avg. Per Completion	11.9	14.1
Total offense plays 72 61 Avg. Gain Per Play 5.8 6.5 Fumbles: Number-Lost 1-1 4-2 Penalties: Number-Yards 9-75 13-123 PUNTS-YARDS 4-122 3-130 Avg. Yard Per Punt 30.5 43.3 Net Yards Per Punt 27.5 47 Inside 20 0 0 50+ Yards 0 0 Touchbacks 0 0 Fair Catch 1 1 KICKOFF-YARDS 7-455 7-433 Avg. Yard Per Kickoff 65.0 61.9 Net Yards Per Kickoff 65.0 61.9 Net Yards Per Kickoff 40 40.4 Touchbacks 7 3 Punt Returns: Number-Yds-TD 2-4-0 2-43-0 Avg. Punt Return 2.0 21.5 Kick Returns: Number-Yds-TD 1-0-0 1-20-0 Fumble Returns: Number-Yds-TD 1-1-0 0-0-0 Miscellaneous Yards 0 0	o contract of the contract of	=	-
Avg. Gain Per Play 5.8 6.5 Fumbles: Number-Lost 1-1 4-2 Penalties: Number-Yards 9-75 13-123 PUNTS-YARDS 4-122 3-130 Avg. Yard Per Punt 30.5 43.3 Net Yards Per Punt 27.5 47 Inside 20 0 0 50+ Yards 0 0 Touchbacks 0 0 Fair Catch 1 1 KICKOFF-YARDS 7-455 7-433 Avg. Yard Per Kickoff 65.0 61.9 Net Yards Per Kickoff 40 40.4 Touchbacks 7 3 Punt Returns: Number-Yds-TD 2-4-0 2-43-0 Avg. Punt Return 2.0 2.15 Kick Returns: Number-Yds-TD 1-0-0 1-20-0 Avg. Per Return 16.7 0.0 Interception: Number-Yds-TD 1-0-0 1-20-0 Fumble Returns: Number-Yds-TD 1-1-0 0-0-0 Miscellaneous Yards 0 0 <td< td=""><td></td><td></td><td></td></td<>			
Fumbles: Number-Lost 1-1 4-2 Penalties: Number-Yards 9-75 13-123 PUNTS-YARDS 4-122 3-130 Avg. Yard Per Punt 30.5 43.3 Net Yards Per Punt 27.5 47 Inside 20 0 0 0 50+ Yards 0 0 0 Touchbacks 0 0 0 Fair Catch 1 1 1 KICKOFF-YARDS 7-455 7-433 Avg. Yard Per Kickoff 65.0 61.9 Net Yards Per Kickoff 40 40.4 40.4 1 Touchbacks 7 3 Punt Returns: Number-Yds-TD 2-4-0 2-43-0 Avg. Part Return 16.7 0.0 1 1-20-0 Avg. Per Return 16.7 0.0 1 1-20-0 Interception: Number-Yds-TD 1-1-0 0-0-0 0 Miscellaneous Yards 0 0 0 Possession Time 32:57 27:03 1st Quarter	Total offense plays	72	
Penalties: Number-Yards 9-75 13-123 PUNTS-YARDS 4-122 3-130 Avy. Yard Per Punt 30.5 43.3 Net Yards Per Punt 27.5 47 Inside 20 0 0 50+ Yards 0 0 Touchbacks 0 0 Fair Catch 1 1 KICKOFF-YARDS 7-455 7-433 Avg. Yard Per Kickoff 65.0 61.9 Net Yards Per Kickoff 40 40.4 Touchbacks 7 3 Punt Returns: Number-Yds-TD 2-4-0 2-43-0 Avg. Part Return 16.7 0.0 Kick Returns: Number-Yds-TD 1-0-0 1-20-0 Avg. Per Return 16.7 0.0 Interception: Number-Yds-TD 1-0-0 1-20-0 Fumble Returns: Number-Yds-TD 1-1-0 0-0-0 Miscellaneous Yards 0 0 0 Possession Time 32:57 27:03 1st Quarter 10:1 4:59 <td>9</td> <td></td> <td></td>	9		
PUNTS-YARDS 4-122 3-130 Avg, Yard Per Punt 30.5 43.3 Net Yards Per Punt 27.5 47 Inside 20 0 0 50+ Yards 0 0 Touchbacks 0 0 Fair Catch 1 1 KICKOFF-YARDS 7-455 7-433 Avg, Yard Per Kickoff 65.0 61.9 Net Yards Per Kickoff 40 40.4 Touchbacks 7 3 Punt Returns: Number-Yds-TD 2-4-0 2-43-0 Avg, Punt Return 2.0 21.5 Kick Returns: Number-Yds-TD 3-50-0 0-0-0 Avg. Per Return 16.7 0.0 Interception: Number-Yds-TD 1-0-0 1-20-0 Fumble Returns: Number-Yds-TD 1-1-0 0-0-0 Miscellaneous Yards 0 0 Possession Time 32:57 27:03 1st Quarter 10:01 4:59 3rd Quarter 10:01 4:59 <t< td=""><td></td><td></td><td></td></t<>			
Avg. Yard Per Punt 30.5 43.3 Net Yards Per Punt 27.5 47 Inside 20 0 0 50+ Yards 0 0 Touchbacks 0 0 Fair Catch 1 1 KICKOFF-YARDS 7-455 7-433 Avg. Yard Per Kickoff 65.0 61.9 Net Yards Per Kickoff 40 40.4 Touchbacks 7 3 Punt Returns: Number-Yds-TD 2-4-0 2-43-0 Avg. Punt Return 2.0 2.15 Kick Returns: Number-Yds-TD 16.7 0.0 Interception: Number-Yds-TD 1-0-0 1-20-0 Fumble Returns: Number-Yds-TD 1-1-0 0-0-0 Miscellaneous Yards 0 0 Possession Time 32:57 27:03 1st Quarter 4:32 10:28 2nd Quarter 10:01 4:59 3rd Quarter 11:10 3:50 4th Quarter 7:14 7:46 Third			
Net Yards Per Punt 27.5 47 Inside 20 0 0 50+ Yards 0 0 Touchbacks 0 0 Fair Catch 1 1 KICKOFF-YARDS 7-455 7-433 Avg, Yard Per Kickoff 65.0 61.9 Net Yards Per Kickoff 40 40.4 Touchbacks 7 3 Punt Returns: Number-Yds-TD 2-4-0 2-43-0 Avg. Punt Return 2.0 21.5 Kick Returns: Number-Yds-TD 16.7 0.0 Interception: Number-Yds-TD 1-0-0 1-20-0 Fumble Returns: Number-Yds-TD 1-1-0 0-0-0 Miscellaneous Yards 0 0 Possession Time 32:57 27:03 1st Quarter 4:32 10:28 2nd Quarter 10:01 4:59 3rd Quarter 11:10 3:50 4th Quarter 7:14 7:46 Third Down Conversions 6-14 3-12 Fo			
Inside 20 0 0 50+ Yards 0 0 Touchbacks 0 0 Fair Catch 1 1 KICKOFF-YARDS 7-455 7-433 Avg. Yard Per Kickoff 65.0 61.9 Net Yards Per Kickoff 40 40.4 Touchbacks 7 3 Punt Returns: Number-Yds-TD 2-4-0 2-43-0 Avg. Punt Return 2.0 21.5 Kick Returns: Number-Yds-TD 3-50-0 0-0-0 Avg. Pen Return 16.7 0.0 Interception: Number-Yds-TD 1-0-0 1-20-0 Fumble Returns: Number-Yds-TD 1-1-0 0-0-0 Miscellaneous Yards 0 0 Possession Time 32:57 27:03 1st Quarter 4:32 10:28 2nd Quarter 10:01 4:59 3rd Quarter 11:0 3:50 4th Quarter 7:14 7:46 Third Down Conversions 6-14 3-12 F	9		
50+ Yards 0 0 Touchbacks 0 0 Fair Catch 1 1 KICKOFF-YARDS 7-455 7-433 Avg. Yard Per Kickoff 65.0 61.9 Net Yards Per Kickoff 40 40.4 Touchbacks 7 3 Punt Returns: Number-Yds-TD 2-4-0 2-43-0 Avg. Punt Return 2.0 21.5 Kick Returns: Number-Yds-TD 3-50-0 0-0-0 Avg. Per Return 16.7 0.0 Interception: Number-Yds-TD 1-0-0 1-20-0 Fumble Returns: Number-Yds-TD 1-1-0 0-0-0 Miscellaneous Yards 0 0 Possession Time 32:57 27:03 1st Quarter 4:32 10:28 2nd Quarter 10:01 4:59 3rd Quarter 11:10 3:50 4th Quarter 7:14 7:46 Third Down Conversions 6-14 3-12 Fourth Down Conversions 6-14 3-12			
Touchbacks 0 0 Fair Catch 1 1 KICKOFF-YARDS 7-455 7-433 Avg. Yard Per Kickoff 65.0 61.9 Net Yards Per Kickoff 40 40.4 Touchbacks 7 3 Punt Returns: Number-Yds-TD 2-4-0 2-43-0 Avg. Punt Return 2.0 2.15 Kick Returns: Number-Yds-TD 16.7 0.0 Interception: Number-Yds-TD 1-0-0 1-20-0 Fumble Returns: Number-Yds-TD 1-1-0 0-0-0 Miscellaneous Yards 0 0 Possession Time 32:57 27:03 1st Quarter 4:32 10:28 2nd Quarter 10:01 4:59 3rd Quarter 11:10 3:50 4th Quarter 7:14 7:46 Third Down Conversions 6-14 3-12 Fourth Down Conversions 0-1 0-1 Red-Zone: Scores-Chances 5-7 3-3 Touchdowns 4 2 <td></td> <td></td> <td></td>			
Fair Catch 1 1 KICKOFF-YARDS 7-455 7-433 Avg. Yard Per Kickoff 65.0 61.9 Net Yards Per Kickoff 40 40.4 Touchbacks 7 3 Punt Returns: Number-Yds-TD 2-4-0 2-43-0 Avg. Punt Return 2.0 21.5 Kick Returns: Number-Yds-TD 3-50-0 0-0-0 Avg. Per Return 16.7 0.0 Interception: Number-Yds-TD 1-0-0 1-20-0 Fumble Returns: Number-Yds-TD 1-1-0 0-0-0 Miscellaneous Yards 0 0 0 Possession Time 32:57 27:03 1st Quarter 4:32 10:28 2nd Quarter 10:01 4:59 3rd Quarter 11:10 3:50 4th Quarter 7:14 7:46 Third Down Conversions 6-14 3-12 Fourth Down Conversions 0-1 0-1 Red-Zone: Scores-Chances 5-7 3-3 Touchdowns 4		-	-
KICKOFF-YARDS 7-455 7-433 Avg, Yard Per Kickoff 65.0 61.9 Net Yards Per Kickoff 40 40.4 Touchbacks 7 3 Punt Returns: Number-Yds-TD 2-4-0 2-43-0 Avg. Punt Return 2.0 21.5 Kick Returns: Number-Yds-TD 3-50-0 0-0-0 Avg. Per Return 16.7 0.0 Interception: Number-Yds-TD 1-0-0 1-20-0 Fumble Returns: Number-Yds-TD 1-1-0 0-0-0 Miscellaneous Yards 0 0 Possession Time 32:57 27:03 1st Quarter 4:32 10:28 2nd Quarter 10:01 4:59 3rd Quarter 11:10 3:50 4th Quarter 7:14 7:46 Third Down Conversions 6-14 3-12 Fourth Down Conversions 6-14 3-12 Fourth Down Conversions 5-7 3-3 Touchdowns 4 2 Field Goals 1 <td< td=""><td></td><td></td><td></td></td<>			
Avg. Yard Per Kickoff 65.0 61.9 Net Yards Per Kickoff 40 40.4 Touchbacks 7 3 Punt Returns: Number-Yds-TD 2-4-0 2-43-0 Avg. Punt Return 2.0 21.5 Kick Returns: Number-Yds-TD 3-50-0 0-0-0 Avg. Per Return 16.7 0.0 Interception: Number-Yds-TD 1-0-0 1-20-0 Fumble Returns: Number-Yds-TD 1-1-0 0-0-0 Miscellaneous Yards 0 0 Possession Time 32:57 27:03 1st Quarter 4:32 10:28 2nd Quarter 10:01 4:59 3rd Quarter 11:10 3:50 4th Quarter 7:14 7:46 Third Down Conversions 6-14 3-12 Fourth Down Conversions 6-14 3-12 Fourth Down Conversions 4 2 Tield Goals 1 1 Sacks By: Number-Yds 5-42 2-24 PAT Kicks 3-3 <			
Net Yards Per Kickoff 40 40.4 Touchbacks 7 3 Punt Returns: Number-Yds-TD 2-4-0 2-43-0 Avg. Punt Return 2.0 21.5 Kick Returns: Number-Yds-TD 3-50-0 0-0-0 Avg. Per Return 16.7 0.0 Interception: Number-Yds-TD 1-0-0 1-20-0 Fumble Returns: Number-Yds-TD 1-1-0 0-0-0 Miscellaneous Yards 0 0 Possession Time 32:57 27:03 1st Quarter 4:32 10:28 2nd Quarter 10:01 4:59 3rd Quarter 11:10 3:50 4th Quarter 7:14 7:46 Third Down Conversions 6-14 3-12 Fourth Down Conversions 0-1 0-1 Red-Zone: Scores-Chances 5-7 3-3 Touchdowns 4 2 Field Goals 1 1 Sacks By: Number-Yds 5-42 2-24 PAT Kicks 3-3 3-3			
Touchbacks 7 3 Punt Returns: Number-Yds-TD 2-4-0 2-43-0 Avg. Punt Return 2.0 21.5 Kick Returns: Number-Yds-TD 3-50-0 0-0-0 Avg. Per Return 16.7 0.0 Interception: Number-Yds-TD 1-0-0 1-20-0 Fumble Returns: Number-Yds-TD 1-1-0 0-0-0 Miscellaneous Yards 0 0 Possession Time 32:57 27:03 1st Quarter 4:32 10:28 2nd Quarter 10:01 4:59 3rd Quarter 11:10 3:50 4th Quarter 7:14 7:46 Third Down Conversions 6-14 3-12 Fourth Down Conversions 0-1 0-1 Red-Zone: Scores-Chances 5-7 3-3 Touchdowns 4 2 Field Goals 1 1 Sacks By: Number-Yds 5-42 2-24 PAT Kicks 3-3 3-3 2Pts Conversions 0-2 0-1 <td></td> <td></td> <td></td>			
Punt Returns: Number-Yds-TD 2-4-0 2-43-0 Avg. Punt Return 2.0 21.5 Kick Returns: Number-Yds-TD 3-50-0 0-0-0 Avg. Per Return 16.7 0.0 Interception: Number-Yds-TD 1-0-0 1-20-0 Fumble Returns: Number-Yds-TD 1-1-0 0-0-0 Miscellaneous Yards 0 0 Possession Time 32:57 27:03 1st Quarter 4:32 10:28 2nd Quarter 10:01 4:59 3rd Quarter 11:10 3:50 4th Quarter 7:14 7:46 Third Down Conversions 6-14 3-12 Fourth Down Conversions 0-1 0-1 Red-Zone: Scores-Chances 5-7 3-3 Touchdowns 4 2 Field Goals 1 1 Sacks By: Number-Yds 5-42 2-24 PAT Kicks 3-3 3-3 2Pts Conversions 0-2 0-1 Field Goals 1-1 2-3			
Avg. Punt Return 2.0 21.5 Kick Returns: Number-Yds-TD 3-50-0 0-0-0 Avg. Per Return 16.7 0.0 Interception: Number-Yds-TD 1-0-0 1-20-0 Fumble Returns: Number-Yds-TD 1-1-0 0-0-0 Miscellaneous Yards 0 0 Possession Time 32:57 27:03 1st Quarter 4:32 10:28 2nd Quarter 10:01 4:59 3rd Quarter 11:10 3:50 4th Quarter 7:14 7:46 Third Down Conversions 6-14 3-12 Fourth Down Conversions 0-1 0-1 Red-Zone: Scores-Chances 5-7 3-3 Touchdowns 4 2 Field Goals 1 1 Sacks By: Number-Yds 5-42 2-24 PAT Kicks 3-3 3-3 2Pts Conversions 0-2 0-1 Field Goals 1-1 2-3		•	-
Kick Returns: Number-Yds-TD 3-50-0 0-0-0 Avg. Per Return 16.7 0.0 Interception: Number-Yds-TD 1-0-0 1-20-0 Fumble Returns: Number-Yds-TD 1-1-0 0-0-0 Miscellaneous Yards 0 0 Possession Time 32:57 27:03 1st Quarter 4:32 10:28 2nd Quarter 10:01 4:59 3rd Quarter 11:10 3:50 4th Quarter 7:14 7:46 Third Down Conversions 6-14 3-12 Fourth Down Conversions 0-1 0-1 Red-Zone: Scores-Chances 5-7 3-3 Touchdowns 4 2 Field Goals 1 1 Sacks By: Number-Yds 5-42 2-24 PAT Kicks 3-3 3-3 2Pts Conversions 0-2 0-1 Field Goals 1-1 2-3			
Avg. Per Return 16.7 0.0 Interception: Number-Yds-TD 1-0-0 1-20-0 Fumble Returns: Number-Yds-TD 1-1-0 0-0-0 Miscellaneous Yards 0 0 0 Possession Time 32:57 27:03 1st Quarter 4:32 10:28 2nd Quarter 10:01 4:59 3rd Quarter 11:10 3:50 4th Quarter 7:14 7:46 Third Down Conversions 6-14 3-12 Fourth Down Conversions 0-1 0-1 Red-Zone: Scores-Chances 5-7 3-3 Touchdowns 4 2 Field Goals 1 1 Sacks By: Number-Yds 5-42 2-24 PAT Kicks 3-3 3-3 2Pts Conversions 0-2 0-1 Field Goals 1-1 2-3	-		
Interception: Number-Yds-TD			
Fumble Returns: Number-Yds-TD 1-1-0 0-0-0 Miscellaneous Yards 0 0 Possession Time 32:57 27:03 1st Quarter 4:32 10:28 2nd Quarter 10:01 4:59 3rd Quarter 11:10 3:50 4th Quarter 7:14 7:46 Third Down Conversions 6-14 3-12 Fourth Down Conversions 0-1 0-1 Red-Zone: Scores-Chances 5-7 3-3 Touchdowns 4 2 Field Goals 1 1 Sacks By: Number-Yds 5-42 2-24 PAT Kicks 3-3 3-3 2Pts Conversions 0-2 0-1 Field Goals 1-1 2-3	9		
Miscellaneous Yards 0 0 Possession Time 32:57 27:03 1st Quarter 4:32 10:28 2nd Quarter 10:01 4:59 3rd Quarter 11:10 3:50 4th Quarter 7:14 7:46 Third Down Conversions 6-14 3-12 Fourth Down Conversions 0-1 0-1 Red-Zone: Scores-Chances 5-7 3-3 Touchdowns 4 2 Field Goals 1 1 Sacks By: Number-Yds 5-42 2-24 PAT Kicks 3-3 3-3 2Pts Conversions 0-2 0-1 Field Goals 1-1 2-3	•		
Possession Time 32:57 27:03 1st Quarter 4:32 10:28 2nd Quarter 10:01 4:59 3rd Quarter 11:10 3:50 4th Quarter 7:14 7:46 Third Down Conversions 6-14 3-12 Fourth Down Conversions 0-1 0-1 Red-Zone: Scores-Chances 5-7 3-3 Touchdowns 4 2 Field Goals 1 1 Sacks By: Number-Yds 5-42 2-24 PAT Kicks 3-3 3-3 2Pts Conversions 0-2 0-1 Field Goals 1-1 2-3			
1st Quarter 4:32 10:28 2nd Quarter 10:01 4:59 3rd Quarter 11:10 3:50 4th Quarter 7:14 7:46 Third Down Conversions 6-14 3-12 Fourth Down Conversions 0-1 0-1 Red-Zone: Scores-Chances 5-7 3-3 Touchdowns 4 2 Field Goals 1 1 Sacks By: Number-Yds 5-42 2-24 PAT Kicks 3-3 3-3 2Pts Conversions 0-2 0-1 Field Goals 1-1 2-3			
2nd Quarter 10:01 4:59 3rd Quarter 11:10 3:50 4th Quarter 7:14 7:46 Third Down Conversions 6-14 3-12 Fourth Down Conversions 0-1 0-1 Red-Zone: Scores-Chances 5-7 3-3 Touchdowns 4 2 Field Goals 1 1 Sacks By: Number-Yds 5-42 2-24 PAT Kicks 3-3 3-3 2Pts Conversions 0-2 0-1 Field Goals 1-1 2-3			
3rd Quarter 11:10 3:50 4th Quarter 7:14 7:46 Third Down Conversions 6-14 3-12 Fourth Down Conversions 0-1 0-1 Red-Zone: Scores-Chances 5-7 3-3 Touchdowns 4 2 Field Goals 1 1 Sacks By: Number-Yds 5-42 2-24 PAT Kicks 3-3 3-3 2Pts Conversions 0-2 0-1 Field Goals 1-1 2-3			
4th Quarter 7:14 7:46 Third Down Conversions 6-14 3-12 Fourth Down Conversions 0-1 0-1 Red-Zone: Scores-Chances 5-7 3-3 Touchdowns 4 2 Field Goals 1 1 Sacks By: Number-Yds 5-42 2-24 PAT Kicks 3-3 3-3 2Pts Conversions 0-2 0-1 Field Goals 1-1 2-3			
Third Down Conversions 6-14 3-12 Fourth Down Conversions 0-1 0-1 Red-Zone: Scores-Chances 5-7 3-3 Touchdowns 4 2 Field Goals 1 1 Sacks By: Number-Yds 5-42 2-24 PAT Kicks 3-3 3-3 2Pts Conversions 0-2 0-1 Field Goals 1-1 2-3			
Fourth Down Conversions 0-1 0-1 Red-Zone: Scores-Chances 5-7 3-3 Touchdowns 4 2 Field Goals 1 1 Sacks By: Number-Yds 5-42 2-24 PAT Kicks 3-3 3-3 2Pts Conversions 0-2 0-1 Field Goals 1-1 2-3			
Red-Zone: Scores-Chances 5-7 3-3 Touchdowns 4 2 Field Goals 1 1 Sacks By: Number-Yds 5-42 2-24 PAT Kicks 3-3 3-3 2Pts Conversions 0-2 0-1 Field Goals 1-1 2-3			
Touchdowns 4 2 Field Goals 1 1 Sacks By: Number-Yds 5-42 2-24 PAT Kicks 3-3 3-3 2Pts Conversions 0-2 0-1 Field Goals 1-1 2-3		5-7	3-3
Field Goals 1 1 Sacks By: Number-Yds 5-42 2-24 PAT Kicks 3-3 3-3 2Pts Conversions 0-2 0-1 Field Goals 1-1 2-3		4	2
PAT Kicks 3-3 3-3 2Pts Conversions 0-2 0-1 Field Goals 1-1 2-3	Field Goals	1	
PAT Kicks 3-3 3-3 2Pts Conversions 0-2 0-1 Field Goals 1-1 2-3		5-42	2-24
Field Goals 1-1 2-3		3-3	3-3
	2Pts Conversions	0-2	0-1
Points off Turnover 0 3	Field Goals	1-1	2-3
	Points off Turnover	0	3

UCLA No. 16 LSU			1 3	17 4	Tiger	Stadiu n Roug	
LSU RUSHING Josh Williams Kaleb Jackson Caden Durham Ju'Juan Johnson	Att. 13 6 6 2	Gain 63 26 14 1	Lost 1 0 0 0	Net 62 26 14 1	TD 1 0 0 0	Long 23 8 5 1	Avg. 4.8 4.3 2.3 0.5
PASSING Garrett Nussmeier	Att. 44	Comp 32	o int O	Yds 352	TD 3	Long 45	Sacks O
RECEIVING Mason Taylor Aaron Anderson CJ Daniels Kyle Parker Caden Durham Kyren Lacy Trey'Dez Green Zavion Thomas	No. 8 6 6 1 2 3 1 2	Yds. 77 75 56 45 40 23 9 4	TD 0 0 0 1 1 0 0 1 1	Long 33 21 23 45 35 12 9 5			
PUNTING Blake Ochsendorf	No. 1	Yds. 37	Avg. 37	Long 37	120 1	TB 0	
FIELD GOALS Damian Ramos Damian Ramos	Att. 1	Made 22 32	Long				
KICKOFFS Aeron Burrell	No. 7 Punt	455	sAvg. 7	TB 7 Kicko	OB 0		Interceptions
ALL RETURNS Zavion Thomas Jardin Gilbert	No. 1		Lg. 10 0	No. 0	Yds. 0 0	Lg. 0 0	No. Yds. Lg. 0 0 0 1 0 0
UCLA RUSHING Keegan Jones Jalen Berger T.J. Harden Carter Shaw Ethan Garbers	Att. 3 3 7 1 8	Gain 22 19 15 9 13	Lost 0 0 0 0 0 64	Net 22 19 15 9 -51	TD 0 0 0 0 0	Long 17 13 6 9 13	Avg. 7.3 6.3 2.1 9.0 -6.4
PASSING Ethan Garbers	Att. 36	Comp 22	olnt. 1	Yds. 281	TD 2	Long 32	Sacks 5
RECEIVING Logan Loya Rico Flores Jr. Keegan Jones T.J. Harden Kwazi Gilmer J. Michael Sturdivant Jalen Berger Jack Pedersen Moliki Matavao Bryce Pierre	No. 4 4 3 3 2 2 2 1 1 0	Yds. 46 27 50 21 61 26 19 20 11 0	TD 1 0 0 0 0 0 0 1 0 0 0	Long 16 12 28 13 32 23 12 20 11 0			
PUNTING Brody Richter	No. 4	Yds. 197	Avg. 49.2	Long 61	120 3	TB 0	
FIELD GOALS Mateen Bhaghani	Att. 1	Made 47	Long				
KICKOFFS Mateen Bhaghani	No. 4 Punt	Yds. 260 s	Avg. 65.0		OB O ffs		Interceptions
ALL RETURNS Totals	No. 0	Yds. 0	Lg. 0	No. 0	Yds. 0	Lg. 0	No. Yds. Lg.

Football Scores 17 Unanswered in Second Half to Beat UCLA, 34-17

Quarterback Garrett Nussmeier passed for 352 yards and three touchdowns, and the LSU defense blanked UCLA in the second half as the 16th-ranked Tigers posted a 34-17 victory over the Bruins. LSU improved to 3-1 on the season with its third straight win, while UCLA dropped to 1-2 in its first visit to Death Valley. The teams were tied, 17-17, at halftime but Nussmeier engineered back-to-back touchdowns drives of 90+ yards in the second half to give the Tigers a 31-17 lead. He completed 32-of-44 attempts on the day, connecting with nine different receivers. LSU moved 96 yards in 14 plays in the third quarter, with the march culminating in a two-yard TD burst by running back Josh Williams. Nussmeier then directed an 11-play, 92-yard drive that was capped by his 35-yard touchdown pass to running back Caden Durham, giving LSU a 31-17 advantage with 11:15 remaining in the contest. LSU safety Jardin Gilbert intercepted UCLA quarterback Ethan Garbers on the Bruins' next possession, setting up a 32-yard field goal by Damian Ramos that increased the Tigers' lead to 34-17 with 5:48 left in the game. The Tigers' defense pressured Garbers throughout the afternoon, producing five sacks, including two by defensive end Bradyn Swinson, who also recorded one forced fumble and one QB hurry. UCLA produced 12 first downs and 206 yards of total offense in the first half; however, in the second half, the LSU defense allowed just five first downs and 89 total yards.

Scoring			1	2	3	4
UCLA			10	7	0	0
LSU			7	10	7	10
LSU	1Q	12:19	Thomas	5 yd pass	from Nuss	meier (Ramos kick)
UCL	1Q	8:10	Pedersei	n 20 yd pa	iss from Ga	arbers (Bhaghani kick)
UCL	1Q	0:17	Bhaghar	ni 47 yd FG		
LSU	2Q	13:57	Parker 4	5 yd pass	from Nuss	meier (Ramos kick)
LSU	2Q	3:45	Ramos 2	2 yd FG		
UCL	2Q	0:02	Loya 11 y	d pass fro	m Garbers	(Bhaghani kick)
LSU	3Q	6:11	Williams	2 yd rush	(Ramos kid	ck)
LSU	4Q	11:15	Durham	35 yd pas	s from Nus	smeier (Ramos kick)
LSU	4Q	5:48	Ramos 3	2 yd FG		

Team Stats	UCL	LSU
FIRST DOWNS	17	27
Rushing	4	7
Passing	12	, 17
Penalty	1	3
NET YARDS RUSHING	14	102
Rushing Attempts	22	28
Average Per Rush	0.6	3.6
Rushing Touchdowns	0	1
Yards Gained Rushing	78	104
Yards Lost Rushing	64	2
NET YARDS PASSING	281	352
Completions-Attempts-Int	22-36-1	32-44-0
Avg. Per Attempt	7.8	8.0
Avg. Per Completion	12.8	11.0
Passing Touchdowns	2	3
TOTAL OFFENSE YARDS	295	454
Total offense plays	58	72
Avg. Gain Per Play	5.1	6.3
Fumbles: Number-Lost	2-1	0-0
Penalties: Number-Yards	9-80	5-22
PUNTS-YARDS	4-197	1-37
Avg. Yard Per Punt	49.2	37.0
Net Yards Per Punt	46.8	37
Inside 20	3	1
50+ Yards	3	0
Touchbacks	0	0
Fair Catch	1	0
KICKOFF-YARDS	4-260	7-455
Avg. Yard Per Kickoff	65.0	65.0
Net Yards Per Kickoff	40	40
Touchbacks	4	7
Punt Returns: Number-Yds-TD	0-0-0	1-10-0
Avg. Punt Return	0.0	10.0
Kick Returns: Number-Yds-TD	0-0-0	0-0-0
Avg. Per Return	0.0	0.0
Interception: Number-Yds-TD	0-0-0	1-0-0
Fumble Returns: Number-Yds-TD	0-0-0	0-0-0
Miscellaneous Yards	0	0
Possession Time	26:24	33:36
1st Quarter	7:21	7:39
2nd Quarter	8:54	6:06
3rd Quarter	6:57	8:03
4th Quarter	3:12	11:48
Third Down Conversions	5-12	10-15
Fourth Down Conversions	1-1	0-1
Red-Zone: Scores-Chances	2-2	4-4
Touchdowns	2	2
Field Goals	0	2
Sacks By: Number-Yds	0-0	5-41
PAT Kicks	2-2	4-4
2Pts Conversions	0-0	0-0
Field Goals	1-1	2-2
Points off Turnover	0	3

Jaden Voisin

South Alabam No. 14 LSU	na		-	0 2	Tige	r Stadiı n Roug	
RUSHING Caden Durham Josh Williams Zavion Thomas Kaleb Jackson Rickie Collins Ju'Juan Johnson Garrett Nussmeier	Att. 7 5 1 7 2 3 2	Gain 128 32 26 20 14 12 6	Lost 0 0 0 1 0 0 0 0 0 0 0 0 0 0 0 0 0 0 0	Net 128 32 26 19 14 12 6	TD 1 1 0 0 0 0 2	Long 86 12 26 7 11 5	Avg. 18.3 6.4 26.0 2.7 7.0 4.0 3.0
PASSING Garrett Nussmeier Rickie Collins	Att. 39	Com 26 3	2 0	Yds 409 21	TD 2 0	Long 71 11	Sacks 0 0
RECEIVING Aaron Anderson Kyren Lacy Caden Durham Mason Taylor CJ Daniels Zavion Thomas Javen Nicholas Ju'Juan Johnson Ka'Morreun Pimpton Kyle Parker Kaleb Jackson	No. 6 5 3 3 2 2 2 1 1 0	Yds. 73 107 89 43 40 24 16 6 5 4 0	1 0 1 0 0 0 0 0 0 0 0 0 0 0 0 0 0 0 0 0	Long 23 35 71 30 29 15 11 11 5 4 0			
PUNTING Peyton Todd Blake Ochsendorf	No. 1	Yds. 45 49	Avg. 45.0 49.0		0 1	TB 0 0	
FIELD GOALS	Att.	Made	Long				
KICKOFFS Aeron Burrell	No. 7	Yard : 455	65.0		OB 0		
ALL RETURNS Zavion Thomas	Punt No. 2	s Yds. -1	Lg.	Kicko No. 2	offs Yds. 62	Lg. 39	No. Yds. Lg. 0 0 0
South Alabama RUSHING Kentrel Bullock Gio Lopez Fluff Bothwell PJ Martin TEAM	Att. 9 10 9 3 1 Att.	Gain 61 48 17 12 0	Lost 5 15 2 1 5 5 olnt.	Net 56 33 15 11 -5	TD 0 0 0 0 0 TD	Long 21 12 4 7 0	Avg. 6.2 3.3 1.7 3.7 -5.0 Sacks
Gio Lopez Bishop Davenport	23 8	17 4	0	173 50	1 O	38 19	3
RECEIVING Anthony Eager Jamaal Pritchett Shamal Sandgren Kentrel Bullock Fluff Bothwell Andrew Bench Javon Ivory DJ Thomas-Jones Jeremiah Webb Devin Voisin PJ Martin	No. 4 3 3 3 1 1 1 1 1 0	Yds. 91 40 23 16 10 19 14 8 1 0	10000000000000000000000000000000000000	Long 38 25 8 12 7 19 14 8 1 0			
PUNTING Aleksi Pulkkinen	No. 6	Yds. 273	Avg. 45.5	Long 50	120 2	TB 0	
FIELD GOALS Laith Marjan	Att. 1	Made 49	Long				
KICKOFFS Laith Marjan	No. 3	Yds. 176	Avg. 58.7	TB 0	OB 0		
ALL RETURNS Lardarius Webb Jr. Jaden Voisin	Punt No. 0	Yds.	Lg. 0	Kicko No. 0	offs Yds. O	Lg. 0	Interceptions No. Yds. Lg. 1 0 0 1 24 24

Football Dominates South Alabama in Complete Win, 42-10

No. 14 LSU bolted to a 21-0 lead in the first quarter as the Tigers overwhelmed South Alabama, 42-10, in Death Valley, LSU improved to 4-1 on the season with its fourth straight win, while South Alabama dropped to 2-2 in the first meeting between the schools on the gridiron. The Tigers scored on the game's first play from scrimmage as quarterback Garrett Nussmeier connected with running back Caden Durham on a 71-yard TD pass. After a South Alabama punt, Durham on LSU's next play from scrimmage dashed 86 yards to the Jaguars' one-yard line, where Nussmeier burrowed into the end cone to give the Tigers a 14-0 lead at the 10:47 mark of the first quarter. LSU on its next possession moved 79 yards in 11 plays, culminating the drive with Durham's eight-yard TD burst to increase the first-quarter lead to 21-0. Nussmeier's five-yard TD dash and his 21-yard scoring strike to wide receiver Aaron Anderson increased the margin to 35-3 at halftime. In the second half, Nussmeier engineered a 99-yard touchdown march that ended on running back Josh Williams' four-yard rush, providing the Tigers with a 42-10 advantage with 14:08 left in the contest. Nussmeier completed 26-of-39 passes for a career-best 409 yards and two touchdowns, while Durham rushed for a career-high 128 yards and one TD. The LSU defense limited the potent South Alabama offense to just 10 points as linebacker Greg Penn III logged 14 tackles, and linebacker Whit Weeks added 11 stops, including 2.5 tackles for loss.

Scoring South LSU	g Alabama	a	1 0 21	2 3 14	3 7 0	4 0 7	F 10 42
LSU LSU USA LSU LSU USA LSU	1Q 1Q 1Q 2Q 2Q 2Q 3Q 4Q	14:36 10:47 4:45 14:!5 11:55 4:27 10:17 14:08	Nussme Durham Marjan ² Nussme Anderso Eager 27	ier 1 yd rus 8 yd rush 19 yd FG ier 5 yd ru on 23 yd pa 7 yd pass f	sh (Ramos ki (Ramos kick sh (Ramos k	ick) ismeier (Ramos kic Marjan kick)	<)

Team Stats	USA	LSU
FIRST DOWNS	16	29
Rushing	8	8
Passing	8	21
Penalty	0	0
NET YARDS RUSHING	110	237
Rushing Attempts	32	27
Average Per Rush	3.4	8.8
Rushing Touchdowns	0	4
Yards Gained Rushing	138	238
Yards Lost Rushing	28	1
NET YARDS PASSING	223	430
Completions-Attempts-Int	21-31-0	29-42-0
Avg. Per Attempt	7.2	10.2
Avg. Per Completion	10.6	14.8
Passing Touchdowns	1	2
TOTAL OFFENSE YARDS	333	667
Total offense plays	63	69
Avg. Gain Per Play	5.3	9.7
Fumbles: Number-Lost	1-0	0-0
Penalties: Number-Yards	5-35	4-40
PUNTS-YARDS	6-273	2-94
Avg. Yard Per Punt	45.5	47.0
Net Yards Per Punt	45.7	47
Inside 20	2	1
50+ Yards	1 0	0
Touchbacks	_	-
Fair Catch KICKOFF-YARDS	3 3-176	0 7-455
	58.7	7-455 65.0
Avg. Yard Per Kickoff Net Yards Per Kickoff	35.3	40
Touchbacks	0	7
Punt Returns: Number-Yds-TD	0-0-0	21-0
Avg. Punt Return	0.0	-0.5
Kick Returns: Number-Yds-TD	0-0-0	2-62-0
Avg. Per Return	0.0	31.0
Interception: Number-Yds-TD	2-24-0	0-0-0
Fumble Returns: Number-Yds-TD	0-0-0	0-0-0
Miscellaneous Yards	0	0
Possession Time	31:00	29:00
1st Quarter	9:27	5:33
2nd Quarter	8:16	6:44
3rd Quarter	8:01	6:59
4th Quarter	5:16	9:44
Third Down Conversions	4-14	6-9
Fourth Down Conversions	1-3	0-0
Red-Zone: Scores-Chances	0-1	4-5
Touchdowns	0	4
Field Goals	0	0
Sacks By: Number-Yds	0-0	3-15
PAT Kicks	1-1	6-6
2Pts Conversions	0-0	0-0
Field Goals	1-1	0-0
Points off Turnover	0	0

Trey Amos

No. 8 Ole Miss No. 13 LSU				:6 9	Tige	ber 12, [•] Stadiu n Roug 212)	ım		
RUSHING Caden Durham Josh Williams Garrett Nussmeier Kaleb Jackson	Att. 12 9 2 1	Gain 40 34 16 0	Lost 3 0 0 3	Net 37 34 16 -3	TD 0 0 0 0	Long 13 9 14 0	Avg. 3.1 3.8 8.0 -3.0		
PASSING Garrett Nussmeier	Att. 51	Comp 22	p Int 2	Yds 337	TD 3	Long 46	Sack 0	S	
RECEIVING Kyren Lacy Mason Taylor Aaron Anderson Josh Williams Caden Durham Zavion Thomas Trey'Dez Green Shelton Sampson Jr.	No. 5 5 3 3 2 1 0	Yds. 111 43 81 43 11 36 12 0	TD 1 0 1 0 0 0 0 1 0 0	Long 28 19 46 17 6 21 12 0					
PUNTING Peyton Todd	No. 4	Yds. 168	Avg. 42.0	Long 44	120 1	TB 0			
FIELD GOALS Damian Ramos Damian Ramos Damian Ramos Damian Ramos	Att. 1 1 1 1	Made 33 45 46 41	e Long						
KICKOFFS Aeron Burrell	No. 6	Yard 385	sAvg. 64.2		OB 0				
ALL RETURNS Zavion Thomas Zy Alexander Totals	Punt No. 1 0 1	yds. 6 0 6	Lg. 6 0 6	Kicko No. 0 0	offs Yds. 0 0	Lg. 0 0	Interd No. 0 1	Yds. 0 0	
Ole Miss RUSHING Ulysses Bentley IV Henry Parish Jr. Jaxson Dart J.J. Pegues TEAM	Att. 11 14 15 1	Gain 108 43 60 5	Lost 1 1 33 0 1	Net 107 42 27 5 -1	TD 1 0 0 0 0	Long 50 17 17 5	Avg. 9.7 3.0 1.8 5.0 -1.0		
PASSING Jaxson Dart	Att. 42	Com _l 24	p int. 1	Yds. 284	TD	Long 47	Sack	S	
RECEIVING Cayden Lee Tre Harris Jordan Watkins Henry Parish Jr. Dae'Quan Wright Caden Prieskorn Ulysses Bentley IV Antwane Wells Jr.	No. 9 7 3 2 1 1 1 0	Yds. 132 102 25 2 9 9 5	TD 0 1 0 0 0 0 0 0 0	Long 33 47 12 3 9 5 0					
PUNTING Fraser Masin	No. 3	Yds. 138	Avg. 46.0	Long 55	120 2	TB 0			
FIELD GOALS Caden Davis Caden Davis Caden Davis Caden Davis Caden Davis Caden Davis	Att. 1 1 1 1 1	Made 32 49 35 37 57	e Long						
KICKOFFS Caden Davis	No. 6	Yds. 390	Avg. 65.0		OB 0				
ALL RETURNS Micah Davis Jamarious Brown	Punt No. 1	yds. 1	Lg. 1	Kicko No. 1	offs Yds. 25 0	Lg. 25	No.	Yds. 0 10	

Tiger Stadium Comes Alive in Thrilling OT Win Over Ole Miss, 29-26Quarterback Garrett Nussmeier fired a 25-yard touchdown pass to wide receiver Kyren Lacy on LSU's first offensive play in overtime, lifting the 13th-ranked Tigers to a 29-26 win over No. 9 Ole Miss. LSU improved to 5-1 (2-0 SEC) on the season with its fifth straight win, while Ole Miss dropped to 5-2 (1-2 SEC) as the Rebels lost for the eighth straight time in Tiger Stadium. Placekicker Caden Davis nailed a 57-yard field goal to complete the Rebels' overtime possession and give Ole Miss a 26-23 lead, but on LSU's first offensive snap of the OT period, Nussmeier connected with Lacy in the corner of the South end zone for the game-winning score. With LSU trailing 23-16 late in the fourth quarter, Nussmeier directed the Tigers on a game-tying 13-play, 75-yard drive that was capped by a 23-yard TD pass to wide receiver Aaron Anderson with just 27 seconds remaining in the game. The scoring play was LSU's second fourth-down conversion of the march, as Nussmeier had earlier hit tight end Mason Taylor with 14-yard strike on fourth-and-six from the Tigers' 29-yard line. Nussmeier completed 22-of-51 passes in the contest for 337 yards and three touchdowns, and Lacy logged five receptions for 111 yards and the final touchdown. The LSU defense sacked Ole Miss quarterback Jaxson Dart six times, including 2.0 by end Bradyn Swinson and 1.5 by safety Major Burns. Linebacker Whit Weeks posted a career-high 18 tackles, including 1.0 sack, 2.0 tackles for loss, one forced fumble and one quarterback hurry.

> **F** 26 29

OM 2Q 14:55 Davis 49 yd FG OM 2Q 8:39 Bentley IV 50 yd rush (Davis kick) LSU 2Q 5:33 Green 12 yd pass from Nussmeier (Ramos kick) OM 2Q 1:42 Harris 15 yd pass from Dart (Davis kick) LSU 2Q 0:34 Ramos 33 yd FG LSU 2Q 0:05 Ramos 45 yd FG OM 3Q 4:41 Davis 35 yd FG		Miss	Scorin Ole Mi		1 0	2 17 13	3 3 3	4 3 7	OT1 3 6
OM 4Q 3:14 Davis 37 yd FG LSU 4Q 0:27 Anderson 23 yd pass from Nussmeier (Ramos kick) OM OT1 0:00 Davis 57 yd FG LSU OT1 0:00 Lacy 25 yd pass from Nussmeier	OM OM LSU OM LSU OM LSU OM LSU OM	2Q 2Q 2Q 2Q 2Q 2Q 3Q 3Q 4Q 4Q 4Q OT1	OM OM LSU OM LSU OM LSU OM LSU OM	2Q 8:39 2Q 5:33 2Q 1:42 2Q 0:34 2Q 0:05 3Q 4:41 3Q 1:10 4Q 3:14 4Q 0:27 OT1 0:00	55 Davis 4 99 Bentle) 130 Green 14 Ramos 15 Ramos 16 Davis 3 17 Anders 10 Davis 5 17 Anders 10 Davis 5 18 Davis 5 19 Davis 5 19 Davis 5 10 Davis 5 10 Davis 5 10 Davis 5 11 Davis 5 12 Davis 5 13 Davis 5 14 Davis 5 15 Davis 5 16 Davis 5 17 Davis 5 18 Davis 5 18 Davis 5 18 Davis 5	19 yd FG 7 IV 50 yd ru 12 yd pass f 5 yd pass fi 33 yd FG 45 yd FG 55 yd FG 41 yd FG 57 yd FG 50 n 23 yd pa	ush (Davis kir rom Nussme rom Dart (Da ass from Nus	ck) eier (Ramos kick) vis kick) ssmeier (Ramos kicl	

Team Stats	ОМ	LSU
FIRST DOWNS	22	22
Rushing	11	2
Passing	10	17
Penalty	1	3
NET YARDS RUSHING	180	84
Rushing Attempts	42	24
Average Per Rush	4.3	3.5
Rushing Touchdowns	1	0
Yards Gained Rushing	216	90
Yards Lost Rushing	36	6
NET YARDS PASSING	284	337
Completions-Attempts-Int	24-42-1	22-51-2
Avg. Per Attempt	6.8	6.6
Avg. Per Completion	11.8	15.3
Passing Touchdowns	1	3
TOTAL OFFENSE YARDS	464	421
Total offense plays	84	75
Avg. Gain Per Play	5.5	5.6
Fumbles: Number-Lost	2-1	0-0
Penalties: Number-Yards	12-110	6-45
PUNTS-YARDS	3-138	4-168
Avg. Yard Per Punt	46.0	42.0
Net Yards Per Punt	44	41.8
Inside 20	2	1
50+ Yards	1	0
Touchbacks	0	0
Fair Catch	2	2
KICKOFF-YARDS	6-390	6-385
Avg. Yard Per Kickoff	65.0	64.2
Net Yards Per Kickoff	40	39.2
Touchbacks	6	5
Punt Returns: Number-Yds-TD	1-1-0	1-6-0
Avg. Punt Return	1.0	6.0
Kick Returns: Number-Yds-TD	1-25-0	0-0-0
Avg. Per Return	25.0	0.0
Interception: Number-Yds-TD	2-10-0	1-0-0
Fumble Returns: Number-Yds-TD	0-0-0	0-0-0
Miscellaneous Yards	0	0
Possession Time	31:50	28:10
1st Quarter	10:03	4:57
2nd Quarter	5:17	9:43
3rd Quarter 4th Quarter	8:08 8:22	6:52 6:38
Third Down Conversions	6:22 11-22	6:36
Fourth Down Conversions	2-3	2-3
Red-Zone: Scores-Chances	2-3 3-6	2-3 2-2
Touchdowns	1	2-2 1
Field Goals	2	1
Sacks By: Number-Yds	0-0	6-33
PAT Kicks	2-2	2-2
2Pts Conversions	0-0	0-0
Field Goals	4-5	3-4
Points off Turnover	0	3
. S.I.LO S.I. IGITIOVOI	0	J



2024 LSU Fighting Tigers

Numerical Roster

	ımericai Roster				01 400 EVD	HOMETOWN (MICH COMPON (PREMICH)
NO.	NAME Paris Shand	POS. DE	нт. 6-4	WT. 275	CLASS-EXP SR-1L	HOMETOWN (HIGH SCHOOL/PREVIOUS SCHOOL)
0	Zavion Thomas	WR	5-10	195	JR-TR	Toronto, Ontario, Canada (The Loomis Chaffee School/Arizona) Woodmere, La. (John Ehret HS/Mississippi State)
1	Aaron Anderson	WR	5-8	187	SO-1L	New Orleans, La. (Edna Karr HS/Alabama)
1	Ashton Stamps	СВ	6-0	190	SO-1L	Harvey, La. (Archbishop Rummel HS)
2	Jardin Gilbert	S	6-1	197	JR-TR	White Castle, La. (University HS/Texas A&M)
2	Kyren Lacy	WR	6-2	213	SR-2L	Thibodaux, La. (Thibodaux HS/UL-Lafayette)
3	Chris Hilton Jr.	WR	6-0	192	JR-2L	Zachary, La. (Zachary HS)
3	Sage Ryan	S	5-11	201	JR-3L	Lafayette, La. (Lafayette Christian Academy)
4	CJ Daniels	WR	6-2	205	GR-TR	Lilburn, Ga. (Parkview HS/Liberty)
4	Bradyn Swinson	DE	6-4	250	SR-1L	Douglasville, Ga. (Chapel Hill HS/Oregon)
6	Jordan Allen	S	5-11	199	SO-1L	Lafayette, La. (Lafayette Christian Academy)
6	Shelton Sampson Jr.	WR	6-4	195	FR-RS	Baton Rouge, La. (Catholic HS)
7	Harold Perkins Jr.	LB	6-1	225	JR-2L	New Orleans, La. (Cy Park HS)
8	Major Burns	S	6-2	200	SR-3L	Baton Rouge, La. (Madison Prep Academy/Georgia)
10	Rickie Collins	QB	6-2	205	FR-RS	Baton Rouge, La. (Woodlawn HS)
10	Dashawn Spears	S	6-3	208	FR-HS	Denham Springs, La. (Denham Springs HS)
11	PJ Woodland	CB	5-11	165	FR-HS	Hattiesburg, Miss. (Oak Grove HS)
12	JK Johnson	CB	6-1	185	JR-RS	St. Louis, Mo. (De Smet Jesuit HS/Ohio State)
12 13	Kyle Parker	WR	5-11 6-1	197 200	FR-RS JR-3L	Allen, Texas (Lovejoy HS)
14	Garrett Nussmeier Zy Alexander	QB CB	6-2	194	SR-1L	Lake Charles, La. (Marcus HS)
14	Trey'Dez Green	TE	6-7	245	FR-HS	Loreauville, La. (Loreauville HS/Southeastern Louisiana) Jackson, La. (Zachary HS)
15	AJ Swann	QB	6-2	212	JR-TR	White, Ga. (Cherokee HS/Vanderbilt)
15	Da'Shawn Womack	DE	6-5	260	SO-1L	Baltimore, Md. (St. Frances Academy)
16	Colin Hurley	QB	6-1	213	FR-HS	Jacksonville, Fla. (Trinity Christian Academy)
17	Jyaire Brown	CB	5-11	177	JR-TR	New Orleans, La. (Lakota West HS/Ohio State)
17	Jelani Watkins	WR	5-9	163	FR-HS	LaPlace, La. (Atascocita HS)
18	Greg Penn III	LB	6-2	234	SR-3L	Baltimore, Md. (DeMatha Catholic HS)
18	Josh Williams	RB	5-9	210	GR-4L	Houston, Texas (The Kinkaid School)
19	Javen Nicholas	WR	5-9	184	SO-1L	New Orleans, La. (St. Augustine HS)
19	Gabriel Reliford	DE	6-2	270	FR-HS	Shreveport, La. (Evangel Christian Academy)
21	Knox Dyson	QB	6-3	186	FR-HS	Owasso, Okla. (Owasso HS)
21	Michael Turner Jr.	CB	6-1	152	FR-HS	Kenner, La. (John Curtis HS)
22	John Emery Jr.	RB	6-0	220	GR-4L	St. Rose, La. (Destrehan HS)
22	Joel Rogers	S	6-0	202	FR-HS	St. Francisville, La. (West Feliciana HS)
23	Kylin Jackson	S	6-3	200	FR-RS	Clinton, La. (Zachary HS)
24	Landon Ibieta	WR	5-11	195	SO-SQ	Mandeville, La. (Mandeville HS)
24	Ju'Juan Johnson	S	5-11	203	FR-HS	Lafayette, La. (Lafayette Christian Academy)
25	Trey Holly	RB	5-7	192	FR-RS	Farmerville, La. (Union Parish HS)
25	Javien Toviano	CB	6-1	201	SO-1L	Arlington, Texas (Martin HS)
26 26	Cowinn Helaire Quad Wilson	WR S	5-9 5-9	165 160	SO-SQ	Lafayette, La. (Lafayette Christian Academy) New Orleans, La. (Brandeis HS/McNeese)
27		S	6-0	193	SR-SQ	Baton Rouge, La. (University HS/Auburn)
28	Austin Ausberry Bernard Causey III	CB	6-0	167	SO-TR FR-HS	New Orleans, La. (John F. Kennedy HS)
28	Kaleb Jackson	RB	6-0	235	SO-1L	Baton Rouge, La. (Liberty Magnet HS)
29	Caden Durham	RB	5-9	205	FR-HS	Oklahoma City, Okla. (Duncanville HS)
29	Wallace Foster IV	CB	5-10	175	FR-HS	New Orleans, La. (Warren Easton HS)
30	Xavier Atkins	LB	6-0	210	FR-HS	Houston, Texas (Summer Creek HS)
30	Malachi Lane	RB	6-0	224	JR-SQ	Spring Branch, Texas (Smithson Valley HS)
31	Nathan Dibert	PK	5-11	210	JR-2L	Hartland, Mich. (Hartland HS)
31	Jay'viar Suggs	DT	6-3	295	JR-TR	Flint, Mich. (Clarkston HS/Grand Valley St.)
32	Aeron Burrell	PK	6-2	190	FR-HS	Bossier City, La. (Parkway HS)
32	Joseph Ebun	RB	5-11	205	FR-RS	John's Creek, Ga. (Chattahoochee HS)
33	DK Kency Jr.	RB	5-7	175	FR-TR	Harvey, La. (Archbishop Shaw HS/Penn State)
33	West Weeks	LB	6-3	234	SR-2L	Watkinsville, Ga. (Oconee County HS/Virginia)
34	Damian Ramos	PK	6-2	190	JR-2L	Baltimore, Md. (St. Paul's HS)
34	Skip Velotta	S	5-9	205	GR-TR	Cleveland, Ohio (St. Ignatius HS/Notre Dame)
35	Sai'vion Jones	DE	6-6	280	SR-3L	Vacherie, La. (St. James HS)
36	Aidan Corbello	PK	5-8	198	FR-RS	New Orleans, La. (Jesuit HS)
37	Craig Walton Jr.	CB	5-11	170	FR-RS	Camden, N.J. (Camden HS)
38	Peyton Todd	Р	6-5	230	JR-SQ	West Monroe, La. (West Monroe HS)
39	Tyson Short	S	6-2	205	FR-RS	San Antonio, Texas (Brandeis HS)
40	Whit Weeks	LB	6-2	228	SO-1L	Watkinsville, Ga. (Oconee County HS)
41	Justin Echols	CB	6-2	175	JR-TR	Katy, Texas (Katy HS/Texas Wesleyan)
42	Davhon Keys	LB	6-0	230	FR-HS	Aledo, Texas (Aledo HS)
43	Ty'son Edwards	RB	5-11	212	GR-TR	Flower Mound, Texas (Marcus HS/Columbia)
44	Slade Roy	SNP	6-3	222	SR-2L	Charlotte, N.C. (South Mecklenburg HS/East Carolina)
45	Jake Davis	SNP	6-1	220	SO-SQ	Austin, Texas (Westwood HS)
45	GiVanni Peterson	TE	6-4	250	JR-1L	Highlands Ranch, Colo. (Valor Christian HS)
46 46	Badger Hargett Tylon Singleton	P LB	5-8 6-1	194 212	FR-RS FR-HS	Lafayette, La. (Ascension Episcopal HS)
48	Tylen Singleton Kolaj Cobbins	DE	6-2	233	FR-HS	Many, La. (Many HS) St. Rose, La. (Destrehan HS)
49	Jonathan Ferguson	SNP		230	JR-SQ	Sacramento, Calif. (Davis Senior HS)
+3	Ooriau iai 11 Ei gusti I	OINE	0-2	200	JIN JW	Javis Jel IIOI I ISJ

Alphabetical Roster

AI	phabetical Ro	ster
NO.	NAME	POS.
71	Tyree Adams	OL
14	Zy Alexander	CB
6	Jordan Allen	S
30	Aaron Anderson Xavier Atkins	WR LB
87	Joey August	DT
75	Braden Augustus	OL
27	Austin Ausberry	S
82	Kylan Billiot	WR
89	Bo Bordelon	OL
93	Ahmad Breaux	DE
17	Jyaire Brown	CB
8 32	Major Burns	S PK
73	Aeron Burrell Ethan Calloway	OT
66	Will Campbell	OL
97	Dylan Carpenter	DE
28	Bernard Causey III	CB
79	DJ Chester	OL
48	Kolaj Cobbins	JACK
10	Rickie Collins	QB
36	Aidan Corbello	PK
81	Landon Craig	TE
4	CJ Daniels	WR
45 75	Jake Davis Weston Davis	SNP OT
72	Garrett Dellinger	OL
31	Nathan Dibert	PK
29	Caden Durham	RB
21	Knox Dyson	QB
32	Joseph Ebun	RB
41	Justin Echols	CB
78	Coen Echols	OL
43	Ty'son Edwards	RB
22 49	John Emery Jr. Jonathan Ferguson	RB SNP
29	Wallace Foster IV	CB
70	Miles Frazier	OL
2	Jardin Gilbert	S
14	Trey'Dez Green	TE
90	Jacobian Guillory	DT
46	Badger Hargett	P
26	Cowinn Helaire	WR
88	Preston Hickey Chris Hilton Jr.	DT WR
25	Trey Holly	RB
16	Colin Hurley	QB
24	Landon Ibieta	WR
55	Jake Ibieta	DE
23	Kylin Jackson	S
28	Kaleb Jackson	RB
89	CJ Jackson	DE
12	JK Johnson	CB
24 98	Ju'Juan Johnson De'Myrion Johnson	S DT
35	Sai'vion Jones	DE
50	Emery Jones Jr.	OL
50	Kenzel Kelly	LB
42	Davhon Keys	LB
2	Kyren Lacy	WR
30	Malachi Lane	RB
92	Jalen Lee	DT
55	Khayree Lee Jr.	OL
85	Gabe Leonards	TE
56 52	Kimo Makane'ole Princeton Malbrue	DL JACK
84	Mac Markway	TE
53	Aaron McDaniel	OL
96	Dominick McKinley	DT
65		
	Paul Mubenga	OL
87 19	Noah Nash Javen Nicholas	WR WR

13 Garrett Nussmeier

QB

2024 LSU Fighting Tigers



Numerical Roster

50	Emery Jones Jr.	OL	6-6	315	JR-2L	Baton Rouge, La. (Catholic HS)
50	Kenzel Kelly	LB	5-10	235	SR-TR	South Bend, Ind. (Saint Joseph HS/Grand Valley St.)
52	Princeton Malbrue	DE	6-2	215	JR-2L	Carencro, La. (Lafayette Christian Academy/Northwestern St.)
52	Kobe Roberts	OL	6-5	300	SR-SQ	Buford, Ga. (Mill Creek HS)
54	Aaron McDaniel	OL	6-2	330	SR-TR	Oakdale, La. (Oakdale HS/McNeese)
55	Jake Ibieta	LB	6-1	230	FR-RS	Metairie, La. (Country Day HS)
55	Khayree Lee Jr.	OL	6-6	300	FR-HS	Harvey, La. (John Ehret HS)
56	Kimo Makane'ole	DT	6-4	297	JR-SQ	Niceville, Fla. (Niceville HS)
65	Paul Mubenga	OL	6-5	315	FR-RS	Buford, Ga. (Buford HS)
66	Will Campbell	OL	6-6	323	JR-2L	Monroe, La. (Neville HS)
67	Bo Bordelon	OL	6-6	310	SO-1L	Raceland, La. (Isidore Newman School)
70	Miles Frazier	OL	6-5	325	SR-2L	Chery Hill, N.J. (Milford Academy/Florida International)
71	Tyree Adams	OL	6-7	313	FR-RS	Marrero, La. (St. Augustine HS)
72	Garrett Dellinger	OL	6-5	322	SR-3L	Clarkston, Mich. (Clarkston HS)
73	Ethan Calloway	OT	6-7	315	FR-HS	Mooresville, N.C. (Lake Norman HS)
74	Braden Augustus	OL	6-2	305	FR-RS	Baton Rouge, La. (The Dunham School)
75	Weston Davis	OT	6-6	310	FR-HS	Beaumont, Texas (Beaumont United HS)
76	Christian Stamps	OL	6-1	320	FR-RS	Metairie, La. (Archbishop Rummel HS)
77	Ory Williams	OT	6-8	334	FR-HS	San Marcos, Texas (San Marcos HS)
78	Coen Echols	OL	6-3	318	FR-HS	Katy, Texas (Katy HS)
79	DJ Chester	OL	6-6	322	FR-RS	Conyers, Ga. (Eagle's Landing Christian Academy)
80	Isaiah Stone	WR	5-9	167	FR-RS	Smyrna, Ga. (Campbell HS)
81	Landon Craig	TE	6-3	228	FR-HS	New Orleans, La. (Brother Martin HS)
82	Kylan Billiot	WR	6-3	190	FR-HS	Houma, La. (Terrebonne HS)
85	Gabe Leonards	TE	6-2	225	JR-SQ	Crowley, La. (Notre Dame HS)
86	Mason Taylor	TE	6-5	255	JR-2L	Plantation, Fla. (St. Thomas Aquinas HS)
87	Joey August	DT	5-11	282	FR-RS	New Orleans, La. (The Willow School)
87	Noah Nash	WR	5-11	178	JR-SQ	Baton Rouge, La. (Catholic HS)
88	Ka'Morreun Pimpton	TE	6-6	242	SO-1L	Fort Worth, Texas (North Crowley HS)
88	Jalen Thomas	DT	6-0	268	JR-TR	Slidell, La. (Pope John Paul II HS/Memphis)
89	Bo Bordelon	OL	6-6	310	SO-1L	Raceland, La. (Isidore Newman School)
89	CJ Jackson	DE	6-4	240	FR-HS	Atlanta, Ga. (Tucker HS)
90	Jacobian Guillory	DT	6-2	320	SR-3L	Alexandria, La. (Alexandria Senior HS)
92	Jalen Lee	DT	6-3	296	SR-1L	Watson, La. (Live Oak HS/Florida)
93	Ahmad Breaux	DT	6-3	285	FR-HS	Ruston, La. (Ruston HS)
95	Shone Washington	DT	6-4	298	SO-JC	Terrytown, La. (Life of Christ Academy/East Mississippi CC)
96	Dominick McKinley	DT	6-6	315	FR-HS	Lafayette, La. (Acadiana HS)
97	Dylan Carpenter	DE	6-4	258	FR-RS	St. Amant, La. (St. Amant HS)
98	De'Myrion Johnson	DT	6-1	295	FR-HS	New Iberia, La. (Westgate HS)
99	Blake Ochsendorf	Р	6-7	220	GR-TR	Savage, Minn. (Prior Lake HS/Louisiana Tech)
99	Gio Paez	DT	6-3	305	GR-TR	Los Angeles, Calif. (William Amos Hough HS/Wisconsin)

Alphabetical Roster

99	Blake Ochsendorf	Р
99	Gio Paez	DT
12	Kyle Parker	WR
18	Greg Penn III	LB
7	Harold Perkins Jr.	LB
45	GiVanni Peterson	TE
88	Ka'Morreun Pimpton	TE
34	Damian Ramos	PK
19	Gabriel Reliford	DE
52	Kobe Roberts	OL
22	Joel Rogers	S
44	Slade Roy	SNP
3	Sage Ryan	CB
6	Shelton Sampson Jr.	WR
0	Paris Shand	DE
39	Tyson Short	S
46	Tylen Singleton	LB
10	Dashawn Spears	S
1	Ashton Stamps	CB
76	Christian Stamps	OL
80	Isaiah Stone	WR
31	Jay'viar Suggs	DT
15	AJ Swann	QB
4	Bradyn Swinson	JACK
86	Mason Taylor	TE
88	Jalen Thomas	DT
0	Zavion Thomas	WR
38	Peyton Todd	Р
25	Javien Toviano	CB
21	Michael Turner	CB
34	Skip Velotta	S
37	Craig Walton Jr.	CB
95	Shone Washington	DT
17	Jelani Watkins	WR
33	West Weeks	LB
40	Whit Weeks	LB
18	Josh Williams	RB
77	Ory Williams	OT
26	Quad Wilson	S
15	Da'Shawn Womack	DE
11	PJ Woodland	CB

Pronunciation Guide

NO.	NAME	PRONUNCIATION
82	Kylan Billiot	BILL-yaht
17	Jyaire Brown	JIE-ear
32	Aeron Burrell	air-in BER-ell
48	Kolaj Cobbins	cuh-LAHJ
72	Garrett Dellinger	dell-in-ger
31	Nathan Dibert	die-bert
32	Joseph Ebun	EE-bahn
78	Coen Echols	COE-in
90	Jacobian Guillory	Juh-cō-bē-an
55	Jake Ibieta	eye-bee-et-uh
24	Landon Ibieta	eye-bee-et-uh
98	De'Myrion Johnson	duh-MY-ree-un
24	Ju'Juan Johnson	Juh-WAHN
35	Sai'vion Jones	say-vee-ahn
42	Davhon Keys	duh-VON
2	Kyren Lacy	kie-ren
55	Khayree Lee Jr.	kie-ree
56	Kimo Makane'ole	key-moe mack-uh-nay-oh-lay

52	Princeton Malbrue	mahl-brew
65	Paul Mubenga	moo-bing-uh
13	Garrett Nussmeier	nuss-my-er
99	Blake Ochsendorf	ah-shin-dorf
99	Gio Paez	pie-ez
88	Ka'Morreun Pimpton	kuh-more-ee-un
34	Damian Ramos	RAH-mōz
19	Gabriel Reliford	RELL-ih-ferd
10	Dashawn Spears	duh-SHAWN
31	Jay'viar Suggs	JAY-vee-are
4	Bradyn Swinson	brayd-in
25	Javien Toviano	JAY-vee-un TOE-vee-ah-no
34	Skip Velotta	vuh-LAH-tuh
17	Jelani Watkins	juh-lah-nee
15	Da'Shawn Womack	duh-shawn

COACHES

COACHES	
Cortez Hankton	core-tez
Slade Nagle	nav-gull