# **2024 FOOTBALL GAME NOTES**

# **OLE MISS (6-2, 2-2 SEC)**

Rankings AP: #19   Coaches: #18	
Last Game W, 26-14 (vs. Oklahoma)	
Streak	
Head Coach Lane Kiffin	
Career Collegiate Record 101-51	
Years as College Head Coach 13th Season	
<b>Record at Ole Miss</b> 40-17	
Years at Ole Miss	
Record vs. Arkansas	

### ARKANSAS (5-3, 3-2 SEC)

Rankings AP: RV   Coaches: RV
Last Game W, 58-25 (at Mississippi State)
Streak
Head CoachSam Pittman
Career Collegiate Record
Years as College Head Coach 5th Season
Record at Arkansas
Years at Oklahoma5th Season
Record vs. Ole Miss

#### SERIES HISTORY

Series RecordArkansas leads 37-30-1*
Original Record Arkansas leads 37-32-1
In Fayetteville Arkansas leads 13-2
In Oxford
(original record) Ole Miss leads 10-6
At Neutral/Other Site Ole Miss leads 19-18-1*
(original record) Ole Miss leads 20-18-1
Last Meeting 2023, in Oxford
First Meeting
* - Wins vacated due to NCAA ruling

#### THE REBEL RECORD

First Year of Football: 1893 Season Playing Football: 130th All-Time Overall Record: 682-549-35 All-Time Bowl Record: 25-15 Total Bowl Appearances: 41 All-Time Overtime Record: 7-10







DATE: Nov. 2, 2024 TIME: 11 a.m. CT

**LOCATION:** Donald W. Reynolds Razorback Stadium • Fayetteville, Ark. **TV:** ESPN - Mark Jones (pxp), Roddy Jones (analyst), Quint Kessenich (sidelines) HOME RADIO: David Kellum (pxp), Harry Harrison (analyst), John Darnell (sidelines)

# WHAT TO WATCH FOR

- This is the 71st meeting all-time between Ole Miss and Arkansas dating back to 1908.
- The Razorbacks hold a 37-30-1 series lead ... The original series record is 37-32-1 with Ole Miss wins in 2012 and 2013 being vacated due to NCAA ruling.
- Five of the last nine in the series have been decided by four points or fewer, and the home team has won the last five.
- Head coach Lane Kiffin (40-17) recently became the fastest coach to 40 wins in Ole Miss history.
- Lane Kiffin (101) is one of three active SEC head coaches with 100 FBS wins (Brian Kelly, 192; Kirby Smart, 100).
- The Rebels are 35-12 overall since 2021 and rank third among all SEC schools in wins in that span.
- Ole Miss leads or ties the FBS lead in six defensive categories, including scoring defense (11.0), rushing defense (76.6 ypg) and TFL (81) ... The Rebels average 10.1 TFL for 43.0 yards lost per game.
- DE Suntarine Perkins is tied for the SEC lead in sacks at 8.5, already tied for ninth in Ole Miss single-season history.
- Ole Miss' five main defensive line starters (Ivey, Nolen, Peques, Perkins, Umanmielen) own 43.5 TFL and 24.0 sacks.
- Ole Miss owns four top-50 PFF defenders, led by No. 1 rated defender LB Chris Paul Jr. (91.2).
- Ole Miss leads the SEC and ranks FBS top-10 in 12 offensive categories, including total offense (538.1 ypg).
- QB Jaxson Dart leads the SEC in seven categories and at 24-9 is one win shy of becoming Ole Miss' modern era starting QB leader in wins.
- Dart (10,243) is 236 yards away from passing Bo Wallace (10,478) as Ole Miss' all-time total offense leader.
- DT JJ Pegues owns five rushing TD on the season, making him one of two FBS DL since 2015 with at least five.
- Ole Miss owns the SEC's fastest offense at 22.9 seconds per play (FBS No. 6).







Ole Miss leads the FBS in both tackles for loss (81) and lost yardage (344), averaging 10.1 TFL for 43.0 yards per game.

ESPN

QB Jaxson Dart (10,243) rests 236 yards away from passing Bo Wallace (10,478) for Ole Miss' all-time total offense record.

DE Suntarine Perkins' 4.0 sacks against Oklahoma rank as the most by a Rebel defender since 1993.



Aua. 31 W. 76-0 SECN+/ESPN+

Sept. 7 W, 52-3 SECN

Sept. 14 W, 40-6 The CW

Sept. 21 W, 52-13 SECN

L, 17-20 W, 27-3 ABC

Oct. 12 26-29 (OT) ABC

Oct. 26 W, 26-14 ESPN

2:30 p.m. 11 a.m. ABC

**FSPN** 

Nov. 23 11 a.m. ABC or ESPN

Nov. 29 2:30 p.m. ABC

#### **OLE MISS ATHLETICS COMMUNICATIONS**

- Kyle Campbell .....Associate A.D. for Brand Strategy Email: kyle@olemiss.edu
- Duties: Head Coach, Institutional Credentials Brad Sheffield ...... Director Email: brads@olemiss.edu
- Duties: Notes, Digital Program, Stats, Interviews Sebastian Manzanares . Communications Assistant
- Email: sgmanzan@go.olemiss.edu Duties: Flipcards
- Kyle Birnbrauer .....Assistant Director Email: kyleb@olemiss.edu
- Alex McKeon.....Assistant Director Email: ammckeon@olemiss.edu
- Mike Swartz.....Assistant Director Email: mgswartz@olemiss.edu
- TBD .....Assistant Director Email: TBD
- Jack Luxmore..... Communications Assistant Email: jtluxmor@go.olemiss.edu
- Emma Trainor ..... Communications Assistant Email: egtraino@go.olemiss.edu

#### QUICK FACTS

School: Ole Miss (University of Mississippi) Nickname: Rebels Location: Oxford, Mississippi Founded: Nov. 6, 1848 Enrollment: 24,710 (Fall 2023) Colors: Cardinal Red (PMS 186) & Navy Blue (PMS 2767) **Conference:** Southeastern (SEC) Stadium: Vaught-Hemingway Stadium/Hollingsworth Field Capacity/Playing Surface: 64,038/Natural Grass Chancellor: Dr. Glenn Boyce Athletics Director: Keith Carter Faculty Representative: Ron Rychlak Athletics Department Phone: (662) 915-7241 University Website: www.OleMiss.edu Athletics Website: www.OleMissSports.com Gameday/Ticketing Website: www.OleMissGameday.com

### **OLE MISS**

 The University of Mississippi

 No. 1 Most Beautiful Campus (Newsweek)

 Top 20 Best Buy Colleges (Forbes)

 Top 10 Safest Campuses in the Nation (CollegeSafe.com)

 Top 10 Accountancy School (Public Accounting Report)

 Top 5 Law School for value & job placement (National Jurist)

 Carnegie R-1: Doctoral University - Highest Research Activity

#### Tailgating in The Grove

Nation's No. 1 Tailgating School (Sports Illustrated) "The Holy Grail of tailgating sites" (The Sporting News) "The mother and mistress of outdoor ritual mayhem" (New York Times)

#### OXFORD, MISSISSIPPI

- No. 1 College Town in America (ESPN)
- No. 2 College Town in America (Livability.com)
- No. 2 College Football Town (NCAA.com)
- No. 4 Best Southern College Town (Southern Living)
- Top 6 College Towns in America (USA Today)
- No. 7 College Football Town (Sports Illustrated)
- Top 10 Coolest College Towns in America (Travel & Leisure)

	(	ILE MISS MEDIA SC	HEDULE GAME WEEK	(	
SUNDAY	MONDAY	TUESDAY	WEDNESDAY	THURSDAY	FRIDAY
• No practice	<ul> <li>Practice closed</li> <li>Coach Kiffin press conference at 11:45 a.m. CT</li> <li>Players available following Coach Kiffin</li> </ul>	<ul> <li>TBA practice availability for media for select periods</li> <li>Players available after practice at approximately noon CT</li> </ul>	<ul> <li>Practice closed</li> <li>Coach Kiffin available on SEC teleconference (noon CT)</li> </ul>	<ul> <li>Practice closed</li> <li>No interviews</li> <li>Reb Talk radio show 6 p.m. at Boure</li> </ul>	<ul> <li>Practice closed</li> <li>No interviews</li> </ul>

MATIANS

**PRESS CONFERENCES/INTERVIEWS:** Ole Miss will hold its weekly fall press conference each Monday of the regular season beginning at 11:45 a.m. CT, beginning with head football coach Lane Kiffin. The press conference is streamed live on SEC Network+ (ESPN App). Players will follow Coach Kiffin at the Monday press conference. Select players will be also available at approximately noon on Tuesday, while Coach Kiffin will be available Wednesday on the SEC teleconference (noon). There is no media availability on Thursday or Friday. Times are subject to change.

SEC WEEKLY TELECONFERENCE: Coach Kiffin will be available on the weekly Southeastern Conference teleconference every Wednesday at noon, beginning week one and concluding the final week of the regular season. The number is available through the SEC office at 205-458-3000.

**PRACTICES:** Practice footage is available periodically on the Ole Miss FTP site. At open practices, video is permitted for stretch only, and use of footage from practices must be limited to three minutes per day. Photographers must use tight shots and no formations.

**WORKING CREDENTIALS:** To request game credentials, go to Ole Miss' online credentialing site: www.sportssystems.com/OleMiss. Credential requests must be made as early as possible by the sports director of each media outlet and are limited to those media who will be attending the game in a working capacity. Media must approve the SEC Media Policy before requesting credentials. Media credentials are allotted on the following basis: 1) websites whose primary purpose is to gather and disseminate news and who have an affiliation with a nationally recognized media entity/network; 2) daily newspapers; 3) network affiliate television stations; 4) magazines, non-broadcast radio stations and weekly newspapers.

**PARKING:** Gameday media parking will be located in the garage adjacent to The SJB Pavilion. Each pass is for a specific numbered parking spot. Cars parked in the wrong spot will be towed. Parking passes may not be picked up at media will-call and must be requested during credential application process.

**MEDIA GATE/WILL-CALL:** Media will enter Gate 35 on the west side of the stadium beginning three hours prior to kickoff. The media will-call table will be located beside the elevators on the concourse level of The SJB Pavilion. Photographers may receive a vest at this location.

**PHOTOGRAPHERS/SIDELINE ACCESS:** All photographers must wear a photo vest in order to be admitted to the sidelines. This may be received beside the elevators on the concourse level of The SIB Pavilion. Gameday flip cards will be available there or in the photo workroom, which is located next to the visiting team locker room off the southeast corner of the field. Per NCAA rules, images or likeness of current student-athletes may not be sold, distributed or used for commercial purposes without appropriate consent.

**SIDELINE ACCESS:** Excluding select portions of the game, media sideline access is reserved for photographers/videographers. Credentialed photographers/videographers who arrive at media will-call without proper equipment will not be granted a vest for sideline access. When on the sideline, media must remain outside the bench area and may not shoot behind the benches. During pre-game activities, media must remain in the designated area, as posted in the photo workroom, until the team leaves the field after warm-ups.

**VIDEO CONTENT:** Press conferences, media opportunities, practices and any form of competition may not be broadcast live, including Facebook Live and related media, without prior consent of the athletics department. Use of footage from practices is limited to three minutes per day. This includes content obtained via FTP. Press conferences, practice footage and other content are available for media on the Rebels' official YouTube page: www.youtube.com/OleMissSports/videos. Ole Miss also offers free FTP downloads of this content for television stations to use during regularly scheduled newscasts. All content should be credited to Ole Miss Sports Productions.

**RECRUITS:** Per NCAA rules, media are not permitted to have contact with a prospect or family members of a prospect during their official visit, including prospects in attendance at practice or games. In addition, media are forbidden from videoing or photographing prospects during their visit. Media are also asked to make every effort to keep distance from prospects on campus, including at practice, during pre-game activities on the sidelines and in the stands.

**RADIO RIGHTS:** The radio rights to Ole Miss Football are provided by Learfield in partnership with TeleSouth Communications Inc. Visiting networks planning to originate from Vaught-Hemingway Stadium/Hollingsworth Field are issued credentials by the Ole Miss Athletics Communications office. Broadcast lines should be ordered through AT&T (1-877-438-0041). Visiting networks may also wish to contact Cabell Philpott with Learfield (336-831-0719 or cabell.philpott@imgworld.com), concerning the SEC's network agreement.

**RADIO/TELEVISION SHOW:** The RebTalk radio show gives fans the opportunity to ask Coach Kiffin questions concerning Ole Miss Football. The talk show, hosted by David Kellum, will air every Thursday during the season at 6 p.m. "The Season: Ole Miss Football" is an award-winning, weekly 30-minute show produced by Ole Miss Sports Productions. It debuts Wednesdays at 6 p.m. CT on OleMissSports.com and airs on ESPNU.

#### HONORING FOOTBALL LEGEND MONTE KIFFIN: 1940-2024



This season, the Rebels will wear helmet decals in memory of coaching legend **Monte Kiffin**, who passed away on July 11. Kiffin coached football for 55 years, which includes 29 seasons in the NFL where he became known for his prowess as a defensive mastermind -- culminating in a Super Bowl victory with the Tampa Bay Buccaneers. In recent years, Monte had spent time in Oxford with his son, current Ole Miss head coach **Lane Kiffin**, serving as a mentor to the Rebel coaching staff and as a frequent and delightful sight up and down the halls of the Manning Center and around the Ole Miss campus.

# (DIDI/BASS

GAM	F Q-	AR	KANS	21	12
или	LU.		MILE	<b>UND</b>	U U

		TEAM STATISTICS		
OLE MISS	OPPONENT	CATEGORY	ARKANSAS	OPPONENT
316	88	Total Points	266	174
201	150	First Downs	206	152
85	45	By Rushing	91	44
106	80	By Passing	103	87
10	25	By Penalty	12	21
1,473	613	Rushing Yards	1,594	959
303	288	Rushing Attempts	303	263
4.9	2.1	Yards Per Rush	5.3	3.6
184.1	76.6	Rushing Yards Per Game	199.3	119.9
2,832	1,742	Passing Yards	2,266	1,834
183-269	173-292	Pass Completions-Attempts	165-268	155-255
354.0	217.8	Passing Yards Per Game	283.3	229.3
4,305	2,355	Total Offense	3,860	2,793
572	580	Total Offensive Plays	571	518
538.1	294.4	Total Offense Per Game	482.5	349.1
10-5	10-6	Fumbles-Lost	19-6	6-4
68-686	54-479	Penalties-Yards	53-472	58-500

INDIVIDUAL STATISTICS

			-						
OLE MISS					ARKANSAS				
Rushing	Att.	Yds.	Avg.	TD	Rushing	Att.	Yds.	Avg.	TD
Henry Parrish Jr.	120	656	5.5	10	Ja'Quinden Jackson	104	592	5.7	10
Matt Jones	43	222	5.2	3	Taylen Green	95	395	4.2	5
Jaxson Dart	67	207	3.1	3	Braylen Russell	43	302	7.0	2
Passing	Comp.	Att.	Yds.	TD/Int.	Passing	Comp.	Att.	Yds.	TD/Int.
Jaxson Dart	173	245	2,695	15/3	Taylen Green	151	249	2,056	11/7
Austin Simmons	10	21	137	1/0	Malachi Singleton	10	14	151	0/0
Walker Howard	0	2	0	0/0	KJ Jackson	4	4	59	0/0
Receiving	Rec.	Yds.	Avg.	TD	Receiving	Rec.	Yds.	Avg.	TD
Tre Harris	59	987	16.7	6	Andrew Armstrong	49	722	14.7	1
Cayden Lee	31	488	15.7	1	Isaiah Sategna	27	383	14.2	1
Antwane Wells Jr.	20	410	20.5	4	Tyrone Broden	14	195	13.9	1
Punting	No.	Yds.	Avg.	Long	Punting	No.	Yds.	Avg.	Long
Fraser Masin	20	931	46.6	64	Devin Bale	19	926	48.7	66
Punt Returns	No.	Yds.	Avg.	Long	Punt Returns	No.	Yds.	Avg.	Long
Micah Davis	14	99	7.1	26	Isaiah Sategna	5	47	9.4	33
<b>Kickoff Returns</b>	No.	Yds.	Avg.	Long	Kickoff Returns	No.	Yds.	Avg.	Long
Micah Davis	3	62	20.7	25	Isaiah Sategna	2	46	23.0	30
Scoring	TD	FG	PAT	Total	Scoring	TD	FG	PAT	Total
Caden Davis	-	15-18	37-39	82	Ja'Quinden Jackson	10	-	-	60
Henry Parrish Jr.	10	-	-	60	Kyle Ramsey	-	7-12	23-23	44
Tre Harris	6	-	-	36	Taylen Green	5	-	-	30
Tackles	UT-AT	тт	TFL	Other	Tackles	UT-AT	тт	TFL	Other
Chris Paul Jr.	35-25	60	9.0	7 QBH	Xavian Sorey	23-37	60	4.0	1 SACK
TJ Dottery	30-23	53	2.0	1 FR	Doneiko Slaughter	32-20	52	2.0	5 PBU
Suntarine Perkins	25-16	41	12.0	8.5 SACKS	Jayden Johnson	20-22	42	3.0	1 FF
Khari Coleman	18-17	35	0.0	1 FF	TJ Metcalf	22-17	39	0.0	3 INTS
					1				

### LAST FIVE GAMES AGAINST ARKANSAS

**Oct. 7, 2023 • Oxford, Miss. • #15 Ole Miss 27, Arkansas 20** Ole Miss held Arkansas to 288 total yards of offense, the fewest for Ole Miss against an SEC opponent since 2019 en route to a 27-20 win. The Rebels held Arkansas to just 36 yards on the ground, the fewest yielded by Ole Miss against an SEC opponent since 2014. Ole Miss' defense shined all around, finishing with a season-high five sacks and two interceptions.

Nov. 19, 2022 • Fayetteville, Ark. • Arkansas 42, #14 Ole Miss 27 Ole Miss tallied 703 total yards of offense, including 463 yards on the ground, but fell in an early hole and drop the SEC road contest 42-27 to Arkansas. Quinshon Judkins and Zach Evans became the first two Rebels to eclipse the 200-yard rushing mark in the same game. Ultimately, the Razorback ground game was just as effective as Arkansas held on for the win.

Oct. 9, 2021 • Oxford, Miss. • #17 Ole Miss 52, #13 Arkansas 51 In a back-and-forth shootout, Ole Miss and Arkansas combined for just shy of 700 rushing yards as the Rebels just edged the Razorbacks in a wild victory. Ole Miss claimed a 24-14 advantage out of halftime, but Arkansas fought back to tie the game four separate times in the second half. Ultimately, the Hogs attempted to break the tie with a two-point conversion on the game's final play, but the Rebel secured the victory. Oct. 17, 2020 • Fayetteville, Ark. • Arkansas 33, Ole Miss 21 The Ole Miss offense had scored 35 or more points in each of their first three games in 2020, but the Arkansas defensive gameplan befuddled the Rebel air attack, resulting in six interceptions for the Razorbacks. Despite the heavy turnovers, the Rebels were right in the game, trailing by five with the ball late in the fourth quarter—but the sixth interception of the game from Matt Corral was returned by Grant Morgan for six Razorback points, sealing the Rebel defeat.

#### Sept. 7, 2019 • Oxford, Miss. • Ole Miss 31, Arkansas 17

A balanced offensive attack and the revamped Ole Miss defense took center stage against Arkansas, powering the Rebels to a 31-17 victory in the 2019 SEC opener at Vaught-Hemingway Stadium on Saturday. The Rebels (1-1, 1-0 SEC) stymied the Razorbacks to 361 yards of total offense, the fewest allowed by Ole Miss since stifling UT Martin to 334 yards on Sept. 9, 2017. Ole Miss had a superb day on offense as well, tallying 483 yards behind big days from quarterback Matt Corral and running back Scottie Phillips.

### TOP REBEL PERFORMANCES VS. ARKANSAS

Rushing Yards: Quinshon Judkins, 24-214 (TD); 11-19-2022 Passing Yards: Bo Wallace, 27-32-2-416 (3 TDs); 11-9-2013 Receptions: Elijah Moore 11-113 (TD); 10-17-2020 Receiving Yards: Donte Moncrief, 7-149 (TD); 11-9-2013 All-Purpose: Deuce McAllister, 317; 11-6-1999 Total Offense: Jordan Ta'amu, 528, 10-13-2018

#### **SERIES HISTORY**

Arkansas	leads	37-30-1

Original Record:	37-32-1 Arkansas
In Fayetteville:	13-2 Arkansas
In Oxford:	9-6 Ole Miss
In Memphis:	8-5 Arkansas
In Little Rock:	8-6-1 Ole Miss
In Jackson:	4-4 Tied
In New Orleans -1:	2-0 Ole Miss
1 - 1962 and 1969 Sugar Bowls	

Longest Ole Miss Win Streak: 6, 1958-	1969
Longest Arkansas Win Streak: 5, 1985-	1989
Largest Margin of Victory: 28, twice, (28-0) 1952	3 and
	nphis
Largest Margin of Defeat:	xford

Year	SiteScore	Year	SiteScore
1908	FayettevilleL, 0-33	2000	Fayetteville W, 38-24
1913	Little Rock W, 21-10	2001	Oxford L, 56-58 (7ot)
1914	Little RockW, 13-7	2002	FayettevilleL, 28-48
1924	Little RockL, 0-20	2003	OxfordW, 19-7
1926	FayettevilleL, 6-21	2004	FayettevilleL, 3-35
1928	OxfordW, 25-0	2005	OxfordL, 17-28
1937	Memphis L, 6-32	2006	FayettevileL, 3-38
1938	Memphis W, 20-14	2007	OxfordL, 8-44
1940	MemphisL, 20-21	2008	Fayetteville W, 23-21
1941	MemphisW, 18-0	2009	Oxford W, 30-17
1942	Memphis L, 6-7	2010	FayettevilleL, 24-38
1944	MemphisL, 18-26	2011	OxfordL, 24-29
1945	Memphis L, 0-19	2012	Little Rock W, 30-27 ^
1946	MemphisW, 9-7	2013	Oxford W, 34-24^
1947	MemphisL, 14-19	2014	FayettevilleL, 0-30
1952	Little RockW, 34-7	2015	Oxford L, 52-53 (ot)
1953	MemphisW, 28-0	2016	FayettevilleL, 30-34
1954	Little RockL, 0-6	2017	OxfordL, 37-38
1955	OxfordW, 17-7	2018	Little Rock W, 37-33
1956	Little RockL, 0-14	2019	Oxford W, 31-17
1957	Memphis L, 6-12	2020	FayettevilleL, 21-33
1958	Little Rock W, 14-12	2021	Oxford W, 52-51
1959	MemphisW, 28-0	2022	FayettevilleL, 27-42
1960	Little RockW, 10-7	2023	Oxford W, 27-20
1961	JacksonW, 16-0	^ Res	ult vacated by NCAA ruling
1962	New Orleans -1 W, 17-13	1 Suga	ar Bowl
1969	New Orleans -1 W, 27-22		
1981	JacksonL, 13-27		
1982	Little RockL, 12-14		
1983	Jackson W, 13-10		
1984	Little Rock T, 14-14		
1985	JacksonL, 19-24		
1986	Little RockL, 0-21		
1987	JacksonL, 10-31		
1988	Little RockL, 13-21		

	sactoon minine, to or
1988	Little RockL, 13-21
1989	JacksonL, 17-24
1990	Little Rock W, 21-17
1991	Jackson W, 24-17
1992	Little RockW, 17-3
1993	JacksonW, 19-0
1994	FayettevilleL, 7-31
1995	Memphis L, 6-13
1996	FayettevilleL, 7-13
1997	OxfordW, 19-9
1998	FayettevilleL, 0-34

1999 Oxford...... W, 38-16

9: ARK	ANSAS 1 4	0/2/1/20
P	JAXSON DART 6-2   225   Sr.   Kaysville, Utah	LAST GAME: Completed 22-of-30 passes for 311 yards and one touchdown vs. Oklahoma NOTES: Three-year starter for the Rebels who ranks tied for first at Ole Miss in 300-yard games (12), second
	COMP         ATT         YDS         TD/INT           173         245         2,695         15/3	in total offense (10,245), third in passing yards (9,033), third in passing TDs (58) and fourth in total TDs (70) Maxwell, Walter Camp, Davey O'Brien, Unitas, Manning award watch lists Transferred from USC in 2022.
	HENRY PARRISH JR. 5-10   185   Sr.   Goulds, Fla.	LAST GAME: Rushed 15 times for 44 yards and one touchdown vs. Oklahoma
	ATT         YDS         AVG         TD           120         656         5.5         10	<b>NOTES:</b> Originally started career at Ole Miss in 2020 before transferring after the 2021 season Has appeared in 52 career collegiate games with 31 of those coming at Ole Miss 25 career rushing touchdowns Transferred from Miami.
	ULYSSES BENTLEY IV 5-10   200   Sr.   Houston, Texas	- LAST GAME: Tallied five carries for five yards vs. Oklahoma
	ATT YDS AVG TD	<b>NOTES:</b> Has appeared in 52 career games, with 27 of those coming at Ole Miss 24 career rushing touchdowns Doak Walker and Earl Campbell Tyler Rose Award preason watch lists Graduated from Ole
	32 174 5.4 1	Miss with a degree in multi-disciplinary studies Transferred from SMU in 2022.
	<b>TRE HARRIS</b> 6-3   210   Sr.   Lafayette, La.	<b>LAST GAME:</b> Did not play vs. Oklahoma due to injury <b>NOTES:</b> Bilitenikoff Award watch list Has 3,489 career receiving yards and 28 TDs Tallied 900 yards
	REC YDS AVG TD	receiving in both 2022 (Louisiana Tech) and 2023 (Ole Miss) Graduated from Ole Miss with a degree in
	59 987 16.7 6	general business Transferred from Louisiana Tech in 2023.
1=	ANTWANE "JUICE" WELLS 6-0   205   Sr.*   Richmond, Va.	<b>LAST GAME:</b> Hauled in three catches for 54 yards in win over Oklahoma <b>NOTES:</b> Tabbed preseason All-American and SEC Newcomer of the Year by College football news Has tal-
	REC YDS AVG TD	lied 4,089 receiving yards and 32 TDs in his career Senior Bowl watch list Earned All-SEC and honorable
		mention All-America honors for South Carolina in 2022 Transferred from South Carolina.
	<b>CAYDEN LEE</b> 5-11   175   So.   Kennesaw, Ga.	LAST GAME: Registered four catches for 59 yards vs. Oklahoma NOTES: Played in 18 career games at Ole Miss Appeared in 10 games, with one start as a true freshman
	REC YDS AVG TD	in 2023 Rated a four-star prospect by Rivals coming out of high school and ranked as the No. 36 wide
	31         388         15.7         1           CADEN PRIESKORN         1         1         1         1	receiver in the nation.
6	6-6   255   Sr.   Lake Orion, Mich.	<b>LAST GAME:</b> Hauled in a team-high five catches for 71 yards and one TD vs. Oklahoma <b>NOTES:</b> Mackey Award watch list Preseason All-America selection Has appeared in 47 career games
	REC         YDS         AVG         TD           17         274         16.1         2	at both Ole Miss and Memphis Tallied 13 receiving TDs over last 30 games Graduated from Ole Miss with a degree in multi-disciplinary studies Transferred from Memphis in 2023.
	DIEGO POUNDS	- · · ·
	6-6   340   Jr.   Raleigh, N.C.	<b>LAST GAME:</b> Earned fourth straight start against Oklahoma <b>NOTES:</b> Has appeared in 26 collegiate games at both Ole Miss and North Carolina, including 12 starts
	GS         RUSH/G         PASS/G         PPG           4         184.1         354.0         39.5	All, 1,236 career snaps have come at left tackle Earned a pass-blocking grade of 74 from PFF during 2023 season at UNC Transferred from North Carolina.
	NATE KALEPO	LAST GAME: Made eighth start at Ole Miss and 23nd of his career vs. Oklahoma
172	6-6   335   Sr.   Renton, Wash. GS RUSH/G PASS/G PPG	<b>NOTES:</b> Seasoned veteran who has appeared in 60 collegiate games, with 26 career starts Was a member of the 2023 Washington team that played in the national title game Helped Husky o-line win the Joe
	as         184.1         354.0         39.5	Moore Award for best offensive line unit in college football Transferred from Washington.
6	REECE MCINTYRE	LAST GAME: Made 12th career start, ninth at center, against Oklahoma
	6-5   320   Sr.   Buford, Ga. GS RUSH/G PASS/G PPG	<b>NOTES:</b> Has played in 55 career games with 11 starts on the offensive line as both center and guard Graduated from Ole Miss with a degree in multi-disciplinary studies Earned all-state honors in high school
	8 184.1 354.0 39.5	in both football and baseball.
	JULIUS BUELOW 6-8   320   Sr.   Kapolei, Hawaii	LAST GAME: Made seventh start at Ole Miss and 21st of his career vs. Oklahoma
	GS RUSH/G PASS/G PPG	<b>NOTES:</b> Has appeared in 28 career games, with seven starts on the o-line for Ole Miss Helped Husky o-line win the Joe Moore Award for best offensive line unit in college football Earned Pac-12 Academic
	7 184.1 354.0 39.5	Honor Roll accolades in 2022 Transferred from Washington.
	MICAH PETTUS 6-7   350   Sr.   Madison, Ala.	LAST GAME: Did not play vs. Oklahoma due to injury
NE	GS RUSH/G PASS/G PPG	<b>NOTES:</b> Has played in 28 career games at Ole Miss with 24 starts on the offensive line Senior Bowl watch list Athletic Director's Honor Roll in fall 2022 and spring 2023 Graduated from Ole Miss with
	7 200.6 360.1 41.4	a degree in general business.
	CADEN DAVIS 6-2   210   Sr.*   Coppell, Texas	LAST GAME: Was 2-for-2 in field goal attempts vs. Oklahoma, including a long of 42 yards
V R	FG LONG PAT PTS	<b>NOTES:</b> 15-for-18 on field goals this season Big-leg kicker who has registered 123 touchbacks in 146 kickoffs (84 percent) during his two years at Ole Miss Graduated from Texas A&M in 2022 with a degree
New .		in supply chain management in 2022 Transferred from Texas A&M in 2023.

2/1		s,	OX	GAME 9: ARKANSAS   5
	JARED IVEY           6-6   285   Sr.   Su           TACKLES         TFL           21         7.0	wanee, Ga. <b>SACK</b> 5.0	<b>QBH</b> 4	<b>LAST GAME:</b> Tallied three tackles, one TFL, one fumble forced and one fumble recovery vs. Oklahoma <b>NOTES:</b> 53 career games played, 39 starts, 144 tackles, 30.0 TFL and 15.5 sacks across Ole Miss and Georgia Tech Preseason second team All-SEC selection by media Senior Bowl watch list Received scholarship offers to play Division I college basketball Transferred from Georgia Tech in 2022.
			<b>QBH</b> 3	<b>LAST GAME:</b> Registered one tackles and one quarterback hurry vs. Oklahoma <b>NOTES:</b> 30 career games played with 22 career starts 16.0 career TFL and 7.5 sacks Walter Camp, Nagurski, Lombardi and Outland preseason watch list Preseason second team All-America selection Unanimous five-star transfer and nation's No. 2 overall transfer Transferred from Texas A&M.
<b>E</b>	JJ PEGUES           6-2         325         Sr.         0x           TACKLES         TFL           27         10.5	ford, Miss. <b>SACK</b> 2.5	<b>QBH</b> 4	LAST GAME: Tallied six tackles, three TFL, two sacks and one rushing TD vs. Oklahoma NOTES: Has recorded 23.5 TFL and nine sacks in 56 career games Has five rushing TDs in 2024 2024 Chucky Mullins Courage Award winner Will wear No. 38 at home and No. 89 on the road Member of the 2024 AFCA Good Works Team Wuerffel Trophy semifinalist Transferred from Auburn in 2022.
			<b>QBH</b> 5	<b>LAST GAME:</b> Recorded three tackles and two sacks in win over Oklahoma <b>NOTES:</b> 51 career games played with 28 starts on the defensive line Started 24 games over four years at Florida Bednarik Award preseason watch list Preseason All-America selection by Athlon and College football news Senior Bowl watch list Transferred from Florida.
	TJ DOTTERY           6-1   225   So   Mo           таскиез         TFL           53         2.0	ntgomery, Ala <b>QBH</b> 4	<b>FR</b>	LAST GAME: Earned the start and registed 10 tackles and one quarterback hurry vs. Oklahoma NOTES: Sat out all of the 2023 regular season due to NCAA transfer rules Played in 2023 Peach Bowl vs. Penn State Appeared in four games for Clemson in 2022 before earning a redshirt Transferred from Clemson in 2023.
E			a. <b>QBH</b> 1	LAST GAME: Recorded eight tackles in reserve role vs. Oklahoma NOTES: 50 games played, 32 starts, 177 tackles, 31.0 TFL in career Started 12 games in 2023 for the Rebels, tallying 48 total tackles Senior Bowl watch list Graduated from Ole Miss with a degree in multi-disciplinary studies Earned Freshman All-America honors in 2020 Transferred from TCU in 2022.
			<b>QBH</b> 7	LAST GAME: Led the team with 12 tackles, one TFL and one fumble recovery vs. Oklahoma NOTES: Senior Bowl watch list Notched 156 total tackles (79 solo), 19.0 TFL, 6.5 sacks, one forced fumble and one pass breakup in his Arkansas career Appeared in 28 games and made 11 starts as a key defensive contributor in three seasons with the Razorbacks Transferred from Arkansas.
Ô,	TREY AMOS           6-1         190         Sr.         Ne           TACKLES         TFL           32         2.0	w Iberia, La. INT 3	<b>PBU</b> 10	<b>LAST GAME:</b> Started at cornerback and registered three tackles and one pass breakup vs. Oklahoma <b>NOTES:</b> Has appeared in 55 career games with 20 starts over five seasons at Ole Miss, Alabama and Louisiana Preseason All-SEC second team selection by College football news Senior Bowl watch list Transferred from Alabama.
	JADON CANADY           5-10         175         Jr.         Ja           TACKLES         TFL           25         2.5	cksonville, Fla	a. <b>PBU</b> 10	LAST GAME: Started at cornerback and tallied one pass breakup in win over Oklahoma NOTES: Has appeared in 30 career games with 27 starts at both Ole Miss and Tulane 102 total tackles over four seasons Saw action in seven games in 2023 for Tulane, registering 20 tackles Transferred from Tulane in 2023.
	YAM BANKS           5-11   210   Sr.   R           TACKLES         TFL           15         1.5	idgeland, Mis INT 0	s. <b>PBU</b> 3	<b>LAST GAME:</b> Started at safety and registered three tackles and one pass breakup vs. Oklahoma <b>NOTES:</b> 53 games played, 41 starts, 162 tackles, 20 pass breakups and seven INTs in career Started all 13 games for South Alabama in 2023 Named third team All-Sun Belt in 2023 for the Jaguars Transferred from South Alabama.
			<b>PBU</b> 2	LAST GAME: Started in the secondary and registered nine tackles, one forced fumble and one PBU vs. OU NOTES: 44 games played, 35 starts, 161 tackles, 23 pass breakups and nine INTs in career Earned second- team All-SEC honors for the Rebels in 2023 after tallying 65 tackles and three interceptions Led Miami (Ohio) in PBUs in 2022 (10) Transferred from Miami (Ohio) in 2023.
	TREY WASHINGTON           5-10   205   Sr.   Trussville, Ala.           TackLes         TFL         PBU         QBH           33         3.0         7         2		<b>QBH</b> 2	<b>LAST GAME:</b> Registered six tackles and one pass breakup vs. Oklahoma <b>NOTES:</b> Has played in 46 career games with 23 starts over four seasons Preseason All-SEC selection by College Football News Named to the SEC Fall Academic Honor Roll in 2022 and 2023 Named to the Dean's Honor Rolls in spring 2021 and fall 2023 Senior Bowl watch list.
60	PUNTS AVG	bane, Austra	IN 20	LAST GAME: Tallied four punts for an average of 53.0 yards with a long of 64 yards vs. Oklahoma NOTES: Has 20 punts on the season for an average of 46.6 yards per punt Played in 32 career games with 43.1 yards/punt for Ole Miss Graduated from St. Joseph's Nudgee College in Brisbane in 2018 Selected to the Australian rules football state team in 2017 and 2016.
		6-6   285   Sr.   Sur         TACKLES       TFL         21       7.0         WALTER NOLEN $6-3   305   Jr.   Pov$ TACKLES       TFL         27       6.0         JJ PEGUES $6-2   325   Sr.   0xi$ TACKLES       TFL         27       10.5         PRINCELY UMAN $6-4   255   Sr.   Aui         TACKLES       TFL         27       10.5         PRINCELY UMAN         6-4   255   Sr.   Aui         TACKLES       TFL         16       8.0         TJ DOTTERY         6-1   220   Sr.   Aui         TACKLES       TFL         33       2.0         Staling       FFL         33       2.0         Staling       FFL         33       2.0         Staling       FFL         33       2.0         Staling       FFL         33       0.0         Staling       FFL         33       1.0         Staling       FFL         32       2.0         Staling       String         Stalin$	6-6   285   Sr.   Suwanee, Ga.           Trackles         TFL         SACK           21         7.0         5.0           WALTER NOLEN         6-3   305   Jr.   Powell, Tenn.         Trackles         TFL         SACK           27         6.0         2.5         JJ PEGUES         6-2   325   Sr.   Oxford, Miss.           Trackles         TFL         SACK         27         10.5         2.5           JJ PEGUES         6-2   325   Sr.   Oxford, Miss.         Trackles         TFL         SACK           27         10.5         2.5         PRINCELY UMANMIELEN         6-4   255   Sr.   Austin, Texas           Trackles         TFL         SACK         27         10.5         2.5           FI         DOTTERY         6-1   220   Sr.   Austin, Texas         Trackles         TFL         QBH           53         2.0         4         4         4         4         4           FI         200   Sr.   New Orleans, Le         Trackles         TFL         QBH         5           53         2.0         4         18         S         1         1         1         1         1           500         Str.   New Orleans, Le         Trackles         TFL         S	6-6         285         Sr.         Suwanee, Ga.           Inccues         TFL         SACK         QBH           21         7.0         5.0         4           WALTER NOLEN         Sack         QBH           G.3         305         Jr.         Powell, Tenn.           Inccues         TFL         SACK         QBH           27         6.0         2.5         3           J PEGUES         Sock         QBH         2.7           6.2         325         Sr.         Oxford, Miss.           Inccues         TFL         SACK         QBH           27         10.5         2.5         4           Inccues         TFL         SACK         QBH           200         PRINCELY UMANMIELEN         Sack         QBH           30         5.5         5         5           Inccues         TFL         SACK         QBH           30         0.0         0.0         1           Inccues         TFL         SACK         QBH           30         0.0         0.0         1           Inccues         TFL         SACK         QBH           35

SEC STANDINGS					
Texas A&M Georgia LSU Tennessee Texas Alabama Arkansas	Conf. 5-0 4-1 3-1 3-1 3-1 3-2 3-2	<b>Overall</b> 7-1 6-1 6-2 6-1 7-1 6-2 5-3			
Florida Ole Miss Missouri Vanderbilt South Carolina Auburn Oklahoma Kentucky Mississippi State	2-2 2-2 2-2 2-3 1-4 1-4 1-5 0-5	4-3 6-2 5-3 4-3 3-5 4-4 3-5 1-7			

# **REBELS IN SEC & FBS STATS**

<b>Category</b> Team Tackles For Loss Scoring Defense Rushing Defense Team Sacks Total Offense Passing Offense Passing Offense Passing Yards / Completion First Down Offense Passes Had Intercepted Team Passing Efficiency 3rd Down Conv. Pct. Def. Net Punting Total Defense Scoring Offense Completion Percentage Fumbles Recovered Team Passing Efficiency Def. Turnover Margin	<b>Stat</b> 10.1 11.0 76.6 4.25 538.1 60.0% 354.0 15.48 201 3 3173.86 28.2% 44.55 294.4 39.5 68.0% 6 112.48 0.63	<b>SEC</b> 1 1 1 1 1 1 1 1 1 2 3 5 3 2 3 4 4 3	<b>FB:</b> 1 1 1 2 2 3 4 4 4 4 6 7 7 7 11 14 18 19 27
J. Dart, Yards / Pass Attempt T. Harris, Receiving Yards / Game T. Harris, Receiving Yards J. Dart, Passing Kards J. Dart, Passing Efficiency J. Dart, Passing Efficiency J. Dart, Pass Yards / Game J. Dart, Pass Yards / Game J. Dart, Yards / Completion S. Perkins, Tackles For Loss J. Dart, Completion % C. Davis, Field Goals / Game T. Harris, All Purpose C. Davis, Pield Soals / Game T. Harris, All Purpose C. Davis, Pield Soals / Game T. Harris, J. Rushing TDs J. Canady, Passes Defended T. Amos, Interceptions J. Ivey, Sacks T. Harris, Receiving TDs J. Dart, Completions / Game J. Dart, Points Responsible H. Parrish Jr., Rushing Yards	$\begin{array}{c} 11.00\\ 141.0\\ 987\\ 8.4\\ 362.8\\ 2,695\\ 180.8\\ 16\\ 336.9\\ 15.58\\ 1.06\\ 1.5\\ 70.6\%\\ 1.5\\ 70.6\%\\ 1.88\\ 141.0\\ 82\\ 20.50\\ 10\\ 1.3\\ 3\\ 0.86\\ 6\\ 15\\ 21.63\\ 108\\ 656 \end{array}$	1 1 1 1 1 1 1 1 1 1 1 1 2 3 2 2 5 3 2 4 3 4 3 4	$\begin{array}{c}1\\1\\2\\3\\3\\3\\3\\4\\5\\6\\6\\8\\8\\9\\9\\9\\1\\1\\4\\1\\5\\2\\2\\3\\5\\3\\5\end{array}$

### BY THE NUMBERS

64,038 - Vaught-Hemingway Stadium Capacity

- 24,710 Ole Miss enrollment (Fall 2023)
- 682 All-Time Victories
- 315 Pro Draft Picks
- 59 First Team All-American Selections 41 - Bowl Appearances
- 25 Academic All-Americans
- 25 Bowl Wins
- 23 NFL First-Round Draft Picks
- 17 Overtime Games
- 12 College Football Hall of Fame Inductees
- 6 SEC Championships

#### OLE MISS HEAD COACH LANE KIFFIN

Lane Kiffin is in his fifth season at Ole Miss and has led the Rebels to four consecutive bowl berths, including two New Year's Six appearances, under his guidance since 2020. In 11 years at the NCAA level, Kiffin has posted an all-time record of 101-51, including a 40-17 mark at Ole Miss. Kiffin led the 2023 Rebels to the best season in Ole Miss history in terms of wins, notching an 11-2 overall record capped by a 38-25 Peach Bowl victory over Penn State. The Rebels finished No. 9 in both final versions of the AP and Coaches polls, the highest finish overall since 2015 (No. 9 Coaches) and their highest in the final AP poll since 1969 (No. 8). In 2022, Kiffin led the Rebels to the Texas Bowl, thanks to another dynamite offense that ranked No. 3 nationally in rushing offense (256.6) and No. 8 in total offense (496.4) in 2022. Kiffin guided the Rebels to a 10-3 record in 2021, the first 10-win regular season in school history. The Rebels finished the season ranked No. 11 in both the AP and AFCA Coaches Poll, its highest final ranking since 2016. Ole Miss ranked top-20 in the FBS in nine different offensive categories in his first season in 2020. In December 2016, Kiffin took over an FAU program that had won a total of nine combined games over the previous three seasons. Kiffin proceeded to take the Owls to new heights over the last three years, including two conference titles and two 10-win seasons. In his head coaching stops at USC, Tennessee and FAU, Kiffin has shown a propensity in helping turn programs around. Kiffin graduated from Fresno State in 1998 after playing quarterback for three seasons (1994-96) for the Bulldogs. He began his coaching career as a student assistant at Fresno State under Pat Hill in 1997 and 1998.

#### ARKANSAS HEAD COACH SAM PITTMAN

Arkansas head coach Sam Pittman sits in his fifth season coaching the Razorbacks, helping to lead the squad to a record of 27-29 since taking over in 2020. Pittman has led the Razorbacks to seven-plus wins in two of the last three seasons, as well as bowl eligibility in three of the last four years. He is the first Arkansas head coach since Houston Nutt (1998-2000) to lead the Razorbacks to 2-0 starts in three consecutive seasons (2021-23). In 2021, Pittman helped coach the Razorbacks to a 9-4 record, finishing the season ranked No. 21 in the AP poll along with earning a 24-10 Outback Bowl victory over Penn State marking the program's first bowl appearance since the 2016-17 season. Prior to taking the helm at Arkansas, Pittman served as head coach for Hutchinson Community College, where he helped lead the Blue Dragons to an 11-9-1 record over two seasons. Pittman also has experience in offensive line and assistant head coaching roles for various Power 5 programs including Georgia, Tennessee, North Carolina, Oklahoma, Kansas and Missouri.

#### **RAZORBACK SCOUTING REPORT**

Arkansas enters the week 5-3 overall and 3-2 in SEC play, with all three of its losses coming to teams ranked in the top 25. Arkansas ranks No. 7 nationally with 482.5 yards per game and have surpassed the 600-yard plateau three times this season. Transfer Taylen Green leads the Razorbacks under center, completing 60 percent of his passes for 2,056 yards and 11 passing touchdowns. Green also is a threat with his legs, averaging 50 yards rushing per game, with five rushing TDs on the season. Ja'Quinden Jackson leads the Razorbacks on the ground with 592 rushing yards and 10 TDs. Eight different Arkansas receivers have hauled in a TD reception this season, but redshirt senior Andrew Armstrong is the Razorbacks leading pass-catcher, with 49 catches for 722 yards. Defensively, the Razorbacks are holding their opponent to just 349.1 total yards per game. Preseason All-American selection Landon Jackson has tallied 30 total tackles and leads the Razorbacks with 5.5 sacks on the season. Linebacker Xavian Sorey Jr. is Arkansas' leading tackler with 60 total tackles on the season, including four TFL. TJ Metcalf has a team-high three interception, leading the Razorbacks in the secondary.

2024 Arkansas Schedule				
UAPB%	W, 70-0			
at #16 Oklahoma State	L, 31-39 (20T)			
UAB	W, 37-27			
at Auburn*	W, 24-14			
vs. #24 Texas A&M^*	L, 17-21			
#4 TENNESSEE*	W, 19-14			
#8 LSU*	L, 10-34			
	UAPB% at #16 Oklahoma State UAB at Auburn* vs. #24 Texas A&M^* #4 TENNESSEE*			

Oct. 26	at Mississippi State*	W, 58-25
Nov. 2	#18 OLE MISS*	11 a.m.
Nov. 16	TEXAS*	11 a.m.
Nov. 23	LOUISIANA TECH	TBD
Nov. 30	at Missouri*	Afternoon
% in Little I	Rock, Ark. ^ in Arling	gton, Texas
* SEC game	e HOME GAMES IN C	TAPS

#### **OLE MISS-ARKANSAS SERIES HISTORY**

- Ole Miss and Arkansas will be meeting on the field for the 71st time in a series that dates back to 1908.
- The Razorbacks hold a 37-30-1 series lead ... The original series record is 37-32-1 with Ole Miss' wins in 2012 & 2013 being vacated due to NCAA ruling.
- Arkansas' records indicate a 38-29-1 advantage for the Razorbacks ... Arkansas claims a forfeit victory in a 1914 game that Ole Miss won 13-7.
- Ole Miss leads 9-6 in Oxford, while Arkansas leads 13-2 in Fayetteville ... Original record is 10-6 in Oxford.
- Arkansas holds an 18-12 edge since it joined the SEC in 1992.
- Five of the last nine games between Ole Miss and Arkansas have been decided by four points or fewer.
- · The home team has won each of the last five contests.

#### **REBS IN THE POLLS**

- Ole Miss currently ranks No. 18 in the Coaches poll and No. 19 in the Associated Press poll for Week 10.
- Dating back to 2021, Ole Miss has been ranked in the top-25 in 54 of the last 58 poll releases ... That includes a
- streak of 29 across 2021 and 2022, the longest streak since being ranked for 41 straight weeks from 2014-16.
- Ole Miss' current ranked streak stands at 26 consecutive appearances since the beginning of the 2023 season.
- The SEC boasts eight teams in the top 25, including four within the top-10.

#### **KIFFIN FASTEST TO 40 WINS**

Head coach Lane Kiffin marked another milestone in his career with the Rebels following his 26-14 victory over Oklahoma on Oct. 26, becoming the fastest coach to 40 wins in Ole Miss football history. Kiffin is 40-17 in his fifth season with the Rebels, placing him at the 40-win threshold three games faster than Ole Miss legend John Vaught, who was 40-16-4 in his first 60 games. Kiffin is now only the fourth coach in Ole Miss history to reach 40 wins alongside Vaught, who finished 190-61-12 in 25 seasons, Billy Brewer, who was 67-56-3 in 11 seasons, and David Cutcliffe, who was 44-29 in seven seasons. At previous milestones, Kiffin was the second-fastest to 30 wins (30-14) to Harry Mehre (30-7-1), and was tied with Vaught (20-7-1) for second-fastest to 20 wins (20-8) to Mehre (20-4).

Name (Years)	40-Win Rec.	Games	40th Win Opp.	OM Career Record
John Vaught (1947-70; '73)	40-16-4	60	Mississippi St., 1952 (20-14)	190-61-12
David Cutcliffe (1998-2004)	40-22	62	Oklahoma St., 2003 (31-28)^	44-29
Billy Brewer (1983-93)	40-38-3	81	Memphis, 1990 (23-21)	67-56-3
Lane Kiffin (2020-Pres.)	40-17	57	Oklahoma (26-14)	40-17

^ 2004 Cotton Bowl

#### **HISTORIC COMPANY**

Overall, Lane Kiffin is also shooting up both Ole Miss all-time lists in both total wins (4th) and winning percentage (2nd).

Ole Miss Head Coaches, All-Ti	me (Wins)
Coach, Years	Record
John Vaught, 1947-70; '73	190-61-12
Billy Brewer, 1983-93	67-56-3
David Cutcliffe, 1998-2004	44-29
Lane Kiffin, 2020-Pres.	40-17
Hugh Freeze, 2012-16	39-25**
* Includes bowl games ** Includes wins vacated by the NCAA	

Coach, Years	Record*^	Pct.
John Vaught, 1947-70; '73	190-61-12	.745
Lane Kiffin, 2020-Pres.	40-17	.702
Hugh Freeze, 2012-16	39-25**	.619
David Cutcliffe, 1998-2004	44-29	.603
Harry Mehre, 1938-45	39-26-1	.598
* Min 30 games coached ^ Inclu	udes bowl games	

Ole Miss Head Coaches, All-Time (Win %)

\*\* Includes wins vacated by the NCAA

#### WIN NO. 100 FOR LANE KIFFIN

With Ole Miss' 27-3 win at South Carolina, head coach Lane Kiffin passed the century mark in his coaching career with his 100th total victory. Kiffin is 101-51 overall and 40-17 in his five seasons with the Rebels, which joins a 7-6 record at Tennessee (2009), a 28-15 mark at USC (2010-13) and a 26-13 split at Florida Atlantic (2017-19). Kiffin is one of only four coaches in the SEC with 100 wins across all levels of college football alongside LSU's Brian Kelly (289), Alabama's Kalen DeBoer (111) and Georgia's Kirby Smart (100). But in FBS-only victories, Kiffin is among a company of just 17 active coaches with 100 wins while at an FBS school -- one of three in the SEC alongside Kelly (190) and Smart (100).

#### FBS Wins Among Active Head Coaches

I DO WIND AMONG A	I bo wins Among Active nead coacies						
Coach, Years Active	(FBS)	FBS Record	Schools				
Mack Brown, 1985-20	013; '19-	282-148 (.656)	Tulane (11-23), North Carolina (111-77), Texas (158-48)				
Kirk Ferentz, 1999-		201-122 (.622)	lowa (201-122)				
Brian Kelly, 2004-		192-71 (.730)*	C. Mich. (19-16), Cincy (34-6), Notre Dame (113-40), LSU (26-9)				
Dabo Swinney, 2008-		176-44 (.800)	Clemson (176-44)				
Mike Gundy, 2005-		169-84 (.668)	Oklahoma State (169-84)				
Kyle Whittingham, 200	)4-	166-83 (.667)	Utah (166-83)				
Bronco Mendenhall, 2	005-21; '24-	138-86 (.616)	BYU (99-43), Virginia (36-38), New Mexico (3-5)				
Troy Calhoun, 2007-		131-88 (.598)	Air Force (131-88)				
Rich Rodriguez, 2001	-17; '23-	131-90 (.593)	W. Virginia (60-26), Mich. (15-22), Ariz. (43-35), J'ville St. (13-7)				
Bret Bielema, 2006-1	7; '21-	121-79 (.605)	Wisconsin (68-24), Arkansas (29-34), Illinois (24-21)				
James Franklin, 2011	-	119-54 (.688)	Vanderbilt (24-15), Penn State (95-39)				
Ken Niumatalolo, 200	7-22; '24-	114-86 (.570)	Navy (109-83), San Jose State (5-3)				
Dave Doeren, 2011-		108-66 (.621)	Northern Illinois (23-4), NC State (85-62)				
Gus Malzahn, 2012-		104-59 (.638)	Arkansas State (9-3), Auburn (68-35), UCF (27-21)				
Lane Kiffin, 2009-	13; '17-	101-51 (.664)	Tenn. (7-6), USC (28-15), FAU (26-13), Ole Miss (40-17)				
Kirby Smart, 2016-		100-17 (.855)	Georgia (100-17)				
Butch Jones, 2007-17	7; '21-	100-83 (.546)	C. Michigan (27-13), Cincy (23-14), Tenn. (34-27), Ark. St. (16-29)				

\* Includes vacated wins

#### **CAREER STARTS (AT OLE MISS)**

- 50 Jeremy James Caleb Warren
- 44 33 Jaxson Dart
- 26 Jared Ivev
- Micah Pettus 25
- Trey Washington, Jordan Watkins 24
- 21 John Saunders Ir.
- Jayden Williams 19
- Khari Coleman, Tre Harris, JJ Peques, Caden Prieskorn 18
- Reece McIntyre 13
- 12 Henry Parrish Jr. 10
- Zxavian Harris Fli Acker 9
- 8
- Trey Amos, Nate Kalepo, Cayden Lee, Walter Nolen
- 7 Julius Buelow, Jadon Canady, TJ Dottery, Chris Paul Jr. 5 Suntarine Perkins, Princely Umanmielen, Antwane Wells Jr.
- Diego Pounds
- 4
- 3 Yam Banks, Brandon Turnage 2
- Isaiah Hamilton, Ayden Williams
- Chris Graves, Louis Moore, Gerquan Scott, 1 Akelo Stone, Dae'Quan Wright

#### CURRENT CONSECUTIVE STARTS (AT OLE MISS)

- 32 Jaxson Dart
- 23 Trey Washington
- 21 John Saunders Jr.
- 18 Caden Prieskorn
- Trey Amos, Nate Kalepo, Reece McIntyre, 8
- Walter Nolen, Henry Parrish Jr. 7 Julius Buelow, Chris Paul Jr.
- 4
- Jadon Canady, TJ Dottery, Jared Ivey, Diego Pounds 3 Yam Banks, Jared Ivey, Suntarine Perkins,
- Jordan Watkins
- 2 Cayden Lee
- JJ Peques, Gerguan Scott, Dae'Quan Wright

#### **CAREER GAMES PLAYED (AT OLE MISS)**

- Reece McIntyre
- 53 Jeremy James
- Caleb Warren 51
- 47 **Trey Washington**
- 45 Eli Acker

56

- 34 Tyler Banks, Jaxson Dart
- Jared Ivey, JJ Pegues, Jarell Stinson, Jordan Watkins 33
- 32 Khari Coleman, Zxavian Harris, Fraser Masin
- 31 Henry Parrish Jr.
- 29 Micah Pettus
- 28 Javden Williams
- 27 Ulysses Bentley IV
- Matt Jones, Richard O'Bryant 22
- 21 Caden Davis, Chris Graves Ir., Suntarine Perkins, Charlie Pollock, John Saunders Jr.
- 19 Tre Harris
- Cayden Lee, Caden Prieskorn, Akelo Stone 18
- 16 Mana Taimani, Trip White, Ayden Williams
- Josh Aka, AJ Brown, Nick Cull, Preston Cushman 14
- 12 Jamarious Brown
- Carter Short 11

8

- 10 Jadon Canady, Brycen Sanders, Hudson Wolfe
- Drew Burnett, Salathiel Hemphill 9
  - Trey Amos, Yam Banks, Julius Buelow, Micah Davis, TJ Dottery, Isaiah Hamilton, Nate Kalepo, Walter Nolen, Chris Paul Jr., Diego Pounds, Domonique Thomas,
- Brandon Turnage, Antwane Wells Jr., Dae'Quan Wright 7 Jason Albritton, Andy Jaffe, Princely Umanmielen
- William Echoles, Louis Moore 6
- Rashad Amos, Kam Franklin, Chris Hardie, 5
- DeeJay Holmes Jr., Gerquan Scott, Austin Simmons
- 4 TJ Banks, Daniel Demery, Cam East, Walker Howard
- Ethan Fields, Antione Johnson, Wyatt Smalley 3
- 2 Mike Baker, Chamberlain Campbell, Raymond Collins, Dillon Hipp, Joe Koury, Mac Owen, Joshua Pfeifer, Ali Scott, Jordan Smart, Noreel White
- John Ross Ashley, Kamron Beavers, Pat Broomfield, Lane Hewett, Tavion Prather, Anthony Robinson III, Jeffery Rush, Calvin Wilson

#### 2024 BREAKDOWN

2024 DREARDOWN	
Category	2024
Record	6-2
SEC	2-2
Non-Conference	4-0
Home	4-1
Away	2-1
Neutral	0-0
Day Games	3-1
Night Games (6 p.m. start or later)	3-1
vs. Top 25 teams	0-1
TV games	6-2
on SEC Network	2-0
on SEC Network Alternate	0-0
on ESPN	2-0
on ESPN2	0-0
on ABC	0-2
on CBS	0-0
on SECN+/ESPN+	1-0
on The CW	1-0
When scoring first	6-2
When opponents score first	0-0
When leading at halftime	5-1
When trailing at halftime	1-1
When tied at halftime	0-0
When leading after third quarter	6-2
When trailing after third quarter	
When tied after third quarter	0-0
In overtime games	
When scoring less than 20 points	
When scoring 20+ points	
When scoring 30+ points	
When allowing less than 20 points	
When allowing 20+ points	
When allowing 30+ points	
When rushing for <100 yards	
When rushing for 100+ yards	
When rushing for 200+ yards	
When passing for 200+ yards	
When passing for 250+ yards	
When passing for 300+ yards	
When totaling <300 yds total offense           When gaining 300+ yds total offense	
When allowing <100 yds rushing	
When allowing 100+ yds rushing	
When allowing 200+ yds rushing	
When allowing <200 yds passing	
When allowing 200+ yards passing	
When allowing 250+ yards passing	
When allowing 300+ yards passing	
When allowing <300 yds total offense	
When allowing 300+ yds total offense	
When having a 100-yard rusher	
When opp. has a 100-yard rusher	
When having no turnovers	
When having 1-2 turnovers	
When having 3 or more turnovers	
When having no takeaways	
When having 1-2 takeaways	
When having 3 or more takeaways	
When having more than 30:00 TOP	
When having less than 30:00 TOP	

#### **AMONG THE BEST**

Since 2021, Ole Miss ranks tied for eighth nationally among all FBS schools and third among all SEC schools at 35 wins, trailing only Georgia (48) and Alabama (42). In that stretch, Kiffin's Rebels are 35-12 overall, with seven of those 12 losses coming to top-25 teams -- five within the top-10, and twice against the No. 1 team in the nation.

Wins Among	Current SEC Schools Si	nce 2021
------------	------------------------	----------

Georgia	48
Alabama	42
Ole Miss	35
Tennessee	33
LSU/Texas	32
Oklahoma	31

#### **REBS ON TOP**

Ole Miss leads the FBS in eight statistical categories and ranks within the top-15 of several more:

FBS Top-15, O	ffensive	Categorio	es	FBS Top-15	5, Defensive	Categorie	s
Category	FBS	SEC	Value	Category	, FBS	SEC	V
30-Yard Plays	1st	1st	30	Scoring Defense	1st	1st	·
40-Yard Plays	T-1st	T-1st	16	TD Allowed	1st	1st	
Total Offense	2nd	1st	538.1	Rush TD Allowed	1st	1st	
Point Differential	2nd	1st	+228	Rushing Defense	1st	1st	7
PPG Margin	2nd	1st	+32.4	Yards/Rush	1st	1st	2
Yardage Differential	2nd	1st	+1,950	Tackles for Loss	1st	1st	
YPG Margin	2nd	1st	+243.8	Sacks	2nd	1st	
Yards/Play	2nd	1st	7.53	Red Zone Defense	3rd	1st	60
Passing Offense	4th	1st	354.0	Yards/Play	3rd	3rd	2
Yards/Completion	4th	1st	15.5	20yd Runs Allowed	T-3rd	T-2nd	
1st Downs	4th	2nd	201	Points Allowed	4th	2nd	
Interceptions Thrown	6th	1st	3	3rd Down Defense	7th	3rd	28
Pass Efficiency	7th	1st	173.9	Total Defense	11th	3rd	29
Net Punting	7th	5th	44.6				
Scoring Offense	14th	2nd	39.5				
Completion Percentage	14th	3rd	68.0%				

#### **REBELS AMONG THE PFF RANKS**

Ole Miss has also garnered respect via Pro Football Focus, leading the SEC and tied for fifth overall in team rating (93.9). The Rebel defense leads the FBS in run defense (96.7) and tackling (90.5), while ranking second nationally in overall defensive rating (94.3; SEC No. 2) and fifth in pass rushing (84.1; SEC No. 2). Offensively, Ole Miss leads in passing (90.8) while also ranking top-10 in receiving (7th, 81.5; SEC No. 1) and overall offensive rating (10th, 85.1; SEC No. 1).

#### ELITE DEFENSE

Under **Lane Kiffin**, the explosive Rebel offensive units have received a lot of attention, but the 2024 Ole Miss defense not only ranks as among the most stifling in the FBS this season, but is on pace to become one of the best in recent program history. The Rebels lead the FBS in six defensive categories -- scoring defense (11.0 ppg), touchdowns allowed (8), rushing touchdowns allowed (1), rushing defense allowed (76.6 ypg), yards per rush allowed (2.13) and tackles for loss (81) -- while leading the SEC in two others in sacks (33) and red zone defense (60.0 percent). At 33 sacks and 81 TFL, the Rebels are nearly at their entire season total for 2023 of 35 sacks and 82 TFL -- which constituted the first three-year stretch of at least 35 sacks in Ole Miss history. Right now, the Rebels' FBS-leading 76.6 rushing yards allowed per game would rank fourth in Ole Miss history and would be the best since 1966. Only one Rebel defense has held opponents below the century mark this millennium: the 2008 Rebel squad that ended with an 85.5 yards per game clip.

#### **STUFFED THE SOONERS**

Ole Miss dominated the line of scrimmage against Oklahoma in the Sooners' first trip to Oxford, racking up nine sacks for 50 yards and 15 tackles for loss for 79 yards. Those nine sacks tie for the most ever yielded by an Oklahoma offense, and are tied for the third-most in Ole Miss history and rank behind only 10 in 1996 against Vanderbilt and behind only an 11-sack effort against Mississippi State in 2008. The 15 TFL, meanwhile, were the most against an SEC opponent since charting 17 against Mississippi State in 2000. In terms of yards lost, both the 79 total yards lost are the most since 120 against Mississippi State in 2008, while the 50 lost via sack are the most since 54 against State in 2022.

Single-	Game	Sacks,	<u>Ole</u>	Miss	History	
	~				~ · ·	

Year	Opponent	Sacks
2008	Mississippi State	11
1996	Vanderbilt	10
2024	Oklahoma	9
2021	Liberty	9

#### **POWERFUL PERFORMANCE FROM PERKINS**

Against Oklahoma, sophomore DE Suntarine Perkins put together one of the best individual defensive efforts in recent Ole Miss history, sacking the Sooners four times for a loss of 14 yards in addition to 5.0 total tackles for loss and 11 total tackles. Those 4.0 sacks rank as the most by an individual Rebel defender since 1993, when Cassius Ware recorded four sacks against Georgia, and his 5.0 TFL stand as the most since Khari Coleman's 5.0 against Troy to open the 2022 season. In less than two full seasons with the Rebels, Perkins already owns 12.0 sacks and 17.5 TFL, and this season his 8.5 sacks already put him in a tie with Greg Hardy (2008) and Renard Brown (1995) on the all-time single-season list at Ole Miss. In sacks, Perkins is tied for the SEC lead and is tied for fourth nationally, and in TFL he ranks second in the SEC and tied for fourth nationally as well.

#### LOCK THE VAUGHT ENDZONE

Ole Miss recently held South Carolina to just three points, its fewest against an SEC opponent since doing the same to Texas A&M in 2015 and one of only seven games since the turn of the millennium in which the Rebels have held an SEC opponent out of the endzone. In total, that marked the 29th such game in available records since at least 1964. The Rebels allowed their first touchdown of the season at the 14:12 mark of the second guarter to Georgia Southern on a halfback pass, ending its touchdown-less streak at 195:48 of game time -- the longest such streak by a Rebel defense since 1959, when Ole Miss shut out eight of its 11 opponents and only gave up 21 points all season long.

#### No Touchdowns Allowed vs. SEC Opponents, Since 2000

Year	Opponent	Score
2024	South Carolina	W, 27-3
2015	Texas A&M	W, 23-3
2014	Tennessee	W, 34-3
2014	Vanderbilt	W, 41-3
2008	Mississippi State	W, 45-0
2004	Mississippi State	W, 20-3
2003	Mississippi State	W, 31-0

#### **CAUSING MAYHEM**

The Ole Miss defense has been ever-present in the backfield, currently leading the FBS in tackles for loss (81) and total forced yards lost at 344 -- averaging 10.1 TFL for 43.0 yards lost per game this season. The Rebels have five games with double-digit TFL this season, the most since the 2008 squad that ended with five such games under its belt. Of those five double-digit efforts, three have featured at least 13 TFL (Furman, 16; Oklahoma, 15; Georgia Southern, 13), and three have featured at least 50 yards of loss (Oklahoma, 79; Furman, 62; Kentucky, 55). The 16 TFL against Furman are the most by a Rebel defense since notching 17 against Mississippi State in 2000. Ole Miss is coming off a 35-sack season during its historic 2023 campaign, which marked the first time since the sack became an official college statistic in 1983 that the Rebels have recorded at least 35 in three consecutive seasons. In the Kiffin era, Ole Miss has recorded multiple sacks in 41 games, at least 5.0 tackles for loss in 39 games, and at least 4.0 sacks in 23 games. In games under Kiffin with at least 5.0 tackles for loss, Ole Miss is 29-10, and in games with at least 4.0 sacks, the Rebels are 14-4.

#### **HIDE YOUR QB**

More than half of Ole Miss' season total of 344 forced yards lost have come via the QB sack, with the Rebels racking up 215 yards when dragging the opposing QB down. Ole Miss owns three of the SEC's top-10 current pass rushers in DE Suntarine Perkins (T-1st, 8.5) DE Princely Umanmielen (T-7th, 5.5) and DE Jared Ivey (T-9th, 5.0). Not far behind them are DT Walter Nolen (2.5), LB Chris Paul Jr. (2.5) and DT JJ Pegues (2.5). Ivey just recently cracked the all-time top-10 at Ole Miss in sacks, ranking 10th all-time at 14.0 total, with Perkins knocking on the door at 12.5.

#### **FEARSOME FRONT**

The Ole Miss defensive line entered 2024 with a considerable amount of hype, and per PFF grades the Rebels have lived up to that pressure brilliantly. Among both edge and interior linemen, Ole Miss owns four of the top-50 overall in DT Walter Nolen (T-10th, 84.7), DE Jared Ivey (T-10th, 84.7), DE Princely Umanmielen (16th, 83.9) and DE Suntarine Perkins (50th, 77.8). In run defense, Ole Miss owns two of the top-four interior linemen in DT JJ Pegues (3rd, 90.4) and Nolen (4th, 90.3). Combined, Ole Miss' five main starters on the line -- Ivey, Nolen, Peques, Perkins and Umanmielen -- have tallied up 133 tackles, 43.5 TFL for 209 yards, 24.0 sacks for 152 yards and 21 QB hurries.

<u>Ole Miss Main Starting Defensive Line, 2024 Season</u>					
Name, Pos.	GP-GS	TT	TFL-Yds	Sacks-Yds	QBH
Suntarine Perkins, DE	8-3	41	12.0-57	8.5-50	5
Walter Nolen, DT	8-8	27	6.0-17	2.5-12	3
JJ Pegues, DT	8-6	27	10.5-43	2.5-19	4
Jared Ivey, DE	7-7	22	7.0-49	5.0-34	4
Princely Umanmielen, DE	7-5	16	8.0-43	5.5-37	5
Total		133	43.5-209	24.0-152	21

#### NFL REBELS

Ole Miss has a big presence in the league again this year. There are currently 30 former Rebels on NFL rosters:

Daijahn Anthony | S | Cincinnati Bengals Nick Broeker | OG | Houston Texans A.J. Brown | WR | Philadelphia Eagles Ben Brown | C/OG | New England Patriots Chance Campbell | LB | Tennessee Titans^ Evan Engram | TE | Jacksonville Jaguars AJ Finley | S | Los Angeles Chargers Malik Heath | WR | Green Bay Packers Mike Hilton | CB | Cincinnati Bengals Jeremiah Jean-Baptiste | LB | Los Angeles Chargers\* Cedric Johnson | DE | Cincinnati Bengals Benito Jones | DT | Miami Dolphins D.J. Jones | DT | Denver Broncos Jaylon Jones | CB | Chicago Bears Dawson Knox | TE | Buffalo Bills Deane Leonard | CB | Los Angles Chargers^ DK Metcalf | WR | Seattle Seahawks Jonathan Mingo | WR | Carolina Panthers Elijah Moore | WR | Cleveland Browns Royce Newman | OG/OT | Tampa Bay Buccaneers Deantre Prince | CB | Jacksonville Jaguars Otis Reese | LB | Tennessee Titans Mark Robinson | LB | Pittsburgh Steelers Tavius Robinson | OLB | Baltimore Ravens Laquon Treadwell | WR | Indianapolis Colts\* Laremy Tunsil | OT | Houston Texans Isaac Ukwu | DE | Detroit Lions\* Dayton Wade | WR | Baltimore Ravens\* Sam Williams | DE | Dallas Cowboys^ Kenny Yeboah | TE | New York Jets^

\* denotes practice squad

^ denotes injured reserve

#### **PRO BOWL REBELS**

Since 2002 | \*All-Pro selection

- 2002 Deuce McAllister, RB, New Orleans\* Tim Bowens, DT, Miami Dolphins
- 2003 Deuce McAllister, RB, New Orleans\*
- 2005 Derrick Burgess, DE, Oakland Raiders
- Derrick Burgess, DE, Oakland Raiders 2006
- 2007 Patrick Willis, LB, San Francisco 49ers\*
- 2008 Eli Manning, QB, New York Giants
- Patrick Willis, LB, San Francisco 49ers 2009
- Patrick Willis, LB, San Francisco 49ers\* 2010
- Patrick Willis, LB, San Francisco 49ers\* 2011 Eli Manning, QB, New York Giants Mike Wallace, WR, Pittsburgh Steelers
- Patrick Willis, LB, San Francisco 49ers\* Eli Manning, QB, New York Giants 2012
- Patrick Willis, LB, San Francisco 49ers\* 2013 Greg Hardy, DE, Carolina Panthers\* Dexter McCluster, KR, Kansas City Chiefs\* Patrick Willis, LB, San Francisco 49ers
- 2015 Eli Manning, QB, New York Giants
- 2019 Laremy Tunsil, OL, Houston Texans
- AJ Brown, WR, Tennessee Titans 2020 Evan Engram, TE, New York Giants DK Metcalf, WR, Seattle Seahawks\* Laremy Tunsil, OL, Houston Texans 2022 AJ Brown, WR, Philadelphia Eagles\*
- Dawson Knox, TE, Buffalo Bills Laremy Tunsil, OL, Houston Texans\*
- 2023 AJ Brown, WR, Philadelphia Eagles\* Evan Engram, TE, Jacksonville Jaguars DK Metcalf, WR, Seattle Seahawks Laremy Tunsil, OL, Houston Texans\*

#### SEC TELECONFERENCE

Coach Lane Kiffin will be available on the weekly SEC Teleconference every Wednesday from noon until 12:10 p.m. All times CT.

10:00 a.m.	Brian Kelly, LSU
10:10 a.m.	Kirby Smart, Georgia
10:20 a.m.	Billy Napier, Florida
10:30 a.m.	Brent Venables, Oklahoma
10:40 a.m.	Sam Pittman, Arkansas
10:50 a.m.	Josh Heupel, Tennessee
11:00 a.m.	OPEN
11:10 a.m.	Shane Beamer, South Carolina
11:20 a.m.	Eliah Drinkwitz, Missouri
11:30 a.m.	Kalen DeBoer, Alabama
11:40 a.m.	Mark Stoops, Kentucky
11:50 a.m.	Jeff Lebby, Mississippi State
Noon	Hugh Freeze, Auburn
12:10 p.m.	Lane Kiffin, Ole Miss
12:20 p.m.	Clark Lea, Vanderbilt
12:30 p.m.	Steve Sarkisian, Texas
12:40 p.m.	Mike Elko, Texas A&M

#### **DEGREES IN HAND**

Earning a degree from the University of Mississippi is one of the top priorities for Ole Miss student-athletes. A total of 28 current Rebels have already accomplished that goal with eligibility remaining this fall.

- Eli Acker, OL General Business
- Ulysses Bentley IV, RB Multi-Disciplinary Studies
- Julius Buelow, OL Education/Communities/Org. (Wash.)
- Khari Coleman, LB Multi-Disciplinary Studies
- Caden Davis, K Supply Chain Management (Texas A&M)
- Micah Davis, WR Interdisciplinary Studies (Utah State)
- Tre Harris, WR General Business
- Chris Hardie, DL Integrated Studies (Jacksonville State)
- Salathiel Hemphill, TE General Business
- Jeremy James, OL General Business
- Matt Jones, RB General Business
- Nate Kalepo, OL Comparative History of Ideas (Wash.)
- Torian Kelly, CB Exercise Science
   Eraser Macin P Multi-Disciplinary Stur
- Fraser Masin, P Multi-Disciplinary Studies
   Beece McIntyre, OL Multi-Disciplinary Stud
- Reece McIntyre, OL Multi-Disciplinary Studies
   Bichard O'Bryant, CB Pharmaceutical Science
- Richard O'Bryant, CB Pharmaceutical Sciences
  JJ Peques, DT Pharmaceutical Sciences
- Micah Pettus, OL General Business
- Devin Price, WR Business Entrepreneurship (TAMU)
- Caden Prieskorn, TE Multi-Disciplinary Studies
- John Saunders Jr., S Multi-Disciplinary Studies
- Ali Scott, RB Multi-Disciplinary Studies
- Gerquan Scott, OL Liberal Studies (Southern Miss)
- Jordan Smart, WR Applied Arts & Sciences (N. Texas)
- Brandon Turnage, CB Communication (Tennessee)
- Caleb Warren, OL General Business
- Trey Washington, S Integrated Marketing Comm.
- Antwane Wells Jr., WR Services Mgmt. (S. Carolina)

#### **D-FENSE!**

Helping propel the Rebel defense toward the top of the FBS this season has been a powerful mix of Ole Miss veterans and newcomers through the portal. LB **Chris Paul Jr.** currently ranks as PFF's top-rated defender across all positions at an overall grade of 91.2, followed by additional top-50 ratings in run defense (3rd, 90.7), coverage (8th, 90.3) and tackling (44th, 85.1). In run defense alone, Ole Miss owns four top-10 ranked defenders nationally in Paul Jr. (3rd), DT **JJ Pegues** (6th, 90.4), DT **Walter Nolen** (7th, 90.3) and S **Trey Washington** (9th, 90.1).

#### Top-50 FBS Defensive Ratings, All Positions (Per PFF)\*

Name, Pos.	Ovr.	RDef	Tack	PRush	Cov.
Chris Paul Jr., LB	91.2 (1st)	90.7 (3rd)	85.1 (44th)		90.3 (8th)
Walter Nolen, DT	84.7 (29th)	90.3 (7th)			
Jared Ivey, DE	84.7 (29th)			83.6 (25th)	
Trey Washington, S	82.4 (47th)	90.1 (9th)	84.7 (48th)		
JJ Pegues, DT		90.4 (6th)			
Suntarine Perkins, DE			87.5 (18th)		

\* All PFF grades used a minimum of 50% of 537 snaps played

#### **TOUGH SLEDDING**

South Carolina was the first Rebel opponent this season to break 100 yards rushing, snapping the longest consecutive streak holding opponents below the century mark at Ole Miss since the 1999 Rebels did so six times to open the season and seven times within their first eight games. In available records, this Ole Miss defense is the first to hold four consecutive opponents to fewer than 50 yards rushing in the same season since at least 1969, when reliable game-by-game team stats become available. The three straight sub-50 yard performances to start were the first such streak since 1993, and the two sub-30 efforts by the Rebel defense were also the first since the 1999 season.

#### Ole Miss Defensive Splits, 2024 Season

<u>Opponent</u>	Score	Total	Rush	Pass
Furman	76-0	172	26	146
Middle Tennessee	52-3	278	28	250
Wake Forest	40-6	311	46	265
Georgia Southern	52-13	195	38	157
Kentucky	17-20	336	93	243
South Carolina	27-3	313	151	162
#10 LSU	26-29 (OT)	421	84	337
Oklahoma	26-14	329	147	182

#### INTO THE FIRE

The Rebels put massive work into the portal this past offseason, and nowhere is that more noticeable than on defense, where a bevy of newcomers have immediately made their presence felt. On the year, 39.5 of Ole Miss' FBS-leading 81 tackles for loss have come from newcomers, led by junior LB **Chris Paul Jr.** (8.0 for 31 yards) and DE **Princely Umanmielen** (8.0 for 43 yards), as well as 6.0 from DT **Walter Nolen** (17 yards). Paul Jr. is also Ole Miss' current leading tackler at 59 total stops, 2.5 sacks, seven QB hurries and three pass breakups. Fellow LB **TJ Dottery** played one game for the Rebels in 2023, but is enjoying success in his first full season at Ole Miss as the team's second-leading tackler at 53 total stops. Overall, five of Ole Miss' top-10 tacklers this season are in their first full campaigns with the Rebels: Paul Jr. (59), Dottery (53), CB **Trey Amos** (32), DT **Walter Nolen** (27) and S **Jadon Canady** (25).

#### **RACKING UP THE YARDS**

Kiffin's dynamic Ole Miss offenses have single-handedly dismantled the Rebel record books, recording three of the topfive and four of the top-10 offensive seasons in school history since 2020. With those big single-season numbers come monster single-game numbers as well. Kiffin owns 26 games during his Ole Miss tenure with at least 600 yards of total offense, as opposed to just 16 times total from the beginning of the Ole Miss football program in 1893 until Kiffin's arrival in 2020. At the 700-yard plateau, Kiffin's Rebels own five of the seven total 700-yard games in Ole Miss history, as well as six of the top-eight performances all-time.

#### Single-Game Total Offense, Ole Miss History

Date	Opponent	Total	Rush	Pass
10-06-2018	ULM	826	309	517
08-31-2024	Furman	772	243	529*
11-16-2013	Troy	751	382	369
11-14-2020	South Carolina	708	195	513
09-18-2021	Tulane	707	372	335
09-30-2023	LSU	706	317	389
11-19-2022	at Arkansas	703	463	240
09-02-2023	Mercer	667	143	524*
* Cabaal record				

\* School record

#### **HIGH-FLYING OFFENSE**

In the Kiffin era, the Rebel offense ranks as the most prolific in the nation, leading the FBS in yards per game since the beginning of the 2020 season at 503.8 yards per game. In terms of total yards, Ole Miss ranks third in the FBS at 28,718 yards within the Kiffin era. In that same stretch, Ole Miss ranks sixth among all FBS schools in rushing yards per game at 211.1, as well as 10th in passing yards per game at 292.7 -- which makes the Rebels the lone FBS team to rank within the top-10 in both categories.

FBS Tot	al Offense	Per	Game	Since	2020
---------	------------	-----	------	-------	------

School	YPG	Games
Ole Miss	503.8	57
Ohio State	489.6	54
North Carolina	482.4	60
North Texas	480.2	57
UCF	473.4	58

#### FBS Rushing Offense Per Game Since 2020

School	YPG	Games
Air Force	295.5	52
Army	275.2	56
Liberty	224.7	57
UCF	223.6	58
Navy	218.7	53
Ole Miss	211.1	57
North Texas	205.0	57
Tennessee	199.8	56
App State	199.6	59
UCLA	198.2	52
*Min 45 games played		

# FBS Total Yards Since 2020 School Yards

School	Yards	Games
Alabama	29,525	63
North Carolina	28,943	60
Ole Miss	28,718	57
Georgia	28,348	61
UCF	27,456	58

#### FBS Passing Offense Per Game Since 2020

School	YPG	Games
USC	317.9	53
Western Kentucky	313.0	60
Washington	304.5	52
Ohio State	304.0	54
LSU	297.7	58
Fresno State	295.0	54
SMU	294.5	57
Alabama	293.8	63
Memphis	292.8	57
Ole Miss	292.7	57
*Min 45 games played		

#### **BIG PLAY POTENTIAL**

The Rebels continue to be one of the best teams in the country in explosive plays, currently leading the FBS in 30-yard plays (30) and tied for the lead in 40-yard plays (16). The Rebels average 19.4 plays of 10 yards or more per game.

<u>Category</u>	No.	FBS
10+ Yard Plays	155	4th
20+ Yard Plays	58	2nd
30+ Yard Plays	30	1st
40+ Yard Plays	16	T-1st
50+ Yard Plays	7	T-14th
60+ Yard Plays	5	T-6th
70+ Yard Plays	2	T-17th

#### DON'T BLINK

Ole Miss is once again running a lightning-quick offense in 2024, currently leading the SEC and ranked sixth in FBS at 22.9 seconds per play. On the season, Ole Miss owns 20 scoring drives under two minutes and 10 under one minute. Included in the latter total are two furiously fast drives against Furman in the season opener: a 7-second drive that featured **Austin Simmons**' first collegiate pass, a 35-yard touchdown strike to **Cayden Lee**, as well as a 9-second score on a 61-yard bomb from **Jaxson Dart** to **Tre Harris**. In the Kiffin era, Ole Miss is 33-8 when scoring first.

#### FBS Seconds Per Play, 2024

Rank	School	Seconds/Play
1.	South Florida	21.3
2.	East Carolina	21.6
3.	Utah State	21.9
4.	Pitt	22.5
5.	North Texas	22.6
6.	Ole Miss	22.9
7.	Mississippi State	23.5
8.	UTSA	23.7
9.	5 schools	23.8

#### **Ole Miss Fastest Scoring Drives**, 2024

ole miss rastest storing brives, 2024			
Орр.	Time	PlYds	Result
Furman	0:07	1-35	35yd TD (Simmons-Lee)
Furman	0:09	1-61	61yd TD (Dart-Harris)
GA So.	0:31	2-75	35yd TD (Dart-Wells)
Wake	0:34	2-75	75yd TD (Dart-Watkins)
GA So.	0:35	2-76	70yd TD (Dart-Harris)
Furman	0:36	2-90	61yd TD (Dart-Wells)
GA So.	0:44	3-75	36yd TD (Dart-Harris)
MTSU	0:53	4-55	11yd TD (Parrish rush)
Furman	0:54	2-81	46yd TD (Dart-Prieskorn)
Wake	0:59	3-44	31yd TD (Dart-Wells)

# GAME 9: ARKANSAS | 11

#### **INDIVIDUAL RECORDS • CAREER**

INDIVIDUAL RECURDS • CAREER		
WII	NS BY STARTING QB (SINCE 1968)	
Pla	yer, YearsRecord Jaxson Dart, 2022-Pres24-9 (.727)	
1.	Jaxson Dart, 2022-Pres 24-9 (.727)	
	Eli Manning, 2000-0324-13 (.649)	
	Bo Wallace, 2012-14	
4.	Romaro Miller, 1997-200022-14 (.611)	
5.	Archie Manning, 1968-7021-9-1 (.694)	
6.	Jevan Snead, 2008-09 18-8 (.692)	
DAG		
	SSING YARDS yer, YearsYards	
гıа 1.	Eli Manning, 2000-03	
2.	Bo Wallace, 2012-14	
3.	Jaxson Dart, 2022-Pres	
4.	Matt Corral, 2018-21	
PAS	SSING TOUCHDOWNS	
Pla	ver, YearsTD	
1.	Eli Manning, 2000-0381	
2.	Bo Wallace, 2012-1462	
3.	Jaxson Dart, 2022-Pres58	
4.	Matt Corral, 2018-2157	
PAS		
	yer, YearsComp. Eli Manning, 2000-03	
1. 2.	Bo Wallace, 2012-14	
Z. 3.	Jaxson Dart, 2022-Pres	
<b>3</b> .	Matt Corral, 2018-21	
	,	
PAS		
Pla	yer, YearsAtt.	
1.	Eli Manning, 2000-03	
2.	Bo Wallace, 2012-14	
3.	Kent Austin, 1981-85	
4.	Jaxson Dart, 2022-Pres	
5.	Matt Corral, 2018-21	
CO	MPLETION PERCENTAGE (Min. 500 att.)	
	yer, Years% Matt Corral, 2018-21	
1. <b>2.</b>	Jaxson Dart, 2022-Pres	
<b>2.</b> 3.	Jordan Ta'amu, 2017-18	
3. 4.	Chad Kelly, 2015-16	
PAS	SSING EFFICIENCY (Min. 500 att.)	
Pla	ver. YearsEff.	
1.	Jaxson Dart, 2022-Pres160.0	
2.	Matt Corral, 2018-21159.2	
3.	Jordan Ta'amu, 2017-18156.8	
YA	RDS PER ATTEMPT (Min. 500 att.)	
	yer, Years	
1.	Jordan Ta'amu, 2017-189.5	
2.	Jaxson Dart, 2022-Pres	
3.	Matt Corral, 2018-219.1	
VAI	RDS PER COMPLETION (Min. 500 att.)	
Pla	yer, Years	
1.	Jordan Ta'amu, 2017-18	
2.	Jordan Ta and, 2017-18	
3.	Jaxson Dart, 2022-Pres	
2.		
	O-YARD PASSING GAMES	
	yer, YearsNo.	
1.	Jaxson Dart, 2022-Pres	
	Jordan Ta'amu, 2017-1812	
	Chad Kelly, 2015-16	
	Matt Corral, 2018-2111	
4.		
4.	Bo Wallace, 2012-1411	
	Bo Wallace, 2012-1411	
40	Bo Wallace, 2012-1411 O-YARD PASSING GAMES	
<b>40</b> Pla	Bo Wallace, 2012-1411 D-YARD PASSING GAMES yer, YearsNo.	
<b>40</b> Pla 1.	Bo Wallace, 2012-1411 D-YARD PASSING GAMES yer, YearsNo. Jordan Ta'amu, 2017-184	
<b>40</b> Pla	Bo Wallace, 2012-1411 D-YARD PASSING GAMES yer, YearsNo.	

#### **INDIVIDUAL RECORDS • CAREER**

CO	NSECUTIVE PASSES WITHOUT	AN INTERCEPTION
Pla	yer, Year(s)	Pass Att.
1.	Matt Corral, 2020-21	
2.	Stewart Patridge, 1997	
3.	Jordan Ta'amu, 2018	
4.	Jaxson Dart, 2023-Pres	
	Eli Manning, 2001	
	lot active as of Sept. 14	
	,	

#### RUSHING YARDS BY QB

Pla	yer, Years	Yards
	Matt Corral, 2018-21	
2.	John Fourcade, 1978-81	1,301
3.	Norris Weese, 1971-73	1,211
4.	Jaxson Dart. 2022-Pres	1.210

#### **TOTAL OFFENSE**

Play	yer, Pos., Years	Yards
	Bo Wallace, QB, 2012-14	
2.	Jaxson Dart, QB, 2022-Pres	10,243
3.	Eli Manning, QB, 2000-03	
4.	Matt Corral, QB, 2018-21	
5.	Chad Kelly, QB, 2015-16	

#### TOUCHDOWNS RESPONSIBLE FOR

Play	yer, Pos., Years	TD
	Eli Manning, QB, 2000-03	
	Bo Wallace, QB, 2012-14	
	Matt Corral, QB, 2018-21	
	Jaxson Dart, QB, 2022-Pres	
	Chad Kelly, QB, 2015-16	

#### TOTAL AVERAGE PER PLAY (Min. 400 plays)

Pla	yer, Pos., Years	Avg.
	Jaxson Dart, QB, 2022-Pres	
	Jordan Ta'amu, QB, 2017-18	
	Chad Kelly, QB, 2015-16	
	Matt Corral, QB. 2018-21	

#### **TOTAL PLAYS**

Play	yer, Pos., Years	. Plays
	Bo Wallace, QB, 2012-14	
2.	Eli Manning, QB, 2000-03	1,491
3.	Jaxson Dart, QB, 2022-Pres	1,279

#### RUSHING YARDS

Player, Pos., Years	Yards
16. Snoop Conner, RB, 2019-21	
17. Bufford McGee, RB, 1979-83	
18. Arthur Humphrey, FB, 1981-84	1,536
19. Andre Thomas, TB, 1979-82	1,482
20. Henry Parrish Jr., RB, 2020-21; '24.	

#### **100-YARD RECEIVING GAMES**

Play	yer, Years	Games
1.	A.J. Brown, 2016-18	12
	Elijah Moore, 2018-20	
	Chris Collins, 2000-03	
4.	Tre Harris, 2023-Pres	
5.		
	Laguon Treadwell, 2013-15	

#### 200-YARD RECEIVING GAMES

Pla	yer, YearsGames
	Elijah Moore, 2018-203
	Tre Harris, 2023-Pres2
	A.J. Brown, 2016-182

#### **RECEPTIONS (TIGHT ENDS)**

Play	yer, Years	Rec.
	Butch Veazey, 1971-73	
	Allen Brown, 1962-64	
8.	Curtis Weathers, 1974, '76-77	49
9.	Doug Zeigler, 1999-2002	48
10.	Caden Prieskorn, 2023-Pres	47

#### **LEGENDARY STATUS**

Senior QB **Jaxson Dart** has etched his name all over Ole Miss' record book in three highly successful seasons leading the Rebel offensive attack, but a win Saturday would make him the winningest quarterback of Ole Miss' modern era. At 24-9 as a starter at Ole Miss, Dart is tied with Eli Manning (24-13) and Bo Wallace (24-15) as the lone Rebels to reach the 24-victory plateau. For this scenario, Ole Miss' modern era is considered since the first career start by Archie Manning on Sept. 21, 1968 at Memphis. Verifying games started prior to Manning's 1968 season is inconsistent via available records, as well as considering that underclassmen rarely started and the quarterback was less of a permanent position in John Vaught's offensive scheme. One unverified source has College Football Hall of Famer Jake Gibbs at 23-3-1 as the starter of Ole Miss' powerhouse teams from 1958-60, while several other QBs during the highly successful 1950s would have potentially high (but unlikely) win totals as well.

#### Ole Miss Starting Quarterback Records, Since 1968 (Min. 20 Wins)

29-2-1

Name, Years	Record	Win %
Jaxson Dart, 2022-Pres.	24-9	.727
Bo Wallace, 2012-14	24-15	.615
Eli Manning, 2000-03	24-13	.649
Romaro Miller, 1997-2000	22-14	.611
Archie Manning, 1968-70	21-9-1	.694
Jevan Snead, 2008-09	18-8	.692
Other Notable Quarterbacks (1	1950s & '60	)s)
Name, Years	Best Possib	le Record
Jim Lear, 1950-52	19-9-3	
Eagle Day, 1953-55	26-5-1	
Jake Gibbs, 1958-60	23-3-1	

\* Special thanks to Langston Rogers, Jeff Roberson and Ole Miss athletics communications student Marla Hayes

#### **THROWIN' DARTS**

Glynn Griffing, 1960-62

Senior QB **Jaxson Dart** ranks among the top signal-callers in college football this season, currently leading the SEC and resting within the FBS top-10 in seven different categories. Dart leads the nation in yards per attempt (11.0), and on the year he has a season passing line of 173-of-245 (70.6 percent) for 2,695 yards, 15 touchdowns, three interceptions and a passing efficiency of 180.8. Dart started the 2024 campaign better than any SEC quarterback since the dawn of the new millennium, with his 1,554 yards through four games standing as the most by an SEC quarterback since 1998, when Kentucky's Tim Couch put up 1,577 yards in his first four contests. Dart's four consecutive 300-yard outings to open the 2024 season made him one of just two SEC quarterbacks to do so in the last 20 yards alongside Arkansas' Ryan Mallett in 2010, and dating back to his 379-yard performance against Penn State in the Peach Bowl last December, Dart's five consecutive 370-yard games ranked as the longest streak in the SEC in the last 20 years.

Category	Value	FBS	SEC
Yards/Attempt	11.0	1st	1st
Total Offense (YPG)	362.8	3rd	1st
Passing Yards	2,695	3rd	1st
Passing Efficiency	180.8	3rd	1st
Passing Offense (YPG)	336.9	4th	1st
Yards/Completion	15.6	5th	1st
Completion Percentage	70.6	8th	1st

#### **STOCK RISING**

Kur Jax She Car Ber

Senior QB **Jaxson Dart** also ranks among the top-rated FBS quarterbacks nationally by Pro Football Focus. His 91.2 passer grade and 91.1 offensive rating from PFF ranks second among all FBS quarterbacks, while his NFL passer rating ranks third (122.1).

#### 2024 FBS Total Offense Rankings

Name, School	Yards	YPG	Pass	Rush	Total TD
Chandler Morris, North Texas	3,033	379.1	2,873	160	30
Cam Ward, Miami (FL)	2,932	366.5	2,746	186	28
Jaxson Dart, Ole Miss	2,902	362.8	2,695	207	18
Kyle McCord, Syracuse	2,437	348.1	2,481	-44	21
John Mateer, Washington State	2,728	341.0	2,153	575	28

#### 2024 PFF Passer Ratings (Min. 193 Dropbacks) Name. School Pass Grade 0

ame, School	Pass Grade	Off. Grade	NFL Pass Rating
ırtis Rourke, Indiana	91.7 (1st)	90.5 (T4th)	128.9 (1st)
xson Dart, Ole Miss	91.2 (2nd)	91.1 (T2nd)	121.5 (3rd)
edeur Sanders, Colorado	90.7 (3rd)	91.1 (T2nd)	113.1 (9th)
m Ward, Miami (FL)	90.3 (4th)	91.6 (1st)	120.5 (4th)
en Wooldridge, Louisiana	90.2 (5th)	90.5 (T4th)	110.4 (10th)

#### LEAD THE WAY

Senior QB **Jaxson Dart** stands among the more decorated signal-callers nationwide in 2024. Dart is one of two active QBs to own 10,000 career passing yards and 1,000 yards rushing, as well as one of five at 11,000 yards of total offense. However, Dart stands alone as the lone FBS quarterback at 10,000 passing yards (10,386) and 1,200 rushing yards (1,253). Dart owns a career line of 749-of-1,154 (64.9 percent) for 10,386 yards, 67 TD and a career rushing line of 1,253 yards and 14 scores on 336 carries. In a Rebel uniform since 2022, Dart has gone 632-of-965 for 9,033 yards and 58 touchdowns through the air, while racking up 1,210 yards and 12 touchdowns rushing on 314 attempts.

FBS Active QBs • 10	,000 Yards Passing	/ 1	,000 Rushing	Yards, Career

Name, School	Gms	Pass	Rush	Total
Dillon Gabriel, Oregon	58	17,236	1,157	18,393
Jaxson Dart, Ole Miss	40	10,386	1,253	11,639

#### **LEAVING A MARK**

Dart is also within striking distance of several career marks all-time at Ole Miss:

Category	Dart	Record (Name, Years)
Passing Efficiency	160.0 (1st)	159.2 (Matt Corral, 2018-21)
Total Offense Per Play	8.01 (1st)	7.99 (Jordan Ta'amu, 2017-18)
Wins by Starting QB	24 (T-1st)	24 (Bo Wallace, 2012-14; Eli Manning, 2000-03)
300yd Passing Games	12 (T-1st)	12 (Jordan Ta'amu, 2017-18)
Total Offense	10,243 (2nd)	10,478 (Bo Wallace, 2012-14)
Completion Percentage	65.5 (2nd)	67.3 (Matt Corral, 2018-21)
Yards/Attempt	9.4 (2nd)	9.5 (Jordan Ta'amu, 2017-18)
400yd Passing Games	2 (T-2nd)	4 (Jordan Ta'amu, 2017-18)
Passing Yards	9,033 (3rd)	10,119 (Eli Manning, 2000-03)
Yards/Completion	14.3 (3rd)	14.7 (Jordan Ta'amu, 2017-18)
Passing TD	58 (3rd)	81 (Eli Manning, 2000-03)
Pass Completions	632 (3rd)	829 (Eli Manning, 2000-03)
Total Plays	1,279 (3rd)	1,581 (Bo Wallace, 2012-14)
Rush Yards by QB	1,210 (4th)	1,338 (Matt Corral, 2018-21)
Pass Attempts	965 (4th)	1,363 (Eli Manning, 2000-03)
Total TD Responsible	70 (4th)	86 (Eli Manning, 2000-03)
Consecutive Passes w/o INT*	177 (4th)	234 (Matt Corral, 2020-21)

#### **TRE-MENDOUS**

Arguably no receiver has had as big an impact this season as Ole Miss senior wideout and preseason All-American **Tre Harris**, who prior to missing the Oklahoma game led all FBS receivers in total receiving yards (987) and receiving yards per game (141.0). Harris' 804 yards through five games were the most by any receiver pre-October in the College Football Playoff era, and were the most by a Power-5 receiver since Oregon State's Brandin Cooks tallied 807 before October in 2013 (per Connor O'Gara). Despite missing the Oklahoma game, Harris still leads the FBS in receiving yards per game (141.0) and leads the SEC in total receiving yards (987; FBS No. 2), receptions per game (8.4; FBS No. 3) and all-purpose yards per game (141.0; FBS No. 9). Harris' six receiving touchdowns rank third among SEC receivers and 19th nationally, and his PFF receiver grade of 90.1 leads all FBS wideouts. No other power conference receiver has three games with 170 receiving yards to match Harris' outings against Georgia Southern (225), Furman (179) and Kentucky (176). Harris' lowest yardage output was 81 at South Carolina, hauling in at least 94 yards in his other six games this season. On the FBS active career lists, Harris ranks tied for tied for third in receiving touchdowns (28), fourth in receiving yards (3,489), fourth in receiving yards per game (69.8), eighth in receptions (219), ninth in yards per catch (15.9) and 17th in receptions per game (4.38).

FBS Leaders,	Receivina	Yards •	2024	Season

rbs Leavers, necelving larus · 2024 Season					
Name, Pos., School	Gms	Rec.	Yards	TD	
Nick Nash, WR, San Jose State	8	80	995	12	
Tre Harris, WR, Ole Miss	7	59	987	6	
Tetairoa McMillan, WR, Arizona	8	57	982	5	
Harold Fannin Jr., TE, Bowling Green	8	66	947	6	
Tai Felton, WR, Maryland	8	73	907	6	
Tre Harris Game-by-Game • 2024 Se	eason				
Opponent	Tgt	Rec.	Yards	TD	
Furman	10	8	179	2	
Middle Tennessee	10	9	130	0	
Wake Forest	12	10	94	0	
Georgia Southern	14	11	225	2	
Kentucky	15	11	176	1	
South Carolina	4	3	81	0	
		-			
#10 LSU	11	7	102	1	

#### **INDIVIDUAL RECORDS • CAREER**

Play	ver, Years	.Yards
4. Í	Rufus French, 1996-98	814
5.	Barney Poole, 1947-48	766
6.	Kris Mangum, 1994-96	729
7.	Butch Veazey, 1971-73	728
8.	Caden Prieskorn, 2023-Pres	

#### RECEIVING TOUCHDOWNS (TIGHT ENDS)

Play	/er, Years I	υ
5.	Larry Grantham, 1957-59	.8
6	Don Williams 1955-57	7

#### SACKS

Play	er, Years	Sacks
6.	Kelvin Pritchett, DT, 1988-90	18.0
7.	Derrick Burgess, DE, 2000	17.5
8.	Cassius Ware, LB, 1992-93	17.0
9.	Dewayne Dotson, LB, 1992-93	15.0
10.	Jared Ivey, DE, 2022-Pres	. 14.0

#### STARTS

Play	/er, Pos., Years	Starts
1.	Jeremy James, OL, 2019-Pres	50
2.	Marcus Tillman, DL, 2006-09	49

#### **INDIVIDUAL RECORDS • SEASON**

#### PASSING YARDS

Player, Year	Yards
11. Jaxson Dart, 2022	2,974
12. Eli Manning, 2001	
13. Jevan Snead, 2008	
14. Chad Kelly, 2016	2,758
15. Jaxson Dart, 2024	.2,695

#### **300-YARD PASSING GAMES**

Play	er, Year Games	
3.	Matt Corral. 20207	
T4.	Jaxson Dart, 20245	
	Jaxson Dart. 2023	
	Shea Patterson, 20175	

#### **TOTAL OFFENSE**

Player, Pos., Year	Yards
10. Bo Wallace, 2012	3,384
11. Eli Manning, 2002	3,281
12. Chad Kelly, 2016	3,090
13. Eli Manning, QB, 2001	2,957
14. Jaxson Dart, QB, 2024	

#### RECEPTIONS

Player, Pos., Year	Rec.
T11. Evan Engram, TE, 2016	65
DaMarkus Lodge, WR, 2018	65
13. Malik Heath, WR, 2022	60
T14. Tre Harris, WR, 2024	
Donte Moncrief, WR, 2013	

#### **RECEIVING YARDS**

Play	yer, Pos., Year	Yards
4.	Laquon Treadwell, WR, 2015	1,153
5.	Shay Hodge, WR, 2009	1,135
6.	Dontario Drummond, WR, 2021	1,028
7.	Tre Harris, WR, 2024	987
8.	Tre Harris, WR, 2023	985
100-YARD RECEIVING GAMES		
Play	yer, Pos., Year	Games
1.	Elijah Moore, 2020	6
	AJ Brown, 2018	6
	Laguon Treadwell, 2015	6

	Laquon Treadwell, 20156	
Ι.	Tre Harris, 20245	
	Tre Harris, 20235	
	3 others	

### FBS ACTIVE CAREER LEADERS • TOP-30

#### RUSHING ATEMPTS Player, Pos. .....No. Rk 19. Henry Parrish Jr., RB ..... 511 **RUSHING YARDS** Player, Pos. .....Yards Rk 15. Henry Parrish Jr., RB ...... 2,713 YARDS PER CARRY (Min. 2,000 yds/4.5 ypc) Rk 19. 28. Henry Parrish Jr., RB ......5.3 RUSHING TOUCHDOWNS Rk Player, Pos. .....TD T23. Henry Parrish Jr., RB ......25 T29. Ulysses Bentley IV, RB ......24 ALL-PURPOSE YARDS (Min. 1,500 yds) Player, Pos. .....Yards Rk PASSING EFFICIENCY (Min. 325 att.) Player, Pos. .....Eff. Rk Jaxson Dart, QB.....155.50 8. PASSING ATTEMPTS Player, Pos. .....Att. Rk Jaxson Dart, QB......1,154 14. PASSING COMPLETIONS Player, Pos. .....Comp. Rk 14. Jaxson Dart, OB......749 COMPLETION PERCENTAGE (Min. 425 com./50%) Rk Player, Pos. .....% PASSING YARDS (Min. 5,000 yds) Rk Player, Pos. .....Yards Jaxson Dart, QB......10,386 8. PASSING YARDS PER GAME (Min. 5,000 yds) 8. Jaxson Dart, QB.....259.7 PASSING YARDS PER ATTEMPT (Min. 900 yds) Rk Player, Pos. .....Att. Jaxson Dart, QB......9.00 2. PASSING TOUCHDOWNS (Min. 50 TD) Player, Pos. .....TD Rk 10. Jaxson Dart, QB.....67 TOUCHDOWNS RESPONSIBLE FOR Player, Pos. .....TD Rk 12. Jaxson Dart, QB.....81 TOTAL OFFENSE Player, Pos. .....Yards Rk Jaxson Dart, QB.....11,639 5. TOTAL OFFENSE PER GAME (Min. 2,500 yds/125.0 ypg) Rk 6. Jaxson Dart, QB......291.0

#### DYNAMIC DUO

Ole Miss senior wideouts **Tre Harris** and **Antwane Wells Jr**. stand in a league of their own among fellow active receivers, currently sitting as the lone teammate duo at all levels of college football with at least 3,000 career receiving. Harris ranks seventh on the active lists at 3,489 yards on 219 receptions and 28 touchdowns, while Wells ranks 11th at 3,228 yards on 207 catches with 32 touchdowns. For Wells, that includes 1,853 in two superb seasons at James Madison while it was in the FCS in 2020 and 2021. Harris, meanwhile, amassed 1,517 yards and 14 TD in 31 games played at Louisiana Tech from 2020-22.

#### **BIG GAME TRE**

Last season, **Tre Harris** set the tone early, breaking the Ole Miss single-game record for receiving touchdowns against Mercer (4) in his Rebel debut. Later in the season, Harris carved the Texas A&M defense for what was then a career-high 213 yards, making him still today the lone Ole Miss receiver with a 200-yard game and a four-touchdown game, as well as one of just six FBS receivers since 2021 with a 200-yard game and a four-score game in the same season. With his new career-high 225-yard effort against Georgia Southern -- the fifth-best game in Ole Miss history -- Harris stands in even more rarified air as only the third Rebel to ever record multiple career 200-yard receiving games, and among his FBS peers, one of 11 to have done so since his career began in 2020.

#### FBS Receivers w/Multiple 200yd Games (Since 2020)

Name (School)	200yd Gms	Opponents (Yards)
Tetairoa McMillan (Arizona)	3	'24 vs. W. Va. (202), '24 vs. N. Mexico (304), '23 vs. Arizona St. (266
DeVonta Smith (Alabama)	3	'20 vs. LSU (231), '20 vs. Ohio State (215), '20 vs. Miss. St. (203)
Elijah Moore (Ole Miss)	3	'20 vs. Vandy (238), '20 vs. Florida (227), '20 vs. S. Carolina (225)
Tre Harris (Ole Miss)	2	'24 vs. Ga. Southern (225), '23 vs. Texas A&M (213)
Jaxon Smith-Njigba (Ohio State)	2	'21 vs. Utah (347), '21 vs. Nebraska (240)
Romeo Doubs (Nevada)	2	'21 vs. Fresno State (203), '20 vs. UNLV (219)
5 others	2	

#### FBS Receivers w/200yd Game + 4TD Game in Same Season (Since 2021)

Name (School)	Yards	Opponent (Date)	TD	Opponent (Date)
Tetairoa McMillan (Arizona)	304	New Mexico (08-31-2024)	4	New Mexico (08-31-2024)
Tre Harris (Ole Miss)	213	Texas A&M (11-04-2023)	4	Mercer (09-02-2023)
Jalin Hyatt (Tennessee)	207	Alabama (10-15-2022)	5	Alabama (10-15-2022)
lsaiah Likely (Coastal Carolina)	232	Arkansas St. (10-07-2021)	4	Arkansas St. (10-07-2021)
Jordan Addison (Pitt)	202	Virginia (11-20-2021)	4	Virginia (11-20-2021)
Skyy Moore (Western Michigan)	206	NIU (11-23-2021)	4	NIU (11-23-2021)

#### DOUBLE TROUBLE

Ole Miss receivers **Tre Harris** and **Cayden Lee** currently stand as the lone teammate duo nationally with 13 or more receptions of 20 yards this season, with Harris tied for second at 14, while Lee is tied for eighth at 13. Harris ranks second nationally at 987 yards on 59 catches with six touchdowns, while Lee has 31 receptions for 488 yards and one TD -- including a career-high nine catches for 132 yards at No. 10 LSU on Oct. 12.

#### **SURE HANDS**

On the career lists, **Tre Harris** ranks among an even more elite company as one of just five active FBS receivers at 3,000 yards and 25 receiving touchdowns.

#### FBS Active Receivers w/3,000 Yards + 25 TD

Name, School	Gms	Rec.	Yards	TD
Zakhari Franklin, Illinois	58	302	3,830	39
Tez Johnson, Oregon	58	290	3,629	26
Tory Horton, Colorado State	50	265	3,615	27
Tre Harris, Ole Miss	50	219	3,489	28
Lalohntay Wester, Colorado	53	291	3,204	28
Harris at Ole Miss:	19	113	1,972	14
Harris in 2024:	7	59	987	6

#### **BIG TARGET**

Senior TE **Caden Prieskorn** is steadily climbing up Ole Miss' all-time rankings among tight ends, owning 47 catches for 723 yards and six touchdowns in his Rebel career. He currently ranks top-10 in all three of those categories, tied for seventh in receiving touchdowns, sitting eighth in receiving yards, and ranked 10th in receptions. In his overall career, Prieskorn owns 102 receptions for 1,404 yards and 13 scores, and he is coming off a debut season with Ole Miss in 2023 that saw him earn Peach Bowl Offensive MVP honors.

#### **GIVE JJ THE ROCK!**

Ole Miss senior DT, Wuerffel Trophy semifinalist and Chucky Mullins Award winner **JJ Pegues** isn't just a great defender or a caring member of the Oxford community: he's also the not-so-secret offensive weapon for the Rebels. In his career, Pegues has scored six touchdowns since coming home to Lafayette County: a one-yard receiving touchdown in the 2022 Egg Bowl, and five rushing scores so far this season. Since 2015, Pegues is among 13 total FBS defenders to score at least five rushing touchdowns, and one of two defensive linemen in that span alongside UConn's Jelani Stafford in 2023 (6). Offensive prowess is no stranger to Pegues, though, who was a top-10 prospect nationally coming out of Oxford High School as a tight end before switching to defensive tackle while at Auburn. At five touchdowns for 30 points this season alone, Pegues is the all-time leading points scorer by Chucky Mullins Award winners, and he is the first winner to score those points on offense. On the season, Pegues owns 27 tackles, 10.5 TFL for 43 yards, 2.5 sacks for 19 yards, four QB hurries and the first fumble recovery of his career.

Points by Chucky	Mullins Award	<b>Winners During</b>	<b>Their Winning</b>	Season,	All-Time

<u>Name, Pos.</u>	Year	Points	Notes
JJ Pegues, DT	2024	30	5 rushing TD (Furman; GA Southern; S. Carolina [2], Oklahoma)
Marquis Haynes, DE	2017	2	Safety (vs. Vanderbilt)
John Youngblood, DE	2016	6	Fumble return TD (vs. Alabama)
Ronnie Heard, SS	1999	6	INT return TD (at LSU)

#### **BIG BOOT**

Lou Groza Award watch list member **Caden Davis** is 15-of-18 on field goals this season, including 6-of-8 from 40 yards or further -- but none longer than his 57-yard behemoth in overtime at LSU. Davis' long boot set a new Tiger Stadium record and it ranks tied for the third-longest in Ole Miss history with Bryan Owen's 57-yarder against Tulane on Nov. 5, 1988. Davis now stands alongside Cloyce Hinton as the lone kickers in Ole Miss history with mutliple 55-yard field goals, with Davis owning makes from 56 (Tulane, 2023) and 57 (LSU, 2024), while Hinton nailed the two longest ever by a Rebel kicker from 59 (Georgia, 1969) and 58 (Houston, 1970). Earlier this season, Davis broke the Ole Miss' historic 2023 season, scoring 99 total points for the Rebels after going 18-of-23 on field goals and a perfect 45-of-45 on PATs. Davis' perfect PAT season in 2023 ranks him among only 20 such seasons in Ole Miss history, the first since 2015.

All-Time	Long Fig	<u>eld Goals,</u>	Ole Miss	<u>History</u>
D'	-			·

Dist.	Name	Орр.	Date
59	Cloyce Hinton	Georgia	10-11-1969
58	Cloyce Hinton	Houston	11-07-1970
57	Caden Davis	LSU	10-12-2024
57	Bryan Owen	Tulane	11-05-1988
56	Caden Davis	Tulane	09-09-2023
54	Jonathan Nichols	Vanderbilt	08-30-2003
54	Tim Montz	Vanderbilt	09-21-1996

#### **WELCOME BACK!**

Senior RB **Henry Parrish Jr.** is in his third non-consecutive season with the Rebels, but against Middle Tennessee he put up the best rushing game of his career and one of the best scoring outputs in Ole Miss football history. Parrish carved the Blue Raiders for a career-high 165 yards and four touchdowns on the ground on just 14 carries, while also adding one catch for 16 yards. Those four TDs rank tied for second-most in Ole Miss history behind Showboat Boykin's still-standing SEC record seven touchdowns against Mississippi State on Dec. 1, 1951. Parrish's day against MTSU also ranked as the most since Matt Corral found the endzone four times against Tulane in 2021, and the most by a non-QB since Dexter McCluster scored four times against Tennessee in 2009. Of those four scores, three came in the first half, making him the first Rebel to score three in a half since Snoop Conner against Arkansas in 2021. In his career, Parrish Jr. owns 2,713 yards and 25 touchdowns rushing -- 1,472 yards and 15 TD in a Rebel uniform.

#### Single-Game Rushing Touchdowns, Ole Miss History

TD	Opponent	Date
7	Mississippi State	Dec. 1, 1951
4	Middle Tenn.	Sept. 7, 2024
4	Tulane	Sept. 18, 2021
4	LSU	Nov. 16, 2019
4	Tennessee	Nov. 14, 2009
4	Mississippi State	Nov. 25, 1972
	7 <b>4</b> 4 4 4	<ul> <li>7 Mississippi State</li> <li>4 Middle Tenn.</li> <li>4 Tulane</li> <li>4 LSU</li> <li>4 Tennessee</li> </ul>

#### Other Four Touchdown Games, Ole Miss History

Name	TD	Opponent	Date	Notes
Tre Harris	4	Mercer	Sept. 2, 2023	4 rec. TD
Randy Baldwin	4	Arkansas State	Sept. 22, 1990	2 rush TD, 2 rec. TD
Eddie Crawford	4	LSU	Nov. 3, 1956	2 rec. TD, 1 rush TD, 1 INT return TD
Jimmy Patton	4	Tulane	Oct. 17, 1953	3 rush TD, 1 INT return TD

#### FBS ACTIVE CAREER LEADERS • TOP-30

TOT/	L OFFENSE YDS/PLAY (Min. 15 GP/5,000 yds)
Rk	Player, Pos
5.	Jaxson Dart, QB7.81
10K	PASSING/1K RUSHING (Out of 2 FBS QBs Nationally)
Rk	Player, PosPass/Rush/Total
1.	Dillon Gabriel, Oregon 17,236/1,157/18,393
2.	Jaxson Dart, Ole Miss 10,386/1,253/11,639
	EPTIONS (Min. 125 rec.)
Rk	Player, PosRec.
8.	Tre Harris, WR 219
RECI	EPTIONS PER GAME (Min. 125 rec.)
Rk	Player, PosRec./Gm
17.	Tre Harris, WR
	·····,
RECI	EIVING YARDS (Min. 1,500 yds)
Rk	Player, PosYards
4.	Tre Harris, WR 3,489
	EIVING YARDS PER GAME (Min. 2,000 yds)
Rk	Player, Pos
4.	Tre Harris, WR 69.8
VAR	DS PER CATCH (Min. 1,000 yds/100 rec.)
Rk	Player, Pos
9.	Tre Harris, WR 15.9
5.	
RECI	EIVING TOUCHDOWNS (Min. 15 TD)
Rk	Player, PosTD
T3.	Tre Harris, WR28
	PURPOSE TOUCHDOWNS (Min. 1 TD)
Rk	···· <b>/</b> -·, · ····
T23.	,
T30.	- , , ,
T30.	Henry Parrish Jr., RB27
тас	(LES FOR LOSS
	Player, PosTFL
	Princely Umanmielen, DE
T28.	
0.	
SAC	
Rk	Player, Pos Sacks
T14.	Princely Umanmielen, DE 20.5
	SES DEFENDED Player, PosPD
Rk	
T15.	Trey Amos, CB
T15.	,
T25.	Yam Banks, S27
INTE	RCEPTIONS
Rk	Player, PosINT
T11.	-
T27.	Yam Banks, S7
127.	ran band, sinning and sinning
PUN	TAVERAGE
Rk	Player Avg.
T23.	Fraser Masin 43.1

#### **UNDER KIFFIN**

UNDER RIFFIN	
Category	Career
Record	40-17
SEC	22-15
vs. SEC West (2020-23)	12-11
vs. SEC East (2020-23)	8-2
Non-Conference	18-2
Home	25-6
Away	12-9
Neutral	3-2
Day Games	22-9
Night Games (6 p.m. start or later)	18-8
vs. Top 25 teams	7-9
TV games	40-17
on SEC Network	17-4
on SEC Network Alternate	0-0
on ESPN	13-7
on ESPN2	2-0
on ESPNU	0-0
on ESPN+/SECN+	4-0
on ABC	2-2
on CBS	1-4
on The CW	1-0
When scoring first	34-8
When opponents score first	6-9
When leading at halftime	34-5
When trailing at halftime	5-10
When tied at halftime	1-2
When leading after third quarter	36-3
When trailing after third quarter	3-11
When tied after third quarter	1-3
In overtime games	1-1
When scoring less than 20 points	1-4
When scoring 20+ points	39-13
When scoring 30+ points	30-3
When allowing less than 20 points	19-0
When allowing 20+ points	21-17
When allowing 30+ points	6-12
When rushing for <100 yards	
When rushing for 100+ yards	38-13
When rushing for 200+ yards	
When passing for 200+ yards	
When passing for 250+ yards	
When passing for 300+ yards	
When totaling <300 yds total offense	
When gaining 300+ yds total offense	
When allowing <100 yds rushing	
When allowing 100+ yds rushing	
When allowing 200+ yds rushing	
When allowing <200 yds passing	
When allowing 200+ yards passing	
When allowing 250+ yards passing	
When allowing 300+ yards passing	
When allowing <300 yds total offense	
When allowing 300+ yds total offense	
When having a 100-yard rusher	
When opp. has a 100-yard rusher	
When having no turnovers	
When having less than 3 turnovers	
When having 3 or more turnovers	
When having no takeaways	
When having <3 takeaways	
When having 3 or more takeaways	
When having more than 30:00 TOP	
When having less than 30:00 TOP	28-12

#### **OLE MISS ACTIVE CAREER LEADERS** MOST GAMES PLAYED (at Ole Miss) Reece McIntyre 56 53 Jeremy James Caleb Warren 51 Trey Washington 47 Eli Ácker 45 **CONSECUTIVE GAMES PLAYED (at Ole Miss)** Reece McIntyre 47 Trey Washington 47 Eli Ácker 42 Tyler Banks 33 Jaxson Dart 33 JJ Pegues 29 **MOST STARTS (at Ole Miss)** Jeremy James 50 44 Caleb Warren Jaxson Dart 33 26 Jared Ivey Micah Pettus 25 CURRENT CONSECUTIVE STARTS (at Ole Miss) Jaxson Dart 32 Trey Washington 23 John Saunders Jr. 21 Caden Prieskorn 18 PASSING YARDS (at Ole Miss) Jaxson Dart 632-of-965 9,033 yards **RUSHING YARDS (at Ole Miss)** Henry Parrish Jr. 281 attempts 1,472 yards Jaxson Dart 314 attempts 1,210 yards Ulysses Bentley IV 143 attempts 787 yards **RECEIVING YARDS (at Ole Miss)** 1,972 yards 113 catches Tre Harris Jordan Watkins 110 catches 1,485 yards Caden Prieskorn 47 catches 723 yards Cayden Lee 36 catches 602 yards **TOUCHDOWNS** (at Ole Miss) Jaxson Dart 58 pass/12 rush 70 SACKS (at Ole Miss) Jared Ivey Suntarine Perkins 14.0 12.0 JJ Pegues 9.0 Khari Coleman 7.0

**INTERCEPTIONS** (at Ole Miss)

4

John Saunders Jr. Trey Washington

#### **2024 GAME CAPTAINS**

FURMAN: Pegues, Washington, J. Williams MIDDLE TENNESSEE: Ty. Banks, Parrish Jr., Washington WAKE FOREST: Dottery, T. Harris, Paul Jr. GEORGIA SOUTHERN: Amos, Lee, McIntyre KENTUCKY: Kalepo, Peques, Watkins SOUTH CAROLINA: Kalepo, Pegues, Prieskorn LSU: T. Harris, Pegues, Prieskorn OKLAHOMA: Dottery, McIntyre, Washington ARKANSAS: GEORGIA: FLORIDA: MISSISSIPPI STATE:

### **2024 COIN TOSSES**

	<u>Coin Toss</u>	<u>Game Result</u>
FURMAN:	Lost	W, 76-0
MIDDLE TENNESSEE:	Won	W, 52-3
WAKE FOREST:	Won	W, 40-6
GEORGIA SOUTHERN:	Won	W, 52-13
KENTUCKY:	Lost	L, 17-20
South carolina:	Lost	W, 27-3
LSU:	Lost	L, 26-29 (OT)
OKLAHOMA:	Lost	W, 26-14
ARKANSAS:		
GEORGIA:		
FLORIDA:		
MISSISSIPPI STATE:		

#### HOTTY TODDY

The popular Ole Miss cheer goes like this:

Are You Ready? Hell Yeah! Damn Right! Hotty Toddy, Gosh Almighty, Who The Hell Are We? Hey! Flim Flam, Bim Bam Ole Miss By Damn!

Perkins (2)

#### **CAREER STARTS BY POSITION (AT OLE MISS)**

OFFENSE	LT	RG	DEFENSE	0
	J. Williams (19)	James (31)		١
QB	Pounds (4)	Acker (8)	DE	3
Dart (33)		Buelow (6)	lvey (24)	١
	LG	Warren (3)	Pegues (5)	(
RB	Warren (17)	McIntyre (1)	Umanmielen (5)	
Parrish Jr. (12)	Kalepo (8)	Scott (1)	Perkins (3)	
	McIntyre (2)			(
WR		<u>RT</u>	DT	ŀ
Watkins (24)	<u>C</u>	Pettus (25)	Pegues (15)	(
T. Harris (18)	Warren (24)	James (19)	Z. Harris (10)	٦
Lee (8)	McIntyre (9)	Buelow (1)	Nolen (7)	ŀ
Prieskorn (6)	Acker (1)		lvey (1)	(
Wells (5)			Stone (1)	
Williams (2)				[
Wright (1)			<u>LB</u>	5
			Coleman (18)	(
TE			Dottery (7)	١
Prieskorn (12)			Paul Jr. (7)	1

<u>S</u> Washington (24) Saunders Jr. (15) Y. Banks (1) Canady (1)

# СВ

Amos (8) Canady (3) Turnage (3) Hamilton (2) Graves Jr. (1)

#### DB

Saunders Jr. (6) Canady (3) Y. Banks (2) Moore (1)

### **CFB PLAYOFF RANKINGS**

DEBUTS EARLY NOVEMBER

#### ASSOCIATED PRESS POLL

	ASSOCIATED LV	L99 LOFT	
	Week 10 • 00	ct. 27	
Rank	Team	Record	Points
1	Oregon (61)	8-0	1549
2	Georgia (1)	6-1	1467
3	Penn State	7-0	1417
4	Ohio State	6-1	1324
5	Miami	8-0	1283
6	Texas	7-1	1276
7	Tennessee	6-1	1081
8	Notre Dame	7-1	1000
9	BYU	8-0	995
10	Texas A&M	7-1	972
11	Iowa State	7-0	968
11	Clemson	6-1	968
13	Indiana	8-0	952
14	Alabama	6-2	706
15	Boise State	6-1	619
16	LSU	6-2	577
17	Kansas State	7-1	571
18	Pittsburgh	7-0	570
19	Ole Miss	6-2	471
20	SMU	7-1	400
21	Army	7-0	312
22	Washington State	7-1	220
23	Colorado	6-2	152
24	Illinois	6-2	113
25	Missouri	6-2	44

Others receiving votes: Vanderbilt 41, Memphis 34, Tulane 28, Navy 23, Louisville 5, UNLV 4, Arkansas 4, Lafayette 3, South Carolina 1

COACHES I	POLL	
Week 10 • 0	et. 27	
Team	Record	Points
Oregon (53)	8-0	1349
Georgia (1)	6-1	1270
Penn State	7-0	1239
Ohio State	6-1	1160
Miami	8-0	1136
Texas	7-1	1096
Tennessee	6-1	987
Clemson	6-1	942
Notre Dame	7-1	853
Iowa State	7-0	846
Texas A&M	7-1	806
BYU	8-0	786
Indiana	8-0	741
Alabama	6-2	619
Kansas State	7-1	533
LSU	6-2	530
Pittsburgh	7-0	495

#### Ole Miss 18 6-2 475 19 Boise State 6-1 459 20 SMU 7-1 346 Army 278 21 7-0 22 Washington State 7-1 160 23 Missouri 6-2 114 24 Illinois 6-2 89 25 Memphis 7-1 76

Others receiving votes: Colorado 75, Tulane 27, Louisiana 14, Vanderbilt 13, Navy 10, UNLV 7, Arizona State 5, Virginia Tech 3, Duke 3, Arkansas 3, James Madison 2, Louisville 2, Michigan 1

#### LANE KIFFIN, HEAD COACH

- Dodd Trophy Midseason Watch List Dodd Trophy Preseason Watch List Preseason SEC Coach of the Year (CFN)

#### **DEFENSIVE LINE**

Preseason SEC Defensive Line of the Year (CFN)

# RASHAD AMOS, RB • Preseason All-SEC Honorable Mention (CFN)

- TREY AMOS, CB
  PFF Team of the Week (Week 1)
  Preseason All-SEC Second Team (CFN)
- Reese's Senior Bowl Watch List

YAM BANKS, S • Reese's Senior Bowl Watch List

#### ULYSSES BENTLEY IV, RB

- Doak Walker Award Preseason Watch List Earl Campbell Tyler Rose Award Preseason Watch List Preseason All-SEC Third Team (Coaches, Media, CFN)
- Reese's Senior Bowl Watch List

KHARI COLEMAN, LB
Reese's Senior Bowl Watch List

#### JAXSON DART, QB

- NFF Campbell Trophy Finalist Davey O'Brien QB Class of 2024

- Davey O'Brien QB Class of 2024 Johnny Unitas Golden Arm Award Top-25 Davey O'Brien Great 8 (Sept. 23) Davey O'Brien Great 8 (Sept. 16) SEC Co-Offensive Player of the Week (Sept. 16) PFF Team of the Week (Week 1) Maxwell Award Preseason Watch List Walter Camp Award Preseason Watch List Davey O'Brien Award Preseason Watch List Johnny Unitas Golden Arm Award Preseason Watch List Manning Award Preseason Watch List Preseason All-SEC Third Team (CFN) Reese's Senior Bowl Watch List

- CADEN DAVIS, K Lou Groza Award Preseason Watch List Preseason All-America Honorable Mention (CFN; KOS) Preseason All-SEC Second Team (CFN; KOS) Preseason All-SEC Third Team (CFN; FK)

#### LOGAN DIGGS, RB

Reese's Senior Bowl Watch List

#### WILLIAM ECHOLES, DT

On3 Preseason Freshman All-America

# **2024 HONORS**

- **ISAIAH HAMILTON, CB**
- wl Watch List Reese's Senior B

#### TRE HARRIS, WR

- **E HARKIS, WR** The Sporting News Midseason All-American Maxwell Award Midseason Watch List Addition Reese's Senior Bowl Midseason All-American Shrine Bowl Breakout Offensive Player of the Week (Sept. 23) PFF Team of the Week (Week 1) Biletnikoff Award Watch List
- Preseason All-America Second Team (AP, SN, Athlon, CFN) Preseason All-SEC First Team (Coaches, Media, CFN) Reese's Senior Bowl Watch List .

#### JARED IVEY, DE

- SEC Co-Defensive Lineman of the Week (Sept. 16)
- . Preseason All-SEC Second Team (Media, CFN) Preseason All-SEC Third Team (Coaches)
- Reese's Senior Bowl Watch List

- JEREMY JAMES, OL Reese's Senior Bowl Watch List
- **KEY LAWRENCE, S**  Reese's Senior Bowl Watch List

- WALTER NOLEN, DT Maxwell Award Midseason Watch List Addition Bednarik Award Midseason Watch List Addition Reese's Senior Bowl Midseason All-American SEC Co-Defensive Lineman of the Week (Oct. 7) Walter Comp Award Presenson Watch List
- Walter Camp Award Preseason Watch List Nagurski Trophy Preseason Watch List Lombardi Award Preseason Watch List
- .
- Lombardi Award Preseason Watch List Outland Trophy Preseason Watch List Preseason All-America Second Team (Abhon) Preseason All-America Third Team (Athlon) Preseason All-America Honorable Mention (CFN) Preseason All-SEC First Team (Coaches, Media, CFN) Reese's Senior Bowl Watch List

CHRIS PAUL JR., LB • Bednarik Award Midseason Watch List Addition • Reese's Senior Bowl Watch List

- **JJ PEGUES, DT**
- PEGUES, DT Wuerffel Trophy Semifinalist Allstate AFCA Good Works Team Paul Hornung Award Honor Roll (Oct. 7) Chucky Mullins Courage Award Wuerffel Trophy Nominee Wuerffel Trophy Preseason Watch List Allstate AFCA Good Works Team Nominee Pages's Canier Rowl Watch List

. Reese's Senior Bowl Watch List

#### SUNTARINE PERKINS, DE

Rank

2

12 13 14

15

16 17

- Walter Camp Defensive Player of the Week (Oct. 29) SEC Co-Defensive Player of the Week (Oct. 28) SEC Defensive Player of the Week (Oct. 7)

#### MICAH PETTUS, OL

**GERQUAN SCOTT, OL** 

Bowl Watch List

CADEN PRIESKORN, TE • Mackey Award Preseason Watch List • Preseason All-America Fourth Team (Athlon) • Preseason All-SEC First Team (Coaches, Media) • Preseason All-SEC Second Team (CFN) • Reese's Senior Bowl Watch List

JOHN SAUNDERS JR., S
• Preseason All-SEC Second Team (CFN)

Bednarik Award Preseason Watch List Preseason All-America Fourth Team (Athlon) Preseason All-America Honorable Mention (CFN)

Preseason All-SEC Second Team (Coaches, CFN) Preseason All-SEC Third Team (Media)

JORDAN WATKINS, WR • Preseason All-SEC Third Team (CFN; punt returner) • Reese's Senior Bowl Watch List

ANTWANE WELLS JR., WR Preseason SEC Newcomer of the Year (CFN) Preseason SEC Offensive Transfer of the Year (CFN) Preseason All-America Honorable Mention (CFN) Preseason All-SEC First Team (CFN)

TREY WASHINGTON, S • Preseason All-SEC Honorable Mention (CFN)

Reese's Senior Bowl Watch List

Reese's Senior Bowl Watch List

· Reese's Senior Bowl Watch List

Reese's Senior Bowl Watch List

DAE'QUAN WRIGHT, TE • Mackey Award Preseason Watch List

**PRINCELY UMANMIELEN, DE** 

#### **HEAD COACH LANE KIFFIN**

Lane Kiffin is in his fifth season at Ole Miss and has led the Rebels to four consecutive bowl berths, including two New Year's Six appearances, under his guidance since 2020.

Kiffin led the 2023 Rebels to the best season in Ole Miss history in terms of wins, notching an 11-2 overall record capped by a 38-25 Peach Bowl victory over Penn State. Kiffin owns the only two 10-win regular seasons in Ole Miss history, and alongside legendary coach John Vaught, is one of two Rebel coaches with multiple 10-win seasons overall.

Ole Miss succeeded in 2023 with a balanced attack, finishing within the top-15 in the final FBS ranks in yards per completion (10th, 14.5), passing efficiency (12th, 162.9) and total offense (13th, 461.9), while also leading the nation in fewest turnovers (7) and leading the SEC and ranking fifth nationally in turnover margin (+11).

The Rebels once again ranked amongst the top of the nation in multiple offensive statistics in 2022. Ole Miss was No. 3 nationally in rushing offense (256.6) and No. 8 in total offense (496.4), helped in large part by freshman running back Quinshon Judkins and his school record 1,567 rushing yards and 16 rushing touchdowns.

Kiffin guided the Rebels to a 10-3 record in 2021, the first 10-win regular season in school history. That included a perfect 7-0 mark at Vaught-Hemingway Stadium. The Rebels finished the season ranked No. 11 in both the AP and AFCA Coaches Poll, their highest final ranking since 2016.

Kiffin's second year at Ole Miss was once again highlighted by one of college football's most exciting offenses. For the second straight season, the Rebels led the SEC in total offense (492.5 ypg). The Rebel defense ranked as one of the top-five most-improved units in the FBS, allowing 13.6 fewer points per game this season compared to 2020.

Kiffin quickly turned the Rebels into an offensive machine in 2020, leading the program to an Outback Bowl win over No. 7 Indiana and a 5-5 record against an all-SEC schedule. Ole Miss ranked top 20 in the FBS in nine different offensive categories, including having the No. 3 team in the country in total offense, shattering the school record with 555.5 yards per game. The Rebels broke the SEC record for total offense in conference games (562.4 ypg), besting LSU's mark of 550.0 yards per game set during the Tigers' run to a national title in 2019.

The offensive explosion by the Rebels came as no surprise, as Kiffin has shown a propensity in helping turn programs around. In his first season at FAU, USC and Tennessee, Kiffin's team improved in win differential (+3.33), scoring (+10.2), passing (+34.5 ypg) and rushing (+51.3 ypg).

In December 2016, Kiffin took over an FAU program that had won a total of nine combined games over the previous three seasons. Kiffin proceeded to take the Owls to new heights over the last three years, including two conference titles and two 10-win seasons.

Kiffin led the Owls to a 10-3 record in 2019, including a 49-6 win over UAB in the Conference USA Championship Game. The Owls led the nation in interceptions (19) and turnovers gained (29). FAU also led C-USA in scoring offense (34.1), red zone offense (0.911), fumbles lost (3) and turnover margin (1.58).

In his first season in Boca Raton, Kiffin started 1-3 but reeled off a program-high 10 consecutive wins to finish the 2017 campaign at 11-3. The Owls' 11 victories were two more than the previous three seasons combined and earned the program votes in national polls. The seven-game improvement tied for the fifth-best turnaround in FBS history.

The Owls captured their second conference title in program history, the first since joining C-USA and first since 2007. FAU remained a perfect 3-0 in bowl play by defeating Akron in the Boca Raton Bowl, 50-3.

Kiffin joined the FAU Owls after three seasons at the University of Alabama, where he served as the Tide's offensive coordinator and quarterbacks coach. He was a finalist for the Frank Broyles Award in 2014, which goes to the country's best assistant coach.

His final season with the Tide, Kiffin mentored Jalen Hurts, the first freshman to start at guarterback in head coach Nick Saban's career. Hurts finished 13-1 as the starting QB and guided Alabama to an SEC title and to the National Championship game. Hurts was a Freshman All-American, the SEC Offensive Player of the Year and the SEC Freshman of the Year.

In 2015, Kiffin oversaw the development of quarterback Jake Coker, who finished his career 14-0 as a starter at Alabama and led the nation in completion percentage over the final 10 games of the season at 72.2 percent. Coker threw for 3,110 yards with 21 touchdowns, which ranked as the second-most passing yards in school history. On the ground, Kiffin fed Heisman Trophy running back Derrick Henry the ball a school-and SEC-record 395 times for a record 2,219 yards and 23 touchdowns.

One of Kiffin's first responsibilities at Alabama was identifying and then developing quarterback Blake Sims in 2014. Kiffin oversaw Sims' rise to the top of the Alabama depth chart en route to a school-record 3,487 passing yards while completing 64.5 percent of his passes. Sims was selected second-team All-SEC, named to the Senior Bowl, tabbed as a finalist for the Manning Award and a semifinalist for the Davey O'Brien Award.

He spent the previous three-plus seasons as the head coach at Southern California, where he compiled a record of 28-15. Kiffin's 2012 USC squad went 7-6 overall and 5-4 in the Pac-12 South, good for second place. Wide receiver Marquise Lee was a unanimous first team All-American and won the Biletnikoff Award while also being named the Pac-12 Offensive Player of the Year.

Prior to his tenure at Southern California, Kiffin served as the head coach at Tennessee in 2009. He led the Volunteers to a secondplace finish in the SEC East and an appearance in the Chick-fil-A Bowl.

Prior to his first head coaching job, Kiffin spent six years as an assistant coach for Pete Carroll at Southern California, including two years as the offensive coordinator (2005-06). Kiffin was promoted to passing game coordinator in 2004 and helped Matt Leinart win the Heisman Trophy as he passed for 3,322 yards with 33 touchdowns and just six interceptions.

Kiffin graduated from Fresno State in 1998 after playing quarterback for three seasons (1994-96) for the Bulldogs. He began his coaching career as a student assistant at Fresno State under Pat Hill in 1997 and 1998.

Kiffin attended Bloomington Jefferson High in Bloomington, Minnesota, where he played football, basketball and baseball. He has two daughters, Landry and Presley, and one son, Knox.



















Running Backs

Charlie Weis Jr.

Bryan Brown Co-Defensive Coord./ Secondary

Joe Cox John Garrison Co-Offensive Coord. / Offensive Line Tiaht Ends

Defensive Coord, / Linebackers

Pete Golding Randall Jovner Defensive Line

George McDonald Wes Neighbors III Jake Schoonover Pass Game Coord, / Wide Receivers

Safeties

Special Teams Coordinator

Offensive Coord, / Quarterbacks

### THE KIFFIN FILE

**PERSONAL INFORMATION** BORN: May 9, 1975 EDUCATION: Fresno State (1998) FAMILY: Landry and Presley (daughters); Knox (son)

#### **COACHING EXPERIENCE**

Ole Miss (Head Coach, 2020-Pres.) FAU (Head Coach, 2017-19) Alabama (Off. Coordinator/QBs, 2014-16) USC (Head Coach, 2010-13) Tennessee (Head Coach, 2009) Oakland Raiders (Head Coach, 2007-08) USC (Passing Game & Off. Coordinator, 2005-06) USC (Wide Receivers, 2002-04) USC (Tight Ends, 2001) Jacksonville Jaguars (Off. Quality Control, 2000) Colorado State (Graduate Assistant, 1999) Fresno State (Student Assistant, 1997-98)

#### **COLLEGIATE HEAD COACHING RECORD**

Year	School/Team	Record	Finish
2009	Tennessee	7-6	T-2nd SEC East
2010	USC	8-5	T-3rd Pac-10
2011	USC	10-2	1st Pac-12 South
2012	USC	7-6	T-2nd Pac-12 South
2013	USC	3-2	
2017	FAU	11-3	1st C-USA East
2018	FAU	5-7	5th C-USA East
2019	FAU	10-3*	1st C-USA East
2020	Ole Miss	5-5	5th SEC West
2021	Ole Miss	10-3	2nd SEC West
2022	Ole Miss	8-5	4th SEC West
2023	Ole Miss	11-2	2nd SEC West
2024	Ole Miss	6-2	

Totals (13th season) 101-51 (.664)

\* Did not coach 2019 Boca Raton Bowl; was hired at Ole Miss on Dec. 7, 2019



#### 0 1 1 2 2 3 3 4 4 5 6 6 7 7 8 8 9 9 1 Rashad Amos RB Trey Amos CB 41 СВ John Ross Ashley 45 Κ Mike Baker Katrevrick Banks 26 CB 19 TJ Banks СВ 34 Tyler Banks LB 16 Yam Banks S 56 CJ Barney LB 13 Cedrick Beavers CB 97 Kamron Beavers DT 24 Ulysses Bentley IV RB 94 Caleb Blankenship LS 27 Pat Broomfield СВ 75 Kavion Broussard 0L $\frac{1}{12}$ $\frac{1}{13}$ $\frac{1}{13}$ 37 AJ Brown СВ 96 Jamarious Brown DT 52 Julius Buelow 0L 23 Drew Burnett WR 14 14 92 Chamberlain Campbell DE 28 Jadon Canady S 55 Lakendrick Clancy DT 1 1 35 Cam Clark DE 23 36 LB 16 Khari Coleman 16 Raymond Collins LB 46 Harrison Craig S 16 29 S 11 11 11 11 11 11 12 23 33 33 33 33 33 33 33 33 33 33 33 33 33 Nick Cull 55 Preston Cushman 0L 33 Shamaar Darden S Jaxson Dart QB

**ALPHABETICAL** 

Pos.

0L

RB

WR

RB

Κ

WR

WR

LB

RB

LB

0L

DT

RB

DE

0L

0L

DE

СВ СВ

DE

TE

WR

DT

WR

TE

0L

ΤE

DE

WR

QB

DE

S

0L

S

S

RB

TE

0L

WR

0L

QB

WR

QB

No.

49

37

20

40

6

9

2

41

43

4

21

22

6 77

52

35

57

72

58

14

32

3 91

42

9

51

14

46

60

88

47

83

7

15

42

78

39

31

0

45

71

32

53

16

19

15

Caden Davis

Dylan Davis

Micah Davis

Daniel Demery

William Echoles

Raphael Ekechi

Paris Evans

Ethan Fields

Jude Foster

Kam Franklin

Chris Graves Jr.

Isaiah Hamilton

Chris Hardie

Jack Harper

Zxavian Harris

Izaiah Hartrup

Lane Hewett

Dillon Hipp

Salathiel Hemphill

DeeJay Holmes Jr.

Jarnorris Hopson

Walker Howard

Jared Ivey

Andy Jaffe

Matt Jones

Sean Judge

Nate Kalepo

Torian Kelly

Justin Kowalak

Cayden Lee

AJ Maddox

Joe Koury

Jeremy James

Zach Johansen

Antione Johnson

Tre Harris

Logan Diggs

TJ Dottery

Cam East

Name

Eli Acker

Josh Aka

Austin Acton

Jason Albritton

No.	Name	Pos.	Ht.	Wt.	Yr.	Hometown/Previous School(s)
0	Matt Jones	RB	5-7	200	JR-2L	Jackson, Miss./Jackson Prep
1	Princely Umanmielen	DE	6-4	255	SR-TR	Austin, Texas/Manor/Florida
1	Ayden Williams	WR	6-3	205	SO-1L	Ridgeland, Miss./Ridgeland
2	Jaxson Dart	QB	6-2	225	SR-2L	Kaysville, Utah/Corner Canyon/USC
2	Walter Nolen	DT	6-3	305	JR-TR	Powell, Tenn./Powell/Texas A&M
3	Isaiah Hamilton	CB	6-1	175	SR-TR	Houston, Texas/Channelview/Texas Southern/Houston
3	Antwane Wells Jr.	WR	6-0	205	SR*-TR	Richmond, Va./Highland Springs/Fork Union/JMU/South Carolina
4	Suntarine Perkins	DE	6-1	210	SO-1L	Raleigh, Miss./Raleigh
4	Micah Davis	WR	5-11	185	SR-TR	Atlanta, Ga./Harrison/Air Force/Iowa Western CC/Utah State
5 6	John Saunders Jr. Rashad Amos	S RB	6-2 6-1	210 235	SR-1L SR*-TR	High Point, N.C./High Point Christian/Miami (Ohio) Atlanta, Ga./Sandy Creek/South Carolina/Miami (Ohio)
6	TJ Dottery	LB	6-1	225	S0-1L	Montgomery, Ala./Montgomery Catholic/Clemson
7	Walker Howard	QB	6-0	190	S0-1L	Lafayette, La./St. Thomas More Catholic/LSU
7	Louis Moore	S	5-11	200	SR-TR	Mesquite, Texas/Poteet/Navarro College/Indiana
8	Brandon Turnage	CB	6-1	185	SR-TR	Oxford, Miss./Lafayette/Alabama/Tennessee
8	Dae'Quan Wright	TE	6-4	255	JR-TR	Perry, Ga./Perry/Virginia Tech
9	Trey Amos	CB	6-1	190	SR-TR	New Iberia, La./Catholic-New Iberia/Louisiana/Alabama
9	Tre Harris	WR	6-3	210	SR-1L	Lafayette, La./Comeaux/Louisiana Tech
11	Chris Paul Jr.	LB	6-1	235	JR-TR	Cordele, Ga./Crisp County/Arkansas
11	Jordan Watkins	WR	5-11	200	SR-2L	Louisville, Ky./Butler/Louisville
12	Fraser Masin	P	6-4	230	SR-2L	Brisbane, Australia/St. Joseph's Nudgee College
13 13	Cedrick Beavers Austin Simmons	CB QB	5-10 6-4	175 215	JR-TR FR-RS	Taylorsville, Miss./Taylorsville/Jones College Miami, Fla./Pahokee
15	Kam Franklin	DE	6-5	275	FR-HS	Lake Cormorant, Miss./Lake Cormorant
14	Izaiah Hartrup	WR	6-0	180	SR*-TR	O'Fallon, Mo./Fort Zumwalt North/Southern Illinois
15	Jared Ivey	DE	6-6	285	SR-2L	Suwanee, Ga./North Gwinnett/Georgia Tech
15	AJ Maddox	QB	6-1	185	FR-HS	Hattiesburg, Miss./Oak Grove
16	Yam Banks	S	5-11	210	SR-TR	Ridgeland, Miss./Ridgeland/South Alabama
16	Justin Kowalak	QB	6-0	205	SO-TR	Crystal Lake, III./Crystal Lake South/Eastern Illinois/Northeast Mississippi CC
16	Braden Waterman	QB	6-3	200	SO-SQ	Bakersfield, Calif./Bakersfield
17	Richard O'Bryant	CB	5-9	180	JR-2L	Brandon, Miss./Brandon
17	Devin Price	WR	6-3	195	SR-TR	Bryan-College Station, Texas/A&M Consolidated/Texas A&M/FAU
19	TJ Banks	CB	6-1	190	FR-HS	Tuscaloosa, Ala./Hillcrest
19	Cayden Lee	WR	5-11	175	SO-1L	Kennesaw, Ga./Kennesaw Mountain
20 20	Josh Aka Anthony Robinson III	WR S	5-9 5-11	185 195	SR-1L FR-HS	Starkville, Miss./Starkville/East Mississippi CC St. Rose, La./Destrehan
20	Daniel Demery	LB	5-11	205	FR-RS	Flower Mound, Texas/Parish Episcopal
21	Henry Parrish Jr.	RB	5-10	185	SR-TR	Goulds, Fla./Christopher Columbus/Ole Miss/Miami
22	Logan Diggs	RB	6-1	215	SR-TR	Boutte, La./Archbishop Rummel/Notre Dame/LSU
22	Jarell Stinson	CB	5-9	185	JR-2L	Opelika, Ala./Opelika
23	Drew Burnett	WR	6-1	190	S0-2L	Memphis, Tenn./Memphis University School
23	Khari Coleman	LB	6-1	220	SR-2L	New Orleans, La./G.W. Carver/TCU
24	Ulysses Bentley IV	RB	5-10	200	SR-2L	Houston, Texas/C.E. King/SMU
25	Trey Washington	S	5-10	205	SR-3L	Trussville, Ala./Hewitt-Trussville Homer, La./Homer
26 26	Katrevrick Banks Domonique Thomas	CB RB	6-2 5-9	180 210	FR-HS SR*-TR	Ohatchee, Ala./Ohatchee/Union College/Clemson/Georgia State
27	Pat Broomfield	CB	6-1	155	FR-HS	Clarksdale, Miss./Clarksdale
28	Jadon Canady	S	5-10	175	JR-RS	Jacksonville, Fla./Sandalwood/Tulane
29	Nick Cull	S	5-11	180	S0-2L	Donalsonville, Ga./Seminole County
30	Trip White	LB	6-3	220	S0-2L	Little Rock, Ark./Parkview
31	Antione Johnson	S	5-10	200	SR-1L	Louisville, Ky./Desales/Thomas More
31	Calvin Wilson	WR	6-1	195	JR-1L	Thompson's Station, Tenn./Independence
32	Chris Graves Jr.	CB	6-0	185	SO-1L	Fort Myers, Fla./Bishop Verot/Miami
32	Torian Kelly	WR	5-11	175	JR-SQ FR-HS	Ocean Springs, Miss./Ocean Springs
<u>33</u> 34	Shamaar Darden Tyler Banks	S LB	6-1 6-2	175 245	JR-2L	Tupelo, Miss./Tupelo Blackstone, Va./Nottoway
35	Cam Clark	DE	6-3	250	FR-HS	Medina, Tenn./South Gibson
35	Raphael Ekechi	RB	5-10	195	JR-TR	Tampa, Fla./Tampa Catholic/Golden West College
36	Raymond Collins	LB	6-1	235	JR-TR	Gulfport, Miss./Harrison Central/Jones College
37	Austin Acton	RB	5-11	200	FR-RS	Meridian, Miss./Lamar School
37	AJ Brown	CB	6-1	195	SO-1L	Cordele, Ga./Crisp County
39	Zach Johansen	S	5-10	205	SO-SQ	Suwanee, Ga./North Gwinnett
39	Ciaran Pedulla	WR	6-3	205	FR-HS	Edmond, Okla./Edmond Memorial
40	Jason Albritton	RB	5-9	220	SO-RS	Lithia, Fla./Newsome/USF
40	Micah Stallworth	CB	5-11	200	FR-HS	Ridgeland, Miss./Jackson Prep
41 41	John Ross Ashley Caden Davis	CB K	5-11 6-2	180 210	FR-RS SR-1L	Vestavia Hills, Ala./Vestavia Hills Coppell, Texas/Coppell/Texas A&M
41	Jack Harper	TE	6-5	240	FR-HS	Oxford, Miss./Oxford
42	Andy Jaffe	S	6-0	185	FR-HS	Tampa, Fla./Clearwater Central Catholic
43	Dylan Davis	WR	6-0	180	FR-RS	Frisco, Texas/Parish Episcopal
44	Ali Scott	RB	5-10	220	JR-RS	Powder Springs, Ga./McEachern/Grandview
45	Mike Baker	K	5-9	180	FR-HS	Wilmette, III./Loyola Academy
45	Sean Judge	TE	6-5	220	FR-HS	Attleboro, Mass./Bishop Feehan

NUMERICAL

No.	Name	Pos.	Ht.	Wt.	Yr.	Hometown/Previous School (s)	No.	Name	Pos.
46	Harrison Craig	S	5-11	200	SO-SQ	Collierville, Tenn./Collierville	12	Fraser Masin	Р
46	Salathiel Hemphill	TE	6-3	250	SR*-1L	Winona, Miss./Grenada/Jones College	56	Reece McIntyre	OL
47	DeeJay Holmes Jr.	DE	6-0	245	FR-RS	Pahokee, Fla./Pahokee	68	Jack Mills	OL
47	Wyatt Smalley	TE	6-3	215	FR-RS	Milton, Ga./Milton	7	Louis Moore	S
48	Charlie Pollock	Р	6-1	250	JR-1L	Marietta, Ga./Walton/Nevada	51	Trey Nightingale	OL
48	Mark Trigg Jr.	LB	6-2	200	FR-RS	Roswell, Ga./Roswell	2	Walter Nolen	DT
49	Eli Acker	OL	6-5	300	SR-4L	Columbus, Miss./Heritage Academy	17	Richard O'Bryant	CB
50	Jayden Williams	OL	6-4	315	JR-2L	Conway, Ark./Conway	76	John Wayne Oliver	OL
51	Zxavian Harris	DT	6-7	320	JR-2L	Canton, Miss./Germantown	84	Mac Owen	WR
51	Trey Nightingale	OL	6-2	270	FR-HS	Wyckoff, N.J./Saint Joseph Regional	21	Henry Parrish Jr.	RB
52	Julius Buelow	OL	6-8	320	SR-TR	Kapolei, Hawaii/Kapolei/Washington	11	Chris Paul Jr.	LB
52	William Echoles	DT	6-3	310	FR-HS	Houston, Miss./Houston	39	Ciaran Pedulla	WR
53	Joe Koury	OL	6-1	290	FR-HS	Madison, Miss./Madison Central	89	JJ Peques	DT
54	Caleb Warren	OL	6-5	305	SR-5L	Louisville, Miss./Nanih Waiya	4	Suntarine Perkins	DE
55	Lakendrick Clancy	DT	6-0	280	FR-HS	Tuscaloosa, Ala./Tuscaloosa County	57	Micah Pettus	OL
55	Preston Cushman	OL	6-5	305	S0-2L	St. Petersburg, Fla./Calvary Christian	85	Joshua Pfeifer	WR
56	CI Barney	LB	6-1	220	JR-TR	Madison, Miss./Madison Central/Northeast Mississippi CC	48	Charlie Pollock	P
56	Reece McIntyre	OL	6-5	320	SR-5L	Buford, Ga./Buford	61	Diego Pounds	OL
57	Paris Evans	DE	6-3	260	FR-HS	Waynesboro, Miss./Wayne County	94	Tavion Prather	DT
57	Micah Pettus	OL	6-7	350	JR-2L	Madison, Ala./James Clemens	<u> </u>	Devin Price	WR
58	Jude Foster	OL	6-3	305	FR-HS	Baton Rouge, La./Southern Lab	86	Caden Prieskorn	
59	Mana Taimani	OL	6-4	345	SR-1L	Antioch, Calif./Clayton Valley Charter/Wyoming/Diablo Valley College	20	Anthony Robinson III	TE S
60	Lane Hewett	OL	6-1	320	FR-RS	Ocean Springs, Miss./St. Martin			
61	Diego Pounds	OL	6-6	340	JR-TR		90	Jeffery Rush	DT
62	Brycen Sanders	OL	6-6	310	FR-RS	Kaleigh, N.C./Millbrook/North Carolina Chattanooga, Tenn./Baylor School	62	Brycen Sanders	<u> </u>
65	Gerguan Scott	OL	6-3	320	SR-TR	Mobile, Ala./Davidson/Southern Miss	5	John Saunders Jr.	<u>S</u>
68	Jack Mills		6-4	320	SO-SQ	Medfield, Mass./Dexter Southfield/Georgetown	44	Ali Scott	RB
71	Nate Kalepo	OL	6-6	335	SR-TR		65	Gerquan Scott	OL
72	Ethan Fields	OL	6-3	320	FR-RS	Renton, Wash./Rainer Beach/Washington Geismar, La./Dutchtown		Carter Short	LS
72	Kavion Broussard	OL	6-6	290	FR-HS	New Iberia, La./Zachary	13	Austin Simmons	QB
76	John Wayne Oliver	OL	6-5	295	FR-HS	Nashville, Tenn./Christ Presbyterian	47	Wyatt Smalley	TE
			6-7		S0-2L		89	Jordan Smart	WR
77	Cam East	OL OL		320	SR*-5L			Micah Stallworth	CB
78	Jeremy James		6-6	335		Cumming, Ga./North Forsyth	22	Jarell Stinson	CB
81	Noreel White	WR	6-1	185	FR-HS	Moss Point, Miss./St. Martin	95	Akelo Stone	DT
83	Jarnorris Hopson	WR	5-10	200	SO-TR	Tunica, Miss./Horn Lake/Mississippi State/Northwest Mississippi CC	59	Mana Taimani	OL
84	Mac Owen	WR	6-0	185	SO-1L	Tunica, Miss./Memphis University School	26	Domonique Thomas	RB
85	Joshua Pfeifer	WR	6-1	185	JR-1L	Nashville, Tenn./Father Ryan	48	Mark Trigg Jr.	LB
86	Caden Prieskorn	TE	6-6	255	SR-1L	Lake Orion, Mich./Orchard Lake/Fork Union Military/Memphis	8	Brandon Turnage	CB
87	Hudson Wolfe	TE	6-6	245	JR-2L	Savannah, Tenn./Hardin County	1	Princely Umanmielen	DE
88	Dillon Hipp	TE	6-5	240	FR-HS	Scottsdale, Ariz./Desert Mountain	54	Caleb Warren	OL
89	JJ Pegues	DT	6-2	325	SR-2L	Oxford, Miss./Oxford/Auburn	25	Trey Washington	S
89	Jordan Smart	WR	5-10	185	SR-TR	Round Rock, Texas/Round Rock/UTPB/North Texas	16	Braden Waterman	QB
90	Jeffery Rush	DT	6-1	265	FR-HS	Pascagoula, Miss./Pascagoula	11	Jordan Watkins	WR
91	Chris Hardie	DE	6-2	265	SR-TR	Vincent, Ala./Vincent/Jacksonville State	3	Antwane Wells Jr.	WR
92	Chamberlain Campbell	DE	6-6	240	FR-RS	St. Petersburg, Fla./Lakewood	81	Noreel White	WR
93	Carter Short	LS	5-9	195	JR-2L	Hoover, Ala./Hoover/Alabama	30	Trip White	LB
94	Caleb Blankenship	LS	6-2	220	FR-HS	Ashdown, Ark./Ashdown	1	Ayden Williams	WR
94	Tavion Prather	DT	6-3	285	SR*-SQ	Oxford, Miss./Lafayette/Northwest Mississippi CC	50	Jayden Williams	OL
95	Akelo Stone	DT	6-2	285	SR*-1L	Savannah, Ga./Jenkins/Georgia Tech	31	Calvin Wilson	WR
96	Jamarious Brown	DT	6-1	315	FR-RS	Moss Point, Miss./Moss Point	87	Hudson Wolfe	TE
97	Kamron Beavers	DT	6-3	260	FR-HS	Bay Springs, Miss./Bay Springs	8	Dae'Quan Wright	TE

Senior\* - Has an additional year of eligibility due to the COVID-19 pandemic.

COACHING STAFF	
HEAD COACH: Lane Kiffin (Fresno State, 1998)	
RECORD AT OLE MISS AS HEAD COACH (YEARS): 40-17 (5th)	Eli A
CAREER RECORD AS COLLEGE HEAD COACH (YEARS): 101-51 (13th)	Josh
ASSISTANTS COACHES (ALMA MATER, YEAR/RESPONSIBILITIES/YEARS AT OLE MISS):	10511
Bryan Brown (Ole Miss, 2006/Co-Defensive Coordinator/Secondary/1st)	Juliu
Joe Cox (Georgia, 2009/Co-Offensive Coordinator/Tight Ends/1st)	
John Garrison (Nebraska, 2003/Offensive Line/2nd)	KHA
Pete Golding (Delta State, 2005/Defensive Coordinator/Linebackers/2nd) - Press Box	Willia
Randall Joyner (SMU, 2014/Defensive Line/4th)	Willia
George McDonald (Illinois, 1999/Passing Game Coordinator/Wide Receivers/1st)	Nate
Wes Neighbors III (Alabama, 2011/Safeties/2nd)	
Jake Schoonover (Missouri Western, 2008/Special Teams Coordinator/2nd)	FRAS
Kevin Smith (UCF, 2015/Running Backs/4th)	LOUI
Charlie Weis Jr. (Kansas, 2015/Offensive Coordinator/Quarterbacks/3rd) - Press Box	
GRADUATE ASSISTANT COACHES:	JJ PE
Sawyer Jordan (1st Season)	
Jake Reiling (1st Season)	SUN
Jay Shoop (2nd Season) - Press Box	

#### ACKER ACK-er AKA ACK-uh IS BUELOW BY00-lo ARI Coleman ky-REE am ECHOLES ECK-ulls e KALEPO KAAH-lepp-oh SER MASIN FRAY-zuhr muh-ZINN LEW-iss JIS Moore EGUES puh-GEESE **ITARINE** Perkins sun-TARE-in

# PRONUNCIATION GUIDE

Caden PRIESKORN	PREE-scorn
GERQUAN Scott	jyer-QUAN
AKELO Stone	uh-KEY-low
MANA TAIMANI	MAHN-uh tie-MAHN-ee
Princely UMANMIEL	EN 00-mÁn-me-Ellen
ANTWANE Wells	AN-twan (goes by Juice)
NOREEL White	nor-ELL

() BILLANS

#### **DEPTH CHART**

		DEPT
OFFE	NSE	
WR	9	Tre Harris (6-3, 210, SR-1L, Lafayette, La., Louisiana Tech)
	4	Micah Davis (5-11, 185, SR-TR, Atlanta, Ga., Utah State)
	81	Noreel White (6-1, 185, FR-HS, Moss Point, Miss., St. Martin)
WR	3	Antwane Wells Jr. (6-0, 205, SR*-TR, Richmond, Va., S. Carolina)
	1	Ayden Williams (6-3, 205, SO-1L, Ridgeland, Miss., Ridgeland)
WR	19	Cayden Lee (5-11, 175, SO-1L, Kennesaw, Ga., Kennesaw Mountain)
	11	Jordan Watkins (5-11, 200, SR-2L, Louisville, Ky., Louisville)
LT	50	Jayden Williams (6-4, 315, JR-2L, Conway, Ark., Conway) <i>-OR-</i>
	61	Diego Pounds (6-6, 340, JR-TR, Raleigh, N.C., North Carolina)
LG	71	Nate Kalepo (6-6, 335, SR-TR, Renton, Wash., Washington) <i>-OR-</i>
	54	Caleb Warren (6-5, 305, SR-5L, Louisville, Miss., Nanih Waiya)
	73	Eli Acker (6-5, 300, SR-4L, Columbus, Miss., Heritage Academy)
С	56	Reece McIntyre (6-5, 320, SR-5L, Buford, Ga., Buford)
	65	Gerquan Scott (6-3, 320, SR-TR, Mobile, Ala., Southern Miss) <i>-OR-</i>
	62	Brycen Sanders (6-6, 310, FR-RS, Chattanooga, Tenn., Baylor School)
RG	52	Julius Buelow (6-8, 320, SR-TR, Kapolei, Hawaii, Washington) <i>-OR-</i>
	78	Jeremy James (6-6, 335, SR-5L, Cumming, Ga., North Forsyth)
RT	57	Micah Pettus (6-7, 350, JR-2L, Madison, Ala., James Clemens)
	55	Preston Cushman (6-5, 305, SO-2L, St. Petersburg, Fla., Calvary Chr.)
TE	86	Caden Prieskorn (6-6, 255, SR-1L, Lake Orion, Mich., Memphis)
	8	Dae'Quan Wright (6-4, 255, JR-TR, Perry, Ga., Virginia Tech)
QB	2	Jaxson Dart (6-2, 225, SR-2L, Kaysville, Utah, USC)
	13	Austin Simmons (6-4, 215, FR-RS, Miami, Fla., Pahokee)
	7	Walker Howard (6-0, 190, SO-1L, Lafayette, La., LSU)
RB	21	Henry Parrish Jr. (5-10, 185, SR-TR, Goulds, Fla., Miami)
	24	Ulysses Bentley IV (5-10, 200, SR-2L, Houston, Texas, SMU)
	0	Matt Jones (5-7, 200, JR-2L, Jackson, Miss., Jackson Prep)
	6	Rashad Amos (6-1, 235, SR*-TR, Atlanta, Ga., Miami OH)

#### **SPECIALISTS**

- Caden Davis (6-2, 210, SR-1L, Coppell, Texas, Texas A&M) KO 41 45 Mike Baker (5-9, 180, FR-HS, Wilmette, III., Loyola Academy)
- PK Caden Davis (6-2, 210, SR-1L, Coppell, Texas, Texas A&M) 41
- 45 Mike Baker (5-9, 180, FR-HS, Wilmette, Ill., Loyola Academy)
- Ρ 12 Fraser Masin (6-4, 230, SR-2L, Brisbane, Australia, St. Joseph's Nudgee)
- 48 Charlie Pollock (6-1, 250, JR-1L, Marietta, Ga., Nevada)
- LS 93 Carter Short (5-9, 195, JR-2L, Hoover, Ala., Alabama)
- 94 Caleb Blankenship (6-2, 220, FR-HS, Ashdown, Ark., Ashdown)
- Charlie Pollock (6-1, 250, JR-1L, Marietta, Ga., Nevada) н 48
  - 12 Fraser Masin (6-4, 230, SR-2L, Brisbane, Australia, St. Joseph's Nudgee)
- KR 4 Micah Davis (5-11, 185, SR-TR, Atlanta, Ga., Utah State) -OR-
  - 24 Ulysses Bentley IV (5-10, 200, SR-2L, Houston, Texas, SMU)
    - 20 Josh Aka (5-9, 205, SR-1L, Starkville, Miss., East Mississippi CC)
- PR Micah Davis (5-11, 185, SR-TR, Atlanta, Ga., Utah State) -OR-4
  - 19 Cayden Lee (5-11, 175, SO-1L, Kennesaw, Ga., Kennesaw Mountain)

	DEFE	NSE	
	DE	15	Jared Ivey (6-6, 285, SR-2L, Suwanee, Ga., Georgia Tech) -OR-
		4	Suntarine Perkins (6-1, 210, SO-1L, Raleigh, Miss., Raleigh)
		14	Kam Franklin (6-5, 275, FR-HS, Lake Cormorant, Miss., Lake Cormorant)
	NT	89	JJ Pegues (6-2, 325, SR-2L, Oxford, Miss., Auburn) <i>-OR-</i>
		95	Akelo Stone (6-2, 285, SR*-1L, Savannah, Ga., Georgia Tech)
		51	Zxavian Harris (6-7, 320, JR-2L, Canton, Miss., Germantown)
	DT	2	Walter Nolen (6-3, 305, JR-TR, Powell, Tenn., Texas A&M)
		96	Jamarious Brown (6-1, 315, FR-RS, Moss Point, Miss., Moss Point) -OR-
		52	William Echoles (6-3, 310, FR-HS, Houston, Miss., Houston)
	DE	1	Princely Umanmielen (6-4, 255, SR-TR, Austin, Texas, Florida)
		91	Chris Hardie (6-2, 265, SR-TR, Vincent, Ala., Jacksonville State)
	OLB	23	Khari Coleman (6-1, 220, SR-2L, New Orleans, La., TCU) <i>-OR-</i>
		11	Chris Paul Jr. (6-1, 235, JR-TR, Cordele, Ga., Arkansas)
	MLB	6	TJ Dottery (6-1, 225, SO-1L, Montgomery, Ala., Clemson)
)		34	Tyler Banks (6-2, 245, JR-2L, Blackstone, Va., Nottoway)
	NB	7	Louis Moore (5-11, 200, SR-TR, Mesquite, Texas, Indiana)
		28	Jadon Canady (5-10, 175, JR-RS, Jacksonville, Fla., Tulane)
	SS	5	John Saunders Jr. (6-2, 210, SR-1L, High Point, N.C., Miami OH) -OR-
)		16	Yam Banks (5-11, 210, SR-TR, Ridgeland, Miss., South Alabama)
	FS	25	Trey Washington (5-10, 205, SR-3L, Trussville, Ala., Hewitt-Trussville)
		16	Yam Banks (5-11, 210, SR-TR, Ridgeland, Miss., South Alabama)

- СВ Trey Amos (6-1, 190, SR-TR, New Iberia, La., Alabama) 9
- 32 Chris Graves (6-0, 185, SO-1L, Fort Myers, Fla., Miami)
- СВ 3 Isaiah Hamilton (6-1, 175, SR-TR, Houston, Texas, Houston) -OR-
  - 8 Brandon Turnage (6-1, 185, SR-TR, Oxford, Miss., Tennessee)
  - 19 TJ Banks (6-1, 190, FR-HS, Tuscaloosa, Ala., Hillcrest)

Senior\* - Has an additional year of eligibility due to the COVID-19 pandemic.

# **AVAILABILITY REPORTS**

For more info on SEC availability reports, visit SECSports.com/Reports

#### THE LAST TIME

THE LAST TIME OLE MISS HAD
30 or more first downs
500 yards rushing Auburn, 1951 (515)
400 yards rushingArkansas, 2022 (463)
300 yards rushingLSU, 2023 (317)
200 yards rushing

500 yards passing
400 yards passingFurman, 2024 (529)
300 yards passing Oklahoma, 2024 (311)
600 yards total offense
500 yards total offense
90 plays total offense
Four passes interceptedLSU, 2020 (5)
Four pass interceptions
10 sacks Mississippi State, 2008 (11)
15 TFL
10 penalties
100 yards in penaltiesLSU, 2024 (110)
50 points Georgia Southern, 2024 (52)
99-yard scoring drive Middle Tennessee, 2024 (11 plays; H. Parrish Jr. 3-yard rush)
90-plus yard scoring drive

#### THE LAST TIME OLE MISS HELD ITS OPPONENT TO ....

Less than 10 first downs
10 first downs
Negative yards rushing Troy, 2013 (-13)
10 yards (or less) rushing
100 yards (or less) rushingLSU, 2024 (84)
Zero yards passing Alabama, 1988
No pass completions Alabama, 1988
10 yards (or less) passing
100 yards (or less) passing
Zero yards total offense
50 yards (or less) total offense Mississippi State, 2008 (24)
75 yards (or less) total offense Mississippi State, 2008 (24)
150 yards (or less) total offense
200 yards (or less) total offense Georgia Southern, 2024 (195)
No touchdowns

#### THE LAST TIME OLE MISS ....

 Returned an interception for a TD.
 Texas A&M, 2021 (A.J. Finley, 52 yards)

 Returned two interceptions for TDs
 Fresno State, 2015 (Elston, 38 yards; C. Brown, 22 yards)

 Returned a fumble for a TD
 Tulane, 2023 (Jared Ivey, 26 yards)

 Recovered a fumble in the endzone for a TD
 Auburn, 2012 (C.J. Johnson)

 Scored two defensive TDs
 SlU, 2018 (Dasher, 88 yards; V. Evans, 56 yards)

 Recovered four fumbles in a game.
 Texas A&M, 2012

 Blocked a punt
 Georgia Tech, 2022 (Cedric Johnson)

 Blocked a punt for a TD
 UCA, 2022 (L. Tennison recovered B. Miller's blocked punt)

 Blocked an opponent's FG attempt for a TD.
 Penn State, 2023

 Construction of the analysis blocked D. Horwedel's 36-yard attempt, Dustin Mouzon 55-yard return)
 Blocked two opponent's FG attempts.

 Northern Arizona, 2009
 Had apunt blocked
 Atlabama, 2023

 Had a kickoff returned for a TD..... Texas Tech, 2022

Had a punt returned for a TD       Alabama, 2019         Had an interception returned for a TD       Baylor, 2022         Had a fumble returned for a TD       Texas A&M, 2019         Missed a PAT kick       Oklahoma, 2024         Had a PAT kick blocked       Auburn, 2016         Had a PAT kick blocked and returned for a two-point conversion       Auburn, 2009         Blocked an opponent's PAT kick       Kentucky, 2022 (Zxavian Harris blocked M. Ruffolo's attempt)         A successful two-point conversion       Penn State, 2023
(C. Prieskorn pass from J. Dart, 3rd quarter) Had a field goal attempt blocked
Gained a first down off a fake field goal attempt
Gained a first down off a fake punt
Recovered an onside kick

#### THE LAST TIME AN OLE MISS PLAYER

THE LAST TIME AN ULE MISS PLAYER
INELASI TIME AN ULE MISS PLAYER Rushed 30 timesQuinshon Judkins vs. Penn State, 2023 (34)
Rushed 25 times Quinshon Judkins vs. Penn State, 2023 (34)
Rushed for 250 vards
Rushed for 200 yardsQuinshon Judkins and Zach Evans at Arkansas, 2022 (214, 207)
Rushed for 150 yards Henry Parrish Jr. vs. Middle Tennessee, 2024 (165)
Rushed for 100 yards
Passed for 400 yards
Passed for 200 yards
Passed for 300 yards
Attempted 50 passesJordan Ta amu vs. vanderbilt, 2017 (52)
Attempted 40 passes
Attempted 30 passes Jaxson Dart vs. Oklahoma, 2024 (30)
Completed 30 passesJaxson Dart vs. Mississippi State, 2022 (30) Completed 20 passesJaxson Dart vs. Oklahoma, 2024 (22)
Completed 20 passes Jaxson Dart vs. Oklahoma, 2024 (22)
Passed for 4 or more TDs Jaxson Dart vs. Georgia Southern, 2024 (4)
Accounted for 6 or more TDs Jaxson Dart vs. Furman, 2024 (5 passing, 1 rushing)
Threw 3 or more interceptions Jaxson Dart vs. Texas Tech, 2022 (3)
Had 400 yards Total Offense Jaxson Dart vs. Georgia Southern, 2024 (418)
Had 300 ýards Total Offense Jaxson Dart vs. Oklahoma, 2024 (335) Had 100 yards rushing and passing Jaxson Dart vs. Georgia Tech, 2023
Had 100 yards rushing and passing
(136 rushing, 251 passing)
Had 100 yards rushing and receiving
(123 rushing 137 receiving)
Had 250 All-Purpose Yards Flijah Moore vs South Carolina 2020 (270)
Had 250 All-Purpose Yards       Elijah Moore vs. South Carolina, 2020 (270)         Had 200 All-Purpose Yards       Tre Harris vs. Georgia Southern, 2024 (225)         Caught 10 passes       Tre Harris vs. Kentucky, 2024 (11)         Caught 9 passes       Cayden Lee at LSU, 2024 (9)
Caucht 10 passes
Caught 9 passes
Had 200 receiving yards Tre Harris vs. Georgia Southern, 2024 (225)
Had 100 receiving yards
Scored 10+ points kicking
Scored 4 touchdowns rushing
Scored 3 touchdowns rushing
Scored 2 touchdowns rushing
Scored 4 touchdowns receiving
Scored 2 touchdowns receiving
Scored 3 touchdowns receiving
Scored 2 touchdowns receiving
Scored a touchdown passing and receivingLaquon Treadwell at Memphis, 2015 Scored a touchdown rushing, passing and receivingBo Wallace vs. Auburn, 2012
Scored a touchdown rushing, passing and receiving
Intercepted 3 passes
Intercepted 3 passes
Forced 3 tumples
Recovered 2 fumbles
Punted for a 70-yard game average
Ricked a 45-yard Field Goal
Kicked a 50-yard Field GoalCaden Davis at LSU, 2024 (57)
Kicked five field goals in gameLuke Logan vs. Vanderbilt, 2018 (5) Kicked four field goals in gameCaden Davis at LSU, 2024 (4)
Kicked four field goals in game Caden Davis at LSU, 2024 (4)
Kicked three field goals in gameCaden Davis at LSU, 2024 (4)
Had 10 tackles in a game . Chris Paul Jr., Suntarine Perkins and TJ Dottery vs. Oklahoma (12, 11, 10)
Had 15 tackles in a game Daijahn Anthony vs. Mississippi State, 2023 (15)
Had 4 sacks



### **Team Results**

	Date	Opponent		Score	Overall	Conf	Time	Attend
	08/31/2024	Furman	W	76-0	1-0	0-0	3:31	66105
	09/07/2024	Middle Tenn.	W	52-3	2-0	0-0	3:28	66427
	09/14/2024	at Wake Forest	W	40-6	3-0	0-0	3:30	32849
	09/21/2024	Ga. Southern	W	52-13	4-0	0-0	3:25	67505
*	09/28/2024	Kentucky	L	17-20	4-1	0-1	3:29	67616
*	10/05/2024	at South Carolina	W	27-3	5-1	1-1	3:40	79837
*	10/12/2024	at LSU	Lot1	26-29	5-2	1-2	4:17	102212
*	10/26/2024	Oklahoma	W	26-14	6-2	2-2	3:44	67926





# Team Statistics

	UM	OPP
Scoring	316	88
Points per game	39.5	11.0
Points Off Turnovers	45	6
First Downs	201	150
Rushing	85	45
Passing	106	80
Penalty	10	25
Rushing Yardage	1473	613
Yards gained rushing	1613	964
Yards lost rushing	140	351
Rushing attempts	303	288
Average per rush	4.9	2.1
Average per game	184.1	76.6
TDs Rushing	23	1
Passing Yardage	2832	1742
Comp-Att-Int	183-269-3	173-292-7
Average per pass	10.5	6.0
Average per catch	15.5	10.1
Average per game	354.0	217.8
TDs Passing	16	7
Total offense	4305	2355
Total plays	572	580
Average per play	7.5	4.1
Average per game	538.1	294.4
Kick returns: #-Yards	5-90	8-136
Punt returns: #-Yards	16-119	6-40
Int returns: #-Yards	7-15	33
Kick return average	18.0	17.0
Punt return average	7.4	6.7
Int return average	2.1	-1.0
Fumbles-Lost	10-5	10-6
Penalties-Yards	68-686	54-479
Average per game	85.8	59.9
Punts-Yards	20-931	50-2114
Average per punt	46.6	42.3
Net punt average	44.6	39.6
Kickoffs-Yards	61-3934	25-1559
Average per kick	64.5	62.4
Net kick average	40.6	38.7
Time of possession / game	27:15	32:45
	44/100	37/131
3ra-aown conversion		
<b>3rd-down conversion</b> 3rd-down pct	44%	28%





#### 2024-25 Ole Miss Football Overall Team Statistics All games

	UM	OPP
4rd-down pct	53%	52%
Sacks by-Yards	33-215	18-99
Misc Yards	0	0
Touchdowns scored	39	8
Field goals - attempts	15-18	11-13
On-Side kicks	0-0	1-1
Red-zone scores	(32-39) 82%	(12-20) 60%
Red-zone touchdowns	(23-39) 59%	(6-20) 30%
PAT-attempts	(37-39) 95%	(7-7) 100%
2-point conversion-attempts	(0-0) 0%	(0-0) 0%
Attendance	335579	214898
Games / Avg per game	5/67116	3/71633
Neutral site games	-	0/0

### Score by Periods

Team	1st	2nd	3rd	4th	ОТ	тот
Ole Miss	106	82	85	40	3	316
Opponents	13	43	9	17	6	88





### Rushing

Player	gp	att	gain	loss	net	avg	td	lg	avg/g
Henry Parrish Jr.	8	120	663	7	656	5.5	10	42	82.0
Matt Jones	6	43	235	13	222	5.2	3	46	37.0
Jaxson Dart	8	67	306	99	207	3.1	3	17	25.9
Ulysses Bentley IV	8	32	178	4	174	5.4	1	50	21.8
Domonique Thomas	8	12	90	0	90	7.5	1	22	11.3
Rashad Amos	5	8	73	0	73	9.1	0	42	14.6
J.J. Pegues	8	9	25	0	25	2.8	5	10	3.1
Cayden Lee	8	2	18	0	18	9.0	0	13	2.3
Austin Simmons	5	5	21	7	14	2.8	0	9	2.8
Antwane Wells Jr.	8	2	4	3	1	0.5	0	4	0.1
Team	8	3	0	7	-7	-2.3	0	0	-0.9
Total	8	303	1613	140	1473	4.9	23	50	184.1
Opponents	8	288	964	351	613	2.1	1	30	76.6

### **Punt Returns**

Player	no.	yds	avg	td	lg
Micah Davis	14	99	7.1	0	26
Jordan Watkins	2	20	10.0	0	17
Total	16	119	7.4	0	26
Opponents	6	40	6.7	0	24

#### Interceptions

Player	no.	yds	avg	td	lg
Trey Amos	3	-1	-0.3	0	0
Brandon Turnage	1	6	6.0	0	6
John Saunders Jr.	1	0	0.0	0	0
Suntarine Perkins	1	0	0.0	0	0
Jamarious Brown	1	10	10.0	0	10
Total	7	15	2.1	0	10
Opponents	3	-3	-1.0	0	0

# Passing

Player	gp	effic	comp-att-int	pct	yds	td	lg	avg/g
Jaxson Dart	8	180.8	173-245-3	70.6	2695	15	75	336.9
Austin Simmons	5	118.1	10-21-0	47.6	137	1	35	27.4
Walker Howard	2	0.0	0-2-0	0.0	0	0	0	0.0
Team	8	0.0	0-1-0	0.0	0	0	0	0.0
Total	8	173.9	183-269-3	68.0	2832	16	75	354.0
Opponents	8	112.5	173-292-7	59.2	1742	7	63	217.8

### **Kick Returns**

Player	no.	yds	avg	td	lg							
Micah Davis	3	62	20.7	0	25							
Matt Jones	1	7	7.0	0	7							
Dae'Quan Wright	1	21	21.0	0	21							
Total	5	90	18.0	0	25							
Opponents	8	136	17.0	0	26							

#### Receiving

Player	gp	no.	yds	avg	td	lg	avg/g
Tre Harris	7	59	987	16.7	6	70	141.0
Cayden Lee	8	31	488	15.7	1	35	61.0
Antwane Wells Jr.	8	20	410	20.5	4	66	51.3
Jordan Watkins	7	17	295	17.4	2	75	42.1
Caden Prieskorn	8	17	274	16.1	2	46	34.3
Henry Parrish Jr.	8	13	72	5.5	0	16	9.0
Dae'Quan Wright	8	8	125	15.6	1	35	15.6
Ulysses Bentley IV	8	4	24	6.0	0	13	3.0
Matt Jones	6	3	13	4.3	0	6	2.2
Ayden Williams	5	3	39	39 13.0 0 14		14	7.8
Micah Davis	8	2	32	16.0	0	26	4.0
Josh Aka	7	2	19	9.5	0	11	2.7
Noreel White	2	2	34	17.0	0	20	17.0
Drew Burnett	6	1	12	12.0	0	12	2.0
Wyatt Smalley 3		1	8	8.0	0	8	2.7
Total	8	183	2832	15.5	16	75	354.0
Opponents	8	173	1742	10.1	7	63	217.8

# Fumble Returns

Player	no.	yds	avg	td	lg
Jared Ivey	1	0	0.0	0	0
J.J. Pegues	1	0	0.0	0	0
Chris Paul Jr.	1	0	0.0	0	0
Walter Nolen	1	0	0.0	0	0
TJ Dottery	1	0	0.0	0	0
Louis Moore	1	0	0.0	0	0
Total	6	0	0.0	0	0
Opponents	5	0	0.0	0	0





#### 2024-25 Ole Miss Football Individual Statistics All games

#### Scoring

				PAT	Γ							
Player	td	fg	kick	rush	rcv	pass	dxp	saf	pts			
Caden Davis	-	15-18	37-39	-	-	-	-	-	82			
Henry Parrish Jr.	10	-	-	-	-	-	-	-	60			
Tre Harris	6	-	-	-	-	-	-	-	36			
J.J. Pegues	5	-	-	-	-	-	-	-	30			
Antwane Wells Jr.	4	-	-	-	-	-	-	-	24			
Jaxson Dart	3	-	-	-	-	-	-	-	18			
Matt Jones	3	-	-	-	-	-	-	-	18			
Jordan Watkins	2	-	-	-	-	-	-	-	12			
Caden Prieskorn	2	-	-	-	-	-	-	-	12			
Ulysses Bentley IV	1	-	-	-	-	-	-	-	6			
Domonique Thomas	1	-	-	-	-	-	-	-	6			
Dae'Quan Wright	1	-	-	-	-	-	-	-	6			
Cayden Lee	1	-	-	-	-	-	-	-	6			
Total	39	15-18	37-39	0	0	0	0	0	316			
Opponents	8	11-13	7-7	0	0	0	0	0	88			

	Total Offense						
	Player	g	plays	rush	pass	total	avg/g
s	Jaxson Dart	8	312	207	2695	2902	362.8
2	Henry Parrish Jr.	8	120	656	0	656	82.0
D	Matt Jones	6	43	222	0	222	37.0
6	Ulysses Bentley IV	8	32	174	0	174	21.8
D	Austin Simmons	5	26	14	137	151	30.2
4	Domonique Thomas	8	12	90	0	90	11.3
B	Rashad Amos	5	8	73	0	73	14.6
B	J.J. Pegues	8	9	25	0	25	3.1
2	Cayden Lee	8	2	18	0	18	2.3
2	Antwane Wells Jr.	8	2	1	0	1	0.1
6	Team	8	0	-7	0	-7	-0.9
6	Total	8	572	1473	2832	4305	538.1
6	Opponents	8	580	613	1742	2355	294.4

#### Punting

Player	no.	yds	avg	lg	tb	fc	i20	50+	blk
Fraser Masin	20	931	46.6	64	0	9	9	8	0
Total	20	931	46.6	64	0	9	9	8	0
Opponents	ents 50 2114		42.3	61	1	22	13	7	0

#### **Field Goals**

Player	fg	pct.	01-19	20-29	30-39	40-49	50-99	lg l	blk
Caden Davis	15-18	83.3	0-0	3-3	6-7	5-6	1-2	57	0
Opponents	11-13	84.6	0-0	1-1	4-5	6-7	0-0	48	0

#### Kickoffs

Player	no.	yds	avg	tb	ob	retn	net	ydln
Caden Davis	59	3811	64.6	51	0			
Mike Baker	2	123	61.5	1	0			
Total	61	3934	64.5	52	0	8	40.6	24
Opponents	25	1559	62.4	19	1	5	38.7	26

#### **FG Sequence**

Team Name	Ole Miss	Opponents
ream Name		
LSU	32,(49),(35),(37),(57)	(33),(45),46,(41)
Ga. Southern	(28)	(42),(33)
South Carolina	(24),(44)	(40),38
Furman	(42),53,(41)	
Middle Tenn.	(33)	(32)
Wake Forest	(26),(33)	(42),(37)
Kentucky	(31),48	(27),(48)
Oklahoma	(35),(42)	

Numbers in (parentheses) indicate field goal was made





### 2024-25 Ole Miss Football Individual Statistics All games

### All Purpose

Player	g	rush	rcv	pr	kr	ir	total	avg/g
Tre Harris	7	0	987	0	0	0	987	141.0
Henry Parrish Jr.	8	656	72	0	0	0	728	91.0
Cayden Lee	8	18	488	0	0	0	506	63.3
Antwane Wells Jr.	8	1	410	0	0	0	411	51.4
Jordan Watkins	7	0	295	20	0	0	315	45.0
Caden Prieskorn	8	0	274	0	0	0	274	34.3
Matt Jones	6	222	13	0	7	0	242	40.3
Jaxson Dart	8	207	0	0	0	0	207	25.9
Ulysses Bentley IV	8	174	24	0	0	0	198	24.8
Micah Davis	8	0	32	99	62	0	193	24.1
Dae'Quan Wright	8	0	125	0	21	0	146	18.3
Domonique Thomas	8	90	0	0	0	0	90	11.3
Rashad Amos	5	73	0	0	0	0	73	14.6
Ayden Williams	5	0	39	0	0	0	39	7.8
Noreel White	2	0	34	0	0	0	34	17.0
J.J. Pegues	8	25	0	0	0	0	25	3.1
Josh Aka	7	0	19	0	0	0	19	2.7
Austin Simmons	5	14	0	0	0	0	14	2.8
Drew Burnett	6	0	12	0	0	0	12	2.0
Jamarious Brown	8	0	0	0	0	10	10	1.3
Wyatt Smalley	3	0	8	0	0	0	8	2.7
Brandon Turnage	8	0	0	0	0	6	6	0.8
Trey Amos	8	0	0	0	0	-1	-1	-0.1
Team	8	-7	0	0	0	0	-7	-0.9
Total	8	1473	2832	119	90	15	4529	566.1
Opponents	8	613	1742	40	136	-3	2528	316.0





### 2024-25 Ole Miss Football Overall Defense Statistics All games

### **Team Defense**

				Та	ckles		Sacks	Pass	defen	se	Fumbl	es	blkc	d
##	Player	gp	ua	а	tot	tfl/yds	no-yds	int-yds	brup	qbh	fr-yds	ff	kick s	saf
11	Chris Paul Jr.	8	34	25	59	8-31	2.5-16		3	7	1-0		•	
6	TJ Dottery	7	30	23	53	2-3	1-2		1	4	1-0			
4	Suntarine Perkins	8	25	16	41	12-57	8.5-50	1-0		5				
23	Khari Coleman	8	18	17	35					1		1		
25	Trey Washington	8	20	13	33	3-6			7	2		1		
9	Trey Amos	8	29	3	32	2-5		31	10					
5	John Saunders Jr.	8	19	10	29	0.5-1		1-0	2			2		
2	Walter Nolen	8	13	14	27	6-17	2.5-12		2	3	1-0			
38	J.J. Pegues	8	15	12	27	10.5-43	2.5-19		1	4	1-0			
28	Jadon Canady	8	15	10	25	2.5-10			10					
15	Jared Ivey	7	14	8	22	7-49	5-34			4	1-0	1		
8	Brandon Turnage	8	16	4	20	1-5		1-6	1					
7	Louis Moore	6	9	10	19	2-5	0.5-2		1		1-0			
51	Zxavian Harris	8	4	13	17	2-9	0.5-5			2				
3	Isaiah Hamilton	8	12	4	16	1-2			3					
1	Princely Umanmielen	7	8	8	16	8-43	5.5-37			5				
16	Yam Banks	8	8	7	15	1.5-3			3					
96	Jamarious Brown	8	1	12	13	0.5-0		1-10	2	2				
95	Akelo Stone	6	5	4	9	1.5-14	1.5-14							
34	Tyler Banks	8	4	4	8	1-5				1				
14	Kam Franklin	5	3	5	8	3-14	1.5-12			2				
32	Chris Graves Jr.	8	6	1	7									
91	Chris Hardie	5	4	2	6	3.5-18	1.5-12			1				
52	William Echoles	6	5	1	6	1.5-3								
17	Richard O'Bryant	8	2	1	3	1-1							•	
29	Nick Cull	8	3		3									
36	Raymond Collins	2	1	1	2									
27	Pat Broomfield	1		1	1									
19	TJ Banks	4	1		1				•					
90	Jeffery Rush	1		1	1									
47	DeeJay Holmes Jr.	3	•	1	1									
31	Antione Johnson	2		1	1									
30	Trip White	8	1		1									
3	Antwane Wells Jr.	8	1		1				•					
41	Caden Davis	8	1		1									
12	Key Lawrence	4	1		1									
	Totals	8	328	232	560	81-344	33-215	7-15	46	43	6-0	5	0	0
	Opponents	8	328	260	588	46-160	18-99	33	31	28	5-0	8	0	0





#### 2024-25 Ole Miss Football Team Game-by-Game All games

			Rushi	ng		I	Receiv	ing		Pa	ssing			Kio	k Re	tur	ns	Pu	IS	tot		
Date	Opponent	no.	yds	td	lg	no.	yds	td	lg	cmp-att-int	yds	td	lg	no.	yds	td	lg	no.	yds	td	lg	off
08/31/2024	Furman	37	243	4	46	29	529	6	61	29-45-0	529	6	61	0	0	0	0	4	49	0 2	26	772
09/07/2024	Middle Tenn.	42	258	6	42	27	397	1	28	27-31-0	397	1	28	1	7	0	7	1	11	0	11	655
09/14/2024	at Wake Forest	45	272	3	25	26	377	2	75	26-34-1	377	2	75	1	21	0	21	1	0	0	0	649
09/21/2024	Ga. Southern	36	219	3	21	23	388	4	70	23-33-1	388	4	70	1	22	0	22	2	19	0	15	607
09/28/2024	Kentucky	29	92	1	17	18	261	1	48	18-27-0	261	1	48	1	15	0	15	2	20	0	17	353
10/05/2024	at South Carolina	41	140	3	19	14	285	0	66	14-27-0	285	0	66	0	0	0	0	2	10	0	7	425
10/12/2024	at LSU	42	180	1	50	24	284	1	47	24-42-1	284	1	47	1	25	0	25	1	1	0	1	464
10/26/2024	Oklahoma	31	69	2	9	22	311	1	35	22-30-0	311	1	35	0	0	0	0	3	9	0	13	380
Ole Miss		303	1473	23	50	183	2832	16	75	183-269-3	2832	16	75	5	90	0	25	16	119	0 2	26	4305
Opponents	5	288	613	1	30	173	1742	7	63	173-292-7	1742	7	63	8	136	0	26	6	40	0 2	24	2355

### **Ole Miss Averages**

Games	Avg/ rush	Avg/ catch	Pass effic	KR avg	PR avg	All purpose avg/game	Total offense avg/game
8	4.9	15.5	173.9	18.0	7.4	566.1	538.1

			Т	ackle	S	Sacks	Fu	mble	Pass	Defer	ıse	blkd	PAT a	ttempt	5	off	
Date	Opponent	ua	a	total	tfl-yds	no-yds	ff	fr-yds	int-yds	qbh	brup	kick	kick	rush ro	vsa	f t/o	pts
08/31/2024	Furman	34	30	64	16.0-62	4-35	0	0-0	11	10	4	0	10-10	0	) (	7	76
09/07/2024	Middle Tenn.	31	38	69	9.0-31	2-14	0	1-0	1-0	5	5	0	7-7	0	) ( C	14	52
09/14/2024	at Wake Forest	35	34	69	5.0-27	4-24	1	1-0	1-0	9	8	0	4-5	0	) ( C	7	40
09/21/2024	Ga. Southern	46	22	68	13.0-45	3-16	1	1-0	1-6	4	0	0	7-7	0	) ( C	10	52
09/28/2024	Kentucky	40	42	82	10.0-55	5-45	1	0-0	0-0	3	7	0	2-2	0	)   C	0	17
10/05/2024	at South Carolina	54	16	70	10.0-38	6-31	0	1-0	1-0	4	5	0	3-3	0	) ( C	7	27
10/12/2024	at LSU	30	20	50	3.0-7	0-0	0	0-0	2-10	5	12	0	2-2	0	) ( C	0	26
10/26/2024	Oklahoma	58	30	88	15.0-79	9-50	2	2-0	0-0	3	5	0	2-3	0	) ( C	0	26
Ole Miss		328	232	560	81.0-344	33-215	5	6-0	7-15	43	46	0	37-39	0	) (	45	316
Opponents		328	260	588	46.0-160	18-99	8	5-0	33	28	31	0	7-7	0	0 0	6	88

					Punt	ing					Field	l Goa	ls		Kic	koffs		
Date	Opponent	no.	yds	avg	long	blkd 1	tb	fc	50+	i20	md-att	long	blkd	no.	yds	avg	tb	ob
08/31/2024	Furman	2	64	32.0	35	0	0	1	0	0	2-3	42	0	13	843	64.8	12	0
09/07/2024	Middle Tenn.	0	0	0.0	0	0	0	0	0	0	1-1	33	0	9	562	62.4	6	0
09/14/2024	at Wake Forest	1	51	51.0	51	0	0	0	1	1	2-2	33	0	8	517	64.6	7	0
09/21/2024	Ga. Southern	1	39	39.0	39	0	0	0	0	0	1-1	28	0	9	585	65.0	8	0
09/28/2024	Kentucky	5	229	45.8	50	0	0	4	1	4	1-2	31	0	4	259	64.8	3	0
10/05/2024	at South Carolina	4	198	49.5	53	0	0	2	3	1	2-2	44	0	6	390	65.0	6	0
10/12/2024	at LSU	3	138	46.0	55	0	0	2	1	2	4-5	57	0	6	390	65.0	6	0
10/26/2024	Oklahoma	4	212	53.0	64	0	0	0	2	1	2-2	42	0	6	388	64.7	4	0
Ole Miss		20	931	46.6	64	0	0	9	8	9	15-18	57	0	61	3934	64.5	52	0
Opponents		50	2114	42.3	61	0	1	22	7	13	11-13	48	0	25	1559	62.4	19	1





#### 2024-25 Ole Miss Football Opponents Game-by-Game All games

			Rushii	ng		I	Receiv	ing		Pas	ssing			Kic	k Re	tur	ns	Pu	nt Re	turr	าร	tot
Date	Opponent	no.	yds	td	lg	no.	yds	td	lg	cmp-att-int	yds	td	lg	no.	yds	td	lg	no.	yds	td	lg	off
08/31/2024	Furman	30	26	0	19	19	146	0	39	19-34-1	146	0	39	1	15	0	15	0	0	0	0	172
09/07/2024	Middle Tenn.	25	28	0	11	25	250	0	44	25-40-1	250	0	44	3	38	0	14	0	0	0	0	278
09/14/2024	at Wake Forest	32	46	0	14	24	265	0	25	24-42-1	265	0	25	0	0	0	0	0	0	0	0	311
09/21/2024	Ga. Southern	37	38	0	18	23	157	1	31	23-33-1	157	1	31	1	26	0	26	1	0	0	0	195
09/28/2024	Kentucky	47	93	1	17	18	243	1	63	18-28-0	243	1	63	1	14	0	14	0	0	0	0	336
10/05/2024	at South Carolina	43	151	0	30	20	162	0	17	20-33-1	162	0	17	0	0	0	0	1	4	0	4	313
10/12/2024	at LSU	24	84	0	14	22	337	3	46	22-51-2	337	3	46	0	0	0	0	1	6	0	6	421
10/26/2024	Oklahoma	50	147	0	24	22	182	2	20	22-31-0	182	2	20	2	43	0	24	3	30	0	24	329
Opponents	i	288	613	1	30	173	1742	7	63	173-292-7	1742	7	63	8	136	0	26	6	40	0	24	2355
Ole Miss		303	1473	23	50	183	2832	16	75	183-269-3	2832	16	75	5	90	0	25	16	119	0	26	4305

# **Opponents Averages**

Games	Avg/ rush	Avg/ catch	Pass effic	KR avg	PR avg	All purpose avg/game	Total offense avg/game
8	2.1	10.1	112.5	17.0	6.7	316.0	294.4

			Т	ackle	S	Sacks	Fu	mble	Pass	Defer	ıse	blkd	PAT a	ttempt	s	0	if
Date	Opponent	ua	a	total	tfl-yds	no-yds	ff	fr-yds	int-yds	qbh	brup	kick	kick	rush r	:v s	af t/e	o pts
08/31/2024	Furman	43	32	75	3.0-11	2-10	0	0-0	0-0	5	5	0	0-0	0	0	0 0	0
09/07/2024	Middle Tenn.	47	34	81	6.0-27	3-17	1	0-0	0-0	1	3	0	0-0	0	0	0 0	3
09/14/2024	at Wake Forest	38	54	92	2.0-9	1-8	1	1-0	1-0	6	2	0	0-0	0	0	0 3	6
09/21/2024	Ga. Southern	40	30	70	3.0-3	0-0	0	0-0	13	1	1	0	1-1	0	0	0 0	13
09/28/2024	Kentucky	33	28	61	7.0-25	4-19	1	1-0	0-0	1	2	0	2-2	0	0	0 0	20
10/05/2024	at South Carolina	43	20	63	7.0-18	1-8	2	1-0	0-0	4	5	0	0-0	0	0	0 0	3
10/12/2024	at LSU	46	38	84	9.0-36	6-33	2	1-0	1-0	7	12	0	2-2	0	0	0 3	29
10/26/2024	Oklahoma	38	24	62	9.0-31	1-4	1	1-0	0-0	3	1	0	2-2	0	0	0 0	14
Opponents		328	260	588	46.0-160	18-99	8	5-0	33	28	31	0	7-7	0	0	0 6	88
Ole Miss		328	232	560	81.0-344	33-215	5	6-0	7-15	43	46	0	37-39	0	0	0 45	316

					Punt	ing					Field	l Goa	ls		Kic	koffs		
Date	Opponent	no.	yds	avg	long	blkd	tb	fc	50+	i20	md-att	long	blkd	no.	yds	avg	tb	ob
08/31/2024	Furman	12	481	40.1	51	0	0	6	1	3	0-0	0	0	1	65	65.0	1	0
09/07/2024	Middle Tenn.	6	234	39.0	49	0	0	1	0	2	1-1	32	0	2	92	46.0	0	1
09/14/2024	at Wake Forest	5	222	44.4	50	0	0	3	1	3	2-2	42	0	3	174	58.0	2	0
09/21/2024	Ga. Southern	8	327	40.9	49	0	0	3	0	2	2-2	42	0	3	195	65.0	2	0
09/28/2024	Kentucky	6	247	41.2	53	0	0	4	1	1	2-2	48	0	5	323	64.6	4	0
10/05/2024	at South Carolina	4	207	51.8	61	0	1	1	2	0	1-2	40	0	2	130	65.0	2	0
10/12/2024	at LSU	4	168	42.0	44	0	0	2	0	1	3-4	45	0	6	385	64.2	5	0
10/26/2024	Oklahoma	5	228	45.6	56	0	0	2	2	1	0-0	0	0	3	195	65.0	3	0
Opponents		50	2114	42.3	61	0	1	22	7	13	11-13	48	0	25	1559	62.4	19	1
Ole Miss		20	931	46.6	64	0	0	9	8	9	15-18	57	0	61	3934	64.5	52	0





### 2024-25 Ole Miss Football Games Played All games

##	Player	GP-GS	Furman	MTSU	WF	GS	UK	SC	LS	ОК
0	Matt Jones	6/0	XXX	XXX	XXX	XXX	XXX	XXX		
1	Princely Umanmielen	7/5	START	START	START	START	START		XXX	XXX
1	Ayden Williams	5/1	START	XXX	XXX	XXX		XXX		
2	Jaxson Dart	8/8	START	START	START	START	START	START	START	START
2	Walter Nolen	8/8	START	START	START	START	START	START	START	START
3	Antwane Wells Jr.	8/5	XXX	START	START	START	START	START	XXX	XXX
3	Isaiah Hamilton	8/2	XXX	XXX	START	START	XXX	XXX	XXX	XXX
4	Micah Davis	8/0	XXX	XXX	XXX	XXX	XXX	XXX	XXX	XXX
4	Suntarine Perkins	8/3	XXX	XXX	XXX	XXX	XXX	START	START	START
5	John Saunders Jr.	8/8	START		START		START	START	START	START
6	Rashad Amos	5/0	XXX	XXX		XXX	XXX			XXX
6	TJ Dottery	7/7	START	START	START		START	START	START	START
7	Louis Moore	6/1	XXX	XXX	XXX	START			XXX	XXX
7	Walker Howard	2/0	XXX		XXX					
8	Brandon Turnage	8/3	START	START	XXX	XXX	START	XXX	XXX	XXX
8	Dae'Quan Wright	8/1	XXX	XXX	XXX	XXX	XXX	XXX	XXX	START
9	Trey Amos	8/8	START	START	0	START	START	START	START	START
9	Tre Harris	7/7	START	START	START	START	START	START	START	
11	Jordan Watkins	7/3		XXX	XXX	XXX	XXX	START	START	START
11	Chris Paul Jr.	8/7	XXX	START	START	0	START	0.7.0.1	START	START
12	Key Lawrence	4/0			XXX	XXX	XXX	XXX		
12	Fraser Masin	7/0	XXX		XXX	XXX	XXX	XXX	XXX	XXX
13	Austin Simmons	5/0	XXX	XXX	XXX	XXX	XXX			
13	Cedrick Beavers	0/0								
14	Izaiah Hartrup	0/0								
14	Kam Franklin	5/0	XXX	XXX	XXX	XXX		XXX		
15	Jared Ivey	7/7	START	START	START		START	START	START	START
15	AJ Maddox	0/0								
16	Yam Banks	8/3	XXX	XXX	XXX	XXX	XXX	START	START	START
16	Justin Kowalak	0/0								
16	Braden Waterman	0/0								
17	Devin Price	0/0								
17	Richard O'Bryant	8/0	XXX	XXX	XXX	XXX	XXX	XXX	XXX	XXX
19	Cayden Lee	8/7	START	START	START	START	START	XXX	START	START
19	TJ Banks	4/0	XXX	XXX					XXX	XXX
20	Josh Aka	7/0	XXX	XXX	XXX	XXX	XXX		XXX	XXX
20	Anthony Robinson III	1/0	XXX							
21	Henry Parrish Jr.	8/8	START	START	START	START	START	START	START	START
21	Daniel Demery	3/0	XXX	XXX		XXX				
22	Logan Diggs	0/0								
	Jarell Stinson	7/0	XXX		XXX	XXX	XXX	XXX	XXX	XXX
	Khari Coleman	8/2	START	XXX	XXX	START	ХХХ	ХХХ	XXX	XXX
23	Drew Burnett	6/0	XXX	XXX	XXX	XXX			XXX	XXX
24	Ulysses Bentley IV	8/0	XXX	XXX	XXX	XXX START	XXX	XXX	XXX START	XXX
25	Trey Washington	8/8	START	START	:				:	START
26	Domonique Thomas	8/0	XXX	XXX	XXX	XXX	XXX	XXX	XXX	XXX
26	Katrevrick Banks	0/0								
27 28	Pat Broomfield Jadon Canady	1/0 8/7	XXX START	 START	 START	 XXX	 START	 START	 START	 START
	: <b>*</b>	:				:				
29	Nick Cull	8/0	XXX	XXX	XXX	XXX	XXX	XXX	XXX	XXX
30	Trip White Calvin Wilson	8/0	XXX	XXX	XXX	XXX	XXX	XXX	XXX	XXX
31	:	0/0	 YYY						 VVV	
31	Antione Johnson	2/0	XXX	 VVV	 VVV	 VVV	 VVV	 VVV	XXX	 XXX
32	Chris Graves Jr.	8/0	XXX	XXX	XXX	XXX	XXX	XXX	XXX	
32	Torian Kelly	0/0								
33	Shamaar Darden	0/0	 VVV	 VVV	 VVV		 VVV	 VVV		 VVV
34	Tyler Banks	8/0	XXX	XXX	XXX	XXX	XXX	XXX	XXX	XXX
35	Cam Clark	0/0								
35	Raphael Ekechi	0/0	 VVV	 VVV						
36	Raymond Collins	2/0	XXX	XXX						





### 2024-25 Ole Miss Football Games Played All games

##	Player	GP-GS	Furman	MTSU	WF	GS	UK	SC	LS	ОК
37	Austin Acton	0/0								
37	AJ Brown	1/0	XXX							
38	J.J. Pegues	8/6	START	START	START	START	START	ХХХ	ХХХ	START
39	Zach Johansen	0/0								
39	Ciaran Pedulla	0/0								
40	Jason Albritton	5/0	XXX	XXX		XXX			XXX	XXX
40	Micah Stallworth	0/0								
41	Caden Davis	8/0	XXX	XXX	XXX	XXX	XXX	XXX	XXX	XXX
41	John Ross Ashley	1/0	XXX							
42	Andy Jaffe	7/0		XXX	XXX	XXX	XXX	XXX	XXX	XXX
42	Jack Harper	0/0								
43	Dylan Davis	0/0								
44	Ali Scott	2/0	XXX			XXX				
45	Mike Baker	2/0	XXX	XXX						
45	Sean Judge	0/0								
46	Harrison Craig	0/0								
46	Salathiel Hemphill	3/0				XXX	XXX			XXX
47	DeeJay Holmes Jr.	3/0	XXX	XXX		XXX				
47	Wyatt Smalley	3/0	XXX	XXX	XXX					 VVV
48	Charlie Pollock	8/0	XXX	XXX	XXX	XXX	XXX	XXX	XXX	XXX
48	Mark Trigg Jr.	0/0								
49	Eli Acker	8/0	XXX	XXX	XXX	XXX	XXX	XXX	XXX	XXX
50	Jayden Williams	4/4	START	START	START	START	 XXX	 CTADT	 CTADT	 VVV
51	Zxavian Harris	8/3	XXX	XXX	XXX	START		START	START	XXX
51	Trey Nightingale	0/0		 CTADT	 CTADT	 START	 CTADT	 CTADT	 CTADT	 CTADT
52 52	Julius Buelow William Echoles	8/7 6/0	XXX XXX	START XXX	START XXX	XXX	START	START XXX	START	START XXX
52		6/0 2/0		XXX		XXX				
54	Joe Koury Caleb Warren	2/0 3/0						 XXX	 XXX	 XXX
55	Preston Cushman	8/0	 XXX	 XXX	 XXX	 XXX	 XXX	XXX	XXX	XXX
55	Lakendrick Clancy	0/0								
56	Reece McIntyre	8/8	START	START	START	START	START	START	START	START
56	CJ Barney	0/0	JIAN	JIAN	JIAN	JIAN	JIAN	JIAN	JIAN	517.11
57	Micah Pettus	7/7	START	START	START	START	START	START	START	
57	Paris Evans	0/0								
58	Jude Foster	0/0								
59	Mana Taimani	4/0	ххх	ххх		ххх	ххх			
60	Lane Hewett	1/0		XXX						
61	Diego Pounds	8/4	ххх	ххх	ххх	ххх	START	START	START	START
62	Brycen Sanders	8/0	XXX	ХХХ	XXX	ХХХ	ХХХ	XXX	XXX	XXX
65	Gerquan Scott	5/1			ххх		ххх	ххх	ххх	START
68	Jack Mills	0/0								
71	Nate Kalepo	8/8	START	START	START	START	START	START	START	START
72	Ethan Fields	3/0	XXX	XXX		ХХХ				
75	Kavion Broussard	0/0								
76	John Wayne Oliver	0/0								
77	Cam East	0/0								
78	Jeremy James	2/1	START							XXX
81	Noreel White	2/0	XXX	XXX						
83	Jarnorris Hopson	0/0								
84	Mac Owen	1/0	XXX							
85	Joshua Pfeifer	0/0								
86	Caden Prieskorn	8/8	START	START	START	START	START	START	START	START
87	Hudson Wolfe	0/0								
88	Dillon Hipp	2/0	XXX			XXX				
89	Jordan Smart	2/0	XXX	XXX						
90	,,	1/0	XXX							
91	Chris Hardie	5/0	XXX	XXX	XXX	XXX		XXX		
92	Chamberlain Campbell	0/0								
93	Carter Short	8/0	XXX	XXX	XXX	XXX	XXX	XXX	XXX	XXX





### 2024-25 Ole Miss Football Games Played All games

##	Player	GP-GS	Furman	MTSU	WF	GS	UK	SC	LS	ОК
94	Tavion Prather	1/0	XXX							
94	Caleb Blankenship	0/0								
95	Akelo Stone	6/0	XXX	XXX	XXX			ххх	XXX	ххх
96	Jamarious Brown	8/0	XXX	XXX	XXX	XXX	XXX	XXX	XXX	XXX
97	Kamron Beavers	1/0	XXX							



						TEAM GAMI	E-BY-GAME S	STATISTICS						
Total Offense		FURMAN	MTSU	WF	GSU	UK	SCAR	LSU	OU	AR	UGA	UF	MSU	
Yards	OM	772	655	649	607	353	425	464	380					
	Орр	172	278	311	195	336	313	421	329					
Total Plays	ОМ	82	73	79	69	56	68	84	61					
	Орр	64	65	74	70	75	76	75	81					
Avg/Play	OM	9.4	9.0	8.2	8.8	6.3	6.2	5.5	6.2					
	Орр	2.7	4.3	4.2	2.8	4.5	4.1	5.6	4.1					
Rushing Yards	OM	243	258	272	219	92	140	180	69					
Carries	Opp OM	<u>26</u> 37	28 42	46 45	<u>38</u> 36	93 29	<u>151</u> 41	<u>84</u> 42	<u>147</u> 31					
Carries	Орр	30	25	32	30	47	41	24	50					
TDs	OM	4	6	3	3	1	3	1	2					
103	Орр	0	0	0	0	1	0	0	0					
Passing Yards	OM	529	397	377	388	261	285	284	311					
· ····· · · · · · · · · · · · · · · ·	Орр	146	250	265	157	243	162	337	182					
Attempts	ОМ	45	31	34	33	27	27	42	30					
·	Орр	34	40	42	33	28	33	51	31					
Completions	OM	29	27	26	23	18	14	24	22					
-	Орр	19	25	24	23	18	20	22	22					
Comp. %	OM	64.4%	87.1%	76.5%	69.7%	66.7%	51.9%	57.1%	73.3%					
	Орр	55.9%	62.5%	57.1%	69.7%	64.3%	60.6%	43.1%	71.0%					
TDs	OM	6	1	2	4	1	0	1	1					
	Орр	0	0	0	1	1	0	3	2					
Intercepted	OM	0	0	1	1	0	0 1	1	0 0					
First Downs	Opp OM	1 37	34	<u>1</u> 33	26	0	17	2	18					
FIRST DOWINS	Орр	57	54 18	21	20 17	22	19	22	24					
Rushing	OM	14	13	18	12	6	7	11	4					
nashing	Орр	2	4	2	4	11	10	2	10					
Passing	OM	21	21	13	13	8	8	10	12					
rassing	Орр	5	12	14	7	8	8	17	9					
Penalty	ÓM	2	0	2	1	0	2	1	2					
,	Орр	0	2	5	6	3	1	3	5					
Time of	OM	29:10	26:57	30:39	25:34	20:17	27:22	31:50	26:15					
Possession	Орр	30:50	33:03	29:21	34:26	39:43	32:38	28:10	33:45					
Third Down	OM	8-14	7-9	4-10	5-10	1-10	3-13	11-22	5-13					
	Орр	3-17	4-14	4-17	3-17	4-16	5-16	6-17	8-18					
Fourth Down	OM	1-2	0-1	2-2	1-2	2-2	1-3	2-3	0-2					
<b>D</b>	Орр	0-2	1-2	2-4	2-2	3-3	1-4	2-3	2-5					
Punting	OM	2-64	0-0	1-51	1-39	5-229	4-198	3-138	4-212					
Fumbles-Lost	Opp OM	<u>12-481</u> 0-0	6-234	<u>5-222</u> 3-1	<u>8-327</u> 0-0	6-247	<u>4-207</u> 2-1	<u>4-168</u> 2-1	5-228 2-1					
Fulliples-LOST	Opp	0-0 1-0	1-0 1-1	3-1 2-1	0-0 3-1	1-1 1-0	2-1 1-1	2-1 0-0	2-1 2-2					
Penalties	OPP	3-35	8-80	11-114	11-135	8-53	8-65	12-110	7-94					
i cilalues	Орр	10-84	8-58	6-60	6-51	3-30	8-80	6-45	7-54					
Sacks By-Yards	OM	4.0-35	2.0-14	4.0-24	3.0-16	5.0-45	6.0-31	0.0-0	9-50					
cacho by fulus	Орр	2.0-10	3.0-17	1.0-8	0.0-0	4.0-19	1.0-8	6.0-33	1-4					
Tackles for Los		16.0-62	9.0-31	5.0-27	13.0-45	10.0-55	10.0-38	3.0-7	15.0-79					
	Орр	3.0-11	6.0-27	2.0-9	3.0-3	7.0-25	7.0-18	9.0-36	9.0-31					

#### **STARTING LINEUPS** WR WR WR LT LG С RG RT TE/WR QB RB Offense Furman T. Harris A. Williams Lee J. Williams Kalepo McIntyre James Pettus Prieskorn (TE) Dart Parrish Jr. Middle Tennessee T. Harris Wells Jr. Lee J. Williams Kalepo McIntyre Buelow Pettus Prieskorn (TE) Dart Parrish Jr. Wake Forest Wells Jr. J. Williams McIntyre Buelow Pettus Prieskorn (TE) Parrish Jr. T. Harris Lee Kalepo Dart McIntyre Georgia Southern Wells Jr. J. Williams Buelow Pettus Prieskorn (TE) Parrish Jr. T. Harris Lee Kalepo Dart Kalepo McIntyre Prieskorn (TE) Wells Ir Kentucky T. Harris Lee Pounds Buelow Pettus Dart Parrish Ir South Carolina T. Harris Wells Jr. Watkins Pounds Kalepo McIntyre Buelow Pettus Prieskorn (WR) Dart Parrish Jr. LSU T. Harris Watkins Pounds Kalepo McIntyre Buelow Pettus Prieskorn (WR) Dart Parrish Jr. Lee Oklahoma Wright Lee Watkins Pounds Kalepo McIntyre Scott Buelow Prieskorn (TE) Dart Parrish Jr. Arkansas Georgia Florida Mississippi State DE DT DT LB LB SS СВ СВ Defense DE NB FS Furman lvey Pegues Nolen Umanmielen Coleman Dottery Saunders Jr. Canady Washington Amos Turnage Middle Tennessee Pegues Nolen Umanmielen Paul Jr. Dottery Canady Saunders Jr. Washington Turnage lvey Amos Wake Forest lvey Pegues Nolen Umanmielen Paul Jr. Dottery Canady Saunders Jr. Washington Hamilton Amos Z. Harris Paul Jr. Coleman Moore Washington Hamilton Georgia Southern Pegues Nolen Umanmielen Saunders Ir. Amos Kentucky lvey Pegues Nolen Umanmielen Paul Jr. Dottery Canady Saunders Jr. Washington Amos Turnage South Carolina lvey Z. Harris Nolen Perkins Paul Jr. Dottery Y. Banks Saunders Jr. Washington Amos Canady LSU lvey Z. Harris Nolen Perkins Paul Jr. Dottery Y. Banks Saunders Jr. Washington Amos Canady Oklahoma Pegues Dottery Nolen Perkins Paul Jr. Saunders Jr. Y. Banks Washington Amos Canady lvey Arkansas Georgia

- Florida
- Mississippi State

						INDIVID	UAL GAME-	BY-GAME R	USHING					
No.	Player	Att-Yds-TD	FURMAN	MTSU	WF	GSU	UK	SCAR	LSU	OU	AR	UGA	UF	MSU
21	Parrish Jr.	120-656-10	8-40-0	14-165-4	22-133-2	13-89-1	13-62-1	21-81-1	14-42-0	15-44-1				
2	Dart	67-207-3	6-27-1	68-1	6-35-1	5-36-0	13-22-0	8-44-0	15-27-0	8-24-0				
0	Jones	43-222-3	3-68-2	11-32-1	8-65-0	8-36-0	3-8-0	10-13-0	DNP	DNP				
24	Bentley IV	32-174-1	6-23-0	5-13-0	3-17-0	2-9-0	-	-	11-107-1	5-5-0				
26	Thomas	12-90-1	6-53-0	2-7-0	-	4-30-1	-	-	-	-				
38	Pegues	9-25-5	2-12-1	-	2-4-0	1-1-1	-	2-2-2	1-5/0	1-1-1				
33	R. Amos	8-73-0	3-10-0	2-45-0	DNP	3-18-0	-	DNP	DNP	DNP				
13	Simmons	5-14-0	3-10-0	2-4-0	-	-	-	DNP	DNP	DNP				
19	Lee	2-18-0	-	-	2-18-0	-	-	-	-	-				
3	Wells Jr.	2-1-0	-	-	1-4-0	-	-	-	-	13-0				
	TOTAL	303-1,473-23	37-243-4	42-258-6	45-272-3	36-219-3	29-92-1	41-140-3	42-180-1	31-69-2				
	OPP.	288-613-1	30-26-0	25-28-0	32-46-0	37-38-0	47-93-1	43-151-0	24-84-0	50-147-0				

() blillers

# INDIVIDUAL GAME-BY-GAME PASSING

	Comp-Att-Int													
Player	Yds-TD	FURMAN	MTSU	WF	GSU	UK	SCAR	LSU	OU	AR	UGA	UF	MSU	
Dart	173-245-3	22-27-0	25-27-0	26-34-1	22-31-1	18-27-0	14-27-0	24-42-1	22-30-0					
	2,695-15	418-5	377-1	377-2	382-4	261-1	285-0	284-1	311-1					
Simmons	10-21-0	7-16-0	2-4-0	-	1-1-0	-	DNP	DNP	DNP					
	137-1	111-1	20-0		6-0									
Howard	0-2-0	0-2-0	DNP	-	DNP	DNP	DNP	DNP	DNP					
	0-0	0-0												
TOTAL	183-269-3	29-45-0	27-31-0	26-34-1	23-33-1	18-27-0	14-27-0	24-42-1	22-30-0					
	2,832-16	529-6	397-1	377-2	388-4	261-1	285-0	284-1	311-1					
OPP.	151-261-7	20-35-1	25-40-1	24-42-1	23-33-1	18-28-0	20-33-1	22-51-2	22-31-0					
	1,560-5	147-0	250-0	265-0	157-1	243-1	162-0	337-3	182-2					
	Dart Simmons Howard TOTAL	Player         Yds-TD           Dart         173-245-3           2,695-15         10-21-0           337-1         137-1           Howard         0-2-0           0-0         0-0           TOTAL         183-269-3           2,832-16         0PP.	Player         Yds-TD         FURMAN           Dart         173-245-3         22-27-0           2,695-15         418-5           Simmons         10-21-0         7-16-0           137-1         111-1           Howard         0-2-0         0-2-0           0-0         0-0           TOTAL         183-269-3         29-45-0           2,832-16         529-6           OPP.         151-261-7         20-35-1	Player         Yds-TD         FURMAN         MTSU           Dart         173-245-3         22-27-0         25-27-0           2,695-15         418-5         377-1           Simmons         10-21-0         7-16-0         2-4-0           137-1         111-1         20-0           Howard         0-2-0         0-2-0         DNP           0-0         0-0         -         -           TOTAL         183-269-3         29-45-0         27-31-0           2,832-16         529-6         397-1           OPP.         151-261-7         20-35-1         25-40-1	Player         Yds-TD         FURMAN         MTSU         WF           Dart         173-245-3         22-27-0         25-27-0         26-34-1           2,695-15         418-5         377-1         377-2           Simmons         10-21-0         7-16-0         2-4-0         -           137-1         111-1         20-0         -           Howard         0-2-0         0-2-0         DNP         -           0-0         0-0         -         -         -           TOTAL         183-269-3         29-45-0         27-31-0         26-34-1           2,832-16         529-6         397-1         377-2           OPP.         151-261-7         20-35-1         25-40-1         24-42-1	Player         Yds-TD         FURMAN         MTSU         WF         GSU           Dart         173-245-3         22-27-0         25-27-0         26-34-1         22-31-1           2,695-15         418-5         377-1         377-2         382-4           Simmons         10-21-0         7-16-0         2-4-0         -         1-1-0           137-1         111-1         20-0         6-0         -         -           Howard         0-2-0         0-2-0         DNP         -         DNP           0-0         0-0         -         -         -         383-4           707AL         183-269-3         29-45-0         27-31-0         26-34-1         23-33-1           2,832-16         529-6         397-1         377-2         388-4           0PP.         151-261-7         20-35-1         25-40-1         24-42-1         23-33-1	Player         Yds-TD         FURMAN         MTSU         WF         GSU         UK           Dart         173-245-3         22-27-0         25-27-0         26-34-1         22-31-1         18-27-0           2,695-15         418-5         377-1         377-2         382-4         261-1           Simmons         10-21-0         7-16-0         2-4-0         -         1-1-0         -           137-1         111-1         20-0         -         6-0         -         -           Howard         0-2-0         0-2-0         DNP         -         DNP         DNP           -0-0         0-0         -         -         18-27-0         26-34-1         23-33-1         18-27-0           TOTAL         183-269-3         29-45-0         27-31-0         26-34-1         23-33-1         18-27-0           2,832-16         529-6         397-1         377-2         388-4         261-1           OPP.         151-261-7         20-35-1         25-40-1         24-42-1         23-33-1         18-28-0	Player         Yds-TD         FURMAN         MTSU         WF         GSU         UK         SCAR           Dart         173-245-3         22-27-0         25-27-0         26-34-1         22-31-1         18-27-0         14-27-0           2,695-15         418-5         377-1         377-2         382-4         261-1         285-0           Simmons         10-21-0         7-16-0         2-4-0         -         1-1-0         -         DNP           137-1         111-1         20-0         6-0         -         -         DNP           Howard         0-2-0         0-2-0         DNP         -         DNP         DNP         DNP           TOTAL         183-269-3         29-45-0         27-31-0         26-34-1         23-33-1         18-27-0         14-27-0           2,832-16         529-6         397-1         377-2         388-4         261-1         285-0           OPP.         151-261-7         20-35-1         25-40-1         24-42-1         23-33-1         18-28-0         20-33-1	Player         Yds-TD         FURMAN         MTSU         WF         GSU         UK         SCAR         LSU           Dart         173-245-3         22-27-0         25-27-0         26-34-1         22-31-1         18-27-0         14-27-0         24-42-1           2,695-15         418-5         377-1         377-2         382-4         261-1         285-0         284-1           Simmons         10-21-0         7-16-0         2-4-0         -         11-10         -         DNP         DNP           137-1         111-1         20-0         -         6-0         -         -         DNP         DNP         DNP         DNP         DNP         DNP         -	Player         Yds-TD         FURMAN         MTSU         WF         GSU         UK         SCAR         LSU         OU           Dart         173-245-3         22-27-0         25-27-0         26-34-1         22-31-1         18-27-0         14-27-0         24-42-1         22-30-0           2,695-15         418-5         377-1         377-2         382-4         261-1         285-0         284-1         311-1           Simmons         10-21-0         7-16-0         2-4-0         -         1-1-0         -         DNP         DNP         DNP           137-1         111-1         20-0         6-0         -         -         DNP         DNP <t< td=""><td>Player         Yds-TD         FURMAN         MTSU         WF         GSU         UK         SCAR         LSU         OU         AR           Dart         173-245-3         22-27-0         25-27-0         26-34-1         22-31-1         18-27-0         14-27-0         24-42-1         22-30-0           2,695-15         418-5         377-1         377-2         382-4         261-1         285-0         284-1         311-1           Simmons         10-21-0         7-16-0         2-4-0         -         1-1-0         -         DNP         DNP         DNP           137-1         111-1         20-0         -         6-0         -         -         DNP         DNP         DNP         DNP           10-20         0-2-0         DNP         -         DNP         D</td><td>Player         Yds-TD         FURMAN         MTSU         WF         GSU         UK         SCAR         LSU         OU         AR         UGA           Dart         173-245-3         22-27-0         25-27-0         26-34-1         22-31-1         18-27-0         14-27-0         24-42-1         22-30-0         26-30-0           2,695-15         418-5         377-1         377-2         382-4         261-1         285-0         284-1         311-1         111-1         20-0         1-1-0         -         DNP         DNP         DNP         11-1         20-0         6-0         -         -         -         DNP         DNP         DNP         DNP         -</td><td>Player         Yds-TD         FURMAN         MTSU         WF         GSU         UK         SCAR         LSU         OU         AR         UGA         UF           Dart         173-245-3         22-27-0         25-27-0         26-34-1         22-31-1         18-27-0         24-42-1         22-30-0           2,695-15         418-5         377-1         377-2         382-4         261-1         285-0         284-1         311-1               311-1          27-0         28-11         18-27-0         284-1         311-1               31-1                 WF         600</td><td>Player         Yds-TD         FURMAN         MTSU         WF         GSU         UK         SCAR         LSU         OU         AR         UGA         UF         MSU           Dart         173-245-3         22-27-0         25-27-0         26-34-1         22-31-1         18-27-0         2442-1         22-30-0         22-40-0         21-0         22-30-0         28-14         311-1&lt;</td></t<>	Player         Yds-TD         FURMAN         MTSU         WF         GSU         UK         SCAR         LSU         OU         AR           Dart         173-245-3         22-27-0         25-27-0         26-34-1         22-31-1         18-27-0         14-27-0         24-42-1         22-30-0           2,695-15         418-5         377-1         377-2         382-4         261-1         285-0         284-1         311-1           Simmons         10-21-0         7-16-0         2-4-0         -         1-1-0         -         DNP         DNP         DNP           137-1         111-1         20-0         -         6-0         -         -         DNP         DNP         DNP         DNP           10-20         0-2-0         DNP         -         DNP         D	Player         Yds-TD         FURMAN         MTSU         WF         GSU         UK         SCAR         LSU         OU         AR         UGA           Dart         173-245-3         22-27-0         25-27-0         26-34-1         22-31-1         18-27-0         14-27-0         24-42-1         22-30-0         26-30-0           2,695-15         418-5         377-1         377-2         382-4         261-1         285-0         284-1         311-1         111-1         20-0         1-1-0         -         DNP         DNP         DNP         11-1         20-0         6-0         -         -         -         DNP         DNP         DNP         DNP         -	Player         Yds-TD         FURMAN         MTSU         WF         GSU         UK         SCAR         LSU         OU         AR         UGA         UF           Dart         173-245-3         22-27-0         25-27-0         26-34-1         22-31-1         18-27-0         24-42-1         22-30-0           2,695-15         418-5         377-1         377-2         382-4         261-1         285-0         284-1         311-1               311-1          27-0         28-11         18-27-0         284-1         311-1               31-1                 WF         600	Player         Yds-TD         FURMAN         MTSU         WF         GSU         UK         SCAR         LSU         OU         AR         UGA         UF         MSU           Dart         173-245-3         22-27-0         25-27-0         26-34-1         22-31-1         18-27-0         2442-1         22-30-0         22-40-0         21-0         22-30-0         28-14         311-1<

# INDIVIDUAL GAME-BY-GAME RECEIVING

No.	Player	NO-YDS-TD	FURMAN	MTSU	WF	GSU	UK	SCAR	LSU	OU	AR	UGA	UF	MSU
9	Harris	59-987-6	8-179-2	9-130-0	10-94-0	11-225-2	11-176-1	3-81-0	7-102-1	DNP				
19	Lee	31-488-1	4-78-1	4-64-0	5-83-0	1-31-0	2-19-0	2-22-0	9-132-0	4-59-0				
3	Wells Jr.	20-410-4	2-70-1	6-78-1	3-60-1	3-66-1	-	3-97-0	-	3-39-0				
11	Watkins	17-295-2	DNP	1-28-0	1-75-1	3-36-1	-	5-72-0	3-25-1	4-59-0				
86	Prieskorn	17-274-2	3-77-1	3-48-0	1-6-0	2-8-0	1-42-0	1-13-0	1-9-0	5-71-1				
21	Parrish Jr.	13-72-0	1-12-0	1-16-0	4-21-0	-	3-18-0	-	2-2-0	2-3-0				
8	Wright	8-125-1	2-15-1	-	1-33-0	1-14-0	-	-	1-9-0	3-54-0				
24	Bentley IV	4-24-0	3-19-0	-	-	-	-	-	1-5-0	-				
1	A. Williams	3-39-0	2-26-0	1-13-0	-	-	DNP	DNP	DNP	DNP				
0	Jones	3-13-0	-	-	1-5-0	1-2-0	1-6-0	-	DNP	DNP				
81	N. White	2-34-0	2-34-0	-	DNP	DNP	DNP	DNP	DNP	DNP				
4	M. Davis	2-32-0	-	-	-	1-6-0	-	-	-	1-26-0				
20	Aka	2-19-0	2-19-0	-	-	-	-	DNP	-	-				
23	Burnett	1-12-0	-	1-12-0	-	-	DNP	DNP	-	-				
47	Smalley	1-8-0	-	1-8-0	-	DNP	DNP	DNP	DNP	DNP				
	TOTAL	183-2,832-16	29-524-6	27-397-1	26-377-2	23-388-4	18-261-1	14-285-0	24-284-1	22-311-1				
	OPP.	151-1,560-7	20-146-0	25-250-0	24-265-0	23-157-1	18-243-1	20-162-0	22-337-3	22-182-2				

	INDIVIDUAL GAME-BY-GAME PUNT RETURNS														
No.	Player	NO-YDS-LONG	FURMAN	MTSU	WF	GSU	UK	SCAR	LSU	OU	AR	UGA	UF	MSU	
4	M. Davis	14-09-26	4-49-26	1-11-11	1-0-0	2-19-15	-	2-10-7	1-1-1	3-9-13					
11	Watkins	2-20-17	DNP	-	-	-	2-20-17	-	-	-					
	TOTAL	16-119-26	4-49-26	1-11-11	1-0-0	2-19-15	2-20-17	2-10-7	1-1-1	3-9-13					
	OPP.	6-40-24	0-0-0	0-0-0	0-0-0	1-0-0	0-0-0	1-4-4	1-6-6	3-30-24					

	INDIVIDUAL GAME-BY-GAME KICKOFF RETURNS													
No.	Player	NO-YDS-LONG	FURMAN	MTSU	WF	GSU	UK	SCAR	LSU	OU	AR	UGA	UF	MSU
4	M. Davis	3-62-26	-	-	-	1-22-22	1-15-15	-	1-25-25	-				
8	Wright	1-21-21	-	-	1-21-21	-	-	-	-	-				
0	Jones	1-7-7	-	1-7	-	-	-	-	-	DNP				
	TOTAL	5-90-25	0-0-0	1-7-7	1-21-21	1-22-22	1-15-15	0-0-0	1-25-25	0-0-0				
	OPP.	8-136-26	1-15-15	3-38-14	0-0-0	1-26-26	1-14-14	0-0-0	0-0-0	2-43-24				

## INDIVIDUAL GAME-BY-GAME TACKLES

BII MANS

1

		UT-AT-TT												
0.	PLAYER	TFL/Sack	FURMAN	MTSU	WF	GSU	UK	SCAR	LSU	OU	AR	UGA	UF	MSU
1	Paul Jr.	34-25-59	5-3-8	2-4-6	4-1-5	7-3-10	2-6-8	3-1-4	5-2-7	6-5-11				
	D	8.0/2.5	2.5/0.5	1.5/0.0	0.0/0.0	2.0/1.5	1.0/0.5	0.0/0.0	0.0/0.0	1.0/ 0.0				
	Dottery	30-23-53 2.0/1.0	0-1-1 0.0/0.0	4-2-6 0.0/0.0	4-4-8 0.0/0.0	DNP	4-6-10 0.0/0.0	11-2-13 2.0/1.0	2-3-5 0.0/0.0	5-5-10 0.0/0.0				
	Perkins	25-16-41	-	0-3-3	2-0-2	1-1-2	5-1-6	6-6-12	3-2-5	8-3-11				
	T CI MIIS	12.0/8.5	-	0.5/0.5	1.0/1.0	1.0/0.0	2.0/2.0	2.0/1.0	0.5/0.0	5.0/4.0				
3	Coleman	18-17-35	0-1-1	1-4-5	2-3-5	6-3-9	0-1-1	4-1-5	1-0-1	4-4-8				
-		0.0/0.0	0.0/0.0	0.0/0.0	0.0/0.0	0.0/0.0	0.0/0.0	0.0/0.0	0.0/0.0	0.0/0.0				
5	Washington		-	3-3-6	2-3-5	0-1-1	6-1-7	1-1-2	5-1-6	3-3-6				
		3.0/0.0		1.0/0.0	0.0/0.0	0.0/0.0	0.5/0.0	0.0/0.0	1.5/0.0	0.0/0.0				
)	T. Amos	29-3-32	2-0-2	4-0-4	4-0-4	6-0-6	2-2-4	7-1-8	1-0-1	3-0-3				
		2.0/0.0	1.0/0.0	1.0/0.0	0.0/0.0	0.0/0.0	0.0/0.0	0.0/0.0	0.0/0.0	0.0/0.0				
,	Saunders Jr.	: 19-10-29	3-0-3	0-1-1	2-2-4	4-0-4	3-3-6	-	0-2-2	7-2-9				
8	Pegues	0.5/0.0	<u>0.0/0.0</u> 3-1-4	0.0/0.0	0.0/0.0 0-3-3	0.0/0.0 2-1-3	0.5/0.0	2-0-2	0.0/0.0 2-2-4	0.0/0.0 4-2-6				
00	regues	10.5/2.5	2.0/0.0	1.0/0.0	1.0/0.5	1.0/0.0	0.5/0.0	1.0/0.0	1.0/0.0	3.0/2.0				
	Nolen	13-14-27	1-1-2	0-2-2	2-2-4	1-3-4	4-3-7	4-1-5	0-2-2	1-0-1				
	Noiell	6.0/2.5	1.0/0.0	0.0/0.0	0.5/0.0	0.5/0.5	1.0/0.0	3.0/2.0	0.0/0.0	0.0/0.0				
8	Canady	15-10-25	1-1-2	2-3-5	2-0-2	4-0-4	2-5-7	2-1-3	2-0-2	-				
	,	2.5/0.0	1.5/0.0	0.0/0.0	0.0/0.0	1.0/0.0	0.0/0.0	0.0/0.0	0.0/0.0					
5	lvey	14-8-22	-	1-1-2	3-3-6	DNP	4-1-5	3-1-4	0-1-1	3-1-4				
		7.0/6.0		0.0/0.0	2.0/2.0		1.0/1.0	2.0/2.0	0.0/0.0	2.0/0.0				
	Turnage	16-4-20	1-1-2	2-3-5	-	4-0-4	2-0-2	3-0-3	4-0-4	-				
,	Maar	1.0/0.0	0.0/0.0	0.0/0.0	240	1.0/0.0	0.0/0.0	0.0/0.0	0.0/0.0	2 4 2				
7	Moore	9-10-19	2-2-4	2-2-4	2-4-6	0-1-1	DNP	DNP	1-0-1	2-1-3				
1	Z. Harris	<u>2.0/0.5</u> 4-13-17	1.5/0.0	0.0/0.0	0.5/0.5	0.0/0.0	0-5-5	2-1-3	0.0/0.0	0.0/0.0				
	L. HALLIS	2.0/0.5	-	0-3-3	0.0/0.0	0.0/0.0	0-5-5	2-1-3	0-2-2	1.0/ 0.0				
	Hamilton	12-4-16	1-1-2	-	3-2-5	1-1-2	3-1-4	2-0-2	1-0-1	2-0-2				
		1.0/0.0	0.0/0.0		0.0/0.0	1.0/0.0	0.0/0.0	0.0/0.0	0.0/0.0	0.0/0.0				
	Umanmieler		0-1-1	1-1-2	0-2-2	2-1-3	2-3-5	DNP	-	3-0-3				
		8.0/5.5	0.0/0.0	1.0/1.0	0.0/0.0	2.0/1.0	3.0/1.5			2.0/2.0				
6	Y. Banks	8-7-15	0-1-1	2-2-4	1-1-2	0-1-1	0-1-1	3-0-3	-	2-1-3				
		1.5/0.0	0.0/0.0	1.5/0.0	0.0/0.0	0.0/0.0	0.0/0.0	0.0/0.0		0.0/0.0				
6	J. Brown	1-12-13	1-4-5	0-1-1	0-2-2	0-3-3	-	-	0-1-1	0-1-1				
	<u></u>	0.5/0.0	0.0/0.0	0.0/0.0	0.0/0.0	1.0/0.0	DND		0.0/0.0	0.0/0.0				
15	Stone	5-4-9	1-1-2	1-0-1	-	DNP	DNP	-	1-2-3	2-1-3				
4	Ty. Banks	<u>1.5/1.5</u> 4-4-8	0.5/0.5	0.0/0.0 2-1-3	1-1-2	0-2-2	-		0.0/0.0	1.0/1.0				
-	Ty. Datiks	1.0/0.0	-	1.0/0.0	0.0/0.0	0.0/0.0	-		0.0/0.0	-				
4	Franklin	3-5-8	2-3-5	0-1-1	1-0-1	0-1-1	DNP		DNP	DNP				
		3.0/1.5	3.0/1.5	0.0/0.0	0.0/0.0	0.0/0.0								
2	Graves Jr.	6-1-7	2-0-2	2-1-3	-	-	-	-	1-0-1	1-0-1				
		0.0/0.0	0.0/0.0	0.0/0.0					0.0/0.0	0.0/0.0				
2	Echoles	5-1-6	3-1-4	-	-	1-0-1	DNP	1-0-1	DNP	-				
		1.5/0.0	0.5/0.0			1.0/0.0		0.0/0.0						
1	Hardie	4-2-6	1-2-3	-	-	3-0-3	DNP	-	DNP	DNP				
0	C. II	3.5/1.5	1.5/1.5	101		2.0/0.0								
9	Cull	3-0-3	2-0-2	1-0-1	-	-	-	-	-	-				
7	0'Bryant	<u>0.0/0.0</u> 2-1-3	0.0/0.0	0.0/0.0	-	1-0-1		-	-					
/	U DI YATIL	2-1-3	1.0/0.0	-	-	0.0/0.0	-	-	-	-				
6	Collins	1-1-2	1-1-2	-	DNP	DNP	DNP	DNP	DNP	DNP				
-		0.0/0.0	0.0/0.0											
	Wells Jr.	1-0-1	-	-	-	1-0-1	-	-	-	-				
		0.0/0.0				0.0/0.0								
2	Lawrence	1-0-1	DNP	DNP	-	1-0-1	-	-	DNP	DNP				
	TIP	0.0/0.0				0.0/0.0	B.1.07							
9	TJ Banks	1-0-1	1-0-1	-	DNP	DNP	DNP	DNP	-	-				
0	T W/L:+	0.0/0.0	0.0/0.0											
0	T. White	1-0-1 0.0/0.0	1-0-1	-	-	-	-	-	-	-				
1	C. Davis	1-0-1	0.0/0.0	-	-	-		-	-	1-0-1				
1	C. Davis	0.0/0.0	-	-	-	-	-	-	-	0.0/0.0				
7	Broomfield	0-1-1	0-1-1	DNP	DNP	DNP	DNP	DNP	DNP	 DNP				
		0.0/0.0	0.0/0.0											
3	Johnson	0-1-1	0-1-1	DNP	DNP	DNP	DNP	DNP	-	DNP				
		0.0/0.0	0.0/0.0											
7	Holmes Jr.	0-1-1	0-1-1	-	DNP	-	DNP	DNP	DNP	DNP				
		0.0/0.0	0.0/0.0											
90	Rush	0-1-1	0-1-1	DNP	DNP	DNP	DNP	DNP	DNP	DNP				
	Tetal	0.0/0.0	0.0/0.0	24.20.00	25.24.00	40.00.00	40.42.02	F4 40 70	20.20 50	F0 20 00				
	Total	328-232-560	34-30-64	31-38-69	35-34-69	46-22-68	40-42-82	54-16-70	30-20-50	58-30-88				
	Орр.	81.0/34.0 328-260-588	<u>16.0/4.0</u> 43-32-75	<u>9.0/2.0</u> 47-34-81	5.0/4.0 38-54-92	<u>13.0/3.0</u> 40-30-70	<u>10.0/5.0</u> 33-28-61	<u>10.0/6.0</u> 43-20-63	<u>3.0/0.0</u> 46-38-84	<u>15.0/10.0</u> 38-24-62				
	ohh	46.0/18.0	43-32-75 3.0/2.0	6.0/3.0	2.0/1.0	3.0/0.0	7.0/4.0	43-20-65 7.0/1.0	46-38-84 9.0/6.0	9.0/1.0				
							1.0/4.0	1.0/1.0	J.U/0.U	3.0/1.0				



vs. Furman								
Started at	Plays	. Yards	Time Result					
Ole Miss 25	8	75	. 3:07 TD					
Ole Miss 10	2	90	. 0:36 TD					
Furman 46	. 10	46	. 2:57 TD					
Furman 45	5	20	. 1:26FG					
Ole Miss 37	7	63	. 3:22 TD					
Ole Miss 19	2	81	. 0:54 TD					
Ole Miss 39	1	61	. 0:09 TD					
Ole Miss 42	7	58	. 2:16 TD					
Furman 35	1		. 0:07 TD					
Ole Miss 48	4		. 1:02 TD					
Ole Miss 27	8		. 2:55					
Ole Miss 22	9	55	. 2:33FG					

vs. Middle Tennessee								
Started at	Plays	Yards	Time	Result				
Ole Miss 35	8	50	3:30	FG				
Ole Miss 45	4	55	0:53	TD				
Ole Miss 40	9		4:02	TD				
Ole Miss 22	8	78	2:14	TD				
Ole Miss 1	11		4:14	TD				
Ole Miss 20	6		2:09	TD				
MTSU 14	4	14	1:55	TD				
Ole Miss 6	9		2:54	TD				

at Wake Forest								
Started at	. Plays	Yards	Time	Result				
Ole Miss 25	5		1:23	TD				
Ole Miss 25	2		0:34	TD				
Ole Miss 37	7	63	1:56	TD				
Ole Miss 14	16		6:17					
Ole Miss 4	11		4:49	TD				
Ole Miss 15	13		5:53					
Wake Forest 44	3		0:59	TD				

vs. Georgia Southern								
Started at	. Plays	. Yards	<u>Time Result</u>					
Ole Miss 25	2	75	. 0:31 TD					
Georgia Southern 8	4	2	. 1:07FG					
Ole Miss 20	14	80	. 6:07 TD					
Ole Miss 24	2	76	. 0:35 TD					
Georgia Southern 40	9	40	. 4:13 TD					
Ole Miss 30	6	70	. 2:25 TD					
Ole Miss 25	3	75	. 0:44 TD					
Georgia Southern 47	5	47	. 1:43 TD					

1	vs. Kentucky							
Started at	PlaysYards	. Time Result						
Ole Miss 17	6	. 2:05 TD						
Ole Miss 35	. 10	. 3:08FG						
Ole Miss 39	6	. 2:01 TD						
	at South Carolina							
	PlaysYards							
	5							
	8							
	8							
	6							
Ole Miss 20	9	. 2:21FG						
at LSU								
Started at	PlaysYards	. Time Result						
	6							
Ole Miss 41	4	. 1:08 TD						
Ole Miss 25	. 11	. 3:51 TD						
Ole Miss 28	. 10	. 4:41FG						
Ole Miss 27	7	. 3:07FG						
LSU 25	4 15	. 0:00FG						
	at LSU							
	PlaysYards							
	6							
	. 10							
	865	. 3:32 ID						
		0 F 0 T 0						
	783 6							

40-49

50+

Total

<u>14</u> 11

<b>CHARTING THE BIG PL</b>	AYS
----------------------------	-----

			PASSING —				I.		— F	RECEIV
Player	10-19	20-29	30-39	40-49	50+	Total	<u>Player</u> Harris	10-19	20-29	30
Dart	49	21	13	6	6	<u>Total</u> 95	Harris	18	3	
Simmons	5	1	1	0	0	7	Lee	7	10	
TOTAL	54	22	14	6	6	102	Wells	6	3	
							Prieskorn	7	2	
			RUSHING —	-			Watkins	4	2	
<b>Player</b> Parrish Jr.	10-19	20-29	30-39	40-49	50+	Total	Williams	3	0	
Parrish Jr.	19	4	0	1	0	24	Wright	3	0	
Dart	15	0	0	0	0	15	Parrish Jr.	2	0	
Jones	4	0	1	0	0	5	White	1	1	
Bentley IV	2	0	0	0	1	3	Aka	1	0	
Thomas	1	2	0	0	0	3	Bentley IV	1	0	
R. Amos	1	0	0	1	0	2	Burnett	1	0	
Peques	1	0	0	0	0	1	Davis	0	1	
Lee	1	0	0	0	0	1	TOTAL	54	22	
TOTAL	44	6	1	2	1	54				

IN THE RED ZONE									
Game	Chances	TD	FG	ТО	Downs	Missed FG	Half		
Furman	5	4	0	0	1	0	0		
Middle Tennessee	8	7	1	0	0	0	0		
Wake Forest	4	1	2	1	0	0	0		
Georgia Southern	5	4	1	0	0	0	0		
Kentucky	3	1	1	1	0	0	0		
South Carolina	4	3	1	0	0	0	0		
LSU	6	1	2	1	1	1	0		
Oklahoma	4	2	1	0	1	0	0		
Arkansas									
Georgia									
Florida									
Mississippi State									
Totals	39	23	9	3	3	1	0		
Opp. Totals	20	5	6	2	5	1	0		
Ole Miss Scoring P Opponents Scoring	ercentage: 82.1% Percentage: 60.	% (32 of 39) 0% (12 of 20)		nts Scored: 188 Points Scored: 60					

## GAME ONE #6 OLE MISS 76, FURMAN O

Aug. 31, 2024 Attendance: 66,105 • Vaught-Hemingway Stadium • Oxford, Miss.



**OXFORD, Miss.** – Lane Kiffin's No. 6 Rebels dominated Furman from start to finish in a 76-0 in Ole Miss' 2024 season opener. The Rebels' 76 points were the most in a single game in the Lane Kiffin era and tied for the most since 1935.

Ole Miss outgained Furman by an even 600 yards: 772-172. The Rebels totaled 529 yards through the air and 243 on the ground while holding the Paladins to just 146 and 26, respectively. The 772 yards of total offense were the second-highest total in program history.

Dart put up a full game's worth of stats in just one half. He was 22-for-27 with 445 total yards, six total touchdowns and no interceptions at halftime, and Ole Miss led 52-0 at the break, allowing the Heisman candidate to check out early. Dart became the first SEC QB since Joe Burrow in 2019 with more than 350 passing yards in a half, tallying 418 through the air.

Tre Harris led the way on the receiving end with 179 yards and two touchdowns on eight receptions. Cayden Lee, Caden Prieskorn, Antwane Wells Jr. and Dae'Quan Wright all hauled in touchdown passes as well.

On the ground, Ole Miss averaged 6.6 yards per carry with Matt Jones leading the way at 68 yards and two TDs on just three touches.

Ole Miss' defense didn't allow a single red zone appearance and held Furman to 3-for-17 on third downs attempts. It's the first time since 2014 that the Rebel defense held a team to under 10 first downs. The Rebel offense amassed 37 first downs, while the defense yielded just eight.

							, ,		
Furman Ole Miss		( 24	-		0 21	0 3	0 76		
Ole Miss		24	- 20		21	5	76		
1st Quar	ter						FUR-OM		
11:53	OM	J. Dart 15	yd run (C. Da	vis kick) 0-7					
8:07	OM	A. Wells 61	yd pass fron	n J. Dart ((	C. Davis ki	ick)	0-14		
4:39	OM	J. Pegues	2 yd run (C. D	avis kick)	<i>v</i> is kick)				
0:58	OM	C. Davis 4	2 yd field goa				0-24		
2nd Qua	rter								
11:27	OM	D. Wright 4	l yd pass fron	n J. Dart ((	C. Davis ki	ck)	0-31		
8:00	OM	C. Priesko	n 46 yd pass	from J. Da	rt (C. Dav	is kick)	0-38		
6:18	OM	T. Harris 6	1 yd pass fro	m J. Dart (	(C. Davis ł	kick)	0-45		
1:34	1:34 OM T. Harris 22 yd pass fron				m J. Dart (C. Davis kick) 0-52				
3rd Quar	ter								
12:49 OM C. Lee 35 yd pass from J				· ·		k)	0-59		
4:46	OM		7 yd run (C. I	,			0-66		
0:16	OM	M. Jones 4	6 yd run (C. I	Davis kick)	)		0-73		
4th Quar									
11:42	OM	C. Davis 4	1 yd field goa				0-76		
Team Sta	ts	FUR	OM	Individ	lual Lead	ers			
First Dow		7	37	Rushir	5				
Rushes-Ya		30-26	37-243	FUR:	M. Hick	s, 6-23			
Passing Y		146	529	OM:	M. Jone	s, 3-68 (2 TDs	)		
CompAtt		19-34-1	29-45-0						
Total Play		65-172	82-772	Passin	5				
Fumbles-L		1-0	0-0	FUR:		s 15-25-119			
Penalties-Yards 10-84 3-35				OM:	'	22-27-315 (5	,		
Punt Returns-Avg. 0-0.0 4-12.2					A. Simn	10ns, 7-16-111	(1 TD)		
	KO Returns-Avg. 1-15.0 0-0.0								
Intercepti		0	1	Receiv	0				
Possessio		30:50	29:10	FUR:		Harris, 3-59	,		
3rd Down Conv. 3-17 8-14				OM:	I. Harri	s, 8-179 (2 TD	s)		

1-2

0-2

4th Down Conv.

J. Watkins, 4-78 (1 TD)

GAME TWO #5 OLE MISS 52. MIDDLE TENNESSEE 3

Sept. 7, 2024 Attendance: 66,427 • Vaught-Hemingway Stadium • Oxford, Miss.



**OXFORD**, Miss. – Jaxson Dart made Ole Miss history through the air, Henry Parrish Jr. had a four-touchdown day on the ground and the No. 5 Rebels rolled once again, dominating Middle Tennessee 52-3 to start the 2024 season at 2-0.

Dart completed 24 straight passes to set an Ole Miss record and finish just two completions shy of the single-game NCAA mark. Prior to Dart's assault on the record book, the story was the ground game, where Parrish burned the Blue Raiders for 165 yards and four scores on just 14 carries.

Ole Miss outgained Middle Tennessee 655 to 279 in its 24th 600-yard game under head coach Lane Kiffin. The balanced Rebel attack notched 397 yards through the air and 258 on the ground. The Rebel defense has not allowed a touchdown in two games to start the year and held the Blue Raiders to just 28 yards rushing at a rate of 1.1 yards per carry.

Dart finished 25-for-27 for 377 yards and two total touchdowns, one rushing and one passing. Tre Harris continued his Biletnikoff Award campaign with a team-high nine receptions for 130 yards. Antwane Wells Jr. caught his first touchdown pass as a Rebel and totaled 78 yards as one of nine Rebels with a reception on the day. Parrish averaged 11.8 yards per carry on 165 yards to lead the ground game, while Matt Jones added in his third rushing TD of the season.

Chris Paul Jr., TJ Dottery and Trey Washington tied for the team lead with six tackles apiece. Yam Banks matched Paul with a team-high 1.5 tackles for loss. Banks and Washington each added a pass breakup, while Jadon Canady led that category with two deflections. John Saunders Jr. pulled down the game's lone interception, while Princely Umanmielen logged his first sack in an Ole Miss uniform, in addition to a team-high two QB hurries.

Middle Te Ole Miss	ennessee	0 17		3 14		0 14	0 7	3 52
1st Quart 11:30 8:22 2:10 2nd Quar 10:52 3:07 0:15 3rd Quar 6:00 3:10 4th Quart 9:44	OM OM ter OM OM MTSU ter OM OM	C. Davis 33 yd field goal H. Parrish Jr. 11 yd run (C. Davis kick) H. Parrish Jr. 11 yd run (C. Davis kick) J. Dart 3 yd run (C. Davis kick) H. Parrish Jr. 3 yd run (C. Davis kick) Z. Rankin 32 yd field goal M. Jones 9 yd run (C. Davis kick) H. Parrish Jr. 1 yd run (C. Davis kick) A. Wells Jr. 18 yd pass from J. Dart (C. Davis kick)						MT-OM 0-3 0-10 0-17 0-24 0-31 3-31 3-38 3-45 3-52
9:44OMA. WeiTeam StatsMTSUFirst Downs18Rushes-Yards25-28Passing Yards250CompAttInt.25-41Total Plays-Yards65-27Fumbles-Lost1-1Penalties-Yards8-58Punt Returns-Avg.0-0.0KO Returns-Avg.3-12.7Interceptions0Possession Time33:033rd Down Conv.4-144th Down Conv.1-2			OM 34 42-258 397 27-31-0 73-655 1-0 8-80 1-11.0 1-7.0 1 26:57 7-9 0-1	F M C F M C C		nal Leaders J T. Wilkins, 7- H. Parrish Ji M. Jones, 1 N. Jones, 1 J. Dart, 25-2	, 19 1, 14-165 ( 1-32 (1 TD) 21-33-209 27-377 (1 T 13 130	4 TDs) D)



Sept. 14, 2024 Attendance: 32,849 • Allegacy Stadium • Winston-Salem, N.C.



WINSTON-SALEM, N.C. – A myriad of miscues kept Wake Forest in the game, but it was never in doubt as No. 5 Ole Miss was dominant once again in a 40-6 victory in its first road trip of the 2024 season.

Ole Miss raced out a 20-3 lead in the first quarter and never looked back, but it wasn't a perfect outing from Lane Kiffin's Rebels, who were penalized 11 times for 114 yards and turned the ball over twice.

Despite an uncharacteristic number of mistakes, the Rebels still thoroughly controlled the action, outgaining the Demon Deacons 650-311, including just 46 yards rushing by the home team. The Ole Miss defense also forced two turnovers of its own, as well as two turnovers on downs, and held its opponent out of the end zone for the third straight game to start the season as the Rebels have now outscored their opponents 168-9.

Jaxson Dart posted Heisman Trophy numbers once again, going 26-for-34 through the air with 413 total yards (377 pass, 36 rush) and three total touchdowns. Henry Parrish Jr. stayed hot on the ground, amassing 148 yards and two touchdowns on 23 carries (6.4 YPC). Tre Harris also continued his Biletnikoff Award-worthy pace, leading Ole Miss with 127 receiving yards and 11 catches. Cayden Lee was next with five receptions for 83 yards, while Antwane Wells Jr. and Jordan Watkins each had long touchdown catches.

TJ Dottery was Ole Miss' leading tackler on the day with eight stops. Louis Moore and Jared lvey were next with six apiece. Ivey added two sacks and a QB hurry, while Moore shared a sack and recovered a fumble. Suntarine Perkins had an interception and a sack. JJ Pegues combined on a sack, had two QB hurries and a first-down run for good measure.

Ole Miss Wake Forest		20 3	3 3	7 0	10 0	40 6	
<b>1st Quar</b> 13:37 5:22 4:48 1:55	<b>OM-WF</b> 7-0 7-3 14-3 20-3						
2nd Qua	rter		,	Ŭ	,		
4:44	OM	C. Davis 33 yd fiel	d goal			23-3	
0:13	WF	M. Dennis 37 yd fi	ield goal			23-6	
3rd Qua	rter						
3:39	OM	J. Dart 13 yd run	(C. Davis kid	ck)		30-6	
4th Qua	rter						
8:02	OM	C. Davis 26 yd fiel	C. Davis 26 yd field goal				
6:27	OM	A. Wells Jr. 31 yd p	40-6				

Team Stats	OM	WF	Individ	lual Leaders
First Downs	33	21	Rushir	ng
Rushes-Yards	45-273	32-46	OM:	H. Parrish Jr., 22-133 (1 TD)
Passing Yards	377	265		M. Jones, 8-65
CompAttInt.	26-34-1	24-42-1	WF:	T. Clark, 8-41
Total Plays-Yards	79-650	74-311		
Fumbles-Lost	2-1	2-1	Passin	ig
Penalties-Yards	11-114	6-60	OM:	J. Dart, 26-34-377 (2 TDs)
Punt Returns-Avg.	1-0.0	0-0.0	WF:	H. Bachmeier, 22-39-239
KO Returns-Avg.	1-21.0	0-0.0		
Interceptions	1	1	Receiv	ring
Possession Time	30:39	29:21	OM:	T. Harris, 10-94
3rd Down Conv.	5-10	4-17		C. Lee, 5-83
4th Down Conv.	2-2	2-4	WF:	T. Morin, 5-77

GAME FOUR #5 OLE MISS 52. GEORGIA SOUTHERN 13

Sept. 21, 2024 Attendance: 67,505 • Vaught-Hemingway Stadium • Oxford, Miss.



**OXFORD**, Miss. – The No. 5 Ole Miss football team closed out a perfect 4-0 non-conference schedule with a dominant 52-13 win over Georgia Southern in front of a record crowd of 67,505 at Vaught-Hemingway Stadium.

Ole Miss outgained Georgia Southern 607-194 on the night, holding the Eagles to just 37 yards rushing and 157 passing. The yellow flags were a thorn in Ole Miss' side for the second straight week as the Rebels overcame 11 penalties for 133 yards for a still-decisive victory.

Lane Kiffin's Rebels have outscored their opponents 220-22 through four games. The Ole Miss defense yielded its first touchdown of the 2024 campaign early in the second quarter. The Rebels went 195:47 of game time before allowing their first TD of the season, the program's most consecutive game time without allowing a touchdown since 1959.

Jaxson Dart continued his Heisman Trophy-caliber pace, going 22-for-31 through the air for 382 yards and four touchdowns, adding 36 yards on the ground. Tre Harris was unstoppable as he finished 23 yards shy of the program's single-game receiving record, catching 11 passes for 225 yards and two touchdowns. Henry Parrish Jr. once again led the ground game, tallying 89 yards and a score on 13 carries.

Chris Paul Jr. paced the Rebel defense with 10 tackles, including two tackles for loss and 1.5 sacks. Khari Coleman wasn't far behind with nine tackles and a forced fumble. Princely Umanmielen and Walter Nolen were disruptive as usual up front. Nolen totaled four tackles, including a shared sack, and added a QB hurry.

Georgia S Ole Miss	outhern	( 17		7 7	3 14	3 14	13 52
1st Quart 14:29 13:16 4:39 2nd Quar	OM OM OM	C. Davis 2	35 yd pass 8 yd field go 23 yd pass f	al	,	,	<b>GS-OM</b> 0-7 0-10 0-17
14:14 8:08 <b>3rd Quar</b> 9:00 4:33 0:14 <b>4th Quar</b>	GS OM ter OM OM GS	T. Harris 7 J. Pegues H. Parrish	s Jr. 12 yd pa O yd pass fro 1 yd run (C. Jr. 5 yd run : 42 yd field g	om J. Dart Davis kick) (C. Davis k	(C. Davis ki	Stewart kick) ck)	7-17 7-24 7-31 3-38 10-38
14:30 7:37 1:56	OM OM GS	T. Harris 36 yd pass from J. Dart (C. Davis kick) D. Thomas 1 yd run (C. Davis kick) G. Stewart 33 yd field goal					10-45 10-52 13-52
Team Stat First Down Rushes-Ya Passing Ya CompAtt. Total Plays Fumbles-L Penalties-V Punt Return KO Return Interceptio Possessior 3rd Down 4th Down	s rds -lnt. -Yards ost (ards ns-Avg. s-Avg. ns n Time Conv.	GS 17 37-38 157 23-33-1 70-195 3-1 6-51 1-0.0 1-26.0 1 34:26 3-17 2-2	OM 26 36-219 388 23-33-1 69-607 0-0 11-135 2-9.5 1-22.0 1 25:34 5-10 1-2	Indivit Rushin GS: OM: Passir GS: OM: Receiv GS: OM:	J. White, H. Parris J. Dart, 5 JC Frencl J. Dart, 2 Ving D. Burge T. Harris,	7-24 h Jr., 13-89 (1	TDs) TD) Ds)

## GAME FIVE Kentucky 20, #5 Ole Miss 17

Sept. 28, 2024 Attendance: 67,616 • Vaught-Hemingway Stadium • Oxford, Miss.



**OXFORD, Miss.** – The No. 5 Ole Miss football team could never find its rhythm offensively in its Southeastern Conference opener against Kentucky, falling 20-17.

It was a defensive battle throughout, and the slow game pace favored Kentucky, as the visitors dominated time of possession 39:43 to 20:17, and the Wildcats were able to execute late offensively, scoring on a fumble recovery in the end zone to tip the scales. Ole Miss had just 55 total yards and one first down in the fourth quarter of the defeat, falling to 4-1 (0-1) on the year. Rebel fans set a new attendance record with 67,616 at Vaught-Hemingway Stadium.

Ole Miss narrowly outgained Kentucky, 353-336. Penalties once again hurt the Rebels, who were flagged eight times for 53 yards, all in the first half. Jaxson Dart was sacked four times, while Ole Miss notched five sacks on the day.

Dart finished 18-for-27 passing with 261 yards, one touchdown and no interceptions, adding 22 yards on the ground. Henry Parrish Jr. tallied 62 yards and a touchdown on 13 carries. Tre Harris had a phenomenal day individually, hauling in 11 catches for 176 yards and a touchdown.

TJ Dottery logged a team-high 10 tackles and added three QB hurries. Suntarine Perkins was outstanding as well with six tackles and a pair of sacks. It was also another big outing from Princely Umanmielen, who had three tackles for loss, including 1.5 sacks. Trey Amos led the Rebel secondary with three pass breakups, while Trey Washington had one breakup, a forced fumble and seven tackles. Walter Nolen led the Rebel D-line with seven tackles, including one for a loss.

Up 17-13 late in the fourth, it looked like the Rebels had a quick stop, but the Wildcats rolled the dice on a 4th-and-7 deep, and Vandagriff hit a 63-yard gain to Brown. It looked again like Ole Miss would escape danger when Trey Washington jarred the ball loose on a Gavin Wimsatt run, but UK's Josh Kattus recovered the fumble in the end zone for the go-ahead touchdown.

Kentucky		3	7	3	7	20
Ole Miss		7	0	10	0	17
1st Quar						UK-OM
12:51	OM	H. Parrish Jr. 1 yo	l run (C. Da	vis kick)		0-7
5:13	UK	A. Raynor 27 yd f	field goal			3-7
2nd Quar	rter					
0:27	UK	D. Key 5 yd pass	from B. Van	idagriff (A. Ray	nor kick)	10-7
3rd Quar	ter					
9:44	OM	C. Davis 31 yd fie	ld goal			10-10
6:31	UK	A. Raynor 48 yd f	field goal			13-10
0:10	OM	T. Harris 48 yd pa	ass from J. [	)art (C. Davis I	kick)	13-17
4th Quar	ter					
2:25	UK	J. Kattus 2 yd run	n (A. Raynor	kick)		20-17

UK	OM	Individ	dual Leaders
22	14	Rushi	ng
47-93	29-92	UK:	D. SumoKarngbaye, 11-47
243	261	OM:	H. Parrish Jr., 13-62 (1 TD)
18-28-0	18-27-0		J. Dart, 13-22
75-336	56-353		
1-0	1-1	Passir	ng
3-30	8-53	UK:	B. Vandagriff, 18-28-243 (1 TD)
0-0.0	2-10.0	OM:	J. Dart, 18-27-261 (1 TD)
1-14.0	1-15.0		
0	0	Receiv	<i>r</i> ing
39:43	20:17	UK:	D. Key, 8-105 (1 TD)
4-16	1-10	OM:	T. Harris, 11-176 (1 TD)
3-3	2-2		
	22 47-93 243 18-28-0 75-336 1-0 3-30 0-0.0 1-14.0 0 39:43 4-16	22         14           47-93         29-92           243         261           18-28-0         18-27-0           75-336         56-353           1-0         1-1           3-30         8-53           0-0.0         2-10.0           1-14.0         1-15.0           0         0           39:43         20:17           4-16         1-10	22         14         Rushii           47-93         29-92         UK:           243         261         OM:           18-28-0         18-27-0         75-336         56-353           1-0         1-1         Passir           3-30         8-53         UK:           0-0.0         2-10.0         OM:           1-14.0         1-15.0         0           0         0         Receive           39:43         20:17         UK:           4-16         1-10         OM:

GAME SIX #11 OLE MISS 27, SOUTH CAROLINA 3

Oct. 5, 2024 Attendance: 79,837 • Williams-Brice Stadium • Columbia, S.C.



COLUMBIA, S.C. – The No. 11 Ole Miss football team passed its first SEC road test with flying colors on Saturday, turning in a dominant 27-3 victory at South Carolina for its first conference win of the 2024 season.

The Rebels were outstanding defensively, notching a pair of turnovers, six sacks and 10 tackles for loss, holding South Carolina to just 313 total yards and turning the Gamecocks away twice in the red zone. Offensively, Ole Miss left some points on the field, including a fumble through the end zone, but racked up 425 total yards and mounted a 24-3 lead at halftime to take control early in a victory that was never in doubt.

It was win No. 100 for head coach Lane Kiffin's career, including 39 during his Ole Miss tenure. Kiffin is one of 30 active FBS coaches to surpass the century mark in career wins and one of just three in the SEC alongside LSU's Brian Kelly and Alabama's Kalen DeBoer.

Jaxson Dart finished 14-for-27 with 329 total yards (285 passing, 44 rushing) on a solid day against one of the nation's top pass-rushing defenses. Henry Parrish Jr. led the way rushing with 81 yards and a touchdown on 21 carries.

Antwane Wells Jr. had a team-high 97 receiving yards, while Jordan Watkins led Ole Miss with five catches for 72 yards. Tre Harris had three catches for 81 yards but departed the game early due to injury. Ole Miss' 425 total yards is the most given up by the South Carolina defense this season.

TJ Dottery had a team-high 13 tackles, including two for a loss, a sack and a pass breakup. Suntarine Perkins was second with 12 tackles, matching Dottery's sack and two TFLs. Trey Amos had an INT and led all DBs with eight tackles. Walter Nolen had a spectacular day with a fumble recovery and a team-high three tackles for loss and tied Jared Ivey with a team-best two sacks.

Ole Miss held South Carolina to only three points, the fewest allowed by a Rebel defense against an SEC opponent since holding Texas A&M to three in 2015. The Rebel defense had six sacks, setting a season-high for the second week in a row and now have 24 sacks on the season.

Ole Miss South Carolina	14 (		-	3 0	0 0	27 3
1st Quarter           10:36         OM           5:57         OM           2nd Quarter         0:08         SC           7:17         OM         0:31         OM           3rd Quarter         1:56         OM         OM	H. Parrish Jr. 3 yd run (C. Davis kick) J. Pegues 1 yd run (C. Davis kick) A. Herrera 40 yd field goal C. Davis 24 yd field goal J. Pegues 1 yd run (C. Davis kick) C. Davis 44 yd field goal					OM-SC 7-0 14-0 14-3 17-3 24-3 27-3
Team Stats First Downs Rushes-Yards Passing Yards CompAttInt. Total Plays-Yards Fumbles-Lost Penalties-Yards Punt Returns-Avg. KO Returns-Avg. Interceptions Possession Time 3rd Down Conv. 4th Down Conv.	OM 17 41-140 285 14-27-0 68-425 2-1 8-65 2-5.0 0-0.0 1 27:22 3-13 1-3	SC 19 43-151 162 20-33-1 75-313 1-1 8-80 1-4.0 0-0.0 0 32:38 5-16 1-4	Individ Rushin OM: SC: Passin OM: SC: Receiv OM: SC:	H. Parris J. Dart, 3 L. Seller J. Dart, L. Seller ing J. Watkin A. Wells	sh Jr., 21-81 8-44 's, 15-55 14-27-285 's, 20-32-16	



Oct. 12, 2024 Attendance: 102,212 • Tiger Stadium • Baton Rouge, La.



BATON ROUGE, La. – No. 8 Ole Miss football couldn't overcome numerous missed opportunities and miscues as it fell 29-26 in overtime at No. 10 LSU.

Ole Miss didn't trail until the final play of the game, but had a sure touchdown dropped, a turnover on downs inside the 5-yard line and a missed short field goal, as well as 12 penalties for 110 yards, including two in overtime, as it fell short of its first win at Tiger Stadium since 2008.

The Rebels had one 100-yard rusher and two 100-yard receivers in the loss. Ulysses Bentley IV led the ground attack with 107 yards on 11 carries, with one touchdown. Cayden in both receptions (nine) and yards (132). Tre Harris registered his fifth 100-yard receiving game of the season, hauling in seven catches for 102 yards and one touchdown.

Ole Miss tallied two interceptions and held LSU to just 84 rushing yards, an average of 3.3 yards per carry. Chris Paul Jr. led the Rebels with seven total tackles. Trey Washington finished second on the team with six tackles and a team-high 1.5 tackles for loss. Trey Amos and Jamarious Brown both registered an interception.

Caden Davis finished five-of-six on field goal attempts, including a long of 57 yards to get the Rebels on the board in overtime. Fraser Masin average 46.0 yards per punt on three attempts, with two downed inside the 20-yard line.

It was the first overtime game for Ole Miss since defeating Kentucky, 42-41, in 2020.

Ole Miss LSU		0 0	17 13	3 3	3 7	3 6	26 29
2nd Quar	ter						OM-LSU
14:55	OM	C. Davi	s 49 yd field g	Ioal			3-0
8:39	OM	U. Bent	ley IV 50 yd r	un (C. Da	vis kick)		10-0
5:33	LSU	T. Gree	n 12 yd pass f	from G. N	ussmeier (D. F	amos kick)	10-7
1:42	OM	T. Harri	s 15 yd pass	from J. Da	art (C. Davis)		17-7
0:34	LSU	D. Ram	os 33 yd field	goal			17-10
0:05	LSU	D. Ramos 45 yd field goal					
3rd Quart	ter						
4:41	OM	C. Davi	s 35 yd field g	Ioal			20-13
1:10	LSU	D. Ram	os 41 yd field	goal			20-16
4th Quart	er						
3:14	OM	C. Davi	s 37 yd field g	pal			23-16
0:27	LSU	A. Ande	erson 23 yd pa	ass from	G. Nussmeier	(D. Ramos kick)	23-23
Overtime							
0:00	OM	C. Davi	s 57 yd field g	joal			26-23
0:00	LSU	K. Lacy	25 yd pass fr	rom G. Nu	Issmeier		26-29

Team Stats	OM	LSU	Individual Leaders
First Downs	22	22	Rushing
Rushes-Yards	42-180	24-84	OM: U. Bentley, 11-107 (1 TD)
Passing Yards	284	337	H. Parrish Jr., 14-42
CompAttInt.	24-42-1	22-51-2	LSU: C. Durham, 12-37
Total Plays-Yards	84-464	75-421	
Fumbles-Lost	2-1	0-0	Passing
Penalties-Yards	12-110	6-45	OM: J. Dart, 24-42-284 (1 TD)
Punt Returns-Avg.	1-1.0	1-6.0	LSU: G. Nussmeier, 22-52-337 (3 TDs)
KO Returns-Avg.	1-25.0	0-0.0	
Interceptions	2	1	Receiving
Possession Time	39:43	20:17	OM: C. Lee, 9-132
3rd Down Conv.	4-16	1-10	T. Harris, 7-102 (1 TD)
4th Down Conv.	3-3	2-2	LSU: K. Lacy, 5-111 (1 TD)

## GAME EIGHT #18 OLE MISS 26, OKLAHOMA 14

Oct. 5, 2024 Attendance: 67,926 • Vaught-Hemingway Stadium • Oxford, Miss.



**OXFORD, Miss.** – No. 18 Ole Miss football used an overwhelming pass rush to pitch a shutout in the second half and beat Oklahoma 26-14 in the first Southeastern Conference meeting between the two schools.

The Rebels found themselves trailing 14-10 at halftime against the SEC newcomers, but the defense dominated the second half, allowing just 94 total yards and zero points to comfortably complete the comeback. Ole Miss had nine sacks on the day, including seven in the second half to win in front of a record crowd of 67,926 at Vaught-Hemingway Stadium.

Ole Miss outgained the Sooners 380-329 on the afternoon, including 311-182 through the air. Each team overcame seven penalties, with the Rebels being penalized for 94 yards.

Lane Kiffin became the fastest head coach to 40 wins in Ole Miss history at 57 games, joining John Vaught, Billy Brewer and David Cutcliffe as the fourth 40-win coach in program history.

Jaxson Dart turned in a strong day, going 22-for-30 for 311 yards and one touchdown, adding 24 yards on the ground. Henry Parrish Jr. led the rushing efforts with 44 yards and a score on 15 carries. Caden Prieskorn was Ole Miss' leading receiver with five catches, 71 yards and a touchdown. The Rebel offensive line turned in an outstanding performance against a dangerous pass rush. Oklahoma entered the game at No. 2 in the SEC and No. 3 in the nation with 25.0 sacks on the year but notched just one on Dart at The Vaught.

The Ole Miss pass rush dominated the game, totaling nine sacks for a loss of 50 yards and 15 tackles for loss in total. The nine sacks were tied for the most ever given up by an OU team and tied for the third-most in Ole Miss history, two shy of the school record 11 set in 2008. Suntarine Perkins stuffed the stat sheet with 11 tackles, including team-highs with five TFLs and four sacks, the most by a Rebel since Cassius Ware had four against Georgia in 1993. JJ Pegues and Princely Umanmielen each had two sacks, while Akelo Stone added one.

Oklahoma Ole Miss	1	7 7		7 3		0 13	0 3	14 26
1st Quart 12:36 2:18 2nd Quar	OM OU	H. Parrish . B. Sharp 1	-	`		:k) I (Z. Schmit k	ick)	<b>OU-OM</b> 7-0 7-7
7:29 0:06 3rd Quar	OM OU		C. Davis 35 yd field goal J. Jordan 9 yd pass from J. Arnold (Z Schmit kick)					
9:34 5:20 4th Quar	OM         C. Prieskorn 24 yd pass from J. Dart (C. Davis kick no good)           OM         J. Pegues 1 yd run (C. Davis kick)						) 16-14 23-14	
14:51	OM	1 C. Davis 42 yd field goal						26-14
Team Statt First Down Rushes-Ya Passing Ya Comp-Att. Ocomp-Att. Total Plays- Punt Retur KO Return Interceptic Possession 3rd Down 4th Down	s rds -lnt. -Yards ost (ards -ns-Avg. s-Avg. -ns n Time Conv.	OU 24 50-147 182 22-31-0 81-329 2-2 7-71 3-10.0 2-21.5 0 33:45 8-18 2-5	OM 18 31-69 311 22-30-0 61-380 2-1 7-94 3-3.0 0-0.0 0 26:15 5-13 0-2	P C C C C C C C C C C C C C C C C C C C	ndivid Bushin DU: DM: DM: DU: DM: Beceivi DU: DM:	J. Arnold, 24 H. Parrish Jr J. Dart, 8-24 J. Arnold, 22 J. Dart, 22-3	-, 15-44 (1 4 2-31-182 (2 30-311 (1 T -57 1, 5-71 (1 T[	TDs) D)





2024: vs. Oklahoma (10/26/24): Played on special teams ... at #10 LSU (10/12/24): Played 10 special teams snaps ... at South Carolina (10/05/24): Played 11 total snaps, two on offense ... vs. Kentucky (09/28/24): Played nine special teams snaps ... vs. Georgia Southern (09/21/24): Played 19 snaps across offense and special teams ... at Wake Forest (9/14/24): Appeared on 11 total snaps ... vs. Middle Tennessee (9/7/24): Played 21 total snaps across offense and special teams ... vs. Furman (8/31/24): Appeared on 52 total snaps across offense and special teams ... 2023: Appeared in all 13 games, played 309 total snaps across offense and special teams ... 2022: Appeared in all 13 games, making five starts at right guard ... Totaled 389 snaps on the offensive line and 60 on special teams ... 2021: Named to the Freshman All-SEC team ... Participated in 10 total games on the offensive line ... Started the final four games of the season at right guard ... Allowed just one sack in 168 pass blocks ... Blocked for the sixth-ranked total offense (492.5) in the country, as well as the No. 12 rushing offense (217.6) ... Member of offensive line unit that has helped blocked for a rushing attack that featured four players who rushed for more than 500 yards in 2021 ... 2020: Appeared in one game as a true freshman and was redshirted ... Earned first collegiate letter ... Member of the 2019-20 signing class ... HIGH SCHOOL: Listed as a four-star prospect by ESPN ... Rated a three-star prospect by Rivals and 247Sports ... Ranked No. 8 player in the state of Mississippi by both 247Sports Composite and ESPN ... Ranked as the 34th offensive tackle and eight-best player in Mississippi by the 247Sports composite rankings ... Garnered the 36th OT spot and No. 8 spot in Mississippi via ESPN ... Three-year captain at Heritage Academy ... Helped lead the Patriots to a MAIS 5A state championship as a senior ... Was a 2019 first team MaxPreps Small Schools All-America selection ... Tabbed the 2019 MAIS 5A Player of the Year ... Selected to the MAIS All-Star Game ... Named all-state by MaxPreps and the Clarion-Ledger following senior season ... Chose Ole Miss over offers from Alabama, Georgia, Mississippi State, Arkansas, Notre Dame, Miami and Nebraska ... Also lettered in basketball at Heritage Academy ... Coached by Sean Harrison ... PERSONAL: Full name is Elijah Kirk Acker ... Born May 11, 2001 ... Son of John and Alise Acker ... SEC Fall Academic Honor Roll in 2021 ... 2020-21 SEC First-Year Honor Roll ... Dean's Honor Roll in fall 2020 ... Athletic Director's Honor Roll in spring 2021 ... Graduated with a bachelor's in general business in December 2023.

		ACKER'S CAREER	STATISTICS	
-OFFENSE	_			
YEAR	G-S			
2020	1-0			
2021	10-4			
2022	13-5			
2023	13-0			
2024	8-0			
Total	45-9			



2024: vs. Oklahoma (10/26/24): Played one special teams snap ... vs. Kentucky (09/28/24): Played five special teams snaps ... vs. Georgia Southern (09/21/24): Rushed three times for 18 yards ... vs. Middle Tennessee (9/7/24): Rushed twice for 45 yards, played 10 total snaps ... vs. Furman (8/31/24): Rushed three times for 10 yards in 11 total snaps ... Preseason All-SEC Honorable Mention (CFN) ... Transfer who arrived prior to the start of fall camp ... MIAMI (OHIO): Third-Team All-MAC ... Played all 14 games, started eight ... Helped lead Miami to first 11-win season since 2003 ... Ended season with 1,075 yards on 210 carries and 13 rushing touchdowns . Finished top-three among MAC rushers in rushing TD (13) and yards per carry (5.1) ... SOUTH CAROLINA: Played in 13 total games across three seasons ... Played 10 games for the Gamecocks in 2022, rushing twice for seven yards ... Squad member in 2021 ... Played three games as a true freshman in 2020, rushed 18 times for 99 yards ... College debut vs. LSU, other games played were also in SEC action against Georgia and Kentucky ... Six rushes for 39 yards vs. Georgia, 12 for 60 against Kentucky ... HIGH SCHOOL: Rushed for 2,681 yards, tallied 56 total touchdowns (49 rushing) in career at Sandy Creek High School ... Notched 1,324 yards and 30 touchdowns rushing as a senior, added 478 yards and six touchdowns through the air, helping the Patriots to a 12-2 record and a spot in the state AAAA semifinals ... Rushed for 939 yards and 12 touchdowns as a junior ... Rivals No. 72 player in Georgia and No. 39 running back nationally ... 247Sports Composite No. 70 running back nationally ... PERSONAL: Full name is Rashad Demetrius Amos ... Born April 27, 2002 ... Son of Demetrius and Demetria Amos ... Multi-disciplinary studies major.

AMOS' CAREER STATISTICS								
-RUSHING-	_							
Year	G-S	Att	Yds	TD	Lg	Avg.		
2020 (SCAR)	3-0	18	99	0	34	5.5		
2022 (SCAR)	10-0	2	7	0	9	3.5		
2023 (Mia.)	14-8	210	1,075	13	66	5.1		
2024 (OM)	5-0	8	73	0	42	9.1		
Total	32-0	238	1,254	13	66	5.3		
Total at OM	5-0	8	73	0	42	9.1		
Total at Mia.	14-8	210	1,075	13	66	5.1		
Total at SCAR	13-0	20	106	0	34	5.3		
-RECEIVING								
Year		Rec	Yds	TD	La.	Avg.		
2020 (SCAR)		3	13	0	<b>Lg</b> 6	4.3		
2022 (SCAR)		0	0	0	0	0.0		
2023 (Mia.)		6	37	0	32	6.2		
2024 (OM)		Õ	0	0	0	0.0		
Total		9	50	Ő	32	5.6		
Total at OM		0	0	Õ	0	0.0		
Total at Mia.		6	37	0	32	6.2		
Total at SCAR		3	13	0	6	4.3		
		-	-	-	-			

### AMOS' OVERALL CAREER HIGHS

RUSHING ATTEMPTS: 33, vs. App State (12/16/23) - at Miami (Ohio) RUSHING YARDS: 180, vs. App State (12/16/23) - at Miami (Ohio) RUSHING TOUCHDOWNS: 2, 3x, MR: vs. Toledo (12/02/23) - at Miami (Ohio) LONGEST RUSH: 66, at Ohio (10/28/23) - at Miami (Ohio) RECEPTIONS: 2, 2x, MR: at UMass (09/09/23) - at Miami (Ohio) RECEIVING YARDS: 32, vs. Toledo (12/02/23) - at Miami (Ohio) LONGEST RECEPTION: 32, vs. Toledo (12/02/23) - at Miami (Ohio)

### AMOS' OLE MISS CAREER HIGHS

RUSHING ATTEMPTS: 3, 2x, MR: vs. Georgia Southern (09/21/24) RUSHING YARDS: 45, vs. Middle Tennessee (09/07/24) LONGEST RUSH: 42, vs. Middle Tennessee (09/07/24)



2024: vs. Oklahoma (10/26/24): Started at CB, notched three solo tackles and one pass breakup in 89 total snaps played ... at #10 LSU (10/12/24): Started at corner, recorded one solo tackle, three pass breakups and one interception in 84 total snaps ... at South Carolina (10/05/24): Started at CB, recorded a career-high eight tackles (seven solo) with one interception and a pass breakup, was top Rebel defender per PFF (82.0) ... vs. Kentucky (09/28/24): Started at corner, recorded four tackles (two solo) with three pass breakups in 84 snaps played ... vs. Georgia Southern (09/21/24): Started at CB, tallied six solo tackles in 63 snaps played ... at Wake Forest (9/14/24): Started at CB, recorded four solo tackles and one pass breakup in 72 total snaps ... vs. Middle Tennessee (9/7/24): Started at CB, recorded four solo tackles and one solo TFL ... vs. Furman (8/31/24): Started at cornerback, tallied two solo tackles, 1.0 TFL, one pass breakup and an interception in 34 total snaps played ... Per PFF, Ole Miss' top-rated defender (92.4) and top coverage defender (92.8) vs. Furman ... Preseason All-SEC Second-Team (CFN) ... Reese's Senior Bowl Watch List ... Transfer who arrived on campus in January and participated in spring drills ... Rated as the No. 8 cornerback and No. 46 overall transfer in the portal this offseason by 247Sports ... ALABAMA: Played in all 14 games for the Crimson Tide in 2023, starting one ... Recorded 12 tackles, five pass breakups and a half TFL ... LOUISIANA: Played in 34 total games across three seasons for the Ragin' Cajuns ... Recorded 59 total tackles, 2.5 TFL, 14 pass brealups, one forced fumble, one INT and one blocked kick ... Career-high 35 tackles across 11 games played in 2022 ... HIGH SCHOOL: 247Sports' No. 63 player in Louisiana coming out of Catholic-New Iberia ... Helped lead team to a state title in 2017, a title game appearance in 2018 and the state semifinal in 2019 ... 7-2A District MVP in 2018 ... Multi-sport athlete who also lettered in basketball and track & field ... Class 2A state champion in the long jump on a leap of 22 feet, 9.75 inches ... PERSONAL: Born on March 3, 2002 ... Son of Renee Washington ... Stepfather is Darren Francis ... Multi-disciplinary studies major.

		AMOS'	CAREER S	TATISTICS		
—DEFENSE—						
Year	G-S	UT	AT	TT	TFL-YDS	Sacks-Yds
2020 (ULL)	11-0	10	0	10	0.0-0	0.0-0
2021 (ULL)	12-2	11	4	15	1.5-7	0.0-0
2022 (ULL)	11-10	26	9	35	1.0-1	0.0-0
2023 (Bama)	14-1	6	6	12	0.5-0	0.0-0
2024 (OM)	8-8	29	3	32	2.0-5	0.0-0
Total	56-21	82	22	104	5.0-13	0.0-0
Total at OM	8-8	29	3	32	2.0-5	0.0-0
Total at Bama	14-1	6	6	12	0.5-0	0.0-0
Total at ULL	34-12	47	13	60	2.5-8	0.0-0
Year	FF	FR	PBU	QBH	INT	BLK
2020 (ULL)	0	0	0	0	1	0
2021 (ULL)	1	0	4	0	0	0
2022 (ULL)	0	0	8	0	0	1
2023 (Bama)	0	0	5	1	0	0
2024 (OM)	0	0	10	0	3	0
Total	1	0	27	1	4	1
Total at OM	0	0	10	0	3	0
Total at Bama	0	0	5	1	0	0
Total at ULL	1	0	12	0	1	1

### AMOS' OVERALL CAREER HIGHS

TACKLES: 8, at South Carolina (10/05/24) - at Ole Miss TACKLES FOR LOSS: 1, 4x, MR: vs. Middle Tennessee (09/07/24) - at Ole Miss INTERCEPTIONS: 1, 4x, MR: at LSU (10/12/24) - at Ole Miss

#### AMOS' OLE MISS CAREER HIGHS

TACKLES: 8, at South Carolina (10/05/24) SOLO TACKLES: 7, at South Carolina (10/05/24) TACKLES FOR LOSS: 1, 2x, MR: vs. Middle Tennessee (09/07/24) INTERCEPTIONS: 1, 3x, MR: at LSU (10/12/24) PASS BREAKUPS: 3, 2x, MR: at LSU (10/12/24)



2024: vs. Oklahoma (10/26/24): Played 18 special teams snaps ... at #10 LSU (10/12/24): Recorded one solo tackle, played 19 special teams snaps ... at South Carolina (10/05/24): Played 17 total snaps ... vs. Kentucky (09/28/24): Played 20 special teams snaps ... vs. Georgia Southern (09/21/24): Assisted on two tackles, played 35 total snaps across defense and special teams ... at Wake Forest (9/14/24): Recorded two tackles in 25 snaps played ... vs. Middle Tennessee (09/07/24): Tallied three tackles and one TFL in 29 total snaps ... vs. Furman (08/31/24): Notched one QB hurry in 53 total snaps across defense and special teams ... 2023: Played in all 13 games, notched 309 total snaps across defense and special teams ... Notched 13 total tackles (five solo), 1.0 TFL, one pass breakup, one fumble recovery and one forced fumble ... 2022: Appeared in all 13 games ... Tallied four total tackles on the season ... Member of the 2021-22 signing class ... HIGH SCHOOL: Rated a three-star prospect by 247 Sports Composite and Rivals ... Rated No. 91 athlete by 247 Sports Composite ... Ranked No. 25 in Virginia by Rivals and No. 31 by 247 Sports Composite ... Led Nottoway Cougars to 11-1 record and 7-0 record in James River Conference in 2021 ... Coached by Glen Pettis ... PERSONAL: Full name is Tyler Montgomery Banks ... Born Oct. 24, 2003 ... Son of Joseph and Alma Banks ... Athletic Director's Honor Roll in spring 2023 ... Computer science major.

BANKS' CAREER STATISTICS										
—DEFENSE—										
Year	G-S	UT	AT	TT	TFL-YDS	Sacks-Yds				
2022	13-0	0	4	4	0.0-0	0.0-0				
2023	13-0	5	8	13	1.0-2	0.0-0				
2024	8-0	4	4	8	1.0-5	0.0-0				
Total	34-0	9	16	25	2.0-7	0.0-0				
Year	FF	FR	PBU	QBH	INT	BLK				
2022	0	0	0	0	0	0				
2023	1	1	0	1	0	0				
2024	0	0	0	1	0	0				
Total	1	1	0	2	0	0				

### BANKS' CAREER HIGHS

TACKLES: 5, vs. Mercer (9/2/23) SOLO TACKLES: 2, 3x, MR: vs. Middle Tennessee (9/7/24) TFLs: 1.0, 2x, MR: vs. Middle Tennessee (9/7/24) FUMBLE RECOVERIES: 1, vs. Mercer (9/2/23) FUMBLE FORCED: 1, vs. Vanderbilt (10/28/23)





**2024:** vs. Oklahoma (10/26/24): Started at safety, recorded three tackles (two solo) and one pass breakup in 64 total snaps ... at #10 LSU (10/12/24): Started at nickel, played 50 total snaps across defense and special teams ... at South Carolina (10/05/24): Made first start as a Rebel at nickel, recorded three solo tackles and one pass breakup in 74 total snaps played ... vs. Kentucky (09/28/24): Assisted on one tackle, played 52 total snaps ... at Wake Forest (9/14/24): Notched two tackles in 20 snaps played ... vs. Middle Tennessee (09/07/24): Four tackles, 1.5 TFL and one PBU in 34 snaps played ... vs. Furman (08/31/24): Assisted on one tackle in 52 total snaps played ... vs. Reese's Senior Bowl Watch List ... Transfer who arrived on campus in January and participated in Alabama ... Recorded 147 total tackles (91 solo), with 16.0 TFL, 2.5 sacks, seven interceptions, 16 pass breakups, three forced fumbles and two fumble recoveries across his USA career

... Started all 13 games for the Jaguars in 2023 ... 2023 Third-team All-Sun Belt and fourth-team All-Sun Belt and Phil Steele ... 46 tackles (27 solo) with 5.5 TFL, one sack, one forced fumble, one INT, three pass breakups and three QB hurries in 2023 ... First-team All-Sun Belt and Phil Steele Honorable Mention All-American in 2022 ... Team-high six interceptions in 2022, including one against WKU in the R+L Carriers New Orleans Bowl to conclude the season ... 50 total tackles in 2022 (35 solo), with six TFL and one sack, 11 PBU, five QB hurries and one fumble recovery ... Started all 12 games for USA at the "Husky" position in 2021, with 49 tackles, 4.5 TFL and a half-sack, two forced fumbles, one fumble recover and two PBU ... Appeared in seven games as a freshman in 2020, notching two solo tackles ... HIGH SCHOOL: 247Sports three-star prospect ... Played both football and baseball at Ridgeland ... 52 tackles, 10 pass breakups four interceptions as a senior, which he returned for a total of 302 yards and three touchdowns ... Also caught 37 passes for 788 yards and three TD on offense as a senior ... **PERSONAL:** Full name is Yamarus Kenyon Banks Jr. ... Born March 19, 2002 ... Son of Yamarus Banks Sr. and Shamekia Potts ... Athletic Director's Honor Roll in spring 2024 ... Multi-disciplinary studies major.


		BANKS	CAREER S	STATISTICS		
DEFENSE		BAIIIIO				
Year	G-S	UT	AT	TT	TFL-YDS	Sacks-Yds
2020 (USA)	7-0	2	0	2	0.0-0	0.0-0
2021 (USA)	12-12	27	22	49	4.5-10	0.5-1
2022 (USA)	13-13	35	15	50	6.0-17	1.0-5
2023 (USA)	13-13	27	19	46	5.5-24	1.0-6
2024 (OM)	8-3	8	7	15	1.5-3	0.0-0
Total	53-41	99	63	162	17.5-54	2.5-12
Total at OM	8-3	8	7	15	1.5-3	0.0-0
Total at USA	45-38	91	56	147	16.0-51	2.5-12
Year	FF	FR	PBU	QBH	INT	BLK
2020 (USA)	0	0	0	0	0	0
2021 (USA)	2	1	2	0	0	0
2022 (USA)	0	1	11	5	6	0
2023 (USA)	1	0	4	3	1	0
2024 (OM)	0	0	3	0	0	0
Total	3	2	20	8	7	0
Total at OM	0	0	3	0	0	0
Total at USA	3	2	17	8	7	0

### BANKS' OVERALL CAREER HIGHS

TACKLES: 7, 2x, MR: vs. SE Louisiana (09/09/23) - at South Alabama SACKS: 1, 2x, MR: vs. Central Michigan (09/23/23) - at South Alabama TFL: 2, 2x, MR: vs. Georgia Southern (10/14/21) - at South Alabama INTERCEPTIONS: 2, vs. LA Tech (09/24/22) - at South Alabama

#### **BANKS' OLE MISS CAREER HIGHS**

TACKLES: 4, vs. Middle Tennessee (09/07/24) SOLO TACKLES: 3, at South Carolina (10/05/24) TFL: 1.5, vs. Middle Tennessee (09/07/24) PASS BREAKUPS: 1, 3x, MR: vs. Oklahoma (10/26/24)



2024: vs. Oklahoma (10/26/24): Rushed five times for five yards, targeted once in the passing game ... at #10 LSU (10/12/24): Rushed 11 times for an Ole Miss career-high 107 yards and one TD off the bench, including a 50-yard score, while adding one reception for five yards ... at South Carolina (10/05/24): Played two special teams snaps ... vs. Kentucky (09/28/24): Played four special teams snaps ... vs. Georgia Southern (09/21/24): Rushed twice for nine yards ... at Wake Forest (9/14/24): Rushed three times for 17 yards ... vs. Middle Tennessee (09/07/24): Rushed five times for 13 yards ... vs. Furman (08/31/24): Rushed six times for 23 yards, caught three passes for 19 yards in 21 offensive snaps ... Doak Walker Award Preseason Watch List ... Preseason All-SEC thirdteam (Coaches, Media, CFN) ... Earl Campbell Tyler Rose Award Preseason Watch List ... Reese's Senior Bowl Watch List ... 2023: Played all 13 games, rushing 95 times for 540 yards and four TDs ... Also caught 11 passes for 87 yards and one TD ... Handled majority of kickoff returns, running back 14 kicks for 272 yards and a long of 34 ... Ole Miss' top-rated rusher per PFF (89.5) ... Earl Campbell Tyler Rose Award watch list ... Reese's Senior Bowl watch list ... 2022: Appeared in six games ... Battled wrist injury that caused him to miss a portion of the season ... 16 rushes for 73 yards and four TDs, caught one pass for four yards ... Transfer who arrived on campus in January and participated in spring drills ... SMU: Saw action in 11 games in 2021, making eight starts . Second on the team with 96 carries for 610 yards and four TDs ... 19 catches for 90 yards and a TD ... Second team All-AAC ... Maxwell Award watch List ... Doak Walker Award watch list ... CFPA Award watch list ... Earl Campbell Tyler Rose Award watch list ... PFF All-AAC first team ... Played all 10 games, starting six as a redshirt freshman in 2020 ... Co-Rookie of the Year in The American, All-AAC first-team ... Led league with 913 rushing yards off 170 attempts and 11 rushing TDs ... 11 rushing TDs set SMU freshman record ... Added 21 receptions for 174 yards and one TD ... Led the Mustangs with 1,087 all-purpose yards (4th AAC) ... Had a career-high 227 rushing yards at North Texas ... HIGH SCHOOL: A three-star recruit by 247sports.com and Rivals.com ... PERSONAL: Full name is Ulysses Bentley IV ... Born Dec. 30, 2000 ... Son of Felicia Bentley ... SEC Fall Academic Honor Roll in 2022 ... Athletic Director's Honor Roll in spring 2022 ... Multi-disciplinary studies major.

		BEN	TLEY'S CAREE	R STATISTIC	S	
-RUSHING-	_					
Year	G-S	Att	Yds	TD	Lg	Avg.
2019 (SMU)	4-0	7	36	0	12	5.1
2020 (SMU)	10-6	170	913	11	84	5.4
2021 (SMU)	11-8	96	610	4	85	6.4
2022 (OM)	6-0	16	73	4	17	4.6
2023 (OM)	13-0	95	540	4	43	5.7
2024 (OM)	8-0	32	174	1	50	5.4
Total	52-14	416	2,346	24	85	5.6
Total at OM	27-0	143	787	9	50	5.5
Total at SMU	25-14	273	1,559	15	85	5.7
-RECEIVING	i—					
Year		Rec	Yds	TD	Lg	Avg.
2019 (SMU)		1	30	0	30	30.0
2020 (SMU)		21	174	1	61	8.3
2021 (SMU)		19	90	1	24	4.7
2022 (OM)		1	4	0	4	4.0
2023 (OM)		11	87	1	25	7.9
2024 (OM)		4	24	0	13	6.0
Total		57	409	3	61	7.2
Total at OM		16	115	1	25	7.2
Total at SMU		41	294	2	61	7.2

## BENTLEY'S OVERALL CAREER HIGHS

RUSHING ATTEMPTS: 26, at Tulsa (11/14/20) - at SMU RUSHING YARDS: 227, at North Texas (09/19/20) - at SMU RUSHING TOUCHDOWNS: 3, at North Texas (09/19/20) - at SMU LONGEST RUSH: 85, vs. North Texas (09/11/21) - at SMU RECEPTIONS: 4, 2x, MR: at ECU (11/28/20) - at SMU RECEIVING YARDS: 68, vs. Navy (10/31/20) - at SMU RECEIVING TOUCHDOWNS: 1, 3x, MR: vs. Mercer (09/02/23) - at Ole Miss LONGEST RECEPTION: 61, vs. Navy (10/31/20) - at SMU LONGEST KICKOFF RETURN: 72, at LA Tech (09/18/21) - at SMU

#### **BENTLEY'S OLE MISS CAREER HIGHS**

RUSHING ATTEMPTS: 17, at Auburn (10/21/23) RUSHING YARDS: 107, at LSU (10/12/24) RUSHING TOUCHDOWNS: 2, at Georgia Tech (9/17/22) LONGEST RUSH: 50, at LSU (10/12/24) RECEIVING YARDS: 3, 2x, MR: vs. Furman (08/31/24) RECEIVING YARDS: 41, at Alabama (9/23/23) LONGEST RECEPTION: 25, at Alabama (9/23/23)



2024: vs. Oklahoma (10/26/24): Assisted on one tackle in 19 defensive snaps ... at #10 LSU (10/12/24): Assisted on one tackle, picked off a pass for his first career interception and returned in 10 yards, the first by an Ole Miss defensive lineman since 2019 ... at South Carolina (10/05/24): Played 17 defensive snaps ... vs. Kentucky (09/28/24): Had one pass breakup in 18 total snaps ... vs. Georgia Southern (09/21/24): Assisted on three tackles and a half TFL, played 43 total snaps ... at Wake Forest (9/14/24): Assisted on two tackles, batted down a pass that led to an INT in 23 snaps played ... vs. Middle Tennessee (09/07/24): Assisted on one tackle, played 24 total snaps ... vs. Furman (08/31/24): Tied career-high five tackles, added two QB hurries in 38 total snaps ... 2023: Played in four games, redshirted ... Recorded 10 total tackles (five solo) with 1.0 tackles for loss ... Member of the 2022-23 signing class ... HIGH SCHOOL: Consensus four-star prospect by On3, ESPN and Rivals ... Rated the No. 2 prospect in Mississippi, No. 12 defensive lineman in the nation and No. 110 overall prospect in the nation by On3 ... Mississippi-Alabama All-Star Game participant ... Clarion Ledger Dandy Dozen ... Clarion Ledger Second Team All-State Selection ... Four-year letterwinner in football at Moss Point ... Tallied 293 career tackles, including 45.0 tackles for loss and 16.0 sacks ... Forced 13 fumbles and recovered seven ... Totaled 100 career carries for 623 yards and 18 TDs ... Coached by Eugene Harmon ... PERSONAL: Full name is Jamarious Javonte Brown ... Born March 16, 2005 ... Son of Brittany Ducksworth ... Athletic Director's Honor Roll in fall 2023 ... General business major.

	BROWN'S CAREER STATISTICS								
-DEFENS	SE—								
Year	G-S	UT	AT	TT	TFL-YDS	Sacks-Yds			
2023	4-0	5	5	10	1.0-5	0.0-0			
2024	8-0	1	12	13	0.5-0	0.0-0			
Total	12-0	6	17	23	1.5-5	0.0-0			
Year	FF	FR	PBU	QBH	INT	BLK			
2023	0	0	0	0	0	0			
2024	0	0	2	2	1	0			
Total	0	0	2	0	1	0			

BROWN'S CAREER HIGHS

TACKLES: 5, 2x, MR: vs. Furman (08/31/24) SOLO TACKLES: 2, 2x, MR: vs. ULM (11/18/23) TFLs: 1.0, vs. Mercer (09/02/23) INTERCEPTIONS: 1, at LSU (10/12/24) PASS BREAKUPS: 1, at Wake Forest (09/14/24)



2024: vs. Oklahoma (10/26/24): Started at right tackle, played 68 total snaps ... at #10 LSU (10/12/24): Started at right guard, played 45 total snaps ... at South Carolina (10/05/24): Started at right guard, appeared in 64 total snaps ... vs. Kentucky (09/28/24): Started at right guard, played 51 total snaps ... vs. Georgia Southern (09/21/24): Started at right guard, was team's top-rated pass blocker per PFF (86.5) in 62 total offensive snaps ... at Wake Forest (9/14/24): Started at right guard, played 68 snaps ... vs. Middle Tennessee (09/07/24): Started at right guard, played 63 total snaps ... vs. Furman (08/31/24): Played 45 total snaps across offense and special teams ... Transfer who arrived on campus in January and participated in spring drills ... WASHINGTON: Key member of Washington's offensive line across five seasons with the Huskies ... Started nine games in 2023, helping lead Washington to a 14-1 season and the CFP title game ... Part of Husky o-line in 2023 that earned the Joe Moore Award, given annually to the top offensive line unit in college football ... Played eight games in 2022, earning Pac-12 Academic Honor Roll honors ... Played 10 games and started each of the first five games of the 2021 season at left guard ... Played one game in 2020 ... Did not appear in any games for the Huskies in 2019 and was redshirted ... HIGH SCHOOL: Played as a junior and senior at Kapolei after having started his high school career at Damien High ... USA Today All-Hawai'i first team ... Thirdteam all-state from the Honolulu Star-Advertiser as a junior ... Also named to the USA Today All-Hawai'i team as a junior ... As a sophomore at Damien, helped the Monarchs to a 7-3 record and the state's Division II semifinals ... Selected to play in the Polynesian Bowl following his senior year ... PrepStar All-American ... Ranked by 247Sports as the No. 288 overall prospect in the nation, the No. 29 offensive tackle and the No. 4 recruit in Hawai'i ... Ranked by Rivals.com as the No. 30 offensive tackle in the nation and the No. 4 prospect in Hawai'i ... Listed by ESPN as the No. 34 OT in the country and No. 5 prospect in his state ... Also played center on the basketball team ... Played football for coach Darren Hernandez at Kapolei ... PERSONAL: Full name is Julius Hi'ialo Fekitamoeofa Buelow ... Born Dec. 25, 2000 ... Son of Ken Dutro Jr. and Ilaisipa Buelow ... Multi-disciplinary studies major.

**BUELOW'S CAREER STATISTICS** 

-OFFENSE-	
YEAR	G-S
2020 (Wash.)	1-0
2021 (Wash.)	10-5
2022 (Wash.)	8-0
2023 (Wash.)	12-9
2024 (OM)	8-7
Total	39-21
Total at OM	8-7
Total at Wash.	31-14





2024: vs. Oklahoma (10/26/24): Started at CB, had one pass breakup in 72 snaps played ... at #10 LSU (10/12/24): Started at corner, notched two solo tackles and a career-high four pass breakups in 80 total snaps ... at South Carolina (10/05/24): Started at corner, recorded three tackles (two solo) in 80 snaps played ... vs. Kentucky (09/28/24): Started at nickel, recorded seven tackles (two solo) with two pass breakups in 79 total snaps ... vs. Georgia Southern (09/21/24): Recorded four solo tackles, including a solo TFL in 48 total snaps played ... at Wake Forest (9/14/24): Started at nickel, notched two solo tackles in 34 total snaps ... vs. Middle Tennessee (09/07/24): Started at nickel, recorded five tackles and two PBUs in 46 snaps played ... vs. Furman (08/31/24): Started at safety, tallied two tackles and 1.5 TFL in 29 snaps played ... 2023: Appeared in two games, tallied two tackles and was given a redshirt ... Transfer who joined the team prior to the start of fall camp ... TULANE: Appeared in 19 career games with the Green Wave ... Saw action in seven games in 2022, registering 20 tackles and a fumble return for a TD ... Fourth on team in total tackles with 55 in 2021 as a true freshman ... Also picked off two passes ... HIGH SCHOOL: Three-star prospect by 247Sports.com ... Rated among nation's Top 150 cornerbacks ... Earned a Top 150 rating in the state of Florida regardless of position...Had a breakout senior season, as he collected nine interceptions in nine games ... His nine interceptions were the most of any defensive back in the state of Florida ... Caught six touchdowns on offense and scored three return TDs ... All-state in track ... Finished fourth in the 3A state track meet in the 300-meter hurdles ... PERSONAL: Full name is Jadon Jackson Canady ... Born May 1, 2003 ... Son of Bruce and Katrina Canady ... General business major.

CANADY'S CAREER STATISTICS								
—DEFENSE—								
Year	G-S	UT	AT	TT	TFL-YDS	Sacks-Yds		
2021 (Tul.)	12-12	42	13	55	2.5-10	0.0-0		
2022 (Tul.)	8-8	16	4	20	1.0-1	0.0-0		
2023 (OM)	2-0	1	1	2	0.0-0	0.0-0		
2024 (OM)	8-7	15	10	25	2.5-10	0.0-0		
Total	30-27	74	28	102	6.0-21	0.0-0		
Total at OM	10-7	16	11	27	2.5-10	0.0-0		
Total at Tul.	20-20	58	17	75	3.5-11	0.0-0		
Year	FF	FR	PBU	QBH	INT	BLK		
2021 (Tul.)	0	0	5	2	2	0		
2022 (Tul.)	0	1	3	0	0	0		
2023 (OM)	0	0	0	0	0	0		
2024 (OM)	0	0	9	0	0	0		
Total	0	1	17	2	2	0		
Total at OM	0	0	9	0	0	0		
Total at Tul.	0	1	8	2	2	0		

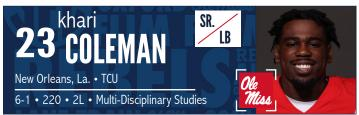
#### CANADY'S OVERALL CAREER HIGHS

TACKLES: 8, at ECU (10/2/21) - at Tulane TFLs: 2.0, at UCF (11/6/21) - at Tulane

INTERCEPTIONS: 1, 2x, MR: vs. Tulsa (11/13/21) - at Tulane

#### **CANADY'S OLE MISS CAREER HIGHS**

TACKLES: 7, vs. Kentucky (09/28/24) SOLO TACKLES: 4, vs. Georgia Southern (09/21/24) TFL: 1.5, vs. Furman (08/31/24) PASS BREAKUPS: 4, at LSU (10/12/24)



2024: vs. Oklahoma (10/26/24): Notched eight total tackles (four solo) in 46 total snaps played ... at #10 LSU (10/12/24): Tallied one solo tackle in 11 snaps played ... at South Carolina (10/05/24): Notched five tackles (four solo) in 36 snaps played ... vs. Kentucky (09/28/24): Assisted on one tackle in 20 total snaps ... vs. Georgia Southern (09/21/24): Started at LB, tallied a career-high nine tackles (six solo) with one forced fumble ... at Wake Forest (9/14/24): Five tackles (two solo) and one QB hurry in 33 snaps played ... vs. Middle Tennessee (09/07/24): Notched five tackles (one solo) in 35 total snaps ... vs. Furman (08/31/24): Started at LB, assisted on one tackle in 22 defensive snaps ... Reese's Senior Bowl Watch List ... 2023: All-SEC Honorable Mention (College Football Network) ... Played all 13 games, started 12 at LB ... Sixth on the team with 48 total tackles (32 solo) ... Also had 3.5 tackles for loss, 2.5 sacks, four QB hurries, one forced fumble and one pass breakup ... Reese's Senior Bowl Watch List ... Butkus Award Preseason Watch List ... Preseason All-SEC fourth team (Phil Steele) ... 2022: Appeared in 11 games, made four starts at LB ... 42 total tackles ... Tied for the team lead with 10.0 TFLs for 45 yards, including 4.5 sacks ... Forced one fumble and added two QB hurries ... Transfer who arrived on campus in January and participated in spring drills ... TCU: Appeared in 18 games, made 12 starts at LB ... Battled injury in 2021 ... Freshman All-America in 2020 ... Big 12 Co-Defensive Freshman of the Year ... Led TCU, ranked second in Big 12, seventh nationally with 15.0 TFL (led all freshmen nationally) ... Tied for second on the team with 3.0 sacks, eighth with 33 tackles ... HIGH SCHOOL: Three-star recruit ... 247Sports No. 27 weakside DE in the nation, No. 26 player in Louisiana ... Louisiana Gridiron Magazine's No. 1 linebacker ... 27.5 sacks, 33 QB hurries and five forced fumbles as a senior ... 27.5 sacks ranked fifth in the nation, 227 sack yards led the nation ... 277 tackles, 91.5 TFL, 46.5 sacks in his career ... Forced 16 fumbles with eight fumble recoveries, three blocked kicks and three defensive TDs ... District 11-4A Defensive Player of the Year as a senior, all-state selection at DE ... All-state OLB by Louisiana Sports Writers Association ... All-American Bowl and the Louisiana Gridiron Bowl All-Star Game ... George Washington Carver's 2010-19 All-Decade Team ... Overall Athlete and Defensive Player of the Decade ... First-team all-district as a junior ... PERSONAL: Full name is Khari Alexander Coleman ... Born Nov. 28, 2001 ... Son of Rodney Coleman and Michelle Horn ... Athletic Director's Honor Roll in spring 2023 ... Multi-disciplinary studies major.

		COL	EMAN'S CAREE	R STATISTIC	S	
	_					
Year	G-S	UT	AT	TT	TFL-YDS	Sacks-Yds
2020 (TCU)	9-9	19	14	33	15.0-63	3.0-21
2021 (TCU)	9-4	10	9	19	2.5-11	1.5-9
2022 (OM)	11-4	24	18	42	10.0-45	4.5-34
2023 (OM)	13-12	32	16	48	3.5-30	2.5-29
2024 (OM)	8-2	18	17	35	0.0-0	0.0-0
Total	50-31	103	74	177	31.0-149	11.5-93
Total at OM	32-18	74	51	125	13.5-75	7.0-63
Total at TCU	18-13	29	23	52	17.5-74	4.5-30
Year	FF	FR	PBU	QBH	INT	BLK
2020 (TCU)	0	0	0	2	0	0
2021 (TCU)	0	0	1	2	0	0
2022 (OM)	1	0	0	2	0	0
2023 (OM)	1	0	1	4	0	0
2024 (OM)	1	0	0	1	0	0
Total	3	0	2	11	0	0
Total at OM	3	0	1	7	0	0
Total at TCU	0	0	1	4	0	0

#### **COLEMAN'S OVERALL CAREER HIGHS**

TACKLES: 9, vs. Georgia Southern (09/21/24) - at Ole Miss SOLO TACKLES: 7, vs. Troy (09/07/22) - at Ole Miss TFLs: 5.0, vs. Troy (09/03/22) - at Ole Miss SACKS: 2.0, vs. Troy (09/03/22) - at Ole Miss FORCED FUMBLES: 1, 3x, MR: vs. Georgia Southern (09/21/24) - at Ole Miss

### COLEMAN'S OLE MISS CAREER HIGHS

TACKLES: 9, vs. Georgia Southern (09/21/24) SOLO TACKLES: 7, vs. Troy (09/07/22) TFLs: 5.0, vs. Troy (09/03/22) SACKS: 2.0, vs. Troy (09/03/22) PASS BREAKUPS: 1, vs. Arkansas (10/07/23) FORCED FUMBLES: 1, 3x, MR: vs. Georgia Southern (09/21/24)



2024: vs. Oklahoma (10/26/24): Went 22-of-30 for 311 yards and one TD passing, rushed eight times for 24 yards ... at #10 LSU (10/12/24): Passed 24-of-42 for 284 yards, one TD and one INT, added 27 yards on 15 carries ... at South Carolina (10/05/24): Went 14-of-27 for 285 yards, rushed eight times for 44 yards ... vs. Kentucky (09/28/24): Threw for 261 yards and one TD on 18-of-27 passing, rushed 13 times for 22 yards ... vs. Georgia Southern (09/21/24): Went 22-of-31 for 382 yards and four TD and one INT, rushed five times for 36 yards ... 1,554 passing yards through four games, most by an SEC quarterback since 1998 (Tim Couch) ... Davey O'Brien Great 8 ... at Wake Forest (09/14/24): Recorded a passing line of 26-of-34 for 377 yards, two TD and one INT to break his consecutive attempts without a pick at 177 (fourth-best in Ole Miss history), including a career-long 75-yard TD pass to Jordan Watkins ... Also rushed six times for 35 yards and one TD ... SEC Co-Offensive Player of the Week ... Davey O'Brien Great 8 ... vs. Middle Tennessee (09/07/24): Went 25-of-27 for 377 yards and one TD passing, rushed six times for -8 yards and one TD ... Started 24-of-24, breaking the SEC and Ole Miss records for both consecutive completions in a single game (24) and across multiple games (30) ... vs. Furman (08/31/24): Went 22-of-27 for 418 yards and career-high five TD passing, rushed six times for 27 yards and one TD, all before halftime ... Career-high five TD responsible for ... Seventh QB in Ole Miss history w/multiple 400-yard games, one of four with 400 yards and 5 TD passing ... Maxwell Award Preseason Watch List ... Walter Camp Award Preseason Watch List ... Davey O'Brien Award Preseason Watch List ... Johnny Unitas Golden Arm Award Preseason Watch List ... Manning Award Preseason Watch List ... Preseason All-SEC third team (CFN) ... Reese's Senior Bowl Watch List ... 2023: Davey O'Brien Award Semifinalist ... Maxwell Award Midseason Watch List ... Manning Award Midseason Watch List ... Davey O'Brien QB Class of 2023 ... All-SEC Honorable Mention (College Football Network) ... Led Ole Miss to its first-ever 11-win season, culminating with a Peach Bowl victory over Penn State ... Started all 13 games at quarterback ... Ended the season 233-of-358 (65.1 percent) for 3,364 yards, 23 touchdowns and only five interceptions (tied for the fewest in single-season Ole Miss history with at least 200 attempts) ... Also highly effective on the ground, notching 389 yards and eight scores on 119 total carries ... PFF's ninth-best rated passer in 2023 with an 88.7 grade, third-best in the SEC ... Also PFF's thirdbest rushing QB in the SEC at a 79.9 grade ... Top-20 nationally in yards per attempt (eighth, 9.4), yards per completion (10th, 14.4), total offense (16th, 288.7 YPG) and total passing yards (20th, 3,364) ... Second-best season in Ole Miss history in passing efficiency (162.4), second in yards per attempt (9.4), third in completion percentage (65.1), third in yards per completion (14.4), fourth in total touchdowns responsible for (31), tied for fourth in 300-yard passing games (5), fifth in passing yards (3,364), fifth in total offense (3,753) and sixth in passing touchdowns (23) ... Became only the third QB in Ole Miss history with 5,000 career passing yards and 1,000 career rushing yards alongside Matt Corral (2018-21) and John Fourcade (1978-81) ... Johnny Unitas Golden Arm Award Preseason watch list ... 2022: Started at guarterback for Ole Miss in 12 of 13 games played ... Went 226-of-362 for 2,974 yards, 20 touchdowns and 11 interceptions ... Also rushed for 614 yards on 128 attempts and one touchdown ... Was one of six FBS quarterbacks nationally and one of just two in the SEC (LSU's Jayden Daniels) at both 2,900 yards passing and 600 yards rushing ... Was the sixth-best season in Ole Miss history in total offense (3,588), eighth-best in total plays (490), ninth-best in passing touchdowns (20), yards per pass attempt (8.22) and total offense per play (7.32) and 10th-best in passing yards (2,974), passing attempts (362) and passing efficiency (143.6) ... Charted two of the top-41 longest passes in Ole Miss history, both coming against Vanderbilt on Oct. 8 ... Ranked in the FBS top-50 in passing yards per completion (25th, 13.2), total offense per game (30th, 276.0 ypg), yards per pass attempt (32nd, 8.22), passing yards (39th, 2,974), passing efficiency (41st, 143.6), passing touchdowns (46th, 20) ... Ranked SEC top-10 in passing yards per completion (5th), passing yards (6th), passing touchdowns (6th), total offense per game (6th), yards per pass attempt (6th), passing efficiency (7th), passing yards per game (7th, 228.8), completions per game (9th, 17.4) and completion percentage (10th, 62.4) ... Also ranked 14th nationally and fifth in the SEC among quarterbacks in rushing yards (614) ... Broke Ole Miss bowl record for total offense at 427 yards ... Rated as the No. 3 guarterback and No. 7 overall player in the transfer portal by 247Sports ... Transfer who arrived on campus in January and participated in spring drills ... USC: Appeared in six games with three starts at quarterback as a true freshman ... Completed 62 percent of his passes for 1,353 yards and nine touchdowns ... Also ran for two more TDs ... Came off the bench vs. Washington State in collegiate debut to throw for a career-high 391 yards and four touchdowns ... Tallied 325 passing yards and one touchdown against UCLA ... Threw at least one touchdown in five of the six games he played in ... Enrolled early and participated in spring drills ... HIGH SCHOOL: Was the 2020 Gatorade National Football Player of the Year ... Earned Max Preps National Player of the Year ... Named firstteam high school All-America by Sports Illustrated ... Earned Desert News Mr. Football ... Was part of the Southern California News Group Fab 15 second team as a senior quarterback ... Completed 240-of-345 passes (69.6%) for a national-best 4,691 yards and a state-record 67 TDs as a senior at Corner Canyon HS ... Also ran for 1,195 yards on 128 carries (9.3 avg) with 12 TDs ... Helped lead Corner Canyon to an undefeated season and state title in 2020 ... Named All-Region as a junior at Roy HS ... Threw for 2,440 yards and 22 TDs with eight interceptions ... Also lettered in baseball at Corner Canyon ... Named all-state in baseball twice during high school career ... PERSONAL: Full name is Jaxson Chase Dart ... Born May 13, 2003 ... Son of Brandon and Kara Dart ... Father, Brandon, was a safety at Utah ... SEC Fall Academic Honor Roll in 2022 and 2023 ... Chancellor's Honor Roll in spring 2022 ... Dean's Honor Roll in fall 2022, spring 2023 and spring 2024 ... Athletic Director's Honor Roll in fall 2023 ... General business major.

		DA	RT'S CARI	EER STATISTIC	(S		
-PASSING-	_						
Year	G-S	Cmp-Att	Pct.	Yds	TD	INT	LP
2021 (USC)	6-3	117-189	61.9	1,353	9	5	45
2022 (OM)	13-12	226-362	62.4	2,974	20	11	72
2023 (OM)	13-13	233-358	65.1	3,364	23	5	68
2024 (OM)	8-8	173-245	70.6	2,695	15	3	75
Total	40-36	749-1154	64.9	10,386	67	24	75
Total at OM	34-33	632-965	65.5	9,033	58	19	75
Total at USC	6-3	117-189	61.9	1,353	9	5	45
Year		Att	Yds	TD	Lg	Avg.	
2021 (USC)		22	43	2	18	2.0	
2022 (OM)		128	614	1	36	4.8	
2023 (OM)		119	389	8	68	3.3	
2024 (OM)		67	207	3	17	3.1	
Total		336	1,253	14	68	3.7	
Total at OM		314	1,210	12	68	3.9	
Total at USC		22	43	2	18	2.0	

## DART'S CAREER HIGHS

PASSING ATTEMPTS: 47, vs. UCLA (11/20/21) - at USC COMPLETIONS: 30, 2x, MR: vs. Mississippi State (11/24/22) - at Ole Miss PASSING YARDS: 448, at Vanderbilt (10/08/22) - at Ole Miss PASSING TOUCHDOWNS: 5, vs. Furman (08/31/24) - at Ole Miss LONG COMPLETION: 75, at Wake Forest (09/14/24) - at Ole Miss RUSHING ATTEMPTS: 17, at Texas A&M (10/29/22) - at Ole Miss RUSHING YARDS: 136, vs. Georgia Tech (09/16/23) - at Ole Miss RUSHING TOUCHDOWNS: 2, 2x, MR: at Auburn (10/21/23) - at Ole Miss TOTAL OFFENSE YARDS: 463, at Vanderbilt (10/08/22) - at Ole Miss TOUCHDOWNS RESPONSIBLE FOR: 6, vs. Furman (08/31/24) - at Ole Miss

#### DART'S OLE MISS CAREER HIGHS

PASSING ATTEMPTS: 42, at LSU (10/12/24) COMPLETIONS: 30, vs. Mississippi State (11/24/22) PASSING YARDS: 448, at Vanderbilt (10/8/22) PASSING TOUCHDOWNS: 5, vs. Furman (08/31/24) LONG COMPLETION: 75, at Wake Forest (09/14/24) RUSHING ATTEMPTS: 17, at Texas A&M (10/29/22) RUSHING YARDS: 136, vs. Georgia Tech (9/16/23) RUSHING TOUCHDOWNS: 2, 2x, MR: at Auburn (10/21/23) LONG RUSH: 68, vs. Georgia Tech (9/16/23) TOTAL OFFENSE YARDS: 463, at Vanderbilt (10/8/22) TOUCHDOWNS RESPONSIBLE FOR: 6, vs. Furman (08/31/24)






2024: vs. Oklahoma (10/26/24): Was 2-of-2 on field goals, 2-of-3 on PAT, averaged 64.7 yards on six kickoffs with four touchbacks ... at #10 LSU (10/12/24): Went a career-high 4-of-5 on field goals and 2-of-2 on PATs, included a career-long and Tiger Stadium record 57-yarder in OT that ties as the third-longest in Ole Miss history ... Also handled all six kickoffs for touchbacks ... at South Carolina (10/05/24): Went 2-for-2 on field goals with a season-long of 44 yards, was 3-of-3 on PATs, handled all six kickoffs for touchbacks ... vs. Kentucky (09/28/24): Went 2-of-2 on PATs, 1-of-2 on field goals with a make from 31 yards and a miss from 48, kicked off four times for an average of 64.8 yards and three touchbacks ... vs. Georgia Southern (09/21/24): Hit one field goal from 28 yards out, went 7-of-7 on PATs, handled all nine kickoffs for an average of 65.0 yards and eight touchbacks ... at Wake Forest (9/14/24): Went 2-for-2 on field goals, 4-of-5 on PATs, averaged 64.6 yards on eight kickoffs ... vs. Middle Tennessee (09/07/24): Hit from 33 yards out on lone FG attempt, went 7-of-7 on PAT attempts, averaged 63.0 yards with six touchbacks on eight kickoff attempts ... vs. Furman (08/31/24): Broke Ole Miss single-game record with 10 PATs, also went 2-of-3 on field goals, hitting from 42 and 41 yards ... Handled kickoff duties 12 times for 778 yards and 11 touchbacks ... Lou Groza Award Preseason Watch List ... Preseason All-America Honorable Mention kickoff specialist (CFN) ... Preseason All-SEC second team kickoff specialist (CFN) ... Preseason All-SEC third team place-kicker (CFN) ... 2023: All-SEC second-team (College Football Network) ... Handled all kickoff duties and a vast majority of field goals and PATs in 13 games played ... Scored 99 total points, going 18-of-23 on field goals and a perfect 45-of-45 on PATs ... 20th kicker in Ole Miss history to go perfect on PAT across a season, the first since 2015 ... On field goals, was a perfect 7-for-7 from 20-29 yards, 4-for-5 from 30-39 yards, 5-for-7 from 40-49 yards and 2-for-4 from 50+ yards ... One of only five kickers in Ole Miss history with multiple 50-yard field goals in the same season alongside Cloyce Hinton (1970), Tim Montz (1996), Jonathan Nichols (2003) and Andrew Ritter (2013) ... Handled 87 kickoffs for 5,594 yards (64.3 avg.) with 72 touchbacks ... Transfer who arrived on campus in January and participated in spring drills ... TEXAS A&M: Appeared in 33 games in three seasons with the Aggies, handling kickoff duties ...

Constrained to the second seco

		D/	AVIS' CAREER :	STATISTICS		
-KICKOFFS-	_					
YEAR	NO.	YDS	AVG.	TB		
2020 (A&M)	61	3,923	64.3	53		
2021 (A&M)	66	4,230	64.1	55		
2022 (A&M)	56	3,577	63.9	47		
2023 (OM)	87	5,594	64.3	72		
2024 (OM)	59	3,811	64.6	51		
Total	329	21,135	64.2	278		
Total at OM	146	9,405	64.4	123		
Total at A&M	183	11,730	64.1	155		
—FG KICKING	2					
YEAR	FG-FGA	PCT.	PAT-ATT	PCT.	TP	
2020 (A&M)	0-0	0.0	0-0	0.0	0	
2021 (A&M)		0.0	1-1	100.0	1	
2022 (A&M)		33.3	6-6	100.0	9	
2023 (OM)	18-23	78.3	45-45	100.0	99	
2024 (OM)	15-18	83.3	37-39	94.9	82	
Total	34-45	75.5	89-91	97.8	191	
Total at OM	33-41	80.5	82-84	97.6	181	
Total at A&M	1-4	25.0	7-7	100.0	10	

### DAVIS' CAREER HIGHS

FIELD GOALS ATTEMPTED: 5, at LSU (10/12/24) FIELD GOALS MADE: 4, at LSU (10/12/24) LONGEST FG MADE: 57, at LSU (10/12/24) MOST PATS MADE: 10, vs. Furman (08/31/24) KICKOFFS: 12, vs. Furman (08/31/24)



**2024:** vs. Oklahoma (10/26/24): Caught one pass for 26 yards, returned three punts for nine yards ... at #10 LSU (10/12/24): Returned one punt for one yard and one kickoff for 25 yards ... at South Carolina (10/05/24): Returned two punts for 10 yards, played six total snaps ... vs. Kentucky (09/28/24): Returned one kickoff 15 yards ... vs. Georgia Southern (09/21/24): Caught one pass for six yards, returned two punts for 19 yards and one kickoff for 22 yards ... at Wake Forest (9/14/24): Returned one punt for zero yards, played 11 total snaps ... vs. Middle Tennessee (09/07/24): Returned one punt 11 yards ... vs. Furman (08/31/24): Targeted four times in the passing game, returned four punts for 49 yards with a long of 26 in 37 snaps played.

	DA	VIS' CAREER SI	TATISTICS		
-RECEIVING	-				
Year 2020 (AF) 2021 (AF) 2023 (UT St.) 2024 (OM) Total Total at OM Total at UT St. Total at AF	G-S         Rec           4-0         0           8-7         10           11-7         36           7-0         2           30-14         48           7-0         2           11-7         36           12-7         10	Yds 0 221 628 32 881 32 628 221	TD 0 2 6 0 8 0 6 2	Lg 0 56 76 26 76 26 76 56	Avg. 0.0 22.1 17.4 16.0 18.4 16.0 17.4 22.1
	Att 1 47 0 0 48 0 0 0 48	Yds 13 360 0 373 0 0 373	TD 0 4 0 4 0 4 0 0 4	Lg 13 39 0 0 39 0 0 39 0 39	Avg. 13.0 7.7 0.0 0.0 7.8 0.0 0.0 7.8
KICK RETURN Year 2020 (AF) 2021 (AF) 2023 (UT St.) 2024 (OM) Total Total at OM Total at UT St. Total at AF	Ret 0 2 6 3 11 3 6 2	Yds 0 47 83 62 192 62 83 47	TD 0 0 0 0 0 0 0 0 0	Lg 0 21 22 30 22 21 30	Avg. 0.0 23.5 13.8 20.7 17.5 20.7 13.8 23.5
PUNT RETUR Year 2020 (AF) 2021 (AF) 2023 (UT St.) 2024 (OM) Total Total at OM Total at UT St. Total at AF	N— Ret 0 2 26 14 42 14 26 2	Yds 0 20 250 99 369 99 250 20	TD 0 0 0 0 0 0 0 0	Lg 0 20 35 26 35 26 35 26 35 20	Avg. 0.0 9.6 7.1 8.8 7.1 9.6 10.0

### DAVIS' OVERALL CAREER HIGHS

RECEPTIONS: 6, vs. Nevada (11/11/23) - at Utah State RECEIVING YARDS: 110, vs. Utah State (09/18/21) - at Air Force RECEIVING TOUCHDOWNS: 1, 8x LONG RECEPTION: 76, vs. James Madison (09/23/23) - at Utah State RUSHING ATTEMPTS: 12, vs. Florida Atlantic (09/25/21) - at Air Force

RUSHING YARDS: 101, vs. Louisiana (09/04/21) - at Air Force RUSHING TOUCHDOWNS: 2, vs. Louisiana (09/04/21) - at Air Force LONG RUSH: 39, vs. Louisiana (09/04/21) - at Air Force LONG KICK RETURN: 30, at Navy (09/11/21) - at Air Force

LONG PUNT RETURN: 30, vs. James Madison (09/23/23) - at Utah State

### DAVIS' OVERALL CAREER HIGHS

RECEPTIONS: 1, 2x, MR: vs. Oklahoma (10/26/24) RECEIVING YARDS: 26, vs. Oklahoma (10/26/24) LONG RECEPTION: 26, vs. Oklahoma (10/26/24) PUNT RETURNS: 4, vs. Furman (08/31/24) LONG PUNT RETURN: 26, vs. Furman (08/31/24)



2024: vs. Oklahoma (10/26/24): Started at LB, tallied 10 total tackles (five solo) with one QB hurry in 76 snaps played ... at #10 LSU (10/12/24): Started at LB, recorded five tackles (two solo) in 78 total snaps played ... at South Carolina (10/05/24): Started at LB, led team with career-high 13 tackles (11 solo) with 2.0 TFL, one sack and one pass breakup ... vs. Kentucky (09/28/24): Started at LB, notched a career-high 10 tackles (four solo) with three QB hurries in 69 snaps played ... at Wake Forest (09/14/24): Started at LB, led team with career-high eight tackles (four solo) in 63 snaps played ... vs. Middle Tennessee (09/07/24): Started at LB, led team with six tackles (four solo), added one fumble recovery ... vs. Furman (08/31/24): Started at LB, assisted on one tackle in 23 total snaps ... 2023: Sat out regular season due to NCAA rules ... Played in the Peach Bowl ... Arrived to campus prior to the start of fall camp ... CLEMSON: Appeared in four games for the Tigers in 2022 as a true freshman and was redshirted ... Played 16 total defensive snaps and registered two tackles ... Made Clemson debut on special teams vs. Furman ... Made one tackle vs. No. 24 North Carolina and in the Orange Bowl vs. No. 6 Tennessee ... HIGH SCHOOL: Rated a consensus four-star prep recruit ... Ranked by Rivals.com as the nation's No. 147 overall player, as the country's 10th-best linebacker and as the seventh-ranked prospect in the state of Alabama ... Rated the nation's 10th-best linebacker and the 14th-best overall player in the state of Alabama by ESPN ... Was a three-time all-state selection at Montgomery Catholic Preparatory School ... Was three-time All-Metro and All-Capital City Conference (CCC) honoree ... Earned CCC Defensive Player of the Year accolades as a senior ... Named the 2021 Alabama Sports Writers Association Class 3A Lineman of the Year ... Tabbed "Super All-State" in 2022, which presented to the top 12 players in the state ... Credited with 381 tackles (59 for loss), 10.5 sacks, seven interceptions, seven pass breakups and seven touchdowns in his prep career ... Participated in Alabama-Mississippi All-Star Classic ... Led a Montgomery Catholic defense that gave up just 43 points in 14 games and reached the state semifinals in 2021

... Also lettered in basketball, helping his team to a state title game appearance in 2021 ... Coached by Kirk Johnson ... **PERSONAL:** Born Dec. 22, 2003 ... Son of Antoine and Carmen Dottery ... Sport and recreation administration major.

	DOTTERY'S CAREER STATISTICS							
—DEFENSE—								
Year	G-S	UT	AT	TT	TFL-YDS	Sacks-Yds		
2022 (Clem.)	4-0	0	1	1	0.0-0	0.0-0		
2023 (OM)	1-0	1	1	2	0.0-0	0.0-0		
2024 (OM)	7-7	30	23	53	2.0-3	1.0-2		
Total	12-7	31	25	56	2.0-3	1.0-2		
Total at OM	8-7	31	24	55	2.0-3	1.0-2		
Total at Clem.	4-0	0	1	1	0.0-0	0.0-0		
Year	FF	FR	PBU	QBH	INT	BLK		
2022 (Clem.)	0	0	0	1	0	0		
2023 (OM)	0	0	0	1	0	0		
2024 (OM)	0	1	1	4	0	0		
Total	0	1	1	6	0	0		
Total at OM	0	1	1	5	0	0		
Total at Clem.	0	0	0	1	0	0		

#### **DOTTERY'S CAREER HIGHS**

TACKLES: 13, at South Carolina (10/05/24) - at Ole Miss SOLO TACKLES: 11, at South Carolina (10/05/24) - at Ole Miss TFL: 2.0, at South Carolina (10/05/24) - at Ole Miss SACKS: 1.0, at South Carolina (10/05/24) - at Ole Miss FUMBLE RECOVERIES: 1, vs. Middle Tennessee (09/07/24) - at Ole Miss PASS BREAKUPS: 1, at South Carolina (10/05/24) - at Ole Miss QB HURRIES: 3, vs. Kentucky (09/28/24) - at Ole Miss



2024: vs. Oklahoma (10/26/24): Played six defensive snaps ... at South Carolina (10/05/24): Assisted on one tackle, played 15 total snaps across defense and special teams ... vs. Georgia Southern (09/21/24): Notched one solo TFL for a loss of two yards, played 25 total snaps ... at Wake Forest (09/14/24): Played 10 defensive snaps ... vs. Middle Tennessee (09/07/24): Played 13 total snaps ... vs. Furman (08/31/24): Tallied four tackles (three solo) and a half TFL in 30 snaps played ... On3 Preseason Freshman All-America ... Member of the 2023-24 signing class . HIGH SCHOOL: A unanimous four-star prospect by all major recruiting outlets ... Listed as the No. 127 prospect nationally by 247Sports ... Member of the ESPN300, checking in at No. 215 ... Rated as a top five player in Mississippi by On3 and 247Sports and a consensus top 10 recruit in the state ... Tabbed as the 14th best defensive line prospect in the country by 247Sports ... Named 4A Mississippi Mr. Football ... Chosen to compete in the 2024 All-American Bowl in San Antonio ... Selected to the Mississippi-Alabama All-Star game and tallied four total tackles, including a TFL and half a sack ... Played on both sides of the ball at Houston High School appearing on the offensive and defensive lines ... Earned 4A MHSAA Defensive Player of the Year honors as a senior ... Tallied 59 tackles, including 18 for a loss and seven sacks in 2023 while blocking for a rushing attack that gained nearly 3,500 yards on the ground in 2023 with over 25 pancake blocks ... Guided Houston to an 11-2 record and an appearance in the 4A State semifinals ... Received 4A second team all-state honors in 2022 ... Recorded 45 tackles, six TFLs and five sacks as a junior with the Hilltoppers ... Totaled 38 tackles as a sophomore, including 10 for a loss ... Chose Ole Miss over offers from Arkansas, Auburn, Mississippi State and Missouri among others .. Coached by Baylor Dampeer ... Will be a mid-year enrollee ... PERSONAL: Full name is William Jamierous Echoles ... Born Aug. 7, 2006 ... Son of Regina Lyles Echoles ... Sport and recreation administration major.

		ECHO	LES' CAREEI	R STATISTICS	}	
	_					
Year	G-S	UT	AT	TT	TFL-YDS	Sacks-Yds
2024	6-0	5	1	6	1.5-3	0.0-0
Total	6-0	5	1	6	1.5-3	0.0-0
Year	FF	FR	PBU	QBH	INT	BLK
2024	0	0	0	0	0	0
Total	0	0	0	0	0	0

ECHOLES' CAREER HIGHS

TACKLES: 4, vs. Furman (08/31/24) SOLO TACKLES: 3, vs. Furman (08/31/24) TFL: 1.0, vs. Georgia Southern (09/21/24)





2024: vs. Oklahoma (10/26/24): Recorded one solo tackle in 16 total snaps played ... at #10 LSU (10/12/24): Notched one solo tackle in 14 snaps played ... at South Carolina (10/05/24): Played 13 total snaps across defense and special teams ... vs. Kentucky (09/28/24): Played nine special teams snaps ... vs. Georgia Southern (09/21/24): Played five special teams snaps ... at Wake Forest (09/14/24): Played 20 snaps across defense and special teams ... vs. Middle Tennessee (09/07/24): Three total tackles (two solo) in 41 total snaps ... vs. Furman (08/31/24): Recorded two solo tackles in 49 snaps ... 2023: Played in all 13 games as a freshman, made one start at cornerback at No. 1 Georgia ... Tallied 13 total tackles (eight solo), three pass breakups and one forced fumble ... Transfer who arrived during fall camp ... MIAMI (FLA.): Did not see any game action in 2022 as a true freshman, was redshirted ... HIGH SCHOOL: Consensus four-star prospect by all major scouting services...Listed as No. 223 national prospect in 247Sports Composite rankings...Ranked No. 116 overall prospect, No. 5 athlete and No. 17 overall player in state by 247Sports...Listed as No. 30 athlete in nation by ESPN...Rated No. 37 cornerback in class by Rivals...Played both cornerback and wide receiver in high school...Selected to play in Rotary South All-Star Game after senior year...Caught 27 passes for 500 yards and four touchdowns during junior year of 2020...Added 26 tackles, four PBUs and one interception on defense ... PERSONAL: Full name is Christopher Allan Graves Jr. ... Born Aug. 21, 2004 ... Son of Tamila Lockley ... Chancellor's Honor Roll in spring 2024 ... Sport and recreation administration major.

## GRAVES JR.'S CAREER STATISTICS

ISE—					
G-S	UT	AT	TT	TFL-YDS	Sacks-Yds
13-1	8	5	13	0.0-0	0.0-0
8-0	6	1	7	0.0-0	0.0-0
21-1	14	6	20	0.0-0	0.0-0
FF	FR	PBU	QBH	INT	BLK
1	0	3	0	0	0
0	0	0	0	0	0
1	0	3	0	0	0
	G-S 13-1 8-0 21-1 FF 1	G-S         UT           13-1         8           8-0         6           21-1         14           FF         FR           1         0           0         0	G-S         UT         AT           13-1         8         5           8-0         6         1           21-1         14         6           FF         FR         PBU           1         0         3           0         0         0	G-S         UT         AT         TT           13-1         8         5         13           8-0         6         1         7           21-1         14         6         20           FF         FR         PBU         QBH           1         0         3         0           0         0         0         0         0	G-S         UT         AT         TT         TFL-YDS           13-1         8         5         13         0.0-0           8-0         6         1         7         0.0-0           21-1         14         6         20         0.0-0           FF         FR         PBU         QBH         INT           1         0         3         0         0           0         0         0         0         0         0

#### **GRAVES JR.'S CAREER HIGHS**

TACKLES: 4, 2x, MR: at Georgia (11/11/23) SOLO TACKLES: 3, 2x, MR: at Georgia (11/11/23) FORCED FUMBLES: 1, vs. Texas A&M (11/4/23) PASS BREAKUPS: 3, vs. ULM (11/18/23)



2024: vs. Oklahoma (10/26/24): Tallied two solo tackles in 23 total snaps played ... at #10 LSU (10/12/24): Notched one solo tackle in 26 snaps played ... at South Carolina (10/05/24): Tallied two solo tackles and one pass breakup in 22 total snaps played ... vs. Kentucky (09/28/24): Notched four tackles (three solo) in 50 total snaps ... vs. Georgia Southern (09/21/24): Started at CB, recorded two tackles and 1.0 TFL ... at Wake Forest (09/14/24): Started at CB, recorded five tackles (three solo) and one pass breakup in 72 snaps played, was rated as top Rebel tackler by PFF (80.3) ... vs. Middle Tennessee (09/07/24): Played eight total snaps ... vs. Furman (08/31/24): Recorded one pass breakup in 35 total snaps ... Reese's Senior Bowl Watch List ... Transfer who arrived prior to the start of fall camp ... HOUSTON: Started all 12 games at cornerback for Houston in 2023, playing 839 total snaps ... Tallied 50 total tackles, four INTs, 3.5 TFL and one forced fumble ... Four interceptions ranked 19th nationally ... Was given 78.1 coverage grade by PFF, seventh-best among Big 12 corners in 2023 ... Had a 57-yard pick-six against Oklahoma State ... Mid-year enrollee at Houston ... TEXAS SOUTHERN: Spent three seasons at Texas Southern ... Played 22 total games ... Notched 65 total tackles, 14 pass breakups and six interceptions ... Had five interceptions alone in 2022 ... Two pick-sixes in Texas Southern career ... 2022 first-team All-SWAC ... HIGH SCHOOL: Played football and basketball at Channelview ... Notched eight interceptions across 13 games ... Also had 11 touchdown receptions in six games as a senior ... 640 total all-purpose yards in three seasons ... 414 all-purpose yards as a senior, 354 receiving ... PERSONAL: Full name is Isaiah Markeith Hamilton ... Born Dec. 26, 2001 ... Son of Howard and Katrina Sims ... Multi-disciplinary studies major.

		HAMILT	ON'S CAREE	R STATISTIC	:s	
-DEFENSE-	-					
Year	G-S	UT	AT	TT	TFL-YDS	Sacks-Yds
2020 (TSU)	2-0	4	1	5	1.0-2	0.0-0
2021 (TSU)	9-8	37	3	40	6.0-16	1.0-8
2022 (TSU)	11-8	24	9	33	1.0-3	0.0-0
2023 (UH)	12-12	38	12	50	3.5-9	0.0-0
2024 (OM)	8-2	12	4	16	1.0-2	0.0-0
Total	42-30	115	29	144	12.5-32	1.0-8
Total at OM	8-2	12	4	16	1.0-2	0.0-0
Total at UH	12-12	38	12	50	3.5-9	0.0-0
Total at TSU	22-16	65	13	78	8.0-21	1.0-8
Year	FF	FR	PBU	QBH	INT	BLK
2020 (TSU)	0	0	3	0	0	0
2021 (TSU)	1	2	5	0	1	0
2022 (TSU)	1	1	6	1	5	0
2023 (UH)	1	0	4	1	4	0
2024 (OM)	0	0	3	0	0	0
Total	3	3	21	2	10	0
Total at OM	0	0	3	0	0	0
Total at UH	1	0	4	1	4	0
Total at TSU	2	3	14	1	6	0

#### HAMILTON'S OVERALL CAREER HIGHS

TACKLES: 9, at UCF (11/25/23) - at UTSA SACKS: 1.0, at Baylor (09/11/21) - at Texas Southern TFL: 2.0, at UCF (11/25/23) - at UTSA INTERCEPTIONS: 2, at Prairie View (09/03/22) - at Texas Southern

## HAMILTON'S OLE MISS CAREER HIGHS

TACKLES: 5, at Wake Forest (09/14/24)

SOLO TACKLES: 3, 2x, MR: vs. Kentucký (09/28/24) TFL: 1.0, vs. Georgia Southern (09/21/24) PASS BREAKUPS: 1, 3x, MR: at South Carolina (10/05/24)



2024: at #10 LSU (10/12/24): Started at WR, caught seven passes for 102 yards and one TD ... at South Carolina (10/05/24): Started at WR, caught three passes for 81 yards ... vs. Kentucky (09/28/24): Started at WR, hauled in 11 passes for 176 yards and one TD ... 804 yards through five games rank as most of CFP era, most since Brandin Cooks in 2013 (807) ... vs. Georgia Southern (09/21/24): Started at wideout, caught 11 passes for a career-high 225 yards and two TD ... Shrine Bowl Breakout Offensive Player of the Week ... at Wake Forest (09/14/24): Started at WR, had 10 receptions for 94 yards ... vs. Middle Tennessee (09/07/24): Started at wideout, caught nine passes for 130 yards ... vs. Furman (08/31/24): Started at WR, caught eight passes for 179 yards and two TD ... Biletnikoff Award Preseason Watch List ... Preseason All-America second-team (AP, Sporting News, Athlon, CFN) ... Preseason All-SEC first-team (Coaches, Media, CFN) ... Reese's Senior Bowl Watch List ... 2023: All-SEC second-team (Athlon, College Football Network) ... Played in 12 games, started in 11 as Ole Miss' top receiver ... Led Ole Miss with 985 yards and eight touchdowns receiving, second on the team with 54 receptions ... Ended within the SEC top-10 in receiving touchdowns (fourth), yards per reception (fourth, 18.2), receiving yards (fifth), receiving yards per game (fifth, 82.1) and receptions per game (ninth, 4.5) ... Eight touchdown receptions ranks tied for sixth in Ole Miss single-season history, 985 yards ranks seventh ... One of five FBS receivers since 2021 with both a 200-yard receiving game and a four-touchdown receiving game within the same season ... PFF's sixth-best rated receiver nationally at 89.6 grade, third-best among SEC wideouts ... Reese's Senior Bowl Watch List ... Biletnikoff Award Watch List ... Transfer who arrived on campus in January and participated in spring drills ... LOUISIANA TECH: Appeared in 31 games for the Bulldogs, making 21 starts at wide receiver ... Hauled in 1,529 receiving yards and 14 touchdowns during his time in Ruston ... Earned first team All-Conference USA accolades in 2022 after leading Tech with 935 yards receiving and 10 touchdowns ... Finished the 2022 season second on the team in receptions with 65 ... Averaged 14.38 yards per catch and 77.92 yards per game ... Registered at least three receptions in nine of the 12 games ... Appeared in all 12 games, making nine starts at wide receiver during the 2021 season ... Finished the year second on the team in receptions (40), receiving yards (562), and receiving touchdowns (4) ... Appeared in seven games in 2020 season ... HIGH SCHOOL: Graduated from Comeaux HS ... Played quarterback during prep career ... Named Prep Football Player of the Week by the Lafayette Daily Adviser after going 11-for-11 with 262 passing yards and two touchdowns, while rushing for 119 yards and two TDs ... PERSONAL: Full name is Cleveland Joseph Harris III ... Born on Feb. 28, 2002 ... Son of Cleveland and Delana Harris Jr. ... Graduated with a bachelor's degree in general business in May 2024.

	HARRIS' CAREER STATISTICS							
-RECEIVING-								
Year	G-S	Rec	Yds	TD	Lg	Avg.		
2020 (LATech)	7-0	1	20	0	20	20.0		
2021 (LATech)	12-9	40	562	4	62	14.1		
2022 (LATech)	12-12	65	935	10	64	14.4		
2023 (OM)	12-11	54	985	8	56	18.2		
2024 (OM)	7-7	59	987	6	70	16.7		
Total	50-39	219	3,489	28	70	15.9		
Total at OM	19-18	113	1,972	14	70	17.5		
Total at LATech	31-21	106	1,517	14	64	14.3		

## HARRIS' CAREER HIGHS

RECEPTIONS: 11, 3x, MR: vs. Kentucky (09/28/24) RECEIVING YARDS: 225, vs. Georgia Southern (09/21/24) RECEIVING TOUCHDOWNS: 4, vs. Mercer (09/02/23) LONG RECEPTION: 70, vs. Georgia Southern (09/21/24)



2024: vs. Oklahoma (10/26/24): Notched two tackles, 1.0 TFL in 36 total snaps played ... at #10 LSU (10/12/24): Started at DT, assisted on two tackles in 36 snaps across defense and special teams ... at South Carolina (10/05/24): Started on the defensive line, recorded three tackles (two solo) in 48 total snaps ... vs. Kentucky (09/28/24): Assisted on five tackles, included a half TFL, in 45 snaps played ... vs. Georgia Southern (09/21/24): Started at DT, assisted on one tackle in 44 snaps ... at Wake Forest (09/14/24): Assisted on one tackle in 37 total snaps played ... vs. Middle Tennessee (09/07/24): Assisted on three tackles with a half-sack and two QB hurries ... vs. Furman (08/31/24): Played four total snaps ... 2023: Played in 11 games and started seven on the defensive line for the Rebels ... Played 309 total snaps across defense and special teams ... Notched 30 total tackles (18 solo), 3.5 TFL, 1.0 sacks and three QB hurries ... Ranked second in the FBS and led the SEC in blocked kicks with three ... 2022: Appeared in all 13 games for the Rebels in his freshman season rotating between defense and special teams ... Recorded three tackles, one tackle for loss, and one blocked field goal in his first season at Ole Miss ... Member of the 2021-22 signing class ... HIGH SCHOOL: Rated a four-star prospect by all major recruiting sites ... Ranked as the No. 125 player in the country by 247Sports ... Also ranked No. 175 overall by the 247Sports Composite and No. 170 overall by the On3 Consensus ... 247Sports No. 2 rated player in Mississippi ... Ranked No. 3 in Mississippi by On3, No. 4 by the 247Sports Composite, Rivals and ESPN ... Tabbed the No. 18 defensive lineman in the nation by 247Sports ... Ranked the No. 23 defensive lineman by On3 as well as the No. 16 defensive tackle by Rivals ... Selected to the 2021 Clarion Ledger Dandy Dozen ... Participated in the Mississippi-Alabama All-Star Game ... Tapped as the MHSAA 6A Defensive Player of the Year and an All-State honoree by the Mississippi High School Football Coaches ... Recorded 48 tackles, four sacks, two forced fumbles and a fumble recovery as a senior ... As a junior, posted 62 tackles and 8.5 sackes, also blocking a field goal and a punt ... Also played basketball ... Chose Ole Miss over Mississippi State, Alabama, Georgia, LSU, Auburn and Arkansas among others ... Coached by Dan Chris ... PERSONAL: Full name is Zxavian Emmanuel Harris ... Born Oct. 22, 2003 ... Son of Sammie and Teresa Harris ... General business major.

	HARRIS' CAREER STATISTICS							
—DEFENSE—								
Year	G-S	UT	AT	TT	TFL-YDS	Sacks-Yds		
2022	13-0	1	2	3	0.5-1	0.0-0		
2023	11-7	18	12	30	3.5-12	1.0-7		
2024	8-3	4	13	17	2.0-9	0.5-5		
Total	31-10	23	27	50	6.0-22	1.5-12		
Year	FF	FR	PBU	QBH	INT	BLK		
2022	0	0	0	0	0	1		
2023	0	0	0	3	0	3		
2024	0	0	0	2	0	0		
Total	0	0	0	5	0	4		

HARRIS' CAREER HIGHS TACKLES: 7, vs. Texas A&M (11/4/23) SOLO TACKLES: 5, vs. Texas A&M (11/4/23) TFLs: 2.5, vs. Mercer (9/2/23) SACKS: 1.0, vs. Mercer (9/2/23) BLOCKS: 1, 4x, MR: vs. Penn State (12/30/23) QB HURRIES: 3, vs. ULM (11/18/23)





2024: at Wake Forest (09/14/24): Played one offensive snap ... vs. Furman (08/31/24): Went 0-2 passing on six offensive snaps ... 2023: Played in two games ... Was 3-of-4 for 56 yards through the air ... Transfer who arrived on campus in January and participated in spring drills ... Rated as the No. 5 quarterback and No. 42 overall player in the transfer portal by 247Sports ... LSU: Spent one season at LSU before entering the transfer portal in January of 2023 ... Appeared in two games with no starts ... Saw extended action in LSU's Citrus Bowl (01/02/23) win over Purdue, playing the entire fourth quarter of the 63-7 victory ... Finished year completing 2-of-4 passes for seven yards and added another 33 rushing yards on six carries ... Against Purdue, completed 2-of-4 passes for seven yards and rushed for 18 yards ... Had a long rush of 23 yards vs. the Boilermakers ... Other action came against Southern in LSU's home opener (09/10/22) ... HIGH SCHOOL: One of the nation's top guarterback prospects in the Class of 2022 ... Rated as the nation's No. 1 dual-threat QB by ESPN and listed No. 5 by 247Sports ... Overall, listed as the nation's No. 27 overall prospect by ESPN and No. 34 by 247Sports ... Ranked as the No. 2 player in the state of Louisiana by 247Sports ... Prepped at St. Thomas More High School in Lafayette, Louisiana where he led his team to back-to-back Division II state titles in 2019 and 2020 and a semifinals appearance in 2021 ... Passed for 381 yards and four TDs in 35-28 win over De La Salle in 2020 state championship game ... As a senior, completed 155-of-259 passes for 2,394 yards and 25 touchdowns ... Invited to the Under Armour All-American Game... Participated in the Elite 11 camp, finishing among the top 10 ... Won the 2020 MaxPreps High School Football Player of the Year for Louisiana ... 2020 Louisiana Gatorade Player of the Year ... Selected to the 2020 Louisiana High School Football All-State First-Team for Offense ... Passed for 3,430 yards and 42 touchdowns as a junior ... Coached by Ryan Frederick ... PERSONAL: Full name is James Walker Howard IV ... Born on July 1, 2003 ... Son of Jamie and Kathryn Howard ... Dad, Jamie, played quarterback at LSU from 1992-95 ... His dad capped his LSU career ranked in the Top 10 in school history for passing yards (6,158), passing TDs (34), and total offense (6,010) ... Athletic Director's Honor Roll in spring 2023 ... Multi-disciplinary studies major.

		HOW	ARD'S CAR	EER STATIS	TICS		
-PASSING-	-						
Year	G-S	Cmp-Att	Pct.	Yds	TD	INT	LP
2022 (LSU)	2-0	2-4	50.0	7	0	0	5
2023 (OM)	2-0	3-4	75.0	56	0	0	29
2024 (OM)	2-0	0-2	0.0	0	0	0	0
Total	6-0	5-10	50.0	63	0	0	29
Total at OM	4-0	3-6	50.0	56	0	0	29
Total at LSU	2-0	2-4	50.0	7	0	0	5
-RUSHING-	_						
Year		Att	Yds	TD	Lg	Avg.	
2022 (LSU)		6	33	0	23	5.5	
2023 (OM)		0	0	0	0	0.0	
2024 (OM)		0	0	0	0	0.0	
Total		6	33	0	23	5.5	
Total at OM		0	0	0	0	0.0	
Total at LSU		6	33	0	23	5.5	

### HOWARD'S OVERALL CAREER HIGHS

PASSING ATTEMPTS: 4, 2x, MR: vs. Mercer (9/2/23) - at Ole Miss COMPLETIONS: 3, vs. Mercer (9/2/23) - at Ole Miss PASSING YARDS: 56, vs. Mercer (9/2/23) - at Ole Miss LONG COMPLETION: 29, vs. Mercer (9/2/23) - at Ole Miss RUSHING ATTEMPTS: 3, 2x, MR: vs. Purdue (1/2/23) - at LSU RUSHING YARDS: 18, vs. Purdue (1/2/23) - at LSU LONG RUSH: 23, vs. Purdue (1/2/23) - at LSU TOTAL OFFENSE YARDS: 56, vs. Mercer (9/2/23) - at Ole Miss

#### HOWARD'S OLE MISS CAREER HIGHS

PASSING ATTEMPTS: 4, vs. Mercer (9/2/23) COMPLETIONS: 3, vs. Mercer (9/2/23) PASSING YARDS: 56, vs. Mercer (9/2/23) LONG COMPLETION: 29, vs. Mercer (9/2/23) TOTAL OFFENSE YARDS: 56, vs. Mercer (9/2/23)



2024: vs. Oklahoma (10/26/24): Started at DE, notched four tackles (three solo), 2.0 TFL for a loss of 15 yards, one forced fumble, one fumble recovery and one QB hurry in 73 total snaps played ... at #10 LSU (10/12/24): Started at DE, assisted on one tackle and added one QB hurry ... at South Carolina (10/05/24): Started at DE, tallied four tackles (three solo) with two sacks and one QB hurry ... vs. Kentucky (09/28/24): Started at DE, notched five tackles (four solo) and a solo sack for a loss of 10 yards in 78 total snaps ... at Wake Forest (09/14/24): Started at DE, recorded six tackles (three solo), one QB hurry and a team-leading 2.0 sacks for a loss of 14 yards ... SEC Co-Defensive Lineman of the Week ... vs. Middle Tennessee (09/07/24): Started at DE, tallied two tackles ... vs. Furman (08/31/24): Started at DE, played 38 total snaps ... Preseason All-SEC second-team (Media, CFN) ... Preseason All-SEC third-team (Coaches) ... Reese's Senior Bowl Watch List ... 2023: Peach Bowl Defensive MVP ... All-SEC First-Team (College Football Network) ... Played in all 13 games, made 12 starts as a key member of Ole Miss' defensive line ... Led team with 11.5 TFL, tied for team lead with 5.5 sacks ... Career-highs in tackles (46), TFL and sacks ... Added two fumble recoveries and a pass breakup, returning one of his fumble recoveries 26 yards for a TD ... Reese's Senior Bowl Watch List ... Preseason All-SEC third team (SEC Coaches) ... 2022: Played in all 13 games, made seven starts on the defensive line ... 37 total tackles (15 solo), 4.5 TFL, 3.5 sacks, two fumble recoveries and a forced fumble ... Transfer who arrived on campus in January and participated in spring drills ... GEORGIA TECH: Appeared in 20 games over two seasons, with 13 starts on the defensive line  $\dots$  32 total tackles as a sophomore in 2021  $\dots$ Registered six tackles for loss in 2021 ... Recorded five or more tackles in three games last year ... HIGH SCHOOL: Rated as a four-star prospect by 247Sports ... Tabbed as the No. 15-ranked weakside defensive end in the nation and the No. 33-ranked player in the state of Georgia by 247Sports ... Ranked as one of the top 30 recruits in Georgia Tech history by 247Sports ... Recorded 153 tackles and 29 sacks during his prep career, including 80 tackles, 20 sacks and 15 quarterback hurries as a senior ... All-region honoree ... Was also a standout basketball player for North Gwinnett that received scholarship offers to play Division I college basketball ... Coached by Bill Stewart ... PERSONAL: Full name is Jared Gavin Ivey ... Born Dec. 5, 2001 ... Son of Tracey lvey ... General business major.

		IV	EY'S CAREER	STATISTICS		
-DEFENSE						
Year	G-S	UT	AT	TT	TFL-YDS	Sacks-Yds
2020 (GT)	9-2	4	4	8	1.0-3	0.0-0
2021 (GT)	11-11	20	12	32	6.0-22	1.5-9
2022 (OM)	13-7	15	22	37	4.5-27	3.5-26
2023 (OM)	13-12	18	28	46	11.5-54	5.5-36
2024 (OM)	7-7	14	8	22	7.0-49	5.0-34
Total	53-39	71	74	145	30.0-155	15.5-105
Total at OM	33-26	47	58	105	23.0-130	14.0-96
Total at GT	20-13	24	16	40	7.0-25	1.5-9
Year	FF	FR	PBU	QBH	INT	BLK
2020 (GT)	0	0	0	2	0	0
2021 (GT)	1	0	1	3	0	0
2022 (OM)	1	2	0	3	0	0
2023 (OM)	0	2	1	5	0	0
2024 (OM)	1	1	0	4	0	0
Total	3	5	2	17	0	0
Total at OM	2	5	1	12	0	0
Total at GT	1	0	1	5	0	0

### **IVEY'S CAREER HIGHS**

TACKLES: 8, vs. Arkansas (10/07/23) SOLO TACKLES: 4, vs. Kentucky (09/28/24) TFLs: 2.5, vs. Vanderbilt (10/28/23) SACKS: 2.5 vs. Vanderbilt (10/28/23) FORCED FUMBLES: 1, 3x, MR: vs. Oklahoma (10/26/24) FUMBLE RECOVERIES: 1, 5x, MR: vs. Oklahoma (10/26/24) QB HURRIES: 2, vs. Alabama (11/12/22) DEFENSIVE TOUCHDOWNS: 1, at Tulane (09/09/23) - (fumble recovery)



2024: vs. Oklahoma (10/26/24): Played 11 special teams snaps ... at #10 LSU (10/12/24): Played 16 special teams snaps ... at South Carolina (10/05/24): Played six special teams snaps ... vs. Kentucky (09/28/24): Played nine special teams snaps, was top-rated special teams player per PFF ... vs. Georgia Southern (09/21/24): Played 13 special teams snaps ... at Wake Forest (09/14/24): Played eight special teams snaps ... vs. Middle Tennessee (09/07/24): Played one special teams snap ... Member of the 2023-24 signing class ... Enrolled early and participated in spring drills ... HIGH SCHOOL: A unanimous three-star prospect by all major recruiting outlets ... Ranked as the No. 62 recruit out of the state of Florida and the No. 38 safety in the country by Rivals ... Earned All-State honors his junior and senior seasons ... Led his team with 87 tackles, 42 being solo, and four pass breakups his senior year ... Additionally rushed for nine yards on three carries and a touchdown ... Returned 10 kickoffs for 284 yards with a long of 41 yards and completed nine punt returns for 205 yards in his senior season ... Served as captain his senior year ... Voted Defensive Player of the Year in the state of Florida for the 2022 season ... Recorded a career-high and led his team defensively with 123 tackles, 57 solo, and two interceptions in his junior season, averaging 8.8 tackles per game ... Caught seven receptions for 102 yards and a touchdown his junior year ... Put up 146 solo tackles for 311 total tackles and 4.5 tackles for loss in 47 games played in his overall high school career ... Also ran track for three years ... Chose Ole Miss over offers from Wake Forest, Duke, Pittsburgh and Maryland among others ... Coached by Chris Harvey ... PERSONAL: Full name is Anderson George Jaffe ... Born Aug. 8, 2005 ... Son of Dan and Melodie Jaffe ... Chancellor's Honor Roll in spring 2024 ... General business major.

	JAFFE'S CAREER STATISTICS								
Year	G-S	UT	AT	TT	TFL-YDS	Sacks-Yds			
2024	7-0	0	0	0	0.0-0	0.0-0			
Total	7-0	0	0	0	0.0-0	0.0-0			
Year	FF	FR	PBU	QBH	INT	BLK			
2024	0	0	0	0	0	0			
Total	0	0	0	0	0	0			



2024: at South Carolina (10/05/24): Rushed 10 times for 13 yards ... vs. Kentucky (09/28/24): Rushed three times for eight yards, caught one pass for six yards ... vs. Georgia Southern (09/21/24): Rushed eight times for 36 yards, caught one pass for two yards ... at Wake Forest (09/14/24): Rushed eight times for 65 yards, had one catch for five yards ... vs. Middle Tennessee (09/07/24): Rushed 11 times for 32 yards and one TD, returned one kickoff for seven yards ... vs. Furman (08/31/24): Led team in rushing with career-high 68 yards and two TDs on three carries . 2023: Played in 12 games and 199 total snaps across offense and special teams ... Rushed 12 times for 80 yards and two touchdowns ... Had one kick return for nine yards and one reception for negative one yards ... 2022: Appeared in four games as a redshirt freshman, carrying three times for three yards and one TD ... 2021: Did not play in any games and was redshirted ... Non-scholarship player who joined team prior to the start of fall camp ... HIGH SCHOOL: Recorded 1,064 all-purpose yards and 20 touchdowns during injury-riddled senior season at Jackson Prep ... Tallied 648 rushing yards and eight touchdowns in just six games ... Rushed for 1,504 yards and 30 touchdowns as a junior ... Earned MAIS first team all-state accolades as both a junior and senior ... Also lettered in basketball and track ... Coached by Ricky Black ... PERSONAL: Full name is Matthew Martez Jones ... Born Aug. 28, 2003 ... Son of Carlos and Carmen Jones ... Athletic Director's Honor Roll in spring 2024 ... Graduated with a bachelor's degree in general business in summer 2024.

	JONES' CAREER STATISTICS								
Year	G-S	Att	Yds	TD	Lg	Avg.			
2022	4-0	3	3	1	3	1.0			
2023	12-0	12	79	2	36	6.6			
2024	6-0	43	222	3	46	5.2			
Total	22-0	58	304	6	46	5.2			
-RECEI	VING—								
Year		Rec	Yds	TD	Lg	Avg.			
2022		0	0	0	Õ	0.0			
2023		1	-1	0	0	-1.0			
2024		3	13	0	6	4.3			
Total		4	12	0	6	3.0			

JONES' CAREER HIGHS

RUSHING ATTEMPTS: 11, vs. Middle Tennessee (9/7/24) RUSHING YARDS: 68, vs. Furman (08/31/24) RUSHING TOUCHDOWNS: 2, vs. Furman (08/31/24) LONGEST RUSH: 46, vs. Furman (08/31/24) RECEPTIONS: 1, 4x, MR: vs. Kentucky (09/28/24) RECEIVING YARDS: 6, vs. Kentucky (09/28/24)





2024: vs. Oklahoma (10/26/24): Started at left guard, played 68 total snaps ... at #10 LSU (10/12/24): Started at left guard, played 87 total snaps ... at South Carolina (10/05/24): Started at left guard, played 80 total snaps ... vs. Kentucky (09/28/24): Started at left guard, played 62 total snaps ... vs. Georgia Southern (09/21/24): Started at left guard, played 67 offensive snaps ... at Wake Forest (09/14/24): Started at left guard, played 87 total snaps ... vs. Middle Tennessee (09/07/24): Started at left guard, played 71 total snaps ... vs. Furman (08/31/249): Started at left guard, played 47 offensive snaps ... Transfer who arrived on campus in January and participated in spring drills ... WASHINGTON: Played in 40 total games across five seasons with the Huskies, including playing and starting in all 15 games during Washington's 2023 run to the CFP title game ... Started at left guard in 14 of 15 games in 2023 (started at right guard at Michigan State) ... UW coaches offensive power player of the week after win over Utah ... HIGH SCHOOL: Seattle Times all-state team (all levels) as a senior ... Associated Press 3A all-state first-team offensive lineman for 2018 ... USA Today All-Washington first team ... Tacoma News-Tribune's all-state team and was named to Metro League Mountain Division first team ... One of seven seniors from the Pacific Northwest named a "Northwest Nugget" by the News-Tribune ... As a senior, helped the Vikings to a 6-4-1 overall record and the quarterfinals of the state's 3A playoffs ... As a junior in 2017, helped lead Beach to a 10-3 record and the 3A state championship game, marking Beach's first-ever appearance in the title game ... Named to the Associated Press 3A all-state team, and the Seattle Times all-state team (all levels) in 2017 ... Also first-team All-Metro League Mountain Division in 2017 ... Vikings went 8-3 in his sophomore season, 2016, earning a berth in the 3A state playoffs ... Also a member of the varsity as a sophomore in 2015 ... Selected to play in the Polynesian Bowl following his senior year ... PrepStar All-American ... Listed by 247Sports as the No. 31 offensive tackle in the country and the No. 5 recruit in the state of Washington ... ranked by Rivals.com as the No. 24 offensive tackle in the nation and the No. 2 recruit in Washington ... the nation's No. 48 offensive tackle and the No. 3 player in the state, according to ESPN.

		KALEPO'S CAREER STATISTICS
-OFFENSE-	-	
YEAR	G-S	
2020 (Wash.)	2-0	
2021 (Wash.)	11-0	
2022 (Wash.)	12-3	
2023 (Wash.)	15-15	
2024 (OM)	8-8	
Total	60-26	
Total at OM	8-8	
Total at Wash.	52-18	



2024: vs. Oklahoma (10/26/24): Started at WR, caught four passes for 59 yards ... at #10 LSU (10/12/24): Started at WR, set career-highs in receptions (9) and yards (132) ... at South Carolina (10/05/24): Caught two passes for 22 yards ... vs. Kentucky (09/28/24): Started at WR, caught two passes for 19 yards ... vs. Georgia Southern (09/21/24): Started and caught one pass for 31 yards ... at Wake Forest (09/14/24): Started at WR, recorded career-high five catches for 83 yards, also rushed twice for 18 yards ... vs. Middle Tennessee (09/07/24): Started at WR, caught four passes for 64 yards ... vs. Furman (08/31/24): Started at WR, caught career-high four passes for 78 yards and one TD ... 2023: Played in 10 games, made one start to close the season against Penn State in the Peach Bowl ... Hauled in five catches for 114 yards and two touchdowns in 136 total offensive snaps ... First two collegiate receptions went for touchdowns . Member of the 2022-23 signing class ... Enrolled early and participated in spring drills ... HIGH SCHOOL: Rated a four-star prospect by Rivals ... Ranked as the No. 36 wide receiver in the nation, as well as the No. 26 recruit from the state of Georgia according to Rivals ... Capped off his 2022 senior campaign by bringing in 1,101 receiving yards on a career-high 74 catches, including scoring a personal-best 13 receiving touchdowns on the year ... This comes following a junior season in which he tallied 1,014 receiving yards and 11 touchdowns on just 54 total receptions ... Finished as the Georgia Division 7A leader in receiving yards and receiving touchdowns for his efforts ... Earned first team All-Region recognition at the conclusion of his senior year ... Touchdown Club of Atlanta 2022 All-Star Team selection ... Finalist for the Touchdown Club of Atlanta's 2022 Mr. Georgia Award ... GPB Sports All-Stars Team selection for 2022 ... Georgia High School Football Daily first team all-state selection for the 2021 season ... Chose Ole Miss over offers from Oklahoma, Auburn, Georgia, USC, Texas and Oregon among others ... Coached by Caleb Carmean ... PERSONAL: Full name is Cayden Xavier Lee ... Born Nov. 17, 2004 ... Son of Ethleen Howell ... Athletic Director's Honor Roll in spring 2023 and fall 2023 ... General business major.

	LEE'S CAREER STATISTICS								
-RECEIV									
Year	G-S	Rec	Yds	TD	Lg	Avg.			
2023	10-1	5	114	2	51	22.8			
2024	8-7	31	488	1	35	15.7			
Total	18-8	36	602	3	51	16.7			
—RUSHI	NG—								
Year		Att	Yds	TD	Lg	Avg.			
2023		0	0	0	õ	0.0			
2024		2	18	0	13	9.0			
Total		2	18	0	13	9.0			

LEE'S CAREER HIGHS

RECEPTIONS: 9, at LSU (10/12/24) RECEIVING YARDS: 132, at LSU (10/12/24) RECEIVING TOUCHDOWNS: 1, 3x, MR: vs. Furman (08/31/24) LONG RECEPTION: 51, vs. ULM (11/18/23) RUSHING ATTEMPTS: 2, at Wake Forest (09/14/24) RUSHING YARDS: 18, at Wake Forest (09/14/24) LONG RUSH: 13, at Wake Forest (09/14/24)



2024: vs. Oklahoma (10/26/24): Punted four times for 212 yards (53.0 avg) with 64-yarder pinned inside the 20 at the two-yard line  $\ldots$  at #10 LSU (10/12/24): Averaged 46.0 yards on three punts with a long of 55 and two pinned inside the 20 ... at South Carolina (10/05/24): Punted four times on an average of 49.5 yards, pinned one inside the 20 and had a season-long of 53 ... vs. Kentucky (09/28/24): Punted five times for 229 yards (45.8 avg) with a long of 50 and four inside the 20 ... vs. Georgia Southern (09/21/24): Punted once for 39 yards ... at Wake Forest (09/14/24): Punted once, a 51-yarder inside the 20 ... vs. Furman (08/31/24): Punted twice for an average of 32.0 yards ... 2023: Appeared in all 13 games for the Rebels and handled all punting duties ... Averaged 42.5 yards per attempt on 48 total punts ... Dropped 15 punts inside the 20 and recorded five attempts of 50 yards or more ... Also assisted on one tackle and had one rush for 24 yards ... 2022: Appeared in 12 games for Ole Miss ... Averaged 42.1 yards per attempt on 41 total punts ... Dropped 10 punts inside the 20-yard line and recorded seven punts of 50 yards or more ... Member of the 2021-22 signing class ... Enrolled early and participated in spring drills ... HIGH SCHOOL: Graduated from St. Joseph's Nudgee College in Brisbane, Australia in 2018 ... A selection to the Australian rules football state team in 2017 and 2016 ... Member of the Brisbane Lions Academy in 2018 ... Also played volleyball and basketball ... Member of St. Joseph's Nudgee College's 1st VI volleyball team in 2018 ... Member of St. Joseph's Nudgee College's 1st V basketball team in 2018 ... PERSONAL: Full name is Fraser James Masin ... Born Sept. 11, 2001 ... Son of Victor and Lisa Masin ... SEC Fall Academic Honor Roll in 2022 and 2023 ... Chancellor's Honor Roll in spring 2022 and spring 2024 ... Dean's Honor Roll in spring 2021 and fall 2023 ... Athletic Director's Honor Roll in fall 2022 and spring 2023 ... Graduated with a bachelor's in multi-disciplinary studies in December 2023 ... Pursuing master's in sport and recreation administration.

	MASIN'S CAREER STATISTICS								
-PUNTI	PUNTING								
Year	G-S	Att	Yds	Avg	Long	Inside 20			
2022	12-0	41	1,727	42.1	65	10			
2023	13-0	48	2,038	42.5	54	15			
2024	7-0	20	931	46.6	64	9			
Total	32-0	109	4,696	43.1	65	34			

**MASIN'S CAREER HIGHS** 

PUNTS: 8, at Mississippi State (11/23/23) PUNTING YARDS: 345, at Mississippi State (11/23/23) LONGEST PUNT: 65, at LSU (10/22/22) PUNTS INSIDE THE 20: 6, at Mississippi State (11/23/23)



2024: vs. Oklahoma (10/26/24): Started at center, played all 63 offensive snaps ... at #10 LSU (10/12/24): Started at center, played all 87 offensive snaps ... at South Carolina (10/05/24): Started at center, played 68 total snaps ... vs. Kentucky (09/28/24): Started at center, played 62 total snaps ... vs. Georgia Southern (09/21/24): Started at center, played 75 total snaps ... at Wake Forest (09/14/24): Started at center, played 87 snaps ... vs. Middle Tennessee (09/27/24): Started at center, played 71 total snaps ... vs. Furman (08/31/24): Started at center, played 71 total snaps ... 2023: Appeared in all 13 games and made two starts on the offensive line ... Played 444 total snaps across offense and special teams ... 2022: Appeared in all 13 games, primarily on special teams ... 2021: Appeared in all 13 games, primarily on special teams with the field goal unit ... 2020: Appeared in eight games on the offensive line with two starts at left guard ... 2019: Saw action in one contest and was redshirted ... Member of the 2019 signing class ... HIGH SCHOOL: Unanimous 3-star prospect according to 247Sports, Rivals and ESPN  $\ldots$  High school teammate of fellow OL signee Carter Colquitt ... Led Buford HS to 10-3 record, Class 5A Quarterfinals in Georgia State Playoffs ... Four-year letterwinner in football and baseball ... Named All-State for football as junior and senior ... State runner-up in football (2017), four-time regional champs ... Team captain in football ... All-State, All-Region, State Runner-Up in baseball ... Coached by Jess Simpson and John Ford ... PERSONAL: Full name is Reece Jared McIntyre ... Born March 5, 2001 ... Son of Chad and Deanne McIntyre ... 2019-20 SEC First-Year Academic Honor Roll ... SEC Fall Academic Honor Roll in 2020 ... Athletic Director's Honor Roll in spring 2020 ... Graduated in May 2024 with a bachelor's in multi-disciplinary studies.

		MCINTYRE'S CAREER STATISTICS
-OFFI	ENSE—	
YEAR	G-S	
2019	1-0	
2020	8-2	
2021	13-0	
2022	13-0	
2023	13-2	
2024	8-8	
Total	56-12	





**2024:** vs. Oklahoma (10/26/24): Recorded three total tackles (two solo) in 43 snaps played ... at #10 LSU (10/12/24): Made one solo tackle in 11 total snaps played ... vs. Georgia Southern (09/21/24): Started at nickel, assisted on one tackle in 17 snaps played ... at Wake Forest (09/14/24): Recorded six tackles (two solo) with a half-sack and a fumble recovery in 61 total snaps ... vs. Middle Tennessee (09/27/24): Notched four tackles (two solo), added one PBU in 44 snaps played ... vs. Furman (08/31/24): Notched four tackles (two solo) with 1.5 TFL in 41 snaps ... Transfer who arrived on campus in January and participated in spring drills ... INDIANA: Appeared in 24 games with 10 starts at safety in two seasons with the Hoosiers ... Career-high 83 tackles, three interceptions and three forced fumbles in 2023, playing in all 12 games and making 10 starts ... Had a pick-six in 2023 against Akron ... Played all 12 games in added time at safety in 2021 ... Totaled 48 catches for 713 yards and five touchdowns ... 18 total tackles, 2.0 TFL, one forced fumble recovery and one PBU as a safety in 2021. **PERSONAL:** Full name is Louis Lee Moore ... Born Jan. 29, 2001 ... Son of Joe and Lavonda Moore ... Multi-disciplinary studies major.

		MOOR	RE'S CAREER	STATISTICS		
—DEFENSE—	-					
Year	G-S	UT	AT	TT	TFL-YDS	Sacks-Yds
2022 (IU)	12-0	6	3	9	1.0-10	1.0-10
2023 (IU)	12-10	58	24	82	1.0-5	0.0-0
2024 (OM)	6-1	9	10	19	2.0-5	0.5-5
Total	30-11	73	37	110	4.0-20	1.5-15
Total at OM	6-1	9	10	19	2.0-5	0.5-5
Total at IU	24-10	64	27	91	2.0-15	1.0-10
Year	FF	FR	PBU	QBH	INT	BLK
2022 (IU)	1	0	0	0	0	0
2023 (IU)	3	0	1	0	3	0
2024 (OM)	0	1	1	0	0	0
Total	4	1	2	0	3	0
Total at OM	0	1	1	0	0	0
Total at IU	4	0	1	0	3	0

## MOORE'S OVERALL CAREER HIGHS

TACKLES: 12, vs. Michigan State (11/18/23) - at Indiana TFL: 1.5, vs. Furman (08/31/24) - at Ole Miss SACKS: 1.0, at Nebraska (10/01/22) - at Indiana FUMBLE RECOVERIES: 1, at Wake Forest (09/14/24) - at Ole Miss INTERCEPTIONS: 2, vs. Akron (09/23/23) - at Indiana PASS BREAKUPS: 1, 2x, MR: vs. Middle Tennessee (09/07/24) - at Ole Miss

### MOORE'S OLE MISS CAREER HIGHS

TACKLES: 6, at Wake Forest (09/14/24) SOLO TACKLES: 2, 4x, MR: vs. Oklahoma (10/26/24) TFL: 1.5, vs. Furman (08/31/24) SACKS: 0.5, at Wake Forest (09/14/24) FUMBLE RECOVERIES: 1, at Wake Forest (09/14/24) PASS BREAKUPS: 1, vs. Middle Tennessee (09/07/24)



2024: vs. Oklahoma (10/26/24): Started at DT, had one solo tackle and one QB hurry in 36 total snaps ... at #10 LSU (10/12/24): Started at DT, assisted on two tackles and added a pass breakup in 72 total snaps ... at South Carolina (10/05/24): Started at DT, had five tackles (four solo), a team-leading 3.0 TFL, a career-high 2.0 sacks and recovered a fumble for the first time as a Rebel ... vs. Kentucky (09/28/24): Started at DT, made seven tackles (four solo) and one TFL ... vs. Georgia Southern (09/21/24): Started at DT, picked up four tackles (one solo), a half sack and QB hurry ... at Wake Forest (09/14/24): Started at DT, recorded four tackles (two solo), including a half-TFL and QB hurry ... vs. Middle Tennessee (09/07/24): Started at DT, picked up two tackles in 42 snaps ... vs. Furman (08/31/24): Started at DT, recorded two tackles (one solo), with one TFL and one pass breakup in 22 snaps ... PFF's top-rated pass rusher (86.9) and run defender (85.4) vs. Furman ... Walter Camp Award preseason watch list ... Bronko Nagurski Trophy preseason watch list ... Lombardi Award preseason watch list ... Outland Trophy preseason watch list ... Preseason All-America second-team (Sporting News) ... Preseason All-America third-team (Athlon) ... Preseason All-America Honorable Mention (CFN) ... Preseason All-SEC first-team (Coaches, Media, CFN) ... Reese's Senior Bowl Watch List ... Transfer who arrived on campus in January and participated in spring drills ... A unanimous top three transfer according to all recruiting services ... Rated as the No. 1 defensive lineman and No. 2 overall transfer in the portal this offseason by both On3 and Rivals ... TEXAS A&M: Appeared in 22 total games and started 14 across two seasons with the Aggies ... In his A&M career, tallied 66 total tackles (37 solo), 11.0 TFL, 5.0 sacks, one forced fumble, one fumble recovery and one pass breakup ... 37 total tackles with 8.5 TFL and 4.0 sacks in 2023 ... HIGH SCHOOL: Rated as a 5-star prospect by all three major outlets ... Was a 2022 Under Armour All-American ... As a senior, compiled 93 tackles, 33.0 tackles for loss, 27 guarterback hurries, 17.0 sacks, six forced fumbles, three pass breakups and two fumble recoveries ... Led Powell to a 13-2 record and a Class 5A state championship ... In 2019, played at Olive Branch High, helping lead team to a 9-4 record and the second round of the Mississippi 6A playoffs.

		NOLE	N'S CAREER	STATISTICS		
—DEFENSE—						
Year	G-S	UT	AT	TT	TFL-YDS	Sacks-Yds
2022 (TAMU)	10-4	17	12	29	2.5-6	1.0-5
2023 (TAMU)	12-10	20	17	37	8.5-21	4.0-15
2024 (OM)	8-8	13	14	27	6.0-17	2.5-12
Total	30-22	50	43	93	17.0-44	7.5-32
Total at OM	8-8	13	14	27	6.0-17	2.5-12
Total at TAMU	22-14	37	29	66	11.0-27	5.0-20
Year	FF	FR	PBU	QBH	INT	BLK
2022 (TAMU)	1	1	0	1	0	0
2023 (TAMU)	0	0	1	0	0	0
2024 (OM)	0	1	2	3	0	0
Total	1	2	3	4	0	0
Total at OM	0	1	2	3	0	0
Total at TAMU	1	1	1	1	0	0

#### NOLEN'S OVERALL CAREER HIGHS

TACKLES: 7, 2x, MR: vs. Kentucky (09/28/24) - at Ole Miss SACKS: 2.0, at South Carolina (10/05/24) - at Ole Miss TFL: 3.5, vs. Arkansas (09/30/23) - at Texas A&M PASS BREAKUPS: 1, 3x, MR: at LSU (10/12/24) - at Ole Miss

#### NOLEN'S OLE MISS CAREER HIGHS

TACKLES: 7, vs. Kentucky (09/28/24) SOLO TACKLES: 4, 2x, MR: at South Carolina (10/05/24) TFL: 3.0, at South Carolina (10/05/24) PASS BREAKUPS: 1, 2x, MR: vs. LSU (10/12/24)



2024: vs. Oklahoma (10/26/24): Started at RB, rushed 15 times for 44 yards and one TD, caught two passes for three yards ... at #10 LSU (10/12/24): Started at RB, rushed 14 times for 42 yards, caught two passes for two yards ... at South Carolina (10/05/24): Started at RB, recorded 81 yards on 21 carries and a TD ... vs. Kentucky (09/28/24): Started at RB, rushed for 62 yards and a TD on 13 carries, added three catches for 18 yards ... vs. Georgia Southern (09/21/24): Started at RB, recorded 89 yards on the ground and one TD ... at Wake Forest (09/14/24): Started at RB, rushed for 133 yards and two TDs, caught four catches for 21 yards ... vs. Middle Tennessee (09/07/24): Started at RB, rushed for career highs in yards (165) and touchdowns (four) in 14 carries ... Tied for the second most single game rushing TD at Ole Miss ... vs. Furman (08/31/24): Started at RB, rushed eight times for 40 yards, caught one pass for 12 yards ... Transfer who arrived back in Oxford for second stint as a Rebel prior to the start of fall camp ... MIAMI (FLA.): Appeared in 21 games and started 10 in two seasons with the Hurricanes across the 2022 and 2023 seasons ... Led Miami in rushing both seasons ... Tallied 1,241 yards and 10 touchdowns rushing on 230 carries during Miami career ... Added 28 receptions for 152 yards and two touchdowns ... 2022 All-ACC third-team ... 2021: Played in all 13 games and made three starts ... One of four Rebels with 100 rushing attempts and 500 rushing yards ... Carried 105 times for 553 yards and three touchdowns on the season ... Also caught 21 passes for 173 yards and returned one kickoff 23 yards ... 2020: Played in all 10 games as a true freshman with one start at running back for the Rebels ... Recorded 56 carries for 263 yards and two touchdowns ... Also hauled in seven receptions for 59 yards ... Member of the 2019-20 signing class ... HIGH SCHOOL: Rated a four-star prospect by 247Sports Composite and Rivals ... Three-star by ESPN ... Member of the Rivals 150, ranked No. 149 ... Touted as the No. 10 running back in the class of 2020 by Rivals ... A top-25 player in the state of Florida by 247Sports and Rivals ... Led Columbus to an 11-4 record and Class 8A State title during senior year ... Rushed for 2,319 yards and 28 TD as a senior ... 4,653 rushing yards over high school career, 9.3 yards per carry and 129.3 yards per game to become Columbus' career rushing leader ... Nat Moore Trophy senior year as top football player in South Florida ... First team all-state selection both junior and senior year ... Finalist for Florida's Mr. Football following senior season ... PERSONAL: Full name is Henry Parrish, Jr. ... Born March 1, 2001 ... Son of Henry Sr. and Tequila Holmes-Parrish ... Athletic Director's Honor Roll in spring 2021 ... Multi-disciplinary studies major.

## PARRISH JR.'S CAREER STATISTICS

-RUSHING-						
Year	G-S	Att	Yds	TD	Lg	Avg.
2020 (OM)	10-1	56	263	2	27	4.7
2021 (OM)	13-3	105	553	3	33	5.3
2022 (Miami)	10-5	130	616	4	24	4.7
2023 (Miami)	11-5	100	625	6	38	6.3
2024 (OM)	8-8	120	656	10	42	5.5
Total	52-22	511	2,713	25	42	5.3
Total at OM	31-12	281	1,472	15	42	5.2
Total at Miami	21-10	230	1,241	10	38	5.4
-RECEIVING-						
Year	Rec		Yds	TD	Lg	Avg.
2020 (OM)	7		59	0	24	8.4
2021 (OM)	21		173	0	34	8.2
2022 (Miami)	17		120	2	15	7.1
2023 (Miami)	11		32	0	12	2.9
2024 (OM)	13		72	0	16	5.5
Total	69		456	2	34	6.6
Total at OM	41		304	0	34	7.4
Total at Miami	28		152	2	15	5.4

#### PARRISH JR.'S OVERALL CAREER HIGHS

RUSHING ATTEMPTS: 24, at Virginia (10/29/22) - at Miami RUSHING YARDS: 165, vs. Middle Tennessee (09/07/24) - at Ole Miss RUSHING TOUCHDOWNS: 4, vs. Middle Tennessee (09/07/24) - at Ole Miss LONGEST RUSH: 42, vs. Middle Tennessee (09/07/24) - at Ole Miss RECEPTIONS: 7, vs. North Carolina (10/08/22) - at Miami RECEIVING YARDS: 54, vs. North Carolina (10/08/22) - at Miami RECEIVING TOUCHDOWNS: 1, 2x, MR: vs. North Carolina (10/08/22) - at Miami LONGEST RECEPTION: 34, vs. LSU (10/23/21) - at Ole Miss

### PARRISH JR.'S OLE MISS CAREER HIGHS

RUSHING ATTEMPTS: 22, at Wake Forest (09/14/24) RUSHING YARDS: 165, vs. Middle Tennessee (09/07/24) RUSHING TOUCHDOWNS: 4, vs. Middle Tennessee (09/07/24) LONGEST RUSH: 42, vs. Middle Tennessee (09/07/24) RECEPTIONS: 5, at Tennessee (10/16/21) RECEIVING YARDS: 39, vs. Tulane (9/18/21) LONG RECEPTION: 34, vs. LSU (10/23/21)



2024: vs. Oklahoma (10/26/24): Started at LB, notched 11 tackles (six solo) with 1.0 TFL and one fumble recovery ... at #10 LSU (10/12/24): Started at LB, led team with seven tackles (five solo) and one pass breakup ... at South Carolina (10/05/24): Started at MLB, had four tackles (three solo) and a team-leading three QBH ... vs. Kentucky (09/28/24): Started at MLB, recorded eight tackles (two solo), three TFL and a half sack ... vs. Georgia Southern (09/21/24): Started at MLB, led the team with 10 tackles (seven solos), had 1.5 sacks and a QB hurry ... Graded out has Ole Miss' highest-rated defender (82.4) per PFF ... at Wake Forest (09/14/24): Started at MLB, registered five tackles (four solos), one PBU and two QB hurries ... vs. Middle Tennessee (09/07/24): Started at MLB, tied a team-leading six tackles (two solo) with 1.5 TFL ... Was the top-rated rush defender vs. MTSU (90.9) ... vs. Furman (08/31/24): Led team with eight tackles (five solo), as well as 2.5 TFL, a half-sack, one pass breakup and one QB hurry in 40 total snaps ... PFF's top-rated tackler vs. Furman (82.8) ... Reese's Senior Bowl Watch List ... Transfer who arrived on campus in January and participated in spring drills ... ARKANSAS: Appeared in 28 games and made 11 starts as a key defensive contributor in three seasons with the Razorbacks ... Notched 137 total tackles (68 solo), 15.0 TFL, 6.0 sacks, one forced fumble and one pass breakup in his Arkansas career ... 2023 Butkus Award preseason watch list ... Recorded 11 total pressures and missed just six tackles in 514 snaps during the 2023 season, according to Pro Football Focus ... Burst onto the scene in 2022, as a redshirt freshman, by recording 62 total tackles, with eight tackles for loss ... 2022 Freshman All-American second-team by both the College Football Network and The Athletic  $\dots$  2022 Freshman All-SEC ... HIGH SCHOOL: Consensus three-star prospect by 247Sports, Rivals and ESPN ... Rated the No. 22 inside linebacker in his class ... Ranked the No. 61 player in Georgia by Rivals ... Played linebacker and running back for head coach Brad Barber at Crisp County High School ... As a senior, made 91 total tackles in 11 games and added 20.0 tackles for loss and 2.5 sacks ... Also forced one fumble and blocked one punt ... Offensively, rushed eight times for 67 yards (8.4 ypc) and a touchdown and made four grabs for 57 yards (14.3 ypc) and a touchdown ... As a junior, made 157 tackles with 10.0 tackles for loss and 4.5 sacks, leading Crisp County to an 11-4 record ... He also rushed 13 times for 113 yards (8.7 ypc) and three touchdowns and also made 10 catches for 112 yards (11.2 ypc) and two touchdowns ... As a sophomore, recorded 92 tackles, 12.0 tackles for loss and 6.5 sacks, while reaching the state championship game ... PERSONAL: Full name is Christopher Paul Jr. ... Nickname is Pooh ... Born Nov. 4, 2002 ... Son of Christopher Sr. & Velieka Paul ... Sociology major.

PAUL JR.'S CAREER STATISTICS						
—DEFENSE—	-					
Year	G-S	UT	AT	TT	TFL-YDS	Sacks-Yds
2021 (Ark.)	4-0	0	1	1	0.5-1	0.0-0
2022 (Ark.)	13-2	38	24	62	8.0-38	4.0-31
2023 (Ark.)	11-9	30	44	74	6.5-18	2.0-8
2024 (OM)	8-7	34	25	59	8.0-31	2.5-16
Total	36-18	102	94	196	23.0-88	8.5-55
Total at OM	8-7	34	25	59	8.0-31	2.5-16
Total at Ark.	28-11	68	69	137	15.0-57	6.0-39
Year	FF	FR	PBU	QBH	INT	BLK
	<b>гг</b> 0	0	<b>го</b> 0	<b>чоп</b> ()	0	0
2021 (Ark.)	1	1	0	3	0	0
2022 (Ark.)	0	0	1	3 1	0	
2023 (Ark.)	0	1	1	7	Ŭ	0
2024 (OM)	0		3	,	0	0
Total	1	1	4	11	0	0
Total at OM	0	1	3	7	0	0
Total at Ark.	1	0	1	4	0	0

#### PAUL JR.'S OVERALL CAREER HIGHS

TACKLES: 12, 2x, MR: vs. Mississippi State (10/21/23) - at Arkansas SACKS: 2.0, vs. LSU (11/12/22) - at Arkansas TFL: 2.5, vs. Furman (08/31/24) - at Ole Miss FUMBLE RECOVERIES: 1, vs. Oklahoma (10/26/24) - at Ole Miss PASS BREAKUPS: 1, 4x, MR: at LSU (10/12/24) - at Ole Miss

### PAUL JR.'S OLE MISS CAREER HIGHS

TACKLES: 11, vs. Oklahoma (10/26/24) SOLO TACKLES: 7, vs. Georgia Southern (09/21/24) SACKS: 1.5, vs. Georgia Southern (09/21/24) TFL: 2.5, vs. Furman (08/31/24) FUMBLE RECOVERIES: 1, vs. Oklahoma (10/26/24) PASS BREAKUPS: 1, 3x, MR: at LSU (10/12/24) QB HURRIES: 3, at South Carolina (10/05/24)







2024: vs. Oklahoma (10/26/24): Started at DT, notched career-high six tackles (four solo) with additional highs of 3.0 TFL for 23 yards and 2.0 sacks for 15 yards, also rushed once for a one-yard TD ... at #10 LSU (10/12/24): Recorded four tackle (two solo) with one TFL and one QB hurry, rushed once for five yards ... at South Carolina (10/05/24): Made two solo tackles, one for a three-yard loss, and rushed for two touchdowns in 40 snaps ... vs. Kentucky (09/28/24): Started at DT, made four tackles (one solo) and 0.5 TFL ... vs. Georgia Southern (09/21/24): Started at DE, got three tackles (two solos), a TFL and recovered a fumble, along with a rushing TD ... at Wake Forest (09/14/24): Started at DT, recorded three tackles, a half-sack and TFL with two QB hurries, along with two rushes for four yards ... vs. Middle Tennessee (09/07/24): Started at DT, picked up one solo TFL and one QB hurry in 45 snaps ... vs. Furman (08/31/24): Started at DT, recorded four tackles (three solo) and 2.0 TFL, along with two carries for 12 yards and one rushing TD on offense ... Chucky Mullins Courage Award winner ... Will wear #38 at home and will remain in his #89 for road games ... Wuerffel Trophy and AFCA Good Works nominee ... Reese's Senior Bowl Watch List ... 2023: SEC Community Service Team ... Played all 13 games, started 12 on the defensive line ... Ole Miss' top tackler per PFF (85.1), played 619 total snaps ... Career-highs in tackles (42), TFL (8.0), sacks (3.5) and pass breakups (4), also added two QB hurries and four carries for 13 yards ... Reese's Senior Bowl Watch List ... Wuerffel Trophy Preseason Watch List ... Allstate AFCA Good Works Team nominee ... Expected to see significant playing time on the defensive line ... 2022: Appeared in 12 games as a reserve defensive lineman ... 26 tackles, 5.0 TFL, 3.0 sacks ... Transfer who arrived on campus in January and participated in spring drills ... AUBURN: Played in 24 games with two starts over two seasons at Auburn ... Converted to defensive line from tight end during spring practice in 2021, finished season with 16 tackles ... Preseason All-SEC fourth-team (Phil Steele) ... Seven catches for 57 yards, 14 rushing yards as a true freshman in 2020 ... HIGH SCHOOL: Led Oxford to Class 6A state title as a senior ... Alabama-Mississippi All-Star Game ... Clarion Ledger Dandy Dozen ... Top 10 nationally at his position by 247, Rivals, ESPN ... Coached by Chris Cutcliffe ... PERSONAL: Full name is Jeremiah J'veon Pegues ... Son of Jerry and Allison Pegues ... Born Nov. 25, 2001 ... Athletic Director's Honor Roll in spring 2023 ... Graduated with a bachelor's in summer 2024 in multi-disciplinary studies.

I	PEGUES	CAREER	STATISTICS	

		FEQU	ES CAREER	STATISTICS		
Year 2020 (AU) 2021 (AU) 2022 (OM) 2023 (OM) 2024 (OM) Total Total at OM Total at AU	G-S 11-1 13-1 12-0 13-12 8-6 57-20 33-18 24-2	UT 0 11 15 18 15 59 48 11	AT 0 5 11 24 12 52 47 5	TT 0 16 26 42 27 111 95 16	TFL-YDS 0.0-0 2.0-2 5.0-24 8.0-38 10.5-43 25.5-107 23.5-105 2.0-2	Sacks-Yds 0.0-0 3.0-19 3.5-23 2.5-19 9.0-61 9.0-61 0.0-0
Year 2020 (AU) 2021 (AU) 2022 (OM) 2023 (OM) 2024 (OM) Total Total at OM Total at AU	FF 0 0 0 0 0 0 0 0 0 0	FR 0 0 1 1 1 1 0	PBU 0 2 4 0 6 6 0	QBH 0 2 2 4 8 8 0	INT 0 0 0 0 0 0 0 0 0 0	BLK 0 0 0 0 0 0 0 0 0
-RUSHING-						
Year 2020 (AU) 2021 (AU) 2022 (OM) 2023 (OM) 2024 (OM) 2024 (OM) Total Total at OM Total at AU	Att 5 0 1 4 9 19 14 5	Yds 14 0 4 13 25 56 42 14	TD 0 0 5 5 5 5 0	Lg 11 0 4 8 10 11 10 11	Avg. 2.8 0.0 4.0 3.3 2.8 2.9 3.0 2.8	
	Rec 7 0 1 0 <b>8</b> 7 1	Yds 57 0 1 0 <b>58</b> 57 1	TD 0 1 0 1 0 1	Lg 16 0 1 0 16 16 1	Avg. 8.1 0.0 1.0 0.0 7.3 8.1 1.0	

#### PEGUES' OVERALL CAREER HIGHS

TACKLES: 6, 3x, MR: vs. Oklahoma (10/26/24) - at Ole Miss SOLO TACKLES: 4, 2x, MR: at Oklahoma (10/26/24) - at Ole Miss TFLs: 3.0, vs. Oklahoma (10/26/24) - at Ole Miss SACKS: 2.0, vs. Oklahoma (10/26/24) - at Ole Miss QB HURRIES: 2, at Wake Forest (09/14/24) - at Ole Miss PASS BREAKUPS: 2, vs. Penn State (12/30/23) - at Ole Miss RUSHING ATTEMPTS: 2, 5x, MR: at South Carolina (10/05/24) - at Ole Miss RUSHING YARDS: 12, 2x, MR: vs. Furman (08/31/24) - at Ole Miss RUSHING TOUCHDOWNS: 2, at South Carolina (10/05/24) - at Ole Miss RUSHING TOUCHDOWNS: 2, at South Carolina (10/05/24) - at Ole Miss LONG RUSH: 11, vs. Arkansas (10/10/20) - at Auburn RECEIVING YARDS: 29, vs. LSU (10/31/20) - at Auburn RECEIVING TOUCHDOWNS: 1, vs. Mississippi State (11/24/22) - at Ole Miss LONG RECEPTION: 16, vs. LSU (10/31/20) - at Auburn

#### PEGUES' OLE MISS CAREER HIGHS

TACKLES: 6, 3x, MR: vs. Oklahoma (10/26/24) SOLO TACKLES: 4, 2x, MR: vs. Oklahoma (10/26/24) TFLs: 3.0, vs. Oklahoma (10/26/24) SACKS: 2.0, vs. Oklahoma (10/26/24) QB HURRIES: 2, at Wake Forest (09/14/24) PASS BREAKUPS: 2, vs. Penn State (12/30/23) RUSHING ATTEMPTS: 2, 3x, MR: at South Carolina (10/05/24) RUSHING TOUCHDOWNS: 2, at South Carolina (10/05/24) LONG RUSH: 10, vs. Furman (08/31/24) RECEPTIONS: 1, vs. Mississippi State (11/24/22) RECEIVING TOUCHDOWNS: 1, vs. Mississippi State (11/24/22) RECEIVING TOUCHDOWNS: 1, vs. Mississippi State (11/24/22) LONG RECEPTION: 1, vs. Mississippi State (11/24/22)



2024: vs. Oklahoma (10/26/24): Started at DE, led team with 11 tackles and a career-high 5.0 TFL for 15 yards and 4.0 sacks for 14 yards, the most sacks by a Rebel since 1993 ... Named Walter Camp National Defensive Player of the Week and SEC Co-Defensive Player of the Week ... at #10 LSU (10/12/24): Started at DE, notched five tackles (three solo), assisted on a TFL and recorded three QB hurries ... at South Carolina (10/05/24): Started at DE, made career-high 12 tackles (six solo), with 2.0 TFL and a sack ... vs. Kentucky (09/28/24): Had six tackles (five solo) and two sacks ... vs. Georgia Southern (09/21/24): Earned two tackles, a solo TFL and a QB hurry ... at Wake Forest (09/14/24): Registered one sack on two solo tackles and an interception ... vs. Middle Tennessee (09/07/24): Appeared in 39 total plays, recording three tackles and a half-sack ... vs. Furman (08/31/24): Tallied one QB hurry in 31 total snaps ... 2023: Freshman All-American (College Football Network) ... Freshman All-SEC (Coaches) ... Appeared in all 13 games and started two in his first season with the Rebels, playing 429 total snaps across defense and special teams ... Among the best freshmen defenders nationally in sacks ... Led all Ole Miss freshman with 38 total tackles (18 solo), 5.5 TFL, 3.5 sacks, one pass breakup and one QB hurry ... Tied for third on the Rebel defense at 3.5 sacks ... On3 Midseason Freshman All-American ... Shaun Alexander Freshman of the Year Award Preseason Watch List ... Member of the 2022-23 signing class ... HIGH SCHOOL: A unanimous four-star prospect by all major recruiting outlets ... Unanimous Top 100 prospect by all outlets ... Rated the No. 1 player in Mississippi by On3, 247Sports and ESPN ... Rated the No. 2 linebacker in the nation and No. 35 overall prospect by 247Sports ... Under Armour All-American ... Clarion Ledger Dandy Dozen ... 2002 MHSAA 3A Mr. Football ... Named MVP of Mississippi-Alabama All-Star game after logging 10 tackles and three TFLs ... Played running back and linebacker, led Raleigh to its first state title in 2022 ... Ran 32 times for 331 yards and four touchdowns in state title game, adding six tackles and an interception defensively ... Totaled more than 5,000 all-purpose yards over high school career ... Ran for 2,078 yards and 32 TDs as a senior ... Amassed 267 tackles and 10 sacks over high school career ... Chose Ole Miss over offers from Alabama, Georgia, Texas, LSU, Florida, Oregon, Arkansas, Mississippi State and others ... Coached by Ryan Higdon ... PERSONAL: Full name is Suntarine Margo Perkins ... Born Nov. 17, 2003 ... Son of Lucinda Owens ... Freshman studies major.

PERKINS' CAREER STATISTICS								
-DEFEN								
Year	G-S	UT	AT	TT	TFL-YDS	Sacks-Yds		
2023	13-2	18	20	38	5.5-33	3.5-28		
2024	8-3	25	16	41	12.0-57	8.5-50		
Total	21-5	43	36	79	17.5-90	12.0-78		
Year	FF	FR	PBU	QBH	INT	BLK		
2023	0	0	1	1	0	0		
2024	0	0	0	5	1	0		
Total	0	0	1	6	1	0		

#### **PERKINS' CAREER HIGHS**

TACKLES: 12, at South Carolina (10/05/24) SOLO TACKLES: 8, vs. Oklahoma (10/26/24) SACKS: 4.0, vs. Oklahoma (10/26/24) TFLs: 5.0, vs. Oklahoma (10/26/24) PASS BREAKUPS: 1, vs. Mercer (9/2/23) QB HURRIES: 3, at LSU (10/12/24)



2024: at #10 LSU (10/12/24): Started at right tackle, played 94 snaps, including all 87 on offense ... at South Carolina (10/05/24): Started at RT, appeared in 77 total snaps ... vs. Kentucky (09/28/24): Started at RT, played all 58 offensive snaps ... vs. Georgia Southern (09/21/24): Started at RT, played 75 total snaps ... at Wake Forest (09/14/24): Started at RT, appeared in 87 total snaps ... vs. Middle Tennessee (09/07/24): Started at RT, appeared in 71 total plays ... vs. Furman (08/31/24): Started at RT, played 60 total snaps ... Reese's Senior Bowl Watch List... 2023: Played and started each of the first nine games at right tackle before a season-ending injury vs. Texas A&M ... Played 663 total snaps across offense and special teams ... Outland Trophy Preseason Watch List ... Preseason All-American fourth team (Phil Steele) ... Preseason All-SEC second team (Phil Steele) ... Preseason All-SEC third team (SEC Coaches) ... Preseason All-SEC fourth team (Athlon) ... Expected starter at right tackle ... 2022: Saw action in all 13 games with nine starts at right tackle ... Named third team Freshman All-America by CFN ... 2021: Did not see any action and redshirted ... Enrolled early and participated in spring drills ... Member of the 2020-21 signing class ... HIGH SCHOOL: Rated a four-star prospect by all major recruiting sites ... Touted as the No. 92 offensive tackle in the nation and the No. 42 player in Alabama by the 247Sports Composite ... Tabbed a Sports Illustrated All-American candidate ... Named a 2020 MaxPreps first team all-state selection ... 116 pancake blocks as a senior and 75 pancakes as a junior ... Didn't allow a sack or quarterback hurry in high school career ... Named a team captain in 2020 ... Coached by Wade Waldrop ... PERSONAL: Full name is Micah Glenn Pettus ... Born Dec. 14, 2002 ... Son of Glenn and TJ Pettus ... Athletic Director's Honor Roll in fall 2022 and spring 2023 ... Graduated in May 2024 with a bachelor's in multi-disciplinary studies ... Pursuing second bachelor's in general business.

### PETTUS' CAREER STATISTICS

YEAR	G-S			
2022	13-9			
2023	9-9			
2024	7-7			
Total	29-25			



**2024:** vs. Oklahoma (10/26/24): Served as holder on five special teams snaps ... at #10 LSU (10/12/24): Played seven special teams snaps as the holder ... at South Carolina (10/05/24): Played five snaps as special teams holder ... vs. Kentucky (09/28/24): Appeared in four special teams snaps ... vs. Georgia Southern (09/21/24): Played eight snaps as special teams holder ... at Wake Forest (09/14/24): Special teams holder for seven snaps ... vs. Middle Tennessee (09/07/24): Played nine snaps as special teams holder ... vs. Furman (08/31/24): Played 13 snaps as special teams holder ... **2023**: Played in all 13 games as Ole Miss' primary holder for field goals and PATs ... **2022**: Did not play in any games in 2020 and was redshirted ... Was a member of Nevada's 2019-20 signing class ... **HIGH SCHOOL**: Four-year letterwinner at Walton HS ... Earned all-state honors as a junior and senior ... Named all-county during sophomore, junior and senior seasons ... Also lettered in track and field ... **PERSONAL**: Full name is Charles Andrew Pollock ... Born June 21, 2002 ... Son of Andrew and Starr Pollock ... SEC Fall Academic Honor Roll in 2023 ... Athletic Director's Honor Roll in spring 2023 ... General business major.

	POLLOCK'S CAREER STATISTICS					
Year	G-S	Att	Yds	Avg	Long	Inside 20
2023	13-0	0	0	0.0	0	0
2024	8-0	0	0	0.0	0	0
Total	21-0	0	0	0.0	0	0





2024: vs. Oklahoma (10/26/24): Started at LT, played 68 total snaps, including all 63 offensive plays ... at #10 LSU (10/12/24): Started at LT, played 94 snaps, including all 87 offensive snaps ... at South Carolina (10/05/24): Started at LT, played all 75 offensive snaps ... vs. Kentucky (09/28/24): Started at LT, PFF's highest-graded offensive player (75.4) ... vs. Georgia Southern (09/21/24): Played 46 total snaps ... at Wake Forest (09/14/24): Played 44 snaps ... vs. Middle Tennessee (09/07/24): Appeared in 47 snaps ... vs. Furman (08/31/24): Played 57 snaps ... Transfer who arrived on campus in January and participated in spring drills ... NORTH CAROLINA: Played 18 total games in two seasons with the Tar Heels, including eight starts and 13 games played in 2023 as a sophomore ... Earned a pass-blocking grade of 74 from PFF during 2023 season ... Blocked for the ACC's top passing offense and the nation's fifth-leading rusher, Omarion Hampton ... Was an early enrollee ... HIGH SCHOOL: Three-star prospect tabbed as the nation's 261st-best player, the No. 23 offensive tackle and the No. 18 player in North Carolina according to ESPN ... A member of the ESPN300 ... Listed as the nation's No. 42 offensive tackle and the No. 25 player in North Carolina in the 247Sports Composite ... Ranked as the No. 32 player in the state according to Rivals ... An SI All-America candidate prior to his senior season ... Claimed All-East honors from HighSchoolOT.com as a junior ... Switched to offensive line prior to his junior season and secured the starting left tackle position ... Paved the way for 1,000-yard rusher that season ... Earned spot on the varsity squad late in his sophomore season as a defensive lineman ... PERSONAL: Full name is Diego Lanzell Pounds ... Born Dec. 12, 2002 ... Son of Latosha Pounds ... Multi-disciplinary studies major.

#### **POUNDS' CAREER STATISTICS**

 OFFENSE

 YEAR
 G-S

 2022 (UNC)
 5-0

 2023 (UNC)
 13-8

 2024 (OM)
 8-4

 Total
 26-12

 Total at OM
 8-4

 Total at UNC
 18-8



2024: vs. Oklahoma (10/26/24): Started at TE, led team with five receptions for 71 yards and one TD ... at #10 LSU (10/12/24): Started at WR, caught one pass for nine yards ... at South Carolina (10/05/24): Started at WR, caught one pass for 13 yards in 51 total snaps ... vs. Kentucky (09/28/24): Started at TE, had one reception for 42 yards in 40 snaps ... vs. Georgia Southern (09/21/24): Started at TE, caught two passes for eight yards in 67 snaps ... at Wake Forest (09/14/24): Started at TE, caught one pass for six yards ... vs. Middle Tennessee (09/07/24): Started at TE, caught three passes for 48 yards ... vs. Furman (08/31/24): Started at TE, caught three passes for 77 yards and one TD ... Mackey Award Preseason Watch List ... Preseason All-America fourth-team (Athlon) ... Preseason All-SEC first-team (Coaches, Media) ... Preseason All-SEC second-team (CFN) ... Reese's Senior Bowl Watch List ... 2023: Peach Bowl Offensive MVP ... Voted All-SEC second-team (Coaches) and third-team (College Football Network) ... Played and started each of the last 10 games after missing the first three contests due to injury ... Led all Ole Miss tight ends, fourth on the team with 30 receptions for 449 yards and four touchdowns ... Led all SEC tight ends with 14.97 yards per reception ... Reese's Senior Bowl Watch List ... Mackey Award Preseason Watch List ... Preseason All-SEC third team (Phil Steele, SEC Coaches) ... Transfer who arrived on campus in January and participated in spring drills ... Rated as the No. 5 tight end in the transfer portal by 247Sports ... MEMPHIS: Appeared in 29 games for the Tigers in three seasons after joining the Tigers in 2019 as a walk-on ... Recorded 55 career receptions with 681 yards and seven receiving TDs ... Was a 2022 first team All-AAC selection by Phil Steele and PFF ... A semifinalist for the 2022 John Mackey Award ... Was a 2022 Burlsworth Trophy nominee ... Led Memphis in receiving yards (602) and was tied for the lead in touchdown receptions (seven) in 2022 ... FORK UNION MILITARY ACADEMY: Played quarterback and tight end for the Blue Devils ... HIGH SCHOOL: Played guarterback in high school ... Helped Orchard Lake win a state title as a junior in 2016, throwing for 200 yards and two touchdowns ... PERSONAL: Full name is Caden Reed Prieskorn ... Born Sept. 21, 1999 ... Son of Jill and Jerry Prieskorn ... Graduated in December 2023 with a bachelor's in multi-disciplinary studies.

PRIESKORN'S CAREER STATISTICS						
-RECEIVING-	_					
Year	G-S	Rec	Yds	TD	Lg	Avg.
2020 (Mem.)	4-0	3	33	0	16	11.0
2021 (Mem.)	12-0	4	46	0	20	11.5
2022 (Mem.)	13-13	48	602	7	48	12.5
2023 (OM)	10-10	30	449	4	37	15.0
2024 (OM)	8-8	17	274	2	46	16.1
Total	47-31	102	1,404	13	48	13.8
Total at OM	18-18	47	723	6	46	15.4
Total at Mem.	29-13	55	681	7	48	12.4

#### PRIESKORN'S OVERALL CAREER HIGHS

RECEPTIONS: 10, vs. Penn State (12/30/23) - at Ole Miss RECEIVING YARDS: 136, vs. Penn State (12/30/23) - at Ole Miss RECEIVING TOUCHDOWNS: 2, 2x, MR: vs. Penn State (12/30/23) - at Ole Miss LONG RECEPTION: 48, at ECU (10/15/22) - at Memphis

#### PRIESKORN'S OLE MISS CAREER HIGHS

RECEPTIONS: 10, vs. Penn State (12/30/23) RECEIVING YARDS: 136, vs. Penn State (12/30/23) RECEIVING TOUCHDOWNS: 2, vs. Penn State (12/30/23) LONG RECEPTION: 46, vs. Furman (08/31/24)



2024: vs. Oklahoma (10/26/24): Started at nickel, tied career-high with nine total tackles (seven solo) with one forced fumble and one pass breakup ... at #10 LSU (10/12/24): Started at safety, assisted on two tackles in 84 total snaps ... at South Carolina (10/05/24): Started at safety, appeared in 88 total snaps ... vs. Kentucky (09/28/24): Started at safety, picked up six tackles (three solo) with a half TFL ... vs. Georgia Southern (09/21/24): Started at safety, recorded four solos stops in 66 total snaps ... at Wake Forest (09/14/24): Started at safety, picked up four tackles (two solos), a PBU and forced a fumble ... vs. Middle Tennessee (09/07/24): Started at safety, recorded one tackle and an interception in 52 total snaps ... vs. Furman (08/31/24): Started at nickel, tallied three solo tackles in 32 total snaps played ... Preseason All-SEC secondteam (CFN) ... 2023: All-SEC second-team (College Football Network) ... Played and started all 13 games as a key member of Ole Miss' defensive secondary ... Ole Miss' top-rated defender per PFF with a 79.1 overall grade ... Also the top Rebel coverage defender per PFF with an 80.3 grade on the season ... Tied for the team lead with three interceptions ... Third on the team in both 65 total tackles (39 solo) and pass breakups (5) ... Also added 2.0 TFL and one QB hurry ... Played 835 total snaps across defense and special teams ... Reese's Senior Bowl Watch List ... Transfer who arrived on campus in January and participated in spring drills ... MIAMI (OH): Appeared in 23 games over three seasons for the Redhawks ... Led Miami in pass breakups with 10 in 2022 ... Racked up 52 total tackles, two interceptions, and one forced fumble during the 2022 season ... Had five interceptions over his last two seasons including a pick-six against Cincinnati in his second career game ... HIGH SCHOOL: Played at High Point Christian High School for head coach Scott Bell ... Recorded 900 receiving yards and 17 touchdowns as a wide receiver his senior season... Earned First Team All-State honors his senior season ... Racked up 30 total touchdowns during his junior season, 19 passing and 12 rushing/receiving ... PERSONAL: Full name is John Lamont Saunders Jr. ... Born Oct. 24, 2001 ... Son of Rhonda Moore and John Saunders ... Cousin, Jaquan Brisker, plays safety for the Chicago Bears ... Graduated with a bachelor's degree in multidisciplinary studies in May 2024.

		SAUNDE	RS JR.'S CAP	REER STATIST	ICS		
-DEFENSE-	—DEFENSE—						
Year	G-S	UT	AT	TT	TFL-YDS	Sacks-Yds	
2020 (Mia.)	1-0	2	0	2	0.0-0	0.0-0	
2021 (Mia.)	11-4	9	4	13	0.5-2	0.0-0	
2022 (Mia.)	11-11	34	18	52	0.5-1	0.0-0	
2023 (OM)	13-13	39	26	65	2.0-9	0.0-0	
2024 (OM)	8-8	19	10	29	0.5-1	0.0-0	
Total	44-36	103	58	161	3.5-13	0.0-0	
Total at OM	21-21	58	36	94	2.5-10	0.0-0	
Total at Mia.	23-15	45	22	67	1.0-3	0.0-0	
Year	FF	FR	PBU	QBH	INT	BLK	
2020 (Mia.)	0	0	1	0	0	0	
2021 (Mia.)	0	0	4	0	3	0	
2022 (Mia.)	1	0	10	0	2	0	
2023 (OM)	0	0	5	1	3	0	
2024 (OM)	2	0	2	0	1	0	
Total	3	0	22	1	9	0	
Total at OM	2	0	7	1	4	0	
Total at Mia.	1	0	15	0	5	0	

## SAUNDERS JR.'S OVERALL CAREER HIGHS

TACKLES: 9, 3x, MR: vs. Oklahoma (10/26/24) - at Ole Miss TFLs: 1.0, 2x, MR: vs. Arkansas (10/07/23) - at Ole Miss INTERCEPTIONS: 1. 9x, MR: vs. Middle Tennessee (09/07/24) - at Ole Miss QUARTERBACK HURRIES: 1, at Mississippi State (11/23/23) - at Ole Miss

#### SAUNDERS JR.'S OLE MISS CAREER HIGHS

TACKLES: 9, vs. Oklahoma (10/26/24) SOLO TACKLES: 7, vs. Oklahoma (10/26/24) TFLs: 1.0. 2x. MR: vs. Arkansas (10/07/23) INTERCEPTIONS: 1, 4x, MR: vs. Middle Tennessee (09/07/24) PASS BREAKUPS: 1, 5x, MR: vs. Oklahoma (10/26/24) QUARTERBACK HURRIES: 1, at Mississippi State (11/23/23) FORCED FUMBLES: 1, 2x, MR: vs. Oklahoma (10/26/24)



2024: vs. Oklahoma (10/26/24): Started at right guard, played all 63 offensive snaps ... at #10 LSU (10/12/24): Played 49 offensive snaps ... at South Carolina (10/05/24): Appeared in 21 offensive snaps ... vs. Kentucky (09/28/24): Played nine offensive snaps ... at Wake Forest (09/14/24): Played 23 offensive snaps, graded out as PFF's top-rated pass-blocker (79.0) ... Reese's Senior Bowl Watch List ... Transfer who arrived on campus in January and participated in spring drills ... SOUTHERN MISS: Staple of the offensive line for the Golden Eagles in four season of action from 2020-23, playing in 46 games and starting 41, all consecutively ... Played 2,720 career snaps at Southern Miss ... Dld not allow a sack for the Golden Eagles in 2023 on 401 pass blocks ... Preseason All-Sun Belt by Phil Steele in 2022 (fourth-team) ... HIGH SCHOOL: Played offensive line, tight end and defensive line for Davidson High School ... Helped team reached the first round of the AHSAA Class 7A Playoffs ... Three-star prospect by 24/7 ... PERSONAL: Full name is Gerquan Tyrell Scott ... Born Dec. 21, 2000 ... Son of Germaine and Shantell Scott ... Earned bachelor's in liberal studies from Southern Miss in 2022 ... Pursuing a graduate certificate in intercollegiate athletics administration at Ole Miss.

SCOTT'S CAREER STATISTICS

SCUTT'S CAREEN STATISTICS
OFFENSE
YEAR G-S
2020 (SM) 9-4
2021 (SM) 12-12
2022 (SM) 13-13
2023 (SM) 12-12
2024 (OM) 5-1
Total 51-42
Total at OM 5-1
Total at SM 46-41
carter JR.
93 SHORT
Hoover, Ala. • Alabama
5-9 • 195 • 2L • General Business

2024: vs. Oklahoma (10/26/24): Handled long-snapping on nine special teams snaps ... at #10 LSU (10/12/24): Played 10 snaps as the long snapper ... at South Carolina (10/05/24): Long-snapped in nine plays ... vs. Kentucky (09/28/24): Long snapper for nine plays ... vs. Georgia Southern (09/21/24): Handled long-snapping duties on nine special teams snaps ... at Wake Forest (09/14/24): Long-snapped in eight special teams snaps ... vs. Middle Tennessee (09/07/24): Played in nine snaps ... vs. Furman (08/31/24): Handled long-snapping duties on 15 special teams snaps ... 2023: Appeared in two games for the Rebels ... 2022: Appeared in one contest and earned first collegiate letter ... Non-scholarship transfer who arrived on campus prior to the start of fall camp ... ALABAMA: Did not see any action and was redshirted ... HIGH SCHOOL: Four-year letterwinner at Hoover High School ... Played long snapper on the football team ... Played in the Alabama/Mississippi All-star game and was named an Adidas All-American ... Also played baseball ... PERSONAL: Full name is Carter Benjamin Short ... Born Dec. 11, 2002 ... Son of Ben and Tammy Short ... General business major.

		SHORT'S CAREER STATISTICS
-OFFEN	ISE—	
YEAR	G-S	
2022	1-0	
2023	2-0	
2024	8-0	
Total	11-0	





**2024:** vs. Kentucky (09/28/24): Took one snap at QB ... vs. Georgia Southern (09/21/24): Went 1-for-1 passing for six yards in four snaps ... at Wake Forest (09/14/24): Appeared in three snaps ... vs. Middle Tennessee (09/07/24): Went 2-of-4 passing for 20 yards in 13 snaps ... vs. Furman (08/31/24): Went 7-of-16 passing for 111 yards and one TD ... **2023**: Did not appear in any games for the Rebels and was redshirted ... Member of the 2022-23 signing class ... **HIGH SCHOOL**: A consensus four-star quarterback prospect by ESPN, On3, Rivals and 247Sports Composite ... Ranked 77th nationally by ESPN in the 2025 class but reclassified to the 2023 class ... Rated as the No. 156 player in the country and No. 10 quarterback by Rivals ... Also listed as the No. 52 recruit in the state of Florida by On3 ... Passed for 3,253 yards and 27 touchdowns as a senior ... Served as team captain in 2022-23 and was a two-time all-state selection ... Appeared in six games as a freshman, throwing for 1,913 yards and 15 scores as a junior ... A two-sport athlete, Simmons also starred on the diamond tossing back-to-back no hitters as a freshman and hit ... Served Garrett ... **PERSONAL**: Full name is Austin David Simmons ... Born Nov. 8, 2005 ... Son of David Simmons and Faye Fernander ... Multi-disciplinary studies major.

	SIMMONS' CAREER STATISTICS										
—PASSING—											
Year	G-S	Cmp-Att	Pct.	Yds	TD	INT	LP				
2024	4-0	10-21	47.6	137	1	0	35				
Total	4-0	10-21	47.6	137	1	0	35				
-RUSHING	G—										
Year		Att	Yds	TD	Lg	Avg.					
2024		5	14	0	9	2.8					
Total		5	14	0	9	2.8					

SIMMONS' CAREER HIGHS

PASSING ATTEMPTS: 16, vs. Furman (08/31/24) COMPLETIONS: 7, vs. Furman (08/31/24) PASSING TOUCHDOWNS: 1, vs. Furman (08/31/24) LONG COMPLETION: 35, vs. Furman (08/31/24) RUSHING ATTEMPTS: 3, vs. Furman (08/31/24) RUSHING YARDS: 10, vs. Furman (08/31/24) LONG RUSH: 9, vs. Furman (08/31/24) TOTAL OFFENSE YARDS: 121, vs. Furman (08/31/24)



2024: vs. Oklahoma (10/26/24): Played 15 special teams snaps ... at #10 LSU (10/12/24): Played 15 special teams snaps ... at South Carolina (10/05/24): Appeared in 12 special teams snaps ... vs. Kentucky (09/28/24): Played 13 snaps on special teams ... vs. Georgia Southern (09/21/24): Appeared in 11 special teams snaps ... at Wake Forest (09/14/24): Played 12 special teams snaps ... vs. Furman (08/31/24): Played 16 special teams snaps ... 2023: Appeared in all 13 games for the Rebels, primarily in special teams ... Assisted on two tackles, played 195 total snaps across defense and special teams ... 2022: Appeared in all 13 games during true freshman campaign primarily on special teams ... Earned first collegiate letter ... Member of the 2021-22 signing class ... HIGH SCHOOL: Rated a three-star prospect by 247Sports Composite, On3 and Rivals ... Ranked as the No. 42 cornerback in the nation according to 247Sports Composite ... Rated a top-30 recruit in the state of Alabama by 247Sports, On3, Rivals and ESPN ... As a junior, recorded a total of 80 tackles, one interception and two punt returns for touchdowns ... Selected to play in the Mississippi-Alabama All-Star Classic ... 2020 Alabama Sports Writers Association Class 6A All-State First Team Defense selection ... Named as an Opelika-Auburn News Super 8 Senior honoree for the 2021 season ... Recognized on Sports Illustrated's Class of 2022 All-American Watch List ... Also has competed on Opelika's track and field team, where he has won a total of 10 different AHSAA Class 6A State Championships, including for the 100-, 200- and 400-meter dash ... Chose Ole Miss over offers from Auburn, Florida, Florida State, and Penn State, among others ... Coached by Erik Speakman ... Mid-year enrollee ... PERSONAL: Full name is Jarell Martez Stinson ... Born Jan. 6, 2004 ... Son of Brian and Keisha Stinson ... SEC Fall Academic Honor Roll in 2022 ... Athletic Director's Honor Roll in spring 2022 and fall 2022 ... General business major.

	STINSON'S CAREER STATISTICS										
-DEFEN	ISE—										
Year	G-S	UT	AT	TT	TFL-YDS	Sacks-Yds					
2022	13-0	1	0	1	0.0-0	0.0-0					
2023	13-0	0	2	2	0.0-0	0.0-0					
2024	7-0	0	0	0	0.0-0	0.0-0					
Total	33-0	1	2	3	0.0-0	0.0-0					
Year	FF	FR	PD	QBH	INT	BLK					
2022	0	0	0	0	0	0					
2023	0	0	0	0	0	0					
2024	0	0	0	0	0	0					
Total	0	0	0	0	0	0					

## STINSON'S CAREER HIGHS

TACKLES: 1, 3x, MR: at Mississippi State (11/23/23)



2024: vs. Oklahoma (10/26/24): Recorded three tackles (two solo) and one solo sack for eight yards ... at #10 LSU (10/12/24): Notched three tackles (one solo) in 19 defensive snaps ... at South Carolina (10/05/24): Appeared in 23 defensive snaps ... at Wake Forest (09/14/24): Played four snaps ... vs. Middle Tennessee (09/07/24): Picked up one solo tackle in five total snaps ... vs. Furman (08/31/24): Tallied two tackles and a half-sack in 19 snaps played ... 2023: Played in 12 games and made one start for the Rebels on the defensive line ... Ole Miss' thirdrated defender per PFF (77.2 grade), as well as second-best in run defense at 79.4 grade (best among Ole Miss defensive linemen) ... Played 286 snaps across defense and special teams ... Tallied 27 total tackles (12 solo), 2.5 TFL, 2.5 sacks, four QB hurries, one forced fumble and one pass breakup ... Transfer who joined the team prior to the start of fall camp ... GEORGIA TECH: Appeared in 21 games over three seasons for the Yellow Jackets ... Played in all 12 games in 2022 with four tackles for loss, one sack, and one pass breakup ... HIGH SCHOOL: Rated as a three-star prospect by Rivals, 247Sports and ESPN ... Tabbed as the No. 38-ranked weakside defensive end in the nation and the No. 77-ranked player in the state of Georgia by Rivals ... Named to 2020 GSWA Class AAA All-State Team ... All-region honoree ... Recorded more than 100 tackles and 40 tackles for loss over the final two seasons of his prep career ... Helped lead team to a perfect 10-0 regular season and 11-1 overall record as a senior in 2019 ... Anchored a defense that allowed just 11.4 points per game during senior campaign ... Coached by Robert Edwards ... PERSONAL: Full name is Akelo Kenyatta Stone Jr. ... Born April 25, 2001 ... Son of Tachia Dillard ... General business major.

	STONE'S CAREER STATISTICS								
	_								
Year	G-S	UT	AT	TT	TFL-YDS	Sacks-Yds			
2020 (GT)	6-1	1	1	2	1.0-6	1.0-6			
2021 (GT)	3-0	3	0	3	2.0-3	0.0-0			
2022 (GT)	12-0	4	8	12	4.0-7	1.0-2			
2023 (OM)	12-1	12	15	27	2.5-13	2.5-13			
2024 (OM)	6-0	5	4	9	1.5-14	1.5-14			
Total	39-2	25	28	53	11.0-43	6.0-35			
Total at OM	18-1	17	19	36	4.0-27	4.0-27			
Total at GT	21-1	8	9	17	7.0-16	2.0-8			
Year	FF	FR	PBU	QBH	INT	BLK			
2020 (GT)	0	0	0	0	0	0			
2021 (GT)	0	0	0	0	0	0			
2022 (GT)	0	0	1	1	0	0			
2023 (OM)	1	0	1	4	0	0			
2024 (OM)	0	0	0	0	0	0			
Total	1	0	2	5	0	0			
Total at OM	1	0	1	4	0	0			
Total at GT	0	0	1	1	0	0			

#### STONE'S OVERALL CAREER HIGHS

TACKLES: 5, 2x, MR: at Alabama (9/23/23) - at Ole Miss SOLO TACKLES: 3, vs. Kennesaw State (9/11/21) - at Georgia Tech TFL's: 2.0, vs. Kennesaw State (9/11/21) - at Georgia Tech SACKS: 1.0, 5x, MR: vs. Oklahoma (10/26/24) - at Ole Miss FORCED FUMBLES: 1, vs. Penn State (12/30/23) - at Ole Miss QB HURRIES: 2, vs. Arkansas (10/7/23) - at Ole Miss PASS BREAKUPS: 1, 2x, MR: vs. Mercer (9/2/23) - at Ole Miss

### STONE'S OLE MISS CAREER HIGHS

TACKLES: 5, 2x, MR: at Alabama (9/23/23) SOLO TACKLES: 2, 3x, MR: vs. Oklahoma (10/26/24) TFL's: 1.0, 3x, MR: vs. Oklahoma (10/26/24) SACKS: 1.0, 3x, MR: vs. Oklahoma (10/26/24) FORCED FUMBLES: 1, vs. Penn State (12/30/23) - at Ole Miss QB HURRIES: 2, vs. Arkansas (10/7/23) PASS BREAKUPS: 1, vs. Mercer (9/2/23)



2024: vs. Oklahoma (10/26/24): Played four total snaps ... at #10 LSU (10/12/24): Notched four solo tackles in 47 total snaps ... at South Carolina (10/05/24): Made three solo tackles in 31 total plays ... vs. Kentucky (09/28/24): Started at CB, made two solo tackles in 49 total plays ... vs. Georgia Southern (09/21/24): Picked up four solo tackles, a TFL and an interception ... at Wake Forest (09/14/24): Had one PBU in 16 snaps ... vs. Middle Tennessee (09/07/24): Started at CB, earned five tackles (two solos) in 37 total snaps ... vs. Furman (08/31/24): Started at CB, recorded two tackles in 13 snaps played ... Transfer who arrived on campus in January and participated in spring drills ... TENNESSEE: Played in 31 games with six starts during three seasons with the Vols ... Tallied 48 total tackles (31 solo), 3.0 TFL, five pass breakups and one INT ... SEC Defensive Player of the Week on Oct. 11, 2021 ... Member of team leadership council ... ALABAMA: Played four games across two seasons with the Crimson Tide in 2019 and 2020 ... Part of Alabama's 2020 national title team ... HIGH SCHOOL: A top-rated defensive back from the state of Mississippi in the 2019 recruiting cycle ... PrepStar ranked him the No. 2 player in the state and the eighth-ranked defensive back while listing him as the No. 66 player nationally ... No. 67 prospect on the ESPN300 ... ESPN.com tabbed him the No. 3 player in the Magnolia State and the No. 6 cornerback nationally ... No. 8 player in Mississippi and No. 11 cornerback in the country on the 247Composite ... 247Sports ranked him as the No. 8 player in the state and the No. 13 cornerback ... Rivals.com's No. 10 player in Mississippi and its No. 16 cornerback ... Selected to play in the Under Armour All-America Game, becoming the first player from his school to receive that honor ... Coached by Michael Fair at Lafayette High School ... PERSONAL: Full name is Brandon Terell Turnage ... Born June 8, 2000 ... Son of Gary Turnage and Amy Greer ... Multidisciplinary studies major.

		TURNAGE	'S CAREER S	STATISTICS		
DEFENSE						
Year	G-S	UT	AT	TT	TFL-YDS	Sacks-Yds
2019 (Bama)	1-0	0	0	0	0.0-0	0.0-0
2020 (Bama)	3-0	0	0	0	0.0-0	0.0-0
2021 (Tenn.)	9-1	12	10	22	2.0-2	0.0-0
2022 (Tenn.)	10-5	13	4	17	1.0-4	0.0-0
2023 (Tenn.)	12-0	6	3	9	0.0-0	0.0-0
2024 (OM)	8-3	16	4	20	1.0-5	0.0-0
Total	43-9	47	21	68	4.0-11	0.0-0
Total at OM	8-3	16	4	20	1.0-5	0.0-0
Total at Tenn.	31-6	31	17	48	3.0-6	0.0-0
Total at Bama	4-0	0	0	0	0.0-0	0.0-0
Year	FF	FR	PBU	QBH	INT	BLK
2019 (Bama)	0	0	0	0	0	0
2020 (Bama)	0	0	1	0	0	0
2021 (Tenn.)	0	0	0	0	0	0
2022 (Tenn.)	0	0	4	1	1	0
2023 (Tenn.)	0	0	1	0	0	0
2024 (OM)	0	0	1	0	1	0
Total	0	0	7	1	2	0
Total at OM	0	0	1	0	1	0
Total at Tenn.	0	0	5	1	1	0
Total at Bama	0	0	1	0	0	0

#### **TURNAGE'S OVERALL CAREER HIGHS**

TACKLES: 14, vs. South Carolina (10/09/21) - at Tennessee TFL's: 2.0, vs. South Carolina (10/09/21) - at Tennessee INTERCEPTIONS: 1, 2x, MR: vs. Georgia Southern (09/21/24) - at Ole Miss

### TURNAGE'S OLE MISS CAREER HIGHS

TACKLES: 5, vs. Middle Tennessee (09/07/24) SOLO TACKLES: 4, at LSU (10/12/24) TFL's: 1, vs. Georgia Southern (09/21/24) INTERCEPTIONS: 1, vs. Georgia Southern (09/21/24) PASS BREAKUPS: 1, at Wake Forest (09/14/24)





2024: vs. Oklahoma (10/26/24): Notched three solo tackles with 2.0 sacks for a loss of 13 yards ... at #10 LSU (10/12/24): Played one defensive snap ... vs. Kentucky (09/28/24): Started at DE, had five tackles (two solo), three TFL and 1.5 sacks ... vs. Georgia Southern (09/21/24): Started at DE, picked up three tackles (two solos), two TFLs and a sack ... at Wake Forest (09/14/24): Started at DE, secured two tackles and a QB hurry in 52 snaps played ... vs. Middle Tennessee (09/07/24): Started at DE, tallied two tackles, a solo sack and two QB hurries ... vs. Furman (08/31/24): Started at DE, assisted on one tackle and notched two QB hurries in 20 snaps ... Bednarik Award Preseason Watch List ... Preseason All-America fourth-team (Athlon) ... Preseason All-America Honorable Mention (CFN) ... Preseason All-SEC second-team (Coaches, CFN) ... Preseason All-SEC third-team (Media) ... Reese's Senior Bowl Watch List ... Transfer who arrived on campus in January and participated in spring drills ... Rated as the No. 2 defensive end and No. 12 overall transfer in the portal this offseason by On3 ... FLORIDA: Played in 45 career games with 24 starts in four seasons with the Gators from 2020-23 ... Notched 99 total tackles (48 solo), 24.5 TFL, 15.0 sacks and three forced fumbles  $\dots$  2023 All-SEC second-team . Career-high 39 tackles and team-leading 11.5 TFL, 7.0 sacks and 17 QB hurries in 2023 ... HIGH SCHOOL: Helped Manor High School to Texas University Interscholastic League (UIL) Class 5A, Division 1 state championship quarterfinals in 2019... Finished his high school career with 135 tackles, 48 tackles for loss and 15.5 sacks... Totaled 90 tackles, 27 TFL's and 10 sacks as a senior in 2019... Ranked No. 9 in his position in the country by 247Sports ... PERSONAL: Full name is Princely Umanmielen ... Born April 18, 2002 ... Son of Austin and Tina Umanmielen ... Multidisciplinary studies major.

UMANMIELEN'S CAREER STATISTICS									
—DEFENSE—									
Year	G-S	UT	AT	TT	TFL-YDS	Sacks-Yds			
2020 (Florida)	7-0	1	3	4	2.0-12	2.0-12			
2021 (Florida)	13-1	9	8	17	1.5-9	1.5-9			
2022 (Florida)	13-11	16	23	39	9.5-60	4.5-45			
2023 (Florida)	12-12	22	17	39	11.5-53	7.0-45			
2024 (OM)	7-5	8	8	16	8.0-43	5.5-37			
Total	52-29	56	59	115	32.5-177	20.5-148			
Total at OM	7-5	8	8	16	8.0-43	5.5-37			
Total at Florida	45-24	48	51	99	24.5-134	15.0-111			
Year	FF	FR	PBU	QBH	INT	BLK			
2020 (Florida)	0	0	0	1	0	0			
2021 (Florida)	1	0	0	4	0	0			
2022 (Florida)	2	0	0	5	0	0			
2023 (Florida)	0	0	0	17	0	0			
2024 (OM)	0	0	0	5	0	0			
Total	3	0	0	32	0	0			
Total at OM	0	0	0	5	0	0			
Total at Florida	3	0	0	27	0	0			

### UMANMIELEN'S OVERALL CAREER HIGHS

TACKLES: 9, vs. Georgia (10/28/23) - at Florida SACKS: 2.5, vs. Arkansas (11/04/23) - at Florida

TFL's: 3.0, 2x, MR: vs. Kentucky (09/28/24) - at Ole Miss

## UMANMIELEN'S OLE MISS CAREER HIGHS

TACKLES: 5, vs. Kentucky (09/28/24) TFL: 3.0, vs. Kentucky (09/28/24) SACKS: 2.0, vs. Oklahoma (10/26/24) QB HURRIES: 2, 2x, MR: vs. Middle Tennessee (09/07/24)



2024: vs. Oklahoma (10/26/24): Started at safety, notched six tackles (three solo) with one pass breakup ... at #10 LSU (10/12/24): Started at safety, recorded six tackles (five solo) and led team with 1.5 TFL ... at South Carolina (10/05/24): Started at safety, made two tackles (one solo) and PBU ... vs. Kentucky (09/28/24): Started at safety, had seven tackles (six solo), 0.5 TFL, a PBU and a forced fumble ... Was Ole Miss' highest-graded defender (83.4) per PFF ... vs. Georgia Southern (09/21/24): Started at safety, picked up one tackle in 55 total snaps ... at Wake Forest (09/14/24): Started at safety, racked up five tackles (two solos), two PBUs and a QB hurry ... vs. Middle Tennessee (09/07/24): Started at safety, tied for team lead with six tackles (three solos), recorded one TFL and one PBU ... vs. Furman (08/31/24): Started at safety, recorded one QB hurry in 26 snaps played ... Preseason All-SEC Honorable Mention (CFN) ... Reese's Senior Bowl Watch List ... 2023: All-SEC third-team (College Football Network) ... Played and started all 13 games as a key member of Ole Miss' defensive secondary ... Ole Miss' second-rated defender overall by PFF with a grade of 77.7, second-rated tackler overall at 85.0 and secondrated coverage defender at 78.1 ... Led Ole Miss in tackles with 83 total stops (45 solo), was also tied for the team lead with three interceptions ... Added 2.0 TFL, two pass breakups, one forced fumble and one fumble recovery ... Received the Jeff Hamm Memorial Award, along with teammate Zxavian Harris, during spring practices ... 2022: Appeared in 13 games with three starts in the Rebel secondary ... Finished the season with 31 total tackles ... 2021: Appeared in 13 games during freshman year ... Collected 23 tackles ... Enrolled early and participated in spring drills ... Member of 2020-21 signing class ... HIGH SCHOOL: Three-star prospect by all major recruiting sites ... No. 90 cornerback nationally, No. 40 player in Alabama by 247Sports ... Two-time AHSAA 7A All-State selection ... Coached by Josh Floyd ... PERSONAL: Full name is Samuel Baron Washington ... Born Dec. 9, 2002 ... Son of Sam and Tammie Washington ... SEC Fall Academic Honor Roll in 2022 and 2023 ... Dean's Honor Roll in spring 2021 and fall 2023 ... Graduated in May 2024 with a bachelor's in integrated marketing communications.

WASHINGTON'S CAREER STATISTICS										
DEFE	NSE—									
Year	G-S	UT	AT	TT	TFL-YDS	Sacks-Yds				
2021	13-0	11	12	23	0.5-0	0.0-0				
2022	13-3	21	10	31	1.0-2	0.0-0				
2023	13-13	45	38	83	2.0-11	0.0-0				
2024	8-8	20	13	33	3.0-6	0.0-0				
Total	47-24	97	73	170	6.5-19	0.0-0				
Year	FF	FR	PBU	QBH	INT	BLK				
2021	0	0	1	0	0	0				
2022	1	0	3	1	1	0				
2023	1	1	2	0	3	0				
2024	1	0	6	2	0	0				
Total	3	1	12	3	4	0				

#### WASHINGTON'S CAREER HIGHS

TACKLES: 10, 3x, MR: vs. Texas A&M (11/4/23) SOLO TACKLES: 8, vs. Penn State (12/30/23) TFL's: 2, vs. Georgia Tech (9/16/23) INTERCEPTIONS: 2, vs. Vanderbilt (10/28/23) PASS BREAKUPS: 2, 2x, MR: at Wake Forest (09/14/24) FORCED FUMBLES: 1, 3x, MR: vs. Kentucky (09/28/24) FUMBLE RECOVERIES: 1, vs. LSU (9/30/23) QB HURRIES: 1, 3x, MR: at Wake Forest (09/14/24)



2024: vs. Oklahoma (10/26/24): Started at WR, had four receptions for 59 yards ... at #10 LSU (10/12/24): Started at WR, caught three passes for 25 yards ... at South Carolina (10/05/24): Started at WR, had team-leading five catches for 72 yards ... vs. Kentucky (09/28/24): Returned two punts for 20 yards in 38 total snaps ... vs. Georgia Southern (09/21/24): Caught three passes for 36 yards and a TD ... at Wake Forest (09/14/24): Caught one pass for a 75-yard TD ... vs. Middle Tennessee (09/07/24): Had one catch for 28 yards in 16 plays ... Preseason All-SEC thirdteam punt returner (CFN) ... Reese's Senior Bowl Watch List ... 2023: All-SEC honorable mention (College Football Network) ... Appeared in all 13 games, starting in 11 ... Played 786 total snaps across offense and special teams ... Third on the team with 53 receptions, 741 yards and three touchdowns receiving ... Also had one rush for negative nine yeards and one completed pass for 15 yards ... Handled majority of punt returns, taking back 12 for 114 yards, including a 70-yard touchdown against Mercer ... Reese's Senior Bowl Watch List ... 2022: Played all 13 games, made 10 starts ... Third on team in receptions (40) and receiving yards (449), also caught two TDs ... Multiple receptions in 10 of 13 games played ... LOUISVILLE: Played 22 career games for the Cardinals ... Led team with a 44.08 average in receiving yards in 2021 ... Second on team with 529 receiving yards with four TDs ... Finished 2020 with eight receptions for 57 yards, one carry for 23 yards and a TD ... HIGH SCHOOL: No. 24 athlete nationally, No. 6 player in Kentucky by Rivals ... Three-star athlete by Rivals and 247Sports ... PERSONAL: Full name is Tyrell Jordan Watkins ... Born Feb. 15, 2002 ... Son of Paula Baker and Lovel Wade ... Multi-disciplinary studies major.

	WATKINS' CAREER STATISTICS									
RECEIVING										
Year	G-S	Rec	Yds	TD	Lg	Avg.				
2020 (UL)	10-2	8	57	0	13	7.1				
2021 (UL)	12-11	35	529	4	76	15.1				
2022 (OM)	13-10	40	449	2	61	11.2				
2023 (OM)	13-11	53	741	3	68	14.0				
2024 (OM)	7-3	17	295	2	75	17.4				
Total	55-37	153	2,071	11	76	13.5				
Total at OM	33-24	110	1,485	7	75	13.5				
Total at UL	22-13	43	586	4	76	13.6				

### WATKINS' OVERALL CAREER HIGHS

RECEPTIONS: 9, at Alabama (9/23/23) - at Ole Miss RECEIVING YARDS: 119, vs. Georgia Tech (9/16/23) - at Ole Miss RECEIVING TOUCHDOWNS: 1, 11x, MR: vs. Georgia Southern (09/21/24) - at Ole Miss LONG RECEPTION: 76, at NC State (10/30/21) - at Louisville PUNT RETURN TOUCHDOWNS: 1, vs. Mercer (9/2/23) - at Ole Miss LONG PUNT RETURN: 70, vs. Mercer (9/2/23) - at Ole Miss

#### WATKINS' OLE MISS CAREER HIGHS

RECEPTIONS: 9, at Alabama (9/23/23) RECEIVING YARDS: 119, vs. Georgia Tech (9/16/23) RECEIVING TOUCHDOWNS: 1, 7x, MR: vs. Georgia Southern (09/21/24) LONG RECEPTION: 75, at Wake Forest (09/14/24) PUNT RETURN TOUCHDOWNS: 1, vs. Mercer (9/2/23) LONG PUNT RETURN: 70, vs. Mercer (9/2/23)



2024: vs. Oklahoma (10/26/24): Caught three passes for 39 yards, rushed ones for -3 yards ... at #10 LSU (10/12/24): Played 49 offensive snaps ... at South Carolina (10/05/24): Started at WR, caught three passes for 97 yards in 61 offensive plays ... vs. Kentucky (09/28/24): Started at WR, played 42 offensive snaps ... vs. Georgia Southern (09/21/24): Started at WR, had three catches for 66 yards and a TD ... at Wake Forest (09/14/24): Started at WR, picked up three catches for 60 yards and a TD ... vs. Middle Tennessee (09/07/24): Started at WR, caught six passes for 78 yards and one TD ... vs. Furman (08/31/24): Caught two passes for 70 yards and one TD ... Preseason SEC Newcomer of the Year (CFN) ... Preseason SEC Offensive Transfer of the Year (CFN) ... Preseason All-America Honorable Mention (CFN) ... Preseason All-SEC firstteam (CFN) ... Reese's Senior Bowl Watch List ... Transfer who arrived on campus in January and participated in spring drills ... No. 3 wide receiver and No. 24 overall transfer in the portal by On3 . SOUTH CAROLINA: 16 games and started nine during two seasons with the Gamecocks across 2022 and 2023 ... 71 receptions, 965 yards and seven TD during South Carolina career ... Only appeared in three games in 2023 due to a foot injury  $\ldots$  Led team with 68 receptions, 928 yards and six TD in 2022 ... 2022 All-SEC first-team (Coaches, PFF, Phil Steele) and second-team (AP) selection) ... 2022 Steve Spurrier Award (offensive MVP) ... 2022 Phil Steele honorable mention All-American ... Both his 68 catches and 928 yards ranked as eighth-best in South Carolina single-season history ... Led all SEC players with 555 yards after catch ... East-West Shrine Bowl Breakout Offensive Player of the Week after hauling in eight catches for 189 yards against Arkansas (tied for 10th-most in South Carolina single-game history) ... JAMES MADISON: 2021 Second-Team All-American by Stats Perform and HERO Sports, fourth-team by Phil Steele ... Also earned Freshman All-America honors in COVID-altered 2020-21 FCS season by HERO Sports and Phil Steele ... 2021 All-CAA first-team honoree ... Played in 22 games and started 18 across his two seasons at JMU ... Tallied 116 receptions, 1,853 yards and 21 touchdowns receiving during JMU career ... In 2021, had 83 catches for 1,250 yards and 15 touchdowns, tying JMU's single-season record for receptions while breaking the school records in yards and touchdowns ... Helped lead Dukes to the FCS semifinal, where eliminated by eventual national champions, North Dakota State ... Played in all eight games and made four starts during the COVID-altered 2020-21 FCS season ... Helped lead Dukes to FCS semifinal, where they were eliminated by eventual national champions, Sam Houston State ... Led JMU with 33 receptions for 603 yards and six touchdowns, averaging 18.3 yards per catch ... FORK UNION MILITARY: Spent fall of 2019 as prep student at Fork Union Military ... HIGH SCHOOL: Graduated from Highland Spring High School in 2019 ... Second-team All-Metro honors and named to the VHSL 5A First Team All-State squad as a senior ... First team all-region and first-team all-conference accolades as a junior and senior ... First team All-804 mention as a senior... Logged 36 catches for 880 yards and 12 touchdowns as a senior ... Helped Highland Springs to two state championships in 2017 and 2018 as part of their four straight Class 5 state titles ... PERSONAL: Full name is Antwane Lavertt Wells Jr. ... Born April 2, 2001 ... Son of Antwane Wells Sr. and Rachelle Berry ... Sport and recreation administration major.

	WELLS JR.'S CAREER STATISTICS										
-RECEIVING-											
Year	G-S	Rec	Yds	TD	Lg	Avg.					
2020 (JMU)	8-4	33	603	6	63	18.3					
2021 (JMU)	14-14	83	1,250	15	73	15.1					
2022 (SCAR)	13-6	68	928	6	72	13.6					
2023 (SCAR)	3-3	3	37	1	17	12.3					
2024 (OM)	8-5	20	410	4	66	20.5					
Total	46-32	207	3,228	32	73	15.6					
Total at OM	8-5	20	410	4	66	20.5					
Total at SCAR	16-9	71	965	7	72	13.6					
Total at JMU	22-18	116	1,853	21	73	16.0					

### WELLS JR.'S OVERALL CAREER HIGHS

RECEPTIONS: 11, vs. Tennessee (11/19/22) - at South Carolina RECEIVING YARDS: 189, at Arkansas (09/10/22) - at South Carolina RECEIVING TOUCHDOWNS: 3, 2x, MR: vs. SE Louisiana (12/04/21) - at James Madison LONG RECEPTION: 73, vs. Maine (09/11/21) - at James Madison

#### WELLS JR.'S OLE MISS CAREER HIGHS

RECEPTIONS: 6, vs. Middle Tennessee (09/07/24) RECEIVING YARDS: 78, vs. Middle Tennessee (09/07/24) RECEIVING TOUCHDOWNS: 1, 2x, MR: vs. Middle Tennessee LONG RECEPTION: 61, vs. Furman (08/31/24)





2024: vs. Oklahoma (10/26/24): Played 13 special teams snaps ... at #10 LSU (10/12/24): Played 12 special teams snaps ... at South Carolina (10/05/24): Appeared in eight snaps on special teams ... vs. Kentucky (09/28/24): Played nine snaps on special teams ... vs. Georgia Southern (09/21/24): Appeared in 27 total snaps ... at Wake Forest (09/14/24): Played 13 snaps on special teams ... vs. Middle Tennessee (09/07/24): Appeared in 19 total snaps ... vs. Furman (08/31/24): Assisted on one tackle in 26 snaps played ... 2023: Appeared in five games for the Rebels, playing 18 total snaps across defense and special teams ... 2022: Appeared in three games on the season and was redshirted ... Earned first collegiate letter ... Finish the season with eight total tackles ... Member of the 2021-22 signing class ... HIGH SCHOOL: Rated a three-star prospect by 247Sports Composite, On3 and Rivals ... Ranked as the No. 71 safety in the nation according to ESPN ... Rated as a top-15 recruit in the state of Arkansas by 247Sports, On3 and ESPN ... As a junior, recorded 59 tackles, eight pass breakups, five tackles for loss, two interceptions, two forced fumbles, two fumble recoveries and two blocked punts ... Also started at quarterback for Parkview, where he finished his senior season 125 for 186 for 2,035 passing yards and 19 passing touchdowns, alongside 445 rushing yards and seven rushing touchdowns ... Helped lead Parkview to the 2021 AHSAA Class 6A State Semifinals ... Named to the 2021 Class 6A All-State Team ... Served as captain of the football team for both his junior and senior seasons ... Chose Ole Miss over offers from Utah, Oklahoma State, Arkansas, and Baylor, among others ... Coached by Brad Bolding ... PERSONAL: Full name is Jaylon Johntavian White ... Born Oct. 14, 2003 ... Son of Johnnie White and Lawanda McGehee ... SEC Fall Academic Honor Roll in 2023 ... SEC First-Year Honor Roll in 2022-23 ... Chancellor's Honor Roll in fall 2022 ... Dean's Honor Roll in fall 2023 ... Criminal justice major.

	WHITE'S CAREER STATISTICS									
—DEFENSE—										
Year	G-S	UT	AT	TT	TFL-YDS	Sacks-Yds				
2022	3-0	3	5	8	0.0-0	0.0-0				
2023	5-0	0	0	0	0.0-0	0.0-0				
2024	8-0	1	0	1	0.0-0	0.0-0				
Total	16-0	4	5	9	0.0-0	0.0-0				
Year	FF	FR	PD	QBH	INT	BLK				
2022	0	0	0	0	0	0				
2023	0	0	0	0	0	0				
2024	0	0	0	0	0	0				
Total	0	0	0	0	0	0				

## WHITE'S CAREER HIGHS

TACKLES: 4, at Georgia Tech (9/17/22)



2024: vs. Oklahoma (10/26/24): Started at WR, caught three passes for 54 yards ... at #10 LSU (10/12/24): Caught one pass for nine yards ... at South Carolina (10/5/24): Played in 34 snaps on offense ... vs. Kentucky (09/28/24): Appeared in 20 offensive snaps ... vs. Georgia Southern (09/21/24): Caught one pass for 14 yards in five offensive plays ... at Wake Forest (09/14/24): Picked up one catch for 33 yards in 51 snaps ... vs. Middle Tennessee (09/07/24): Played 26 snaps ... vs. Furman (08/31/24): Caught two passes for 15 yards and one TD ... Mackey Award Preseason Watch List ... Transfer who arrived on campus in January and participated in spring drills ... VIRGINIA TECH: Appeared in 19 games and made eight starts across two seasons of action with the Hokies in 2022 and 2023 ... Recorded 47 receptions for 574 yards in his Virginia Tech career ... Notched 28 catches for 366 yards in 2023, 17 for 208 in 2022 ... HIGH SCHOOL: Played tight end for head coach Kevin Smith at Perry High School in Perry, Georgia ... Perry went 11-2 during the 2021 fall season ... Led team in receiving with 60 receptions for 1,205 yards with 14 touchdowns ... Also carried the ball 32 times for 103 yards with 10 touchdowns ... Helped Perry to an 8-5 record as a junior in 2020, leading the team with 52 receptions for 524 yards and six touchdowns ... Also rushed 26 times for 197 yards with three touchdowns as a junior ... Also played basketball at Perry ... PERSONAL: Full name is Dae'Quan Tarig Wright ... Born Sept. 21, 2003 ... Son of Latoya Wright & Monica Buckles ... Multi-disciplinary studies major.

WRIGHT'S CAREER STATISTICS									
—RECEIVING—									
Year	G-S	Rec	Yds	TD	Lg	Avg.			
2022 (VT)	7-1	19	208	0	36	10.9			
2023 (VT)	12-7	28	366	0	39	13.1			
2024 (OM)	8-1	8	125	1	35	15.6			
Total	27-9	55	699	1	39	12.7			
Total at OM	8-1	8	125	1	35	15.6			
Totat at VT	19-8	47	574	0	39	12.2			

#### WRIGHT'S OVERALL CAREER HIGHS

RECEPTIONS: 5, at Pitt (10/08/22) - at Virginia Tech RECEIVING YARDS: 77, vs. Purdue (09/09/23) - at Virginia Tech RECEIVING TOUCHDOWNS: 1, vs. Furman (08/31/24) - at Ole Miss LONG RECEPTION: 39, at Virginia (11/25/23) - at Virginia Tech

#### WRIGHT'S OLE MISS CAREER HIGHS

RECEPTIONS: 3, vs. Oklahoma (10/26/24) RECEIVING YARDS: 54, vs. Oklahoma (10/26/24) RECEIVING TOUCHDOWNS: 1, vs. Furman (08/31/24) LONG RECEPTION: 35, vs. Oklahoma (10/26/24)