ARKANGAS


2021 BASEBALL MEDIA GUIDE











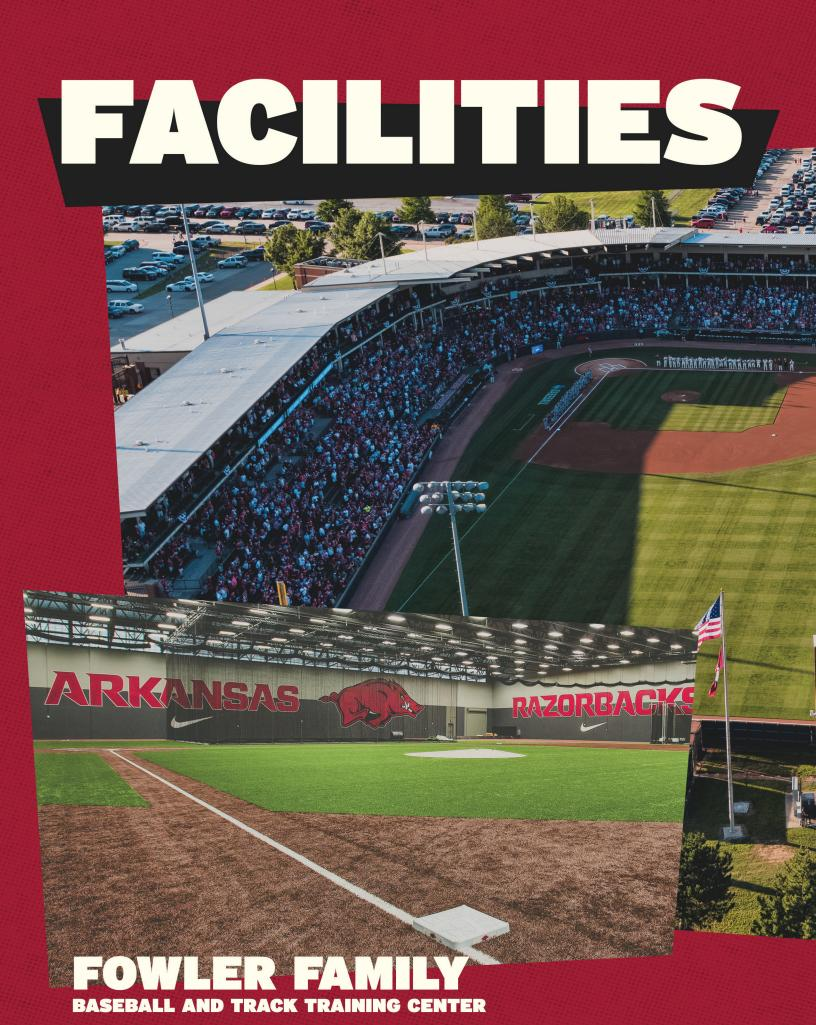


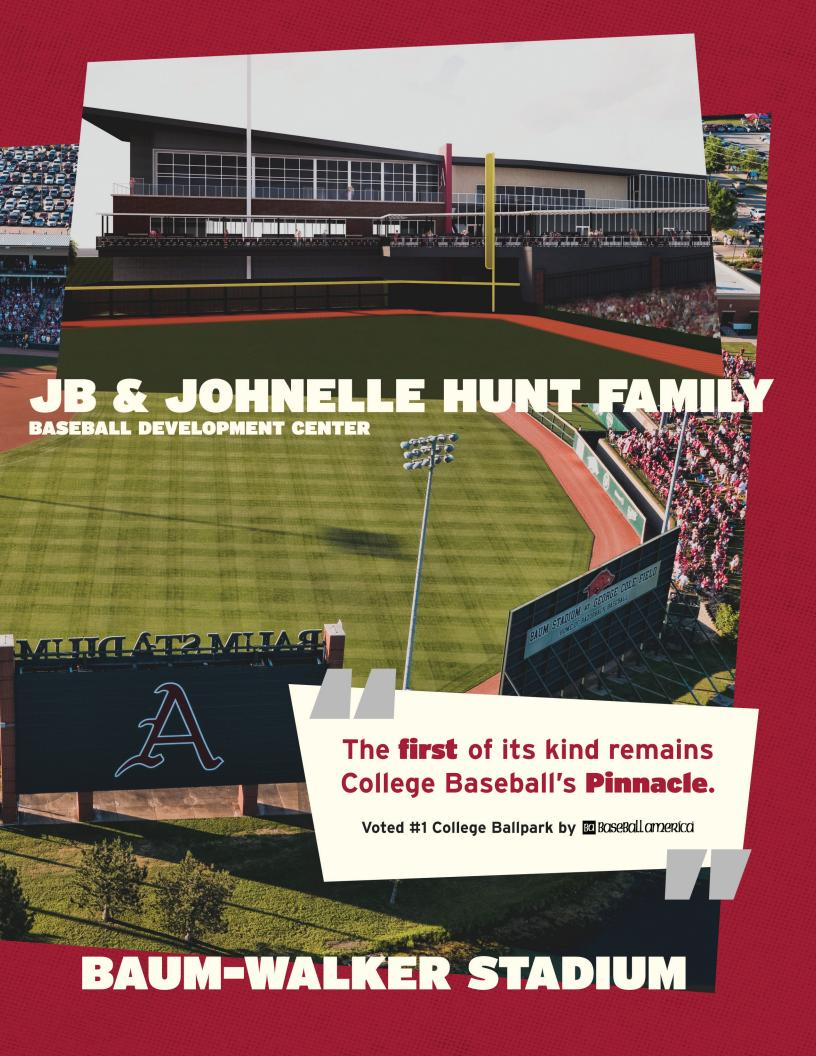


This is BASEBALL









|| TABLE OF CONTENTS



ARKANS	AS B	ASEB	ALL
--------	------	-------------	-----

ARKANSAS BASEBALL
Facilities1
Table of Contents2
Quick Facts3
2021 RAZORBACKS
Head Coach Dave Van Horn5-9
Assistant Coach Nate Thompson10-11
Assistant Coach Matt Hobbs12-13
Clay Goodwin/Bobby Wernes14
Support Staff15-16
Numerical Roster18
Radio/TV Roster19
Mark Adamiak20-21
Blake Adams22-23
Caleb Bolden24-25
Jacob Burton
Christian Franklin28-29
Matt Goodheart30-31
Zack Gregory32-33

Kevin Kopps34-35 Will McEntire......36-37 Caden Monke......38-39 Jacob Nesbit44-45 Connor Noland......46-47 Peyton Pallette 50-51 Kole Ramage......52-53 Evan Taylor54-55 Cason Tollett......56-57 Elijah Trest58-59 Braydon Webb......62-63 Patrick Wicklander......64-65 Redshirts/Newcomers66-72 RBI Girls73 Diamond Dolls.....74

FACILITIES

Baum-Walker Stadium History	.76-78
Stadium Records	79
Fowler Family Training Center	80

2020 REVIEW

Results	83
Game Highs	84
Overall Stats	85
Game-by-Game Hitting	86
Game-by-Game Pitching	87
Defensive Starting Lineups	88
Game-by-Game Batting Order	89
Home Run Chart	90
Miscellaneous Stats	91

HISTORY & RECORDS

Arkansas Baseball History	94-97
1979 College World Series Team	
1985 College World Series Team	99
1987 College World Series Team	100
1989 College World Series Team	101
2004 College World Series Team	102
2009 College World Series Team	103
2012 College World Series Team	104
2015 College World Series Team	105
2018 College World Series Team	106
2019 College World Series Team	107
NCAA Tournament History	
Conference Tournament History	110
All-Americans	
All-Conference Selections	
AII-SWC/AII-Tournament	
MLB Draft Picks	114-115
#ProHogs	
All-Time Lettermen	
Team Records	
Individual Records	
Career Batting Records	
Season Batting Records	
Career Pitching Records	
Season Pitching Records/Freshman Reco	
Year-by-Year Results	
Record by Date	
Year-by-Year Hitting	
Year-by-Year Pitching	
Year-by-Year Leaders	
Arkansas vs. All Opponents	
Game-by-Game Series Results	
All-Time Results	156-166

CREDITS

EDITORIAL

Arkansas Communications Department

EDITORS

Oliver Grigg Kyle Parkinson

COVER & SPREAD DESIGNS

A.J. Enloe

ASSISTANT EDITORS

Kevin Trainor, Michael Minshew, Mike Cawood, Mario Bravante, Jessica Simms, Jimmy Sanchez, Taylor McGillis, John Thomas, Jeri Thorpe

PHOTOGRAPHY

Walt Beazley

CONTRIBUTING PHOTOGRAPHY

Gunnar Rathbun, Rhett Hutchins, Danny Parker, Pete Emerson, Michael Zagaris, Ron Vesely, Miles Kennedy, Skip Milos, Mark Cunningham, Detroit Tigers, Boston Red Sox, Chicago White Sox, Miami Marlins, Cincinnati Reds, Minnesota Twins, Tampa Bay Rays

PRINTED BY

PittCraft

All names, nicknames, logos and other indicia referring to the University of Arkansas are trademarks owned and protected by the university. Any unauthorized use of the university's trademark is strictly prohibited.

THE UNIVERSITY

Razorback Communications	168
Razorback Sports Properties	169
Chancellor Dr. Joseph E. Steinmetz	170
Faculty Representative Gerald Jordan	171
Director of Athletics Hunter Yurachek	172-173
Baseball Support Staff	174
Razorback Foundation, Inc	175



GENERAL INFORMATION	
Location	Fayetteville, Arkansas
Founded	1871
Enrollment	27,558
Nickname	Razorbacks
School Colors	Cardinal (PMS 201) and White
Conference	Southeastern (Western Division)
System President	Dr. Donald R. Bobbitt (Arkansas, 1980)
Chancellor	Dr. Joseph E. Steinmetz (Central Michigan, 1977)
Faculty Athletic Rep	Gerald Jordan (Arkansas, 1970)
Athletics Website	ArkansasRazorbacks.com
	(479) 575-5151
Athletic Department Phone	(479) 575-6533
RAIIM-WAI KER STADIIIN	1

BAUM-WALKER STADIUM	
Home Facility	Baum-Walker Stadium at George Cole Field
	10,737 (8,237 Chairbacks)
Largest Crowd	12,167 vs. Missouri State (June 6, 2015)
	April 13, 1996
	May 3, 1996
	LL - 320, LC - 375, CF - 400, RC - 365, RL - 312
Surface	Grass

COACHING CTAFF	
COACHING STAFF	D V H (A-l 1000)
Head Coach	
Record at Arkansas Overall Division I Record	1 020-546 (26 spacens 651)
Overall as a Head Coach	
Van Horn's DI Postseason App. (Total/at UA)	
Van Horn's College World Series Appearance	
	2; Ark: 2004, 2009, 2012, 2015, 2018, 2019)
Assistant Coach/Recruiting Coordinator	
Pitching Coach	
Volunteer Assistant Coach	Bobby Wernes (Arkansas, 2018)
Student Assistants	DJ Baxendale, Marshall Denton
Dir. of Baseball Operations	
Athletic Trainer	Corey Wood (East Carolina, 2008)
Strength & Conditioning	Blaine Kinsley (Lenoir-Rhyne, 2010)
Director of Video and Scouting	Zach Barr
Graduate Managers	
M	Ben Breazeale, Shane Opitz
Managers	Josn Langnam, John McElroy
-	Matthew Schluterman, Mason Schultz

HISTORY
First Year of Arkansas Baseball
Years of Varsity Baseball at Arkansas
All-Time Program Record
All-Time Conference Record/Years
SWC: 264-205 (.563)/24
Combined: 681-598 (.532)/52 Conference Titles/YearsSEC Overall: 2/1999, 2004
SEC Western Division: 6/1999, 2004, 2007, 2011, 2018, 2019
SWC: 2/1989, 1990
Conference Tournament Record/YearsSEC: 34-42 (.447)/24
SWC: 18-25 (.419)/14
Combined: 52-67 (.437)/38 Conference Tournament Titles/YearsSEC: None
·
SWC: 1/1985 NCAA Postseason Appearances31
(1973, 79-80, 83, 85-90, 95-96, 98-99, 2002-15, 2017-19)
NCAA Postseason Record
College World Series Appearances
(1979, 1985, 1987, 1989, 2004, 2009, 2012, 2015, 2018, 2019)
College World Series Record15-20 (.429)
NCAA Super Regional Appearances8
(2002, 2004, 2009, 2010, 2012, 2015, 2018, 2019)
NCAA Super Regional Record13-8 (.619)
NCAA Regional Appearances
NCAA Regional Record
Best NCAA Finish
Dest Nonn i illisii1717 aliu 2010 Natioliai kulillei up

TEAM INFORMATION

2020 Overall Record	11-5
Home	11-2
Away	0-0
Neutral	
SEC Record	N/A
SEC Tournament	N/A
SEC Finish	N/A
Postseason	N/A
Lettermen Returning/Lost	23/7
Position Starters (including DH) Returning/Lost/	6/3
Pitchers Returning/Lost	19/ ⁻
Newcomers	19

TOP RETURNING PLAYERS

Christian Franklin	OF	Jr.	.381 BA, 24 H, 4 2B, 1 3B, 3 HR, 11 RBI
Matt Goodheart	INF	Sr.	.302 BA, 14 R, 19 H, 3 2B, 3 HR, 18 RBI
Robert Moore	INF	So.	.317 BA 10 R,, 20 H, 2 2B, 2 HR, 17 RBI
Casey Opitz	С	Sr.	.302 BA, 16 H, 6 2B, 1 3B, 1 HR, 11 RBI
Braydon Webb	OF	R-Sr.	.340 BA, 14 R, 17 H, 1 HR, 6 RBI

TOP RETURNING PITCHERS

Caleb Bolden	RHP	R-Jr.	1-0, 1.12 ERA, 8.0 IP, 7 K, 0 SV
Connor Noland	RHP	Jr.	2-0, 2.00 ERA, 18.0 IP, 19 K, 0 SV
Peyton Pallette	RHP	So.	0-0, 1.59 ERA, 5.2 IP, 3 K, 1 SV
Elijah Trest	RHP	Jr.	0-0, 1.93 ERA, 9.1 IP, 10 K, 0 SV
Zebulon Vermillion	RHP	Sr.	1-0, 0.00 ERA, 7.1 IP, 12 K, 1 SV

TOP NEWCOMERS

Jalen Battles	IF	Jr.	San
Lael Lockhart	LHP	Sr.	
Brady Slavens	IF	Jr.	0la ¹
Cayden Wallace	IF/OF	Fr.	Gr
Jaxon Wiggins	RHP	Fr.	
Nate Wohlgemuth	RHP	Fr.	

San Antonio, Texas (McLennan CC) Friendswood, Texas (Houston) Olathe, Kan. (Johnson County CC) Greenbrier, Ark. (Greenbrier HS) Roland, Okla. (Roland HS) Owasso, Okla. (Owasso HS)



OF Christian Franklin enters the season as one of the nation's highest rated prospects after hitting .381 with a team-best 21 runs scored and eight extra-base hits in just 16 games in 2020.







DAVE VAN HORN

Head Coach • 19th Season • 4 SEC Championships 8 Career CWS Appearances • 20 Career NCAA Appearances

2

After 18 years as head coach of the Razorback Baseball program, Dave Van Horn has continued to elevate Arkansas into one of the nation's premier teams year in and year out. Over his 18 seasons as head Hog, Van Horn has led Arkansas to six College World Series appearances, 16 NCAA Tournament berths, one Southeastern Conference overall title, five SEC Western Division championships and a total of 700 wins, averaging more than 40 wins a season, before the shortened 2020 campaign.

Ever since returning to his alma mater in 2003 to take over for retiring SEC legend Norm DeBriyn, Van Horn has continued to successfully field nationally competitive teams, while also grooming numerous All-Americans, all-conference and future Major League players.

Under his guidance, 31 Razorbacks have been named All-Americans, 48 as All-SEC players, and 111 have been picked in the MLB Draft. Those draft picks are the third-most among all active head coaches in the SEC.

Van Horn is the second-winningest coach in Arkansas history with 700 wins entering the 2021 season. In 2018, with a win at San Diego State, Van Horn became only the second active head coach in the SEC with 600 or more wins at their current school. In the last game of the 2020 season, Van Horn's club picked up victory No. 700 for the skipper.

Including his years at Nebraska, Northwestern State and Central Missouri State, Van Horn has racked up 1,071 wins at four-year institutions, which is 15th-most among all active coaches. He is also one of 10 active coaches with 1,000 or more wins at four-year schools.

The highly decorated coach has both individual and team honors throughout his 31-year coaching resume, beginning at Texarkana (Texas) Community College all the way through the present. Individually, he has been named national coach of the year twice, regional coach of the year twice and conference coach of the year four times. His teams have made eight College World Series appearances, tying for the most among all active head coaches, won five outright conference championships, a Division II National Championship and made 19 trips to the NCAA Tournament in the last 20 years. Van Horn is one of only 11 coaches in NCAA history to lead two programs to the College World Series.

Since joining the Razorbacks as head coach, Van Horn has led his teams to an SEC Championship, five SEC Western Division titles, 16 NCAA Tournament berths and six College World Series appearances. His players have earned 31 All-America honors, 48 All-SEC nods, 136 SEC Academic Honor Roll spots, 15 Academic All-District accolades and two Academic All-America praises. Not resting on his laurels, Van Horn has kept his competitive juices flowing as he seeks to bring a national championship to his alma mater.

Not only have his players flourished in collegiate baseball, but several have gone on to solid professional baseball careers. More than 117 former players have signed professional contracts, including former Razorback standouts Dallas Keuchel, James McCann, Andrew Benintendi, Logan Forsythe, Drew Smyly, Brett Eibner, Craig Gentry, Mike Bolsinger, Zack Cox, and Jess Todd.

In 2020, there were 11 former Hogs that are on active MLB rosters, including Brian Anderson (Miami), Andrew Benintendi (Boston), Logan Forsythe (Miami), Dallas Keuchel (Chicago WS), James McCann (Chicago White Sox), and Blake Parker (Philadelphia). Keuchel became the second Razorback to win a Cy Young Award when he won the AL Cy Young Award following a spectacular 2015 season. He won his first World Series with the Astros in 2017.

Benintendi, another Van Horn pupil that has taken the MLB scene by storm, shows the caliber of players coming out of Arkansas isn't slowing down. After a meteoric rise through the minor league ranks, Benintendi has already played in three postseasons with the Boston Red Sox and finished second in the American League Rookie of the Year voting in 2018. The former Hog hit 20 home runs and stole 20 bases in 2017 to become the youngest left fielder to achieve the feat since Barry Bonds in 1987. He was also the third Red Sox rookie to have that kind of campaign, joining Normal Garciaparra and Ellis Burks.


Van Horn was successful from the moment he took over the program from legendary head coach Norm DeBriyn in 2003. During his first season, Van Horn guided his inaugural squad to both the SEC and NCAA Tournaments. His team was ranked in all four major baseball polls throughout the year and picked up series wins at No. 6 South Carolina and No. 5 Auburn.

The success of the program and Van Horn's no-nonsense approach to his team has endeared him to the Razorback faithful. The Arkansas fan base has grown steadily since Van Horn was given the reins of the program and three renovations have been completed at Baum-Walker Stadium since his arrival to accommodate the growing numbers.

For the 16th-straight year, Arkansas placed in the top five of the nation in total and average attendance after the 2020 season. With 8,953 fans per game over 13 home dates, a total of 116,387 fans visited Baum-Walker Stadium, good for second in the country in both categories.

Baum-Walker Stadium, already one of the nicest collegiate baseball parks in the nation, has grown with the addition of nearly 5,000 chair back seats, 32 luxury boxes and now has a capacity of 10,737. Prior to the 2016 season, a 71 by 25.5 foot videoboard was installed to dramatically improve in-game experience and is one of the largest videoboards in the country.

One of the things that Van Horn is known for is recruiting fundamental players and molding



A || DAVE VAN HORN

them into the stars of tomorrow. In his first season with Arkansas, only two Razorbacks were taken in the Major League Baseball first year player draft. That number has grown significantly over the years with a school-record 11 players being drafted in the 2013 MLB Draft. Five of Arkansas' stars, Nick Schmidt (2007), Logan Forsythe (2008), Zack Cox (2010), Ryne Stanek (2013) and Andrew Benintendi (2015) were selected in the first round of the draft and 47 players have been picked in the first 10 rounds since he took over, with Dominic Fletcher (2nd, Arizona), Isaiah Campbell (2nd, Seattle), Matt Cronin (4th, Washington), Jack Kenley (8th, Detroit), Jacob Kostyshock (8th, Colorado) and Cody Scroggins (9th, Boston) all going in the top-10 rounds in the 2019 draft.

Heston Kjerstad (1st, Baltimore) and Casey Martin (3rd, Philadelphia) were the most recent Hogs to join that group during the 2020 draft. Kjerstad was selected second overall by the Orioles, the highest a Razorback has been drafted since Jeff King went No. 1 overall to the Pittsburgh Pirates in 1986.

Despite a shortened 2020 season, the Razorbacks were on their way to another strong showing, posting an 11-5 record before starting SEC action. Arkansas started the season on a 7-0 run, sweeping the first two opponents over the first two weeks of play, then won each of the last four games of the year.

Van Horn had arguably the best hitter in collegiate baseball in 2020 in Heston Kjerstad, who led the team in seven offensive categories, while also leading the SEC in hits (30), total bases (53) and slugging percentage (.791), finishing second in batting average (.448). Kjerstad as recognized as the conference's best hitter by D1 Baseball following the shortened season, entering the year as a unanimous First Team Preseason All-American and a member of the USA Baseball Golden Spikes Award Preseason Watch List.

Arkansas had three earn Preseason All-America honors heading into the 2020 season in Kjerstad, Casey Martin and Casey Opitz. The trio was also joined by Matt Goodheart in earning First Team Preseason All-SEC accolades, the most of any school in the conference.

In 2019, Van Horn's Hogs put together another stellar campaign, ending in a 46-20 overall record, with a whopping 33 wins coming at Baum-Walker Stadium. The Razorbacks went 20-10 in conference action, claiming a share of the SEC West Division title and the No. 2 overall seed in the SEC Tournament.

Arkansas was selected as one of eight national seeds to host throughout the NCAA Regionals and NCAA Super Regionals, slotted at fifth for the second consecutive season. It was the eighth time Baum Stadium was selected as a postseason host site and first time in program history to do so in three-straight seasons.

The Razorbacks blew through regional action with an 11-5 win over Central Connecticut, followed by a pair of 3-1 & 6-0 victories over TCU for a sweep of opening weekend of postseason play. Arkansas faced a familiar foe in the Super Regional round, taking on Ole Miss in Fayetteville, rolling in game one, 11-2. After falling, 13-5, in game two, the Razorbacks pounced on the Rebels early in the winner-take-all contest and made Baum-Walker Stadium party central, finishing off Ole Miss, 14-1, to clinch a berth to the College World Series.

Van Horn made his eighth overall appearance in Omaha, sixth with the Hogs, giving Arkansas 10 trips in its illustrious history. It was the first time Arkansas had made the College World Series in back-to-back years.

The 2019 squad was a special group, as a program-high nine were All-SEC honorees, with six earning second-team honors: Trevor Ezell (1B), Casey Martin (SS), Dominic Fletcher (OF), Heston Kjerstad (OF), Matt Goodheart (DH) & Matt Cronin (RP), three on the all-freshman team: Patrick Wicklander (SP), Connor Noland (SP) & Christian Franklin (OF), with Ezell and Fletcher also landing on the SEC All-Defensive Team. Senior starting pitcher Isaiah Campbell was a consensus All-American, earning first team honors from the ABCA to go with his five second team accolades. He was joined by Matt Cronin with five All-America awards, one for Jack Kenley and a Freshman All-America nod for Connor Noland.

The 2018 season was, arguably, Van Horn's best as the Razorback skipper, winning 48 games and reaching the College World Series Finals for the first time in his career and second time in program history (1979). The 48 wins was the most for any Van Horn-led team in Arkansas history and the Hogs made a near impeccable run through the NCAA Tournament.

The Razorbacks, the No. 5 overall seed, went a perfect 3-0 through the NCAA Fayetteville Regional defeating Oral Roberts, Southern Miss, and Dallas Baptist to reach their seventh NCAA Super Regional in school history. In the next week, the Hogs secured their spot in Omaha for the ninth time in school history, winning a three-game series with SEC-foe South Carolina, 2-1.

In Omaha, Arkansas barreled through the winner's bracket, defeating Texas, Texas Tech, and defending national-champion Florida for a spot in the finals. Arkansas won the first game of the finals against Oregon State, but the Beavers came out on top in games two and three. Nonetheless, the state of Arkansas was well-represented on the national stage as the

Razorbacks are now one of only 14 teams with five or more College World Series appearances since the year 2000.

Seven different Razorbacks earned either All-American or All-SEC status at the end of the season, including Carson Shaddy, Heston Kjerstad, Blaine Knight, Casey Martin, Eric Cole, Grant Koch, and Dominic Fletcher. Shaddy was named an All-America Third Team player by D1Baseball. com and was the only All-SEC first teamer on the squad. Right-handed pitcher Blaine Knight was named a First Team All-American by D1Baseball.com and Second Team All-American by the National College Baseball Writers' Association (NCBWA). Heston Kjerstad and Casey Martin both turned in one of the best seasons by a freshman duo in the nation and were named consensus All-Americans by Collegiate Baseball, the NCBWA, and D1Baseball.com.

Along with the numerous postseason honors, Kjerstad was named the SEC Freshman of the Year after hitting .332 over 69 games with an Arkansas freshman record 87 hits, 14 home runs, and 145 total bases. Martin turned in nearly identical numbers, leading the team with a .345 average over 67 games and matching Kjerstad with 87 hits of his own. He hit 13 home runs and drove in 49 RBIs, while stealing eight bases.

A year after missing the NCAA Tournament for the first time since becoming head coach at Arkansas, Van Horn was determined to not only right the ship in 2017, but return to the high level of success that the Razorbacks have enjoyed for decades.

A 19-game turnaround translated to a 45-win season for the Razorbacks, their seventh 40-win season in the last 10 years. Arkansas also hosted an NCAA Regional for the first time since 2010, reaching the final game against Missouri State in what was the sixth regional ever played at Baum Stadium.

A pivotal part of the season that led to that regional host came in the final month at the SEC Tournament. After multiple delays led to Arkansas not even playing its first game until two days after the scheduled date, the Hogs battled back from a first round loss to Mississippi State to run the table and reach the tournament final for the first time since 2007 and fourth time in school history.

The tournament turned out to be the Chad Spanberger show as he earned tournament MVP honors with two multi-home run games and tournament single-game records for home runs (3 vs. Auburn) and RBIs (7 vs. Auburn). In the five games of the tournament, Spanberger led all players with 10 RBIs, three doubles, five home runs, and 26 total bases.

Arkansas led all SEC teams during the season and finished tied for ninth in the nation with 83 home runs. Spanberger led the team with 20 home runs, good for second in the SEC and ninth in the nation. He was just the sixth player in program history to hit 20 or more home runs in a single season.

Across the board, Arkansas' hitters were among the best in the country in 2017. Joining Spanberger, catcher Grant Koch (13), and outfielder Dominic Fletcher (12) also hit 10 or more home runs, making Arkansas one of two teams in the SEC to have three players with 10 or more home runs. For Fletcher, his 12 home runs were just one less than the Arkansas freshman record for home runs in a season as he not only earned an SEC All-Freshman Team nod, but was also named a Freshman All-American by the National College Baseball Writer's Association (NCBWA) and Baseball America.



DAVE VAN HORN |



With the monstrous final month performance by Spanberger, he joined five other Razorbacks that were drafted in the 2017 MLB First-Year Player Draft. Trevor Stephan (3rd round, New York Yankees) led the class, followed by Spanberger (6th round, Colorado), Cannon Chadwick (9th round, New York Mets), Dominic Taccolini (10th round, San Diego), Blaine Knight (29th round, Texas), and Josh Alberius (36th round, Miami). Knight opted to return to Fayetteville for his junior season.

The 2015 season might have been one of the most memorable in Razorback history. Arkansas rebounded from a 15-15 record on April 4 to win 18 of their final 25 regular season games and surge into postseason play. After going 2-2 in the SEC Tournament, the Hogs became one of five teams in the country to advance to 14 consecutive NCAA Tournaments, claiming the No. 2 seed in the Stillwater Regional hosted by Oklahoma State.

In what is likely Van Horn's best coaching job in his 27-year career, the Razorbacks went 3-0 in the Stillwater Regional and came back home to host the second Super Regional in program history, knocking off Missouri State in three games for the most improbable College World Series appearance in Arkansas' storied history. Van Horn made his sixth trip to Omaha, including his fourth as the Razorback skipper. He currently has the second-most College World Series appearances among all head coaches in the SEC.

During the run to Omaha, sophomore outfielder Andrew Benintendi put together arguably the finest season in Razorback history. Benintendi became the first Arkansas player to win the Golden Spikes Award, given annually to the nation's best amateur player. He also won the Dick Howser Trophy and was named Baseball America Player of the Year and Collegiate Baseball Player of the Year as the nation's best collegiate player.

Benintendi became just the third player in SEC history to lead the league in home runs and batting average as he joined Rafael Palmeiro (Mississippi State, 1984) and Jeff Abbott (Kentucky, 1994) as the only players in conference history to accomplish the feat. He became the first player in school history to lead the nation in home runs (20) and became the first Division I player since 2009 to hit 20 home runs and steal 20 bases in one season. His historic season was capped by being selected No. 7 overall by the Boston Red Sox in the 2015 MLB Draft, then the highest a Razorback has been drafted since Jeff King went No. 1 overall in 1986.

The 2015 Razorbacks finished 40-25, the sixth time in the past seven seasons that Arkansas won 40 or more games. Four players were selected in the MLB Draft, including Benintendi, and four Razorbacks earned conference honors. Benintendi was named the SEC Player of the Year while relief pitcher Zach Jackson was named First Team All-SEC, third baseman Bobby Wernes earned SEC All-Defensive Team honors and right-handed pitcher Keaton McKinney was named to the SEC All-Freshman Team.

The Razorbacks finished 2015 at No. 2 in the country in average attendance for the third straight year with 8,290 fans per game. The 12,167 fans that attended the June 6 Super Regional game against Missouri State was the largest crowd in stadium history and the third-largest Super Regional crowd in NCAA history. Arkansas also set school records for actual attendance and tickets sold for a single game during the 2015 season.

In 2014, Van Horn led the Razorbacks to their 13th consecutive NCAA Tournament, making the program one of seven teams in the country to advance to the NCAA Tournament each of the last 13 seasons. Arkansas surged into the SEC Tournament as the No. 7 seed after winning six of its final seven regular season games. The Razorbacks made plenty of noise in Hoover, defeating Texas A&M in the opening round, before knocking off No. 10 Ole Miss twice and advancing to the semifinals against LSU.

Arkansas then received an at-large bid to the NCAA Charlottesville Regional as the No. 2 seed and defeated Liberty and Bucknell to advance to the program's sixth-straight regional final, but the Razorbacks saw their season come to an end against Virginia, who finished as the National Runner-up in Omaha.

Arkansas continued to push its best talent to the next level following the season, as six players were taken in the 2014 Major League Baseball First-Year Player Draft, with five of those signing professional deals.

Following the 2014 season, Van Horn's coaching duties were far from finished as he became the manager of the USA Baseball Collegiate National Team. Leading the best collegiate players in the country against some of the top teams in the world, Van Horn and Team USA battled Chinese Taipei in a five-game series, Japan in a three-game set and made trips to The Netherlands and Cuba. The squad finished with an overall record of 18-8-2 and captured the Haarlem-Honkbal Week Championship in The Netherlands after defeating Japan 6-3 in the title game. It was the second time Van Horn donned the Stars and Stripes in his coaching career, as he served as an assistant coach on the Collegiate National Team in the summer of 2011.

Arkansas finished the 2013 season with a 39-22 record and an 18-11 mark in SEC play. The Razorbacks' 18 wins in league play were the most since 2010 and Arkansas won seven of 10



conference series for the first time since the 2004 season. The Razorbacks reached the regional final of the NCAA Manhattan Regional. After dropping the opening game of the regional to Bryant, Arkansas bounced back with victories over Wichita State and Bryant before falling to host school Kansas State in the regional championship.

Following the season, Arkansas set a school record with 11 players taken in the 2013 Major League Baseball First-Year Player Draft. The 11 players drafted also was the most in the country, as 10 of those went on to sign professional contracts.

For the third time in his Arkansas tenure, Van Horn guided the Razorbacks to Omaha and the College World Series in 2012. Arkansas used a dominant pitching staff, timely hitting and strong defense to win the Houston Regional and Waco Super Regional to advance to the seventh College World Series in program history. The Razorbacks won their first two games of the College World Series and finished in a tie for third, equaling the second-best finish to a season in school history. Arkansas finished the season with a 46-22 record, the most wins for UA under Van Horn and the sixth-highest single-season win total in school history. The Razorbacks also won 40 games for the fourth straight season and for the 18th time in program history. Arkansas finished the season ranked in the top six in all four of the major college baseball polls, including a No. 3 national ranking in the USA Today/ESPN Coaches Poll, the NCBWA poll and the Collegiate Baseball poll.

Arkansas had a knack for winning the close games in 2012. The Razorbacks played 32 games decided by one or two runs and went 19-13 in those games. Arkansas was 14-9 in one-run games during the 2012 season and had a streak of seven straight one-run victories late in the season. Six of the Razorbacks' seven wins in the NCAA Tournament were by one run, including a pair of 1-0 victories.

Van Horn reached a milestone as the Razorback head coach in 2012 as he earned his 400th win at Arkansas during UA's NCAA Tournament run. Van Horn's 400th win was a significant one as it came against Rice in the Houston Regional. The 1-0 victory over the eighth-ranked Owls put the Razorbacks in the driver's seat of the regional, which they would eventually win with a 5-1 win over Sam Houston State.

In what many people saw as a rebuilding season in 2011, Van Horn guided the Razorbacks to the program's fourth SEC Western Division championship and to the NCAA Tournament. After posting a 38-20 overall record through the SEC Tournament, the Razorbacks were sent to the NCAA Tempe Regional hosted by Arizona State. After dropping its opening game of the regional, Arkansas rallied to reach the regional championship game before eventually falling to the Sun Devils. Arkansas finished the season with a 40-22 record and closed the season ranked in the top 25 of every major poll with an RPI of 14.

Van Horn led Arkansas to the NCAA Tournament for the ninth consecutive year in 2010. The

A || DAVE VAN HORN

Razorbacks also reached the Super Regional round in back-to-back years for the first time in program history. On the strength of a 40-18 record after the SEC Tournament, the Razorbacks were selected to host an NCAA Regional for the fifth time in school history. Arkansas advanced to the Super Regionals with a 7-2 victory over Washington State in a winner-take-all regional championship game. In the Super Regionals, the Razorbacks went toe-to-toe with the tournament's top seed, Arizona State, on its home field. Arkansas lost a pair of 12-inning heartbreakers to finish the season with a 43-21 record.

Van Horn achieved three coaching milestones during the 2010 regular season. The Razorback skipper picked up his 300th win at Arkansas on April 9 in an 8-3 win over Mississippi State. On February 27 in a 10-8 win over Troy, Van Horn earned his 600th win as a Division I head coach. He recorded career win No. 900 on May 21 in a 4-3 victory at Vanderbilt.

For the second time in his Razorback coaching career, Van Horn and his team made the ultimate postseason push and collected the program's sixth trip to Omaha for the 2009 College World Series. Rebounding from a late-season slump, Arkansas advanced to the semifinals of the SEC Baseball Tournament, before earning its eighth-consecutive berth into an NCAA Regional. Supported by their fans, the Razorbacks hit the road and swept their way through the Norman Regional and Tallahassee Super Regional, besting Washington State and national seeds Oklahoma and Florida State along the way. In Omaha, Arkansas won two games and tied for a third-place national finish, equaling the 1985 team for the second-best finish in program history.

The 2009 regular season had its share of highlights, too. The Razorbacks jumped out to an 8-0 start in SEC play for the first time in program history. The club achieved another first when Collegiate Baseball released its April 6 poll with Arkansas ranked No. 1, the first top ranking by any publication in program history. Arizona State was also ranked No. 1 the same week in a different poll and were coming to Fayetteville for a pair of midweek games, marking the first No. 1 vs. No. 1 matchup at Baum Stadium. Arkansas solidified its top billing by knocking off the Sun Devils in both games.

In the finale against Arizona State, the Razorbacks had the support of a then-Baum Stadium-record 11,014 fans. That number is a significant reminder of the traditionally strong attendance figures for the Arkansas baseball team. In 2009, the Razorbacks finished No. 2 in national attendance with an average of 7,906 fans per game.

Hitting was the focal point in some seasons, while pitching dominated in others, but Van Horn knows that to accomplish his ultimate goal it takes a total team effort. In 2007, Arkansas won the Razorbacks' third SEC Western Division title, when they went 18-12 in league play. The Razorbacks were 43-21 overall, hosted their fourth NCAA Regional and finished the season No. 18 in the final Collegiate Baseball rankings.

That team was one of Van Horn's best in terms of individual pitching prospects. Two-time first-team All-American Nick Schmidt was taken by the San Diego Padres in the first round of the MLB Draft (No. 23 overall). Right-handers Jess Todd and Duke Welker were each taken in the second round by St. Louis and Pittsburgh, respectively. Todd also earned second-team All-America honors.

Schmidt's success on the mound was a continuation of his 2006 season, when the lefty was named the SEC Pitcher of the Year by the league coaches. The Razorbacks went 39-21 that season and hosted another NCAA Regional.

A hot start to the 2005 season had the Razorbacks ranked as high as No. 5 nationally as they opened the year 20-2, but a rash of bad luck sidetracked what was shaping up to be a magical year. Despite the setbacks, the Razorbacks did come just a breath away from pulling one of the nation's biggest upsets as they won their first two games at the NCAA Austin Regional. Arkansas would go all the way to the final game of the regional before losing to eventual national champion Texas.

Arkansas' 2004 season was one for the history books as the Razorbacks won 45 games, shared the SEC regular-season title, hosted NCAA Regional and Super Regional games and made its fifth appearance at the College World Series. The following all came true despite the Razorbacks getting picked to finish last in the SEC's Western Division by the league coaches. Along the way, Arkansas won 19 SEC games, swept a weekend series in Baton Rouge, Louisiana against No. 2 LSU and dispatched a tough Florida State team in the Super Regional in two games. The Razorback sweep of LSU was the first time since 1988 that the Tigers had been swept at home by a conference opponent. The Razorback accomplishments led to a top 10 finish in all four major collegiate baseball polls, including a No. 6 ranking by Baseball America.

Prior to taking the helm of the Arkansas program on June 21, 2002, Van Horn enjoyed a very successful five-year run as the head coach at the University of Nebraska. In a short period of time, he built a once-fledgling program into a national powerhouse. Prior to his arrival, the Cornhuskers had made just four postseason appearances in 108 years of baseball

history. With their new skipper on the bench, Nebraska went to four NCAA Tournaments and two College World Series.

During his stint with Nebraska, Van Horn amassed a 214-92 (.699) record, won three consecutive Big 12 Tournament titles and earned Nebraska's first regular-season conference title in 51 years. He was twice named the American Baseball Coaches Association's Midwest Region Coach of the Year and posted back-to-back 50-win seasons in 2000 and 2001. In his second season with Nebraska, Van Horn guided his club to its first NCAA Tournament berth in 18 years after it won the Big 12 Tournament, its first title of any kind in nearly 50 years.

Similar to what he has done at Arkansas, Nebraska's players shined with Van Horn at the helm. The Cornhuskers had at least one player named a finalist for national player of the year honors in three seasons including a pair of Dick Howser Award Finalists. Seven players were named first-team All-America and 26 earned All-Big 12 accolades including a school-record nine in 2000. The Cornhuskers also excelled in the classroom with 30 Phillips 66 Academic All-Big 12 selections (21 first-teamers) and seven players named academic all-district.

Prior to his move to Nebraska, Van Horn coached three seasons with Northwestern State in Natchitoches, Louisiana, his first foray as a head coach in Division I. He went 106-65 (.620) in those three seasons and won two Southland Conference regular-season titles (1995 and 1997). Each title also earned him Southland Conference Coach of the Year honors.

Van Horn spent one season at the Division II level, coaching Central Missouri State in 1994, and his effects there were awe-inspiring. Taking the reins of the program with just six weeks of preparation before the season, the Mules got off to a quick start by winning 12 of their first 13 games and eventually put together a 21-game winning streak. CMSU won the MIAA Conference Championship and the tournament title before eventually dominating at the NCAA Championships to win the school's first national championship. In 2000, Central Missouri honored Van Horn and his 1994 team by inducting them into the Central Missouri State Hall of Fame.

The storied career of Van Horn as a head coach began with a humble start at Texarkana (Texas) Community College in 1989. In five seasons with the Bulldogs, Van Horn guided Texarkana to a 214-72 (.748) record. He set records for single-season wins in four of his five seasons, beginning with his first, and guided his 1992 squad to the NJCAA Texas Eastern Conference Championships.

Prior to his first stint as a head coach, Van Horn worked with the man he replaced at Arkansas, DeBriyn, for four seasons as a graduate assistant, assisting the Razorbacks to a pair of College World Series. Arkansas was 184-71-1 (.721) while he was a GA and made the NCAA Regional Tournament in each of his four seasons.

Van Horn's playing career was spent in the infield, where he was a highly touted player. Two seasons at McLennan (Texas) Community College earned him All-America, Region 5 Player of the Year, all-conference and all-region honors. The standout defensive third baseman was drafted by the Chicago White Sox, but instead Van Horn transferred to Arkansas.

In one year with the Razorbacks, Van Horn earned All-Southwest Conference honors as well as the team's most valuable player and SWC Newcomer of the Year accolades. Following his junior year, the Atlanta Braves selected Van Horn in the 10th round of the 1982 draft. Van Horn would spend three seasons with the Braves organization before returning to Fayetteville to begin his coaching career.

Van Horn is married to the former Karen Lee. The couple has two daughters, Hollan and Mariel.



The Van Horn Family (L to R): Mariel, Karen, Dave, Hollan Clark, and Jacob Clark.

DAVE VAN HORN ||



THE DAVE VAN HORN FILE

PERSONAL

Born: Sept. 17, 1960

Hometown: Kansas City, Mo. Alma Mater: Arkansas (1988)

Masters of Science: East Texas State Univ. (1992)

Wife: Karen

Daughters: Hollan, Mariel

Named Head Coach at Arkansas: June 21, 2002

COACHING HISTORY

2003-Present Arkansas (Head Coach) 1998-2002 Nebraska (Head Coach)

1995-1997 Northwestern State (Head Coach) 1994 Central Missouri State (Head Coach)

1989-1993 Texarkana CC (Head Coach) 1985-1988 Arkansas (Graduate Assistant)

PLAYING HISTORY

1982-1984 Atlanta Braves Organization

1982 MLB Draft: 10th Round (Atlanta Braves)

1982 Arkansas

1980-1981 McLennan (Texas) Community College

HEAD COACH BY THE NUMBERS

1,285-629 (32 Yrs) Overall Record as Head Coach 1,071-557 (27 Yrs) Overall Four Year College Record

 1,020-546 (26 Yrs)
 Overall D1 Record

 700-389 (18 Yrs)
 Record at Arkansas

 214-92 (5 Yrs)
 Record at Nebraska

SEC Coach of the Year

106-65 (3 Yrs) Record at Northwestern State
51-11 (1 Yr) Record at Central Missouri State

214-72 (5 Yrs) Record at Texarkana Community College

COACHING HONORS

2004

2001 Baseball America National Coach of the Year 2001 BIG 12 Coach of the Year 2001 ABCA Midwest Region Coach of the Year 2000 ABCA Midwest Region Coach of the Year 1997 Southland Coach of the Year 1995 Southland Coach of the Year 1994 NCAA Division II Coach of the Year 1994 ABCA Central Region Coach of the Year

HALL OF FAME

Arkansas Sports Hall of Fame
 Winnetonka High School Hall of Fame
 Ban Johnson League Hall of Fame
 Central Missouri State Hall of Fame



VAN HORN'S CAREER NUMBERS							
Year	School	Record	Pct.	Conf.	Place	Tourn.	NCAA
1989	Texarkana CC	39-18	.684	NA	NA	NA	
1990	Texarkana CC	44-14	.759	NA	NA	NA	
1991	Texarkana CC	45-12	.789	NA	NA	NA	
1992	Texarkana CC	48-10	.827	NA	1st	NA	
1993	Texarkana CC	38-18	.678	NA	NA	NA	
	Totals	214-72	.748				
1994	Central Missouri St. <i>Totals</i>	51-11 <i>51-11</i>	.823 .823	15-1 <i>15-1</i>	1st (Div.) 	1st (4-1) 1 (4-1)	NCAA DII Champs
1995	Northwestern St.	37-15	.711	19-5	1st	DNP (0-2)	
1996	Northwestern St.		.557	14-16	2nd (Div.)	2nd (3-2)	
1997	Northwestern St.		.603	19-9	1st	DNP (0-2)	
1771	Totals	106-65	.620	<i>52-30</i>		3 (3-6)	
1000		04.00		10 10	711	DNO	DNO
1998	Nebraska	24-20	.545	10-13	7th	DNQ	DNQ
1999	Nebraska	42-18	.700	16-9	5th	1st (4-0)	NCAA (1-2)
2000	Nebraska	51-17	.750	21-9	2nd	1st (5-1)	NCAA (4-2)
2001	Nebraska	50-16	.758	20-8	1st	1st (4-0)	CWS (5-2)
2002	Nebraska <i>Total</i> s	47-21 <i>214-92</i>	.691 .699	16-11 <i>67-</i> 39	2nd 	2nd (3-1)	CWS (5-3) 4 (15-9)
	101a15	214-92	.099	01-39		4 (16-2)	4 (13-9)
2003	Arkansas	35-22	.612	14-16	6th West	T-7th (0-2)	NCAA (1-2)
2004	Arkansas	45-24	.652	19-11	T-1st Overall	4th (2-2)	CWS (6-3)
2005	Arkansas	39-22	.636	13-17	T-5th West	T-7th (0-2)	NCAA (2-2)
2006	Arkansas	39-21	.650	18-12	2nd West	T-7th (0-2)	NCAA (1-2)
2007	Arkansas	43-21	.672	18-12	1st West	2nd (3-1)	NCAA (2-2)
2008	Arkansas	34-24	.586	14-15	4th West	DNQ	NCAA (0-2)
2009	Arkansas	41-24	.631	14-15	4th West	4th (2-2)	CWS (7-2)
2010	Arkansas	43-21	.672	18-12	2nd West	T-7th (0-2)	NCAA (3-3)
2011	Arkansas	40-22	.645	15-15	1st West	T-3rd (2-2)	NCAA (2-2)
2012	Arkansas	46-22	.676	16-14	T-2nd West	T-9th (0-2)	CWS (7-3)
2013	Arkansas	39-22	.639	18-11	2nd West	T-3rd (2-1)	NCAA (2-2)
2014	Arkansas	40-25	.615	16-14	4th West	T-3rd (3-2)	NCAA (2-2)
2015	Arkansas	40-25	.615	17-12	3rd West	T-5th (2-2)	CWS (5-3)
2016	Arkansas	26-29	.473	7-23	7th West	DNQ	DNQ
2017	Arkansas	45-19	.703	18-11	2nd West	2nd (3-2)	NCAA (3-2)
2018	Arkansas	48-21	.696	18-12	T-1st West		CWS Runner-Up (9-3)
2019	Arkansas	46-20	.697	20-10	T-1st West	T-5th (1-2)	CWS (5-3)
2020	Arkansas	11-5	.688	0-0			
	Totals	700-389	.643	273-232		15 (22-27)	16 (57-38)
Career	Totals	1,285-629	.671	407-302		45-36 (.556)	72-47 (.605)

A || COACHING STAFF



NATE **THOMPSON**

Assistant Coach • Recruiting Coordinator 2 College World Series 4 NCAA Super Regionals • 5 NCAA Regionals

30

Nate Thompson wrapped up his third season as the assistant coach and recruiting coordinator for the Arkansas baseball team in 2020.

Despite a shortened season, the Arkansas bats were in a groove, racking up a .310 batting average through 16 games. The Razorbacks totaled 118 runs on 175 hits, with 33 doubles and 21 homers, which was an increase in hits (166), doubles (32) and home runs (17) through the first 16 games of 2019, with Thompson's hitters producing a clip of .310 with 130 runs during that span a year ago.

Thompson had arguably the best hitter in collegiate baseball in 2020 in Heston Kjerstad, who led the team in seven offensive categories, while also leading the SEC in hits (30), total bases (53) and slugging percentage (.791), finishing second in batting average (.448). Kjerstad was recognized as the conference's best hitter by D1 Baseball following the shortened season, entering the year as a unanimous First Team Preseason All-American and a member of the USA Baseball Golden Spikes Award Preseason Watch List.

Over the last three years with Thompson at the helm of the Razorback offense, Arkansas leads the SEC in 11 offensive categories, ranking in the top two in 15 different statistics, while ranking in the top six nationally in 10 of those numbers. From 2018-20, Arkansas leads the conference in batting average, on-base percentage, slugging percentage, weighted on-base average, on-base plus slugging percentage, runs, homers, extra-base hits, runs batted in, total bases and sacrifice flies.

Following an impressive offensive showing in his debut season at Arkansas, Thompson's hitters in year two were even better, racking up a .298/.489/.393 line at the plate in 66 games. The Razorbacks ranked 17th in the nation in scoring, averaging 7.4 runs per game, totaling 491 runs scored in 2019, good for ninth in the NCAA. The Hogs also ranked in the top-10 four other offensive categories: hits (seventh) with 679, doubles (sixth) with 142, homers (seventh) with 88 and slugging percentage (10th) at .489.

Arkansas had five starters hit above the team average, with designated hitter Matt Goodheart leading the way with a .345 clip with 70 hits. Four Hogs recorded 80+ hits, with outfielder Heston Kjerstad pacing the group with 87 hits, 31 for extra bases, including a team-high 17 home runs. Six of Thompson's hitters landed on All-SEC teams, with Trevor Ezell, Casey Martin, Dominic Fletcher, Heston Kjerstad and Matt Goodheart all earning second team accolades, with Christian Franklin getting the nod on freshman All-SEC team. Jack Kenley was also recognized in the postseason by D1 Baseball as a third team All-America honoree.

The Razorback bats helped propel Arkansas to its second consecutive share of the SEC West Division behind a 20-10 conference record. The Hogs earned a No. 5 National Seed for their postseason run, which featured a 3-0 sweep of the Regionals and a Super Regional that featured two wins over SEC foe Ole Miss by a combined score of 25-3. For

the second season under Thompson, Arkansas' season culminated in Omaha with the program's 10th overall trip to the College World Series.

Thompson's first year with the Razorbacks was nothing short of extraordinary as he guided one of the best hitting lineups in the nation in 2018 to a national runner-up finish at the College World Series. Led by freshman All-Americans Heston Kjerstad and Casey Martin, Arkansas, as a team, hit .296, its best season since 2010 and hit a school-record 98 home runs. The home runs were good for a tie for third most in the nation as five different Razorbacks notched 10 or more long balls during the season.

As for Martin and Kjerstad, the duo combined for a .339 batting average, 27 home runs and 107 RBI, which led all freshman duos in the SEC. Martin led the team with a .345 average, while Kjerstad led in home runs (14) and RBIs (58). Those home runs also led all freshmen in the SEC.

Centerfielder Dominic Fletcher also turned in a strong sophomore season under Thompson's tutelage as he recorded a .288 batting average with 10 home runs and 49 RBIs becoming the first Razorback with 10 or more home runs in his first two years since Rodney Nye in 1998. Fletcher went on to play for the Team USA Collegiate National Team, becoming the fourth hitter (Jeremy Eierman, Jake Burger, Tate Matheny) under Thompson's tutelage to don the Red, White and Blue.

As a team, Arkansas ranked in the top 25 in the country in sacrifice hits (42, 2nd), home runs (98, 3rd), hits (695, 4th), runs scored (482, 8th), walks (324, 12th), slugging percentage (.475, 13th), batting average (.296, 23rd) and runs per game (7.0, 23rd). The runs, RBIs and walks were Arkansas' best since 2000. In conference play, the Hogs were tops in batting average (.302), on-base percentage (.380), slugging (.486), hits (310), home runs (45), total bases (499) and sacrifice flies (19).

In 2017, his final season with Missouri State, Thompson helped it reach the NCAA Super Regionals as part of a 43-20 season and a Missouri Valley Conference championship. The Bears' offense hit .274 as a team and hit 80 home runs for the second-straight year. With Thompson on staff, Missouri State hit .270 or better in each of his three seasons and averaged just under seven runs per game. In his three years in Springfield, Thompson helped the Bears average a slash line of .287/.391/.453, while breaking the school record for walks in 2015 (317) and again in 2017 (351).

Thompson was a key reason for the emergence of All-American third baseman Jake Burger, who was taken 11th overall in the 2017 MLB First-Year Player Draft by the Chicago White Sox, and was the first player in Missouri State history to be selected in the first round. Burger led the Bears, offensively, last season, hitting .328 with 22 home runs, 65 RBIs, and a .648 slugging percentage. Burger was named a semifinalist for the Dick Howser Trophy and Golden Spikes Award for the second-straight year. He ranked second



COACHING STAFF ||





among all active Division I hitters with 47 career home runs, while his 241 career hits is the 11th-best total in Missouri State history. In 2017, he was named a first team All-American for the third consecutive season, becoming only the second player in MSU history to earn that distinction.

Shortstop Jeremy Eierman, another pupil of Thompson, put together his own All-American season in 2017, being named a first team All-American by Perfect Game/Rawlings as a shortstop. He hit .313 with 23 home runs and a team-leading 68 RBIs. His home runs were good for fifth nationally and he and Burger formed the nation's top home run hitting duo with 45 combined round-trippers. Eierman went on to get selected in the 2018 MLB Draft by the Oakland Athletics in the supplemental second round.

In 2016, the Bears blossomed at the plate under the tutelage of Thompson with an MVC-best .299 team batting mark-their top single-season average since 2009. MSU led the Valley in nearly every major offensive statistical category, including slugging (.500), on-base percentage (.391), runs scored (440), RBIs (412), doubles (121), triples (26), home runs (80) and total bases (1027). The Bears' 80 long balls ranked as the sixth-best total in club history, led by NCAA Division I home run leader Spencer Johnson (24), who earned All-America honors with Burger (21) after ranking No. 1 and No. 2 in the nation, respectively.

Three different position players signed professional contracts at the conclusion of Thompson's first season with the Bears, including MVC Defensive Player of the Year Joey Hawkins and all-MVC performer Dylan Becker, who signed with the St. Louis Cardinals, as well as first-team all-conference pick Tate Matheny, who agreed to terms with the Boston Red Sox after being selected in the fourth round of the MLB Draft. Johnson joined the group last year, signing with the Houston Astros after being selected in the 16th round of the 2016 MLB Draft. With Burger being drafted in 2017 and Eierman in 2018, Thompson has been responsible for the three highest draft picks in Missouri State history.

During the 2015 season, Burger became just the third Bear rookie, along with Mark Bailey (1980) and Bob Blakley (1974), in the 52-year history of the program to be selected for an All-America team (other than an all-freshman squad).

Additionally, Thompson's first full year with MSU produced one of the top recruiting classes in program history. Anchored by a home-grown crop of standouts that included nine players rated among the top 31 high school recruits in the state of Missouri by either Perfect Game USA or Prep Baseball Report, the Bears' 2015 recruiting class was ranked 35th in the nation by Collegiate Baseball. In 2016, Thompson was named the best recruiter in the Missouri Valley Conference by D1Baseball.com.

Thompson joined the Bears staff in July 2014 as MSU's lead hitting instructor and recruiting coordinator. An assistant coach at Hutchinson (Kan.) Community College for four years, Thompson filled the vacancy left by the retirement of Brent Thomas after 32 years of continuous service on the Bears' staff.

Thompson served as Hutchinson's primary hitting coach from 2011 through the 2014 season, helping lead the Blue Dragons to a pair of KJCCC West regular-season titles and two of the top five win totals in program history. Hutchinson broke 17 team or individual school records during a 43-17 campaign that saw it rank among the NJCAA's top 20 nationally in 14 offensive statistical categories. In 2014 alone,

Thompson helped mentor outfielder Matt Jones, a 25th round selection of the Los Angeles Dodgers in the 2014 MLB Draft, Jayhawk West Most Valuable Player Jake Schleppenbach and national pitcher of the year Kyle Simonds, who became the first player in Hutchinson history to earn first-team All-America recognition.

Over his four-year stint as an assistant coach in Hutchinson, Thompson helped steer a program that averaged 35 wins per season while posting a .613 winning percentage and producing 23 All-Jayhawk West Division selections, eight of which went on to earn NJCAA All-Region VI honors. In 2012, the Blue Dragons logged a 40-17 ledger, including a Jayhawk West Division crown with a 23-9 conference mark. Led by second-team All-American Tanner Lubach, seven Blue Dragons earned all-conference honors that season,

with four players signing to continue their careers at the Division I level.

Thompson spent three seasons at Nebraska as the Cornhuskers' volunteer assistant prior to his arrival in Hutchinson. In that capacity, he instructed the Husker outfielders and assisted with the infield group, playing key roles in the development of 2008 All-Big 12 performers and MLB draftees Jake Opitz (12th round, Cubs) and Mitch Abeita (19th round, Yankees), as well as future MLB player Cody Asche, who helped Nebraska log an impressive 41-16-1 campaign and earn the right to host an NCAA Regional in Lincoln.

Following the completion of his own collegiate playing career at Dallas Baptist, Thompson began his coaching career as a student assistant with the Patriots. A two-year letterwinner in the DBU outfield, Thompson helped the Patriots claim the 2004 NCCAA national championship after turning in a standout two-year career at Garden City (Kan.) Community College. He was a key figure on the Busters' 2003 Jayhawk West Division championship team, earning NJCCAA Distinguished Academic All-America honors.

During the 2006 season, Thompson aided a Dallas Baptist coaching staff that included current Patriots head coach Dan Heefner, working with the DBU outfielders while assisting with hitting instruction and the implementation of the club's strength and conditioning program. The Patriots recorded a .329 team batting mark en route to a 33-23 season and saw a school-record seven players taken in the MLB Draft. From there, Thompson moved into a graduate assistant role at Fort Hays (Kan.) State, where he served as the Tigers' primary hitting and outfield coach during the 2007 campaign. A pair of Tigers earned ABCA All-Central Region recognition under Thompson's tutelage as Fort Hays State finished with a 33-20 overall record.

Additionally, Thompson gained experience during the summer of 2007 as an assistant coach with the Mat-Su Miners of the Alaska Baseball League, where he was nominated for the league's assistant of the year honor. Thompson also served as director of Nebraska's summer baseball camps from 2008-10, overseeing program development and personnel while assisting with the instruction and skill development phases of the camps.

A native of Goodland, Kan., Thompson graduated cum laude with his bachelor's degree in kinesiology from Dallas Baptist in 2006 and earned a master's degree in sports administration at Fort Hays State in 2008. He married the former Anna Schardt in 2009, and the couple has three daughters, Nevaeh, Natalie and Nora.

PERSONAL

Born: Nov. 11, 1982

Alma Mater: Dallas Baptist (2006)

Wife: Anna

Children: Nevaeh, Natalie, Nora

COACHING HISTORY

2018-Present Arkansas (Assistant Coach/Recruiting Coordinator)

2015-17 Missouri State (Assistant Coach)

2011-2014 Hutchinson (Kan.) Community College (Assistant Coach)

2008-2010 Nebraska (Volunteer Assistant Coach)
Summer 2007 Mat-Su Miners (Assistant Coach)
2007 Fort Hays State (Graduate Assistant)
2006 Dallas Baptist (Student Assistant)

PLAYING HISTORY

2004-2005 Dallas Baptist

2002-2003 Garden City (Kan.) Community College



The Thompson Family (L to R): Anna, Nevaeh, Nora, Nate and Natalie.

A || COACHING STAFF



MATT HOBBS

Assistant Coach • Pitching Coach 1 Big 12 Tournament Championship 2 NCAA Super Regional • 4 NCAA Regionals

47

Matt Hobbs wrapped his second season as the Arkansas pitching coach in 2020, joining the Razorbacks in November 2018.

In a shortened season, the Hogs put together a 3.68 ERA and an 11-5 record with three saves and one shutout. Arkansas racked up 143 strikeouts in 142.0 innings, as seven pitchers tallied double-digit strikeout totals, with Connor Noland leading the way with 19.

Noland went 2-0 with a 2.00 ERA over three starts to lead Arkansas' starting rotation. Zebulon Vermillion was electric out of the bullpen, striking out 12 with only four hits allowed, all singles, in five outings, winning one game and picking up a save in another.

Hobbs helped craft the Razorback pitching staff into one of the top groups in the country in his first year on the Hill in 2019, led by senior Isaiah Campbell. The Friday night staple, Campbell put together a 12-1 season and recorded a 2.13 ERA over 118.1 innings, striking out 125 in 18 starts. He was named a consensus All-American for his performance in 2019, with a first team nod from the ABCA and second team honors from five other outlets.

Arkansas' pitching staff was bookended by junior Matt Cronin, who played the role of closer quite well, posting 12 saves and a 1-0 record in 25 appearances. He recorded 42 strikeouts over 29.0 innings pitched for a team-best 1.86 ERA. Opponents hit just .165 against Cronin, as he was delivered five All-America awards, including a second team honor from Baseball America.

A majority of Arkansas' game two & three starts came from a pair of freshmen in Connor Noland and Patrick Wicklander, as the duo combined to start 34 games and appear in 42, winning nine. The two totaled 145 strikeouts and put together a pair of low 4.00+ ERAs, as Noland picked up freshman All-America honors from Perfect Game.

The Razorback arms helped propel Arkansas to its second consecutive share of the SEC West Division behind a 20-10 conference record. The Hogs earned a No. 5 National Seed for their postseason run, which featured a 3-0 sweep of the Regionals and a Super Regional that featured two wins over SEC foe Ole Miss by a combined score of 25-3. Arkansas' season culminated in Omaha with the program's 10th overall trip to the College World Series.

Four of Arkansas' pitchers were taken in the 2019 MLB Draft, with Campbell getting selected in the second round by the Mariners. Cronin (fourth round, Nationals), Jacob Kostyshock (eighth round, Rockies) and Cody Scroggins (ninth round, Red Sox) were all drafted to pro squads and signed following the 2019 season.

Before Arkansas, Hobbs spent four years at Wake Forest. During his time in Winston-Salem, 12 Demon Deacon pitchers were drafted or signed free-agent contracts in four years (2014-18), including four each following the 2016 and 2017 seasons and three after the 2018 season. In his coaching career, 38 student-athletes have either been drafted or signed pro contracts, including 34 who were undrafted heading into college.

Hobbs has coached 12 players that have been drafted in the top-10 rounds, including 2018 first-round pick Griffin Roberts, and has helped develop a total of seven big leaguers: Rob Zastrysny, Guido Knudson, Matt Stites, Dylan Axelrod, Jeff Stevens, Chuckie Fick and Tanner Scheppers and Kyle Zimmer.

In each of his first three years in Winston-Salem, the Demon Deacons improved in ERA (5.73 to 5.24 to 4.11), strikeouts (364 to 435 to a program-record 559), walks per nine (5.03 to 4.35 to 3.83) and opponent batting average (.281 to .280 to .247).

The 2018 Deacon pitching staff set a new program record for strikeouts per nine innings, fanning more than one batter per inning. The Demon Deacons also significantly improved their win totals the first three years under Hobbs, from 27 to 35 to 43, winning the 2017 NCAA Winston-Salem Regional and falling a game short of the College World Series at the Gainesville Super Regional.

The pitching staff excelled down the stretch in 2017, recording a 3.81 ERA, .240 opponent batting average and more than a strikeout per inning against the likes of Florida, West Virginia and UMBC in the NCAA Tournament.

Hobbs oversaw Parker Dunshee's development as he became a two-time all-conference starting pitcher, seventh-round draft pick and Wake Forest's all-time strikeout record holder. Fellow pitchers Donnie Sellers (11th round), Connor Johnstone (21st round) and Griffin Roberts (29th round – did not sign) were also drafted for the first time in their careers, as Johnstone and Roberts also earned All-ACC honors. Roberts was drafted No. 43 overall the following year, while Rayne Supple (13th round) and Chris Farish (free agent signee) also started their pro careers in 2018.

Before coming to Wake Forest, Hobbs spent four years as the pitching coach at Missouri, which is also his alma mater. During his four years in Columbia, Hobbs had seven of his pitchers drafted in three seasons and guided four players to all-conference honors.

In 2013, Missouri's first year in the SEC, Hobbs helped mentor Zastryzny, who was selected with the second pick of the second round in the draft. Hobbs also helped guide



COACHING STAFF |



pitcher Keaton Steele to All-SEC First Team honors as Steele was the only player in the nation to lead his team in wins and saves.

The pitching staff in 2013, despite being made up of eight newcomers, ranked among the best in recent Mizzou history with a 3.87 ERA in 50 games. That was the best team mark by a Tiger team since 2006. His three regular starters all had ERAs 3.80 or lower and his staff allowed just 152 walks, which was third in the league.

In 2012, he mentored starter Zastryzny to honorable mention All-Big 12 honors and closer Dusty Ross to a spot on the All-Big 12 Second Team.

In 2011, three of his pitchers were selected in the MLB Draft and he coached All-Big 12 Freshman Team honoree Zastryzny and All-Big 12 honorable mention pick Phil McCormick.

Hobbs spent the 2010 season as the pitching coach at the University of San Francisco, where his staff ranked fourth in the West Coast Conference in ERA and was second in the league in fewest walks per nine innings. Also, Hobbs turned Kyle Zimmer from a third baseman into a pitcher. Hobbs' tutelage and foresight paid off for Zimmer, who was drafted fifth overall in the MLB Draft by the Kansas City Royals.

Before USF, Hobbs spent three years as the associate head coach, pitching coach and recruiting coordinator at UC-San Diego. The Tritons made a trip to the Division II College World Series in 2009. They finished that year ranked No. 3 after claiming the school's first ever Regional Championship.

Under Hobbs, UCSD's pitching staff allowed the fewest number of walks per nine innings in D-II in 2009 and ranked 12th nationally with a 3.73 ERA.

Prior to his stint at UC-San Diego, Hobbs spent two seasons as the pitching coach at Santa Barbara City College. In 2006, Hobbs' staff allowed the fewest walks in the Western State Conference, while the 2005 squad led the WSC with a 2.27 ERA. During the summers, Hobbs was the pitching coach for Foresters Baseball, which won the National Baseball Congress World Series in 2006 after finishing runner-up in 2005. Hobbs also served one season as an assistant coach at Chapman University, where he worked with the pitchers and catchers.

Hobbs pitched at Missouri from 1999-2002, where he won 13 games and struck out 125 batters. Hobbs was drafted twice, first by the San Diego Padres in 2001 and then by the Kansas City Royals in 2002.

Hobbs and his wife, Marta, have two daughters, Addison and Taylor, and a son, Will.



The Hobbs Family (L to R): Matt, Will, Addison, Taylor and Marta.

PERSONAL

Born: March 2, 1980 Alma Mater: Missouri (2002) Wife: Marta

Children: Addison, Taylor, Will


COACHING HISTORY

2019-Present Arkansas (Pitching Coach)
2015-18 Wake Forest (Pitching Coach)
2011-14 Missouri (Pitching Coach)

2010 University of San Francisco (Pitching Coach)
 2008-09 UC-San Diego (Associate Head Coach)
 2006-07 Santa Barbara City College (Pitching Coach)
 2005 Chapman University (Pitching Coach)

PLAYING HISTORY

2002 MLB Draft: 50th Round (Kansas City Royals) 2001 MLB Draft: 30th Round (San Diego Padres)



A || SUPPORT STAFF



CLAY GOODWIN

Director of Baseball Operations 13th Season • Arkansas (2005)

Clay Goodwin is entering his 14th season with the Arkansas coaching staff as its Director of Baseball Operations.

In his capacity as the Director of Baseball Operations, Goodwin coordinates many of the behind-the-scenes aspects of the Razorback baseball program as he works in conjunction with the Arkansas coaching staff.

Prior to his appointment to Director of Operations, Goodwin spent the 2006 season as the Razorbacks' fifth-year student assistant coach. He assisted the UA coaching staff with practices, day-to-day administrative duties and game day activities. He then served as a graduate manager for Arkansas during the 2007 season.

Goodwin was an outstanding player for the Razorbacks over four seasons and his name is littered throughout the Arkansas record book. An excellent defensive third baseman, he was also known to have an effective bat as he finished his career with a .297 average, 49 doubles, 12 home runs and 127 RBI. At the conclusion of his four years, he ranked eighth in career at bats (750), tied for ninth in career hits (223) and tied for fifth in career singles (157). Goodwin appeared in 202 games as a Razorback, making 193 starts.

Goodwin was born on Oct. 1, 1981, and graduated from the University of Arkansas in May of 2005 with a degree in kinesiology. He completed his master's degree in the fall of 2006 at the University of Arkansas in workforce development.

Goodwin is married to the former Jill Johnson. They have one daughter, Caroline, and one son, Gage.



The Goodwin Family (L to R): Gage, Jill, Clay and Caroline.



BOBBY WERNES

Volunteer Assistant Coach 1st Season • Arkansas (2018)



Former Razorback Bobby Wernes was announced as the volunteer assistant coach for the Arkansas Razorbacks by head coach Dave Van Horn on Aug. 18, 2020.

Wernes will work directly with the Razorback catchers, while also assisting coach Van Horn with the infielders and coach Nate Thompson with the Arkansas hitters. Wernes spent the last two years coaching in the Philadelphia Phillies' organization with the Gulf Coast League Phillies West. In 2019, he served as the team's hitting coach, helping the club to a 33-15 record and a first-place finish in the North Division.

Under his guidance, the Phillies West squad led the GCL in team batting average and was second among the 18 teams in slugging percentage, averaging 5.13 runs per game. Wernes was promoted to manager of the Phillies West in 2020 and was slated to be one of the youngest managers in professional baseball before the minor league season was canceled due to the pandemic.

Wernes played two years for the Razorbacks from 2014-15 at third base, including Arkansas' 2015 College World Series squad. He was drafted in the 30th round of the 2015 MLB Draft by the Houston Astros and played four years of pro ball, two in the Astros organization and two in the Colorado Rockies' system, reaching Double-A Hartford in 2018.

He appeared in 121 games over his two years on the Hill, racking up 103 hits, 45 RBIs and 68 runs scored. He started 55-of-56 games in 2014 as a sophomore, registering 10 multi-hit games including a double, 18 RBIs and 18 runs scored. He played in all 65 games for the Razorbacks in 2015, hitting .279 with seven doubles, five homers and a team-high six triples.

Wernes was also named to the SEC All-Defensive Team and played an integral part in the Arkansas' eighth overall College World Series berth.

Bobby is married to his wife, Kristina, who is also a University of Arkansas graduate in biomedical engineering.

SUPPORT STAFF ||





ZACH BARR

Director of Video and Scouting 4th Season • Arkansas (2017)

Zach Barr enters his fourth season as director of video and scouting for Razorback Baseball.

His duties include studying video of games and practices with the team as well as scouting of opponents during the season.

Barr is a former player under Dave Van Horn as a transfer from Central Arkansas prior to the 2014 season. In his two years at UCA, he pitched in 22 games and had a 3-0 record with a 2.56 ERA and struck out 31 batters.

A native of White Hall, Arkansas, Barr earned all-state and all-conference honors twice in his high school career and played in the AAA All-Star Game and Central Arkansas All-Star Game.

BLAINE **KINSLEY**



Strength and Conditioning Coach 4th Season • Lenoir-Rhyne (2010)

With experience at the college and professional level, Blaine Kinsley was named the strength and conditioning coach for the Razorback baseball team in the summer of 2017.

Kinsley joined the Razorbacks after spending nine months working as the head strength and conditioning coach with the St. Louis Cardinals Double-A affiliate Springfield. He also worked at the Cardinals spring training site in Jupiter, Fla.

Prior to the Cardinals, Kinsley was the assistant strength and conditioning coach at East Carolina University, working primarily with the baseball, soccer, and men's tennis teams. He also assisted with the football program that was the Conference USA Eastern Division Co-Champions in 2011 and 2012.

Kinsley's baseball teams at ECU advanced to the NCAA Regionals in 2014 and 2016, advancing to the Super Regionals in 2016. He's also coached 25 major leaguers in their offseason, including Mike Wright, Shawn Armstrong and Chris Heston.

Before ECU, he spent 16 months working in the Chicago Cubs organization as the head strength coach for the Peoria Chiefs, the Cubs Low Class A affiliate. While in Peoria, Ill., he was responsible for implementing the strength and conditioning program and injury prevention program, which earned him 2012 Midwest League Strength Coach of the Year honors.

Prior to his time in the Cubs organization, Kinsley interned at Hendricks Motor Sports where he was responsible for assisting with workouts for the pit crews of Jimmie Johnson and Dale Earnhardt Jr. in the summer of 2010.

Kinsley is certified by the National Strength and Conditioning Association, having earned CSCS and RSCC certifications with distinction from the organization. He also serves on the NSCA state advisory board for Arkansas and the NSCA national baseball special interest group.

A native of Greenville, N.C., Kinsley earned his bachelor's degree in sports management with a minor in health and exercise science from Lenoir-Rhyne, where he was a four-year letterwinner in baseball and two-year letterman in football for the Bears. He also has his master's degree in physical education from Arkansas and is pursuing his PhD in health, human performance and recreation.

He is married to Emily Hartley. They have one daughter, Hartley.

-- 2021 TEAM MANAGERS --



PHIL CEBUHAR



DANIEL deMONDESERT



BEN BREAZEALE



SHANE OPITZ



JOSH LANGHAM



JOHN McELROY



MATTHEW SCHLUTERMAN



MASON SCHULTZ

A || SUPPORT STAFF



DJ BAXENDALE

Student Assistant 1st Season 51

DJ Baxendale enters his second season as a student assistant for the Razorback baseball program in 2021.

Baxendale pitched at Arkansas from 2010-12, cementing himself as one of the Hogs' top hurlers during Arkansas' 2012 run to the College World Series. He won a teambest eight wins that season, tossing 107.0 innings, racking up 96 strikeouts for a 3.11 ERA.

His 2011 season was his arguably his best on the mound while donning the cardinal & white, posting a 10-2 record over 19 appearances and 12 starts, with three saves to go with it. He totaled 79 strikeouts, allowing 15 earned runs over 85.1 frames of work for a 1.58 ERA, the best among starting pitchers at Arkansas that year.

Following the 2012 season, Baxendale signed professionally after getting drafted in the 10th round by the Minnesota Twins. He spent eight years playing minor league baseball for the organization, including the past four seasons for the Twins' Class AAA affiliate in Rochester. New York.



MARSHALL **DENTON**

Student Assistant 1st Season 44

Marshall Denton begins his first season as a student assistant for the Razorbacks after recently wrapping up his Arkansas career.

Appeared in 38 games as a Razorback from 2017-20 as a right-handed pitcher. The 2020 season saw him make six relief appearances prior to the season being shut down due to the pandemic. He allowed only one run on over six innings with seven strikeouts. Denton's redshirt sophomore season was his best, making 24 appearances with four starts over 30 innings to post a 2-0 record and 4.50 ERA.

Originally from Beebe, Ark., Dention joined the Razorbacks after a stellar high school career that saw him ranked as the to right-handed pitcher in the state and No. 8 prospect in Arkansas.



COREY WOOD

Athletic Trainer 10th Season • East Carolina (2008)

Corey Wood is entering his 10th season with the Razorback baseball program as the team's athletic trainer.

Wood joined Razorbacks as part of the athletic training staff in June 2011. He spent the previous two years working with Wichita State as a graduate assistant trainer.

While working with WSU's baseball team, he was responsible for the Shockers' day-to-day injury prevention and rehabilitation. Wood also served as the host athletic trainer for the 2011 Missouri Valley Conference baseball tournament and was an intern for the WSU strength and conditioning staff for a year.

Prior to WSU, Wood worked as an intern with the Cleveland Indians through their spring training in 2009. He also directed the aquatic therapy sessions as well as oversaw the strength activities of the year.

Wood earned his bachelor's degree from East Carolina University in May of 2008 and his master's degree in May of 2011 from Wichita State.





KELLY MOORE

Administrative Assistant 18th Season • Arkansas (2004)

Kelly Moore is in her 18th season working for head coach Dave Van Horn in the Arkansas baseball office.

Her duties include coordinating team travel, administration of the equipment budget, organizing recruiting databases and the day-to-day operations of the baseball office.

A native of Fort Smith, Ark., Moore also serves as the coordinator for the successful Razorback Baseball Camps.

Moore holds a bachelor's degree in adult education from the University of Arkansas and is married to Max Moore, a native of Fayetteville, Ark.. The couple has three children, Maddux, Addi Grace and Sawyer.



| NUMERICAL ROSTER

	\mathcal{H}						
No.	Player	Pos.	B/T	Yr.	Ht.	Wt.	Hometown / High School / Previous School
1	Robert Moore	INF	S/R	So.	5-9	170	Leawood, Kan. / Shawnee Mission East HS
3	Zack Gregory	INF/OF	L/R	R-So.	5-10	185	Keller, Texas / Timber Creek HS
4	Jalen Battles	INF	R/R	Jr.	6-2	205	San Antonio, Texas / James Madison HS / McLennan CC
5	Jacob Nesbit	INF	R/R	R-Jr.	6-0	180	Coppell, Texas / Coppell HS
7	Cayden Wallace	INF/OF	R/R	Fr	6-0	205	Greenbrier, Ark. / Greenbrier HS
8	Braydon Webb	OF	R/R	R-Sr.	6-0	200	McKinney, Texas / McKinney Boyd HS / Grayson CC
10	Matt Goodheart	INF	L/R	Sr.	6-1	185	Magnolia, Ark. / Magnolia HS / San Jacinto CC
11	Cason Tollett	C/1B	R/R	So.	6-1	210	Little Rock, Ark. / Little Rock Christian Academy
12	Casey Opitz	С	S/R	Sr.	5-11	200	Centennial, Colo. / Heritage HS
13	Connor Noland	RHP	R/R	Jr.	6-2	220	Greenwood, Ark. / Greenwood HS
14	Cullen Smith	INF	L/R	R-Sr.	6-0	185	Nashville, Tenn. / Wilson Central HS / East Tenn. State
15	Dylan Leach	С	S/R	Fr.	5-11	195	Carthage, Texas / Carthage HS
16	Zac White	OF	R/R	Fr.	6-0	180	Little Rock, Ark. / Robinson HS
17	Brady Slavens	INF	L/R	Jr.	6-3	195	Olathe, Kan. / Olathe Northwest HS / Wichita State / Johnson County CC
18	Lael Lockhart	LHP	S/L	Sr.	6-3	220	Friendswood, Texas / Friendswood HS / Houston
19	Charlie Welch	С	R/R	Jr.	6-0	205	Saint Petersburg, Fla. / Jefferson HS / Saint Johns River State
20	Elijah Trest	RHP	L/R	Jr.	6-3	220	White Oak, Texas / White Oak HS
21	Jacob Burton	RHP	R/R	Jr.	6-0	185	Diana, Texas / New Diana HS
22	Jaxon Wiggins	RHP	R/R	Fr.	6-6	220	Roland, Okla. / Roland HS
25	Christian Franklin	OF	R/R	Jr.	5-11	195	Overland Park, Kan. / Rockhurst HS
26	Ethan Bates	INF	L/R	Fr.	5-11	175	Hot Springs, Ark. / Lakeside HS
27	Blake Adams	RHP	R/R	So.	6-2	215	Springdale, Ark. / Springdale Har-Ber HS
28	Kole Ramage	RHP	R/R	Sr.	6-1	205	Southlake, Texas / Southlake Carroll HS
29	Nate Wohlgemuth	RHP	R/R	Fr.	5-11	210	Owasso, Okla. / Owasso HS
31	Caleb Bolden	RHP	R/R	R-Jr.	6-2	190	Texarkana, Texas / Pleasant Grove HS
32	Zack Morris	LHP	L/L	So.	6-3	220	Cabot, Ark. / Cabot HS
33	Patrick Wicklander	LHP	R/L	Jr.	6-1	205	San Jose, Calif. / Valley Christian HS
34	Nick Griffin	LHP	L/L	Fr.	6-4	185	Monticello, Ark. / Monticello HS
35	Ryan Costeiu	RHP	R/R	Jr.	6-0	200	Clayton, Calif. / De La Salle HS / Sacramento City College
36	Peyton Pallette	RHP	R/R	So.	6-1	175	Benton, Ark. / Benton HS
37	Caden Monke	LHP	L/L	Jr.	6-3	170	Mt. Olive, III. / Mt. Olive HS
38	Mark Adamiak	RHP	R/R	So.	6-4	225	Shawnee, Kan. / Shawnee Mission Northwest HS
39	Evan Taylor	LHP	L/L	Jr.	6-4	255	Florence, Ala. / Florence HS
40	Corey Spain	LHP	L/L	R-Fr.	5-11	215	Monett, Mo. / Monett HS
41	Will McEntire	RHP	L/R	So.	6-4	235	Bryant, Ark. / Bryant HS
43	Miller Pleimann	RHP	R/R	R-So.	6-4	200	Fayetteville, Ark. / Fayetteville HS / Wichita State
45	Kevin Kopps	RHP	R/R	R-Sr.	6-0	200	Sugar Land, Texas / George Ranch HS
46	Tyler Cacciatori	RHP	R/R	Fr.	6-6	235	Sheridan, Ark. / Sheridan HS
48	Heston Tole	RHP	R/R	Fr.	6-6	210	Wichita Falls, Texas / IMG Academy
50	Matthew Magre	LHP	L/L	Fr.	6-1	205	Fayetteville, Ark. / Fayetteville HS
52	Louis Stallone	RHP	R/R	Fr.	6-9	235	Kings Park, N.Y. / St. Anthony's HS
55	Gabriel Starks	RHP	R/R	Fr.	6-1	215	Pine Bluff, Ark. / Watson Chapel HS
57	Nathan Rintz	RHP	R/R	R-Fr.	6-2	190	Schaumburg, III. / Schaumburg HS
58	Evan Gray	RHP	R/R	R-Fr.	6-4	200	Swansea, III. / Belleville East HS
59	Issac Bracken	RHP	R/R	Sr.	6-0	195	Berthoud, Colo. / Berthoud HS / Northern Colorado
00	7-1	DUD	I./IX	O1.	6.4	170	Desirie Villens Ven / Charman Mississ Fact IIC

Prairie Village, Kan. / Shawnee Mission East HS

Coaches and Support Staff

Zebulon Vermillion

Head Coach:2 Dave Van Horn, 18th Season (Arkansas, 1988)Assistant Coach:30 Nate Thompson, 4th Season (Dallas-Baptist, 2006)

Assistant Coach: 47 Matt Hobbs, 3rd Season (Missouri, 2002)
Volunteer Assistant Coach: 6 Bobby Wernes, 1st Season (Arkansas, 2018)

RHP

Student Assistants: 51 DJ Baxendale, 2nd Season; 44 Marshall Denton, 1st Season

L/R

Sr.

6-4

230

Director of Operations: Clay Goodwin, 14th Season (Arkansas, 2005)

Athletic Trainer: Corey Wood (East Carolina, 2008)
Strength & Conditioning Blaine Kinsley (Lenoir-Rhyne, 2010)
Director of Video and Scouting Zach Barr (Arkansas, 2017)


Graduate Managers: Phil Cebuhar, Daniel DeMondesert, Ben Breazeale, Shane Opitz
Student Managers: Josh Langham, John McElroy, Matthew Schluterman, Mason Schultz

RADIO/TV ROSTER ||





ROBERT MOORE So. • 5-9 • 170 • S/R INF • Leawood, Kan.



ZACK GREGORY R-So. • 5-10 • 185 • L/R INF • Keller, Texas



JALEN BATTLES

Jr. • 6-2 • 205 • R/R

INF • San Antonio, Texas



JACOB NESBIT R-Jr. • 6-0 • 180 • R/R INF • Coppell, Texas



CAYDEN WALLACEFr. • 6-0 • 205 • R/R
INF/OF • Greenbrier, Ark.




BRAYDON WEBBR-Sr. • 6-0 • 200 • R/R
OF • McKinney, Texas



MATT GOODHEART Sr. • 6-1 • 185 • L/R INF • Magnolia, Ark.



CASON TOLLETT
So. • 6-1 • 210 • R/R
C/1B • Little Rock, Ark.



CASEY OPITZSr. • 5-11 • 200 • S/R
C • Centennial, Colo.



CONNOR NOLAND Jr. • 6-2 • 220 • R/R RHP • Greenwood, Ark.



CULLEN SMITHR-Sr. • 6-0 • 185 • L/R
INF • Nashville, Tenn.



DYLAN LEACHFr. • 5-11 • 195 • S/R
C • Carthage, Texas



ZAC WHITEFr. • 6-0 • 180 • R/R
INF/OF • Little Rock, Ark.



BRADY SLAVENS Jr. • 6-3 • 195 • L/R INF • Olathe, Kan.



LAEL LOCKHART Sr. • 6-3 • 220 • S/L LHP • Friendswood, Texas



CHARLIE WELCH
Jr. • 6-0 • 205 • R/R
C • St. Petersburg, Fla.



ELIJAH TREST Jr. • 6-3 • 220 • L/R RHP • White Oak, Texas



JACOB BURTON Jr. • 6-0 • 185 • R/R RHP • Diana, Texas



JAXON WIGGINS
Fr. • 6-6 • 220 • R/R
RHP • Roland, Okla.




CHRISTIAN FRANKLIN Jr. • 5-11 • 195 • R/R OF • Overland Park, Kan.



ETHAN BATESFr. • 5-11 • 175 • R/R
INF • Hot Springs, Ark.



BLAKE ADAMS So. • 6-2 • 215 • R/R RHP • Springdale, Ark.



KOLE RAMAGE Sr. • 6-1 • 205 • R/R RHP • Southlake, Texas



NATE WOHLGEMUTH Fr. • 5-11 • 210 • R/R RHP • Owasso, Okla.



CALEB BOLDENR-Jr. • 6-2 • 190 • R/R
RHP • Texarkana, Texas



ZACK MORRIS So. • 6-3 • 220 • L/L LHP • Cabot, Ark.



PATRICK WICKLANDER
Jr. • 6-1 • 205 • R/L
LHP • San Jose, Calif.



NICK GRIFFIN Fr. • 6-4 • 185 • R/R LHP • Monticello, Ark.



RYAN COSTEIU

Jr. • 6-0 • 200 • R/R

RHP • Clayton, Calif.



PEYTON PALLETTE So. • 6-1 • 175 • R/R RHP • Benton, Ark.



Jr. • 6-3 • 170 • L/L LHP • Mt. Olive, III.



MARK ADAMIAK So. • 6-4 • 225 • R/R RHP • Shawnee, Kan.



EVAN TAYLORJr. • 6-4 • 255 • L/L
LHP • Florence, Ala.



COREY SPAIN R-Fr. • 5-11 • 215 • L/L LHP • Monett, Mo.



WILL McENTIRE So. • 6-4 • 235 • L/R RHP • Bryant, Ark.



MILLER PLEIMANN R-So. • 6-4 • 200 • R/R RHP • Fayetteville, Ark.



KEVIN KOPPSR-Sr. • 6-0 • 200 • R/R
RHP • Sugar Land, Texas



TYLER CACCIATORIFr. • 6-6 • 235 • R/R
RHP • Sheridan, Ark.



Fr. • 6-6 • 210 • R/R RHP • Wichita Falls, Kan.



MATTHEW MAGRE Fr. • 6-1 • 205 • L/L LHP • Fayetteville, Ark.



LOUIS STALLONE Fr. • 6-9 • 235 • R/R RHP • Kings Park, N.Y.



GABRIEL STARKS
Fr. • 6-4 • 215 • R/R
RHP • Pine Bluff, Ark.



NATHAN RINTZ R-Fr. • 6-2 • 190 • R/R RHP • Schaumburg, III.



EVAN GRAY R-Fr. • 6-4 • 200 • R/R RHP • Swansea, III.



ISSAC BRACKEN Sr. • 6-0 • 195 • R/R RHP • Berthoud, Colo.



Sr. • 6-4 • 230 • L/R RHP • Prairie Village, Kan.







MARK ADAMIAK

RHP • R/R • 6-4 • 225 • Sophomore
Shawnee, Kan. • Shawnee Mission Northwest HS

38

As a Freshman (2020)

Pitched twice in relief for Arkansas as a freshman in 2020 ... Made his first appearance against South Alabama on March 6 ... Worked 1.1 innings of relief, allowing one run on two hits, striking out one of the six batters he faced ... Also pitched against Grand Canyon on March 11 for a-third-of-an-inning ... Struck out the first batter he squared off against in the fifth inning, allowing two hits before giving way to another reliever ... Was charged with the two runs after the baserunners scored later in the inning.

Pleasant Grove High School

Top 500-player in the nation according to Perfect Game ... Rated as the No. 6 player in the state of Kansas and top RHP by PG ... Preseason PG 2019 All-American and All-Region honoree ... Was a four-year letterwinner and two-year starter for head coach Domenic Mussat at Shawnee Mission Northwest High School ... Also a team captain ... Ranked seventh overall and second as a pitcher in the state of Kansas, according to Prep Baseball Report ... Named second team all-state as a junior ... Posted a 5-1 record with a 2.33 ERA and 41 strikeouts in 33 innings of work in 2018 ... Was named All-Sunflower League honorable mention as a sophomore ... Personal: Son of Henry and Ginger Adamiak ... Plans to major in medicine.





Mark Adamiak Career Stats

Year ERA W L App GS CG SHO CBO SV ER BB SO 2B 3B HR BF B/Avg WP HBP BK SFA SHA PO A E FLD% 2020 16.20 0 0 2 0 0 0 0 0 1.2 3 0 2 1 0 0 9 .444 0 0 0 0 0 0 1 0 1.000 TOTAL 16.20 0 0 2 0 0 0 0 0 1.2 4 3 3 0 2 1 0 0 9 .444 0 0 0 0 0 1 0 1.000

A || VETERANS



BLAKE ADAMS

RHP • R/R • 6-2 • 215 • Sophomore Springdale, Ark. • Springdale Har-Ber HS 27

As a Freshman (2020)

Started two games and made two appearances in relief as a freshman in 2020 ... Allowed seven runs on 10 hits and five walks, striking out six over 6.1 innings of work ... Started the series finale against Eastern Illinois (2/16) ... Pitched 3.0 innings, allowing two runs on six hits and a walk ... Struck out two batters ... Tossed a 1-2-3 opening frame, striking out the first hitter he faced ... Induced a pop up and 6-4-3 double play in the second & third innings to limit the runs allowed to one in each frame ... Appeared in relief in the fifth inning against Gonzaga on Feb. 23, giving up three runs on two hits and a walk ... Started Arkansas' first midweek game of the year against Illinois State on March 3 ... Lasted 2.0+ innings, allowing two runs on two hits, walking three and striking out two ... Matched the highest number of walks by a Razorback pitcher this year ... Finished Arkansas' 15-2 win over South Alabama on March 7 ... Retired all three batters he faced, striking out one batter ... Part of a pitching staff that finished with a 3.68 ERA and 143 strikeouts over 142.0 innings of work.

Springdale Har-Ber High School

Ranked No. 65 player in the nation and No. 1 player in the state of Arkansas according to Perfect Game ... Played in the Perfect Game 17U World Series in July with the Sticks Baseball Academy and was named to the All-Tournament Team ... Also pitched in the 17U WWBA National Championship last summer ... Took part in the Team USA Under 18 National Team Trials ... Led Springdale Har-Ber to an Arkansas Class 7A state title as a junior, throwing a complete game shutout in the title game victory over Conway ... Named the 2018 state tournament MVP ... Named to 2017-18 First Team All-USA Arkansas Baseball ... Completed his junior season with a 7-2 record and a 2.05 ERA and also hit .411 with eight home runs and 42 RBIs ... Enters his senior season with a 16-6 career record with a 1.62 ERA ... Named All-State in 2018 ... Played under head coach Ron Bradley at Springdale Har-Ber.







CALEB BOLDEN

RHP • R/R • 6-2 • 190 • R-Junior Texarkana, Texas • Pleasant Grove HS 31

As a Redshirt Sophomore (2020)

Started two games and made two appearances in relief in 2020 ... Put together a 1.12 ERA and a 1-0 record in his first year back from injury ... Tossed 16.0 innings, allowing just two runs on 14 hits and three walks ... Lowest ERA by a Razorback who started at least one game ... Racked up 15 strikeouts, the third-most on the team ... One of seven Hogs with 10 or more strikeouts in 2020 ... Retired the first batter he faced as a reliever in one of the two relief appearances he made ... Appeared as the first reliever in Saturday's game against Eastern Illinois on Feb. 15 ... First outing on the mound since returning from injury that sidelined him for the 2019 season ... Tossed three scoreless frames, allowing three hits, no runs or walks, while striking out three ... Fifth scoreless outing of his collegiate career ... Picked up his first start since April 17, 2018, on Feb. 23, 2020, throwing 3.0 frames against Gonzaga in Arkansas' 9-5 win ... Did not allow a run, giving up five hits with one strikeout in 12 batters faced ... Exited the game with two runners on base and no outs in the fourth inning, as Marshall Denton struck out the next three hitters to keep his line clean ... Posted a career-high 4.0 innings in relief against Texas on Feb. 29, providing a much-needed calming presence on the mound for the Razorbacks ... He allowed just two runners in 14 batters faced, striking out five ... Highest strikeout total of the season and highest since his best of six against Grambling State on April 10, 2018 ... Picked up his first win of the year after going a season-high 6.0 innings against South Alabama on March 7 ... Allowed two runs on four hits and three walks, striking out six ... Highest strikeout total of the year and matched a career-high ... Gave up two hits and one run in first inning, allowed the other two hits and run over the final five innings of work ... Longest outing on the mound since a seven-inning start against Louisiana Monroe on April 3, 2018 ... Part of a pitching staff that finished with a 3.68

As a Sophomore (2019)

Redshirted due to Tommy John surgery.

As a Freshman (2018)

Made 10 appearances with four starts ... Compiled a 4.40 ERA with a 3-0 record ... One of five freshmen to make at least one start during the season ... Made his first collegiate appearance against Bucknell (Feb. 18), throwing three scoreless innings and two hits allowed ... Made his first career start and picked up the victory vs. Dayton (Feb. 28), throwing six scoreless innings, scattering seven hits while striking out a season-high six batters ... Also earned the victory after three innings of scoreless relief against Texas (March 14) with one hit allowed and three strikeouts ... Matched his season-high strikeout total with six against Grambling State over five innings ... Went a season-long seven innings against ULM without giving up a run and striking out five on 94 pitches.

In the Draft

2017 - Tampa Bay Rays, 16th round (469 overall)

Pleasant Grove High School

Lost only two games in three seasons at Pleasant Grove High School ... Recorded a 0.91 ERA as a senior, one year after recording a 0.43 ERA as a junior ... The No. 53 right-handed pitcher in Texas, No. 174 overall according to Perfect Game ... Led Pleasant Grove to the Texas Class 4A state semifinals in 2016 and 2017 ... Earned first team all-state honors as a junior and senior with a combined record of 26-2 ... During his senior year, he went 14-2 with a 1.17 ERA, 150 strikeouts and 20 walks in 95.1 innings ... Held opponents to a .152 batting average in 2017 ... Unanimous selection as District 14-4A Player of the Year ... Played for Riley Fincher at Pleasant Grove High School.









JACOB BURTON

RHP • R/R • 6-0 • 185 • Junior Diana, Texas • New Diana HS

21

As a Sophomore (2020)

Made five appearances out of the bullpen for the Razorbacks in 2020 ... Put together a 4.15 ERA over 4.1 innings of work ... Allowed two runs on seven walks and one hit, striking out six ... Inherited two runners over the course of the season and did not allow either to score ... Retired the first batter he faced twice ... Made first appearance of the year on Feb. 16, pitching the eighth inning against Eastern Illinois ... Worked a scoreless frame, walking two and striking out two ... First game with multiple strikeouts ... Seventh outing with no runs allowed, fourth-straight dating back to 2019 season ... Tossed a scoreless ninth inning against Gonzaga on Feb. 21 ... Allowed one walk and struck out one Bulldog ... Back-to-back shutout outings Eighth appearance with no runs allowed ... Pitched in a season-high 2.0 innings against Texas on Feb. 29, allowing two walks with three strikeouts ... Second time in his career with 2.0 IP, striking out the side in the seventh inning, then working around two runners on in the eighth ... Career-high three strikeouts ... Faced one Illinois State batter on March 3, walking him ... Worked the end of the sixth inning and start of the seventh against Grand Canyon on March 11 ... Charged with two runs on one hit and a walk after getting out of a jam in the sixth ... First runs allowed in 2020 ... Part of a pitching staff that finished with a 3.68 ERA and 143 strikeouts over 142.0 innings of work.

As a Freshman (2019)

Made 11 appearances, all in relief ... Compiled a 4.82 ERA in 9.1 innings and gave up five earned runs with seven strikeouts and six walks ... Held opponents to a .278 average ... Made two of his appearances in conference play, throwing 2.0 scoreless innings with one hit allowed and one strikeout ... Made his first collegiate appearance on Opening Weekend against Eastern Illinois (Feb. 16), giving up three earned runs in 2.0 innings ... Went on to make 10 more appearances throughout the season and never gave up more than one earned run ... Eight of his final 10 appearances were scoreless outings and never consisted of more than one inning of work ... Made his SEC debut against Tennessee (April 27), where he pitched one scoreless inning and struck out one ... Had at least one strikeout in seven of his 11 appearances ... Threw a season-high 32 pitches in his first collegiate appearance against EIU.

New Diana High School

Ranked in the top 500 in the nation by Perfect Game ... Named a Perfect Game Preseason Underclassmen All-American in 2016 and 2017 ... The No. 63-ranked player in the state of Texas and No. 33-ranked right-handed pitcher ... Was named a Perfect Game Preseason Second Team All-Region player ... Also played in the 2016 Junior National Showcase and 2016 Perfect Game Underclass All-American Games after his sophomore season ... Went 10-4 on the mound as a junior with 112 strikeouts and a 1.39 ERA ... Also hit .382 with eight doubles, five triples, two home runs, 22 RBIs, 46 runs scored, and 21 stolen bases as a junior ... Named back-to-back 16-3A Pitcher MVP as a sophomore and junior ... Selected to the TSWA All-State Team ... Played for Bernie Martinez at New Diana High School.









CHRISTIAN FRANKLIN

OF • R/R • 5-11 • 185 • Junior Overland Park, Kan. • Rockhurst HS 25

As a Sophomore (2020)

Entered the season rated as the No. 26 outfielder in D1 Baseball's Preseason Position Power Rankings ... Started all 16 games at center field in 2020 ... Hit in the middle of the order at the beginning of the year before moving to the leadoff spot for the final four games of the season ... One of Arkansas' most consistent hitters in 2020, finishing the year with a .381/.619/.467 line at the plate over 63 at-bats, the second-most on the team ... Recorded 24 hits, eight for extra bases with four doubles, a triple and three homers ... One of 10 Hogs with a home run and hit the first by a Razorback in 2020 in the season opener ... Scored a team-high 21 runs and drove in 11, also tying for the team-lead in free passes with 11, including 10 walks ... Went 3-for-4 in stolen base opportunities ... Finished second on the team in batting average (.381), hits (24), homers (3), slugging percentage (.619), on-base percentage (.467) and stolen bases (3) ... Had a hit in 14 of 16 games, reaching base in every game but one ... Put together seven multi-hit performances, three games with three hits, and two multi-RBI showings ... Put together a five-hit performance in the opening series against Eastern Illinois on Feb. 14-16 ... Hit the first homer by a Razorback in the first game of the year, a two-run shot over the home bullpen in left field with two outs in the fifth inning ... Recorded an RBI single and scored twice in the second game of the year against EIU on Feb. 15 ... Racked up three hits, including a double with two runs in the finale against the Panthers ... Posted another solid weekend against Gonzaga (Feb. 20-23), throwing down six hits, three for extra bases with two doubles and a homer, as well as four RBIs and six runs scored ... Posted an RBI single in the opener, also scoring a run and walking ... Walked in each of the first four games of the year ... Added two hit showings in the second and fourth games of the set vs. the Bulldogs, with two RBIs on Feb. 21 ... Scored twice in each of the last two games of the series ... Launched his second homer of the year against the Zags on Feb. 23, a solo home run in the fourth inning to give the Hogs a 3-0 lead ... Scored at least once in the first seven games of 2020 ... Tallied two hits at the Shriners College Classic in Houston on Feb. 28-March 1, with one against Oklahoma and Texas in the first two games of the weekend ... Posted an RBI double against Texas on Feb. 29, scoring twice in the game ... The contest against Baylor on March 1 was the first and only game of 2020 to not reach base safely ... Recorded multi-hit performances in each of the next four games, bookended by a pair of three-hit games against Illinois State and in the South Alabama finale ... Scored twice and drove in a run against the Redbirds on March 3 ... Racked up a team-best seven hits against the Jags on March 6-8, for a .538/.923/.600 line at the plate over 13 at-bats ... Recorded two RBIs, two walks and scored five times in the series ... Had two hits, a walk and a run scored in each of the first two games against South Alabama, including an RBI in the middle game of the set ... Concluded the series with a three-hit, three-run game, coming a double shy of the cycle thanks to a triple in the first, a homer in the third, and a single in the ninth, the latter continuing the inning to set up a Heston Kjerstad walk-off home run ... Walked in the first game against Grand Canyon (March 10) and hit a single & scored a run in the second game on March 11 ... Part of an offense that finished with a .310 average at the plate with 175 hits and 118 runs scored in 2020.

As a Freshman (2019)

>> SEC All-Freshman Team


Played in 64 games, starting 58 as Arkansas' primary left fielder ... Hit .274 with 55 hits, eight doubles, one triple, six home runs and 34 RBIs ... His average was highest among all Razorback freshmen and hit total was seventh-most on the team ... Also walked 24 times for a .361 on-base percentage ... Stole 12 bases, second-most on the team, and two in SEC play ... Hit .262 in SEC play, while playing in all 30 league games ... Seven of his 28 conference hits went for extra bases (4 doubles, 3 home runs) ... Also had 12 RBIs against SEC opponents ... Had six hits in the NCAA Tournament (.250), two in the NCAA Regional and a team-best four hits in the College World Series ... Led all Razorback hitters in Omaha, hitting .571 (4-for-7) with one double and one run scored ... Finished the season with 17 multi-hit games, seventh-most on the team and four games with three or more hits ... Eight of his multi-hit games came in conference play ... Also finished with nine multi-RBI games, six with three or more RBIs ... Began his Arkansas career going 16-for-42 (.381) in his first 14 games, with 16 RBIs, three doubles, two home runs and 11 runs scored ... Made his first collegiate appearance and start on Opening Day against Eastern Illinois (Feb. 16), going 2-for-5 (.400) with two-run scored and three RBIs ... Also hit a home run on Opening Day and had a stolen base ... Went a perfect 4-for-4 in game 2 against No. 18 Tennessee (April 27), a season-high, his only four-hit game this year and was the only freshman on the team to have a four-hit game during the season ... Had a season-high four RBIs against No. 9 Texas on the road, all four coming on a grand slam in an 11-4 Arkansas victory ... Stole a season-high two bases twice against USC (Feb. 22) and Central Connecticut (May 31) in the NCAA Regional ... In that game against Florida State (June 15) and a stolen base against Texas Tech (June 17).

Rockhurst High School

Ranked as the top player in the state of Missouri by Perfect Game and No. 29 outfielder in the nation ... Named to back-to-back Perfect Game Preseason Underclassmen All-American Teams in 2016 and 2017 ... Named to 2018 Perfect Game Preseason All-Region Team ... Named to 2018 All-USA Missouri team ... Participated in 2016 WWBA Underclass World Championships and 2017 WWBA World Championships ... Has hit .361 over the last two seasons with 18 RBIs and 14 runs scored ... Played for Jim Degraw at Rockhurst High School.







MATT **GOODHEART**

INF • L/R • 6-1 • 185 • Senior Magnolia, Ark. • Magnolia HS / San Jacinto CC 10

As a Junior (2020)

Entered the year as a Preseason All-SEC First Team Designated Hitter by the league's coaches ... Started all 16 games at designated hitter in 2020 ... Hit third or fourth in all 16 games, with nine games in the three-hole ... Put together a .302/.492/.400 line at the plate over 63 at-bats as a junior for the Hogs ... Recorded 19 hits, with three doubles and three homers, as well as 18 RBIs and 14 runs ... Tied for the team-high in free passes, which included another team-best with 10 walks and one HBP ... Tallied six multi-hit games and five multi-RBI performances ... Opened the year with four hits against Eastern Illinois (Feb. 14-16), with a homer, four RBIs, three runs and a walk ... Launched a three-run home run in the second game of the year ... Followed it with a three-hit, two-run performance in the finale against the Panthers ... Added another three-hit game vs. Gonzaga on Feb. 23, racking up three RBIs and a run scored in the series finale ... Totaled four hits in the series against the Bulldogs (Feb. 20-23) ... Had a hit in each of the final two games of the Shriners College Classic in Houston (Feb. 28-March 1), both RBI doubles ... Notched a hit, a walk and a run against Illinois State on March 3 ... Recorded four hits against South Alabama (March 6-8), a double and a homer, with four RBIs, four runs and five walks in the series ... Posted a pair of two-hit games in the first two games of the set vs. the Jags ... Produced multi-hit performances in both matchups with Grand Canyon (March 10-11), with three RBIs and two runs in the final game of the set, which included a monster home run over the videoboard in right-center field ... Part of an offense that finished with a .310 average at the plate with 175 hits and 118 runs scored in 2020.

As a Sophomore (2019)

>> All-SEC Second Team >> SEC All-Tournament Team

Was Arkansas' top hitter, batting .345 over 58 games as the designated hitter with 70 hits, 16 doubles, two triples, five home runs and 47 RBIs ... Also walked 34 times and built up a .444 on-base percentage ... Hit .369 in conference play with 14 extra-base hits which led to his All-SEC Second Team selection ... Finished the year with the seventh-highest batting average among all league players and sixth-highest on-base percentage ... Ranked in the top-15 of the SEC in batting average (4th), slugging (14th - .544) and on-base percentage (4th - .463) ... Tied for the fourth-most doubles (11) against SEC opponents and was one of eight players with two or more triples (2) in conference play ... Led the team with a .273 batting average in the SEC Tournament and was named to the All-Tournament Team ... Hit .333 (11-for-33) in the NCAA Tournament with home runs against TCU (June 2) in the regional and Ole Miss (June 8) in the super regional ... Reached base safely in every game of the NCAA Tournament with hits in all but two games, including three multi-hit games ...Went 4-for-11 (.364) in the NCAA Regional and capped the weekend with a three-hit, one home run performance in the final against TCU (June 2) ... Notched 21 multi-hit games and 11 multi-RBI games, including five games of three or more hits and four games or three or more RBIs ... Hit his first career home run against Oral Roberts (April 9), part of a 2-for-4 game with a career-high four RBIs ... Tied a career-high three hits five times, the most recent coming in Game 2 of the NCAA Super Regional against Ole Miss (June 9), where he went 3-for-5 with a career-high two doubles and an RBI.

As a Freshman at San Jacinto Community College (2018)

Batted .355 in 58 games, while hitting seven home runs and notching 43 RBIs with 55 runs scored and nine stolen bases ... Also walked 29 times and had 65 hits with 11 doubles and four triples ... His run total was good for fifth in the nation, while his average (13th), home runs (23rd), hits (11th), RBIs (18th) and walks (19th) were all top-25 totals in the country among junior college players ... Compiled a .464 on-base percentage, which was good for ninth in the nation ... Was named to the NJCAA Region XIV All-Conference Team ... Had a stellar month of March, hitting .418 (23-for-55) with 17 RBIs and a .500 on-base percentage ... Helped lead San Jacinto to an NJCAA Region XIV conference championship and a 52-15 record ... Played in the 2018 JUCO World Series, tallying a 4-for-15 (.267) performance at the plate over a five-game stretch with three runs scored and five RBIs.


Magnolia High School

Named Most Valuable Player (MVP) of the Class 5A state championship game as a junior ... Won state title with Magnolia in 2016 and finished as a runner-up in 2017.









ZACK GREGORY

INF/OF • L/R • 5-10 • 185 • R-Sophomore Keller, Texas • Timber Creek HS

3

As a Redshirt Freshman (2020)

Started six games, playing in 10 overall as a redshirt freshman in 2020 ... Started first game of the year in left field on Feb. 22 ... Made two starts in LF, one in RF and three at first base ... Hit leadoff three times in 2020 ... Recorded three hits, two RBIs, five walks, a run scored and a stolen base ... Went 2-for-4 with a walk and stolen base in his first start of his career against Gonzaga (Feb. 22) ... Tallied an RBI single against Texas on Feb. 29 ... Brought in another run on a sacrifice fly against South Alabama on March 6 ... Part of an offense that finished with a .310 average at the plate with 175 hits and 118 runs scored in 2020.

As a Freshman (2019)

Redshirt season.

Timber Creek High School

An honorable mention for Class 6A TSWA All-State Team in 2018 ... Hit .340 with two home runs, 14 RBIs, 29 runs and three triples as a junior at Timber Creek ... Named to 2016-17 UIL All-District 3-6A First Team ... Earned 5-6A Newcomer of the Year honors in 2016 ... Played summer ball with the NTXBC Dirtbags ... Played for coach Derek Watson at Timber Creek High School.





TOTAL

.136

10

6

0

2 3

.136 5

0

11

.310

_	_
כי	1
. 7	٠

2 3

.880





KEVIN KOPPS

RHP • R/R • 6-0 • 200 • R-Senior Sugar Land, Texas • George Ranch HS 45

As a Redshirt Junior (2020)

Started once and made seven total appearances on the mound in 2020 ... Put together an 8.18 ERA and an 0-1 record after pitching in 11.0 innings, allowing 10 earned runs, 14 total, on 18 hits and four walks, striking out nine ... Inherited seven runners in relief efforts, allowing four to score ... Retired the first batter he faced out of the bullpen 50 percent of the time (3/6) ... Closed out the season opener against Eastern Illinois on Feb. 14 ... Pitched a scoreless frame with one hit allowed and one strikeout ... First reliever used against Gonzaga on Feb. 20, allowing three runs on four hits over 2.1 innings ... Longest outing of the season at that point ... Appeared again in the series on Saturday in game three (Feb. 22), tossing a scoreless inning with one walk ... Second shutout outing this season ... Entered as first reliever vs. No. 22 Oklahoma (Feb. 28) at the Shriners College Classic in Houston ... Kept 0U off scoreboard in sixth, but allowed three runs in seventh to earn first decision in 6-3 loss ... Worked 3.1 innings as the first reliever against Illinois State on March 3 ... Allowed two runs, one earned, on five hits, striking out five ... Second time in his career with five strikeouts, last doing so in his first start/appearance on Feb. 19, 2017, against Miami (Ohio) ... Gave up three runs on two hits and two walks against South Alabama on March 6 ... Made his first start since his freshman season in Arkansas' final game of the year against Grand Canyon on March 11 ... Pitched 1.2 innings, allowing three runs on three hits and a walk, striking out two, exiting with the game tied at three.

As a Redshirt Sophomore (2019)

Made a team-high 30 appearances, all in relief, one year after having Tommy John surgery ... Generated a 3.89 ERA and a 6-3 record in 41.2 innings ... The six wins were tied for the third-most on the team ... Also made 16 appearances in conference play, building up a 4-3 record and a 4.35 ERA ... Pitched 20.2 innings against SEC opponents with 10 runs allowed and 25 strikeouts ... Earned conference wins against Auburn (April 5), Mississippi State (April 19), Tennessee (April 26), LSU (May 10) ... Also earned the win in the SEC Tournament against Ole Miss (May 22), going 1.2 innings and allowing just one run on two hits and striking out two ... Only gave up one run in his first 10 appearances, coming off a home run against Stony Brook (March 1) ... Also walked just four over that same span and struck out 17 ... Only worked more than two innings four times, twice coming in the NCAA Tournament (vs. Ole Miss - June 9; vs. Texas Tech - June 17) ... Pitched a season-high 4.0 innings against LSU (May 10), giving up just one hit, one walk and striking out four ... The four strikeouts tied a season-high, which he matched four times throughout the season (at Alabama - March 24; vs. Central Connecticut St. - May 31; vs. Texas Tech - June 17) ... Notched 19 scoreless outings, five of two innings or more.

As a Redshirt Sophomore (2018)

Did not appear in a game after going through Tommy John surgery ... Earned a medical redshirt.

As a Redshirt Freshman (2017)

Made 22 appearances with five starts in his first full season ... Generated a 3.31 ERA and a 3-1 record over 49.0 innings with 40 strikeouts ... Also totaled two saves against New Orleans (March 22) and at Texas A&M (May 20) ... Made 10 appearances in conference play, all out of the bullpen ... Allowed just nine earned runs in 25.0 innings for a 3.24 ERA, the second-lowest among all Razorbacks pitchers with 10.0 or more innings ... Earned a victory in his first collegiate start against Miami (Ohio) (Feb. 19), going 3.1 innings, while allowing one run with a career-high five strikeouts ... Also earned the win against Georgia (April 15) after a career-high 5.2 scoreless innings out of the bullpen with three strikeouts ... Earned the start in the SEC Tournament Championship against LSU (May 28) ... Gave up just one earned run over 3.0 innings with one strikeout and no walks ... Struck out four or more batters four times (Miami [Ohio] - Feb. 19; at Missouri - March 26; at Alabama - April 1; at Texas A&M - May 20) ... Started game one of the NCAA Fayetteville Regional final against Missouri State (June 4), throwing 2.0 innings and allowing two earned runs with two strikeouts in the 11-10 win ... Notched 11 scoreless outings, seven of two innings or more ... Named to SEC Spring Academic Honor Roll.

As a Freshman (2016)

Redshirt season ... Named to First-Year SEC Academic Honor Roll

George Ranch High School

Played for head coach Greg Kobza ... 23-5A All-District MVP pitcher ... Two-time All-State honorable mention ... Two-time All-Greater Houston selection ... In his junior and senior seasons, struck out 172 out of 524 batters faced with a 17-4 overall record ... Batted over .300 in the regular season and playoffs combined ... Graduated with a 4.0 GPA ... Member of the National Honor Society ... Most memorable athletic moment was pitching in the Connie Mack World Series.



opps Ca	ree	r Sta	ats			/																						
ERA	W	L	App	GS	CG	SH0	CBO	SV	IP	Н	R	ER	BB	SO	2B	3B	HR	BF	B/Avg	WP	HBP	BK	SFA	SHA	P0	Α	Ε	FLD%
	6					1000						RE	DSHIF	RT		-Chica												
3.31	3	1	22	5	0	0	2	2	49.0	46	20	18	18	40	7	0	3	203	.254	5	3	0	0	1	4	7	1	.917
												IN	JURE	D														
3.89	6	3	30	0	0	0	2	0	41.2	38	18	18	14	52	9	0	4	179	.242	3	3	0	1	4	2	4	0	1.000
8.18	0	1	7	1	0	0	1	0	11.0	18	14	10	4	9	3	1	4	56	.360	1	0	0	0	2	1	2	0	1.000
4.07	9	5	59	6	0	0	5	2	101.2	102	52	46	36	101	19	1	v11	438	.259	9	6	0	1	7	7	13	1	.944
	3.31 3.89 8.18	3.31 3 3.89 6 8.18 0	3.31 3 1 3.89 6 3 8.18 0 1	3.31 3 1 22 3.89 6 3 30 8.18 0 1 7	ERA W L App GS 3.31 3 1 22 5 3.89 6 3 30 0 8.18 0 1 7 1	ERA W L App GS CG 3.31 3 1 22 5 0 3.89 6 3 30 0 0 8.18 0 1 7 1 0	ERA W L App GS CG SHO 3.31 3 1 22 5 0 0 3.89 6 3 30 0 0 0 8.18 0 1 7 1 0 0	ERA W L App GS CG SHO CBO 3.31 3 1 22 5 0 0 2 3.89 6 3 30 0 0 0 2 8.18 0 1 7 1 0 0 1	ERA W L App GS CG SHO CBO SV 3.31 3 1 22 5 0 0 2 2 3.89 6 3 30 0 0 0 2 0 8.18 0 1 7 1 0 0 1 0	ERA W L App GS CG SHO CBO SV IP 3.31 3 1 22 5 0 0 2 2 49.0 3.89 6 3 30 0 0 0 2 0 41.2 8.18 0 1 7 1 0 0 1 0 11.0	ERA W L App GS CG SHO CBO SV IP H 3.31 3 1 22 5 0 0 2 2 49.0 46 3.89 6 3 30 0 0 0 2 0 41.2 38 8.18 0 1 7 1 0 0 1 0 11.0 18	ERA W L App GS CG SHO CBO SV IP H R 3.31 3 1 22 5 0 0 2 2 49.0 46 20 3.89 6 3 30 0 0 0 2 0 41.2 38 18 8.18 0 1 7 1 0 0 1 0 11.0 18 14	ERA W L App GS CG SHO CBO SV IP H R ER 3.31 3 1 22 5 0 0 2 2 49.0 46 20 18 IN 3.89 6 3 30 0 0 2 0 41.2 38 18 18 8.18 0 1 7 1 0 0 1 0 11.0 18 14 10	ERA W L App GS CG SHO CBO SV IP H R ER BB 3.31 3 1 22 5 0 0 2 2 49.0 46 20 18 18 INJURE 3.89 6 3 30 0 0 2 0 41.2 38 18 18 14 8.18 0 1 7 1 0 0 1.0 11.0 18 14 10 4	ERA W L App GS CG SHO CBO SV IP H R ER BB SO REDSHIRT 3.31 3 1 22 5 0 0 2 2 49.0 46 20 18 18 18 40 INJURED 3.89 6 3 30 0 0 2 0 41.2 38 18 18 14 52 8.18 0 1 7 1 0 0 1 0 11.0 18 14 10 4 9	REDSHIRT 3.31 3 1 22 5 0 0 2 2 49.0 46 20 18 18 40 7 INJURED 3.89 6 3 30 0 0 0 2 0 41.2 38 18 18 14 52 9 8.18 0 1 7 1 0 0 1 0 11.0 18 14 10 4 9 3	ERA W L App GS CG SHO CBO SV IP H R ER BB SO 2B 3B 3.31 3 1 22 5 0 0 2 2 49.0 46 20 18 18 40 7 0 3.89 6 3 30 0 0 2 0 41.2 38 18 18 14 52 9 0 8.18 0 1 7 1 0 0 1 0 11.0 18 14 10 4 9 3 1	ERA W L App GS CG SHO CBO SV IP H R ER BB SO 2B 3B HR 3.31 3 1 22 5 0 0 2 2 49.0 46 20 18 18 40 7 0 3 3.89 6 3 30 0 0 2 0 41.2 38 18 18 14 52 9 0 4 8.18 0 1 7 1 0 0 11.0 18 14 10 4 9 3 1 4	ERA W L App GS CG SHO CBO SV IP H R ER BB SO 2B 3B HR BF 3.31 3 1 22 5 0 0 2 2 49.0 46 20 18 18 40 7 0 3 203 10 10 1 0 1 0 41.2 38 18 18 14 52 9 0 4 179 8.18 0 1 7 1 0 0 1 0 11.0 18 14 10 4 9 3 1 4 56	ERA W L App GS CG SHO CBO SV IP H R ER BB SO 2B 3B HR BF B/Avg 3.31 3 1 22 5 0 0 2 2 49.0 46 20 18 18 40 7 0 3 203 .254 3.89 6 3 30 0 0 2 0 41.2 38 18 18 14 52 9 0 4 179 .242 8.18 0 1 7 1 0 0 11.0 18 14 10 4 9 3 1 4 56 .360	ERA W L App GS CG SHO CBO SV IP H R ER BB SO 2B 3B HR BF B/Avg WP 3.31 3 1 22 5 0 0 2 2 49.0 46 20 18 18 40 7 0 3 203 .254 5 INJURED INJURED 3 3 0 0 0 2 0 41.2 38 18 18 14 52 9 0 4 179 .242 3 8.18 0 1 7 1 0 0 1 0 11.0 18 14 10 4 9 3 1 4 56 .360 1	ERA W L App GS CG SHO CBO SV IP H R ER BB SO 2B 3B HR BF B/Avg WP HBP 3.31 3 1 22 5 0 0 2 2 49.0 46 20 18 18 40 7 0 3 203 .254 5 3 INJURED INJURED 3 3 3 4 4 4 5 9 0 4 179 .242 3 3 8.18 0 1 7 1 0 0 1 0 11.0 18 14 10 4 9 3 1 4 56 .360 1 0	ERA W L App GS CG SHO CBO SV IP H R ER BB SO 2B 3B HR BF B/Avg WP HBP BK 3.31 3 1 22 5 0 0 2 2 49.0 46 20 18 18 40 7 0 3 203 .254 5 3 0 INJURED INJURED 3 3 0 0 0 2 0 41.2 38 18 18 14 52 9 0 4 179 .242 3 3 0 8.18 0 1 7 1 0 0 1 0 11.0 18 14 10 4 9 3 1 4 56 .360 1 0 0	ERA W L App GS CG SHO CBO SV IP H R ER BB SO 2B 3B HR BF B/Avg WP HBP BK SFA REDSHIRT 3.31 3 1 22 5 0 0 2 2 49.0 46 20 18 18 40 7 0 3 203 .254 5 3 0 0 INJURED 3.89 6 3 30 0 0 2 0 41.2 38 18 18 14 52 9 0 4 179 .242 3 3 0 1 8.18 0 1 7 1 0 0 11.0 18 14 10 4 56 .360 1 0 0 0	ERA W L App GS CG SHO CBO SV IP H R ER BB SO 2B 3B HR BF B/Avg WP HBP BK SFA SHA REDSHIRT 3.31 3 1 22 5 0 0 2 2 49.0 46 20 18 18 40 7 0 3 203 .254 5 3 0 0 1 1 INJURED 3.89 6 3 30 0 0 0 2 0 41.2 38 18 18 14 52 9 0 4 179 .242 3 3 0 1 4 8.18 0 1 7 1 0 0 1 0 11.0 18 14 10 4 9 3 1 4 56 .360 1 0 0 0 2 2	ERA W L App GS CG SHO CBO SV IP H R ER BB SO 2B 3B HR BF B/Avg WP HBP BK SFA SHA PO REDSHIRT 3.31 3 1 22 5 0 0 2 2 49.0 46 20 18 18 8 40 7 0 3 203 .254 5 3 0 0 1 4 INJURED 3.89 6 3 30 0 0 0 2 0 41.2 38 18 18 14 52 9 0 4 179 .242 3 3 0 1 4 2 8.18 0 1 7 1 0 0 1 1 0 11.0 18 14 10 4 9 3 1 4 56 .360 1 0 0 0 0 2 1	ERA W L App GS CG SHO CBO SV IP H R ER BB SO 2B 3B HR BF B/Avg WP HBP BK SFA SHA PO A REDSHIRT 3.31 3 1 22 5 0 0 2 2 49.0 46 20 18 18 40 7 0 3 203 .254 5 3 0 0 1 4 7 INJURED 3.89 6 3 30 0 0 0 2 0 41.2 38 18 18 14 52 9 0 4 179 .242 3 3 0 1 4 2 4 8.18 0 1 7 1 0 0 1 0 11.0 18 14 10 4 9 3 1 4 56 .360 1 0 0 0 0 2 1 2	ERA W L App GS CG SHO CBO SV IP H R ER BB SO 2B 3B HR BF B/Avg WP HBP BK SFA SHA PO A E REDSHIRT 3.31 3 1 22 5 0 0 2 2 49.0 46 20 18 18 40 7 0 3 203 .254 5 3 0 0 1 4 7 1 INJURED 3.89 6 3 30 0 0 0 2 0 41.2 38 18 18 14 52 9 0 4 179 .242 3 3 0 1 4 2 4 0 8.18 0 1 7 1 0 0 1 0 11.0 18 14 10 4 9 3 1 4 56 .360 1 0 0 0 0 2 1 2 0





WILL McENTIRE

RHP • R/R • 6-4 • 235 • Sophomore Bryant, Ark. • Bryant HS 41

As a Freshman (2020)

Started one game and came out of the bullpen in another as a freshman in 2020 ... Recorded a 1.12 ERA and finished with a 1-0 record after working 8.0 innings ... Allowed just one run on seven hits, striking out seven ... Retired the first batter he faced in his one relief outing ... Made first career appearance on March 7 against South Alabama ... Struck out four in the outing, retiring all six batters he faced ... Struck out the side in the seventh inning on 10 pitches ... Made his first start on March 10 against Grand Canyon ... Pitched 6.0 innings of one-run ball, allowing six hits and no walks, while striking out three ... Earned his first career win ... Only two of the 22 batters had counts reach three balls ... Part of a pitching staff that finished with a 3.68 ERA and 143 strikeouts over 142.0 innings of work.

Bryant High School

Rated as the No. 5 RHP and 10th overall prospect in the state of Arkansas by Perfect Game ... Named a top-500 player by PG ... Played prep ball for the Bryant Black Sox ... 2019 PG Preseason All-American - Southeast Region Honorable Mention ... 2018 PG Preseason Underclass All-American Honorable Mention ... 2017 16U Perfect Game - East Cobb Invitational All-Tournament Team ... Earned All-State honors as a junior at Bryant HS after recording a 1.60 ERA over 48.0 innings, with 64 strikeouts ... Tossed a 7-1 record summer after junior year with the Bryant Black Sox, putting together a 2.15 ERA with 68 strikeouts over 61.2 IP.









CADEN MONKE

LHP • L/L • 6-3 • 170 • Junior Mt. Olive, III. • Mt. Olive HS

37

As a Sophomore (2020)

Made six appearances in relief for the Hogs in 2020 ... Posted a 1-1 record with a 2.53 ERA, earning one save ... Recorded 13 strikeouts over 10.2 innings ... One of seven Hogs to strike out 10 or more batters in 2020 ... Retired the first batter he faced four times he took the mound (six appearances), walking the other two ... Allowed three runs on four hits, all singles, as opponents had a .118 batting average against him ... Walked three and hit two batters ... Only inherited one runner, but allowed him to score (GCU on March 10) ... Pitched a career-high 2.0 innings against Eastern Illinois on Feb. 16 ... Allowed one run on one hit and a walk, striking out one ... Fourth game with a strikeout ... Earned his first career win after tossing 2.0 shutout frames against Gonzaga on Feb. 20 ... Second time to go 2.0 innings in relief ... Matched a career-best three strikeouts ... Fifth career appearance with no runs allowed ... Appeared again against the Zags in Saturday's 5-0 win, pitching a scoreless seventh inning ... Allowed a walk but struck out two in the outing ... Tossed 1.1 frames against Baylor in the Shriners College Classic on March 1 ... Struck out three of the four batters he faced ... Third time in his career with three strikeouts and second time this season ... Charged with the loss against Illinois State on March 3, allowing two runs on one hit over 1.1 innings of work ... First runs allowed in four appearances ... Worked a career-high 3.0 innings against Grand Canyon on March 10, allowing just one hit, no walks, with three strikeouts ... Earned his first save of his career for tossing the final three frames ... Matched his career-best in strikeouts with three, third time this year to do so ... Did not allow a walk for the third-straight game ... Part of a pitching staff that finished with a 3.68 ERA and 143 strikeouts over 142.0 innings of work.

As a Freshman (2019)

Made six appearances, all in non-conference play ... Threw 3.0 innings and allowed six runs on three hits with five strikeouts and five walks ... Made first collegiate appearance vs. Memphis (Feb. 27), throwing one scoreless inning and striking out the side, which was also a season-high strikeouts ... Saw the field against Stony Brook (March 2), Louisiana Tech (March 9), at Texas (March 20), Oral Roberts (April 9) and Northwestern State (April 24) ... Threw a season-high 1.0 inning twice vs. Memphis and ORU.

Mt. Olive High School


Ranked the No. 364 player in the nation by Perfect Game and is the No. 3 ranked player in the state of Illinois by Prep Baseball Report ... Named to 2016 and 2017 Perfect Game Preseason Underclassmen All-American Teams ... Played in 2017 Perfect Game National Showcase ... As a senior, struck out 57 over 26.2 innings with a 4.46 ERA over eight appearances ... Had seven wins and 100 strikeouts in 66.1 innings over the last three seasons at Mt. Olive High School ... Had his best season as a junior, compiling a 2.62 ERA with a career-high five wins and 66 strikeouts ... Named Prairie State All-Conference in 2016 and 2017 ... Plays under head coach Chris Monke at Mt. Olive High School.





Caden M	lonke C	are	er S	tats																			-						
Year	ERA	W	L	App	GS	CG	SHO	CBO	SV	IP	Н	R	ER	BB	SO	2B	3B	HR	BF	B/Avg	WP	HBP	BK	SFA	SHA	P0	A	E	FLD%
2019	18.00	0	0	6	0	0	0	0	0	3.0	3	6	6	5	5	14	0	0	21	.231	1	3	0	0	0	0	0	0	.000
2020	2.53	1	1	6	0	0	0	1	1	10.2	4	3	- 3	3	13	0	0	0	41	.118	0	2	0	2	0	0	0	0	.000
TOTAL	5.93	1	1	12	0	0	0	1	1	13.2	7	9	9	8	18	1	0	0	62	.149	1	5	0	2	0	0	0	0	.000





ROBERT MOORE

INF • S/R • 5-9 • 170 • Sophomore Leawood, Kan. • Shawnee Mission East HS

As a Freshman (2020)

- >> SEC Co-Player of the Week (Feb. 24)
- >> Perfect Game National Player of the Week (Feb. 24)
- >> SEC Co-Freshman of the Week (March 16)

Started all 16 games as a freshman in 2020, 15 at second base and one at shortstop ... Mid-year enrollee ... Began the year rated as the No. 29 second baseman in the country by D1 Baseball ... One of five Hogs to start all 16 games ... Earned three awards during the season - SEC Co-Player of the Week (Feb. 24) and SEC Co-Freshman of the Week (March 16), as well as Perfect Game National Player of the Week on Feb. 24 ... First Arkansas freshman to earn player of the week honors from the conference ... Recorded a .317/.444/.403 line at the plate over 63 at-bats, tallying 20 hits, with two doubles and two homers ... Also tallied 17 RBIs and scored 10 runs, with eight walks, a hit-by-pitch and 3-for-3 in stolen base attempts ... One of three Hogs with 20 or more hits this year ... One of six with 10 or more RBIs ... Finished with the second-most hits by a freshman in the SEC and was third among conference freshmen in batting average and RBIs ... After recording one hit in the opening series against EIU, returned to go 8-for-12 with a double and a homer in the four-game series vs. Gonzaga (Feb. 20-23) ... Tallied nine RBIs, four runs scored, four walks and two stolen bases against the Zags ... Had a hit in all four games, with multi-hit performances in each of the last three contests, including 3-for-3 and 2-for-2 showings in the final two games of the set ... Earned SEC Co-Player of the Week and Perfect Game National Player of the Week for his outings against Gonzaga, putting together a final slash line of .667/1.000/.750 ... Tallied three hits at the Shriners College Classic (Feb. 28-March 1), one per game, with three RBIs, two runs and two walks ... Notched two hits against Illinois State with a run scored (March 3) ... Hit leadoff in the series opener vs. South Alabama (March 6) ... After another one hit weekend against the Jags, returned to hit .556 with five hits in nine at-bats vs. Grand Canyon (March 10-11) in the final series of the year ... Tallied five singles, three RBIs and scored once ... Recorded multi

Shawnee Mission East High School

Ranked as No. 1 player in the state of Kansas and No. 20 player in the nation by Perfect Game ... A Preseason Underclass First Team All-American and competed in the 2019 Perfect Game All-American Classic ... Also competed in the 2017 and 2018 Junior National Showcase, as well as the 2019 National Showcase ... Played for the 15U USA National Team in the summer of 2018 ... Named a 2019 Class 6A Second Team All-State player ... Played in first-ever High School All-Star Game during MLB's All-Star Weekend in Cleveland ... Collected two hits in three at-bats in the game, lining a ball to the opposite field and smashing a hard grounder up the middle for an RBI in the seventh inning ... Batted .392 as a high school sophomore and voted second-team all-state by the league coaches ... A member of USA Baseball's national development team ... Is the son of Kansas City Royals general manager Dayton Moore.





A || VETERANS



ZACK MORRIS

LHP • L/L • 6-3 • 220 • Sophomore Cabot, Ark. • Cabot HS

32

As a Freshman (2020)

Made five appearances in relief as a freshman for the Razorbacks in 2020 ... Finished with a 3.18 ERA and a 1-0 record after tossing 5.2 innings, allowing two runs on four hits and a walk, striking out one ... Did not allow an extra base hit in 22 batters faced ... Had three performances with no runs allowed, coming every other outing on the mound ... First collegiate appearance against Gonzaga (Feb. 21) ... Did not allow a hit or walk ... Worked the seventh & eighth innings vs. the Zags in the series finale, allowing one run on two hits ... Exchanged a run for an out on a sacrifice fly, then got a pair of groundouts to end the frame ... Followed it with nine pitchers and three quick outs in the eighth inning ... Faced one batter in the seventh inning against Oklahoma (Feb. 28), induced a groundout to second base to end the inning ... Faced one Illinois State batter on March 3, allowing an RBI hit in the eighth ... Pitched 2.1 innings in relief, earning the win against Grand Canyon on March 11 ... Allowed just one hit and one walk, picking up his first strikeout of the year to end the third inning ... Part of a pitching staff that finished with a 3.68 ERA and 143 strikeouts over 142.0 innings of work.

Cabot High School

The No. 12 player in Arkansas according to Max Preps and has an even 2.00 ERA over his three seasons at Cabot High School ... As a junior, generated a career-best 1.25 ERA with six victories in 10 appearances, while striking out 63 over 50.1 innings ... Held opponents to a .187 batting average during the 2018 season and helped Cabot High to the first round of the state tournament ... Part of 2017 Class 7A state championship team ... Played in 2018 Area Code Games ... Named to 2017-18 All-USA Arkansas Baseball Team ... Also named 2018 Class 7A All-State ... Plays for head coach Ronnie Goodwin at Cabot High School.



Zack Morris Career Stats

Year	ERA	W	L	App	GS	CG	SHO	CBO	SV	IP	Н	R	ER	BB	SO	2B	3B	HR	BF	B/Avg	WP	HBP	BK	SFA	SHA	PO	Α	E	FLD%
2020	3.18	1	0	5	0	0	0	0	0	5.2	4	2	2	1	1	0	0	0	22	.200	0	0	0	1	0	2	0	0	1.000
TOTAL	3.18	1	0	5	0	0	0	0	0	5.2	4	2	2	1	1	0	0	0	22	.200	0	0	0	1	0	2	0	0	1.00

A || VETERANS



JACOB **NESBIT**

INF • R/R • 6-0 • 180 • R-Junior Coppell, Texas • Coppell HS

5

As a Redshirt Sophomore (2020)

Started all 16 games of the 2020 season, 15 at third base and one at second ... Hit in the sixth-through-nine spots in the order every game, seeing eight starts in the eight-hole ... Put together a .259/.397/.348 line at the plate over 58 at-bats ... Recorded 15 hits, six for extra bases, with five doubles and a homer ... Brought in nine runs and scored eight of his own, picking up eight free passes via four walks, while getting hit-by-a-pitch a team-high four times ... Produced five hits in the opening series against Eastern Illinois (Feb. 14-16), with a hit in all three games, including a 3-for-5 performance in the middle contest on Feb. 15 ... Posted a double, two RBIs and a run scored in each of the last two games against the Panthers, finishing the opening weekend of the season with a .417 clip at the plate ... Tallied a hit in each of the first five games, finishing with two knocks, a walk, an RBI and a run scored against Gonzaga (Feb. 20-23) ... Racked up four hits in Houston at the Shriners Hospitals for Children College Classic (Feb. 28-March 1), three for extra bases with two doubles and a home run ... Named to the All-Tournament team by the media covering the Shriners College Classic ... Went 2-for-3 vs. Oklahoma, hitting his first home run of the year in the fifth inning on a 3-2 count to give the Hogs a 3-2 lead ... Threw down a double in each of the next three games, carrying it to Arkansas' first midweek game of the year against Illinois State on March 3, driving in a run in the process ... Had two hits against South Alabama (March 6-8), driving in one run and scoring twice ... Recorded an RBI single against Grand Canyon on March 10, also had a walk and a HBP in the second game against GCU the next day ... Part of an offense that finished with a .310 average at the plate with 175 hits and 118 runs scored in 2020.

As a Redshirt Freshman (2019)

>> SEC Freshman of the Week (March 25)

Played in 64 games, starting 61 at third base and hit .255 with 54 hits, 10 doubles, three home runs and 42 RBIs ... Also walked 26 times and stole seven bases, one of six Razorbacks to steal seven or more during the season ... Only made four errors at third base for a .964 fielding percentage, one in non-conference play ... Hit .217 in SEC play, including five doubles, all three of his home runs and 23 RBIs ... Finished the season with 12 multi-hit games and 10 multi-RBI games ... Had a team-best 15-game hit streak from March 6-26 where he hit .412 with four extra-base hits (3 doubles, 1 home run) and 15 RBIs ... It was the longest hit streak by a Razorback since Tyler Spoon had a hit in 16-straight games back in 2015 and tied for the second-longest in the SEC in 2019 ... Also stole three bases during that stretch ... Reached base in a team-best 24-straight games to start the year (Feb. 16-March 30) ... Named the SEC Freshman of the Week after helping the Razorbacks split a two-game midweek series at No. 9 Texas and a road series win at Alabama where he went 8-for-19 (.421) and completing his 15-game hit streak ... Turned in a career-high six RBIs against No. 18 Tennessee (4/26), part of a 3-for-3 game with a run scored. one double and one home run.

As a Freshman (2018)

Redshirt season.

Coppell High School

Ranked No. 31 in the state of Texas by Perfect Game and the No. 4 shortstop ... Batted .294 with 21 RBIs, 15 runs, four doubles and one home run as a junior ... Hit .354 at the plate as a sophomore with 26 stolen bases ... Also added seven doubles, four triples and 15 RBIs in 2015 ... Named UIL All-District 7-6A Newcomer of the Year as a sophomore ... Third Team Rawlings-Perfect Game Preseason Underclass All-American as a junior ... Played for Kendall Clark at Coppell HS.





CONNOR NOLAND

RHP • R/R • 6-2 • 220 • Junior Greenwood, Ark. • Greenwood HS

13

As a Sophomore (2020)

Entered the season ranked 63rd among starting pitchers in D1 Baseball's Preseason Position Power Rankings ... Started three games on the mound for the Razorbacks in 2020 ... Put together a 2-0 record, winning each of the first two games he started ... Finished with a 2.00 ERA with 19 strikeouts over 18.0 innings on the mound ... Allowed seven runs, four earned, on 13 hits and four walks, as opponents hit .203 against him ... One of seven Hogs to strike out 10 or more batters in 2020 ... Started Opening Day for the Hogs ... Went 6.2 innings of two-hit, one run (unearned) ball with one walk and 11 strikeouts against Eastern Illinois (Feb. 14) ... Career-high K's vs. the Panthers ... Last time an Arkansas pitcher struck out 11 batters was Isaiah Campbell vs. Missouri on March 15, 2019 ... One of six Razorbacks to strike out 11 or more in a game since 2011 ... Eighth career performance with 1 or fewer runs allowed ... Picked up his second win of the season after tossing 6.0 innings against Gonzaga on Feb. 21 ... Allowed three runs, two earned, on five hits & three walks, striking out three ... Reached two wins in two games, taking 11 starts to do so in 2019 ... Went 5.1 innings against No. 22 Oklahoma in Houston, allowing three runs, two earned, with five strikeouts ... Did not receive a decision vs. OU ... Eighth start with no walks allowed ... Part of a pitching staff that finished with a 3.68 ERA and 143 strikeouts over 142.0 innings of work.

As a Freshman (2019)

- >> SEC All-Freshman Team
- >> Perfect Game Freshman All-American

Made 20 appearances on the mound, 19 being starts ... Named to Opening Week rotation, starting game two against Eastern Illinois (Feb. 16) ... Built up a 4.02 ERA over 78.1 innings, the second most by a Razorback pitcher in 2019 ... Had six outings of five or more innings (Louisiana Tech - March 9, Mississippi State - April 20, Tennessee - April 28, LSU - May 11, Ole Miss - May 24, Central Connecticut - May 31) ... Went 3-5 with wins over Arkansas-Pine Bluff (April 16), Mississippi State (April 20) and Central Connecticut (May 31) in the NCAA Regional ... His lone relief appearance came against Missouri State (March 26) where he threw one scoreless inning on 12 pitches ... Struck out 55 batters during the season and walked only 14 for a 3.9 strikeout-to-walk ratio, the 14th-highest in the SEC ... Never allowed more than two walks in an appearance ... Walk total (14) tied for the 37th-lowest in the nation and tied for third-lowest in the SEC ... Pitched a season-high 7.2 scoreless innings in his 11th start of the year, coming against No. 2 Mississippi State (April 20), striking out five with no walks and only four hits allowed ... Followed it up with a second-straight 7+ inning outing, going 7.0 against No. 18 Tennessee (April 28) and striking out a season-high 10 batters with only two hits allowed and one walk ... Started the opening game of the NCAA Fayetteville Regional vs. Central Connecticut (May 31), going 5.1 innings with two hits allowed, one earned run, one walk and two strikeouts on 58 pitches ... Combined during the NCAA Tournament, made three starts, throwing 10.1 innings and allowing only one walk.


2018 FOOTBALL: Played in four games for the Razorbacks in 2018, starting once on homecoming against Tulsa (Oct. 20) ... Totaled 130 snaps over the course of his freshman year, with a season-high coming in his start vs. the Golden Hurricane at 57 ... Completed 21 passes on 42 attempts, throwing one touchdown while totaling 255 yards for a 50.0 completion percentage ... Entered against North Texas and went 4-for-7 for 25 yards, hitting a long of 11 yards in the contest ... Got the starting nod vs. Tulsa and led the Razorbacks to a win, going 10-of-16 for 124 yards and a touchdown in the 23-0 victory ... Connected with Grayson Gunter on a seven-yard pass in the second quarter to go up 10-0 ... Season-high passing yards and completions in the game ... Also played in the final two games on the road, with a 2-for-3 line for eight yards at Mississippi State ... Went 5-of-16 at Missouri, throwing for 98 yards while connecting on his longest pass of the year, a 43-yarder to Devwah Whaley in the third quarter ... Helped the Arkansas offense to 4,028 yards of total offense and 28 touchdowns, with 2,307 yards and 17 scores coming through the air.

Greenwood High School

A four-star athlete in football, according to ESPN and the No. 6 overall ranked player in the state of Arkansas by Perfect Game ... A 2018 Preseason All-American by Perfect Game and top-500 ranking among all players in the nation ... Compiled a 0.45 ERA over his final two years of high school, including a 0.42 ERA as a senior ... Was a perfect 10-0 on the mound in 2018, allowing just four earned runs in 66.2 innings ... Also struck out 123 batters and walked only 14 ... Notched seven games throughout the year with at least 10 strikeouts ... Did not allow a run in his final eight starts, including a 4-0 win over Benton in the Class 6A state championship game ... Struck out 12 in the championship game in 2018 ... 2018 Arkansas Democrat-Gazette All-Arkansas Preps baseball player of the year ... Also was a force, offensively, hitting .424 with four home runs and 37 RBIs ... Played for head coach Trey Holloway.







CASEY OPITZ

C • S/R • 5-11 • 200 • Senior Centennial, Colo. • Heritage HS 12

As a Junior (2020)

>> Buster Posey National Collegiate Catcher of the Year Watch List

Entered the 2020 season as a Baseball America Third Team Preseason All-American ... Rated as the "Best Catcher Arm" by Major League Baseball scouts (BA) ... Ranked fifth at catcher in D1 Baseball's Preseason Position Power Rankings ... Buster Posey National Collegiate Catcher of the Year Watch List ... Preseason All-SEC First Team (Coaches) ... Played in all 16 games, starting 14 at catcher, entering the other two as a defensive replacement during the 2020 season ... Hit fifth-through-eighth in the order as a junior, seeing five starts in the seven-hole ... Finished the season with a .302/.509/.361 slash line at the plate over 53 at-bats ... Tallied 16 hits, eight for extra bases, with six doubles, a triple and a homer ... One of two Hogs with a triple in 2020 ... Scored 10 runs, drove in 11 and walked six times ... Threw out six-of-10 base stealers ... Reached base safely in each of the first five games ... Had two hits in the opening series against Eastern Illinois (Feb. 14-16), including a double, two RBIs, a run scored and a team-high four walks ... Brought in two runs on a double, scoring once while drawing two walks in the finale against the Panthers ... Punched out the one EIU runner attempting to steal ... Hit .429 against Gonzaga on Feb. 20-23 with a .929 slugging percentage after four of his six hits when for extra bases ... Opened the series with a two-hit, two-RBI showing, also scoring a run in the contest after hitting a double ... Followed it up by coming a double shy of the cycle on Feb. 21, with a single in the fifth, a triple off the top of the right-center field wall in the sixth and a homer in the seventh ... First Razorback in 2020 to come a hit away from the cycle ... Recorded an RBI double in the finale against the Bulldogs ... Tallied three hits at the Shriners College Classic (Feb. 28-March 1), including a multi-hit performance against Texas on Feb. 29 ... All three hits in Houston were doubles ... Produced a three-hit game against South Alabama on March 8, scoring twice with one RBI ... Had two RBIs in the series opener on March 7 behind a sacrifice fly and an RBI groundout ... Notched a knock in both games against Grand Canyon (March 10-11), driving in a run in the first game of the series, while scoring and walking in both contests ... Part of an offense that finished with a .310 average at the plate with 175 hits and 118 runs scored in 2020.

As a Sophomore (2019)

Was the Razorbacks' primary catcher, playing in 58 games, starting 50, and hitting a career-high .243 with 31 runs scored, 43 hits, three home runs and 33 RBIs, all career bests ... Also walked 38 times and stole seven bases ... Had a .379 on-base percentage, the sixth highest on the team ... Totaled 22 caught stolen bases, which was the most in the SEC and a career-high ... It was the most caught stolen bases by a Razorback catcher in the last three seasons ... Also had 14 caught stolen bases in SEC play ... Hit slightly better in conference play, going .265 at the plate with 15 RBIs and 17 walks ... Had six hits in the NCAA Tournament, four coming in the NCAA Super Regional vs. Ole Miss ... Finished with the second-highest average (.444) on the team in the super regional and slugged .778 with a team-high tying five RBIs ... Went a perfect 3-for-3 in the deciding game of the NCAA Super Regional against Ole Miss (June 10), including a career-high four RBIs and his third home run of the year ... Finished with two of Arkansas' walk-off hits (vs. Missouri - March 17; vs. No. 18 Tennessee - April 28) and also had the go-ahead hit on the road at No. 6 Vanderbilt (April 14) ... Also finished with six multi-hit games, four of three hits or more, and seven multi-RBI games ... Games of three hits or more include: 4 at Vanderbilt (April 14), 3 vs. Mississippi St. (April 19), 3 at Kentucky (May 3), 3 vs. Ole Miss in NCAA Super Regional June 10 ... His four hits against Vanderbilt were a career-high and included the go-ahead ninth-inning hit that helped Arkansas complete a two-run comeback in the final frame to avoid a sweep ... Tallied a career-high three walks in a 9-2 victory over Charlotte (March 6).

As a Freshman (2018)

Appeared in 19 games, starting seven ... Compiled a .222 batting average with six hits in 27 at-bats ... Two of his hits went for doubles and he had five RBIs ... Also walked three times and had two sacrifice flies ... Appeared in six conference games with two starts (at Mississippi State - April 21; at Georgia - May 17) ... Totaled two multi-hit games (at San Diego - Feb. 25; vs. Dayton - Mach 1) and had a double and an RBI in both games ... Also tallied RBIs against ULM (April 3), at Mississippi State (April 21) and against Texas A&M (May 13) ... Appeared in two NCAA Fayetteville Regional games (vs. Oral Roberts - June 1; vs. Southern Miss - June 2), both as a defensive replacement ... Caught seven would-be base stealers, two less than every day catcher Grant Koch.

In the Draft

2017 - Cleveland Indians, 27th round (822 overall)


Heritage High School

Ranked the No. 3 player in the state of Colorado and the top catcher overall by Perfect Game ... Combined to hit .313 in his first two years of high school with 27 runs scored, 10 extra-base hits and 32 RBIs ... Upped all of those totals as a junior in 2016, hitting .424 with 23 runs, seven extra-base hits and 11 RBIs in 21 games ... Threw out eight base runners in 11 stolen base attempts ... Named First Team All-Continental League as a sophomore and junior ... Attended the 2016 Perfect Game Rocky Mountain Showcase ... Played summer ball with the Midland Redskins, which made the AABC Connie Mack World Series ... Played for head coach Scott Hormann for Heritage High School.





A || VETERANS



PEYTON PALLETTE

RHP • R/R • 6-1 • 175 • Sophomore Benton, Ark. • Benton HS 36

As a Freshman (2020)

Made four appearances out of the bullpen for the Razorbacks in 2020 ... Recorded a 1.59 ERA and one save after pitching 5.2 innings in his freshman season ... Allowed three runs, one earned, on five hits and three walks, while striking out three ... Retired the first batter he faced twice ... Pitched the ninth inning of Saturday's 10-1 win over Eastern Illinois on Feb. 16 ... Allowed one run on two hits, trading the run for a 4-6-3 double play, ending the game on a called-strike three ... First collegiate appearance ... Pitched the eighth inning against No. 22 Oklahoma in Houston on Feb. 28, facing the minimum ... Worked 1.2 innings against South Alabama on March 6, giving up two runs, both unearned, on three hits and a walk, striking out one ... First game to pitch more than one inning ... Earned the save in the final game of the year vs. Grand Canyon (March 11) after tossing the final two frames of the 2020 season ... Walked two in the game and struck out one without allowing a hit, inducing a double play to end the game ... Part of a pitching staff that finished with a 3.68 ERA and 143 strikeouts over 142.0 innings of work.

Benton High School


Ranked as the No. 2 RHP and fifth overall player in the state of Arkansas by Perfect Game ... A top 500 player in the nation according to Perfect Game and a member of the Arkansas Sticks travel team ... 2019 PG Preseason All-American - Southeast Region Honorable Mention ... Played primarily at third base at Benton High school as a junior before transitioning full time to pitching last summer with the Sticks ... Helped Benton HS to a runner-up finish in the Arkansas Class 6A state playoffs in 2018 ... 2018 All-Conference Honorable Mention ... Pitched only 8.2 innings for the Panthers last year, but struck out 15 and walked only five ... Has seen his fastball go from the mid-80s to low 90s since focusing on pitching during the summer months ... Played under Mark Balisterri at Benton High School and Chase Brewster of the Arkansas Sticks.



Doyton	Pallette	Carpor	Ctate

Year	ERA	W	L	App	GS	CG	SHO	CB0	SV	IP	H	R	ER	BB	SO	2B	3B	HR	BF	B/Avg	WP	HBP	BK	SFA	SHA	P0	Α	E	FLD%
2020	1.59	0	0	4	0	0	0	0	1	5.2	5	3	1	3	3	0	0	0	24	.238	2	0	0	0	0	0	0	0	.000
TOTAL	1.59	0	0	4	0	0	0	0	1	5.2	5	3	1	3	3	0	0	0	24	.238	2	0	0	0	0	0	0	0	.000





KOLE RAMAGE

RHP • R/R • 6-1 • 205 • Senior Southlake, Texas • Southlake Carroll HS 28

As a Junior (2020)

Started three games and made two appearances in relief in 2020 ... Put together a 1-1 record, earning the win in relief and dropping one of his starts ... Finished with a 4.40 ERA over 14.1 innings of work on the mound, allowing eight runs, seven earned, on 17 hits and five walks ... Struck out 14, one of seven Hogs to strike out 10 or more batters in 2020 ... Retired the first batter he faced as a reliever in both outings, but allowed both inherited runners to score ... Appeared as the first reliever on Sunday, Feb. 16, against Eastern Illinois ... Worked 2.0 innings of relief, allowing just one hit and one walk, striking out two, to earn the victory ... Second consecutive year to enter in relief in his first appearance of the year and come away with the win ... 16th career shutout outing ... Made his first start of the 2020 season on Feb. 20 against Gonzaga ... Went 2.2 innings, allowing two runs on four hits & two walks, striking out two ... Fifth career start ... Worked 1.2 innings in relief on Sunday, Feb. 23, against Gonzaga, allowing one run, unearned, on two hits ... Picked up his second start of the season, first on normal rest and delivered five strong innings against Baylor on March 1 ... Allowed just two runs on four hits and a walk, striking out six, one off a career-high ... Most innings pitched since a start against Northwestern State on April 23, 2019 ... Second time in his career to go 5.0 frames ... Started the finale against South Alabama (3/8), allowing three runs on six hits over three innings ... Struck out four in the contest, allowing season-highs in hits and runs ... Part of a pitching staff that finished with a 3.68 ERA and 143 strikeouts over 142.0 innings of work.

As a Sophomore (2019)

Made 24 appearances with two starts ... His appearance total tied for third-most on the team ... Compiled a 5.25 ERA and a 7-1 record, the second-most wins on the pitching staff ... Also totaled 53 strikeouts while giving up 35 earned runs in 60.0 innings ... Walked 29 batters and held opponents to a .260 batting average ... Made nine appearances in SEC play, going 1-0 with a 7.09 ERA in 26.2 innings ... Struck out 20 batters in league play and walked 11 for a 1.8 strikeout-to-walk ratio ... Pitched 2.0+ innings in 13 of his final 17 appearances of the season and eight of those outings were in conference play ... Threw 3.0+ innings in five of his seven victories ... Earned the win in his first three appearances, all in relief (vs. Eastern Illinois - Feb. 16; at USC - Feb. 21, vs. Stony Brook - March 1) ... All three of those appearances consisted of 2.0+ innings, the final two were 3.0+ innings ... Struck out 10 batters over that three-game stretch and allowed just one unearned run ... Did not give up an earned run in his first 12 innings of the season, walking only three during that same stretch ... Went a career-long 5.0 innings in his first start of the season (vs. Northwestern State - April 23), allowing just one run on five hits, striking out five and walking one ... Struck out a career-high seven batters in a 4.0-inning start against Grambling State (April 30) at Dickey-Stephens Park in North Little Rock ... Walked a career-high five batters at No. 15 Auburn (April 5) in 4.2 innings of relief, his longest relief appearance of his career and the first time he had allowed more than two walks in an outing in 33-straight appearances ... Made three appearances in the postseason, two coming in the SEC Tournament and one in the NCAA Super Regional against Ole Miss ... Gave up just one run in three innings of the SEC Tournament, coming against Georgia (May 23) and struck out a combined three.

As a Freshman (2018)

Made 21 appearances with two starts ... His appearances were the most for any freshman Razorback pitcher and the fourth-most on the pitching staff ... Compiled a 4.00 ERA over 36.0 innings with 50 strikeouts and only 16 earned runs ... Only walked 16 batters and held opponents to a .261 average ... Made six appearances in conference play and only gave up five earned runs over 11.1 innings, while striking out 16 ... Made four appearances in the NCAA Tournament, three coming in the College World Series ... Struck out six over 4.2 innings in the College World Series ... Made his first collegiate appearance against Bucknell (Feb. 16), striking out four over two innings while allowing just one hit ... Made his first collegiate start against Kentucky (March 17) ... Also started the regular-season finale against Georgia (May 19), throwing a season-high 4.2 innings and allowing only two earned runs with a season-high five strikeouts ... Picked up his first collegiate win against Missouri State (April 17) ... Had five appearances with four or more strikeouts (vs. Bucknell - Feb. 16; vs. Kent State - March 9; at 0le Miss - March 30; vs. Grambling State - April 10; at Georgia - May 19).

Southlake Carroll High School

Ranked No. 63 in the state of Texas by Perfect Game ... Attended the 2015 Perfect Game South Underclass Showcase ... Went 8-2 on the mound as a junior with a 1.10 ERA and 75 strikeouts in 70 innings pitched ... Named First Team 7-6A All-District in 2016 ... Was 3-1 as a sophomore with a 2.37 ERA and 40 strikeouts ... Also played football for Southlake Carroll ... Played summer ball with the Dallas Patriots-Stout Team ... Played for Larry Vucan at Southlake Carroll.





Kole Rar	mage C	are	er St	tats																									
Year	ERA	W	L	App	GS	CG	SH0	CB0	SV	IP	Н	R	ER	BB	SO	2B	3B	HR	BF	B/Avg	WP	HBP	BK	SFA	SHA	P0	Α	E	FLD%
2018	4.00	1	1	21	2	0	0	1	0	36.0	36	30	16	16	50	5	0	3	164	.261	8	2	0	2	6	4	8	0	1.000
2019	5.25	7	1	24	2	0	0	1	0	60.0	61	42	35	29	53	7	1	8	272	.260	7	4	0	2	2	4	11	1	.938
2020	4.40	1	1	5	3	0	0	0	0	14.1	17	8	7	5	14	3	1	1	71	.274	3	3	0	0	1	0	3	1	.750
TOTAL	4.73	9	3	50	7	0	0	2	0	110.1	114	80	58	50	117	15	2	12	507	.262	18	9	0	4	9	8	22	2	.938





EVAN TAYLOR

LHP • L/L • 6-4 • 255 • Junior Florence, Ala. • Florence HS

39

As a Sophomore (2020)

Made two appearances in relief for the Hogs in 2020 ... Finished with a 9.00 ERA after tossing 2.0 innings, allowing two runs on one hit and two walks, striking out three ... Pitched his first game of the year on March 6 against South Alabama, tossing 1.2 innings ... Struck out two and walked one over the six batters he faced ... Gave up two runs on one hit and one walk in one-third-of-an-inning against Grand Canyon on March 11 ... Struck out one in the seventh inning, did not surrender the runs but was charged with them.

As a Freshman (2019)

Made eight appearances, all in relief and compiled a 6.43 ERA over 7.0 innings ... Gave up just five earned runs on three hits and struck out 13 batters ... Held opponents to a .136 batting average with two of his appearances coming in SEC play ... Made first career appearance against Memphis (Feb. 27), striking out the side in one inning of work ... Struck out a season-high four against Western Illinois (March 13) in two innings of work with no runs allowed and only one walk ... Did not give up a run in his first five appearances (5.1 innings) and allowing just three walks and combining for 11 strikeouts ... Made first SEC appearance at Alabama (March 22), working 0.2 innings ... Also saw the field against Ole Miss (March 31), walking two.

Florence High School

The No. 25-ranked player in the state of Alabama according to Perfect Game and the No. 6 left-handed pitcher ... A 2018 Perfect Game Preseason All-Region Honorable Mention ... Attended 2017 Perfect Game National Showcase ... Compiled a 2.20 ERA and 50 innings pitched as a junior ... Helped Florence High School to Area Championships in 2015 and 2016 ... Also played in the 2016 National High School Invitational ... Played travel ball for the Louisiana Knights.







CASON TOLLETT

C/1B • R/R • 6-1 • 210 • Sophomore
Little Rock, Ark. • Little Rock Christian Academy

11

As a Freshman (2020)

Played in one game as a pinch hitter, coming in to hit in the eighth inning against Eastern Illinois on Feb. 15 ... Spent the rest of the season recovering from an injury.

Little Rock Christian Academy

Top-ranked catcher in the state of Arkansas and No. 332 overall in the nation by Perfect Game ... Rated the third-best player in the state according to Prep Baseball Report ... A PG Preseason Underclass All-American in 2016, 2017 and 2018 ... Played in the 2017 Perfect Game Underclass All-American Games and the 2018 PG National Showcase ... Named MVP of the 2018 PG West MLK Championship (Underclass) with Sticks Baseball Academy ... Hit .513 as a junior with Little Rock Christian with seven home runs and 48 RBIs ... Named USA Today All-USA and Arkansas Class 5A All-State ... Led Little Rock Christian to the 2018 Class 6A State Quarterfinals.


56





Cason To	ollett Ca	reer :	Stats																						
Year	Avg	GP	GS	AB	R	Н	2B	3B	HR	RBI	TB	SLG%	BB	HBP	SO	GDP	OB%	SF	SH	SB	ATT	PO	Α	Ε	FLD%
2020	.000	1	0	1	0	0	0	0	0	0	0	0	0	0	0	0	0	0	0	0	0	0	0	0	.000
TOTAL	.000	1	0	1	0	0	0	0	0	0	0	0	0	0	0	0	0	0	0	0	0	0	0	0	.000





ELIJAH TREST

RHP • L/R • 6-3 • 220 • Junior White Oak, Texas • White Oak HS

20

As a Sophomore (2020)

Made seven appearances in relief for the Razorbacks in 2020 ... Put together a 1.93 ERA over 9.1 innings of work, allowing just two runs on seven hits ... Recorded 10 strikeouts and walked three, with just one extra-base hit given up ... Retired the first batter he faced four times ... Posted five scoreless outings ... Was the final reliever used in the Sunday finale against Eastern Illinois (Feb. 16) ... Tossed a clean ninth inning against the Panthers ... Did not allow a hit, walk or run ... Ninth scoreless outing of his career ... Pitched a perfect eighth inning against Gonzaga on Feb. 20 ... Back-to-back showings with all three outs put in play ... Pitched again against the Zags on Feb. 22, throwing the ninth inning to finish out the 5-0 victory ... Struck out one and allowed one of the two hits in the contest ... Worked 1.2 innings against Baylor on March 1, giving up one run on two hits, walking one and striking out two ... Allowed a homer in the sixth inning ... Tossed one inning against Illinois State on March 3, giving up one run on one hit, striking out the other two batters he faced ... Pitched the middle three innings against South Alabama on March 8, keeping the Jags off the scoreboard after three runs in the opening three frames ... Allowed only one walk and two walks, striking out four ... Career-high four strikeouts ... Second time to work 3.0 innings ... Entered in relief in the seventh inning against Grand Canyon on March 11 ... Allowed two hits and struck out one over the final two outs of the frame ... All three of his inherited runners scored in the frame ... Ended the season with 13 career scoreless outings ... Part of a pitching staff that finished with a 3.68 ERA and 143 strikeouts over 142.0 innings of work.

As a Freshman (2019)

Made 15 appearances, all in relief and most among all Razorback freshmen ... Compiled a 7.58 ERA and a 1-1 record, his lone win coming against Tennessee (April 28) ... Threw 19.0 innings and allowed 16 earned runs with 19 strikeouts and 17 walks ... Held opponents to a .250 batting average and didn't give up an extra-base hit ... Five of his appearances came in conference play, where he compiled a 4.05 ERA in 6.2 innings ... Made his first collegiate appearance against Louisiana Tech (March 10), throwing one scoreless inning and striking out the side ... Appeared in two more games before making his SEC debut on the road at Alabama (March 22) ... Had another scoreless outing against the Tide, giving up no hits on 12 pitches ... Pitched a season-high 3.0 innings at No. No. 7 Vanderbilt (April 13), allowing just one hit and striking out one ... Made one appearance in the postseason, pitching 2.0 innings in the NCAA Super Regional against Ole Miss (June 9) and giving up two runs and striking out three.

Florence High School

Went 11-1 as a senior with a 0.68 ERA and two saves ... Also notched 130 strikeouts with only 30 walks in 91.2 innings ... Threw three no-hitters during the playoffs before falling in the regional finals ... Also batted .367 with eight home runs, seven doubles, six triples, 36 RBIs and 30 runs scored ... Was also 12-for-13 in stolen bases ... Was named the All-East Texas Baseball Player of the Year ... Missed most of junior season due to injury ... Went 7-1 on the mound as a sophomore with a 1.28 ERA and 44 strikeouts in 43.1 innings ... Hit .307 with a pair of home runs and 10 doubles in 2016 ... Also played football for White Oak High School and recorded nearly 200 tackles over the past two seasons ... Plays for head coach Skylar Stagner at White Oak High School.

2020 RAZORBACKS









ZEBULON **VERMILLION**

RHP • L/R • 6-4 • 230 • Senior

Prairie Village, Kan. • Shawnee Mission East HS

88

As a Junior (2020)

Entered the season rated as the No. 26 relief pitcher in D1 Baseball's Preseason Position Power Rankings ... Pitched five times in relief for the Razorbacks in 2020 ... Posted a 1-0 record and earned one save ... Was not charged with a run over 7.1 innings of work ... Only Razorback pitcher with a 0.00 ERA in 2020 ... Allowed just four hits, all singles, while striking out 12 ... One of seven Hogs with double-digit strikeout totals ... Retired the first batter he faced in three outings ... Made his first appearance against Gonzaga on Feb. 20, pitching the ninth inning ... Picked up his third career save after a shutout frame, allowing just two hits ... Sixteenth scoreless outing ... Finished off the series with a a clean ninth against the Zags on Feb. 23 ... Struck out one and faced the minimum to cap off the four-game sweep ... Tossed another scoreless inning against Baylor on March 1 ... Struck out two of the three batters he faced ... Worked 1.1 frames against Illinois State on March 3, giving up one hit that brought in two runs ... Struck out three batters for a season-high mark ... Earned the win after tossing the final three innings against South Alabama on Sunday, March 8 ... Allowed just one hit to the first batter he faced, then retired the next nine, totaling six strikeouts in the process ... It was a career-high strikeout figure and the third time in his career he's pitched 3.0 innings ... Part of a pitching staff that finished with a 3.68 ERA and 143 strikeouts over 142.0 innings of work.

As a Sophomore (2019)

Made a career-high 20 appearances, all in relief, with seven coming in league play ... Built up a 3.63 ERA and a 4-1 record, one of five Razorbacks with four or more wins during the year ... Threw 22.1 innings and allowed just nine earned runs with 21 strikeouts ... Earned his first career win against Memphis (Feb. 17), throwing 2.0 scoreless innings and allowing just one hit with one strikeout ... Also earned wins against Stony Brook (March 2), at Missouri State (March 26) and at Vanderbilt (April 14) ... Earned one save, his second of his career, coming at No. 15 Auburn (April 6), throwing the final three innings with just two hits allowed and striking out three, matching a season-high ... Allowed only one run in his first nine appearances, going 11.2 innings with only three walks and 11 combined strikeouts ... Gave up two or less hits in 18 of his 20 appearances.

As a Freshman (2018)

Made seven appearances, three in conference play ... Had a 4.82 ERA over 9.1 innings with five earned runs allowed and 11 strikeouts ... Also earned one save coming against Dayton (Feb. 28), one of six Razorbacks to earn a save during the season ... Made his first collegiate appearance against Bucknell (Feb. 17), throwing one inning and striking out one ... In his save against Dayton, threw a season-high three innings, allowing only one unearned run and three strikeouts ... Tallied a season-high four strikeouts in 2.1 innings against Florida with only one earned run allowed on three hits.

Shawnee Mission East High School

Ranked the No. 375 player in the nation by Perfect Game ... Played for the White Sox in the 2015 and 2016 Area Code Games ... Honorable mention for All-Sunflower League in 2015 ... 2016 Perfect Game Underclass High Honorable Mention ... Played for Shawnee Mission East Lancer for Jerrod Ryherd.





A || VETERANS



BRAYDON WEBB

OF • R/R • 6-0 • 200 • R-Senior

McKinney, Texas • McKinney Boyd HS / Grayson CC

8

As a Senior (2020)

Started all 13 games he played at left field in his first season with the Hogs in 2020 ... Hit leadoff each of the first five games and in eight total, moving to the middle of the order later in the season ... Finished the year with a .340/.400/.452 line at the plate, tallying 17 hits, just one for extra bases, which was a homer in the second game of the season ... Tallied six RBIs and 14 runs scored, tying for the team-lead in free passes with 10 walks, also the most on the team, and one HBP ... Opened the year with hits in each of the first three games against Eastern Illinois (Feb. 14-16) ... Posted five hits against the Panthers, with multi-hit performances in each of the last two games of the set ... Hit a solo homer of the right field pole on Feb. 15 for his only extra-base hit of the year ... Finished the series with five runs scored and a walk ... Tallied two RBIs and a run scored on a pair of sacrifices against Gonzaga on Feb. 21 ... Had one hit against the Bulldogs, coming in the finale, also scoring a run in the contest ... Posted at least one hit in each of the last eight games of the year, with three multi-hit performances ... Went 4-for-8 at the Shriners College Classic in Houston, driving in one run ... Ended the trip to Minute Maid Park with a 3-for-4 showing against Baylor with an RBI on March 1 ... After a hit, two walks and a run scored vs. Illinois State (March 3), posted another 4-for-8 series against South Alabama (March 6-8), complete with two RBIs, three runs scored, five walks, two stolen bases and a HBP ... Walked twice in three-straight games (March 3-7) ... Recorded two hits , an RBI and a run in the series opener vs. the Jags, followed by a two-run day and one hit in game two of the series ... Played his last game in the first matchup with Grand Canyon (March 10), rolling out two hits, a walk and a run in the 6-1 win ... Part of an offense that finished with a .310 average at the plate with 175 hits and 118 runs scored in 2020.

Prior to Arkansas

NJCAA First Team All-American at Grayson Community College ... Hit .450 in 55 games with 91 hits, 49 for extras bases, including 25 doubles, six triples and 14 homers in 2019 ... Ranked second among the JUCO ranks in doubles and seventh in hits ... Notched 66 RBIs and 83 runs for Grayson last year ... Played in 11 games the year before for Grayson CC ... Was a 2016 Perfect Game Preseason All-American - Texas Region Honorable Mention ... Also earned 2015 PG Preseason Underclass All-American Honorable Mention honoree playing prep ball for the Dallas Patriots Stout.









PATRICK WICKLANDER

LHP • R/L • 6-1 • 205 • Junior San Jose, Calif. • Valley Christian HS 33

As a Sophomore (2020)

Entered the season rated as the No. 64th starting pitcher in D1 Baseball's Preseason Position Power Rankings ... Started four games for the Hogs in 2020 ... Finished with a 2-2 record and a 6.32 ERA over 15.2 innings of work ... Allowed 13 runs, 11 earned, on 13 hits and nine walks, striking out 17 ... One of seven Hogs with double-digit strikeout totals in 2020 ... Started game two of Arkansas' three-game series against Eastern Illinois (Feb. 15) ... Earned the win after going 5.0 innings of three-hit, two-walk ball with no runs allowed and seven strikeouts, one shy of a career-high ... Sixth start of his career with no runs allowed ... Picked up his second win of the season in his second start of the year, tossing 6.0 frames against Gonzaga on Feb. 22 ... Allowed just one hit, a hit batter and one walk, matching his season-high strikeout total of seven ... Took two starts to hit two wins, needing three to do so last season ... Seventh start of his career with no runs allowed ... Had a rough go at it on Saturday against Texas (2/29), allowing six runs, four earned, on five hits and a walk, in Arkansas 8-7 loss ... Most runs given up in a game during his collegiate career and shortest start ... Got touched up for seven runs on four hits and five walks over 3.2 innings against South Alabama on March 6 ... First time as a collegian to lose back-to-back starts ... Part of a pitching staff that finished with a 3.68 ERA and 143 strikeouts over 142.0 innings of work.

As a Freshman (2019)

>> SEC All-Freshman Team

Made 22 appearances, 15 being starts and generated a 6-2 record with a 4.32 ERA ... Pitched 66.2 innings and allowed just 32 earned runs on 50 hits and struck out 90 batters, the second-highest total among the pitching staff ... His strikeout total was 15th-most among all pitchers in the SEC and second among all freshman pitchers ... Held opponents to a .209 batting average, the second-lowest among Razorback starting pitchers ... Made nine appearances in SEC play, six being starts and garnered three wins (at Auburn - April 6; vs. Tennessee - April 27; at Kentucky - May 5) ... Pitched 28.0 innings against league opponents and struck out 35, the second-most on the pitching staff ... Struck out six or more in four of his six conference starts (at Auburn - April 6; vs. Mississippi State - April 19; vs. Tennessee - April 27; at Kentucky - May 5) ... Made two appearances in the NCAA Tournament (vs. TCU - June 2; vs. Ole Miss - June 10) and combined for 6.2 innings, allowing just one run on five hits and two walks, while striking out nine ... Made his first collegiate appearance against Eastern Illinois (Feb. 17), working 2.1 innings and allowing just one run on two hits with four strikeouts ... Picked up first collegiate win vs. Charlotte (March 6) after throwing 5.0 scoreless innings with only one hit allowed ... Worked 5.0 or more innings six times, his longest outing coming against No. 18 Tennessee (April 27), where he struck out seven and allowed just two runs on four hits ... Struck out a season-high eight batters twice in back-to-back outings (vs. Charlotte - March 6; vs. Western Illinois - March 12) ... Gave up three hits in five scoreless innings in his first NCAA Tournament start vs. TCU (June 2), striking out seven and walking one ... Followed it up the next weekend in the NCAA Super Regional vs. Ole Miss (June 10) with 1.2 innings of work and one run allowed with two strikeouts.

Valley Christian High School

No. 267 player in the nation and No. 30 left-handed pitcher by Perfect Game ... Was the No. 5 ranked left-hander in the state of California according to Perfect Game ... Compiled a 1.57 ERA as a senior with seven wins in 15 appearances ... Struck out a career-high 102 batters during his final high school season and ended up with 350 strikeouts in his career ... Threw a no-hitter during his senior season, striking out 18 batters in the process with only one walk in a 7-0 win over San Francisco's Archbishop Riordan ... Compiled a 1.92 ERA as a junior with 94 strikeouts in 80.1 innings and a .192 opponent's batting average ... Helped Valley Christian to the 2017 CCS Open Division Championship ... 2017 Collegiate Baseball Preseason Second Team High School All-American ... Participated in 2017 Area Code Games for the A's ... Attended 2017 Perfect Game National Showcase ... Played under head coach John Diatte at Valley Christian.





Patrick	Wicklar	nder	r Cai	reer S	tats																								
Year	ERA	W	L	App	GS	CG	SHO	CB0	SV	/IP/	/H /	/ R /	ER/	BB	S0	2B	3B	HR	BF	B/Avg	WP	HBP	BK	SFA	SHA	P0	Α	Ε	FLD%
2019	4.32	6	2	22	15	0	0	3	0	66.2	50	35	32	37	90	12	0	6	294	.209	5	11	0	2	5	7	10	1	.944
2020	6.32	2	2	4	4	0	0	1	0	15.2	13	13	11	9	17	0	0	2	69	.228	0	2	0	0	1	2	2	0	1.000
TOTAL	4.70	8	4	26	19	0	0	4	0	82.1	63	48	43	46	107	12	0	8	363	.213	5	13	0	2	6	9	12	1	.955

| REDSHIRTS / NEWCOMERS



ETHAN BATES

INF • L/R • 5-11 • 175 • Freshman Hot Springs, Ark. • Lakeside HS 26

Lakeside High School

The No. 500 ranked prospect in the nation and 15th overall in Arkansas according to Perfect Game ... Named a high honorable mention for the 2019 Perfect Game Preseason Underclassman All-America Team ... Named to the All-Tournament Team for the 2018 WWBA Underclass World Championship, the 2019 PG 17U World Series, the 2019 WWBA World Championship and the 2019 WWBA 17U Elite Championship ... Named the 2019 Sentinel Record All-Garland County Baseball Player of the Year ... Finished his junior season with 29 hits allowed on the mound, along with just two home runs and 90 strikeouts ... Member of the Rawlings Arkansas Prospects - Platinum Travel Team.



JALEN BATTLES

INF • R/R • 6-2 • 205 • Junior San Antonio, Texas • McLennan CC



Prior to Arkansas

Hit .320 as a freshman in 2019 in 57 games played McLennan Community College in Waco, Texas, while hitting six home runs, driving in 42 runs, scoring 60 runs and stealing six bases ... All six of his home runs came in conference play as he helped McClennan reach the Region V finals of the NJCAA Tournament ... Finished with the highest average (.320) on the team, fourth-highest slugging percentage (.532) and totaled the most hits (65), doubles (17) and runs scored (60) ... Named second-team all-conference ... Receiving NJCAA Academic Team of the Year Honorable Mention recognition ... Drafted by the Philadelphia Phillies in the 34th round of the 2019 MLB Draft ... In high school, was an all-district selection and was also named first team all-district in football and basketball ... Named James Madison's Athlete of the Year as a senior.

In the Draft

2019 - Philadelphia Phillies, 34th round (1020 overall)



ISSAC BRACKEN

RHP • R/R • 6-0 • 195 • R-Senior Berthoud, Colo. • Northern Colorado **59**

As a Senior at Northern Colorado (2020)

Made four starts in 2020 going 2-2 with a 3.20 ERA across a team-best 25.1 innings ... Struck out 19 and walked five while allowing opponents to hit .245 ... Tossed a season-best seven innings against North Dakota State allowing two runs, one earned, on six hits ... Punched out a season-high nine in his first outing of the season against Houston Baptist.

As a Junior at Northern Colorado (2019)

Started 13 games, striking out 55 over 69.1 innings with a 2-5 record and a 5.32 ERA ... Struck out a season-high 10 against North Dakota State ... Turned in a complete game, three-hitter against Cal Baptist.

As a Sophomore at Northern Colorado (2018)

Pitched in 10 games, starting seven, as a sophomore going 2-3 with a 5.34 ERA ... Struck out 26 over 30 innings ... Fanned a season-best nine over six solid innings against South Dakota State.

As a Freshman at Northern Colorado (2017)

Started one game as a freshman and appeared in 10 more ... Struck out 11 and walked 10 while turning in a 6.60 ERA.

Berthoud High School

Attended Berthoud HS in Colorado ... Lettered all four seasons and was a three-time All-Tri Valley Conference selection ... Named to Perfect Game's First Team All-West Region team ... Posted a 1.20 ERA with 63 strikeouts while hitting .490 as a senior ... A four-time All-Academic All-State member.

Personal

Son of Elizabeth and Alan Bracken ... Has two older siblings, Zach and Sarah... Born in Ogden, Utah ... Majored in Business with an emphasis in Accounting ... Enjoys fishing, mountain biking and skiing.



TYLER CACCIATORI

RHP • R/R • 6-6 • 235 • Freshman Sheridan, Ark. • Sheridan HS 46

Sheridan High School

Top 500 player in the nation by Perfect Game ... No. 5 right-handed pitcher in the state of Arkansas and No. 15 overall prospect in his class by Perfect Game ... 2019 PG Preseason Third Team Underclassman All-American ... Also named a High Honorable Mention on PG Preseason Underclassmen All-America Teams in 2017 and 2018 ... Competed in the 2018 PG Junior National Showcase and was named a top prospect ... Threw a no-hitter as a freshman against El Dorado and helped lead Sheridan to a 33-5 record in 2017 to win the Class 6A State Championship ... Won the state title again in 2019 as a junior ... Went 3-0 this summer with the Arkansas Prospects travel team and generated a 1.13 ERA ... Named to 2019 5A All-State team.

REDSHIRTS / NEWCOMERS |





RYAN COSTEIU

RHP • R/R • 6-0 • 200 • Junior Clayton, Calif. • Sacramento City College

Prior to Arkansas

Made 17 appearances in 2019 for Sacramento City CC, 15 being starts, throwing 75.2 innings and building up a 4.64 ERA with five wins and two saves ... Also struck out 87 batters, which was the fourth-most in the California Community College Athletic Association ... His innings pitched was also the seventh most and earned run totals were third-lowest ... Helped lead Sacramento City CC to a 35-15 record with 16 wins in league play to finish in a tie for third in the Northern California Conference of the CCCAA ... As a senior at De La Salle HS in 2018, he had a 1.24 ERA over 16 games, 14 starts, with 10 victories and 63 strikeouts in 73.2 innings ... Named to 2018 San Francisco Chronicle All-Metro First Team along with Arkansas teammate Patrick Wicklander.



NICK GRIFFIN

LHP • L/L • 6-4 • 185 • Freshman Monticello, Ark. • Monticello HS

Monticello High School

Ranked as top left-handed pitcher in Arkansas by Perfect Game and No. 86 player in the nation ... Ranked as sixth-best player in his class by Prep Baseball Report ... Competed in 2018 Junior National Showcase and PG Underclass All-American Games ... Also played in 2019 PG National Showcase ... Named to All-Tournament Team for 2018 PG West MLK Championship and 2018 15U BCS National Championship ... Named to Arkansas 4A All-State Team in 2019 ... Participated in the 2019 Future Stars Series, facing 14 batters and striking out five.



EVAN GRAY

RHP • R/R • 6-4 • 200 • R-Freshman Swansea, III. • Belleville East HS

58



As a Freshman (2020) Redshirt season.

Belleville East High School

Rated as the No. 2 RHP and seventh overall player in the state of Illinois by Perfect Game ... Ranked No. 225 player in the nation and 71st overall RHP in the country by PG ... Played for St. Louis Pirates 17U Select/Elite Baseball Training squad ... Named to the National Indoor Showcase Top Prospect Team (PG) ... 2019 Perfect Game Preseason All-American ... Central All-Region First Team ... Two-time PG Preseason Underclass All-American - High Honorable Mention (2018) & Honorable Mention (2017).



DYLAN LEACH

C • S/R • 5-11 • 195 • Freshman Carthage, Texas • Carthage HS 15

Carthage High School

Top-500 overall prospect nationally by Perfect Game ... Ranked as the No. 5 catcher in the state of Texas and the No. 36 catcher in the country ... 2020 Perfect Game Preseason Underclass All-American (Texas All-Region First Team) ... 2019 Perfect Game Preseason Underclass All-American (High Honorable Mention) ... Played for head coach John Goodwin at Carthage High School, forgoing his senior year to enroll early at Arkansas ... Had his junior season cut short after 13 games due to the COVID-19 pandemic ... Batted .472 with six home runs, 45 RBI and 13 stolen bases during his sophomore campaign in 2019, collecting all-state and district MVP honors ... Hit .266, with four doubles, one triple and 15 RBI as a freshman ... Also played football.

| REDSHIRTS / NEWCOMERS



LAEL **LOCKHART**

LHP • S/L • 6-3 • 220 • Senior Friendswood, Texas • Houston

18

As a Senior at Houston (2020)

Friday night starter that posted a 1-2 record with 4.58 ERA in four starts ... recorded 19 strikeouts to eight walks in 17.2 innings pitched ... limited opponents to .306 average ... struck out six in season-opener against Youngstown State (Feb. 14) ... recorded win over Stanford (Feb. 21), throwing 4.2 innings and allowing one run on four hits, while striking out four ... also made four starts between first base and designed hitter ... was 2-for-16 (.125) with one RBI.

As a Junior at Houston (2019)

No. 17 preseason draft prospect in The American Athletic Conference and No. 313 preseason overall prospect according to D1Baseball... The American Pitcher of the Week (April 15)... The American Weekly Honor Roll (April 8)... posted a 4-6 record with a 3.58 ERA across 15 starts... recorded 76 strikeouts to 31 walks across 83.0 innings pitched... held opponents to a .240 batting average... moved into Friday starter role after being Sunday starter through first three weeks of season... recorded wins vs. Army (March 8), vs. No. 11 ECU (April 5), at Wichita State (April 12), vs. UNLV (May 4) and at UCF (May 16)... three scoreless outings... tossed 5.0 scoreless innings with eight strikeouts vs. Northwestern State (Feb. 17)... tossed 7.2 scoreless innings of four-hit ball vs. No. 11 ECU (April 5)... recorded nine strikeouts at Wichita State (April 12)... tossed 7.2 scoreless innings vs. UNLV (May 4)... part of pitching staff that led The American in ERA (3.82) and opponent batting average (.238)... also appeared in 35 games making 32 starts between right field (20), designated hitter (8), left field (3) and first base (1)... batted .225, going 25-for-111 with four doubles, one home run, 13 walks, eight RBI and seven runs scored... went 1-for-2 in stolen bases... eight multihit games... had a seven-game reached base streak... went 2-for-4 vs. McNeese (Feb. 20)... went 2-for-3 with a double and run scored at Dallas Baptist (March 17)... went 2-for-4 with a walk and run scored, and 2-for-4 vs. UConn (March 23-24)... was 2-for-4 with a double in game two of a doubleheader at Memphis (March 29)... was 2-for-2 with a walk and run scored at Lamar (April 2)... hit a home run vs. No. 11 ECU (April 6)... went 2-for-4 with one RBI vs. Tulane (May 12)... was 2-for-4 with a double vs. No. 7 ECU (May 22) in The American Championship.

As a Sophomore at Houston (2018)

Was Houston's go-to player, seeing action at 1B, DH, OF and on the bump during his sophomore campaign...Named to the All-Conference Second Team as a utility player...Appeared in 62 games, starting all 62...Hit .297 with 68 hits, 43 runs and 44 RBI...The 44 RBI ranked second on the team...Led Houston with 47 walks...Belted three home runs at UConn (May 11), at Southeastern Louisiana (May 18) and vs. Purdue in the NCAA Chapel Hill Regional (June 1)...Was second on the team with 11 multi-RBI game sand fourth on the team with 20 multi-hit games...Had a four-hit game, going 4-for-4 with two RBI in a win over Wichita State (April 22)...Drove in four RBI on three hits in a win at UConn (May 11)...Hit .284 during conference play... Hit .310 during postseason play, going 9-for-29 with 12 runs scored, a team-high and five RBI...Reached base in 17 straight games from March 11 - April 8...Opened the year with a nine-game hit streak...Had five hits, scored five runs and drove in three RBI during NCAA Chapel Hill Regional...Also saw action on the mound, making 13 appearances and five starts...Owned a 6.64 ERA and a 1-2 record with three saves...Struck out 22 in 20.1 innings...Made starts vs. Rice, Sam Houston State, Texas, Sam Houston State and North Carolina...Struck out five through 4.1 innings in a 1-0 win over Sam Houston State (April 17)...Made first career appearance at Cal State Fullerton (Feb. 24), tossing 1.1 innings without allowing an earned run... Tossed a season-long 4.1 innings in first career win vs. Sam Houston State...Earned saves over San Diego (March 10), at Tulane (April 15) and vs. ECU (May 24) in the American Championship...vs. ECU, tossed 1.1 shutout innings with two strikeouts... Helped Houston to a conference regular-season title and an at-large bid to the NCAA tournament.

As a Freshman at Houston (2017)

Appeared in 56 games, making 52 starts as a true freshman...Saw action in the outfield and at first base...Hit .276 on the year with 48 hits, 36 runs and 27 RBI...Hit nine doubles, one triple and one home run...Was 5-for-6 on the base paths...Walked 28 times...Had 11 multi-hit games and four multi-RBI games...Made his collegiate debut vs. Wake Forest (Feb. 17) in right field and went 2-for-4 with a run and RBI... Opened 2017 with a hit in his first eight games, including a three-hit game vs. UT Rio Grande Valley (Feb. 28)...Had a season-high four-hit game with three doubles in a win at Memphis (April 13)...Belted first career home run at USF (April 29)...Drove in a season-high four RBI with three hits in NCAA Houston Regional win over Baylor (June 3)...Went 3-for-3 with two doubles, a run and RBI in American Championship win over UConn (May 25)...Drove in a pair in the American Championship game vs. East Carolina (May 28)...Entered the American Championship, hitting .245 and finished year hitting .276, going 12-for-27 (.444) with seven runs and 10 RBI in final eight games of the year...Named to American Championship All-Tournament Team... Helped Houston to a regular-season and conference tournament championship title as well as the No. 1 seed in the NCAA Houston Regional.

Friendswood High School

Was a four-year varsity letterwinner at Friendswood High School...Named a Regional First Team All-American by Rawlings/Perfect Game...Earned First Team All-State honors at first base...Named his District's MVP....Was a member of the Texas All-Star Team...Honored as the Galveston County MVP...Was a part of the Perfect Game Texahoma Region Dream Team in 2016...Was a 2016 SACSN 3 Arrow National Team Award Winner...Name dot the Texas Sports Connection Top 50 players in Texas High School Baseball...Featured in the VYPE Baseball Preseason issue...Played summer ball for the highly-touted Banditos organization...Hit .590 and was 6-0 on the bump with a 1.26 ERA...Helped high school team to a District Championship, four playoff appearances, a Regional Semi-Final and an Area Final...Also played football and basketball...Off the field, was a scholarship recipient of the U.S. Marine Distinguished Athlete Award and was a member of the Student-Athlete Community Service Network (SACSN).

Personal

Full name is Lael Joseph Lockhart Jr ... Son of Nancy and Lael Lockhart Sr.... Has two siblings Kylie and Kyle.



MATTHEW MAGRE

LHP • L/L • 6-1 • 205 • Freshman Fayetteville, Ark. • Fayetteville HS

50

Fayetteville High School

No. 2 left-hander and 18th overall prospect in Arkansas according to Perfect Game ... A 2018 and 2019 PG Preseason Underclassman All-American ... Named a top prospect of the 2018 National Indoor Showcase ... Named to 2019 6A All-State Team and helped Fayetteville High reach the 6A State Tournament Quarterfinals.

REDSHIRTS / NEWCOMERS |





MILLER PLEIMANN

RHP • R/R • 6-1 • 200 • R-Sophomore Fayetteville, Ark. • Wichita State 43

As a Sophomore (2020)
Sat out 2020 due to NCAA transfer rules.

As a Freshman at Wichita State (2019)

Pitched in 16 games as a freshman at Wichita State ... Started one game and picked up a save after tossing 19.2 innings ... Struck out 14 and walked 13 ... Put together scoreless outings in eight of 16 appearances ... Went a season-high 2.2 innings pitched in back-to-back games against Rhode Island (March 16) and Omaha (March 26).

Fayetteville High School

Was a three-year letterwinner at Fayetteville High School...Garnered all-state and all-conference honors as a junior and senior...2017 Perfect Game Underclass All-American and USA Today High School Sports Arkansas First Team honoree...Went 4-3 with a 2.40 ERA and 67 strikeouts as a senior...Posted a 7-2 record with a 1.40 ERA and 62 Ks as a junior ... Personal: Son of Jason and Leigh Ann Pleimann...Has four brothers, Mason Pleimann, Luke Womack, Jacob Womack and Garrett Womack... Plans to major in business-finance.



NATHAN RINTZ

RHP • R/R • 6-2 • 185 • R-Freshman Schaumburg, III. • Schaumburg HS 57

As a Freshman (2020) Redshirt season.

Schaumburg High School

Rated as the No. 11 RHP and 35th overall player in the state of Illinois by Perfect Game ... A top-500 player in the nation according to Perfect Game ... 2019 Perfect Game Preseason All-American - Central All Region Second Team ... PG Preseason Underclass All-American High Honorable Mention in 2017 and 2018 ... Has a fastball that has touched 91 mph and also has a changeup, slider and curveball ... Has most recently played for the Rawlings National Scout Team and Top Tier.



BRADY SLAVENS

INF • L/R • 6-3 • 195 • Junior Olathe, Kan. • Johnson County CC

17

As a Sophomore at Johnson County CC (2020)

National Player of the Year by JUCO Baseball Blog ... Team MVP and JCCC Male Athlete of the Year ... Played in and started 22 games during the pandemic-shortened season, slashing .507/.543/1.240 with nine doubles, two triples, 14 home runs, 47 RBI and 25 runs scored ... Also stole three bases ... Racked up 13 multi-hit games and 12 multi-RBI efforts on the year ... Drove in runs in 19 of 22 contests, finishing the abbreviated campaign with an RBI in 10 consecutive games ... Led the NJCAA in homers and RBI ... Named the NJCAA National Player of the Week once during the campaign ... Led the Kansas Jayhawk Conference in hits, home runs and RBI, earning the league's Player of the Week award for three consecutive weeks ... Swatted two homers and drove in a season-high six RBI against Kirkwood CC (March 1) ... Two hits, including a home run, and five RBI in a 32-0 win at Labette CC (March 7) ... Ranked No. 20 on Prep Baseball Report's Top-100 JUCO Prospects.

As a Freshman at Wichita State (2019)

Played in 46 games, making 38 starts on the year ... Batted .218 with 32 hits, 20 runs, four doubles, one home run, 23 RBI, 21 walks and four stolen bases ... Had eight multi-hit and seven multi-RBI games during the campaign, including three-RBI efforts against Oral Roberts (March 12) and East Carolina (May 21) ... Swatted his first collegiate homer in the contest against ECU, powering the Shockers to a 6-2 win over the top-seeded Pirates in the opening round of the American Athletic Conference Baseball Championship.

Olathe Northwest High School

Top-ranked shortstop in the state of Kansas by Perfect Game ... Ranked as the No. 1 overall player and shortstop in the state of Kansas by Prep Baseball Report ... 2019 Perfect Game Preseason All-American (Central Region Honorable Mention) ... 2018 Perfect Game Preseason Underclass All-American (High Honorable Mention) ... Played for head coach Rick Setter at Olathe Northwest High School ... First team all-state and first team All-USA Today High School Sports as a junior ... Team's offensive MVP as a junior in 2018, hitting .391 with 10 doubles, four triples and two homers ... First team all-conference selection as a junior and second team all-conference honoree as a sophomore ... Was a member of the 2017 and 2018 substate championship teams ... Played basketball as a freshman.

| REDSHIRTS / NEWCOMERS



CULLEN SMITH

INF • L/R • 6-0 • 190 • R-Senior Nashville, Tenn. • East Tennessee State 14

As a Redshirt Junior (2020)

Sat out during 2020 season due to NCAA transfer rules.

As a Junior at East Tennessee State (2019)

Smith started all 55 games for the Blue and Gold with and was second on the squad with a .304 batting average...selected to the All-SoCon second team for the second straight year...totalled seven homers on the season, 30 RBI, 14 doubes and 42 walks...logged four three-hit games including two in SoCon play. Was second on the team with a .427 OBP and was second in the league with 42 walks throughout the season...finished 2019 with seven steals in 11 attempts.

As a Sophomore at East Tennessee State (2018)

Moved defensively to second base from the hot corner, starting 46 games with 47 appearances ... Selected to the All-Southern Conference second team ... Batted .295 for the season with 12 doubles, a triple, two homers, 22 RBI and 32 runs ... Went on a 13-game hit streak near the end of the season, working his way into the cleanup spot for seven games during the stretch ... Also hit safely in 20 of 21 games midway through the season with a 27-game reached base streak, the second longest of any ETSU player in 2018 ... Tied for the team lead in stolen bases, swiping eight bags in 10 attempts.

As a Freshman at East Tennessee State (2017)

Named to the Southern Conference All-Freshman team after starting all 59 games for the Bucs ... Batted .301 in 219 at-bats while racking up 66 hits and 38 RBI ... Batted from the six-hole in 46 of his 59 games, starting at the hot corner in every game ... Was one of three ETSU players to start every game at one position (Cook at SS, Maher in RF) ... Started his first career game with a bang, earning two hits and two runs while driving in a team-high three RBI to lead ETSU to an opening day 18-6 win over Central Michigan.

Wilson Central High School

Smith is a left-handed hitting infielder who was one of the top players in the Nashville area. He was named to the Tennessee Baseball Coaches Association All-Star team this summer as a shortstop. His father played at Southern Mississippi University and was a scout for a number of MLB organizations later in his career. Smith is a good defender and is athletic enough to play anywhere on the field. We anticipate Smith to become an excellent college hitter, and he has a great frame and is a strong kid. Smith will compete for a spot in our infield as a freshman.




COREY SPAIN

LHP • L/L • 5-11 • 215 • R-Freshman Monett, Mo. • Monett HS 40

As a Freshman (2020) Redshirt season.

Monett High School

Played for Coach Michael Calhoun as a four-year letterwinner at Monett High School in Monett, Missouri ... Helped the Cubs to a share of the Big 8 West Division title in 2019 ... Became the school record holder in career strikeouts on senior night, wrapping up with 242 ... Also played left field ... Named Big 8 West Division Player of the Year after his 2019 performance, as well as First Team All-Conference honors ... Posted a 7-1 overall record as a senior with a 0.69 ERA, allowing just six earned runs all season ... Racked up 109 strikeouts and surrendered 18 walks over 60.2 innings ... Received MHSBCA Class 4 First Team All-State accolades.



LOUIS STALLONE

RHP • R/R • 6-9 • 235 • Freshman Kings Park, N.Y. • St. Anthony's HS 52

St. Anthony's High School

Tabbed the No. 8 right-handed pitcher in New York and 15th overall prospect by Perfect Game ... A 2019 PG Preseason Underclassmen All-America High Honorable Mention ... Named to the All-Tournament Team at 21 16U Perfect Game East Cobb Invitational and 2018 15U BCS National Championship ... Won the 2019 PG 16U Coastal Summer Championship with Team Elite 16U American.

REDSHIRTS / NEWCOMERS |






GABRIEL STARKS

RHP • R/R • 6-1 • 215 • Freshman Pine Bluff, Ark. • Watson Chapel HS

55

Watson Chapel High School

Standout right-hander and teammate of fellow signee and St. Louis Cardinals draftee Tink Hence at Watson Chapel HS ... Posted a 1.52 ERA with 74 strikeouts in 50.2 innings last year as a junior ... Earned 5A Central Player of the Year and All-State honors in 2019 ... Ranked No. 259 in the nation according to Perfect Game and was a High Honorable Mention for the 2019 PG Preseason Underclass All-America Team ... Named to 5A State All-Tournament Team as a junior ... Part of Arkansas Sticks travel team.



CAYDEN WALLACE

INF/OF • R/R • 6-0 • 205 • Freshman Greenbrier, Ark. • Greenbrier HS 7

Greenbrier High School

Top prospect in Arkansas according to Perfect Game and No. 25 player in the nation ... 2019 Perfect Game All-American and Under Armor All-American ... Played in the 2019 PG National Showcase and the 2017 and 2018 Junior National Showcase ... Hit .343 over the summer with the Arkansas Prospects travel team, helping them to a fifth-place finish at the PG WWBA National Championship that involved 372 teams ... Finished second at the 2019 Perfect Game All-American Classic Home Run Derby ... Named First Team All-Arkansas Preps in 2019 ... Hit .514 as a junior at Greenbrier with 22 RBIs, 38 hits, including six home runs ... Was named the Arkansas Democrat-Gazette River Valley and Ozark Edition Player of the Year ... Helped Greenbrier to back-to-back state semifinals appearances in 2017 and 2018 ... Named 2019 5A All-State player as a junior.



HESTON TOLE

RHP • R/R • 6-6 • 210 • Freshman Wichita Falls, Texas • IMG Academy

48

IMG Academy

Played in Perfect Game Junior National Showcase in 2017 and 2018 ... Named PG Preseason Underclassman All-American in 2017, 2018 and 2019 ... Won the 2019 PG High School Showdown with IMG Academy Ascenders ... Batted .412 and boasted a 2.43 ERA as a freshman at Bowie High School before transferring to IMG Academy in 2017.



CHARLIE WELCH

C • R/R • 6-0 • 205 • Junior St. Petersburg, Fla. • St. Johns River State College 19

As a Sophomore at St. Johns River State College (2020)

Hit .280 with four home runs, 17 RBI and 20 runs scored in 26 games during the pandemic-shortened season ... Posted a .394 on-base percentage, drawing the second-most walks (15) on the team ... Six multi-hit contests and four multi-RBI efforts on the year ... Two hits, including a home run, and three RBI against Rollins College JB (Feb. 29) ... A homer and five runs batted in at Seminole State College of Florida (March 9).

As a Freshman at Pepperdine (2019)

Appeared in 26 games with 24 starts during the campaign ... Hit .211 with four doubles and 10 RBI on the year ... In his first collegiate at bat, hit a grand slam against CSU Bakersfield (Feb. 15) ... Three-hit effort at Vanderbilt (Feb. 24), including his first collegiate double and an RBI single ... Earned WCC Commissioner's Honor Roll accolades ... Recognized as a Pepperdine Scholar-Athlete.

Jefferson High School

Top-500 overall prospect nationally by Perfect Game ... Ranked as the No. 7 catcher in the state of Florida coming out of high school ... 2018 Perfect Game Preseason All-American (Florida - All-Region Second Team) ... Perfect Game Preseason All-American (High Honorable Mention) for three consecutive years from 2015-17 ... Played for head coach Juan Fontela at Jefferson High School, slashing .440/.523/.642 with two home runs and 26 RBI during his senior season.



ZAC WHITE

INF/OF • R/R • 6-0 • 180 • Freshman Little Rock, Ark. • Joe T. Robinson HS 16

Joe T. Robinson High School

Batted .506 for Joe T. Robinson as a junior with 33 RBIs, four home runs, four triples, 11 doubles and a .571 on-base percentage ... Also slugged 1.470 with 24 stolen bases ... Is the great grandson of Harold "Greasy" Rees, who played football at Arkansas and grandson of John Rees, who played football for the Razorbacks from 1968-70 ... His uncle, John Aaron Rees played for Arkansas from 2005-2008 and his father David played golf at Arkansas in the early 1990s ... Is also the younger brother of current Arkansas freshman receiver John David White.



NATE WOHLGEMUTH

RHP • R/R • 5-11 • 210 • Freshman Owasso, Okla. • Owasso HS 29

Owasso High School

The top-ranked pitcher in the state of Oklahoma and 44th overall prospect according to Perfect Game ... Ranked No. 42 overall in the country ... Participated in the 2017 Junior National Showcase and the 2019 PG National Showcase ... A Preseason Underclassman All-America First Teamer in 2018 and 2019 ... Was one of 80 prospects selected to take part in the Prospect Developmental Pipeline League, sponsored by Major League Baseball and USA Baseball ... Tossed six scoreless innings and struck out 12 in the 2019 Class 6A regional opener against Union ... Went 4-3 as a junior and had a 3.47 ERA while being named Second Team All-World by the Tulsa World ... Had an 8-0 record as a sophomore at Owasso High School, leading the Rams to the Class 6A state semifinal ... Finished with 48.2 innings pitched, a 1.23 ERA and 72 strikeouts ... Also played for Team USA in the WBSC U15 Baseball World Cup in Iwaki, Japan.



JAXON WIGGINS

RHP • R/R • 6-6 • 220 • Freshman Roland, Okla. • Roland HS 22

Roland High School

Ranked No. 129 in the country and seventh overall in Oklahoma according to Perfect Game ... Named to Perfect Game's 2020 Preseason West - All Region 1st Team ... Was a 2nd Team Preseason Underclassman Perfect Game All-American in 2019 ... Named to the All-Tournament Team in the 2019 PG 17U World Series ... Also a standout basketball player at Roland High School.

RBI GIRLS || A



Brooke Bailey Spirit Squad Director



Meghan Springston Coach

The RBI Girls have entertained Razorback baseball fans since the 1997 season, performing dance routines and leading cheers from the top of the dugouts prior to all home games and between innings. They have become an integral part of the game day experience at Baum Stadium. The RBI Girls are accompanied at all baseball games and events by Ribby, the Arkansas baseball mascot. The RBI Girls are coached by Brooke Bailey and Meghan Springston.





Brighton Barnard Little Rock, Ark.



Chloe Barton Farmington, Mo.



Sophie Copelin Jonesboro, Ark.



Payton Davis Little Rock, Ark.



Anna Deren Rockwell, Texas



Chanan Drake Owasso, Okla.



Bentonville, Ark.



Macy Gardner Stillwater, Okla.



Kamryn Good Bixby, Okla.



Tira Haag Overland Park, Kan.



Annabeth Hall Little Rock, Ark.



Annastyn Henderson Branson, Mo.



Katie Kertzman St. Louis, Mo.



Kendal McCall Rogers, Ark.



Mary Jane McConnell Fayetteville, Ark.



Emily McRae St. Louis, Mo.



Caitlyn Pearson Kansas City, Mo.



Emily Pennell Conway, Ark.



Carly Perrine Springdale, Ark.



Sophie Quandt Bentonville, Ark.



Grace Rugger Bentonville, Ark.



Sara Scheffler Southlake, Texas



Olivia Sherrington Dallas, Texas



Bethany Tomlin Frisco, Texas



Emily Tracy Lenexa, Kan.



Addyson Wilgus Springfield, Mo.



Paris Wood Fayetteville, Ark.



Dylan Duncan Ribby | Waco, Texas

A || DIAMOND DOLLS



Cambry Knies Coordinator

Under the supervision of coordinator Cambry Knies, the University of Arkansas Diamond Dolls are a select group of young women who devote countless hours to the Razorback baseball program. The Diamond Dolls' duties include selling scorecards, assisting with on-field promotions and serving as bat girls.





Alexa Abney St. Louis, Mo.



Bella Bain Prarie Grove, Ark.



Chaney Baumgardner North Little Rock, Ark.



Olivia Briney Overland Park, Kan.



Sydney Casavechia Sherwood, Ark.



Sophie Coco St. Louis, Mo.



Avery CowardFlower Mound, Texas



Loren Davis Westwood, Kan.



Lindsey Downey Springdale, Ark.



Anna DuVall Marked Tree, Ark.



Claire Kehoe Jefferson City, Mo.



Annabelle Lynch Overland Park, Kan.



Michael McNeill Fayetteville, Ark.



Hope Phipps Marion, Ark.



Amber Presley Huntsville, Ark.



Isabella Rouse Kennett, Mo.



Allie Rice Edmond, Okla.



Sophia Schmidt Overland Park, Kan.



Brooke Spencer Frisco, Texas



Lauren Spencer McKinney, Texas



Molly Valentine Fayetteville, Ark.



Madison Weimer Edwardsville, III.



Anna Beth Williams Kennett, Mo.



Brooke Zimmerman St. Vincent, Ark.



| BAUM-WALKER STADIUM

When discussing the best college baseball facilities in the country, Baum-Walker Stadium is consistently among one of the first places mentioned. With room for more than 10,000 spectators, an impeccable playing surface and amenities that rival most minor league ballparks, it is the crown jewel of the collegiate ranks. Of course the physical properties of Baum-Walker Stadium are only a portion of the baseball experience with the remainder in the form of fans that flock to the corner of Razorback Road and 15th Street to watch their Razorbacks take on all comers.

Officially named Baum Stadium at George Cole Field at its dedication on May 3, 1996, the facility derives its name from primary backers as well as from the history of Razorback baseball. Arkansas' facility prior to Baum-Walker Stadium was George Cole Field and the new park preserved the tradition with its current name. In 2018, the Willard and Pat Walker Charitable Foundation pledged \$5 million in support of the soon-to-come Baseball Performance Center. As a result of the commitment and pledge, Baum Stadium's name was changed to Baum-Walker Stadium.

In 1998, Baum-Walker Stadium received a special honor, when it was named the nation's No. 1 facility in *Baseball America*'s poll of best college facilities. Five years later it took second in the same poll, cementing its legacy as one of the best facilities in the nation. Since its construction, Arkansas officials have received numerous solicitations by coaches and administrators from across the country for blueprints and tours of the Razorbacks' home ballpark in an attempt to capture some of its charm. Even though Baum-Walker Stadium has been replicated to some degree, no other place in the country has the atmosphere that Baum-Walker Stadium brings to college baseball, which is why it has been the host to eight NCAA Regionals and four NCAA Super Regionals.

Baum-Walker Stadium was one of the nation's best facilities when it was constructed, but since then it has undergone four renovations, making it the envy of visiting teams. The first upgrade came prior to the 2003 season, when the hitting and pitching cages were enclosed to ensure a place for Razorback players to practice year round. A total of 2,600 chair back seats also were added to the park, 1,300 of which reside on each foul line.

Baum-Walker Stadium's second renovation came a year later as 12 luxury boxes, coaches' offices, a new scoreboard and natural grass completely changed the feel of the park. A state-of-the-art scoreboard added full video, complete with a message center and an analog clock was added to the right-center field gap, which stood 45-feet high and 76-feet wide. The original turf field of Baum-Walker Stadium's construction was torn out and rye grass was grown for the 2004 campaign, but replaced by a hybrid Bermuda in 2005. A portion of the upgrades were made possible by contributions from the Willard and Pat Walker Charitable

Foundation, Bob & Marilyn Bogle, the Pagnozzi Charities, John Tyson and Stan Ley. The next renovation came prior to the 2007 season as 20 luxury boxes were built, 1,000 chair back seats were added, restrooms constructed and the Hog Pen and picnic area expanded. A new ticket office, field lights and wall pads were added as well. The final set of upgrades to the park brought capacity to 10,737 seats with 8,237 of those coming from chair backs and 34 from luxury boxes.

New LED ribbon boards were added in 2013, and the Fowler Family Baseball and Track Training Center opened in the fall of 2014, providing Arkansas with the finest collegiate indoor facility in the country. The facility provides approximately 52,000 square feet of climate-controlled practice space, including a full-size practice infield, throwing area, batting areas and ancillary team spaces.

In 2016, the university's partnership with South Dakota-based Daktronics produced the largest video board ever installed at an on-campus college baseball facility in the country. The massive 25 foot by 71 foot LED video board enhances an already memorable experience at Baum Stadium by providing 1,775 square feet of digital space for live high-definition video, instant replays, up-to-the-minute statistics, and game information, graphics and animations.

In 2018, the U of A Board of Trustees approved the construction of a baseball performance center at Baum-Walker Stadium. The new building, which will sit beyond the right field foul pole, will be approximately 40,000+-square feet and will focus on upgraded player amenities including new locker rooms, training rooms, player lounge areas and coaches offices. This new building will have a new weight room as well as an indoor practice area.

In 2004, Baum Stadium served as host to its second NCAA Regional and first NCAA Super Regional, drawing the largest total attendance in the nation for both events. The series-clinching win over Florida State drew 10,027 fans to Baum Stadium, eclipsing the previous night's record of 9,338, set less than 24 hours earlier. In all, a combined 58,138 attended the NCAA Regional and Super Regional during the 2004 season.

Arkansas' 2004 attendance numbers were no fluke as fans continued to pour into the ballpark. The 2005 and 2006 crowds continued to set records for both paid and actual attendance. While the NCAA and SEC recognize tickets sold as their method of ranking schools, Arkansas keeps both actual patrons as well as paid attendance figures and have seen steady increases in both areas.

In an informal study by the Baton Rouge (La.) *Advocate*, Arkansas led the nation in actual attendance between 2004 and 2007 and was edged by LSU in 2008 by 20 fans as patrons returned to Baton Rouge's Alex Box Stadium in its final season.



BAUM-WALKER STADIUM ||





The combination of the upgrades prior to the 2007 season and a top-10 baseball team produced then-record attendance numbers as Arkansas smashed its school record for the fourth-straight year. The Razorbacks became the first team in NCAA history to average more than 8,000 tickets sold per game (8,069) as their attendance over 33 home games was 266,270. Arkansas also set a then-school record for actual attendance with 198,218 fans (6,007 per game) passing through the gates.

The attendance figures drawn to Baum-Walker Stadium allowed Fayetteville to host its third NCAA Regional in four years in 2007 and its fourth since 1999. Razorback fan support did not flounder as the Regional was the best attended of all 16 sites, averaging 6,452 fans over its six games.

In April 2009, Baum-Walker Stadium played host to its first No. 1 versus No. 1 battle when the Razorbacks took on Arizona State. In game two of the midweek series, 11,014 fans were in attendance while 11,434 tickets were sold. Both numbers were then-facility records, topping the previous mark of 10,581 fans to see Arkansas defeat LSU in 2007.

The two-game series against the Sun Devils brought 17,300 fans through the turnstiles, a Razorback midweek record, and the 19,776 tickets sold were also a midweek series highmark.

Razorback fans have continued to set the bar high when it comes to postseason attendance. Baum-Walker Stadium has been lucky to have been a host for the 2015 NCAA Super Regional, the 2017 NCAA Regional and the 2018 & 2019 NCAA Regionals and Super Regionals. Eight of the top 10 actual crowds in stadium history have occurred in one of those four postseasons.

On June 6, 2015, a school-record of 12,167 fans watched game two of the NCAA Fayetteville Super Regional between Arkansas and Missouri State. The day before, 11,869 fans came through the turnstiles to watch game one, which still ranks second on the all-time actual crowds list. In game three of that series, the Razorbacks completed the trifecta with the third-straight day of 11,500+ fans inside the stadium as they witnessed the Hogs lock up their eighth trip to the College World Series.

Three years later, Arkansas nearly matched that fan support in the 2018 Fayetteville Super Regional against SEC-foe South Carolina. More than 11,000 fans entered the grounds to see the Razorbacks earn their ninth trip to Omaha. In total for the entire 2018 postseason, 89,852 fans packed Baum-Walker stadium throughout the two rounds, more than any other postseason site.

The Razorback faithful accomplished it again in 2019 after hosting nine games during the NCAA Regionals and Super Regionals during the NCAA Tournament, welcoming more fans than any other ballpark in the nation. Arkansas saw 93,868 fans pack the stadium during the two postseason rounds that showcased the Hogs advancing to their 10th College World Series in program history. The total was 4,000 more than attended last year's Regionals and Super Regionals.

Baum-Walker Stadium was one of eight ballparks to host both postseason rounds and the only one to surpass 90,000 in total attendance. In the games featuring the Razorbacks, the average attendance was 10,845 - including 11,276 during Super Regionals. All three Super Regional crowds exceeded 11,000 and are some of the largest postseason paid attendances in stadium history.

Including the postseason, total attendance at Baum-Walker Stadium this season climbed to 348,775, the third-highest total in the nation. On average, Arkansas accumulated 8,719 fans per game, the fourth-highest in the country. It's the 16th-straight year that Arkansas has ranked in the top-five in the nation in attendance.

Baum-Walker Stadium is the culmination of a vision that was possible only through the dedication of former Arkansas head coach Norm DeBriyn, former U of A Athletics Director Frank Broyles and contributions by the families of Willard and Pat Walker and Charlie Baum.

While the efforts of DeBriyn and Broyles have been instrumental in maintaining a state-of-the-art home for Arkansas baseball since the original George Cole Field opened in 1975, it was the generosity of the Baums and Walkers that allowed Arkansas to abandon plans to renovate its former facility and replace it with a new standard in college baseball venues.

The support of the George Cole family has been an integral part of the program's growth since the former Razorback athlete, coach and athletics director donned the Cardinal and White many years ago.

"Without the support of the Charlie Baum, Willard Walker and George Cole families, this wouldn't have been possible," DeBriyn said when Baum Stadium opened. "It's an incredible facility and there is not one like it anywhere in the country. There is no way to describe the excitement our players and coaches have when they take the field."

Representatives of all three families attended the groundbreaking ceremony on Oct. 12, 1994. Eighteen months later, Arkansas' Matt Carnes delivered Baum Stadium's first pitch to Auburn's Russell Whittenburg, completing the dream. The Razorbacks defeated the Auburn Tigers 9-2 in the stadium's inaugural contest.

| BAUM-WALKER STADIUM

Named for the late Razorback shortstop and athletics director, George Cole Field served as Arkansas' home field from 1975 until 1996.

With a capacity of 3,000, George Cole Field was located just north of John McDonnell Field.

When it opened in 1975, George Cole Field enabled the Razorbacks to leave the field at the Washington County Fairgrounds and move into an on-campus facility for the first time.

Setting the trend for Arkansas having the finest college baseball park in the nation, George Cole Field was one of the few with artificial turf.


Donations from former Razorbacks Tim Lollar, Johnny Ray and Kevin McReynolds and their agent, Tom Selakovich, provided for the installation of lights at George Cole Field in 1985. On March 22 of that season, the Hogs defeated Southwest Conference rival Texas 5-4 in the first night baseball game on the Arkansas campus. Later that season, George Cole Field played host to the Southwest Conference Tournament for the first time. Arkansas defeated Texas 10-6 in the championship game to win its first conference tournament title. The SWC tournament came to Fayetteville again in 1988.

When the Razorbacks entered the Southeastern Conference in 1992, UA officials recognized the need to improve the school's baseball facility. While plans originally called for the improvement of George Cole Field, generous donations from the Willard and Pat Walker and Charlie Baum families, along with former Razorback Tom Pagnozzi, enabled the Razorbacks to scrap the renovation plans and start from scratch with an entirely new state-of-the-art facility.

During its 21 seasons, George Cole Field was home to a number of future major-leaguers, including Pagnozzi, Ray, McReynolds, Lollar, Les Lancaster and Jeff King.

Although the original George Cole Field played host to its last game on March 31, 1995, the spirit endures in the official name of the Razorbacks' current facility: Baum-Walker Stadium at George Cole Field.

A native of Bauxite, Arkansas, Cole served as athletics director from July 1, 1970, until his retirement on July 1, 1973. A former All-SWC quarterback for the Razorback football team, Cole scored a then-school-record 85 points as a senior in 1927. He began his administrative career at Arkansas as a football line coach in 1936 and became an assistant athletics director under the legendary John Barnhill in 1957.



QUICK FACTS: BAUM-WALKER STADIUM AT GEORGE COLE FIELD

Architect: HOK Sport Contractor: Kinco, Inc. Capacity: 11,531 Chairback Seats: 8.237

Surface: Natural bermuda-hybrid grass (installed 2005)

Construction Cost: \$8.9 million (initial - 1996)

Parking: 1,100 spaces

Groundbreaking: Oct. 12, 1994

First Game: April 13, 1996 (Arkansas 9, Auburn 2) **Dedication:** May 3, 1996 (Arkansas 9, Alabama 3)

Largest Crowd (Actual): June 6, 2015 - 12,167; Missouri St. 3, Arkansas 1

Field Dimensions (L-LC-C-RC-R): 320-375-400-365-312 Grandstand Canopy: Masted, cable-suspended

Dugouts: Built to MLB specifications with tunnel access to

clubhouses

Batter's Eye: 40' x 80' wall behind center field

Bullpens: Allow field visibility

Concourse: Elevated, with unobstructed views of the playing field

throughout from foul pole to foul pole.

Restrooms: On first- and third-base side of grandstand, in

clubhouses, luxury boxes and in press box **Concession Stands:** Eight (full-service)

Hog Pen: Beyond left-field fence with 12 picnic tables and 40 grills **Hog Heaven:** 98 premium, outdoor seats on the press box level

Suites: 34 luxury suites on press level

Johnny Mike Walker Lounge: Located on press level, accessible to

Hog Heaven ticket holders and Swatter's Club members **Press Box:** Two seating rows and spacious work area **Press Level Booths:** Two radio booths and a television booth

Sound System: Includes on-demand access to sound effects and

music

Pitching Development Center: Workout area for pitching staff **Tom Pagnozzi Clubhouse:** Includes big-screen television, lounge,

oak lockers, pool table, custom chairs and tables

Umpire's Locker Room: Includes dressing, shower and restrooms **Offices:** Spacious coaches' offices located on third base line

overlooking the field

Training Room: Adjacent to home clubhouse; includes two

whirlpools

Equipment Room: With laundry facilities

Novelty Stand: Located behind home plate and on third-base side of great details.

of grandstand

Ticket Offices: Located in Razorback Foundation building down the


left-field line

Terrazzo Hog: A Baum-Walker Stadium trademark; located outside the main entrance

Scoreboard: One of the largest video boards in college baseball, the LED's display's dimensions are 25 feet tall by 71 feet wide providing 1,775 square feet of digital space for live high-definition video, instant replays, up-to-the-minute statistics, and game information, graphics animations.

BAUM-WALKER STADIUM RECORDS ||





12,589

SINGLE SEASON AVERAGE (2019)

348,775

WINS AT BAUM-WALKER STADIUM

33,828

ARKANSAS YEAR-BY-YEAR RESULTS AT BAUM-WALKER STADIUM

1996	
6-3	
(.667)	

1997 26-7 (.787)

1998 22-9 (.709)

1999 25-5 (.833)

2000 16-19 (.457)

2001 19-8 (.703)

2002 18-12 (.600)

2003 22-8 (.733)

2004 31-8 (.794)

2005 19-9 (.678)

2006 21-6 (.778)

2007 22-10 (.687)

2008 24-9 (.727)

2009 23-12 (.657)

2010 29-9 (.763)

2011 24-7 (.774)

2012 28-8 (.778)

2013 2014 24-9 25-10 (.727) (.714)

2015 23-12 (.657)

2018

	iop ZU Ali-i ime	crowas (ticke	TS SOIQ)
1.	USC	13,472	March 3, 2018
2.	Mississippi State	12,589	April 25, 2015
3.	South Alabama	12,006	March 7, 2020
4.	LSU	11,827	April 8, 2017
5.	Tennessee	11,787	April 26, 2019
6.	Auburn	11,742	April 26, 2014
7.	LSU	11,714	May 10, 2019
8.	Tennessee	11,594	April 27, 2019
9.	LSU	11,462	April 9, 2011
10.	Arizona State	11,434	April 8, 2009
11.	Ole Miss*	11,383	June 9, 2019
12.	Ole Miss*	11,350	June 8, 2019
13.	Missouri State*	11,317	June 6, 2015
14.	Mississippi State	11,194	April 16, 2011
15.	South Carolina*	11,172	June 9, 2018
16.	Missouri State*	11,169	June 5, 2015
17.	Texas A&M	11,145	April 20, 2013
18.	Missouri State*	11,116	June 7, 2015
19.	Ole Miss*	11,095	June 10, 2019
20.	South Carolina*	11,093	June 10, 2018

^{* -} NCAA Super Regional ^ - NCAA Regional

Top 20 All-Time Crowds (actual)

	IOP ZU AII-IIII	e crowus (a	ctuai)
1.	Missouri State*	12,167	June 6, 2015
2.	Missouri State*	11,869	June 5, 2015
3.	South Carolina*	11,722	June 9, 2018
4.	Missouri State*	11,694	June 7, 2015
5.	South Carolina*	11,481	June 10, 2018
6.	South Carolina*	11,217	June 11, 2018
7.	LSU	11,103	April 9, 2011
8.	Arizona State	11,014	April 8, 2009
9.	Oral Roberts^	11,088	June 2, 2017
10.	LSU	10,987	April 8, 2017
11.	Mississippi State	10,837	April 25, 2015
12.	Mississippi State	10,784	April 16, 2011
13.	USC	10,732	March 3, 2018
14.	LSU	10,581	May 5, 2007
15.	Texas A&M	10,477	April 20, 2013
16.	Missouri State [^]	10,369	June 3, 2017
17.	Missouri State [^]	10,273	June 5, 2017
18.	Central Michigan	10,219	Feb. 20, 2016
19.	Auburn	10,217	April 26, 2014
20.	Southern Miss [^]	10,213	June 2, 2018

^{* -} NCAA Super Regional ^ - NCAA Regional

	2016
	20-14
•	(.588)





2019 33-7 (.825)



2020 NCAA ATTENDANCE LEADERS

	Averaç	Average Home Attendance										
Tea	m	Average	Total	Games								
1.	LSU	10,296	133,848	13								
2.	Arkansas	8,953	116,387	13								
3.	Ole Miss	8,652	103,818	12								
4.	Mississippi State	8,732	96,054	11								
5.	South Carolina	5,781	75,154	13								
6.	Texas A&M	4,695	65,729	14								
7.	Clemson	4,311	64,667	15								
8.	Texas	5,082	55,906	11								
9.	Auburn	3,065	55,173	18								
10.	Florida State	4,222	54,881	13								





The facility provides approximately 52,000 square feet of climate-controlled practice space, including a full size practice infield, throwing area, batting areas and ancillary team spaces.

Thanks in part to the generous \$2.5 million gift provided by the Wallace and Jama Fowler family, the University of Arkansas completed a brand new world class indoor training facility for baseball and track in the summer of 2015.

Dedicated on Sept. 20, 2014 as the Fowler Family Baseball and Track Center, the facility provides approximately 52,000 square feet of climate-controlled practice space, including a full size practice infield, throwing area, batting areas and ancillary team spaces.

The facility includes four batting cages with a drop down and raise up netting system that allows for baseball training and available surface space. The practice infield is suitable for live hitting with nets ensuring safe activity and observation outside the infield space and protective measures toward the facility structure.

The Fowler Family's gift marked substantial progress toward meeting the fundraising goal for the project. The fundraising goal for the facility was funded by a combination of capital gifts, athletic revenues and proceeds from a bond issue. The total project cost was \$9.1 million.









IT MEANS MORE THAN CHISELED INTO THE SIDEWALK.


































ITJUST MEANS MORE

SECsports.com #ItJustMeansMore



2020 SEASON RESULTS || 🛕



			Arkansas	Opponent						
Game date	Opposing team	Score	R-H-E	R-H-E	Inns	Overall	SEC	Pitcher of record	Attend	Time
Feb 14, 2020	EASTERN ILLINOIS	W 5-1	5-8-1	1-4-2	9	1-0-0	0-0-0	C. Noland (W 1-0)	9188	2:21
Feb 15, 2020	EASTERN ILLINOIS	W 10-1	10-12-0	1-8-0	9	2-0-0	0-0-0	P Wicklander (W 1-0)	10814	2:56
Feb 16, 2020	EASTERN ILLINOIS	W 12-3	12-15-1	3-8-3	9	3-0-0	0-0-0	K. Ramage (W 1-0)	9116	3:05
Feb 20, 2020	GONZAGA	W 7-5	7-8-0	5-11-0	9	4-0-0	0-0-0	C. Monke (W 1-0)	7754	3:01
Feb 21, 2020	GONZAGA	W 9-3	9-9-2	3-5-2	9	5-0-0	0-0-0	C. Noland (W 2-0)	8645	2:30
Feb 22, 2020	GONZAGA	W 5-0	5-9-0	0-2-3	9	6-0-0	0-0-0	P Wicklander (W 2-0)	10536	2:32
Feb 23, 2020	GONZAGA	W 9-5	9-14-2	5-11-2	9	7-0-0	0-0-0	M. Denton (W 1-0)	7615	3:03
Feb 28, 2020	vs Oklahoma^	L 6-3	3-10-2	6-10-0	9	7-1-0	0-0-0	K. Kopps (L 0-1)	-	2:57
Feb 29, 2020	vs Texas^	L 8-7	7-10-4	8-10-0	9	7-2-0	0-0-0	P Wicklander (L 2-1)	15972	3:01
Mar 01, 2020	vs Baylor^	L 3-2	2-8-1	3-6-1	9	7-3-0	0-0-0	K. Ramage (L 1-1)	11528	2:51
Mar 03, 2020	ILLINOIS STATE	L 8-7	7-15-0	8-11-0	9	7-4-0	0-0-0	C. Monke (L 1-1)	7874	3:52
Mar 06, 2020	SOUTH ALABAMA	L 13-6	6-10-1	13-11-0	9	7-5-0	0-0-0	P Wicklander (L 2-2)	8629	3:08
Mar 07, 2020	SOUTH ALABAMA	W 15-2	15-18-0	2-4-1	9	8-5-0	0-0-0	C. Bolden (W 1-0)	12006	3:01
Mar 08, 2020	SOUTH ALABAMA	W 5-3	5-6-1	3-7-2	9	9-5-0	0-0-0	Z Vermillion (W 1-0)	8463	2:33
Mar 10, 2020	GRAND CANYON	W 6-1	6-12-0	1-8-1	9	10-5-0	0-0-0	W. McEntire (W 1-0)	7871	2:35
Mar 11, 2020	GRAND CANYON	W 10-9	10-11-1	9-12-1	9	11-5-0	0-0-0	Z. Morris (W 1-0)	7876	3:13

^{^ -} Played at Minute Maid Park

A || 2020 GAME HIGHS

Team Batting		
At bats:	42	vs Eastern Illinois (Feb 16, 2020)
Runs scored:	15	vs South Alabama (Mar 07, 2020)
Hits:	18	vs South Alabama (Mar 07, 2020)
RBIs:	15	vs South Alabama (Mar 07, 2020)
Doubles:	6	vs Texas (Feb 29, 2020 at Houston, Texas)
Triples:	1	vs Gonzaga (Feb 21, 2020)
	1	vs South Alabama (Mar 08, 2020)
Home runs:	3	vs Eastern Illinois (Feb 14, 2020)
Total bases:	26	vs South Alabama (Mar 07, 2020)
Walks:	9	vs South Alabama (Mar 06, 2020)
Strikeouts:	18	at Oklahoma (Feb 28, 2020)
Sac hits:	2	vs Gonzaga (Feb 21, 2020)
Sac flies:	2	vs Gonzaga (Feb 21, 2020)
	2	vs South Alabama (Mar 06, 2020)
Stolen bases:	4	vs Gonzaga (Feb 22, 2020)
	4	vs South Alabama (Mar 07, 2020)
Hit by pitch:	3	vs Eastern Illinois (Feb 16, 2020)
	3	vs South Alabama (Mar 07, 2020)
Caught stealing:	1	vs Eastern Illinois (Feb 15, 2020)
	1	vs Baylor (Mar 01, 2020 at Houston, Texas)
	1	vs Illinois State (Mar 03, 2020)
Runners LOB:	13	vs Eastern Illinois (Feb 16, 2020)
	13	vs South Alabama (Mar 06, 2020)
Hit into DP:	2	vs South Alabama (Mar 07, 2020)
Fielding		
Fielding	27	(14
Putouts:	27	(14 games)
Assists: Frrors:	14	vs Gonzaga (Feb 21, 2020)
2	4	vs Texas (Feb 29, 2020 at Houston, Texas)
Passed balls:	3	vs Illinois State (Mar 03, 2020)
DPs turned:	2	vs Gonzaga (Feb 23, 2020)
	۷	vs Grand Canyon (Mar 11, 2020)
Pitching		
Innings pitched:	9.0	(14 games)
Runs allowed:	13	vs South Alabama (Mar 06, 2020)
Earned runs:	11	vs South Alabama (Mar 06, 2020)
Walks allowed:	9	vs South Alabama (Mar 06, 2020)
Strikeouts:	14	vs South Alabama (Mar 08, 2020)
Hits allowed:	12	vs Grand Canyon (Mar 11, 2020)
5 11 11 1	•	E 1 III' : (E 1 4E 0000)

Individual Batt	ing	
At bats:	6	(4 games)
Runs scored:	3	(5 games)
Hits:	4	Casey Martin vs Illinois State (Mar 03, 2020)
RBIs:	6	Heston Kjerstad vs Eastern Illinois (Feb 16, 2020)
Doubles:	2	Casey Opitz vs Texas (Feb 29, 2020 at Houston, Texas)
	2	Casey Martin vs South Alabama (Mar 06, 2020)
Triples:	1	Casey Opitz vs Gonzaga (Feb 21, 2020)
	1	Christian Franklin vs South Alabama (Mar 08, 2020)
Home runs:	2	Heston Kjerstad vs Eastern Illinois (Feb 14, 2020)
	2	Heston Kjerstad vs Eastern Illinois (Feb 16, 2020)
Total bases:	10	Heston Kjerstad vs Eastern Illinois (Feb 16, 2020)
Walks:	3	Matt Goodheart vs South Alabama (Mar 06, 2020)
Strikeouts:	4	Casey Martin vs Texas (Feb 29, 2020 at Houston, Texas)
	4	Casey Martin vs Grand Canyon (Mar 10, 2020)
Sac hits:	1	(4 games)
Sac flies:	1	(7 games)
Stolen bases:	2	Braydon Webb vs South Alabama (Mar 07, 2020)
	2	Casey Martin vs South Alabama (Mar 08, 2020)
Hit by pitch:	1	(15 games)
Caught stealing:	1	Casey Opitz vs Eastern Illinois (Feb 15, 2020)
	1	Braydon Webb vs Baylor (Mar 01, 2020 at Houston, Texas)
	1	Christian Franklin vs Illinois State (Mar 03, 2020)
Runners LOB:	4	(5 games)
Fielding		
Putouts:	14	Cole Austin vs Gonzaga (Feb 21, 2020)
Assists:	8	Jacob Nesbit vs Gonzaga (Feb 21, 2020)
Errors:	2	Zack Gregory vs Texas (Feb 29, 2020 at Houston, Texas)
Passed balls:	3	Dominic Tamez vs Illinois State (Mar 03, 2020)
Pitching		
Innings pitched:	6.2	Connor Noland vs Eastern Illinois (Feb 14, 2020)
Runs allowed:	7	Patrick Wicklander vs South Alabama (Mar 06, 2020)
Earned runs:	7	Patrick Wicklander vs South Alabama (Mar 06, 2020)
Walks allowed:	5	Patrick Wicklander vs South Alabama (Mar 06, 2020)
Strikeouts:	11	Connor Noland vs Eastern Illinois (Feb 14, 2020)
Hits allowed:	7	Will McEntire vs Grand Canyon (Mar 10, 2020)
Doubles allowed:	3	Caleb Bolden vs Eastern Illinois (Feb 15, 2020)
Triples allowed:	1	Kevin Kopps vs Gonzaga (Feb 20, 2020)
	1	Kole Ramage vs South Alabama (Mar 08, 2020)
Homers allowed:	2	Patrick Wicklander vs South Alabama (Mar 06, 2020)
	2	V V 0 (N (N 1, 2020)



vs Eastern Illinois (Feb 15, 2020)

vs South Alabama (Mar 08, 2020)

vs South Alabama (Mar 06, 2020)

vs South Alabama (Mar 06, 2020)

vs Gonzaga (Feb 20, 2020)

(4 games)

3

3

2

2

Doubles allowed:

Triples allowed:

Homers allowed:

Wild pitches:

Hit batters:

Heston Kjerstad was impressive despite a shortened season, hitting .448 with six home runs and 20 RBI - all team bests - in just 16 games. He added five doubles to slug .791 before being selected No. 2 overall by the Baltimore Orioles in the 2020 MLB Draft.



2

Wild pitches:

Hit batters:

Kevin Kopps vs Grand Canyon (Mar 11, 2020)

(12 games)

Peyton Pallette vs South Alabama (Mar 06, 2020)

Connor Noland started three games for the Razorbacks in 2020, turning in a team-high 18.0 innings. The right-hander struck out 19 and allowed only four walks while turning in a 2.00 ERA as a sophomore.

2020 OVERALL STATISTICS || 🛕



2019 RECORD: 11-5 • HOME: 11-2 • AWAY: 0-0 • NEUTRAL: 0-3 • SEC: N/A • NCAA TOURNAMENT: N/A

Individual Hitting																									
# Player	AVG	GP	GS	AB	R	Н	2B	3B	HR	RBI	TB	SLG%	BB	HBP	S0	GDP	0B%	SF	SH	SB	ATT	P0	Α	Ε	FLD%
Heston Kjerstad	.448	16	16	67	19	30	5	0	6	20	53	.791	7	3	9	1	.513	1	0	1	1	40	1	0	1.000
Dominic Tamez	.400	8	2	10	3	4	0	0	0	0	4	.400	1	0	2	1	.455	0	0	0	0	17	3	0	1.000
Christian Franklin	.381	16	16	63	21	24	4	1	3	11	39	.619	10	1	14	0	.467	1	0	3	4	44	1	0	1.000
Braydon Webb	.340	13	13	50	14	17	0	0	1	6	20	.400	10	1	14	0	.452	1	1	2	3	20	0	2	.909
Robert Moore	.317	16	16	63	10	20	2	0	2	17	28	.444	8	1	15	0	.403	0	0	3	3	20	41	1	.984
Casey Opitz	.302	16	14	53	10	16	6	-1	1	11	27	.509	6	0	14	1	.361	2	1	0	1	115	21	3	.978
Matt Goodheart	.302	16	16	63	14	19	3	0	3	18	31	.492	10	1	13	2	.400	1	0	1	1	0	0	0	.000
Casey Martin	.271	15	15	59	7	16	5	0	2	10	27	.458	10	1	22	0	.386	0	1	6	6	24	40	6	.914
Jacob Nesbit	.259	16	16	58	8	15	5	0	1	9	23	.397	4	4	14	1	.348	0	1	0	0	11	27	0	1.000
Bryce Matthews	.250	3	1	4	1	- 1	1	0	0	0	2	.500	1	0	1	0	.400	0	0	0	0	0	0	0	.000
Curtis Washington	.200	6	1	5	2	1	0	0	1	2	4	.800	2	1	1	0	.500	0	0	0	0	3	1	0	1.000
Cole Austin	.191	15	12	47	8	9	2	0	1	5	14	.298	4	1	16	0	.269	0	0	0	0	101	8	0	1.000
Zack Gregory	.136	10	6	22	1	3	0	0	0	2	3	.136	5	1	11	0	.310	1	0	1	1	20	2	3	.880
Cason Tollett	.000	1	0	1	0	0	0	0	0	0	0	.000	0	0	0	0	.000	0	0	0	0	0	0	0	.000
Totals	.310	16	16	565	118	175	33	2	21	111	275	.487	78	15	146	6	.403	7	4	17	20	426	161	16	.973
Opponents	.241	16	16	531	71	128	14	2	12	64	182	.343	51	12	143	10	.319	5	7	10	16	401	113	18	.966

LOB - Team (150), Opp (109). DPs turned - Team (12), Opp (7). IBB - Team (5), C. Martin 4, C. Opitz 1. Picked off - H. Kjerstad 2.

Individual Pitching																								
# Player	ERA	W	L	APP	GS	CG	SHO	CB0	SV	IP	Н	R	ER	BB	S0	2B	3B	HR	B/Avg	WP	HBP	BK	SFA	SHA
Zebulon Vermillion	0.00	1	0	5	0	0	0	0	1	7.1	3	0	0	0	12	0	0	0	.120	0	0	0	0	1
Caleb Bolden	1.12	1	0	4	2	0	0	0	0	16.0	14	2	2	3	15	4	0	0	.246	0	1	0	0	1
Will McEntire	1.12	1	0	2	1	0	0	0	0	8.0	7	1	1	0	7	0	0	1	.250	0	0	0	0	0
Marshall Denton	1.50	1	0	6	0	0	0	0	0	6.0	7	2	1	2	6	0	0	1	.304	0	1	0	1	0
Peyton Pallette	1.59	0	0	4	0	0	0	0	1	5.2	5	3	1	3	3	0	0	0	.238	2	0	0	0	0
Elijah Trest	1.93	0	0	7	0	0	0	1	0	9.1	7	2	2	3	10	0	0	1	.212	0	2	0	0	1
Connor Noland	2.00	2	0	3	3	0	0	0	0	18.0	13	7	4	4	19	2	0	2	.203	0	0	0	1	0
Caden Monke	2.53	1	1	6	0	0	0	1	1	10.2	4	3	3	3	13	0	0	0	.118	0	2	0	2	0
Zack Morris	3.18	1	0	5	0	0	0	0	0	5.2	4	2	2	1	1	0	0	0	.200	0	0	0	1	0
Jacob Burton	4.15	0	0	5	0	0	0	0	0	4.1	1	2	2	7	6	0	0	0	.077	1	1	0	0	0
Kole Ramage	4.40	1	1	5	3	0	0	0	0	14.1	17	8	7	5	14	3	1	1	.274	3	3	0	0	1
Patrick Wicklander	6.32	2	2	4	4	0	0	1	0	15.2	13	13	11	9	17	0	0	2	.228	0	2	0	0	1
Kevin Kopps	8.18	0	1	7	1	0	0	1	0	11.0	18	14	10	4	9	3	1	4	.360	1	0	0	0	2
Evan Taylor	9.00	0	0	2	0	0	0	0	0	2.0	1	2	2	2	3	0	0	0	.143	0	0	0	0	0
Blake Adams	9.95	0	0	4	2	0	0	0	0	6.1	10	7	7	5	6	1	0	0	.357	0	0	0	0	0
Mark Adamiak	16.20	0	0	2	0	0	0	0	0	1.2	4	3	3	0	2	1	0	0	.444	0	0	0	0	0
Totals	3.68	11	5	16	16	0	1	1	3	142.0	128	71	58	51	143	14	2	12	.241	7	12	0	5	7
Opponents	7.34	5	11	16	16	0	0	0	5	133.2	175	118	109	78	146	33	2	21	.310	14	15	3	7	4

PB - Team (5), D. Tamez 3, C. Opitz 2, Opp (1). Pickoffs - Team (1), C. Opitz 1, Opp (2). SBA/ATT - C. Opitz (10-16), C. Noland (4-6), P Wicklander (1-2), E. Trest (1-2), C. Monke (2-2), J. Burton (0-1), W. McEntire (0-1), K. Ramage (1-1), C. Bolden (1-1).

Position Player Fielding											
# Player	C	P0	Α	Ε	FLD%	DPs	SBA	CSB	SBA%	PB	CI
Cole Austin	109	101	8	0	1.000	9	0	0	-	0	0
Christian Franklin	45	44	-1	0	1.000	0	0	0	-	0	0
Heston Kjerstad	41	40	1	0	1.000	1	0	0	-	0	0
Jacob Nesbit	38	11	27	0	1.000	1	0	0	-	0	0
Dominic Tamez	20	17	3	0	1.000	0	0	0	-	3	0
Connor Noland	5	3	2	0	1.000	0	4	2	.667	0	0
Curtis Washington	4	3	1	0	1.000	0	0	0	-	0	0
Patrick Wicklander	4	2	2	0	1.000	0	1	1	.500	0	0
Zebulon Vermillion	3	1	2	0	1.000	0	0	0	-	0	0
Kevin Kopps	3	1	2	0	1.000	0	0	0	-	0	0
Caleb Bolden	2	1	1	0	1.000	0	1	0	1.000	0	0
Elijah Trest	2	1	1	0	1.000	0	1	1	.500	0	0
Zack Morris	2	2	0	0	1.000	0	0	0	-	0	0
Blake Adams	1	0	1	0	1.000	0	0	0	-	0	0
Will McEntire	1	0	1	0	1.000	1	0	1	.000	0	0
Mark Adamiak	1	0	1	0	1.000	0	0	0	-	0	0
Robert Moore	62	20	41	1	.984	8	0	0	-	0	0
Casey Opitz	139	115	21	3	.978	0	10	6	.625	2	0

Position Player Fielding											
# Player	C	P0	Α	Ε	FLD%	DPs	SBA	CSB	SBA%	PB	CI
Casey Martin	70	24	40	6	.914	11	0	0	-	0	0
Braydon Webb	22	20	0	2	.909	0	0	0	-	0	0
Zack Gregory	25	20	2	3	.880	1	0	0	-	0	0
Kole Ramage	4	0	3	1	.750	0	1	0	1.000	0	0
Cason Tollett	0	0	0	0	.000	0	0	0	-	0	0
Bryce Matthews	0	0	0	0	.000	0	0	0	-	0	0
Matt Goodheart	0	0	0	0	.000	0	0	0	-	0	0
Jacob Burton	0	0	0	0	.000	0	0	1	.000	0	0
Marshall Denton	0	0	0	0	.000	0	0	0	-	0	0
Caden Monke	0	0	0	0	.000	0	2	0	1.000	0	0
Evan Taylor	0	0	0	0	.000	0	0	0	-	0	0
Peyton Pallette	0	0	0	0	.000	0	0	0	-	0	0
Totals	603	426	161	16	.973	12	10	6	.625	5	0
Opponents	532	401	113	18	.966	7	17	3	.850	1	0

Hitting minimums - 1 Game 2.5 AB/Game Pitching minimums - 1 Game 20% of Games 1.0 IP/Game



Date	Opponent	AB	R	Н	RBI	2B	3B	HR	BB	IBB	SB	CS	HBP	SAC	SF	GDP	K	P0	Α	E	Avg
Feb 14, 2020	E ILLINOIS	31	5	8	5	1	0	3	6	1	0	0	0	0	0	1	8	27	10	1	.258
Feb 15, 2020	E ILLINOIS	35	10	12	10	3	0	2	8	2	1	1	0	0	0	0	3	27	11	0	.303
Feb 16, 2020	E ILLINOIS	42	12	15	11	4	0	2	4	0	1	0	3	0	0	0	9	27	8	1	.324
Feb 20, 2020	GONZAGA	32	7	8	6	2	0	0	10	0	0	0	0	0	0	0	7	27	11	0	.307
Feb 21, 2020	GONZAGA	30	9	9	8	1	1	1	15	1	0	0	1	2	2	0	10	27	14	2	.306
Feb 22, 2020	GONZAGA	33	5	9	4	2	0	1	14	0	4	0	1	1	0	0	8	27	10	0	.300
Feb 23, 2020	GONZAGA	36	9	14	8	2	0	2	22	0	1	0	0	0	0	1	6	27	11	2	.314
Feb 28, 2020	vs Oklahoma	36	3	10	3	1	0	2	2	0	1	0	0	0	0	1	18	24	9	2	.309
Feb 29, 2020	vs Texas	38	7	10	7	6	0	1	3	0	1	0	1	0	0	0	11	24	8	4	.304
Mar 01, 2020	vs Baylor	35	2	8	2	3	0	0	1	0	0	1	2	0	0	0	12	27	8	1	.296
Mar 03, 2020	ILLINOIS STATE	41	7	15	6	2	0	0	3	0	1	1	2	0	0	0	7	27	8	0	.303
Mar 06, 2020	SOUTH ALABAMA	35	6	10	6	2	0	1	9	0	1	0	0	0	2	0	12	27	10	1	.302
Mar 07, 2020	SOUTH ALABAMA	40	15	18	15	2	0	2	6	0	4	0	3	0	1	1	7	27	13	0	.315
Mar 08, 2020	SOUTH ALABAMA	31	5	6	5	1	1	2	5	0	2	0	0	1	1	0	6	27	11	1	.307
Mar 10, 2020	GRAND CANYON	34	6	12	6	0	0	0	5	0	0	0	1	0	1	1	13	27	10	0	.310
Mar 11, 2020	GRAND CANYON	36	10	11	9	1	0	2	6	1	0	0	1	0	0	1	9	27	9	1	.310
	Totals	565	118	175	111	33	2	21	78	5	17	3	15	4	7	6	146	426	161	16	.310

GAME-BY-GAME PITCHING || A



Date	Opponent	IP	Н	R	ER	BB	S0	2B	3B	HR	WP	BK	HBP	DP	IBB	Score	W	L	SV	ERA
Feb 14, 2020	EASTERN ILLINOIS	9.0	4	1	0	1	13	0	0	0	0	0	1	0	0	5-1	1	0	0	0.00
Feb 15, 2020	EASTERN ILLINOIS	9.0	8	1	1	2	11	3	0	0	0	0	2	1	0	10-1	2	0	0	0.50
Feb 16, 2020	EASTERN ILLINOIS	9.0	8	3	3	5	7	0	0	0	0	0	0	1	0	12-3	3	0	0	1.33
Feb 20, 2020	GONZAGA	9.0	11	5	5	3	5	2	1	1	0	0	2	0	0	7-5	4	0	1	2.25
Feb 21, 2020	GONZAGA	9.0	5	3	2	5	4	0	0	1	0	0	0	1	0	9-3	5	0	1	2.20
Feb 22, 2020	GONZAGA	9.0	2	0	0	3	10	0	0	0	0	0	1	1	0	5-0	6	0	1	1.83
Feb 23, 2020	GONZAGA	9.0	11	5	4	1	6	1	0	0	1	0	0	2	0	9-5	7	0	1	2.14
Feb 28, 2020	at Oklahoma	8.0	10	6	2	0	6	2	0	1	0	0	0	0	0	3-6	7	1	1	2.15
Feb 29, 2020	vs Texas	8.0	10	8	5	3	8	0	0	1	1	0	0	1	0	7-8	7	2	1	2.51
Mar 01, 2020	vs Baylor	9.0	6	3	3	2	13	2	0	1	1	0	1	0	0	2-3	7	3	1	2.56
Mar 03, 2020	ILLINOIS STATE	9.0	11	8	7	4	13	0	0	1	1	0	2	0	0	7-8	7	4	1	2.97
Mar 06, 2020	SOUTH ALABAMA	9.0	11	13	11	9	7	2	0	3	2	0	0	1	0	6-13	7	5	1	3.65
Mar 07, 2020	SOUTH ALABAMA	9.0	4	2	2	3	11	1	0	0	0	0	0	1	0	15-2	8	5	1	3.52
Mar 08, 2020	SOUTH ALABAMA	9.0	7	3	3	3	14	1	1	0	1	0	2	0	0	5-3	9	5	1	3.48
Mar 10, 2020	GRAND CANYON	9.0	8	1	1	0	6	0	0	1	0	0	0	1	0	6-1	10	5	2	3.32
Mar 11, 2020	GRAND CANYON	9.0	12	9	9	7	9	0	0	2	0	0	1	2	0	10-9	11	5	3	3.68
	Totals	142.0	128	71	58	51	143	14	2	12	7	0	12	12	0	118-71	11	5	3	3.68



Date	Opposing team	С	1B	2B	3B	SS	LF	CF	RF	DH
Feb. 14	Eastern Illinois	Opitz	Austin	Moore	Nesbit	Martin	Webb	Franklin	Kjerstad	Goodheart
Feb. 15	Eastern Illinois	Opitz	Austin	Moore	Nesbit	Martin	Webb	Franklin	Kjerstad	Goodheart
Feb. 16	Eastern Illinois	Opitz	Austin	Moore	Nesbit	Martin	Webb	Franklin	Kjerstad	Goodheart
Feb. 20	Gonzaga	Opitz	Austin	Moore	Nesbit	Martin	Webb	Franklin	Kjerstad	Goodheart
Feb. 21	Gonzaga	Opitz	Austin	Moore	Nesbit	Martin	Webb	Franklin	Kjerstad	Goodheart
Feb. 22	Gonzaga	Opitz	Austin	Moore	Nesbit	Martin	Gregory	Franklin	Kjerstad	Goodheart
Feb. 23	Gonzaga	Tamez	Austin	Moore	Nesbit	Martin	Webb	Franklin	Kjerstad	Goodheart
Feb. 28	Oklahoma	Opitz	Austin	Moore	Nesbit	Martin	Webb	Franklin	Kjerstad	Goodheart
Feb. 29	Texas	Opitz	Austin	Moore	Nesbit	Martin	Gregory	Franklin	Kjerstad	Goodheart
March 1	Baylor	Opitz	Kjerstad	Nesbit	Austin	Moore	Webb	Franklin	Gregory	Goodheart
March 3	Illinois State	Tamez	Kjerstad	Moore	Nesbit	Martin	Webb	Franklin	Washington Jr.	Goodheart
March 6	South Alabama	Opitz	Gregory	Moore	Nesbit	Martin	Webb	Franklin	Kjerstad	Goodheart
March 7	South Alabama	Opitz	Gregory	Moore	Nesbit	Martin	Webb	Franklin	Kjerstad	Goodheart
March 8	South Alabama	Opitz	Austin	Moore	Nesbit	Martin	Webb	Franklin	Kjerstad	Goodheart
March 10	Grand Canyon	Opitz	Austin	Moore	Nesbit	Martin	Webb	Franklin	Kjerstad	Goodheart
March 11	Grand Canyon	Opitz	Gregory	Moore	Nesbit	Martin	Matthews	Franklin	Kjerstad	Goodheart

GAME-BY-GAME BATTING ORDER || A



Date	Opposing team	1	2	3	4	5	6	7	8	9
Feb. 14	Eastern Illinois	Webb	Franklin	Kjerstad	Goodheart	Martin	Opitz	Austin	Nesbit	Moore
Feb. 15	Eastern Illinois	Webb	Franklin	Kjerstad	Goodheart	Martin	Nesbit	Austin	0pitz	Moore
Feb. 16	Eastern Illinois	Webb	Franklin	Kjerstad	Goodheart	Martin	Nesbit	Austin	Opitz	Moore
Feb. 20	Gonzaga	Webb	Kjerstad	Goodheart	Martin	Franklin	Nesbit	Opitz	Austin	Moore
Feb. 21	Gonzaga	Webb	Kjerstad	Goodheart	Martin	Franklin	Nesbit	Opitz	Austin	Moore
Feb. 22	Gonzaga	Gregory	Kjerstad	Goodheart	Martin	Opitz	Franklin	Austin	Moore	Nesbit
Feb. 23	Gonzaga	Webb	Kjerstad	Goodheart	Martin	Franklin	Tamez	Austin	Moore	Nesbit
Feb. 28	Oklahoma	Webb	Kjerstad	Goodheart	Martin	Franklin	0pitz	Austin	Moore	Nesbit
Feb. 29	Texas	Gregory	Franklin	Kjerstad	Goodheart	Opitz	Martin	Moore	Nesbit	Austin
March 1	Baylor	Gregory	Moore	Kjerstad	Goodheart	Franklin	0pitz	Webb	Nesbit	Austin
March 3	Illinois State	Webb	Moore	Kjerstad	Goodheart	Franklin	Martin	Tamez	Nesbit	Washington Jr.
March 6	South Alabama	Moore	Franklin	Kjerstad	Goodheart	Webb	Martin	Opitz	Nesbit	Gregory
March 7	South Alabama	Franklin	Kjerstad	Goodheart	Martin	Moore	Webb	Opitz	Nesbit	Gregory
March 8	South Alabama	Franklin	Kjerstad	Goodheart	Martin	Moore	Webb	Opitz	Nesbit	Austin
March 10	Grand Canyon	Franklin	Kjerstad	Goodheart	Martin	Webb	Opitz	Nesbit	Moore	Austin
March 11	Grand Canyon	Franklin	Kjerstad	Goodheart	Martin	Opitz	Matthews	Moore	Nesbit	Gregory



A || HOME RUN CHART

No.	Player	Gm#	Date	Opponent	Pitcher	On Base	Inn	Outs	Count	Score	Final
1.	C. Franklin	1	Feb 14	Eastern Illinois	Klein, W	.1	5	2	1-0	1-0	W 5-1
2.	H. Kjerstad	1	Feb 14	Eastern Illinois	Klein, W	0	5	2	3-1	3-0	W 5-1
3.	H. Kjerstad	1	Feb 14	Eastern Illinois	Cutts, B	0	7	2	1-2	4-1	W 5-1
4.	B. Webb	2	Feb 15	Eastern Illinois	Nicholson, T	* 0	1	0	1-1	0-0	W 10-1
5.	M. Goodheart	2	Feb 15	Eastern Illinois	Nicholson, T	.1	1	1	1-1	1-0	W 10-1
6.	H. Kjerstad	3	Feb 16	Eastern Illinois	Anshutz, F	2.	2	2	0-0	2-1	W 12-3
7.	H. Kjerstad	3	Feb 16	Eastern Illinois	Malatestinic	* 0	6	0	0-1	7-2	W 12-3
8.	C. Opitz	5	Feb 21	Gonzaga	HAAS, R	.1	7	2	2-2	7-3	W 9-3
9.	R. Moore	6	Feb 22	Gonzaga	JACOB, A	.1	6	2	3-2	3-0	W 5-0
10.	C. Franklin	7	Feb 23	Gonzaga	TROGRLIC-IVE	* 0	4	0	1-1	1-0	W 9-5
11.	C. Martin	7	Feb 23	Gonzaga	KEMPNER, W	* 0	5	0	2-1	5-3	W 9-5
12.	R. Moore	8	Feb 28	vs Oklahoma	Cavalli, C.	.1	5	1	1-2	0-2	L 3-6
13.	J. Nesbit	8	Feb 28	vs Oklahoma	Cavalli, C.	0	5	1	3-2	2-2	L 3-6
14.	H. Kjerstad	9	Feb 29	vs Texas	Madden	* 0	6	0	1-0	1-8	L 7-8
15.	M. Goodheart	12	Mar 06	South Alabama	Nightengale	* 0	5	0	0-0	3-10	L 6-13
16.	C. Austin	13	Mar 07	South Alabama	Yarborough	.1	6	0	2-1	10-2	W 15-2
17.	C Washington	13	Mar 07	South Alabama	Yarborough	.1	8	1	2-1	12-2	W 15-2
18.	C. Franklin	14	Mar 08	South Alabama	Booker	* 0	3	0	2-2	1-3	W 5-3
19.	H. Kjerstad	14	Mar 08	South Alabama	Michael	.1	9	2	2-2	3-3	W 5-3
20.	C. Martin	16	Mar 11	Grand Canyon	Barnes, Z	2.	1	1	0-1	0-2	W 10-9
21	M Goodheart	16	Mar 11	Grand Canyon	Hoskins C	0	6	2	1-1	6-5	W 10-9

^{* -} indicates lead-off home run

MISCELLANEOUS STATS || A

MISCELLANEOUS STATS

Hitting Streaks	Longest	Current
Heston Kjerstad	16	16
Christian Franklin	9	1
Braydon Webb	8	8
Robert Moore	8	2
Matt Goodheart	5	2
Casey Opitz	4	2
Jacob Nesbit	4	-
Casey Martin	3	1
Cole Austin	2	-
Dominic Tamez	2	-
Zack Gregory	2	-
Curtis Washington	1	-
Bryce Matthews	1	-

Reached Base Streaks	Longest	Current
Heston Kjerstad	16	16
Robert Moore	10	4
Christian Franklin	9	6
Casey Martin	8	1
Matt Goodheart	8	8
Braydon Webb	8	8
Cole Austin	6	-
Zack Gregory	5	1
Casey Opitz	5	2
Jacob Nesbit	4	2
Curtis Washington	3	3
Dominic Tamez	2	-
Bryce Matthews	2	2

Multiple Hit Games	2	3	4	5+	Tot
Heston Kjerstad	6	4	-	-	10
Christian Franklin	4	3	-	-	7
Robert Moore	4	2	-	-	6
Matt Goodheart	4	2	-	-	6
Braydon Webb	4	1	-	-	5
Casey Opitz	2	2	-	-	4
Casey Martin	2	1	1	-	4
Jacob Nesbit	2	1	-	-	3
Cole Austin	2	-	-	-	2
Zack Gregory	1	-	-	-	
Dominic Tamez	1	-	-	-	
TEAM	32	16	1	0	49
	_	_	_	_	
Multiple RBI Games	2	3	4	5+	Tot
Robert Moore	6	3	4	-	7
				5+ - 1	7
Robert Moore	6	1		-	7
Robert Moore Heston Kjerstad	6 2	1 2		-	7
Robert Moore Heston Kjerstad Matt Goodheart	6 2 2	1 2		-	7 5 2
Robert Moore Heston Kjerstad Matt Goodheart Casey Opitz	6 2 2 4	1 2		-	
Robert Moore Heston Kjerstad Matt Goodheart Casey Opitz Cole Austin	6 2 2 4 2	1 2 3 -	-	-	7 5 2 2 2 2
Robert Moore Heston Kjerstad Matt Goodheart Casey Opitz Cole Austin Jacob Nesbit	6 2 2 4 2	1 2 3 - -	-	-	7 5 2 2
Robert Moore Heston Kjerstad Matt Goodheart Casey Opitz Cole Austin Jacob Nesbit Casey Martin	6 2 2 4 2 2	1 2 3 - - 1	-	- 1 - - -	7 5 2 2 2 2
Robert Moore Heston Kjerstad Matt Goodheart Casey Opitz Cole Austin Jacob Nesbit Casey Martin Christian Franklin	6 2 2 4 2 2 -	1 2 3 - - 1	-	- 1 - - -	7 5 2 2 2 2
Robert Moore Heston Kjerstad Matt Goodheart Casey Opitz Cole Austin Jacob Nesbit Casey Martin Christian Franklin Curtis Washington	6 2 2 4 2 2 - 2	1 2 3 - - 1	-	- 1 - - -	7 5 2 2 2 2

STARTERS SUMMARY

Player	GS	р	С	1b	2b	3b	SS	lf	cf	rf	of	dh	1st	2nd	3rd	4th	5th	6th	7th	8th	9th
R. Moore	16				15		1						1	2			2		2	4	5
M. Goodhear	t16											16			9	7					
C. Franklin	16								16				4	5			6	1			
H. Kjerstad	16			2						14				9	7						
J. Nesbit	16				1	15												4	1	8	3
C. Martin	15						15									9	3	3			
C. Opitz	14		14														3	4	5	2	
B. Webb	13							13					8				2	2	1		
C. Austin	12			11		1													6	2	4
Z. Gregory	6			3				2		1			3								3
P. Wicklander	r 4	4																			
K. Ramage	3	3																			
C. Noland	3	3																			
B. Adams	2	2																			
D. Tamez	2		2															1	1		
C. Bolden	2	2																			
Washington	1									1											1
K. Kopps	1	1																			
W. McEntire	1	1																			
B. Matthews	1							1										1			





A || PROGRAM HISTORY

Few schools in America enjoy as rich a history as that of the Arkansas Razorback baseball program. With nine College World Series appearances - including national runner-up finishes in 1979 and 2018 - and 31 NCAA postseason appearances to its credit, the University of Arkansas has long been considered one of the nation's elite programs.

Entering their 99th season of play in 2021, the Razorbacks fielded their first team in 1897. Arkansas played for 24 years before seeing its team discontinued from 1930 to 1946. Hugo Bezdek, E.T. Pickering, T.T. McConnell, Claude Watts, Norman Coyle and Francis Schmidt served as coaches during the early days of the program. All but Watts and Coyle also served as head football coaches at the university.

The Razorbacks got back in the baseball business again in 1947 with Deke Brackett serving the first of three seasons as head coach. It was in 1950, with Razorback athletic trainer Bill Ferrell taking the reins, that modern day interest in the sport ignited for the first time. Though compiling only a 139-149 record during his 16-year tenure, the foundation was laid for what was to come.

Wayne Robbins took over for the popular Ferrell in 1966 and coached four seasons, going 50-51. His successor was a fiery young coach from Wisconsin who would eventually build the program into one of national prominence.

Norm DeBriyn was hired by Arkansas Athletics Director George Cole in 1970 and charged with making the Razorbacks competitive on a conference and national level. Arkansas baseball had not been a baseball-playing member of a league since dropping out of Southwest Conference play in 1926. One of DeBriyn's first tasks was to resume a SWC schedule, a feat which was accomplished in time for the 1974 season. His teams proved competitive in one of the nation's toughest baseball leagues and Arkansas would end up qualifying for 14 of the 15 SWC Tournaments held during the Razorbacks' membership in the league.

The Razorbacks became competitive on a larger scale as well under DeBriyn. Arkansas participated in its first NCAA postseason in 1973, DeBriyn's fourth season, and made its first trip to the NCAA College World Series in just his 10th campaign.

That trip to Omaha in 1979 saw the Razorbacks finish as national runners-up to Cal State Fullerton.

In his final season as coach in 2002, DeBriyn guided Arkansas to an NCAA Super Regional after winning the Wichita Regional with a perfect 3-0 mark. The Razorbacks came within two runs of advancing to their fifth NCAA College World Series, losing the Super Regional two games to one to host Clemson.

A new chapter in Arkansas baseball history began in 2003 when former Razorback player and graduate assistant coach Dave Van Horn was named head coach after DeBriyn retired. Since taking over at his alma mater, Van Horn has continued to grow the Razorback program with trips to the College World Series in 2004, 2009, 2012, 2015 and 2018, 15 NCAA Tournament berths and six super regional appearances in his first 16 seasons.



Head coach Norm DeBriyn led the Razorbacks to their first SEC title in 1999. In his career, he guided Arkansas to three conference titles combined in the SWC and SEC.



With the installation of lights at George Cole Field, Arkansas was able to host its first night game and the Southwest Conference Tournament in 1985.

Facilities have played an important role in the history of Razorback baseball. Upon DeBriyn's arrival, the Razorbacks were playing games at the run-down and disheveled Washington County Fairgrounds field barely fit for pasture land. By 1975, Arkansas had moved into George Cole Field, one of the few college ballparks in the country with an artificial playing surface. The park gave the program immediate respectability and Arkansas would advance five times to NCAA postseason play and twice to the NCAA College World Series in its first decade in the park.

Lights were added in 1985 with the help of former standouts Kevin McReynolds, Johnny Ray and Tim Lollar, a move that again advanced the program to another level.

George Cole Field was the site of the Razorback baseball program's coming of age. The Razorbacks would go 567-142-2 at the facility for a winning percentage of .799. It was the site of the school's first league tournament championship, in 1985, and home to a parade of all-conference and All-America players. McReynolds, Ray, Lollar and Tom Pagnozzi - some of the first Razorbacks to make a significant impact in Major League Baseball - were just a few of many DeBriyn pupils who honed their skills at George Cole Field and went on to excel in the majors.

Although he retired following the 2002 season, the magic continued with DeBriyn's subtle influence on the lives of Charlie Baum and Willard and Pat Walker families, key contributors to perhaps the crowning achievement of DeBriyn's tenure - Baum Stadium at George Cole Field.

The 8,237-seat stadium, which can accommodate a crowd of 10,737, is unparalleled in the country in form and function and moved the program to an even higher level of achievement.

Designed by the nationally acclaimed firm HOK, designers of such jewels as Oriole Park at Camden Yards, Coors Field and Progressive Field, Baum Stadium at George Cole Field played host to its first game on April 13, 1996, as a crowd of 3,328 saw the Razorbacks defeat Auburn in a doubleheader sweep.

Named the best college baseball facility in the nation by Baseball America in 1998 and 2018, the stadium has ignited the interest of Razorback fans throughout the region and helped Arkansas lead the nation in tickets sold in 2007 with 8,069 per game and set a then-NCAA record in the process.

Since 2004, the Hogs' second season under Van Horn, Arkansas has ranked in the top-five nationally in average attendance each year, bringing in 7,633 fans per game.

Another crown jewel of Razorback baseball is the new Fowler Family Baseball and Track Training Center. The 52,000 square-foot climate-controlled indoor facility opened in the fall of 2014 and includes a full-size practice infield that is suitable for live hitting, fielding and base running. The facility also includes four batting cages and protective netting around the facility to ensure safe activity and observation while taking protective measures toward the facility structure.

PROGRAM HISTORY ||



Arkansas baseball is not just about those who have been able to play the game for a living. The Razorbacks have produced 93 all-conference selections (all since 1976 when Bill Montgomery was named All-Southwest Conference), 27 All-America picks (Lollar was the first in 1978), 22 freshman All-America selections, 59 conference all-tournament selections, four conference titles (1989, 1990, 1999, 2004), one conference tournament championship and 11 NCAA Regional Tournament championships.

Since joining the SEC in 1992, Arkansas has already placed 53 players on All-SEC lists. Throughout the years, 59 former Razorbacks have played in the big leagues and eight were major league first-round draft picks in McReynolds (1981), Jeff King (1986), David Walling (1999), Nick Schmidt (2007), Logan Forsythe (2008), Zack Cox (2010), Ryne Stanek (2013) and Andrew Benintendi (2015).

Many former Razorbacks have given something back to the program that helped propel them to the professional ranks, but none so much as the all-star catcher Tom Pagnozzi. In addition to contributing the funds which made possible the Razorback clubhouse that bears his name, the annual Tom Pagnozzi Invitational Golf Tournament and surrounding events raise thousands of dollars each year for the Arkansas baseball program.

Memorable moments of Arkansas baseball vary with the observer. Arkansas' first NCAA postseason appearance in 1973 at Arlington Stadium in Arlington, Texas, will long be considered a watershed moment for DeBriyn's program. Though the Razorbacks lost two straight, it was a signal the program had arrived. Just six years later, the Razorbacks raced through the NCAA East Regional in Tallahassee, Florida, in four games to advance to the College World Series in Omaha, Nebraska, for the first time.

Three more wins in the then-true double elimination event put Arkansas in the championship game against Cal State Fullerton. Fullerton, playing with one loss, won the first championship game, 13-10, to force a winner-take-all rematch. Fullerton won that one 2-1, sending the disappointed Razorbacks home with the national runner-up trophy.

A third-place finish at the 1985 CWS also saw the Razorbacks go through Tallahassee and started a five-year stretch in which Arkansas advanced to Omaha three times, each time on an odd year. Fifth-place finishes in 1987 and 1989 were outstanding achievements for those teams.

Arkansas played host to its first Southwest Conference Tournament in 1985, winning three straight games at George Cole Field with an opening win over Baylor and

back-to-back victories over rival Texas. It was another example of facilities playing a role in the program's success - only the addition of lights that season enabled the school to snare the tournament host honor from traditional sites Texas and Texas A&M.

Memorable moments are hard to narrow to such a small space but would include some hard-to-forget home runs and pitching performances. Ralph Kraus ushered in the school's first night game in classic style with a home run in the bottom of the ninth inning to defeat Texas before thousands in 1985.

There have been 13 no-hitters in school history, the most recent by the combination of Dominic Taccolini, Matt Cronin, and Josh Alberius in the 2017 SEC Tournament. They blanked Auburn to join former Razorbacks Rich Erwin (1976), David Rhodes (1977), Scott Glanz (1982), Tim Deitz (1983), Fred Faust (1984), Steve Parker (1986), Dennis Fletcher-Tim Sherrill-Tim Peters (1987), Brian Cook-Brian Dennison (1991), Todd Abbott (1994), Richie Nye (1996), Scott Roehl (2001), and Nick Schmidt-Brian McLelland, Devin Collis (2006) as no-hit specialists.

Another Nye helped the Razorbacks make history again on the final day of the 1999 regular season. Rodney Nye homered in each of his first three trips to the plate to help the Razorbacks to a victory that gave UA its first SEC Western Division and overall titles.

Baum Stadium has already seen its share of memorable games in its short lifespan, such as Arkansas' 11-run rally to beat South Carolina, 17-16, in 1998 and a 16-0 win over Eastern Illinois in which David Walling fanned 16 batters to help give Norm DeBriyn his 1,000th career victory.

In 1999, the Razorbacks took their home field advantage to a new level, going 14-1 in home SEC games and ending the season with 13 consecutive conference victories at the facility. The solid play in home league games helped the Razorbacks earn division and overall league titles and brought an NCAA regional to the UA campus for the first time in school history.

In 2004, Arkansas duplicated the feat again earning a share of the SEC crown and topping the SEC West. Picked last in the division to begin the season, head coach Dave Van Horn guided this gritty bunch of Razorbacks to their second league title since joining the SEC. For their efforts, Arkansas earned a coveted national seed in the NCAA Tournament draw and hosted its second regional in school history.

The Razorbacks hosted, at the time, the largest attended NCAA Regional as 38,773 fans packed Baum Stadium for the three-day event. Arkansas didn't disappoint, although it took a historic comeback to send the home crowd away happy.



Former Razorbacks Ronn Reynolds, Kevin McReynolds, Tim Lollar and Johnny Ray with long-time Arkansas head coach Norm DeBriyn (middle). All four #ProHogs played in the Major Leagues for at least six years and each played in at least 100 games or more during thier careers.

A || PROGRAM HISTORY



Arkansas clinched its eighth trip to the College World Series in 2015 after defeating Missouri State in game three of the NCAA Fayetteville Super Regional. Arkansas won 21 of its final 29 games that year to reach its 14th-straight NCAA Tournament. In game two of the Super Regional, fans set a single-game Baum Stadium attendance record (12,167) that still stands today.

Down to its last out in an elimination game against Wichita State, Arkansas got a grand slam from junior catcher Brady Toops to complete an improbable 11-9 comeback win against Wichita State. Arkansas held off the Shockers, 4-3, in the regional final to secure the school's first-ever NCAA Super Regional.

The following weekend, Arkansas dominated No. 12 Florida State in a two-game sweep of the Seminoles televised nationally by ESPN. Razorback fans set a new NCAA record for super regional attendance at an on-campus venue drawing 9,338 on Friday and 10,027 on Saturday. With the 4-2 win in game two, Arkansas clinched its fifth College World Series berth.

During the 2009 regular season, Arkansas earned its first No. 1 ranking and defeated Arizona State in front of a then-Baum-record 11,014 fans in the facility's first matchup between top-ranked teams; the Sun Devils were also ranked No. 1 at the time in other national polls.

That same year, the Hogs swept through the Norman Regional and Tallahassee Super Regional, upsetting national seeds Oklahoma and Florida State, respectively, to earn the program's sixth trip to Omaha.

On college baseball's grandest stage at historic Rosenblatt Stadium, Arkansas split its first two games of the 2009 College World Series, besting Cal State Fullerton and then losing to LSU. The Razorbacks found themselves one out away from elimination against Virginia before Brett Eibner lifted a two-run shot to left field to tie the game. Arkansas went on to win the instant classic, 4-3, in 12 innings, and finished the series in third place.

The Razorbacks reached the College World Series for the third time under Van Horn in 2012 as Arkansas put together a memorable postseason run that saw them down old SWC rivals Rice and Baylor on their home fields. Arkansas opened its tournament run in Houston as it defeated Sam Houston State twice and downed eighth-ranked Rice in a 1-0 shutout.

The next week, Arkansas returned to the state of Texas and faced No. 4 national seed Baylor. After dropping the opener of the Super Regional, Arkansas responded by winning the next two games to punch its ticket to Omaha.

A scoreless game until the top of the 10th inning, Arkansas broke through on Jake Wise's RBI single, scoring Brian Anderson. Randall Fant, Nolan Sanburn, Brandon

Moore, Trent Daniel and Colby Suggs combined to shut down the high-powered Baylor offense and send Arkansas to Omaha.

In the College World Series, the Razorbacks opened by winning its first two games, defeating Kent State, 8-1, in the opener and then downing South Carolina, 2-1, to snap the Gamecocks' 22-game NCAA postseason win streak. Arkansas would finish tied for third in the CWS after eventual-runner up South Carolina defeated the Razorbacks twice.

The 2015 season saw the greatest individual performance ever by an Arkansas baseball player as outfielder Andrew Benintendi became the first Razorback to win the Golden Spikes Award given to the national player of the year. The sophomore wowed the crowds at Baum Stadium as he became just the third player in SEC history to lead the league in home runs (20) and batting average (.376).

With the help of Benintendi, Arkansas had an improbable run culminating in one of the most memorable seasons in Razorback history. Entering April at 14-14, Arkansas went on a tear, going 21-8 in its final 29 games and earned a two-seed in the NCAA Tournament.

Arkansas headed to the Stillwater Regional and cruised through, winning all three games they played. The Hogs won the Regional and won the right to host a Super Regional the following week against national-seed Missouri State.

The Razorbacks split the first two games of the Fayetteville Super Regional setting up a winner-take-all third game. Behind a raucous and stadium-record crowd of 12,167 fans, first team All-SEC closer Zach Jackson took the mound with a one run lead and 11 outs standing between the Razorbacks and Omaha. Jackson retired 11 straight, including a series-ending strikeout that sent Baum Stadium into hysteria and the Razorbacks to the College World Series for the third time in the past seven years.

Arkansas continued its trend of making it to Omaha every three seasons as it returned to the College World Series in 2018, the fifth time under head coach Dave Van Horn and ninth time overall. In turn, the Razorbacks made its deepest run since 1979.

The road to its ninth College World Series was not easy as Arkansas' regular-season schedule was, arguably, the toughest in the nation. The Hogs faced four of the seven other teams (Mississippi State, Florida, Texas, Texas Tech) that made the CWS

PROGRAM HISTORY ||



field and went on to win 35 games at home, never losing a series at Baum Stadium in the process.

For the third time in its history, Arkansas was awarded a national seed (No. 5) for the NCAA Tournament ultimately giving it home field advantage all the way to the College World Series. The Hogs won three-straight games in the regional and two of three games in the Super Regional against SEC foe, South Carolina to earn the coveted spot in Omaha. The fans responded with the opportunity of having postseason baseball at Baum Stadium, making it the highest attended regional and super regional for 2018.

In Omaha, the Razorbacks won their first three games of the series, defeating Texas, Texas Tech and Florida to earn its first trip to the CWS final since 1979. Arkansas won game one of the final against Oregon State, 4-1, utilizing another stellar pitching performance from junior Blaine Knight, who ended his Razorback career setting the Arkansas single-season record for wins with a perfect 14-0 record. His closer, Matt Cronin, also set the Arkansas single-season saves record (14) in the same game.

Arkansas came within one strike of winning its first national championship in game two against Oregon State, but the Beavers scored three runs in the ninth inning and claimed game three the next day to give Arkansas its second national runner-up trophy in school history.

For the first time in program history, the Razorbacks secured a trip to the College World Series in back-to-back seasons, reaching the promised land in 2019. The Hogs rode a 41-17 overall record and a 20-10 mark in SEC play to a West Division title and a No. 5 National Seed, ensuring the Road to Omaha continued to run through Fayetteville.

In Regional action, Arkansas made light work of Central Connecticut State (11-5) and TCU twice (3-1 & 6-0) to move on to Super Regional play, where a familiar foe awaited them. Arkansas got the privilege of facing Ole Miss for the sixth, seventh & eighth times in 2019, taking games one & three by scores of 11-2 & 14-1 to earn the program's 10th trip to the College World Series.

Despite a shortened season in 2020, the Hogs still found ways to make it a memorable one. Arkansas started out 7-0 with sweeps over Eastern Illinois and



Head coach Dave Van Horn has reached the College World Series eight times in his career, six with Arkansas. His eight trips to Omaha is tied for the most of any active coach in the nation.


Gonzaga, which included an Opening Day 11-strikeout performance from Connor Noland. In the finale against South Alabama, Heston Kjerstad hit the program's first walk-off home run exactly seven years to the day on March 8, 2013. The final game of the season was also a milestone game, as a wild 10-9 victory over Grand Canyon gave Dave Van Horn his 700th as head coach of the Razorbacks.

A rich history with legendary players, coaches and games make Arkansas baseball a unique and treasured program. With Baum-Walker Stadium as a backdrop for the Razorbacks' continued competition in the toughest league in the nation, Arkansas baseball promises to bring fans many more great moments for many years to come.



A

|| 1979 COLLEGE WORLD SERIES



RAZORBACKS FINISH SECOND IN FIRST CWS APPEARANCE

Overall Record: 49-15 | SWC Record: 19-5

SWC Finish: 2nd

SWC Tournament Finish: 2nd College World Series Finish: 2nd All-America Selections: Ronn Reynolds, C CWS All-Tournament Team: Marc Brumble, OF

All-SWC Selections: Steve Krueger, LHP; Johnny Ray, 2B; Ronn Reynolds, C; Ed Wallace, 1B **All-SWC Tournament Selections:** Marc Brumble, OF; John Hennell, 1B; Johnny Ray, 2B; Ronn

Reynolds, C; Scott Tabor, P; Larry Wallace, SS

1979 Roster

Head Coach: Norm DeBriyn

Assistant Coaches: Doug Clark, Tom Hilton, Ban Ormsby

Name	Pos.	Yr.	Hometown (Last School)
Tim Alexander	RHP	So.	Ft. Smith, Ark. (Southside)
Jeff Ash	OF	Jr.	Shawnee Mission, Kan. (North)
Donald Atkins	INF/OF	Fr.	Little Rock, Ark. (Parkview)
Bill Bakewell	RHP	Sr.	Tulsa, Okla. (Hale)
Powell Bowers	2B	Fr.	Mt. Pleasant, Texas (Mt. Pleasant)
Jeff Boyd	RHP	Jr.	Springfield, Mo. (Glendale)
Marc Brumble	OF	Sr.	Tulsa, Okla. (Hale)
Mark Bulgarelli	С	Sr.	Littleton, Colo. (Arapahoe)
Randal Carter	SS/3B	Jr.	Springfield, Mo. (Hillcrest)
Tim Clancy	C/1B	Jr.	Tulsa, Okla. (Bishop Kelley)
Steve Coker	3B	So.	Fayetteville, Ark. (Fayetteville)
Chris Day	LHP	So.	Houston, Texas (Sharpstown)
Rich Erwin	RHP	Sr.	Littleton, Colo. (Littleton)
Kevin Grover	LHP	Fr.	Janesville, Wis. (Craig)
Bill Grubb	INF/OF	Jr.	Tulsa, Okla. (Hale)
Jeff Haun	INF	Fr.	Overland Park, Kan. (South)
John Hennell	1B	Jr.	Ashland, Wis. (Ashland)
Stuart Huchingson	RHP	Fr.	West Memphis, Ark. (West Memphis)
Jeff Huddleston	RHP	So.	Texarkana, Texas (Liberty)
Albert Jiron	SS	Fr.	Lakewood, Colo. (Bear Creek)
Danny Johnson	RHP	Fr.	Pine Bluff, Ark. (Watson Chapel)
Rob Kauffman	3B	Jr.	Tulsa, Okla. (Hale)
Mike Kreymborg	RHP	Fr.	Tulsa, Okla. (Bishop Kelley)
Dave King	OF	Jr.	Elkins, Ark. (Elkins)
Steve Krueger	LHP	Jr.	Topeka, Kan. (West)
Bruce Lahay	LHP	So.	St. Louis, Mo. (Oakville)
Mike Martin	OF	Sr.	Moore, Okla. (Moore)
Dale McDaniel	RHP	Jr.	Kansas City, Mo. (Hickman)
Pat McGurk	RHP	Jr.	Muskogee, Okla. (Muskogee)
Bob McHale	RHP	Jr.	Tobyhanna, Pa. (Pocono)
Kevin McReynolds	OF	Fr.	North Little Rock, Ark. (Sylvan Hills)
Kevin Radford	2B	Jr.	Tulsa, Okla. (Memorial)
Johhny Ray	2B	Sr.	Chouteau, Okla. (Chouteau)
Ronn Reynolds	С	Jr.	Wichita, Kan. (Southeast)
Rickey Riddley	OF	Jr.	Hot Springs, Ark. (Hot Springs)
Billy Schock	RHP	Fr.	Deer Park, Texas (Deer Park)
John Stanley	LHP	Jr.	Little Rock, Ark. (Hall)
Scott Tabor	RHP	Fr.	Little Rock, Ark. (McClellan)
Ed Wallace	LHP	Sr.	Florissant, Mo. (McClure)
Larry Wallace	2B/SS	Sr.	Pine Bluff, Ark. (Pine Bluff)
Manual Warrior	RHP	Sr.	Sapulpa, Okla. (Kellyville)
Ron Waymire	RHP	Jr.	Tulsa, Okla. (Cascia Hall)
Andy White	RHP	So.	Newport, Ark. (Newport)
Luis Zambrana	OF	So.	Carolina, Puerto Rico



1979 Results

1979 Res	ults		
Date	Result	Opponent	Location
2/23	W, 7-1	William Jewell	Fayetteville
2/23	W, 13-2	William Jewell	Fayetteville
2/27	W, 5-0	Missouri Southern	Fayetteville
2/27	W, 3-2	Missouri Southern	Fayetteville
3/2	W, 2-0	Texas*	Fayetteville
3/3	L, 3-2	Texas*	Fayetteville
3/3	L, 1-0	Texas*	Fayetteville
3/4	L, 3-2	Southern Illinois	Fayetteville
3/4	L, 18-5	Southern Illinois	Fayetteville
3/5	W, 5-0	Southwest Baptist	Fayetteville
3/5 3/6	W, 9-2 W, 4-1	Southwest Baptist Tulsa	Fayetteville Fayetteville
3/6	W, 4-1 W. 8-1	Tulsa	Fayetteville
3/9	W, 6-3	Rice*	Houston, Texas
3/10	W, 7-2	Rice*	Houston, Texas
3/10	W, 12-3	Rice*	Houston, Texas
3/16	W, 12-1	Baylor*	Fayetteville
3/17	W, 5-1	Baylor*	Fayetteville
3/17	L, 4-0	Baylor*	Fayetteville
3/19	W, 13-0	Missouri Western	Fayetteville
3/19	W, 7-6 (11)	Missouri Western	Fayetteville
3/23	W, 7-1	TCU*	Fort Worth, Texas
3/24	W, 10-1	TCU*	Fort Worth, Texas
3/24	W, 9-4	TCU*	Fort Worth, Texas
3/26	W, 6-2	Eastern Michigan	Fayetteville
3/26	W, 1-0	Eastern Michigan	Fayetteville
3/27	W, 7-4	lowa	Fayetteville
3/27	W, 6-0	Eastern Michigan	Fayetteville
3/30	W, 3-1	SMU*	Fayetteville
3/31	W, 3-1	SMU*	Fayetteville
3/31	W, 9-2	SMU*	Fayetteville
4/3	W, 5-1	SMS	Fayetteville
4/3	W, 4-3	SMS Toyon Took*	Fayetteville
4/6 4/7	L, 9-8	Texas Tech* Texas Tech*	Lubbock, Texas Lubbock, Texas
4/7	W, 6-2 W, 12-9	Texas Tech*	Lubbock, Texas
4/13	W, 4-0	South Dakota	Fayetteville
4/13	W, 7-0	South Dakota	Fayetteville
4/14	W, 7-1	South Dakota	Fayetteville
4/14	W, 8-1	South Dakota	Fayetteville
4/17	L, 5-2	Oral Roberts	Tulsa, Okla.
4/20	W, 5-3	Houston*	Fayetteville
4/21	W, 3-0	Houston*	Fayetteville
4/21	W, 11-10 (8)	Houston*	Fayetteville
4/27	L, 6-0	Texas A&M*	College Station, Texas
4/28	W, 2-0 (11)	Texas A&M*	College Station, Texas
4/28	W, 9-1	Texas A&M*	College Station, Texas
4/30	L, 9-8	Missouri Southern	Joplin, Mo.
4/30	W, 6-5	Missouri Southern	Joplin, Mo.
5/4	L, 7-6	Wichita State	Wichita, Kan.
5/4	L, 5-4	Wichita State	Wichita, Kan.
5/12	W, 6-1	Baylor!	Austin, Texas
5/13	L, 6-2	Texas!	Austin, Texas
5/14	W, 6-2	Texas A&M!	Austin, Texas
5/14 E/2E	L, 12-6 W, 12-11	Texas! George Washington+	Austin, Texas
5/25		Florida+	Tallahassee, Fla.
5/26 5/26	W, 9-1 W, 8-6	Delaware+	Tallahassee, Fla. Tallahassee, Fla.
5/27	W, 4-3	Delaware+	Tallahassee, Fla.
6/1	w, 4-3 W, 5-4	Pepperdine#	Omaha, Neb.
6/3	W, 10-3	Arizona#	Omaha, Neb.
6/5	W, 9-4	Texas#	Omaha, Neb.
6/6	L, 13-10	Cal State Fullerton#	Omaha, Neb.
6/8	L, 2-1	Cal State Fullerton#	Omaha, Neb.
			, 11001

^{* -} SWC Game; ! - SWC Tournament; + - NCAA East Regional;

- College World Series

1985 COLLEGE WORLD SERIES ||







RAZORBACKS WIN 51 GAMES, FINISH THIRD AT CWS

Overall Record: 51-15 | SWC Record: 13-7

SWC Finish: 3rd

SWC Tournament Finish: 1st College World Series Finish: 3rd All-America Selections: Mike Loggins, OF

CWS All-Tournament Team: Jeff King, 3B; Ralph Kraus, OF

All-SWC Selections: Tim Deitz, P; Fred Farwell, P; Jeff King, 3B; Mike Loggins, OF;

Norm Roberts, OF

All-SWC Tournament Selections: Tim Deitz, P; Fred Farwell, P; Jeff King, 3B; Mike Loggins, OF;

Dave Patterson, 1B (MVP); Norm Roberts, OF; Doyle Wilson, C

1985 Roster

Head Coach: Norm DeBriyn

Assistant Coaches: Doug Clark, Dave Jorn, Rex Dickerson (GA), Rude Garcia (GA),

Dave Van Horn (GA)

Name	Pos.	Yr.	Hometown (Last School)
Joe Blair	2B	Fr.	Orlando, Fla. (Bishop)
Kevin Campbell	RHP	So.	Des Arc, Ark. (Des Arc)
Dera Clark	RHP	So.	Artesia, N.M. (Artesia)
Steve Clements	0F	Sr.	Vancouver, British Columbia (S. Idaho JC)
Jay Cleveland	RHP	So.	Amarillo, Texas (UTEP)
Tim Deitz	RHP	Jr.	Tulsa, Okla. (Hale)
Joe DiLeo	INF	Fr.	Scranton, Pa. (Central)
Bobby Joe Edmonds	0F	So.	St. Louis, Mo. (Luthern North)
Fred Farwell	LHP	Jr.	Nashua, N.H. (Crowder JC)
Fred Faust	RHP	Jr.	Fayetteville, Ark. (Fayetteville)
David Ferrell	2B	Jr.	West Fork, Ark. (Northark JC)
Chris Flake	0F	Fr.	North Little Rock, Ark. (Northeast)
Rob Gee	LHP	Jr.	North Little Rock, Ark. (Westark JC)
Ray Harris	LHP	Fr.	Jacksonville, Ark. (Jacksonville)
Jim Hartman	OF	Fr.	Bedford, Texas (Trinity)
Keith Helton	LHP	So.	North Little Rock, Ark. (Ole Main)
Howard Hilton	RHP	Sr.	Oxnard, Calif. (Oxnard JC)
Rick Huntze	RHP	Sr.	Tulsa, Okla. (Bacone JC)
Mark Jackson	OF	Jr.	North Little Rock, Ark. (Northeast)
Joe Jakonczuk	1B	Fr.	Cabot, Ark. (Cabot)
Kevin Kee	RHP	Fr.	Wichita Falls, Texas (Hirschi)
Keith Kerns	2B	Jr.	Salina, Okla. (Bacone JC)
Jeff King	3B	So.	Colorado Springs, Colo. (Rampart)
Ralph Kraus	1B/0F	Jr.	Plano, Texas (Plano)
Jim Kremers	INF	Fr.	North Little Rock, Ark. (Catholic)
Mike Loggins	OF	Jr.	Crossett, Ark. (Crossett)
Chris Lusker	С	Jr.	Pittsburg, Kan. (Labette JC)
Ron Meilleur	RHP	Fr.	Winnipeg, Canada (Winnipeg)
Gary Murphy	RHP	Jr.	Hazleton, Pa. (Luzerne JC)
Greg Murtha	С	Fr.	Little Rock, Ark. (Westark JC)
David Patterson	INF	Jr.	Ventura, Calif. (Ventura JC)
Tony Peters	С	Jr.	Nicholson, Pa. (Lackawanna)
Pat Rice	RHP	Jr.	Colorado Springs, Colo. (Academy)
Derrick Richardson	INF	Sr.	Fort Smith, Ark. (Northside)
Norm Roberts	0F	Sr.	Texarkana, Texas (Texas)
Ellis Roby	SS	Jr.	North Little Rock, Ark. (Ole Main)
Doyle Wilson	С	Jr.	Chandler, Ariz. (Mesa JC)


1985 Results

Date	Result	Opponent	Location
2/9	L, 5-2	Miami (Fla.)	Coral Gables, Fla.
2/9	L, 2-1	Miami (Fla.)	Coral Gables, Fla.
2/10	L, 4-0	Miami (Fla.)	Coral Gables, Fla.
2/16	W, 4-0	Oklahoma City	Fayetteville
2/16	W, 20-13	Oklahoma City	Fayetteville
2/17	W, 5-2	Oklahoma City	Fayetteville
2/22	W, 5-1	Kansas State	Fayetteville
2/25	W, 12-1	Missouri Southern	Fayetteville
2/25	W, 8-3	Missouri Southern	Fayetteville
3/1	W, 15-4	Lubbock Christian	Fayetteville
3/2	W, 15-1	Lubbock Christian	Fayetteville
3/2	W, 4-1	Lubbock Christian	Fayetteville
3/3	W, 11-3	Northwest Missouri State	Fayetteville
3/4	W, 18-8	Northeast Missouri State	Fayetteville
3/5	W, 15-6	Southeast Oklahoma State	Fayetteville
3/8	W, 9-7	Indiana State	Fayetteville
3/9	W, 7-2	Indiana State	Fayetteville
3/9	W, 3-1	Indiana State	Fayetteville
3/17	W, 8-4	Rice*	Houston, Texas
3/17	L, 13-2	Rice*	Houston, Texas
3/18	W, 10-0	Missouri Western	Fayetteville
3/18	W, 4-0	Missouri Western	Fayetteville
3/19	W, 4-3	School of the Ozarks	Fayetteville
3/19	W, 6-0	School of the Ozarks	Fayetteville
3/22	W, 5-4	Texas*	Fayetteville
3/23	W, 2-1	Texas*	Fayetteville
3/23	L, 13-3	Texas*	Fayetteville
3/26	L, 3-1	Oklahoma State	Stillwater, Okla.
3/29	L, 6-2	Texas A&M*	College Station, Texas
3/31	W, 6-4	Texas A&M*	College Station, Texas
3/31	W, 15-4	Texas A&M*	College Station, Texas
4/2	L, 6-14	Oklahoma State	Fayetteville
4/5	W, 16-12	Houston*	Fayetteville
4/6	W, 5-4	Houston*	Fayetteville
4/6	L, 10-9	Houston*	Fayetteville
4/12	W, 14-4	Texas Tech*	Lubbock, Texas
4/13	W, 14-11	Texas Tech*	Lubbock, Texas
4/13 4/16	W, 22-5 W. 6-5	Texas Tech*	Lubbock, Texas
	W, 6-5 W, 19-7	SMS TCU*	Fayetteville
4/19 4/20			Fort Worth, Texas
4/20	L, 4-3 W, 12-6	TCU* TCU*	Fort Worth, Texas Fort Worth, Texas
4/26			
4/27	L, 7-6	Baylor*	Fayetteville
4/27	W, 5-4 L. 11-8	Baylor*	Fayetteville
4/30	L, 11 6	Baylor* Mississippi State	Fayetteville Greenville, Miss.
5/1	W, 13-1	Mississippi State	Little Rock, Ark.
5/3	W, 10-4	Kansas	Fayetteville
5/4	W, 10-4 W, 6-5	Kansas	· ·
5/4	W, 6-2	Kansas	Fayetteville Fayetteville
5/6	W, 6-2 W, 14-4	Oklahoma Christian	Fayetteville
5/9		Oral Roberts	Fayetteville
5/10	W, 6-4 W, 5-1	Oral Roberts	Fayetteville
5/10	W, 9-5	Oral Roberts	Tulsa, Okla.
5/15	W, 9-3 W, 11-2	Louisiana-Lafayette!	Fayetteville
5/17	W, 11 2 W, 6-4	Baylor!	Fayetteville
5/18	W, 0 4 W, 9-5	Texas!	Fayetteville
5/19	W, 9-5 W, 10-6	Texas!	Fayetteville
5/23	W, 10-6 W, 20-13	Eastern Kentucky+	Tallahassee, Fla.
5/23		George Mason+	
	W, 13-9 W 7-6	Florida State+	Tallahassee, Fla. Tallahassee, Fla.
5/25	W, 7-6		
5/26	W, 7-5 W 1-0	Georgia Tech+	Tallahassee, Fla.
5/31	W, 1-0	South Carolina#	Omaha, Neb.
6/3	L, 5-4	Mississippi State#	Omaha, Neb.
	W 1∩_1	Ctanford#	
6/6 6/8	W, 10-4 L, 8-7	Stanford# Texas#	Omaha, Neb. Omaha, Neb.

^{* -} SWC Game; ! - SWC Tournament; + - NCAA South II Regional; # - College World Series

A

|| 1987 COLLEGE WORLD SERIES



RAZORBACKS MAKE 3RD CWS APPEARANCE, FINISH 5TH

Overall Record: 51-16 | SWC Record: 17-4

SWC Finish: 2nd

SWC Tournament Finish: 2nd College World Series Finish: 5th All-America Selections: Andy Skeels, C CWS All-Tournament Team: None

All-SWC Selections: Bobby Edwards, P; Tim Peters, P; Andy Skeels, C

All-SWC Tournament Selections: Andy Skeels, C

1987 Roster

Head Coach: Norm DeBriyn

Assistant Coaches: Doug Clark, Dave Jorn, Dave Van Horn (GA), Jerry Pufall (GA)

Name	Pos.	Yr.	Hometown (Last School)
Jim Anderson	C/OF	Fr.	St. Louis, Mo. (Lindbergh)
Bob Bailey	INF	Fr.	Newport, Ark. (Newport)
Randy Bobb	1B	Jr.	Broken Arrow, Okla. (Broken Arrow)
Jim Calhoon	INF	Fr.	Jacksonville, Ark. (Jacksonville)
Dan Campbell	OF	Jr.	Palos Verdes, Calif. (L.A. Harbor JC)
Kyle Caple	С	Fr.	Plano, Texas (Plano)
Bubba Carpenter	OF/LHP	Fr.	Winslow, Ark. (West Fork)
John Cebuhar	LHP	Jr.	Tulsa, Okla. (East Oklahoma JC)
Jay Cleveland	RHP	Sr.	Amarillo, Texas (UTEP)
Stan Click	OF	Jr.	Crossett, Ark. (Garden City JC)
Greg D'Alexander	3B	Fr.	Allen Park, Mich. (Cabrini)
Bob Edwards	RHP	Jr.	Salt Lake City, Utah (Coll. of S. Idaho)
Troy Eklund	1B/0F	So.	Kansas City, Mo. (Parkhill)
Dennis Fletcher	RHP	So.	Farmington, Ark. (Farmington)
Shawn Gore	1B/0F	Fr.	West Fork, Ark. (Farmington)
Bill Gunger	OF	So.	Aubun, N.Y. (Quinnipiac College)
Ray Harris	LHP	Jr.	Jacksonville, Ark. (Jacksonville)
Keith Helton	LHP	Sr.	North Little Rock, Ark. (Ole Main)
Mickey House	OF	So.	DeKalb, Texas (Texarkana JC)
Greg King	INF	Fr.	Lenexa, Kan. (Shawnee Mission South)
Jim Kremers	C/OF	Jr.	North Little Rock, Ark. (Catholic)
Allen Lester	LHP	Fr.	Fort Smith, Ark. (Southside)
Rod Moore	OF	Sr.	Oklahoma City, Okla. (Seminole JC)
Mike Oquist	RHP	Fr.	LaJunta, Colo. (Lajunta)
Tim Peters	RHP	Sr.	Portland, Ore. (Coll. of S. Idaho)
Tony Peters	С	Sr.	Nicholson, Pa. (Lackawana JC)
Jim Phillips	1B	Jr.	Texarkana, Texas (Seminole JC)
Scott Pose	INF	So.	West Des Moines, Iowa (Iowa West CC)
Ken Reese	INF	Jr.	Texarkana, Texas (Panola JC)
Tim Sherrill	LHP	Sr.	Harrison, Ark. (North Arkansas CC)
Britt Shoptaw	RHP	Fr.	Little Rock, Ark. (McClellan)
Mike Sisco	SS	Sr.	Des Peres, Mo. (Merramec JC)
Andy Skeels	C/OF	Sr.	Thousand Oaks, Calif. (Oxnard JC)
Don Thomas	3B/0F	So.	Pine Bluff, Ark. (Dollarway)
Kendall Trainor	0F	So.	Fredonia, Kan. (Fredonia)
Spencer Wilkinson	RHP	Jr.	Muskogee, Okla. (Connors State CC)
Kelly Zane	INF	Jr.	Wichita, Kan. (Butler County CC)



		Ou.	
1987 Resu	lts		
Date	Result	Opponent	Location
2/14	W, 3-1	Memphis	Memphis, Tenn.
2/14	T, 2-2	Memphis	Memphis, Tenn.
2/21	W, 21-5	Memphis	Fayetteville
2/22	W, 14-7	Memphis	Fayetteville
2/23	W, 4-3	Missouri Southern	Fayetteville
2/23	W, 13-10	Missouri Southern	Fayetteville
2/25	L, 6-4	Hawaii Pacific	Honolulu, Hawaii
2/26	W, 10-7	Hawaii Pacific	Honolulu, Hawaii
2/27	L, 8-4	Hawaii	Honolulu, Hawaii
2/28	L, 6-5 (10)	Hawaii	Honolulu, Hawaii
3/1	W, 9-7 (10)	Hawaii	Honolulu, Hawaii
3/2	W, 7-4	Hawaii	Honolulu, Hawaii
3/6	L, 4-3	Kansas State	Fayetteville
3/7	W, 12-7	Kansas State	Fayetteville
3/8	W, 13-4	North Texas	Fayetteville
3/9	W, 13-3	Lubbock Christian	Fayetteville
3/10	W, 20-10	St. Louis	Fayetteville
3/11	W, 9-0	St. Louis	Fayetteville
3/11	W, 15-5	St. Louis	Fayetteville
3/13	W, 10-3	Northern Iowa	Fayetteville
3/14	W, 8-3	Western Kentucky	Fayetteville
3/15	W, 5-2	Western Kentucky	Fayetteville
3/15	L, 11-5	Washington State	Fayetteville
3/20	W, 17-10	Texas A&M*	College Station, Texas
3/21	W, 8-2	Texas A&M*	College Station, Texas
3/21	W, 7-3	Texas A&M*	College Station, Texas
3/25	L, 8-1	Oklahoma State	Stillwater, Okla.
3/27	L, 4-3	Houston*	Fayetteville
3/28	W, 10-3	Houston*	Fayetteville
3/28	W, 12-6	Houston*	Fayetteville
3/31	W, 11-2	Missouri-St. Louis Missouri-St. Louis	Fayetteville
3/31 4/3	W, 14-2 W, 2-0	Texas Tech*	Fayetteville
4/3	W, 8-6	Texas Tech*	Lubbock, Texas Lubbock, Texas
4/4	W, 9-0	Texas Tech*	Lubbock, Texas
4/7	W, 16-2	Evangel	Fayetteville
4/10	W, 9-7	TCU*	Fort Worth, Texas
4/11	L, 7-6	TCU*	Fort Worth, Texas
4/11	W, 13-7	TCU*	Fort Worth, Texas
4/15	W, 12-11	Oklahoma	Fayetteville
4/17	W, 5-3	Baylor*	Fayetteville
4/18	W, 8-0	Baylor*	Fayetteville
4/18	W, 6-5	Baylor*	Fayetteville
4/20	W, 12-1	School of the Ozarks	Fayetteville
4/21	W, 9-8	Oklahoma State	Fayetteville
4/24	W, 4-3	Rice*	Houston, Texas
4/25	W, 5-1	Rice*	Houston, Texas
4/25	W, 3-0	Rice*	Houston, Texas
4/28	W, 14-10	Southeast Oklahoma State	Fayetteville
4/29	W, 20-5	Missouri Southern	Fayetteville
5/1	L, 9-5	Texas*	Fayetteville
5/2	W, 9-3	Texas*	Fayetteville
5/2	L, 4-1	Texas*	Fayetteville
5/7	W, 14-4	Oral Roberts	Fayetteville
5/8	W, 17-5	Oral Roberts	Fayetteville
5/10	L, 10-2	Oral Roberts	Tulsa, Okla.
5/10	L, 12-11 (10)	Missouri	Columbia, Mo.
5/15	W, 4-3	Texas A&M!	Austin, Texas
5/17	L, 10-3	Texas!	Austin, Texas
5/17	W, 14-9	Houston!	Austin, Texas
5/18	L, 3-2	Texas!	Austin, Texas
5/22	W, 10-7	Middle Tennessee+	Huntsville, Ala.
5/22	W, 7-2	West Virginia+	Huntsville, Ala.
5/23	W, 6-5 (10)	Clemson+	Huntsville, Ala.
5/24	W, 4-2	Clemson+	Huntsville, Ala.
5/30	L, 13-6	Texas#	Omaha, Neb.
5/31	W, 5-4	Georgia# LSU#	Omaha, Neb.
6/3	L, 5-2	LJUTT	Omaha, Neb.

^{* -} SWC Game; ! - SWC Tournament; + - NCAA South I Regional; # - College World Series

1989 COLLEGE WORLD SERIES ||





ARKANSAS MAKES THIRD CWS IN FIVE YEARS, FINISH 4TH

Overall Record: 51-16 | SWC Record: 17-4

SWC Finish: T-1st

SWC Tournament Finish: 2nd College World Series Finish: 5th All-America Selections: Troy Eklund, OF CWS All-Tournament Team: None

All-SWC Selections: Bubba Carpenter, 1B/OF; Greg D'Alexander, 3B; Troy Eklund, OF;

Mike Oquist, P; Scott Pose, OF; Phillip Stidham, P; Mark Swope, P

All-SWC Tournament Selections: None

1989 Roster

Head Coach: Norm DeBriyn

Assistant Coaches: Doug Clark, John Luedtke, Abraham Flores (GA), Rod Moore (GA),

Shannon Rhea (GA)

Name	Pos.	Yr.	Hometown (Last School)
Bill Abbott	RHP	Jr.	Springfield, Mo. (Labette CC)
Doug Bennett	RHP	Fr.	Springfield, Mo. (Hillcrest)
Brent Birch	LHP	Fr.	North Little Rock, Ark. (Northeast)
Greg Boyd	С	Jr.	Paragould, Ark. (Three Rivers JC)
Chris Bryan	LHP	So.	Pine Bluff, Ark. (Pine Bluff)
Jim Calhoon	INF	Jr.	Jacksonville, Ark. (Jacksonville)
Bubba Carpenter	INF/OF	So.	Brentwood, Ark. (West Fork)
Jay Carpenter	INF/OF	Jr.	Brentwood, Ark. (Arkansas Tech)
Brian Cook	RHP	Fr.	Tulsa, Okla. (Memorial)
Greg D'Alexander	3B	Jr.	Allen Park, Mich. (Cabrini)
Charles Downey	SS	Fr.	League City, Texas (Dickinson)
Troy Eklund	OF	Sr.	Kansas City, Kan. (Park Hill)
Scott Epps	SS	Fr.	Jenks, Okla. (Jenks)
Haden Etheridge	OF	So.	North Little Rock, Ark. (Northeast)
Dennis Fletcher	RHP	Sr.	Farmington, Ark. (Farmington)
Tony Gilmore	С	Jr.	Tulsa, Okla. (Eastern Oklahoma JC)
Juju Harshaw	C/OF	Fr.	North Little Rock, Ark. (Northeast)
Glen Ray Hines	1B/3B	So.	Houston, Texas (Rice)
Todd Hobson	OF	Fr.	Indianapolis, Ind. (Lawrence North)
Dan Hreha	INF	Fr.	Brooklyn Center, Minn. (Park Center)
Cole Hyson	RHP	Jr.	Durango, Colo. (Eastern Utah)
Brett Kemohah	C/OF	Fr.	Vinita, Okla. (Vinita)
Greyson Liles	1B/0F	Fr.	Houston, Texas (Bellaire)
Ron Moore	OF	So.	Oklahoma City, Okla. (Murray State JC)
Mike Oquist	RHP	Jr.	LaJunta, Colo. (LaJunta)
Scott Osmon	RHP	Sr.	Mountain Home, Ark. (North Ark CC)
Kirk Piskor	С	Fr.	Plano, Texas (Plano East)
Scott Pose	OF	Sr.	West Des Moines, Iowa (Iowa West JC)
Peter Raether	RHP	Fr.	Edina, Minn. (Edina)
Phillip Stidham	RHP	Fr.	Tulsa, Okla. (Nathan Hale)
Rod Stillwell	SS	Sr.	Thousand Oaks, Calif. (Moorpark JC)
Mark Swope	RHP	So.	Spring Hill, Kan. (Spring Hill)
Jim Tejcek	RHP	Jr.	San Diego, Calif. (Southern Idaho)
Don Thomas	0F	Sr.	Pine Bluff, Ark. (Dollarway)
Tim Thomas	2B	So.	St. Paul, Minn. (Iowa Western JC)




1000	Resu	14.
צמצו	KESII	II.S

1989 Results	;		
Date	Result	Opponent	Location
2/19	W, 5-1	Wichita State	Fayetteville
2/24	W, 6-2	Missouri Southern	Fayetteville
2/25	W, 3-2	Kansas	Fayetteville
2/25	W, 7-0	Kansas	Fayetteville
2/26	W, 18-4	Kansas	Fayetteville
2/28	W, 8-4	Kentucky	Lakeland, Fla.
3/1	W, 2-1	Penn State	Lakeland, Fla.
3/1	L, 6-2	Kentucky	Lakeland, Fla.
3/2	L, 6-2	Western Michigan	Lakeland, Fla.
3/3	W, 8-2	Eckerd	Lakeland, Fla.
3/4	W, 15-0	Western Michigan	Lakeland, Fla.
3/10	W, 1-0	Iowa State	Fayetteville
3/11	W, 9-4	Iowa State	Fayetteville
3/12	W, 4-1	Nebraska Stanban F Austin	Fayetteville
3/13 3/14	W, 9-1	Stephen F. Austin Wisconsin-Osh Kosh	Fayetteville
3/15	W, 13-4	Wisconsin-Osh Kosh	Fayetteville
3/17	W, 9-4 W, 3-2	Northwestern State	Fayetteville Shreveport, La.
3/18	L, 10-2	Oklahoma State	,
3/19	L, 8-4	Louisiana-Lafayette	Shreveport, La. Shreveport, La.
3/20	W, 14-4	Northern Iowa	Fayetteville
3/21	W, 12-1	Southwest Baptist	Fayetteville
3/22	W, 14-5	School of the Ozarks	Fayetteville
3/22	W, 10-0	School of the Ozarks	Fayetteville
3/24	W, 10-1	Houston*	Fayetteville
3/25	W, 3-0	Houston*	Fayetteville
3/25	W, 8-3	Houston*	Fayetteville
3/27	W, 11-3	St. Olaf	Fayetteville
3/31	W, 12-0	Texas Tech*	Lubbock, Texas
4/1	W, 3-2	Texas Tech*	Lubbock, Texas
4/1	W, 6-5	Texas Tech*	Lubbock, Texas
4/4	W, 10-4	Oklahoma State	Stillwater, Okla.
4/5	W, 6-4	Evangel	Fayetteville
4/7	W, 5-4	TCU*	Fort Worth, Texas
4/8	W, 8-6	TCU*	Fort Worth, Texas
4/8	W, 11-3	TCU*	Fort Worth, Texas
4/9	W, 11-1	Southeastern (Okla.) State	Fayetteville
4/10	L, 10-8	Dallas Baptist	Fayetteville
4/11	W, 7-4	Missouri	Columbia, Mo.
4/14	W, 8-4	Baylor*	Fayetteville
4/15	W, 9-1	Baylor*	Fayetteville
4/15 4/19	W, 10-3 W, 9-8	Baylor* Northeastern (Okla.) State	Fayetteville
4/21	W, 10-2	Rice*	Fayetteville Houston, Texas
4/22	L, 3-1	Rice*	Houston, Texas
4/22	W. 8-4	Rice*	Houston, Texas
4/26	L, 3-2	Oklahoma	Fayetteville
4/28	L, 5-4	Texas*	Fayetteville
4/29	W, 8-4	Texas*	Fayetteville
4/29	W, 14-7	Texas*	Fayetteville
4/30	W, 9-4	Kansas State	Fayetteville
5/1	L, 7-2	Kansas State	Fayetteville
5/5	W, 11-9 (16)	Texas A&M*	College Station, Texas
5/6	L, 3-2	Texas A&M*	College Station, Texas
5/7	L, 9-0	Texas A&M*	College Station, Texas
5/10	W, 10-6	Oklahoma State	Fayetteville
5/18	L, 8-3	Texas!	College Station, Texas
5/19	W, 5-4	Houston!	College Station, Texas
5/20	L, 9-1	Texas!	College Station, Texas
5/25	L, 7-5	Le Moyne+	Waterbury, Conn.
5/26	W, 8-2	George Washington+	Waterbury, Conn.
5/28	W, 9-2	Illinois+	Waterbury, Conn.
5/29	W, 1-0	Arizona State+	Waterbury, Conn.
5/29	W, 6-5	Le Moyne+	Waterbury, Conn.
6/2 6/4	L, 3-1	Wichita State# North Carolina#	Omaha, Neb.
6/6	W, 7-3 L, 8-4	Wichita State#	Omaha, Neb. Omaha, Neb.
U _I U	L, U T	micinta statem	omana, NED.

^{* -} SWC Game; ! - SWC Tournament; + - NCAA Midwest Regional; # - College World Series

A

|| 2004 COLLEGE WORLD SERIES



ARKANSAS RETURNS TO OMAHA UNDER DAVE VAN HORN

Overall Record: 45-24 | SEC Record: 19-11 SEC Finish: T-1st Overall/1st in Western Division

SEC Tournament Finish: 3rd College World Series Finish: 7th All-America Selections: None CWS All-Tournament Selections: None All-SEC Selections: Scott Hode, SS

All-SEC Tournament Selections: Jake Dugger, OF

2004 Roster

Head Coach: Dave Van Horn

Assistant Coaches: Matt Deggs, Dave Jorn, Tom Pagnozzi

No.	Name	Pos.	Yr.	Hometown (Last School)
1	Casey Rowlett	INF/OF	Jr.	Jones, Okla. (Jones)
3	Danny Hamblin	3B/1B	Fr.	Rowlett, Texas (Rowlett)
5	Brady Toops	C	Jr.	New London, Minn. (New London)
6	Scott Hode	INF	Jr.	Crystal Lake, III. (Crystal Lake)
7	Trey Holloway	LHP	Jr.	Booneville, Ark. (Booneville)
8	Kern Watts	OF	Fr.	Brampton, Ontario (Brampton Centennial)
9	Bubbs Merrill	INF	Sr.	Omaha, Neb. (Millard North)
11	Scott Bridges	INF/OF	Jr.	White Hall, Ark. (White Hall)
12	Devin Day	INF	Jr.	Gilbert, Ariz. (Gilbert)
14	Stephen Robison	OF	Fr.	Tulsa, Okla. (Union)
17	Justin White	RHP	Fr.	Fort Gibson, Okla. (Fort Gibson)
18	Clay Goodwin	1B/3B	Jr.	Benton, Ark. (Benton)
20	Blake Parker	C/1B/OF	Fr.	Fayetteville, Ark. (Fayetteville)
22	Haas Pratt	INF	Sr.	San Diego, Calif. (Rancho Bernardo)
24	Jake Dugger	OF	Fr.	Omaha, Neb. (Millard West)
25	Brett Hagedorn	INF	Sr.	Fort Smith, Ark. (Southside)
27	Caton Hall	RHP	Sr.	McCrory, Ark. (McCrory)
28	Daryl Maday	RHP	Fr.	Bristol, Wis. (Westosha)
30	James Gilbert	LHP	Fr.	Katy, Texas (James E. Taylor)
32	Ryan Lennerton	LHP	So.	Langley, British Columbia (Brookswood)
34	Boyd Goodner	RHP	Sr.	Benton, Ark. (Benton)
35	Brian McLelland	RHP	Fr.	DeQueen, Ark. (DeQueen)
36	Clint Brannon	LHP	Jr.	Bradford, Ark. (Bradford)
37	Jay Sawatski	LHP	Sr.	Little Rock, Ark. (Pulaski Academy)
38	Matt Stallings	RHP	So.	Colleyville, Texas (Missouri)
40	Robby Daniel	RHP	Fr.	Poyen, Ark. (Poyen)
41	Knox McCorquodale	C/1B	Fr.	Orange, Texas (Little Cypress)
43	Joe Skinner	LHP	Fr.	Grand Rapids, Mich. (South Christian)
45	Charley Boyce	RHP	So.	Broken Arrow, Okla. (Tulsa Union)
47	Josh Smith	RHP	So.	Lake Havasu City, Ariz. (Lake Havasu)
48	Jason Deere	C/OF	So.	Conway, Ark. (Conway)



20	04	Resu	ltς


2004 Resul	ts		
Date	Result	Opponent	Location
2/13	W, 2-0	Louisiana Tech	Fayetteville
2/14	W, 22-2	Louisiana Tech	Fayetteville
2/15	W, 13-2	Louisiana Tech	Fayetteville
2/20 2/21	W, 14-7	St. John's St. John's	Fayetteville
2/22	W, 6-5 W, 14-3	St. John's	Fayetteville Fayetteville
2/24	W, 7-1	McNeese State	Fayetteville
2/25	W, 7-2	McNeese State	Fayetteville
2/27	L, 3-1	New Mexico	College Station, Texas
2/27	L, 7-5	Texas A&M	College Station, Texas
2/28	W, 13-3	New Mexico	College Station, Texas
2/28	W, 6-4	Texas A&M	College Station, Texas
2/29	L, 9-7	Texas A&M	College Station, Texas
2/29	W, 5-2	New Mexico	College Station, Texas
3/6	L, 4-1	Texas-Pan American	Edinburg, Texas
3/7	L, 11-4	Texas-Pan American	Edinburg, Texas
3/12 3/14	W, 4-3 L, 9-1	Illinois-Chicago Illinois-Chicago	Fayetteville Fayetteville
3/16	W, 10-9	Centenary	Fayetteville
3/17	W, 15-3	Centenary	Fayetteville
3/19	L, 11-1	Florida*	Gainesville, Fla.
3/20	W, 8-2	Florida*	Gainesville, Fla.
3/21	L, 7-6 (10)	Florida*	Gainesville, Fla.
3/26	W, 5-3	South Carolina*	Fayetteville
3/27	W, 5-4	South Carolina*	Fayetteville
3/28	L, 10-2	South Carolina*	Fayetteville
3/30	W, 10-4	Wichita State	Fayetteville
4/2	L, 6-3	Alabama*	Fayetteville
4/3	W, 7-2 W, 11-6	Alabama*	Fayetteville
4/4 4/6	w, 11-6 L, 6-5 (16)	Alabama* SMS	Fayetteville Fayetteville
4/9	W, 11-8	LSU*	Baton Rouge, La.
4/10	W, 11-10	LSU*	Baton Rouge, La.
4/11	W, 7-5	LSU*	Baton Rouge, La.
4/13	L, 6-4	Oral Roberts	Fayetteville
4/16	W, 6-3	Vanderbilt*	Nashville, Tenn.
4/17	W, 9-4	Vanderbilt*	Nashville, Tenn.
4/18	L, 14-8	Vanderbilt*	Nashville, Tenn.
4/20	W, 5-2	Oklahoma State	Fayetteville
4/23	W, 9-4	Kentucky*	Fayetteville
4/24 4/25	W, 5-4	Kentucky*	Fayetteville
4/27	W, 11-10 W, 8-4	Kentucky* Oral Roberts	Fayetteville Tulsa, Okla.
4/30	L, 9-3	Tennessee*	Fayetteville
5/1	W, 4-1	Tennessee*	Fayetteville
5/2	W, 5-3	Tennessee*	Fayetteville
5/7	L, 1-0	Ole Miss*	Oxford, Miss.
5/8	W, 3-1	Ole Miss*	Oxford, Miss.
5/9	L, 5-3	Ole Miss*	Oxford, Miss.
5/11	W, 13-2	Texas-Pan American	Fayetteville
5/15	L, 3-2	Mississippi State*	Starkville, Miss.
5/16	L, 5-4	Mississippi State*	Starkville, Miss.
5/16 5/21	W, 4-2 W, 9-7	Mississippi State* Auburn*	Starkville, Miss. Fayetteville
5/22	L, 7-4	Auburn*	Fayetteville
5/23	W, 15-3	Auburn*	Fayetteville
5/26	L, 8-6	Tennessee!	Hoover, Ala.
5/27	W, 4-3	Ole Miss!	Hoover, Ala.
5/28	W, 4-1	Tennessee!	Hoover, Ala.
5/29	L, 3-2	South Carolina!	Hoover, Ala.
6/4	W, 4-1	Le Moyne+	Fayetteville
6/5	L, 4-1	Wichita State+	Fayetteville
6/5	W, 10-7	Missouri+	Fayetteville
6/6	W, 11-9	Wichita State+	Fayetteville
6/6 6/11	W, 4-3	Wichita State+ Florida State\$	Fayetteville
6/11 6/12	W, 7-5 W, 4-2	Florida State\$	Fayetteville Fayetteville
6/18	W, 4-2 L, 13-2	Texas#	Omaha, Neb.
6/19	L, 7-2	Arizona#	Omaha, Neb.

^{* -} SEC; ! - SEC Tournament; + - NCAA Fayetteville Regional;

^{\$ -} NCAA Fayetteville Super Regional; # - College World Series

2009 COLLEGE WORLD SERIES ||





POSTSEASON PUSH LEADS ARKANSAS TO SIXTH CWS

Overall Record: 41-24 | SEC Record: 14-15 SEC Finish: 7th Overall/4th in Western Divison

SEC Tournament Finish: 3rd College World Series Finish: 3rd

All-America Selections: Zack Cox, INF/RHP (Freshman)

CWS All-Tournament Selections: None

All-SEC Selections: None

All-SEC Tournament Selections: Bo Bigham, INF; Zack Cox, INF; Ben Tschepikow, INF

2009 Roster

Head Coach: Dave Van Horn

Assistant Coaches: Todd Butler, Dave Jorn, Chris Curry

No.	Name	Pos.	Yr.	Hometown (Last School)
1	Ben Tschepikow	INF	Sr.	Fayetteville, Ark. (Fayetteville HS)
3	Scott Lyons	INF	Sr.	Covina, Calif. (Mt. San Antonio [Calif.] JC)
5	Seth Gardner	0F	Fr.	Dallas, Texas (Highland Park HS)
6	Ryan Cisterna	C	Sr.	Gilbert, Ariz. (Chandler-Gilbert [Ariz.] JC)
7	Zack Cox	INF/RHP	Fr.	Louisville, Ky. (Pleasure Ridge Park HS)
8	Chase Leavitt	0F	Sr.	St. George, Utah (Dixie College/CCSN)
9	Jacob House	OF/INF	So.	Mansfield, Texas (Timberview HS)
10	Kendall Wehrle	INF/RHP	Fr.	Papillion, Neb. (Papillion-La Vista South HS)
11	Jonathan Perlman	INF	Fr.	Dallas, Texas (Highland Park HS)
12	Bo Bigham	INF	Fr.	Texarkana, Ark. (Arkansas HS)
14	Jarrod McKinney	0F	Fr.	Hughes Springs, Texas (Hughes Springs HS)
15	T.J. Forrest	RHP	Jr.	Bossier City, La. (Bossier Parish CC)
16	Travis Sample	0F	So.	Dallas, Texas (Howard JC)
17	Andy Wilkins	INF	So.	Broken Arrow, Okla. (Broken Arrow HS)
18	Tim Carver	INF	Fr.	Fayetteville, Ark. (Fayetteville HS)
19	Tom Hauskey	C	Jr.	Springdale, Ark. (Springdale HS)
20	Zac Russell	C	Fr.	Bulverde, Texas (Smithson Valley HS)
21	Kyle Atkins	OF	Fr.	DeQueen, Ark. (DeQueen HS)
24	Brett Eibner	OF/RHP	So.	Houston, Texas (The Woodlands HS)
25	Collin Kuhn	OF/INF	Fr.	Beaver Dam, Wis. (Beaver Dam HS)
27	James McCann	C	Fr.	Santa Barbara, Calif. (Dos Pueblos HS)
29	Dallas Keuchel	LHP	Jr.	Tulsa, Okla. (Bishop Kelley HS)
30	Justin Wells	RHP	Sr.	Bryant, Ark. (Texarkana College)
32	Mike Bolsinger	RHP	Jr.	McKinney, Texas (Grayson [Texas] CC)
33	Drew Smyly	LHP	Fr.	Little Rock, Ark. (Central HS)
34	Jeremy Heatley	RHP	Jr.	Breckenridge, Texas (North Lake College)
35	Christian Kowalchuk		Jr.	Saskatoon, Saskatchewan (Seward CC)
36	Scott Limbocker	LHP	So.	Overland Park, Kan. (Blue Valley North HS)
37	Trevor Cousineau	LHP	Fr.	Davison, Mich. (Davison HS)
38	Bryan Bigham	RHP	Jr.	Allen, Texas (Navarro College)
42	James Mahler	RHP	So.	Sandy, Utah (Jordan HS)
44	Andrew Darr	OF/INF	Sr.	Gilbert, Ariz. (Chandler-Gilber [Ariz.] JC)
45	Sam Murphy	RHP	So.	Omaha, Neb. (Westside HS)
47	Geoffrey Davenport	LHP	Fr.	Ft. Worth, Texas (Paschal HS)
48	Zack Hall	LHP	Fr.	Springdale, Ark. (Har-Ber HS)
49	Stephen Richards	LHP	Jr.	Plano, Texas (Plano East HS)



2009 Results


Date	Result	Onnanant	Location
2/20	W. 4-2	Opponent Washington State-1	Fayetteville
2/20	W, 7-5	Washington State 1	Fayetteville
2/22	W, 4-3	Washington State 2	Fayetteville
2/24	L, 9-3	Kansas	Fayetteville
2/25	W, 9-8	Kansas	Fayetteville
2/27	W, 8-7	Western Illinois	Fayetteville
3/3	W, 7-3	Valparaiso	Fayetteville
3/4	W, 7-5	Valparaiso Valparaiso	Fayetteville
36	W, 5-4	California	Fayetteville
3/7	W, 3 4 L, 12-6	California	Fayetteville
3/8	W, 13-3	California	Fayetteville
3/10	W, 13 3 L. 8-3	at Centenary	Shreveport, La.
3/13	L, 6-3 W, 11-4	#18 Florida*	Fayetteville
3/14	W, 8-4	#18 Florida*	
3/15	W, 6-4 W, 4-2	#18 Florida*	Fayetteville
3/17	W, 4-2 W, 7-3	Nebraska	Fayetteville Fayetteville
3/18 3/20	L, 7-4	Nebraska	Fayetteville
	W, 3-2	at Auburn*	Auburn, Ala.
3/21	W, 10-6	at Auburn*	Auburn, Ala.
3/22	W, 12-6	at Auburn*	Auburn, Ala.
3/25	W, 10-0	Missouri State	Fayetteville
3/27	W, 20-9	Mississippi State*	Fayetteville
3/29	W, 5-1	Mississippi State-1*	Fayetteville
0 /04	L, 12-4	Mississippi State-2*	Fayetteville
3/31	W, 2-0	at Missouri State	Springfield, Mo.
4/3	W, 6-4	at South Carolina*	Columbia, S.C.
4/4	L, 9-1	at South Carolina*	Columbia, S.C.
4/5	W, 7-4	at South Carolina*	Columbia, S.C.
4/7	W, 7-3	#1 Arizona State	Fayetteville
4/8	W, 8-7	#1 Arizona State	Fayetteville
4/10	L, 9-0	Vanderbilt*	Fayetteville
4/11	L, 13-6	Vanderbilt*	Fayetteville
4/14	L, 3-2	Louisiana-Monroe	Fayetteville
4/15	W, 10-9	Louisiana-Monroe	Fayetteville
4/17	L, 4-3	at #1 Georgia*	Athens, Ga.
4/18	L, 4-3	at #1 Georgia*	Athens, Ga.
4/19	W, 2-0	at #1 Georgia*	Athens, Ga.
4/21	W, 9-6	at Oral Roberts	Tulsa, Okla.
4/24	W, 9-3	at Tennessee*	Knoxville, Tenn.
4/25	L, 5-4	at Tennessee*	Knoxville, Tenn.
4/26	W, 15-8	at Tennessee*	Knoxville, Tenn.
4/28	W, 8-7	#9 Oklahoma	Fayetteville
5/2	W, 11-4	#4 LSU-1*	Fayetteville
	L, 5-0	#4 LSU-2*	Fayetteville
5/3	L, 4-3	#4 LSU*	Fayetteville
5/8	L, 2-1	at #21 Alabama*	Tuscaloosa, Ala.
5/9	L, 8-6	at #21 Alabama*	Tuscaloosa, Ala.
5/10	L, 6-5	at #21 Alabama*	Tuscaloosa, Ala.
5/12	W, 3-2	Oral Roberts	Fayetteville
5/14	L, 7-5	#9 Ole Miss*	Fayetteville
5/15	L, 9-3	#9 Ole Miss*	Fayetteville
5/16	L, 16-3	#9 Ole Miss*	Fayetteville
5/20	W, 8-5	vs. #9 Florida!	Hoover, Ala.
5/21	L, 2-1	vs. #21 Georgia!	Hoover, Ala.
5/22	W, 10-7	vs. #9 Florida!	Hoover, Ala.
5/23	L, 11-1	vs. Vanderbilt!	Hoover, Ala.
5/29	W, 10-3	vs. #24 Washington State+	Norman, Okla.
5/30	W, 17-6	at #9 Oklahoma+	Norman, Okla.
5/31	W, 11-0	at #9 Oklahoma+	Norman, Okla.
6/5	W, 7-2	at #5 Florida State\$	Tallahassee, Fla.
6/6	W, 9-8	at #5 Florida State\$	Tallahassee, Fla.
6/13	W, 10-6	vs. #3 Cal State Fullerton#	Omaha, Neb.
6/15	W, 10 6 L, 9-1	vs. #1 LSU#	Omaha, Neb.
6/17	W, 4-3	vs. #6 Virginia#	Omaha, Neb.
6/19	w, 4-3 L, 14-5	vs. #6 virginia# vs. #1 LSU#	Omaha, Neb.
0/17	L, 17 J	73. TI LOUT	Omana, Neb.

^{* -} SEC; ! - SEC Tournament; + - NCAA Norman Regional

^{\$ -} NCAA Tallahassee Super Regional; # - College World Series

A

|| 2012 COLLEGE WORLD SERIES



STRONG PITCHING, TIMELY HITTING LEAD TO SEVENTH CWS

Overall Record: 46-22 | SEC Record: 16-14 SEC Finish: T-5th Overall/T-2nd in Western Division

SEC Tournament Finish: T-9th
College World Series Finish: T-3rd
All-America Selections: Matt Reynolds, 3B
CWS All-Tournament Selections: None

All-SEC Selections: Bo Bigham, 2B; Dominic Ficociello, 1B; Matt Reynolds, 3B

All-SEC Tournament Selections: None

2012 Roster

Head Coach: Dave Van Horn

Assistant Coaches: Todd Butler, Dave Jorn, Brian Walker, Matt Willard

No.	Name	Pos.	Yr.	Hometown (Last School)
1	Brian Anderson	INF	Fr.	Edmond, Okla. (Deer Creek HS)
3	Jacob Mahan	INF	Jr.	Camarillo, Calif. (Oxnard College)
4	Jacob Morris	OF/RHP	So.	Coppell, Texas (Coppell HS)
5	Matt Reynolds	INF	Jr.	Tulsa, Okla. (Bishop Kelley HS)
6	Jimmy Bosco	OF	So.	Granite Bay, Calif. (California)
7	David Masters	INF	Fr.	Lake St. Louis, Mo. (Timberland HS)
8	Tyler Spoon	INF/OF	Fr.	Van Buren, Ark. (Van Buren HS)
9	Derrick Bleeker	OF/RHP	Jr.	Longmont, Colo. (Howard JC)
10	Joe Serrano	INF	Fr.	Tucson, Ariz. (Salpointe Catholic HS)
12	Bo Bigham	INF	Sr.	Texarkana, Ark. (Arkansas HS)
13	Michael Gunn	OF/LHP	Fr.	Wilson, Ark. (Christian Brothers HS)
14	John Clay Reeves	C	Fr.	Monroe, La. (Neville HS)
15	Nolan Sanburn	RHP	So.	Kokomo, Ind. (Kokomo HS)
16	Sam Bates	OF	Sr.	Cabot, Ark. (Crowder JC)
17	Barrett Astin	RHP	So.	Forrest City, Ark. (Forrest City HS)
18	Tim Carver	INF	Sr.	Fayetteville, Ark. (Fayetteville HS)
19	Jake Wise	С	So.	Houston, Texas (Cypress Falls HS)
20	Matt Vinson	OF	Jr.	Alma, Ark. (Alma HS)
24	DJ Baxendale	RHP	Jr.	Jacksonville, Ark. (Sylvan Hills HS)
25	Dominic Ficociello	INF	So.	Fullerton, Calif. (Fullerton Union HS)
27	Jean Ramirez	С	Fr.	Ft. Worth, Texas (Boswell HS)
28	Conor Costello	OF/RHP	Fr.	Edmond, Okla. (Santa Fe HS)
30	Brandon Moore	RHP	So.	Van Buren, Ark. (Van Buren HS)
32	Randall Fant	LHP	Jr.	Texarkana, Texas (Texas HS)
33	Greg Milhorn	RHP	Fr.	Texarkana, Ark. (Arkansas HS)
34	Colby Suggs	RHP	So.	Sulphur Springs, Texas (Sulphur Springs HS)
35	Mark Reyes	LHP	Fr.	Hot Springs Village, Ark. (Jessieville HS)
36	Jeff Harvill	LHP	So.	Keithville, La. (Evangel Christian Academy)
37	Trent Daniel	LHP	Jr.	Bryant, Ark. (Arkansas-Fort Smith)
39	Chris Oliver	RHP	Fr.	Farmington, Ark. (Shiloh Christian HS)
45	Landon Simpson	RHP	Fr.	Magnolia, Ark. (Magnolia HS)
47	Tyler Wright	LHP	Jr.	Houston, Texas (San Jacinto CC)
51	Cade Lynch	LHP	Jr.	Jonesboro, Ark. (Panola JC)
55	Ryne Stanek	RHP	So.	Overland Park, Kan. (Blue Valley HS)



2012	Results
------	---------

2012 Re	esults		
Date	Result	Opponent	Location
2/17	W, 11-5	Villanova	Fayetteville
2/18	W, 13-1	Villanova	Fayetteville
2/19	W, 17-1	Villanova	Fayetteville
2/21	W, 8-7	Northwestern State	Fayetteville
2/22	W, 6-2	Northwestern State	Fayetteville
2/24	W, 7-3	Valparaiso	Fayetteville
2/25	W, 4-3	Valparaiso	Fayetteville
2/26	L, 10-9 (10)	Valparaiso	Fayetteville
2/28 2/29	W, 5-0	BYU BYU	Fayetteville
3/2	W, 8-1 W, 3-1	vs. Texas Tech	Fayetteville Houston, Texas
3/3	w, 5-1 L, 4-1	vs. Houston	Houston, Texas
3/4	W, 7-3	vs. #21 Texas	Houston, Texas
3/9	W, 4-0	Binghamton	Favetteville
3/10	W, 5-3	Binghamton	Fayetteville
3/10	W, 6-0	Binghamton	Fayetteville
3/13	W, 1-0	Gonzaga	Fayetteville
3/14	W, 5-3	Gonzaga	Fayetteville
3/16	W, 4-3 (12)	Alabama*	Fayetteville
3/17	W, 8-4	Alabama*	Fayetteville
3/18	W, 7-4	Alabama*	Fayetteville
3/21	W, 10-2	Nevada	Fayetteville
3/23	L, 11-2	at Mississippi State*	Starkville, Miss.
3/24	W, 8-0	at Mississippi State*	Starkville, Miss.
3/25	W, 8-5 (11)	at Mississippi State*	Starkville, Miss.
3/30	L, 10-6	at #15 LSU*	Baton Rouge, La.
3/31	L, 2-1	at #15 LSU*	Baton Rouge, La.
4/1	L, 3-2 (11)	at #15 LSU*	Baton Rouge, La.
4/6	L, 4-2	Georgia*	Fayetteville
4/7	W, 8-3	Georgia*	Fayetteville
4/8	W, 8-0	Georgia*	Fayetteville
4/10	L, 4-0	at Oklahoma	Norman, Okla.
4/13	W, 8-7	#3 Kentucky*	Fayetteville
4/14	L, 5-4	#3 Kentucky-1*	Fayetteville
4/47	L, 2-1	#3 Kentucky-2*	Fayetteville
4/17	W, 8-3	Stephen F. Austin-1	Fayetteville
4/20	W, 4-3	Stephen F. Austin-2 at #22 Ole Miss*	Fayetteville
4/20	L, 8-2	at #22 Ole Miss*	Oxford, Miss. Oxford, Miss.
4/21	L, 1-0 W, 11-3	at #22 Ole Miss*	Oxford, Miss.
4/24	W, 11 3 W, 6-1	Oral Roberts	Fayetteville
4/27	L, 3-2	at #5 Florida*	Gainesville, Fla.
4/28	W, 5-1	at #5 Florida*	Gainesville, Fla.
4/29	W, 3-1 (10)	at #5 Florida*	Gainesville, Fla.
5/1	W, 6-3	Missouri	Fayetteville
5/2	W, 2-0	Missouri	Fayetteville
5/4	L, 8-6 (10)	#5 South Carolina*	Fayetteville
5/5	W, 7-6	#5 South Carolina*	Fayetteville
5/6	L, 10-7	#5 South Carolina*	Fayetteville
5/10	L, 3-2 (10)	Auburn*	Fayetteville
5/11	W, 5-4	Auburn*	Fayetteville
5/12	L, 12-5	Auburn*	Fayetteville
5/15	W, 6-5 (10)	Louisiana Tech	N. Little Rock, Ark.
5/17	W, 8-0	at Tennessee*	Knoxville, Tenn.
5/18	W, 10-3	at Tennessee*	Knoxville, Tenn.
5/19	W, 8-2	at Tennessee*	Knoxville, Tenn.
5/22	L, 9-1	vs. #24 Mississippi State!	Hoover, Ala.
5/23	L, 2-0	vs. Ole Miss!	Hoover, Ala.
6/1	W, 5-4	vs. Sam Houston State+	Houston, Texas
6/2	W, 1-0	at Rice+	Houston, Texas
6/3	W, 5-1	at Sam Houston State+	Houston, Texas
6/9	L, 8-1	at #4 Baylor\$	Waco, Texas
6/10	W, 5-4	at #4 Baylor\$	Waco, Texas
6/11	W, 1-0 (10)	at #4 Baylor\$	Waco, Texas
616	W, 8-1	vs. Kent State#	Omaha, Neb.
6/18	W, 2-1	vs. #7 South Carolina#	Omaha, Neb.
6/21	L, 2-0	vs. #7 South Carolina#	Omaha, Neb.
6/22	L, 3-2	vs. #7 South Carolina#	Omaha, Neb.

^{* -} SEC; ! - SEC Tournament; + - NCAA Houston Regional;

^{\$ -} NCAA Waco Super Regional; # - College World Series

2015 COLLEGE WORLD SERIES ||





BIG SECOND HALF LEADS TO EIGHTH CWS APPEARANCE

Overall Record: 40-25 | SEC Record: 17-12 SEC Finish: 5th Overall/3rd in Western Division

SEC Tournament Finish: 5th College World Series Finish: 7th

All-America Selections: Andrew Benintendi, OF; Keaton McKinney, RHP (Freshman)

CWS All-Tournament Selections: None SEC Player of the Year: Andrew Benintendi, OF Golden Spikes Award: Andrew Benintendi, OF

All-SEC Selections: Andrew Benintendi, OF; Zach Jackson, RHP; Keaton McKinney, RHP (Freshman); Bobby Wernes, 3B (Defense)

All-SEC Tournament Selections: None

2015 Roster

Head Coach: Dave Van Horn

Assistant Coaches: Tony Vitello, Dave Jorn, Christian Kowalchuck, Tim Carver, Jake Wise

No.	Name	Pos.	Yr.	Hometown (Last School)
1	Rick Nomura	INF	Jr.	Waipahu, Hawaii (Alvin CC)
3	Michael Bernal	INF	Jr.	El Paso, Texas (New Mexico JC)
5	Brett McAfee	INF	Jr.	Longview, Texas (Panola JC)
6	Blake Wiggins	INF/C	Fr.	Little Rock, Ark. (Pulaski Academy)
7	Bobby Wernes	INF	Jr.	Overland Park, Kan. (Neosho CC)
8	Tyler Spoon	OF/INF	Jr.	Van Buren, Ark. (Van Buren HS)
9	Clark Eagan	OF/INF	So.	Appleton, Wis. (Appleton North HS)
10	Joe Serrano	0F	Sr.	Tucson, Ariz. (Salpointe Catholic HS)
11	Keaton McKinney	RHP/1B	Fr.	Ankeny, Iowa (Centennial HS)
12	Max Hogan	INF	Jr.	Belton, Texas (McLennan CC)
13	Josh Alberius	RHP	So.	Little Rock, Ark. (Little Rock Christian Academy)
14	Matt Campbell	INF	Jr.	Chesapeake, Va. (McLennan CC)
16	Andrew Benintendi	0F	So.	Cincinnati, Ohio (Madeira HS)
17	Luke Bonfield	OF	Fr.	Skillman, N.J. (IMG Academy)
20	Carson Shaddy	C/OF	Fr.	Fayetteville, Ark. (Fayetteville HS)
21	Trey Killian	RHP	Jr.	Mountain Home, Ark. (Mountain Home HS)
24	Chad Spanberger	C/1B	Fr.	Granite City, III. (Granite City HS)
25	Dominic Taccolini	RHP	So.	Sugar Land, Texas (Kempner HS)
26	Jack Benninghoff	OF	Fr.	Overland Park, Kan. (Rockhurst HS)
27	Tucker Pennell	С	Jr.	Georgetown, Texas (Temple JC)
28	James Teague	RHP	So.	Bartlesville, Okla. (Bartlesville HS)
29	Cullen Gassaway	INF	Jr.	Bedford, Texas (Blinn JC)
30	Jacob Stone	RHP	Sr.	Fort Worth, Texas (Weatherford JC)
32	Zach Jackson	RHP	So.	Berryhill, Okla. (Berryhill HS)
33	Krisjon Wilkerson	0F	Sr.	Bay St. Louis, Miss. (Pearl River CC)
34	Parker Sanburn	RHP	Fr.	Kokomo, Ind. (Kokomo HS)
35	Jackson Lowery	RHP	Sr.	Little Rock, Ark. (Meridian CC)
36	Cannon Chadwick	RHP	So.	Paris, Texas (Paris JC)
38	Lance Phillips	RHP	Sr.	Nacogdoches, Texas (Bossier Parish CC)
39	Kyle Pate	LHP	Fr.	Fayetteville, Ark. (Fayetteville HS)
40	Kevin Silky	INF	Fr.	Dublin, Calif. (Dublin HS)
41	Darien Simms	OF	Fr.	Spring, Texas (Northland Christian HS)
44	Alex Gosser	С	So.	North Little Rock, Ark. (North Little Rock HS)
48	Jonah Patten	RHP	Fr.	Indianapolis, Ind. (Norwell HS)
49	Ryan Fant	LHP	Fr.	Texarkana, Texas (Texas HS)



2015 Results

	NESUILS Desuit	0	Looption
Date	Result W. 11-4	Opponent National States	Location
2/13	· ·	North Dakota	Fayetteville
2/14	W, 13-2	North Dakota	Fayetteville
2/14	W, 12-1	North Dakota	Fayetteville Mabile Ala
2/20	L, 9-5	vs. #22 UCF	Mobile, Ala.
2/21	W, 7-0	at South Alabama	Mobile, Ala.
2/22	L, 13-6	vs. #13 Maryland	Mobile, Ala.
3/2	W, 4-1	Eastern Illinois	Fayetteville
3/2	W, 8-1	Eastern Illinois	Fayetteville
3/3	W, 7-0	Eastern Illinois	Fayetteville
3/6	W, 2-1	Loyola Marymount	Fayetteville
3/7	W, 13-7	Loyola Marymount	Fayetteville
3/8	L, 9-0	Loyola Marymount	Fayetteville
3/10	L, 6-2	Gonzaga	Fayetteville
3/11	L, 15-5	Gonzaga	Fayetteville
3/14	L, 8-7 (12)	at #5 Vanderbilt-1*	Nashville, Tenn.
	L, 9-1	at #5 Vanderbilt-2*	Nashville, Tenn.
3/15	L, 1-0	at #5 Vanderbilt*	Nashville, Tenn.
3/17	W, 4-3	Southeast Missouri St.	Fayetteville
3/18	L, 12-11	Southeast Missouri St.	Fayetteville
3/19	W, 5-1	#1 LSU*	Fayetteville
3/20	L, 16-3	#1 LSU*	Fayetteville
3/21	L, 7-4	#1 LSU*	Fayetteville
3/24	L, 5-4	Memphis	N. Little Rock, Ark.
3/25	W, 7-3	at Memphis	Memphis, Tenn.
3/26	W, 10-3	Ole Miss*	Fayetteville
3/27	L, 5-4	Ole Miss*	Fayetteville
3/28	W, 5-2	Ole Miss*	Fayetteville
3/31	L, 2-0	Missouri State	Fayetteville
4/3	W, 10-7	at Auburn*	Auburn, Ala.
4/4	L, 3-2	at Auburn*	Auburn, Ala.
4/5	W, 6-4	at Auburn*	Auburn, Ala.
4/7	W, 8-1	Miss. Valley State	Fayetteville
4/8	W, 14-0	Miss. Valley State	Fayetteville
4/10	W, 5-3	Kentucky*	Fayetteville
4/11	L, 16-4	Kentucky*	Fayetteville
4/12	W, 7-3	Kentucky*	Fayetteville
4/14	W, 8-2	Stephen F. Austin	Fayetteville
4/15	W, 15-3	Stephen F. Austin	Fayetteville
4/18	L, 16-3	at #1 Texas A&M-1*	College Station, Texas
	W, 9-8	at #1 Texas A&M-2*	College Station, Texas
4/19	W, 8-2	at #1 Texas A&M*	College Station, Texas
4/24	W, 7-6	Mississippi State*	Fayetteville
4/25	W, 6-1	Mississippi State*	Fayetteville
4/26	L, 2-1	Mississippi State*	Fayetteville
4/30	W, 5-1	at Alabama*	Tuscaloosa, Ala.
5/1	W, 8-4	at Alabama*	Tuscaloosa, Ala.
5/2	W, 4-0	at Alabama*	Tuscaloosa, Ala.
5/8	L, 5-4	Tennessee*	Fayetteville
5/10	W, 5-2	Tennessee*	Fayetteville
5/12	W, 6-2	at Creighton	Omaha, Neb.
5/14	L, 10-1	at Georgia*	Athens, Ga.
5/15	W, 9-0	at Georgia*	Athens, Ga.
5/16	W, 8-1	at Georgia*	Athens, Ga.
5/19	W, 2-1	vs. Tennessee!	Hoover, Ala.
5/20	W, 7-6	vs. Florida!	Hoover, Ala.
5/21	L, 10-5	vs. LSU!	Hoover, Ala.
5/22	L, 10-0	vs. Florida!	Hoover, Ala.
5/29	W, 8-6	vs. Oral Roberts+	Stillwater, Okla.
5/30	W. 7-5	at #11 Oklahoma St.+	Stillwater, Okla.
5/31	W, 4-3	vs. St. John's+	Stillwater, Okla.
6/5	W, 4-3 W, 18-4	#9 Missouri State\$	Fayetteville
6/6	L, 3-1	#9 Missouri State\$	Fayetteville
6/7	W, 3-2	#9 Missouri State\$	
		vs. Virginia#	Fayetteville
6/13	L, 5-3	, ,	Omaha, Neb.
6/15	L, 4-3	vs. Miami#	Omaha, Neb.

^{* -} SEC; ! - SEC Tournament; + - NCAA Stillwater Regional;

^{\$ -} NCAA Fayetteville Super Regional; # - College World Series

|| 2018 COLLEGE WORLD SERIES



EXPERIENCE LEADS HOGS TO NINTH CWS; RUNNER-UP FINISH

Overall Record: 48-21 | SEC Record: 18-12

SEC Finish: T-2nd Overall/ T-1st in Western Division

SEC Tournament Finish: T-3rd

College World Series Finish: Runner-up

All-America Selections: Blaine Knight, RHP; Carson Shaddy, INF; Casey Martin, INF (Freshman);

Heston Kjerstad, OF (Freshman)

CWS All-Tournament Selections: Jared Gates, 1B; Casey Martin, 3B; Dominic Fletcher, OF;

Heston Kjerstad, OF; Blaine Knight, RHP

SEC Freshman of the Year: Heston Kjerstad, OF

All-SEC Selections: Heston Kjerstad, OF; Carson Shaddy, INF; Eric Cole, OF; Blaine Knight, RHP;

Casey Martin, INF; Grant Koch, C (Defense); Dominic Fletcher, OF (Defense)

All-SEC Tournament Selections: Casey Martin, INF

2018 Roster

Head Coach: Dave Van Horn

Assistant Coaches: Wes Johnson, Nate Thompson, Craig Parry, Colby Suggs, Jake Arledge

No.	Name	Pos.	Yr.	Hometown (Last School)
3	Jared Gates	INF	Sr.	Wichita, Kan. (Iowa West. CC)
4	Bryce Bonnin	RHP	Fr.	Mont Belvieu, Texas (Barbers Hill HS)
5	Jacob Nesbit	INF	Fr.	Coppell, Texas (Coppell HS)
6	Hunter Wilson	INF	R-Jr.	Spiro, Okla. (Eastern OK St. JC)
7	Jack Kenley	INF	So.	Germantown, Tenn. (Houston HS)
8	Eric Cole	OF	Jr.	Southlake, Texas (Southlake Carroll HS)
9	Jax Blggers	INF	Jr.	Missouri City, Texas (Cisco JC)
10	Easton Murrell	INF	Fr.	Prosper, Texas (Prosper HS)
11	Keaton McKinney	RHP	R-Jr.	Ankeny, Iowa (Centennial HS)
12	Casey Opitz	C/INF	Fr.	Centennial, Colo. (Heritage HS)
13	Jordan McFarland	INF	So.	Waterloo, III. (Waterloo HS)
14	Cole Turney	OF	Fr.	Richmond, Texas (Fort Bend Travis HS)
15	Casey Martin	INF	Fr.	Lonoke, Ark. (Lonoke HS)
16	Blaine Knight	RHP	Jr.	Bryant, Ark. (Bryant HS)
17	Luke Bonfield	OF	Sr.	Skillman, N.J. (IMG Academy)
18	Heston Kjerstad	OF	Fr.	Amarillo, Texas (Randall HS)
19	Brady Disher	C/INF	Fr.	Trophy Club, Texas (Byron Nelson HS)
20	Carson Shaddy	INF	R-Sr.	Fayetteville, Ark. (Fayetteville HS)
21	Kacey Murphy	LHP	Jr.	Rogers, Ark. (Rogers Heritage HS)
22	Ben McClain	OF	Fr.	Lee's Summit, Mo. (Lee's Summit West HS)
24	Dominic Fletcher	OF	So.	Cypress, Calif. (Cypress HS)
26	Ryan Drake	INF	Fr.	Grapevine, Texas (Grapevine HS)
27	Evan Lee	LHP/OF	So.	Bryant, Ark. (Bryant HS)
28	Kole Ramage	RHP	Fr.	Southlake, Texas (Southlake Carroll HS)
29	Angus Denton	RHP	So.	Beebe, Ark. (Beebe HS)
31	Caleb Bolden	RHP	Fr.	Texarkana, Texas (Pleasant Grove HS)
32	Matt Cronin	LHP	So.	Navarre, Fla. (Navarre HS)
33	Grant Koch	C	Jr.	Fayetteville, Ark. (Fayetteville HS)
34	Jake Reindl	RHP	Jr.	Fayetteville, Ark. (Shiloh Christian)
35	Jacob Kostyshock	RHP	So.	O'Fallon, Mo. (Francis Howell HS)
37	Weston Rogers	LHP	Jr.	Springdale, Ark. (Har-Ber HS)
44	Derek Ripp	INF	Fr.	Olathe, Kan. (St. James Academy HS)
45	Kevin Kopps	RHP	R-So.	Sugar Land, Texas (George Ranch HS)
46	Barrett Loseke	RHP	Jr.	Tulsa, Okla. (Jenks HS)
47	Hunter Milligan	LHP	Fr.	Greenbrier, Ark. (Greenbrier HS)
48	Zack Plunkett	С	R-Jr.	Hurst, Texas (TCU)
55	Isaiah Campbell	RHP	R-So.	Olathe, Kan. (Olathe South HS)
57	Cody Scroggins	RHP	R-So.	Bentonville, Ark. (Bentonville HS)
88	Zebulon Vermillion	RHP	Fr. P	rairie Village, Kan. (Shawnee Mission East)
99	Jackson Rutledge	RHP	Fr.	St. Louis, Mo. (Rockwood Summit HS)




20	12	P	ΔCI	ılts
Lu		n	C 3 I	1112

2018 Re			
Date	Result	Opponent	Location
2/16	W, 14-2	Bucknell	Fayetteville
2/17	W, 32-4	Bucknell	Fayetteville
2/18	W, 3-1	Bucknell	Fayetteville
2/21	W, 1-0	vs. Arizona@	San Diego, Calif.
2/23	L, 4-3	vs. Cal Poly^	San Diego, Calif.
2/24	W, 5-2	at San Diego State^	San Diego, Calif.
2/25	L, 7-6	at San Diego^	San Diego, Calif.
2/28	W, 18-1	Dayton	Fayetteville
3/1	W, 11-0	Dayton	Fayetteville
3/2	W, 4-0	USC	Fayetteville
3/3	L, 3-1	USC	Fayetteville
3/4	W, 7-6 (8)	USC	Fayetteville
3/9	W, 7-2	Kent State-1	Fayetteville Fayetteville
3/11	L, 10-4 W, 11-4	Kent State-2 Kent State	Fayetteville Favetteville
3/13	W, 11-4 W, 13-4	Texas	Fayetteville
3/14	W, 13-4 W, 7-5	Texas	
3/14	W, 7-5 W, 9-4	#4 Kentucky*	Fayetteville Fayetteville
3/17	W, 9-4 W, 14-2	#4 Kentucky-1*	Fayetteville
3/11	W, 14-2 W, 16-9	#4 Kentucky-2*	Fayetteville
3/21	L, 6-3	at Charlotte	Charlotte, N.C.
3/23	W, 6-3	at #2 Florida*	Gainesville, Fla.
3/24	L, 17-2	at #2 Florida*	Gainesville, Fla.
3/25	L, 5-4	at #2 Florida*	Gainesville, Fla.
3/27	W, 8-7	at Memphis~	Memphis, Tenn.
3/29	W, 6-4	at #4 Ole Miss*	Oxford, Miss.
3/30	L, 5-4	at #4 Ole Miss*	Oxford, Miss.
3/31	L, 11-10	at #4 Ole Miss*	Oxford, Miss.
4/3	W, 10-9 (10)	ULM	Fayetteville
4/4	W. 4-0	ULM	Fayetteville
4/6	W, 3-1	#13 Auburn*	Fayetteville
4/7	W, 13-2	#13 Auburn*	Fayetteville
4/8	W, 5-4	#13 Auburn*	Fayetteville
4/10	W, 7-6	Grambling State&	North Little Rock, Ark.
4/12	L, 3-2	South Carolina*	Fayetteville
4/14	W, 2-0	South Carolina-1*	Fayetteville
	W, 3-0	South Carolina-2*	Fayetteville
4/17	W, 11-7	Missouri State	Fayetteville
4/20	L, 6-5	at Mississippi State*	Starkville, Miss.
4/21	L, 5-3	at Mississippi State-1*	Starkville, Miss.
	L, 7-5	at Mississippi State-2*	Starkville, Miss.
4/24	W, 5-1	#4 Texas Tech	Fayetteville
4/27	W, 7-3	Alabama*	Fayetteville
4/28	W, 7-4	Alabama*	Fayetteville
4/29	W, 9-7	Alabama*	Fayetteville
5/4	W, 5-4	at LSU*	Baton Rouge, La.
5/5	L, 6-4	at LSU*	Baton Rouge, La.
5/6	L, 7-5	at LSU*	Baton Rouge, La.
5/11	W, 9-3	#21 Texas A&M*	Fayetteville
5/12	W, 3-1	#21 Texas A&M*	Fayetteville
5/13	W, 6-3	#21 Texas A&M*	Fayetteville
5/17	W, 8-6	at #13 Georgia*	Athens, Ga.
5/18	L, 8-7 (10)	at #13 Georgia*	Athens, Ga.
5/19	L, 3-2	at #13 Georgia*	Athens, Ga.
5/23	W, 13-8	vs. South Carolina\$	Hoover, Ala.
5/25	W, 8-2	vs. Florida\$	Hoover, Ala.
5/26 6/1	L, 2-1 W, 10-2	vs. LSU\$ Oral Roberts!	Hoover, Ala.
6/2	W, 10-2	Southern Miss!	Fayetteville Fayetteville
6/3	W, 10-2 W, 4-3	Dallas Baptist!	Favetteville
6/9	W, 4-3 W, 9-3	South Carolina%	Fayetteville
6/10	w, 9-5 L, 8-5	South Carolina%	Fayetteville
6/11	W, 14-4	South Carolina%	Fayetteville
6/17	W, 14-4 W, 11-5	Texas+	Omaha, Neb.
6/20	W, 11 3 W. 7-4	Texas Tech+	Omaha, Neb.
6/22	W, 7-4 W, 5-2	Florida+	Omaha, Neb.
6/26	W, 3 Z W, 4-1	Oregon State+	Omaha, Neb.
6/27	L, 5-3	Oregon State+	Omaha, Neb.
6/28	L, 5-0	Oregon State+	Omaha, Neb.
3/ 20	L, 0 0	oregon otate.	Omana, Neb.

Tony Gwynn Stadium; ^ - Tony Gwynn Legacy Tournament; * - SEC; ~ - AutoZone Park & - Dickey-Stephens Park; \$ - SEC Tournament; ! - NCAA Fayetteville Regional;
 NCAA Fayetteville Super Regional; + - College World Series

2019 COLLEGE WORLD SERIES ||





HOGS MAKE BACK-TO-BACK TRIPS TO OMAHA FOR FIRST TIME

Overall Record: $46-20 \mid$ SEC Record: 20-10

SEC Finish: T-2nd Overall/ T-1st in Western Division

SEC Tournament Finish: T-5th

College World Series Finish: T-7th

All-America Selections: Isaiah Campbell, RHP; Matt Cronin, RHP; Jack Kenley, INF; Connor Noland, RHP (Freshman)

All-SEC Selections: Trevor Ezell, 1B; Casey Martin, SS; Dominic Fletcher, OF; Heston Kjerstad, OF; Matt Goodheart, DH/UT; Matt Cronin, RP; Patrick Wicklander, SP (Freshman); Connor Noland, SP (Freshman); Christian Franklin, OF (Freshman); Trevor Ezell, 1B (Defense); Dominic Fletcher, OF (Defense).

All-SEC Tournament Selections: Matt Goodheart, DH

2019 Roster

Head Coach: Dave Van Horn

Assistant Coaches: Nate Thompson, Matt Hobbs, Taylor Smart

No.	Name	Pos.	Yr.	Hometown (Last School)
3	Zack Gregory	INF	Fr.	Keller, Texas (Timber Creek HS)
4	Trevor Ezell	INF	R-Sr.	Bryant, Ark. (SE Missouri State)
5	Jacob Nesbit	INF	R-Fr.	Coppell, Texas (Coppell HS)
7	Jack Kenley	INF	Jr.	Germantown, Tenn. (Houston HS)
8	Jordan McFarland	INF	Jr.	Waterloo, III. (Waterloo HS)
10	Matt Goodheart	INF/OF	So.	Magnolia, Ark. (San Jacinto CC)
12	Casey Opitz	C/INF	So.	Centennial, Colo. (Heritage HS)
13	Connor Noland	RHP	Fr.	Greenwood, Ark. (Greenwood HS)
14	Caleb Denny	INF	Fr.	Owasso, Okla. (Owasso HS)
15	Casey Martin	INF	So.	Lonoke, Ark. (Lonoke HS)
16	Andrew Stanley	C	Fr.	Searcy, Ark. (IMG Academy)
17	Trey Harris	0F	Fr.	Little Rock, Ark. (LR Christian Academy)
18	Heston Kjerstad	OF	So.	Amarillo, Texas (Randall HS)
19	Coby Boulware	INF	So.	Anthem, Ariz. (TCU)
20	Elijah Trest	RHP	Fr.	White Oak, Texas (White Oak HS)
21	Jacob Burton	RHP	Fr.	Diana, Texas (New Diana HS)
22	Curtis Washington Jr.	OF/INF	Fr. W	lest Memphis, Ark. (Academies of West Memphis HS)
24	Dominic Fletcher	0F	Jr.	Cypress, Calif. (Cypress HS)
25	Christian Franklin	OF	Fr.	Overland Park, Kan. (Rockhurst HS)
26	Travis Hester	RHP	Fr.	College Station, Texas (College Station HS)
27	Dillon Lifrieri	OF/INF	Fr.	Wilton, Ct. (Wilton HS)
28	Kole Ramage	RHP	So.	Southlake, Texas (Southlake Carroll HS)
29	Angus Denton	RHP	R-So.	Beebe, Ark. (Beebe HS)
31	Caleb Bolden	RHP	So.	Texarkana, Texas (Pleasant Grove HS)
32	Matt Cronin	LHP	Jr.	Navarre, Fla. (Navarre HS)
33	Patrick Wicklander	LHP	Fr.	San Jose, Calif. (Valley Christian HS)
34	Steven Sanchez	LHP	Fr.	Mundelein, III. (Mundelein HS)
35	Jacob Kostyshock	RHP	Jr.	O'Fallon, Mo. (Francis Howell HS)
37	Caden Monke	LHP	Fr.	Mt. Olive, III. (Mt. Olive HS)
39	Evan Taylor	LHP	Fr.	Florence, Ala. (Florence HS)
44	Collin Taylor	RHP	R-So.	Florence, Ala. (Walters State CC)
45	Kevin Kopps	RHP	R-Jr.	Sugar Land, Texas (George Ranch HS)
46	Carter Sells	RHP	Fr.	Brentwood, Tenn. (Ravenwood HS)
48	Zack Plunkett	С	R-Jr.	Hurst, Texas (TCU)
49	Liam Henry	LHP	Fr.	Kansas City, Mo. (Park Hill HS)
54	Will Barker	RHP	Fr.	Sherwood, Ark. (Pulaski Academy)
55	Isaiah Campbell	RHP	R-Jr.	Olathe, Kan. (Olathe South HS)
57	Cody Scroggins	RHP	R-Jr.	Bentonville, Ark. (Bentonville HS)
88	Zebulon Vermillion	RHP		rairie Village, Kan. (Shawnee Mission East)



2019 Results

Date	Result	Opponent	Location
2/16	W, 15-7	Eastern Illinois-2	Fayetteville
	W, 12-3	Eastern Illinois-2	Fayetteville
2/17	W, 3-2	Eastern Illinois	Fayetteville
2/21	W, 6-3	at USC	Los Angeles, Calif.
2/22	W, 8-6	at USC	Los Angeles, Calif.
2/23	WL, 6-4 (10)	at USC	Los Angeles, Calif.
2/27	W, 10-3	Memphis	Fayetteville
3/1	W, 3-1	Stony Brook-1	Fayetteville
	W, 4-3	Stony Brook-2	Fayetteville
3/2	W, 15-7	Stony Brook	Fayetteville
3/6	W, 9-2	Charlotte	Fayetteville
3/8	W, 4-2	Louisiana Tech	Fayetteville
3/9	L, 12-7	Louisiana Tech	Fayetteville
3/10	W, 11-0	Louisiana Tech	Fayetteville
3/12	W, 8-0	Western Illinois	Fayetteville
3/13	W, 11-1 (8)	Western Illinois	Fayetteville
3/15	W, 2-0	Missouri*	Fayetteville
3/16	W, 4-3	Missouri*	Fayetteville
3/17	W, 3-2	Missouri*	Fayetteville
3/19	W, 11-4	at #9 Texas	Austin, Texas
3/20	L, 7-6	at #9 Texas	Austin, Texas
3/22	W, 12-3	at Alabama*	Tuscaloosa, Ala.
3/23	L, 10-0	at Alabama*	Tuscaloosa, Ala.
3/24	W, 10-2	at Alabama*	Tuscaloosa, Ala.
3/26	W, 8-2	at Missouri State	Springfield, Mo.
3/29	W, 5-3	#21 Ole Miss*	Fayetteville
3/30	L, 4-3	#21 Ole Miss*	Fayetteville
3/31	L, 10-5	#21 Ole Miss*	Fayetteville
4/2	L, 17-7	Little Rock	Fayetteville
4/5	L, 6-3	at #15 Auburn-1*	Auburn, Ala.
	W, 9-6 (15)	at #15 Auburn-2*	Auburn, Ala.
4/6	W, 8-0	at #15 Auburn*	Auburn, Ala.
4/9	W, 15-8	Oral Roberts	Fayetteville
4/12	L, 3-2	at #6 Vanderbilt*	Nashville, Tenn.
4/13	L, 12-2	at #6 Vanderbilt*	Nashville, Tenn.
4/14	W, 14-12	at #6 Vanderbilt*	Nashville, Tenn.
4/16	W, 16-4 (7)	Arkansas-Pine Bluff	Fayetteville
4/18	W, 5-3	#2 Mississippi State*	Fayetteville
4/19	W, 12-5	#2 Mississippi State*	Fayetteville
4/20	W, 10-2	#2 Mississippi State*	Fayetteville
4/23	W, 19-2	Northwestern State	Fayetteville
4/24	L, 10-7	Northwestern State	Fayetteville
4/26	W, 11-9	#18 Tennessee*	Fayetteville
4/27	W, 15-3	#18 Tennessee*	Fayetteville
4/28	W, 4-3 (10)	#18 Tennessee*	Fayetteville
4/30	W, 17-3	Grambling State&	North Little Rock, Ark.
5/3	W, 5-2	at Kentucky*	Lexington, Ky.
5/5	W, 9-1	at Kentucky-1*	Lexington, Ky.
5/5	L, 4-3	at Kentucky-2*	Lexington, Ky.
5/9	W, 14-4	#15 LSU*	Fayetteville
5/10	W, 11-6	#15 LSU*	Fayetteville
5/11	L, 3-2	#15 LSU*	Fayetteville
5/16	W, 7-3	at #17 Texas A&M*	College Station, Texas
5/17	L, 6-2	at #17 Texas A&M*	College Station, Texas
5/18	L, 6-1	at #17 Texas A&M*	College Station, Texas
5/22	W, 5-3	vs. Ole Miss\$	Hoover, Ala.
5/23	L, 3-1	vs. Georgia\$	Hoover, Ala.
5/24	L, 3-2	vs. Ole Miss\$	Hoover, Ala.
5/31	W, 11-5	Central Connecticut State!	Fayetteville
6/1	W, 3-1	TCU!	Fayetteville
6/2	W, 6-0	TCU!	Fayetteville
6/8	W, 11-2	Ole Miss%	Fayetteville
6/9	L, 13-5	Ole Miss%	Fayetteville
6/10	W, 14-1	Ole Miss%	Fayetteville
6/15	L, 1-0	Florida State+	Omaha, Neb.
6/17	L, 5-4	Texas Tech+	Omaha, Neb.

^{* -} SEC; & - Dickey-Stephens Park; \$ - SEC Tournament;

^{! -} NCAA Fayetteville Regional; % - NCAA Fayetteville Super Regional; + - College World Series



MAHA HISTORY

NCAA Tournamen Regional Record:		60-41 (.59
Super Regional Re		13-8 (.6
CWS Record:		15-20 (.42
2019 College Wor		
TD Ameritrade Par Florida State	k • Omana, Neb L). 1·
Texas Tech	L	5
2019 Fayetteville	Super Region	al (2-1)
Baum-Walker Stadi	um • Fayettevi	lle, Ark.
Ole Miss	W	11
Ole Miss	L	13
Ole Miss	W	14
2019 Fayetteville Baum-Walker Stadi		
Central Connecticu		11. 11.
TCU	W W	3
TCU	W	6
2018 College Wor		
TD Ameritrade Par		
Texas	W	11-
Texas Tech	W	7
Florida	W	5
Oregon State	W	_
Oregon State Oregon State	L L	5 5
2018 Fayetteville	Super Pegion	al (2-1)
Baum Stadium • Fa		
South Carolina	W	9
South Carolina	Ë	8
South Carolina	W	14
2018 Fayetteville))
Baum Stadium • Fa		
Oral Roberts	W	10
Southern Miss	W	10
Dallas Baptist	W	4
2017 Fayetteville Baum Stadium • Fa		.)
Oral Roberts	W W	3
Missouri State	W L	5
Oral Roberts	W	2
Missouri State	W	11:
Missouri State	L VV	3

HA HISTOR	RY			
2015 Stillwater Regi	onal (3-0)			
Allie P. Reynolds Stadi		r Okla		
Oral Roberts	W	8-6		
Oklahoma State	W	7-5		
St. John's	W	4-3		
ot. 001111 3	"	13		
2015 Fayetteville Super Regional (2-1)				
Baum Stadium • Fayet	teville, Ark.			
Missouri State	W	18-4		
Missouri State	L	3-1		
Missouri State	W	3-2		
2015 College World S	Sarias (N-2)			
TD Ameritrade Park •				
Virginia	L	5-3		
Miami (Fla.)	Ī	4-3		
Wildilli (i id.)	L	43		
2014 Charlottesville				
Davenport Field • Cha	rlottesville, Va			
Liberty	W	3-2		
Virginia	L	3-0		
Bucknell	W	10-0		
Virginia	L	9-2		
2013 Manhattan Reg	ional (2-2)			
Tointon Stadium • Mar				
Bryant	L L	4-1		
Wichita State	W	3-1		
Bryant	W	12-3		
Kansas State	Ľ	4-3		
Runsus otute	_			
2012 Houston Regio				
Reckling Park • Houst				
Sam Houston State	W	5-4		
Rice	W	1-0		
Sam Houston State	W	5-1		
2012 Waco Super Re	gional (2-1)			
Baylor Ballpark • Waco	o, Texas			
Baylor	L	8-1		
Baylor	W	5-4		
Baylor	W	1-0 (10)		
2012 0 11 11	n			
2012 College World	Omaha Mak			
T.D. Ameritrade Park •		0.1		
Kent State	W	8-1		
South Carolina	W	2-1		
South Carolina	L L	2-0		
South Carolina	L	3-2		

llwater, Ol	‹la.	
	8-6 7-5	
	4-3	
ional (2- 1 Ark.	l)	
AIK.	18-4	
	3-1	
	3-2	
0-2)		
Neb.		
	5-3 4-3	
al (2-2)		
lle, Va.		
	3-2 3-0	
	10-0	
	9-2	
:-2)		
Kan.		
	4-1	
	3-1 12-3	
	4-3	
))		
S		
	5-4 1-0	
	5-1	
2-1)		
_ 1/		
	8-1 5-4	
1-(0 (10)	
	- (,	
2-2) Neb.		
NED.	8-1	
	2-1	
	2-0 3-2	
	J L	

2011 Tempe Regiona		
Packard Stadium • Te		
Charlotte	L	3-2
New Mexico	W	3-0
Charlotte	W	11-3
Arizona State	L	13-4
2010 Fayetteville Re		
Baum Stadium • Faye	tteville, Ark W	
Grambling State	W	19-7
Washington State		6-4
Washington State	L	10-7
Washington State	W	7-2
2010 Tempe Super F	Regional (C)-2)
Packard Stadium • Te	-	7 ((10)
Arizona State	L	7-6 (12)
Arizona State	L	7-5 (12)
2009 Norman Regio		
Mitchell Park • Norma		10.0
Washington State	W	10-3
Oklahoma	W	17-6
Oklahoma	W	11-0
2009 Tallahassee Si		
Howser Stadium • Tal		
Florida State	W	7-2
Florida State	W	9-8
2009 College World	Series (2-	2)
Rosenblatt Stadium •		
Cal State Fullerton	W	10-6
LSU	L	9-1
Virginia	W	4-3 (12)
LSU	L	14-5
2008 Stanford Regi		
Klein Field • Palo Alto		
Pepperdine	L	4-3
Stanford	L	5-1
2007 Fayetteville Re	egional (2-	-2)
Baum Stadium • Faye		
Albany	W	9-0
Oklahoma State	L	14-3
	W	6-0
Creighton Oklahoma State	L	7-6

2006 Fayetteville I Baum Stadium • Faye)
Oral Roberts	L L	4-3 (11)
Princeton	W	. , ,
Oklahoma State	vv L	6-2 6-5
200E Austin Posio	nal (2-2)	
2005 Austin Regio Disch-Falk Field • Au		
Miami (Ohio)	W W	9-5
Texas	W	9-2
Texas	Ü.	19-8
Texas	Ĺ	5-2
2004 Fayetteville I	Regional (4-1))
Baum Stadium • Fay		
Le Moyne	W	4-1
Wichita State	L	4-3
Missouri	W	10-7
Wichita State	W	11-9
Wichita State	W	4-3
2004 Fayetteville	Super Region	al (2-0)
Baum Stadium • Fay	etteville, Ark.	
Florida State	W	7-5
Florida State	W	4-2
2004 College World	d Series (0-2)
Rosenblatt Stadium	· Omaha, Neb.	
Texas	L	13-2
Arizona	L	7-2
2003 Austin Regio		
Disch-Falk Field • Au	stin, Texas	
Lamar	L	3-2
Bucknell	W	10-7
Lamar	L	7-6
2002 Wichita Regio		
Eck Stadium • Wichit		
Oklahoma	W	8-5
Oral Roberts Oral Roberts	W W	7-6 11-6
2002 Clemson Sup Kingsmore Stadium		
Clemson	W W	9-6
Clemson Clemson	L L	8-7 7-4
1999 Fayetteville R Baum Stadium • Faye		
Delaware	W W	10-6
SMS	Ľ	9-8 (10)
Clemson	L	12-4
Cicilisuii	L	14
1998 Midwest Regi		
Eck Stadium • Wichit Arizona State	a, Kan. I	8-4
	1	0.4

4-3 (11)

6-2 6-5

9-5 9-2 19-8

5-2

4-1 4-3 10-7 11-9

4-3

7-5 4-2

13-2

7-2

3-2

10-7

7-6

8-5 7-6

11-6

9-6 8-7

7-4

10-6 9-8 (10) 12-4

8-4

7-6



Wichita State	W	3-2 (11)
Georgia Tech	L	2-0
1996 Central II Regi	onal (0-2))
Dan Law Field • Lubb	ock, Texas	
Oklahoma State	L	6-5
Southern California	L	15-5
1995 Midwest I Reg	ional (0-2)
Eck Stadium • Wichita	a, Kan.	
Stanford	L	10-3
Texas Tech	L	14-10
1990 Midwest Regio	nal (0-2)	
Eck Stadium • Wichita	a, Kan.	
Fordham	L	8-5

Wichita State

ROAD TO OMAHA HISTORY ||



1989 Northeast Regional (4-1)				
Municipal Stadium •	Waterbury, Conn.			
Le Moyne	L	7-5		
George Washington	W	8-2		
Illinois	W	9-2		
Arizona State	W	1-0		
Le Moyne	W	6-5		

1989 College World Series (1-2)			
Rosenblatt Stadium • Omaha, Neb.			
Wichita State	L	3-2	
North Carolina	W	7-3	
Wichita State	L	8-4	

1988 Midwest Regional (0-2)				
Allie P. Reynolds Stadiu	ım • Stillv	vater, Okla.		
Loyola-Marymount	L	8-3		
Oklahoma State	L	13-7		

1987 NCAA South I Regional (4-0)				
Joe W. Davies Stadiu	m • Huntsville	e, Ala.		
Middle Tenn. State	W	10-7		
West Virginia	W	7-2		
Clemson	W	6-5 (10)		
Clemson	W	4-2		

1987 College World Series (1-2)		
Rosenblatt Stadiu	ım • Omaha, Neb.	
Texas	L	13-6
Georgia	W	5-4
LSU	L	5-2

1986 NCAA Midwest Regional (1-2)		
Allie P. Reynolds Sta	dium • Stillwate	er, Okla.
Oregon State	W	4-3
Stanford	L	2-0
Oregon State	L	1-0

1985 South II Regional (4-0)			
Seminole Stadium • Tallahassee, Fla.			
Eastern Kentucky	W	20-13	
George Mason	W	13-9	
Florida State	W	7-6	
Georgia Tech	W	7-5	


1985 College World Series (2-2)			
Rosenblatt Stadium	 Omaha, Neb. 		
South Carolina	W	1-0	
Mississippi State	L	5-4	
Stanford	W	10-4	
Texas	L	8-7	

1983 Midwest Regional (0-2)		
Allie P. Reynolds	Stadium • Stillwat	er, Okla.
Oral Roberts	L	7-6
Wichita State	L	6-3

1980 Midwest Regional (1-2)			
J.L. Johnson Stadium • Tulsa, Okla.			
Oral Roberts	W	3-2	
Missouri	L	6-0	
California	L	7-1	

1979 East Regional (4-0)		
Seminole Stadium •	Tallahassee, Fla.	
George Washington	W	12-11
Florida	W	9-1
Delaware	W	8-6
Delaware	W	4-3

1979 College World Rosenblatt Stadium		
Pepperdine	W	5-4
Arizona	W	10-3
Texas	W	9-4
Cal State Fullerton	L	13-10
Cal State Fullerton	L	2-1



All-American catcher Ronn Reynolds was a pivotal piece in leading Arkansas to its first College World Series appearance in 1979 and a runner-up finish. Reynolds led the offense by hitting .347 and driving in 42 runs. He was a unanimous All-SWC selection and made the SWC All-Tournament team.

1973 NCAA District VI (0-2)		
Arlington Stadium •	Arlington, Texas	
Trinity	Ĺ	6-0
Toyac-Dan American	1	1-1



|| CONFERENCE TOURNAMENT HISTORY

Georgia

Florida

Vanderbilt

SEC Tournament (34-42)

2019 SEC Tournament (1-2)		
Hoover Metropo	litan Stadium • H	oover, Ala.
Ole Miss	W	5-3
Georgia	L	3-1
Ole Miss	L	3-2

2018	SEC	Tournament	(2-1)
------	-----	------------	-------

Hoover Metropolitan	Stadium	 Hoover, Ala.
South Carolina	W	13-8
Florida	W	8-
LSU	L	2-

2017 SEC Tournament (3-2)

Hoover Metropolita	n Stadiu	ım • Hoover, Ala.
Mississippi State	L	4-3
Auburn	W	12-0 (7)
Mississippi State	W	9-2
Florida	W	16-0 (7)
LSU	L	4-2

2015 SEC Tournament (2-2)

Hoover Metropolitan Stadium • Hoover, Ala.			
Tennessee	W	2-1	
Florida	W	7-6	
LSU	L	10-5	
Florida	L	10-0	

2014 SEC Tournament (3-2)

Hoover Metropo	ılitan Stadium •	Hoover, Ala.
Texas A&M	W	4-0
Ole Miss	W	2-1
LSU	L	7-2
Ole Miss	W	8-7
LSU	L	11-1

2013 SEC Tournament (2-1)

Hoover	Metropolitan	Stadium •	Hoover, Ala.
Ole Mis	S	W	2-1 (10)
LSU		W	4-1
LSU		L	3-1

2012 SEC Tournament (0-2)

Regions Park • Hoo	ver, Ala.	
Mississippi State	L	9-1
Ole Miss	L	2-0

2011 SEC Tournament (2-2)

Regions Park • Hoo	ver, Ala.	
Alabama	L	7-4
Mississippi State	W	7-2
Alabama	W	4-1
Vanderbilt	L	3-2

2010 SEC Tournament (0-2)

Regions Park	• Hoover, Ala.	
Vanderbilt	Ĺ	2-0
Florida	L	5-4
2009 SEC To	urnament (2-2)	
Regions Park	 Hoover, Ala. 	
Florida	W	8-5

2007 SEC Tournament (3-1)

Regions Park • Hoover, Ala.		
Alabama	W	6-0
South Carolina	W	6-0
South Carolina	W	3-2
Vanderbilt	L	7-4

2006 SEC Tournament (0-2)

Hoover Metropolitan	Stadium •	Hoover, Ala.
Ole Miss	L	9-4
Alabama	L	4-3

2005 SEC Tournament (0-2)

Hoover Metropolitai	n Stadiı	ım • Hoover, Ala.
Florida	L	9-8
Alabama	L	5-4

2004 SEC Tournament (2-2)

Hoover Metropolitan Stadium • Hoover, Ala.		
Tennessee	L	8-6
Ole Miss	W	4-3
Tennessee	W	4-1
South Carolina	L	3-2

2003 SEC Tournament (0-2)

Hoover Metropolita	an Stadiui	m ∙ Hoover, Ala.
LSU	L	5-4
Ole Miss	L	8-7

2002 SEC Tournament (1-2)

Hoover Metropolitan Stadium • Hoover, Ala.			
South Carolina	L	10-1	
Auburn	W	8-5	
South Carolina	L	6-2	

1999 SEC Tournament (4-2)

nouver metropolitari staululli * nouver, Ala.				
Kentucky	W	6-4		
Auburn	L	3-2 (11)		
LSU	W	9-8		
Auburn	W	9-5		
Auburn	W	9-6		
Alahama	1	9-3		

1998 SEC Tournament (3-1)

Hoover Metropolita	n Stadiun	n • Hoover, Ala.
LSU	W	8-4
Mississippi State	W	10-3
Mississippi State	W	7-3
Auburn	L	7-5

1997 SEC Tournament (0-1)

2-1

10-7

11-1

Golden Park •	Columbus, Ga.	
Auburn	L	7-3

1996 SEC Tournament (0-1)

Hoover Metropolitan	Stadium • Hoove	r, Ala.
Kentucky	L	7-

1995 SEC W. Div. Tournament (2-2)

L	Dudy Noble Field • Starkville, Miss.		
(le Miss	W	5-2
ŀ	Alabama	W	5-2
ŀ	Alabama	L	8-7
L	.SU	L	7-6

1994 SEC W. Div. Tournament (0-2)

Swayze Field •	Oxford, Miss.	
Auburn	L	3-1 (17)
LSU	L	5-2

1993 SEC W. Div. Tournament (1-2)

• Baton Rouge, La.	
W	5-2
L	3-1
L	13-7

1992 SEC Tournament (1-2)

Superdome · New	Orleans, La.	
South Carolina	W	8-6
LSU	L	8-1
South Carolina	L	9-5

SWC Tournament (18-25)

1990 SWC Tournament (1-2)

Disch-Falk Fie	ld • Austin, Texas	
Rice	W	7-5
Texas	L	11-4
Houston	L	7-1

1989 SWC Tournament (1-2)

Olsen Field • (College Station, Texas	
Texas	L	8-3
Houston	W	5-4
Texas	L	9-1

1988 SWC Tournament (0-2)

Texas A&M

Houston

Texas

George Cole Field • Fayetteville, Ark.

Texas	L	7-1
1987 SWC Tou	rnament (2-2)	
Disch-Falk Field	d • Austin, Texas	
Texas A&M	W	4-3
Texas	L	10-3

4-3

14-9

3-2

1986 SWC Tournament (0-1)

Olsen Field • 0	College Station, Texas	
Texas A&M	L	4-0

1985 SWC Tournament (3-0)

George	Cole Field • Fayetteville, Ark.	
Baylor	W	6-4
Texas	W	9-5
Texas	W	10-6

1984 SWC Tournament (0-2)

Disch-Falk F	ield • Austin, Texas	
Texas	L	8-1
Rice	L	8-1

1983 SWC Tournament (3-2)

Disch-falk Field	1 • Austin, Texas	
Houston	W	4-3
Texas	L	9-2
Houston	W	9-7
Texas	W	5-4
Texas	L	14-0

1982 SWC Tournament (1-2)

Olsen Field • Co	ollege Station, Tex	as
Houston	W	9-
Texas	L	8-0
Houston	L	9-

1981 SWC Tournament (2-2)

Disch-Falk Field	d • Austin, Texas	
Houston	L	7-2
Rice	W	5-4
Houston	W	9-3
Texas	L	11-1

1980 SWC Tournament (3-2)

Olsen Field •	College Station, Texas	
Texas A&M	W	19-10
Texas	L	6-4
Texas Tech	W	6-5
Texas	W	8-7
Texas	L	9-4

1979 SWC Tournament (2-2)

Disch-falk Field	 Austin, lexas 	
Baylor	W	6-1
Texas	L	6-2
Texas A&M	W	6-2
Texas	L	12-6

1978 SWC Tournament (0-2)

Disch-Falk Fie	ld • Austin, Texas	
Baylor	L	1-0
Texas A&M	L	5-0

1977 SWC Tournament (0-2)

Disch-Falk Field	I • Austin, Texas	
Texas A&M	L	5-
Texas	L	8-



ALL-AMERICANS (28) ||





Tim Lollar P/DH - 1978



Ronn Reynolds C - 1979



Steve Krueger LHP - 1980



Kevin McReynolds OF - 1980, 81



Jeff King 3B - 1985, 86



Mike Loggins OF - 1985



Ralph Kraus 0F - 1986



Andy Skeels C - 1987




Troy Eklund 0F - 1989



Greg D'Alexander 3B - 1990



Phillip Stidham RHP - 1990, 91



Kenderick Moore 2B - 1996



Ryan Lundquist OF - 1997



Charlie Isaacson RHP - 1999



David Walling RHP - 1998, 99



Jess Todd RHP - 2007



Nick Schmidt LHP - 2006, 07



Zack Cox INF - 2010



Brett Eibner OF/RHP - 2010



Matt Reynolds INF - 2012



Ryne Stanek . RHP - 2013



Andrew Benintendi OF - 2015



Blaine Knight RHP - 2018



Carson Shaddy INF - 2018



Isaiah Campbell RHP - 2019



Matt Cronin RHP - 2019



Jack Kenley INF - 2019




Heston Kjerstad OF - 2020

FRESHMAN ALL-AMERICANS (23)




Jeff King 3B - 1984



Phillip Stidham RHP - 1989



Matt Carnes RHP - 1995



Matt Erickson 3B - 1995



Brian Kirby OF - 1998



Charlie Isaacson RHP - 1999



Jake Dugger OF - 2004



Danny Hamblin DH - 2004



Nick Schmidt LHP - 2005



Shaun Seibert RHP - 2005



James Ewing 2B - 2006



Brett Eibner OF/RHP - 2008



Zack Cox 3B - 2009



Barrett Astin RHP - 2011

RHP - 2019



Dominic Ficociello INF - 2011



Nolan Sanburn RHP - 2011



Tyler Spoon OF - 2013



RHP - 2015

Dominic Fletcher

CF - 2017











INF - 2020





Allen Williams INF - 1992 (2nd) 1994 (2nd)



Ty Bilderback OF - 1995 (1st)



Kit Pellow DH - 1995 (1st)



Matt Carnes RHP - 1996 (2nd), 1997 (2nd)



Kenderick Moore 2B - 1996 (1st)



Matt Erickson 3B - 1996 (2nd) 1997 (1st)



Jeremy Jackson OF - 1997 (1st)



Ryan Lundquist OF - 1997 (1st), 1998 (2nd)



Charlie Isaacson RHP - 1999 (1st)



Rodney Nye 3B - 1999 (2nd)



David Walling RHP - 1998 (1st), 1999 (2nd)



Ryan Fox OF - 2003 (1st)



Scott Hode SS - 2004 (2nd)



Clint Arnold OF - 2005 (Fr.)



OF - 2006 (2nd)



Jess Todd RHP - 2007 (1st)



Nick Schmidt LHP - 2005 (Fr.), 2006 (1st), 2007 (1st)



Dallas Keuchel LHP - 2007 (Fr.)



Logan Forsythe 3B - 2008 (1st)



Zack Cox INF - 2010 (1st)



Brett Eibner OF/RHP - 2010 (2nd)



Drew Smyly LHP - 2010 (2nd)



RHP - 2011 (2nd)



Dominic Ficociello INF - 2011 (Fr., Def.), 2012 (Def.)



Bo Bigham INF - 2012 (2nd)



Matt Reynolds INF - 2012 (1st)



Brian Anderson OF - 2013 (2nd)



Ryne Stanek RHP - 2013 (1st)



C - 2014 (Def.)



Eric Fisher 1B - 2014 (2nd, Def.)



OF - 2014 (Fr.), 2015 (1st)



Zach Jackson RHP - 2015 (1st)



Keaton McKinney RHP - 2015 (Fr.)



Bobby Wernes 3B - 2015 (Def.)



Jax Biggers SS - 2017 (2nd)



Grant Koch C - 2017 (1st), 2018 (Def.)



Dominic Fletcher CF - 2017 (Fr.), 2018 (Def.), 2019 (2nd, Def.)



Heston Kjerstad OF - 2018 (2nd, Fr.); 2019 (2nd)



Carson Shaddy INF - 2018 (1st)



Eric Cole OF - 2018 (2nd)



Blaine Knight RHP - 2018 (2nd)



Casey Martin INF - 2018 (2nd, Fr.), 2019 (2nd)



Trevor Ezell 1B - 2019 (2nd, Def.)



Matt Goodheart DH/UT - 2019 (2nd)



Matt Cronin RP - 2019 (2nd)



Patrick Wicklander SP - 2019 (Fr.)



Connor Noland SP - 2019 (Fr.)



Christian Franklin OF - 2019 (Fr.)

ALL-SWC / ALL-TOURNAMENT ||

All-SWC Selections	
Player, Pos.	Year(s)
Marc Brumble, OF	1977
Kevin Campbell, RHP	1984
Bubba Carpenter, 1B/OF	1989-91
Charlie Corbell, RHP	1982
Greg D'Alexander, 3B	1989-90
Billy Dees, 1B	1982-83
Tim Deitz, RHP	1985
Bobby Edwards, RHP	1987-88
Troy Eklund, OF	1988-89
Fred Farwell, RHP	1985
Tony Gilmore, C	1990
Jeff Hemm, C	1978
John Hennell, 1B	1981
Mark Johnson, OF	1990-91
Jeff King, 3B	1985-86
Ralph Kraus, OF	1986
Steve Krueger, LHP	1979-80
Mike Loggins, OF	1984-85
Tim Lollar, LHP/DH	1978
Scott Loseke, OF	1983
Kevin McReynolds OF	1980-81
Bill Montgomery, OF	1976
Mike Oquist, RHP	1989
Tom Pagnozzi, C	1983
Steve Parker, RHP	1986
Dave Patterson, 1B	1986
Tim Peters, RHP	1987
Kirk Piskor, C/OF	1991
Scott Pose, OF	1989
Johnny Ray, 2B	1978-79

Ronn Reynolds, C	1979
Norm Roberts, OF	1983, 85
Kenny Rogers, 3B	1981
Andy Skeels, C	1987
Phillip Stidham, RHP	1989-91
Mark Swope, RHP	1989-90
Scott Tabor, RHP	1981-82
Tim Thomas, 2B	1990
Dave Van Horn, 2B	1982
Ed Wallace, 1B	1979
Larry Wallace, SS	1979
Doyle Wilson, C	1986


SWC All-Tournament Selections	
Player, Pos.	Year(s)
Marc Brumble, OF	1979
Bubba Carpenter, 1B	1990
Don Carter, OF	1981
Randell Carter, 2B	1980
Charlie Corbell, P	1983
Tim Deitz, P	1985
Fred Farwell, P	1985
Jeff Hemm, C	1977
John Hennell, 1B	1979-81
Jeff Houck, OF	1990
Jeff King, 3B	1984, 1985
Ralph Kraus, OF	1986
Mike Loggins, OF	1985
Scott Loseke, OF	1982, 1983
Kevin McReynolds, OF	1980 (MVP)
Dave Patterson, 1B	1985 (MVP)
Kirk Piskor, OF	1990

Johnny Ray, 2B	1979
Ronn Reynolds, C	1979, 1980
Norm Roberts, OF	1983, 1985
Mike Robinson, OF	1982
Kenny Rogers, 3B	1981
Andy Skeels, C	1987
Scott Tabor, P	1979
Reggie Thomas, DH/OF	1980, 1981
Dave Van Horn, 2B	1982
Reggie Thomas, DH/OF	1980, 1981
Dave Van Horn, 2B	1982
Larry Wallace, SS	1979
Doyle Wilson, C	1985

SEC All-Tournament Selections	
Player, Pos.	Year(s)
Bo Bigham, 2B	2009
Luke Bonfield, OF/DH	2017
Mark Burnett, 2B	1999
Brent Caldwell, C	1998
Matt Carnes, RHP	1995
Cody Clark, C	2002
Casey Coon, OF	2007
Zack Cox, 3B	2009
Jake Dugger, OF	2004
Scott Epps, C	1992
Matt Goodheart, DH/UT	2019
Danny Hamblin, 1B	2007
Joe Jester, SS	1998-99
Casey Martin, 3B	2018
James McCann, C	2011
Kenderick Moore, 1B/0F	1994, 99

Kacey Murphy, LHP		2017
Rodney Nye, 1B	1998, 1999	(MVP)
Nick Pitts, OF		2003
Kyle Robinson, OF		201
Nick Schmidt, LHP		2007
David Skeels, C		1995
Chad Spanberger, 1B	2017	(MVP)
Tyler Spoon, OF		2013
Ryne Stanek, RHP		2013
Jess Todd, RHP		2007
Ben Tschepikow, SS		2009
Matt Vinson, OF		2013
Jack Welsh, OF		1998

Player, Pos.	Year(s)
Marc Brumble, OF	1979
Dominic Fletcher, CF	2018
Jared Gates, 1B	2018
Jeff King, 3B	1985
Heston Kjerstad, LF	2018
Blaine Knight, RHP	2018
Ralph Kraus, OF	1985
Steve Krueger, LHP	1979
Casey Martin, 3B	2018
Kevin McReynolds, OF	1979
Larry Wallace, SS	1979



Outfielder Kevin McReynolds earned the distinction as one of the greatest Razorbacks of all time after his three years in Fayetteville. McReynolds was named an All-American and All-SWC player in 1980 and 1981. He was a member of Arkansas' first College World Series team in 1979 and went on to have a productive MLB career, playing 12 seasons combined between the San Diego Padres, New York Mets and Kansas City Royals.

1979 (2) Ronn Reynolds, C^*

|| MLB DRAFT (234)

Key: Players selected in the June first-year player draft unless otherwise noted. Following the 1987 season there has only been one draft (June Draft). The first MLB Draft was held in 1965. Prior to 1965, players just signed professional contracts once their collegiate careers were over.

- \$ Selected in January draft % Selected in June secondary draft * Played or plays in the Major Leagues
- ^ Returned to school

First-Round Razorbacks

First-	Round Razorbacks									
Year	Player	Team	Rd (Pick)							
1981	Kevin McReynolds, OF	Padres	1st (6)							
1986	Jeff King, SS/3B	Pirates								
1999	David Walling, RHP	Yankees	1st (27)							
2007	Nick Schmidt, LHP	Padres	1st (23)							
2008	Logan Forsythe, 3B	Padres	1st (46)							
2010	Zack Cox, 3B	Cardinals	1st (25)							
2013	Ryne Stanek, RHP	Rays	1st (29)							
2015	Andrew Benintendi, OF	Red Sox	1st (7)							
2020	Heston Kjerstad, OF	Orioles	1st (2)							
1965										
Bill Gr	ay, OF	Twins	37th (665)							
1973										
	Cochran, 2B	Cardinals	33rd (683)							
	nan Smith, OF	Cardinals	45th (733)							
	y Neal, OF	Cardinals	47th (737)							
Steph	en Ballard, 1B	Cardinals	48th (739)							
1975	(1)									
Richa	rd Miller, P	Astros	15th (350)							
1976	• • • • • • • • • • • • • • • • • • • •									
Byron	Ormsby, SS	Red Sox	16th (382)							
1977										
Tim Lo	ollar, LHP^*	Indians	5th (115)							
1978										
	ollar, LHP*	Yankees	4th (104)							
Arvis	Harper, OF	Astros	14th (349)							
Bill Ba	kewell, RHP [^]	Reds 28th (65								

White Sox

1980 (5) Steve Krueger, LHP	Mariners	4th (84)
Ronn Reynolds, C*	Mets	5th (105)
John Hennell, 1B^	Mets	15th (365)
Randall Carter, 2B	Rangers	19th (482)
Todd Zacher, 3B [^]	Dodgers	28th (684)
1981 (7)		
Kevin McReynolds, OF*	Padres	1st (6)
Reggie Thomas, OF	Tigers	8th (197)
Scott Tabor, RHP^	Braves	12th (296)
Don Carter, OF	Expos	12th (302)
John Hennell, 1B	Padres	13th (316)
Todd Zacher, 3B	Giants	23rd (579)
Ed Vidmar, P	White Sox	32nd (770)
1982 (5)		
Chris Shaddy, SS	Blue Jays	8th (186)
Dave Van Horn, 2B	Braves	10th (245)
Scott Tabor, RHP	Tigers	11th (282)
Ed Myers, RHP	Athletics	12th (313)
Scott Glanz, P	Angels	13th (321)
1983 (5)		
Mike Robinson, OF	Cardinals	5th (130)
Tom Pagnozzi, C*	Cardinals	8th (208)
Scott Loseke, OF	Reds	11th (264)
Charlie Corbell, RHP	Giants	21st (534)
Bobby Joe Edmonds, 0F%	Cardinals	3rd (55)
1984 (4)		
Brett Harrison, SS	Cardinals	4th (87)
Jim Ward, 2B	Dodgers	5th (129)
Mark Berry, C	Reds	6th (137)
Derrick Richardson, 3B% [^]	Cubs	2nd (39)
1985 (10)		
Mike Loggins, OF	Royals	3rd (71)
Ellis Roby, 2B	Braves	5th (120)
Tim Deitz, RHP	Reds	6th (136)
Mark Jackson, INF/OF	Cardinals	8th (202)
	Orioles	8th (203)
Norm Roberts, OF		
Norm Roberts, OF Fred Farwell, LHP Gary Murphy, RHP	Dodgers Astros	10th (246) 14th (352)

20th (500)


21st (538)

22nd (566)

Reds

Phillies

Cardinals



5th (109)

Gary Curtis, SS


Derrick Richardson, INF

Howard Hilton, RHP*

Jeff King was selected with the No. 1 overall pick of the 1986 draft by the Pittsburgh Pirates. He played 11 seasons with the Pirates and Kansas City Royals. He is one of nine Razorbacks to be drafted in the first round.

1986 (7)		
Jeff King, SS/3B*	Pirates	1st (1)
Kevin Campbell, RHP*	Dodgers	5th (120)
Doyle Wilson, C	Indians	10th (239)
Ralph Kraus, OF	Yankees	10th (262)
Steve Parker, LHP Dave Patterson, 1B	Cubs Giants	12th (298) 14th (344)
Bob Chadwick, P%	Brewers	6th (92)
DOD CHadwick, 1 70	Dieweis	Otii (72)
1987 (8) Andy Skeels, C	Padres	7th (172)
Jim Kremers, 3B/OF^*	Reds	8th (206)
Keith Helton, LHP	Mariners	14th (344)
Spencer Wilkinson, RHP	Rangers	14th (362)
Ray Harris, LHP [^]	Angels	14th (368)
Tim Sherrill, LHP*	Cardinals	18th (461)
Mike Sisco, SS John Cebuhar, LHP^	Mariners Reds	20th (500) 22nd (569)
		22114 (007)
1988 (4) Jim Kremers, C*	Braves	2nd (33)
John Cebuhar, LHP	Cardinals	14th (366)
Ray Harris, LHP	Athletics	22nd (567)
Troy Eklund, OF^	Indians	35th (891)
1989 (7)		
Cole Hyson, RHP	Astros	9th (228)
Mike Oquist, RHP*	Orioles	13th (321)
Troy Eklund, OF	Rangers	25th (637)
Dennis Fletcher, P	Cardinals	28th (716)
Greg D'Alexander, 3B/C^	Orioles	31st (789)
Scott Pose, OF*	Reds	34th (885)
Rod Stillwell, SS	Royals	60th (1,417)
1990 (3)	Actros	0+h /210)
Tony Gilmore, C Phil Stidham, RHP^*	Astros Braves	8th (218) 11th (282)
Mark Swope, RHP	Twins	11th (293)
,		(=++,
1991 (4)	Dodgoro	E+b (144)
Doug Bennett, RHP Phil Stidham, RHP*	Dodgers Tigers	5th (144) 15th (401)
Mark Johnson, OF	Royals	17th (445)
Brian Dennison, LHP	Brewers	23rd (599)
1992 (1)		
Allen Williams, 3B	Red Sox	46th (1,290)
1993 (3)		
Tom Czanstkowski, RHP	Astros	26th (728)
Ryan Whitaker, RHP	Athletics	27th (769)
Kortney Paul, C^	Cardinals	48th (1,332)
1994 (4)		
Bob Hughes, OF	Expos	18th (504)
Doyle Preston, 3B/1B	Reds	35th (968)
Scott Cunningham, RHP Todd Abbott, RHP^	Cardinals Indians	37th (1,034) 38th (1,053)
rodd Abbott, Kill	IIIuiuiis	30(11 (1,033)
1995 (6)	Moto	E+h (122)
Jeff Parsons, SS Alan Mahaffey, LHP	Mets Twins	5th (133) 16th (436)
Tim Mosley, RHP	Cubs	27th (756)
Ty Bilderback, OF	Angels	31st (844)
Chris Clark, OF^	Tigers	35th (966)
Todd Abbott, RHP	Athletics	44th (1,212)
1996 (4)		
Jason Stephens, RHP	Angels	9th (265)
Kit Pellow, OF*	Royals	22nd (649)
Richie Nye, RHP Barry Lunney Jr., LHP^	Twins Twins	23rd (667) 45th (1,316)
		,ot (1,010)
1997 (6)	Twine	7£6 /2123
Matt Carnes, RHP Matt Frickson, 38*	Twins Marlins	7th (213)
Matt Erickson, 3B* Jeremy Jackson, 0F	Rockies	7th (216) 8th (252)
Chris Clark, OF	Marlins	34th (1,026)
Dan Wright, RHP^*	Braves	46th (1,359)
Jason McConnell, 2B	Twins	48th (1,384)
1998 (2)		
Ryan Lundquist, OF^	Twins	10th (289)
Eric Hinske, 3B*	Cubs	17th (496)

1999 (7)		
David Walling, RHP	Yankees	1st (27)
Dan Wright, RHP*	White Sox	2nd (64)
Rodney Nye, 3B	Mets	7th (226)
Joe Jester, INF	Giants Reds	7th (228)
Ryan Lundquist, OF Kevin Vent, RHP	Giants	8th (248) 8th (258)
Mark Burnett, 2B	Reds	20th (608)
2000 (3) Cliff Lee, LHP*	Expos	4th (104)
Matt Riethmaier, RHP	Phillies	5th (145)
Brad Bohannon, RHP	White Sox	28th (832)
2001 (3)		
Wes McCrotty, LHP	Marlins	23rd (692)
Brian Kirby, C	Indians	31st (937)
Charlie Isaacson, RHP [^]	Cubs	34th (1,008)
2002 (2)		
Charlie Isaacson, RHP	Yankees	29th (876)
Gary Hogan, RHP	Rangers	32nd (952)
2003 (4)		
Scott Roehl, RHP	Indians	10th (288)
Andrew Wishy, OF	Rangers	12th (346)
Jarrett Gardner, RHP	Red Sox	19th (564)
Ryan Fox, OF	Rockies	21st (617)
2004 (5)		
Jay Sawatski, LHP	Twins	8th (241)
Brady Toops, C	Cardinals	10th (300)
Haas Pratt, 1B	Athletics	30th (907)
Clint Brannon, LHP	Rangers	34th (1,011)
Adam Burton, C	Cardinals	38th (1,140)
2005 (3)		
Scott Bridges	Giants	8th (278)
Scott Hode, SS	Cubs	24th (730)
Casey Rowlett, OF/INF	Cardinals	32nd (980)
2006 (5)		
Danny Hamblin, 1B^	Athletics	9th (278)
Craig Gentry, OF*	Rangers	10th (298)
Blake Parker, C*	Cubs	16th (479)
Devin Collis, LHP	Rockies	26th (768)
Daryl Maday, RHP	Giants	30th (896)
2007 (9)		
Nick Schmidt, LHP	Padres	1st (23)
Duke Welker, RHP*	Pirates	2nd (68)
Jess Todd, RHP*	Cardinals	2nd (82)
Danny Hamblin, 1B/3B	Athletics	10th (330)
Chris Rhoads, RHP Brian Walker, C	Phillies Angels	28th (863) 29th (898)
Jacob Julius, OF	Orioles	33rd (997)
Jake Dugger, OF	Nationals	49th (1,417)
Matt Willard, SS	Indians	49th (1,423)
2008 (4)	Dadras	1ot (4C)
Logan Forsythe, 3B* Cliff Springston, LHP	Padres Rangers	1st (46) 11th (333)
Jeff Nutt, C	Yankees	25th (770)
Aaron Murphree, OF	Padres	27th (825)
2009 (6) Dallas Keuchel, LHP*	Astros	7th (221)
Stephen Richards, LHP	Marlins	8th (248)
Scott Lyons, INF	Royals	15th (452)
Ben Tschepikow, INF	Royals	17th (512)
Mike Bolsinger, RHP [^]	Athletics	33rd (993)
Ryan Cisterna, C	Angels	34th (1,041)
2010 (8)		
Zack Cox, 3B	Cardinals	1st (25)
Brett Eibner, CF*	Royals	2nd (54)
Drew Smyly, LHP*	Tigers	2nd (68)
Andy Wilkins, 1B*	White Sox	5th (158)
Mike Bolsinger, RHP*	Diamondbacks	15th (451)
Collin Kuhn, LF^	Tigers	15th (463)
Jordan Pratt, RHP	Tigers	16th (493)
Jeremy Heatley, RHP	Marlins	22nd (677)



15		
2011 (6)		
James McCann, C*	Tigers	2nd (76)
Collin Kuhn, OF	White Sox	17th (531)
Trent Daniel, LHP^	Tigers	23rd (707)
Kyle Robinson, OF	White Sox	28th (861)
Jarrod McKinney, OF	Astros	31st (940)
Geoffrey Davenport, LHP	Indians	43rd (1,298)
2012 (8)		
Matt Reynolds, INF*	Mets	2nd (71)
Nolan Sanburn, RHP	Athletics	2nd (74)
DJ Baxendale, RHP	Twins	10th (310)
Tim Carver, INF	Phillies	19th (608)
Sam Bates, OF	Royals	28th (893)
Randall Fant, LHP [^]	Indians	29th (893)
Derrick Bleeker, OF/RHP	Orioles	37th (1,122)
Jacob Morris, OF^	Indians	37th (1,133)
2013 (11)		
Ryne Stanek, RHP*	Rays	1st (29)
Colby Suggs, RHP	Marlins	2nd (73)
Barrett Astin, RHP*	Brewers	3rd (90)
Dominic Ficociello, INF	Tigers	12th (366)
Trent Daniel, LHP	Rockies	17th (499)
Brandon Moore, RHP	Brewers	17th (512)
Jacob Morris, OF	White Sox	24th (723)
Tyler Wright, LHP	Mariners	26th (777)
Randall Fant, LHP	Astros	29th (857)
Eric Fisher, INF^	Marlins	30th (892)
Matt Vinson, OF	Diamondbacks	37th (1,110)
2014 (6)		
Brian Anderson, INF*	Marlins	3rd (76)
Chris Oliver, RHP	Phillies	4th (112)
Jalen Beeks, LHP*	Red Sox	12th (374)
Michael Gunn, RHP	Red Sox	16th (494)
Eric Fisher, 1B	Marlins	17th (497)
Tyler Spoon, OF^	Athletics	36th (1,092)
2015 (4)		
Andrew Benintendi, OF*	Red Sox	1st (7)
Trey Killian, RHP	Rockies	9th (257)
Bobby Wernes, INF	Astros	30th (889)
Tyler Spoon, OF	Red Sox	35th (1,041)

2016 (6)		
Zach Jackson, RHP	Blue Jays	3rd (102)
Clark Eagan, OF	Pirates	9th (285)
Dominic Taccolini, RHP [^]	Blue Jays	16th (492)
Michael Bernal, SS	Giants	29th (876)
Doug Willey, RHP	Angels	32nd (966)
James Teague, RHP	Orioles	37th (1,111)
2017 (6)		
Trevor Stephan, RHP	Yankees	3rd (92)
Chad Spanberger, INF	Rockies	6th (176)
Cannon Chadwick, RHP	Mets	9th (277)
Dominic Taccolini, RHP	Padres	10th (288)
Blaine Knight, RHP^	Rangers	29th (884)
Josh Alberius, RHP	Marlins	36th (1,079)
2018 (11)		
Blaine Knight, RHP	Orioles	3rd (87)
Eric Cole, OF	Royals	4th (122)
Grant Koch, C	Pirates	5th (144)
Jax Biggers, INF	Rangers	8th (239)
Carson Shaddy, INF	Nationals	10th (311)
Kacey Murphy, LHP	Tigers	11th (315)
Evan Lee, LHP	Nationals	15th (461)
Barrett Loseke, RHP	Yankees	17th (517)
Jake Reindl, RHP	Cubs	17th (518)
Isaiah Campbell, RHP [^]	Angels	24th (721)
Zack Plunkett, C^	Diamondbacks	37th (1,119)
2019 (7)		
Dominic Fletcher, OF	Diamondbacks	CBB (75)
Isaiah Campbell, RHP	Mariners	CBB (76)
Matt Cronin, RHP	Nationals	4th (123)
Jack Kenley, INF	Tigers	8th (232)
Jacob Kostyshock, RHP	Rockies	8th (249)
Cody Scroggins, RHP	Red Sox	9th (287)
Zack Plunkett, RHP	Dodgers	20th (611)
2020 (2)		
Heston Kjerstad, OF	Orioles	1st (2)
Casey Martin, INF	Phillies	3rd (87)





Former Arkansas players have made an appearance in Major League Baseball, starting with Chuck Tompkins in 1912.

DDAFT STDFA

Arkansas has had at least one player selected in each of the past 45 MLB Drafts, dating back to 1975. In the 2018 MLB Draft, Arkansas tied the school record with 11 players selected, marking the third time (1985 & 2013) it has had double-figure players taken in a single draft.

BENINTENDI WINS WORLD SERIES WITH BOSTON

Former Razorback and national player of the year Andrew Benintendi became a World Series champion with the Boston Red Sox in 2018. Benintendi is the fourth former Razorback to win a World Series title, joining Dick Hughes (1967 - St. Louis), Eric Hinske (2007 - Boston; 2009 - NY Yankees) and Dallas Keuchel (2017 - Houston).

BEEKS MAKES MAJOR LEAGUE DEBUT

In early June 2018, left-handed pitcher Jalen Beeks became the 59th former Razorback to make an appearance in an MLB game when he earned the spot start for the Boston Red Sox against the Detroit Tigers. Beeks was one of Boston's top pitching prospect in AAA Pawtucket prior to his debut. He was traded to Tampa Bay later in the year and he made 12 appearances for the Rays out of the bullpen.

BEST OF THE BEST

Kevin McReynolds leads all #ProHogs with 211 career home runs, while Johnny Ray owns a career-best 1,502 hits. 2008 American League Cy Young Award winner Cliff Lee holds nearly every pitching record, including 143 wins and 1,824 strikeouts in 2,156.2 innings.

#PROHOGS AT THE PLATE

Name	Yrs	From	То	ASG	G	PA	AB	R	Н	2B	3B	HR	RBI	SB	CS	ВВ	SO	BA	OBP	SLG	OPS	Yrs at Ark
Brian Anderson	4	2017	2020	0	366	1514	1333	182	354	81	7	42	177	7	5	138	337	.266	.349	.431	.780	2012-14
Andrew Benintendi	5	2016	2020	0	485	2104	1837	279	502	119	13	51	260	53	13	221	400	.273	.353	.435	.789	2014-15
Bud Bloomfield		1963	1964	0	8	21	1	1	1	0	0	0	0	0	0	0	0	.143	.143	.143	.286	1955-56
Bubba Carpenter	1	2000	2000	0	15	31	27	4	6	0	0	3	5	0	0	4	13	.222	.323	.556	.878	1988-91
Cody Clark	1	2013	2013	0	16	40	38	7	4	1	0	0	0	0	0	7	15	.105	.128	.132	.260	2001-02
Chuck Corgan		1925	1927	0	33	113	104	1	23	2	ı	0	1	0	0	1	13	.221	.270	.260	.530	1922-25
Al Cypert (Boyd)	1	1914	1914	0	1	1	1	0	0	0	0	0	0	0	0	0	1	.000	.000	.000	.000	1912
Brett Eibner	2	2016	2017	0	87	244	220	24	42	10	1	8	28	0	2	21	67	.191	.263	.355	.618	2008-10
Babe Ellison	5	1916	1920	0	135	395	348	32	75	13	4	ı	39	9	ı	30	55	.216	.282	.284	.566	1914-16
Matt Erickson	1	2004	2004	0	4	6	6	0	1	0	0	0	0	0	0	0	1	.167	.167	.167	.333	1995-97
Logan Forsythe	10	2011	2020	0	970	3540	3120	389	762	150	13	71	307	42	16	343	757	.244	.326	.369	.695	2006-08
Craig Gentry	10	2009	2018	0	601	1402	1242	180	325	47	14	(104	94	20	102	250	.262	.339	.339	.672	2005-06
Eric Hinske	12	2002	2013	0	1387	4310	3797	549	947	240	18	137	522	61	21	452	949	.249	.332	.430	.762	1996-98
Randy Jackson	10	1950	1959	2	955	3549	3203	412	835	115	44	103	415	36	16	281	382	.261	.320	.421	.741	1944
Skeeter Kell	1	1952	1952	0	75	236	213	24	47	8	3	0	17	5	1	14	18	.221	.275	.286	.561	1948-51
Jeff King	11	1989	1999	0	1201	4812	4262	600	1091	222	18	154	709	75	32	442	584	.256	.324	.425	.749	1984-86
Jimmy Kremers	1	1990	1990	0	29	79	73	7	8	1	1	1	2	0	0	6	27	.110	.177	.192	.369	1985-88
James McCann	7	2014	2020	1	601	2245	2072	217	516	87	9	65	252	7	7	129	573	.249	.300	.394	.694	2009-11
Kevin McReynolds	12	1983	1994	0	1502	6039	5423	727	1439	284	35	211	807	93	32	522	707	.265	.328	.447	.775	1979-81
Tom Pagnozzi	12	1987	1998	1	927	3142	2896	247	733	153	11	44	320	18	21	189	450	.253	.299	.359	.658	1983
Kit Pellow	3	2002	2004	0	99	227	202	27	52	9	2	4	19	2	1	17	68	.257	.335	.381	.716	1995-96
Scott Pose	4	1993	2000	0	202	353	313	52	75	7	1	0	21	9	6	38	50	.240	.321	.268	.589	1987-89
Johnny Ray	10	1981	1990	1	1353	5664	5188	604	1502	294	36	53	594	80	49	353	329	.290	.333	.391	.724	1978-79
Matt Reynolds	4	2016	2020	0	130	251	226	25	48	9	2	4	19	0	2	19	82	.212	.282	.323	.605	2010-12
Ronn Reynolds	6	1982	1990	0	143	381	356	22	67	12	0	4	21	0	1	18	96	.188	.228	.256	.483	1979-80
John Vann	1	1913	1913	0	1	1	1	0	0	0	0	0	0	0	0	0	1	.000	.000	.000	.000	1910
Andy Wilkins	2	2014	2016	0	43	72	67	5	9	3	0	1	5	1	0	5	32	.134	.194	.224	.418	2008-10
Roy Wood	3	1913	1915	0	119	362	333	33	77	12	4	1	20	7	11	16	47	.231	.285	.300	.585	1912-13

#PROHOGS ON THE MOUND

Name	Yrs	From	To	ASG	W	L	W-L%	ERA	G	GS	GF	CG	SHO	SV	IP	Н	R	ER	HR	ВВ	IBB	SO	НВР	BK	WP	BF	Yrs at Ark
Darrel Akerfelds	5	1986	1991	0	9	10	.474	5.08	125	13	33	1	0	3	233.2	216	146	132	36	127	16	129	13	1	21	1047	1981-82
Barrett Astin	1	2017	2017	0	0	0		6.75	6	0	1	0	0	0	8.0	9	6	6	2	7	0	2	2	0	0	41	2011-13
Jalen Beeks	3	2018	2020	0	12	5	.706	4.54	59	4	8	0	0	2	174.1	188	96	88	19	68	1	157	12	0	5	768	2013-14
Sid Benton	1	1922	1922	0	0	0			1	0	0	0	0	0	0.0	0	0	0	0	2		0	0	0	0	2	1912
Mike Bolsinger	4	2014	2017	0	8	19	.296	4.92	48	41	2	0	0	0	230.2	251	138	126	34	98	5	210	6	2	9	1022	2008-10
Kevin Campbell	5	1991	1995	0	4	3	.571	4.55	77	5	18	0	0	1	138.1	127	72	70	11	80	4	83	3	0	5	604	1984-86
Brett Eibner	1	2020	2020	0	0	0		13.50	3	0	2	0	0	0	3.1	7	7	5	2	4	1	4	0	0	1	21	2008-10
Gerald Hannahs	4	1976	1979	0	3	7	.300	5.07	16	12	2	0	0	1	71.0	76	51	40	11	42	1	42	0	0	7	326	1971-74
Howard Hilton	1	1990	1990	0	0	0		0.00	2	0	1	0	0	0	3.0	2	0	0	0	3	0	2	0	0	0	14	1984-85
Dick Hughes	3	1966	1968	0	20	9	.690	2.79	68	34	17	13	4	8	307.0	221	101	95	29	76	12	230	7	2	8	1205	1957-58
Lefty Jamerson	1	1924	1924	0	0	0		18.00	1	0	1	0	0	0	1.0	1	2	2	0	3		0	0	0	0	7	1919-21
Dallas Keuchel	9	2012	2020	2	90	73	.552	3.59	222	213	2	12	4	0	1365.1	1311	586	545	133	399	8	1078	30	0	50	5681	2007-09
Les Lancaster	7	1987	1993	0	41	28	.594	4.05	323	39	110	3	1	22	703.2	715	345	317	60	261	45	408	11	14	28	3032	1982-84
Cliff Lee	13	2002	2014	4	143	91	.611	3.52	328	324	1	29	12	0	2156.2	2116	923	843	223	464	12	1824	50	2	41	8917	2000
Dixie Leverett	5	1922	1929	0	29	34	.460	4.51	122	77	30	33	4	7	637.0	725	374	319	25	221		193	17	5	11	2838	1914
Tim Lollar	7	1980	1986	0	47	52	.475	4.27	199	131	20	9	4	4	906.0	841	459	430	93	480	21	600	17	12	47	3941	1977-78
Mike Oquist	7	1993	1999	0	25	31	.446	5.46	133	79	13	1	0	0	555.0	623	348	337	73	243	19	351	21	0	14	2492	1987-89
Blake Parker	8	2012	2020	0	14	10	.583	3.52	303	3	116	0	0	34	301.2	258	129	118	45	99	6	346	11	0	19	1251	2004-06
Robert Person	9	1995	2003	0	51	42	.548	4.64	206	135	26	4	2	9	897.1	813	496	463	129	438	12	773	35	3	39	3896	1988
Pat Rice	1	1991	1991	0	1	1	.500	3.00	7	2	0	0	0	0	21.0	18	10	7	3	10	1	12	1	0	0	91	1984-86
Tim Sherrill	2	1990	1991	0	0	0		7.71	18	0	5	0	0	0	18.2	30	18	16	2	6	1	7	2	0	2	92	1986-87
Drew Smyly	7	2012	2020	0	35	35	.500	4.13	188	111	10	1	1	3	710.2	669	347	326	111	225	6	714	9	0	36	2975	2009-10
Ryne Stanek	4	2017	2020	0	2	7	.222	4.00	152	56	29	0	0	1	173.1	143	83	77	28	86	7	210	1	0	14	733	2011-13
Phil Stidham	1	1994	1994	0	0	0		24.92	5	0	0	0	0	0	4.1	12	12	12	3	4	1	4	0	0	0	26	1989-91
Jess Todd	2	2009	2010	0	0	1	.000	7.62	25	0	8	0	0	0	28.1	43	24	24	4	12	1	29	0	0	2	139	2007
Chuck Tompkins	1	1912	1912	0	0	0		0.00	1	0	1	0	0	0	3.0	5	1	0	0	0		1	0	0	0	14	1909-11
Matt Wagner	1	1996	1996	0	3	5	.375	6.86	15	14	0	1	0	0	80.0	91	62	61	15	38	2	41	3	0	0	364	1991-92
Jim E. Walkup	6	1934	1939	0	16	38	.296	6.74	116	53	34	11	1	1	462.1	614	381	346	49	260		134	5	1	20	2195	1928-29
Jim H. Walkup	1	1927	1927	0	0	0		5.40	2	0	2	0	0	0	1.2	3	1	1	0	0		0	0	0	0	8	1915-16
Duke Welker	1	2013	2013	0	0	0		0.00	2	0	1	0	0	0	1.1	0	0	0	0	0	0	1	0	0	0	4	2007
Jack Whillock	1	1971	1971	0	0	2	.000	5.63	7	0	2	0	0	1	8.0	10	5	5	0	2	0	6	0	0	0	35	1962-64
Dan Wright	4	2001	2004	0	20	26	.435	5.65	70	64	2	1	1	1	366.2	393	249	230	65	167	5	225	13	2	21	1638	1997-99

ALL-TIME LETTERMEN ||

7	\
L	
Ç	7
	_

Abbott, Todd	1994, '95
Abbott, Williams Lewis	1970
Abramczyk, John Paul	1959, '60, '61
Achenback, C.H.	1913
Adamiak, Mark	2020
Adams, Blake	2020
Adams, Harold Eugene	1948, '49
Aikman, Bruce Lynn	1951
Akerfelds, Darrel	1981, '82
Alberius, Josh	2014, '15, '16, '17
Alexander, George Baker	1958
Alexander, John	1949
Alexander, Otto	1908
Alexander, Tim Allen, Joe	1978 1911
Anderson, Brian	2012, '13, '14
Anderson, Pat	1977, '78
Andree, James M.	1972, '73, '74
Arledge, Jake	2016, '17
Arnold, Charles	1965
Arnold, Clint	2005, '06
Asbill, Teddy	1976, '77
Ash, Jeff	1979, '80
Astin, Barrett	2011, '12, '13
Atha, Larry D.	1979, '80, '81
Atkins, Donald	1979, '80, '81
Atkins, Howard Cullin Jr.	1966
Atkins, Kyle	2010, '11
Austell, Tom	1903
Austin, Cole	2020
Ayers, James	1926
В	
Baber, Oscar	1910, '11, '12
Backham, David C.	1972, '73
Bailey, Kenneth	1966
Baker, J.P.	1929
Baker, Terry Lee	1967, '68
Bakewell, Bill	1977, '78, '79
Ballard, Keach	1982
Ballard, Stephen D.	1972, '73
Balay, John Bane, James Harrison	1949, '50, '51 1963, '64
Barksdale, Ronald Douglas	1964, '65
Barr, Brandon	2007
Barton, Larry	1982, '83
Bates, Sam	2011, '12
Baxendale, Blake	2014
Baxendale, DJ	2010, '11, '12
Beckemeyer, Lyle	1992, '93
Beeks, Jalen	2013, '14
Benard, Joe	1905, '06
Benberg, John	1982
Benintendi, Andrew	2014, '15
Bennett, Dick	1925
Bennett, Doug	1989, '90, '91
Bennett, George	1927
Bennett, J.G.	1921, '22
Benninghoff, Jack	2016
Benton, Sid	1912
Bernal, Michael	2014, '15, '16
Berry, Layne	2001, '02
Berry, Mark	1983, '84
Bertotti, Mike	1984
Biggers, Jax Bigham, Bo	2017, '18 2009, '10, '11, '12
Bigham, Bryan	2009, 10, 11, 12
Bilderback, Ty	1992, '93, '94, '95
Birch, Brent	1990, '91, '92, '93
Birel, William George	1967. '68

Birel, William George

Bishop, William E.

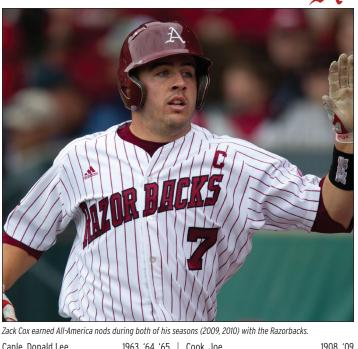
Black, Dave Black, H.

1967, '68

1969, '70

1903 1912

Diagle Jaha	
Black, John	1919, '20, '21
Black, Neeley	1905
Blackburn, W.D.	1929
Blackwood, Jerry Don	1968, '69, '70
Blagg, Billy Justin	1950, '52, '53
Blair	1906
Bleeker, Derrick	2010, '12
Block, Dave	1903, '05
Bloomfield, Bud	1955, '56
Blum, Greg	1999, 2000
Bobb, Randy	1987, '88
Boever, David	1988
Bogan, Charles	1954, '55
Bohannan, Brad	1999, 2000
•	·
Bohart, G.T.	1905, '06
Bolden, Caleb	2018, '20
Bollman, Brett	2005
Bolsinger, Mike	2008, '09, '10
Bond, Brock	2005
Bone, George Thomas	1955, '56
Bone, Jim	1961, '62, '63
Bonfield, Luke	2015, '16, '17, '18
Bonnin, Bryce	2018
Booker, P.	1903
Bosco, Jimmy	2012
Boyce, Charley	2003, '04, '05, '06
Bowden, William P.	1952, '53, '54
Bowen, Luther	1994, '96
Bradbury, Ralph	1974, '75, '76, '77
Bradford, Hollis	1922
Bradford, James	1976, '77
·	
Bradley, Eugene Alford	1953
Bradley, Keith	1995, '96
Brail, Rick	1991
Brannon, Clint	2000, '03, '04
Brazil, Ernest	1919
•	
Breeden, Bill	1969, '70, '71
Brenton, Gene Thomas	1963, '64, '65
Brewer, Dale	1928, '29
DIEWEL, Dale	
	1973 '74
Brewer, Timothy	1973, '74
Brewer, Timothy Bridges, Scott	2002, '03, '04, '05
Brewer, Timothy Bridges, Scott Briggs, Oscar	2002, '03, '04, '05 1899, 1902
Brewer, Timothy Bridges, Scott Briggs, Oscar Brocail, Scott	2002, '03, '04, '05
Brewer, Timothy Bridges, Scott Briggs, Oscar	2002, '03, '04, '05 1899, 1902
Brewer, Timothy Bridges, Scott Briggs, Oscar Brocail, Scott Broadway, Barry	2002, '03, '04, '05 1899, 1902 1991, '92, '93, '94 1980
Brewer, Timothy Bridges, Scott Briggs, Oscar Brocail, Scott Broadway, Barry Brown, Charles Arthur	2002, '03, '04, '05 1899, 1902 1991, '92, '93, '94 1980 1952
Brewer, Timothy Bridges, Scott Briggs, Oscar Brocail, Scott Broadway, Barry Brown, Charles Arthur Brown, Dale	2002, '03, '04, '05 1899, 1902 1991, '92, '93, '94 1980 1952 1977
Brewer, Timothy Bridges, Scott Briggs, Oscar Brocail, Scott Broadway, Barry Brown, Charles Arthur Brown, Dale Brown, Dan	2002, '03, '04, '05 1899, 1902 1991, '92, '93, '94 1980 1952 1977 1990, '91
Brewer, Timothy Bridges, Scott Briggs, Oscar Brocail, Scott Broadway, Barry Brown, Charles Arthur Brown, Dale	2002, '03, '04, '05 1899, 1902 1991, '92, '93, '94 1980 1952 1977
Brewer, Timothy Bridges, Scott Briggs, Oscar Brocail, Scott Broadway, Barry Brown, Charles Arthur Brown, Dale Brown, Dan Brown, John	2002, '03, '04, '05 1899, 1902 1991, '92, '93, '94 1980 1952 1977 1990, '91 1924, '25
Brewer, Timothy Bridges, Scott Briggs, Oscar Brocail, Scott Broadway, Barry Brown, Charles Arthur Brown, Dale Brown, Dan Brown, John Brown, Silas Christian	2002, '03, '04, '05 1899, 1902 1991, '92, '93, '94 1980 1952 1977 1990, '91 1924, '25 1949, '50, '51
Brewer, Timothy Bridges, Scott Briggs, Oscar Brocail, Scott Broadway, Barry Brown, Charles Arthur Brown, Dale Brown, Dan Brown, John Brown, Silas Christian Broyles, Franco	2002, '03, '04, '05 1899, 1902 1991, '92, '93, '94 1980 1952 1977 1990, '91 1924, '25 1949, '50, '51 2011
Brewer, Timothy Bridges, Scott Briggs, Oscar Brocail, Scott Broadway, Barry Brown, Charles Arthur Brown, Dale Brown, Dan Brown, John Brown, Silas Christian Broyles, Franco Brumble, Marc	2002, '03, '04, '05 1899, 1902 1991, '92, '93, '94 1980 1952 1977 1990, '91 1924, '25 1949, '50, '51 2011 1976, '77, '78
Brewer, Timothy Bridges, Scott Briggs, Oscar Brocail, Scott Broadway, Barry Brown, Charles Arthur Brown, Dale Brown, Dan Brown, John Brown, Silas Christian Broyles, Franco	2002, '03, '04, '05 1899, 1902 1991, '92, '93, '94 1980 1952 1977 1990, '91 1924, '25 1949, '50, '51 2011
Brewer, Timothy Bridges, Scott Briggs, Oscar Brocail, Scott Broadway, Barry Brown, Charles Arthur Brown, Dale Brown, Dan Brown, John Brown, Silas Christian Broyles, Franco Brumble, Marc	2002, '03, '04, '05 1899, 1902 1991, '92, '93, '94 1980 1952 1977 1990, '91 1924, '25 1949, '50, '51 2011 1976, '77, '78
Brewer, Timothy Bridges, Scott Briggs, Oscar Brocail, Scott Broadway, Barry Brown, Charles Arthur Brown, Dale Brown, Dan Brown, John Brown, Silas Christian Broyles, Franco Brumble, Marc Bryan, Chris Bryan, Lemuel	2002, '03, '04, '05 1899, 1902 1991, '92, '93, '94 1980 1952 1977 1990, '91 1924, '25 1949, '50, '51 2011 1976, '77, '78 1988, '89 1902, '03
Brewer, Timothy Bridges, Scott Briggs, Oscar Brocail, Scott Broadway, Barry Brown, Charles Arthur Brown, Dan Brown, John Brown, Silas Christian Broyles, Franco Brumble, Marc Bryan, Chris Bryan, Lemuel Buchanan, F.E.	2002, '03, '04, '05 1899, 1902 1991, '92, '93, '94 1980 1952 1977 1990, '91 1924, '25 1949, '50, '51 2011 1976, '77, '78 1988, '89 1902, '03 1908
Brewer, Timothy Bridges, Scott Briggs, Oscar Brocail, Scott Broadway, Barry Brown, Charles Arthur Brown, Dan Brown, John Brown, John Brown, Silas Christian Broyles, Franco Brumble, Marc Bryan, Chris Bryan, Lemuel Buchanan, F.E. Buckley, S.S.	2002, '03, '04, '05 1899, 1902 1991, '92, '93, '94 1980 1952 1977 1990, '91 1924, '25 1949, '50, '51 2011 1976, '77, '78 1988, '89 1902, '03 1908 1913
Brewer, Timothy Bridges, Scott Briggs, Oscar Brocail, Scott Broadway, Barry Brown, Charles Arthur Brown, Dan Brown, John Brown, Silas Christian Broyles, Franco Brumble, Marc Bryan, Chris Bryan, Lemuel Buchanan, F.E. Buckley, S.S. Buckley, Virgil	2002, '03, '04, '05 1899, 1902 1991, '92, '93, '94 1980 1952 1977 1990, '91 1924, '25 1949, '50, '51 2011 1976, '77, '78 1988, '89 1902, '03 1908 1913 1912
Brewer, Timothy Bridges, Scott Briggs, Oscar Brocail, Scott Broadway, Barry Brown, Charles Arthur Brown, Dan Brown, John Brown, Silas Christian Broyles, Franco Brumble, Marc Bryan, Chris Bryan, Lemuel Buchanan, F.E. Buckley, S.S. Buckley, Virgil	2002, '03, '04, '05 1899, 1902 1991, '92, '93, '94 1980 1952 1977 1990, '91 1924, '25 1949, '50, '51 2011 1976, '77, '78 1988, '89 1902, '03 1908 1913 1912
Brewer, Timothy Bridges, Scott Briggs, Oscar Brocail, Scott Broadway, Barry Brown, Charles Arthur Brown, Dan Brown, John Brown, Silas Christian Broyles, Franco Brumble, Marc Bryan, Chris Bryan, Lemuel Buchanan, F.E. Buckley, S.S. Buckley, Virgil Bulgarelli, Mark	2002, '03, '04, '05 1899, 1902 1991, '92, '93, '94 1980 1952 1977 1990, '91 1924, '25 1949, '50, '51 2011 1976, '77, '78 1988, '89 1902, '03 1908 1913 1912 1976, '77, '78, '79
Brewer, Timothy Bridges, Scott Briggs, Oscar Brocail, Scott Broadway, Barry Brown, Charles Arthur Brown, Dan Brown, John Brown, Silas Christian Broyles, Franco Brumble, Marc Bryan, Chris Bryan, Lemuel Buchanan, F.E. Buckley, S.S. Buckley, Virgil Bulgarelli, Mark Bull, Scott	2002, '03, '04, '05 1899, 1902 1991, '92, '93, '94 1980 1952 1977 1990, '91 1924, '25 1949, '50, '51 2011 1976, '77, '78 1988, '89 1902, '03 1908 1913 1912 1976, '77, '78, '79 1972, '76
Brewer, Timothy Bridges, Scott Briggs, Oscar Brocail, Scott Broadway, Barry Brown, Charles Arthur Brown, Dale Brown, John Brown, Silas Christian Broyles, Franco Brumble, Marc Bryan, Chris Bryan, Lemuel Buchanan, F.E. Buckley, S.S. Buckley, Virgil Bulgarelli, Mark Bull, Scott Bumpers, Mike	2002, '03, '04, '05 1899, 1902 1991, '92, '93, '94 1980 1952 1977 1990, '91 1924, '25 1949, '50, '51 2011 1976, '77, '78 1988, '89 1902, '03 1908 1913 1912 1976, '77, '78, '79 1972, '76 1992
Brewer, Timothy Bridges, Scott Briggs, Oscar Brocail, Scott Broadway, Barry Brown, Charles Arthur Brown, Dale Brown, John Brown, Silas Christian Broyles, Franco Brumble, Marc Bryan, Chris Bryan, Lemuel Buchanan, F.E. Buckley, S.S. Buckley, Virgil Bulgarelli, Mark Bull, Scott Bumpers, Mike Burch, Matt	2002, '03, '04, '05 1899, 1902 1991, '92, '93, '94 1980 1952 1977 1990, '91 1924, '25 1949, '50, '51 2011 1976, '77, '78 1988, '89 1902, '03 1908 1913 1912 1976, '77, '78, '79 1972, '76 1992 2017
Brewer, Timothy Bridges, Scott Briggs, Oscar Brocail, Scott Broadway, Barry Brown, Charles Arthur Brown, Dale Brown, John Brown, Silas Christian Broyles, Franco Brumble, Marc Bryan, Chris Bryan, Lemuel Buchanan, F.E. Buckley, S.S. Buckley, Virgil Bulgarelli, Mark Bull, Scott Bumpers, Mike Burch, Matt Burgess, John	2002, '03, '04, '05 1899, 1902 1991, '92, '93, '94 1980 1952 1977 1990, '91 1924, '25 1949, '50, '51 2011 1976, '77, '78 1988, '89 1902, '03 1908 1913 1912 1976, '77, '78, '79 1972, '76 1992 2017
Brewer, Timothy Bridges, Scott Briggs, Oscar Brocail, Scott Broadway, Barry Brown, Charles Arthur Brown, Dale Brown, John Brown, Silas Christian Broyles, Franco Brumble, Marc Bryan, Chris Bryan, Lemuel Buchanan, F.E. Buckley, S.S. Buckley, Virgil Bulgarelli, Mark Bull, Scott Bumpers, Mike Burch, Matt	2002, '03, '04, '05 1899, 1902 1991, '92, '93, '94 1980 1952 1977 1990, '91 1924, '25 1949, '50, '51 2011 1976, '77, '78 1988, '89 1902, '03 1908 1913 1912 1976, '77, '78, '79 1972, '76 1992 2017
Brewer, Timothy Bridges, Scott Briggs, Oscar Brocail, Scott Broadway, Barry Brown, Charles Arthur Brown, Dale Brown, John Brown, Silas Christian Broyles, Franco Brumble, Marc Bryan, Chris Bryan, Lemuel Buchanan, F.E. Buckley, S.S. Buckley, Virgil Bulgarelli, Mark Bull, Scott Bumpers, Mike Burch, Matt Burgess, John Burnett, Mark	2002, '03, '04, '05 1899, 1902 1991, '92, '93, '94 1980 1952 1977 1990, '91 1924, '25 1949, '50, '51 2011 1976, '77, '78 1988, '89 1902, '03 1908 1913 1912 1976, '77, '78, '79 1972, '76 1992 2017 1986 1998, '99
Brewer, Timothy Bridges, Scott Briggs, Oscar Brocail, Scott Broadway, Barry Brown, Charles Arthur Brown, Dan Brown, John Brown, Silas Christian Broyles, Franco Brumble, Marc Bryan, Chris Bryan, Lemuel Buchanan, F.E. Buckley, Virgil Bulgarelli, Mark Bull, Scott Bumpers, Mike Burch, Matt Burgess, John Burnett, Mark Burton, Jacob	2002, '03, '04, '05 1899, 1902 1991, '92, '93, '94 1980 1952 1977 1990, '91 1924, '25 1949, '50, '51 2011 1976, '77, '78 1988, '89 1902, '03 1908 1913 1912 1976, '77, '78, '79 1972, '76 1992 2017 1986 1998, '99 2019, '20
Brewer, Timothy Bridges, Scott Briggs, Oscar Brocail, Scott Broadway, Barry Brown, Charles Arthur Brown, Dale Brown, John Brown, Silas Christian Broyles, Franco Brumble, Marc Bryan, Chris Bryan, Lemuel Buchanan, F.E. Buckley, S.S. Buckley, Virgil Bulgarelli, Mark Bull, Scott Bumpers, Mike Burch, Matt Burgess, John Burnett, Mark	2002, '03, '04, '05 1899, 1902 1991, '92, '93, '94 1980 1952 1977 1990, '91 1924, '25 1949, '50, '51 2011 1976, '77, '78 1988, '89 1902, '03 1908 1913 1912 1976, '77, '78, '79 1972, '76 1992 2017 1986 1998, '99
Brewer, Timothy Bridges, Scott Briggs, Oscar Brocail, Scott Broadway, Barry Brown, Charles Arthur Brown, Dan Brown, John Brown, John Brown, Silas Christian Broyles, Franco Brumble, Marc Bryan, Chris Bryan, Lemuel Buchanan, F.E. Buckley, S.S. Buckley, Virgil Bulgarelli, Mark Bull, Scott Bumpers, Mike Burch, Matt Burgess, John Burnett, Mark Burton, Jacob Burton, P.O.	2002, '03, '04, '05 1899, 1902 1991, '92, '93, '94 1980 1952 1977 1990, '91 1924, '25 1949, '50, '51 2011 1976, '77, '78 1988, '89 1902, '03 1908 1913 1912 1976, '77, '78, '79 1972, '76 1992 2017 1986 1998, '99 2019, '20
Brewer, Timothy Bridges, Scott Briggs, Oscar Brocail, Scott Broadway, Barry Brown, Charles Arthur Brown, Dan Brown, John Brown, John Brown, Silas Christian Broyles, Franco Brumble, Marc Bryan, Chris Bryan, Lemuel Buchanan, F.E. Buckley, S.S. Buckley, Virgil Bulgarelli, Mark Bull, Scott Bumpers, Mike Burch, Matt Burgess, John Burnett, Mark Burton, Jacob Burton, P.O.	2002, '03, '04, '05 1899, 1902 1991, '92, '93, '94 1980 1952 1977 1990, '91 1924, '25 1949, '50, '51 2011 1976, '77, '78 1988, '89 1902, '03 1908 1913 1912 1976, '77, '78, '79 1972, '76 1992 2017 1986 1998, '99 2019, '20 1898
Brewer, Timothy Bridges, Scott Briggs, Oscar Brocail, Scott Broadway, Barry Brown, Charles Arthur Brown, Dan Brown, John Brown, John Brown, Silas Christian Broyles, Franco Brumble, Marc Bryan, Chris Bryan, Lemuel Buchanan, F.E. Buckley, S.S. Buckley, Virgil Bulgarelli, Mark Bull, Scott Bumpers, Mike Burch, Matt Burgess, John Burnett, Mark Burton, Jacob Burton, P.O.	2002, '03, '04, '05 1899, 1902 1991, '92, '93, '94 1980 1952 1977 1990, '91 1924, '25 1949, '50, '51 2011 1976, '77, '78 1988, '89 1902, '03 1908 1913 1912 1976, '77, '78, '79 1972, '76 1992 2017 1986 1998, '99 2019, '20
Brewer, Timothy Bridges, Scott Briggs, Oscar Brocail, Scott Broadway, Barry Brown, Charles Arthur Brown, Dan Brown, John Brown, John Brown, Silas Christian Broyles, Franco Brumble, Marc Bryan, Chris Bryan, Lemuel Buchanan, F.E. Buckley, S.S. Buckley, Virgil Bulgarelli, Mark Bull, Scott Bumpers, Mike Burch, Matt Burgess, John Burnett, Mark Burton, Jacob Burton, P.O. C Caldwell, Brent	2002, '03, '04, '05 1899, 1902 1991, '92, '93, '94 1980 1952 1977 1990, '91 1924, '25 1949, '50, '51 2011 1976, '77, '78 1988, '89 1902, '03 1908 1913 1912 1976, '77, '78, '79 1972, '76 1992 2017 1986 1998, '99 2019, '20 1898
Brewer, Timothy Bridges, Scott Briggs, Oscar Brocail, Scott Broadway, Barry Brown, Charles Arthur Brown, Dan Brown, John Brown, John Brown, Silas Christian Broyles, Franco Brumble, Marc Bryan, Chris Bryan, Lemuel Buchanan, F.E. Buckley, S.S. Buckley, Virgil Bulgarelli, Mark Bull, Scott Bumpers, Mike Burch, Matt Burgess, John Burnett, Mark Burton, Jacob Burton, P.O. C Caldwell, Brent Caldwell, Robert	2002, '03, '04, '05 1899, 1902 1991, '92, '93, '94 1980 1952 1977 1990, '91 1924, '25 1949, '50, '51 1976, '77, '78 1988, '89 1902, '03 1908 1913 1912 1976, '77, '78, '79 1972, '76 1992 2017 1986 1998, '99 2019, '20 1898
Brewer, Timothy Bridges, Scott Briggs, Oscar Brocail, Scott Broadway, Barry Brown, Charles Arthur Brown, Dan Brown, John Brown, Silas Christian Broyles, Franco Brumble, Marc Bryan, Chris Bryan, Lemuel Buchanan, F.E. Buckley, S.S. Buckley, Virgil Bulgarelli, Mark Bull, Scott Bumpers, Mike Burch, Matt Burgess, John Burnett, Mark Burton, Jacob Burton, P.O. C Caldwell, Brent Caldwell, Robert Calhoon, Jim	2002, '03, '04, '05 1899, 1902 1991, '92, '93, '94 1980 1952 1977 1990, '91 1924, '25 1949, '50, '51 2011 1976, '77, '78 1988, '89 1902, '03 1908 1913 1912 1976, '77, '78, '79 1972, '76 1992 2017 1986 1998, '99 2019, '20 1898
Brewer, Timothy Bridges, Scott Briggs, Oscar Brocail, Scott Broadway, Barry Brown, Charles Arthur Brown, Dan Brown, John Brown, Silas Christian Broyles, Franco Brumble, Marc Bryan, Chris Bryan, Lemuel Buchanan, F.E. Buckley, S.S. Buckley, Virgil Bulgarelli, Mark Bull, Scott Bumpers, Mike Burch, Matt Burgess, John Burnett, Mark Burton, Jacob Burton, P.O. C Caldwell, Brent Caldwell, Robert Calhoon, Jim Callaway, Jerry	2002, '03, '04, '05 1899, 1902 1991, '92, '93, '94 1980 1952 1977 1990, '91 1924, '25 1949, '50, '51 2011 1976, '77, '78 1988, '89 1902, '03 1908 1913 1912 1976, '77, '78, '79 1972, '76 1992 2017 1986 1998, '99 2019, '20 1898 1997, '98 1947 1987, '88, '89 1978
Brewer, Timothy Bridges, Scott Briggs, Oscar Brocail, Scott Broadway, Barry Brown, Charles Arthur Brown, Dan Brown, John Brown, Silas Christian Broyles, Franco Brumble, Marc Bryan, Chris Bryan, Lemuel Buchanan, F.E. Buckley, Virgil Bulgarelli, Mark Bull, Scott Bumpers, Mike Burch, Matt Burgess, John Burnett, Mark Burton, Jacob Burton, P.O. C Caldwell, Brent Caldwell, Robert Callaway, Jerry Campbell, Dan	2002, '03, '04, '05 1899, 1902 1991, '92, '93, '94 1980 1952 1977 1990, '91 1924, '25 1949, '50, '51 2011 1976, '77, '78 1988, '89 1902, '03 1913 1912 1976, '77, '78, '79 1972, '76 1992 2017 1986 1998, '99 2019, '20 1898
Brewer, Timothy Bridges, Scott Briggs, Oscar Brocail, Scott Broadway, Barry Brown, Charles Arthur Brown, Dan Brown, John Brown, Silas Christian Broyles, Franco Brumble, Marc Bryan, Chris Bryan, Lemuel Buchanan, F.E. Buckley, S.S. Buckley, Virgil Bulgarelli, Mark Bull, Scott Bumpers, Mike Burch, Matt Burgess, John Burnett, Mark Burton, Jacob Burton, P.O. C Caldwell, Brent Caldwell, Robert Calhoon, Jim Callaway, Jerry	2002, '03, '04, '05 1899, 1902 1991, '92, '93, '94 1980 1952 1977 1990, '91 1924, '25 1949, '50, '51 2011 1976, '77, '78 1988, '89 1902, '03 1913 1912 1976, '77, '78, '79 1972, '76 1992 2017 1986 1998, '99 2019, '20 1898
Brewer, Timothy Bridges, Scott Briggs, Oscar Brocail, Scott Broadway, Barry Brown, Charles Arthur Brown, Dan Brown, John Brown, Silas Christian Broyles, Franco Brumble, Marc Bryan, Chris Bryan, Lemuel Buchanan, F.E. Buckley, Virgil Bulgarelli, Mark Bull, Scott Bumpers, Mike Burch, Matt Burgess, John Burnett, Mark Burton, Jacob Burton, P.O. C Caldwell, Brent Caldwell, Robert Calhoon, Jim Callaway, Jerry Campbell, Dan Campbell, Isaiah	2002, '03, '04, '05 1899, 1902 1991, '92, '93, '94 1980 1952 1977 1990, '91 1924, '25 1949, '50, '51 2011 1976, '77, '78 1988, '89 1902, '03 1908 1913 1912 1976, '77, '78, '79 1972, '76 1992 2017 1986 1998, '99 2019, '20 1898 1997, '98 1947 1987, '88, '89 1978 1987 2016, '18, '19
Brewer, Timothy Bridges, Scott Briggs, Oscar Brocail, Scott Broadway, Barry Brown, Charles Arthur Brown, Dan Brown, John Brown, Silas Christian Broyles, Franco Brumble, Marc Bryan, Chris Bryan, Lemuel Buchanan, F.E. Buckley, Virgil Bulgarelli, Mark Bull, Scott Bumpers, Mike Burch, Matt Burgess, John Burnett, Mark Burton, Jacob Burton, P.O. C Caldwell, Brent Caldwell, Robert Calhoon, Jim Callaway, Jerry Campbell, Dan Campbell, Isaiah Campbell, Kevin	2002, '03, '04, '05 1899, 1902 1991, '92, '93, '94 1980 1952 1977 1990, '91 1924, '25 1949, '50, '51 2011 1976, '77, '78 1988, '89 1902, '03 1913 1912 1976, '77, '78, '79 1972, '76 1992 2017 1986 1998, '99 2019, '20 1898 1997, '98 1947 1987, '88, '89 1987 2016, '18, '19 1984, '85, '86
Brewer, Timothy Bridges, Scott Briggs, Oscar Brocail, Scott Broadway, Barry Brown, Charles Arthur Brown, Dan Brown, John Brown, Silas Christian Broyles, Franco Brumble, Marc Bryan, Chris Bryan, Lemuel Buchanan, F.E. Buckley, Virgil Bulgarelli, Mark Bull, Scott Bumpers, Mike Burch, Matt Burgess, John Burnett, Mark Burton, Jacob Burton, P.O. C Caldwell, Brent Caldwell, Robert Calhoon, Jim Callaway, Jerry Campbell, Dan Campbell, Isaiah	2002, '03, '04, '05 1899, 1902 1991, '92, '93, '94 1980 1952 1977 1990, '91 1924, '25 1949, '50, '51 2011 1976, '77, '78 1988, '89 1902, '03 1908 1913 1912 1976, '77, '78, '79 1972, '76 1992 2017 1986 1998, '99 2019, '20 1898 1997, '98 1947 1987, '88, '89 1978 1987 2016, '18, '19



	,
Caple, Donald Lee	1963, '64, '65
Carlton, Jerry	1960, '61, '62
Carnes, Matt	1995, '96, '97
Carpenter, Bubba	1988, '89, '90, '91
Carpenter, Jay	1988, '89, '90
Carpenter, Preston	1954, '55, '56
Carr, J.F.	1898
Carson, Randall	1976, '77
Carter, Don	1981
Carter, Harry	1947
Carter, Marl D.	1962, '63
Carter, Randall	1979, '80
Carver, Tim	2009, '10, '11, '12
Catron, Austin	2016
Cebuhar, John	1987, '88
Cecil	1905
Center, Jerry	1976
Chadwick, Bob	1986
Chadwick, Cannon	2015, '16, '17
Charlton, Aaron	1993
Childress, Robert M.	1956, '57
Chipman, Marvin	1926, '27
Christian, Carroll	1923, '24
Christian, O.	1898
Cisterna, Ryan	2008, '09
. ,	
Clancy, Tim	1978, '79, '80
Clark, Cody	2001, '02
Clark, Chris	1993, '94, '95, '97
Clark, Dera	1984
Clark, Kyle	1997, '98
Clark, M.D.	1898
Clayton, Walker B.	1923
Clements, Charles M.	1972
Clements, Steve	1984, '85
Clinkenbeard, Bob	1981
Cloninger, Chris	1996
Cobb, David	1994
Cochran, Keith	1971, '72, '73
Cole, Eric	2016, '17, '18
Cole, George Sr.	1926, '27, '28
Cole, John Conway Jr.	1951
Cole, Kenneth	1908
Coleman, Walter C.	1972, '73, '74
Collis, Devin	2005, '06
Conner, Michael	2001, 02
Conway, George	1902
Cook, Brian	1990, '91, '92, '93
Cook, Damon Lee	1966

Cook, Joe	1908, '09
Coon, Casey	2007, '08
Coppock, Mark	1990. '91
Corbell, Charlie	1982, '83
Corgan, Chuck	1922, '23, '24, '25
Costello, Conor	2012
Cotton, Delano Talbert	1962, '63
Cox, Evan	2007, '08
Cox, Harold Earl	1948, '49
Cox, Zack	2009, '10
Coyle, Norman	1910, '11
Craig, Charles	1924
Crawford, C.	1929
Crawford, Rick	1982
Creekmore, Stephen W.	1910, '11
Cronin, Matt	2017, '18, '19
Crossett, Scott	1998, '99, 2000, '01
Crouse, Cliff	2000, '01, '02
Croxsdale, E.W.	1913
Cunard, Craig	1981
Cunningham, Scott	1993, '94
Curtis, Gary	1983
Cusack, Thomas	1953, '54, '55
Cypert, Boyd	1912
Czanstkowski, Tom	1992, '93

D	
D'Alexander, Greg	1987, '88, '89, '90
D'Amico, Joe	1992, '93
Dahl, Anthony	2016
Dailey, Randy	1971, '72
Daly, Cory	1995
Daniel, Trent	2011, '12, '13
Darr, Andrew	2008, '09
Davenport, Geoffrey	2009, '10, '11
Davis, Joe	1991
Davis, Matt	1998
Davis, Menar	1912
Davis, Mike	1910, '11, '12
Dawson, Bill	1988
Day, Chris	1978
Day, Devin	2004
DeBriyn, Marty	1997
Deason, Jesse Wayne	1956
Deere, Jason	2004
Dees, Billy	1981, '82
Deitz, Tim	1983, '84, '85
Dellasega, Joe	1980

|| ALL-TIME LETTERMEN



All-SEC shortstop Scott Hode played four years for Arkansas and was a career .282 hitter while playing in 210 games.

Dennison, Brian	1991
Denton, Marshall	2017, '19, '20
Dickinson, Wallace	1924, '25
DiLeo, Joe	1985, '86
Dipper, Wayne	1968
Dodd, Rob	1990
Donathan, Jeff	1926, '27, '28
Dorothy, William N.	1969, '70
Dougherty, Harry K.	1947, '48
Douglas, Hall	1928, '29
Dowell, O.	1903
Downey, Charles	1990
DuBose, Dave	1976, '77
Dudley, Kirk	1981, '82
Dugger, Jake	2004, '05, '06, '07
Duka, Michael	1953
Dunlap, Tyrie	1974

E	
Eagan, Clark	2014, '15, '16
Eason, Alcuin	1903
East, Jack	1920, '21
Edmonds, Bobby Joe	1986
Edwards, Bobby	1987, '88
Edwards, Delmar Butch	1965, '66, '67
Eibner, Brett	2008, '09, '10
Eklund, Troy	1986, '87, '88, '89
Elliot, Lynn Blaine	1961, '62, '63
Ellis, Scott	1996, '97, '98
Ellison, Babe	1914, '15, '16
Epps, Scott	1989, '90, '91, '92
Erickson, Matt	1995, '96, '97
Erwin, Richard	1976, '77, '78, '79
Erwin, Wally	1979
Etheridge, Haden	1988, '89, '90, '91
Ewing, James	2006
Ezell, Trevor	2019

F	
Falwell, Chris	2014
Fanning, Chris	1991
Fant, Randall	2010, '11, '12, '13
Farris, Jordan	2013
Farwell, Fred	1985
Faust, Fred	1983
Feeny, Chris	1995
Ferguson, Rick	1981, '82
Fernell, David	1984
Ficociello, Dominic	2011, '12, '13
Fields, James E.	1970
Fincher, L.J.	1921
Fischel, Frank James	1949, '50, '51, '52

Fishback, Herbert	1897
Fisher, Eric	2011, '13, '14
Fisher, Joe	1994
Fisk, Gregory Michael	1967
Fleming, P.A.	1898
Fletcher, Dennis	1986, '87, '88, '89
Fletcher, Dominic	2017, '18, '19
Fletcher, Jeff	1999, 2000, '01, '02
Flowers, Jeromy	1998
Forrest, TJ	2009, '10
Forsythe, Logan	2006, '07, '08
Foster, Herbert R.	1957
Foster, Pat Duane	1959, '60, '61
Foster, Rodney	1992
Foster, Virgil Lynn	1966
Foundren, Price	1927, '28, '29
Fox, Ryan	2001, '02, '03
Franklin, Christian	2019, '20
Franks, Lance	1996, '97
Freeman, Wallace Britton	1964, '65
Fry, Jeff	1993
Fulmer, Doyle	1928
Fuqua, Jason	2010

G	
Gaffney, W.C.	1919, '20, '21
Garcia, Rudy	1982, '83, '84
Gardner, Jarrett	2002, '03
Garrett, John Doyle Jr.	1956
Garrison, Johnny	1950
Gassaway, Cullen	2015, '16
Gates, Jared	2017, '18
Gatling, Tom	1908
Geis, Clarence	1928
Gentry, Aaron	1994
Gentry, Craig	2005, '06
Geren, J.M.	1913
Gessner, Tom	1998
Gilbert, James	2004, '05, '06, '07
Giles, Danny	1997, '98
Gilleland, Greg	1998, '99
Gilmore, Kale	1991, '92
Gilmore, Tony	1989, '90
Glanz, Scott	1980, '81, '82
Glaze, Thomas Arthur	1958, '59
Glynn, Josh	2002
Gonring, Doug	1981
Goodheart, Matt	2019, '20
Goodner, Boyd	2003, '04
Goodwin, Clay	2002, '03, '04, '05
Gorman, Henry F.	1981
Gosser, Alex	2014, '15, '16, '17

Grant, Dale	1986
Graves, Aaron	2001, '02
Gray, William Lewis	1963, '64, '65
Green, Doyle	1974, '76
Gregory, Zack	2020
Grubb, Bill	1979
Gunn, Michael	2012, '13, '14

Н	
Haaser, Steven L.	1972, '73
Hadley, Ray C.	1925, '27, '28
Hagedorn, Brad	1997, '98, '99, 00
Hagedorn, Brett	2001, '02, '03, '04
Haizlip, Ralph	1926, '27, '28 2003, '04
Hall, Caton	2003, '04
Hall, H.C.	1959, '60
Hall, Zack	2010, '11
Hamblin, Danny	2004, '05, '06, '07
Hamilton, Jim	1994
Hancock, Doy	1924, '25
Hannahs, Gerald	1971, '72, '73, '74
Hargroves, Willie	1977, '78
Harper, Arvis	1976, '77, '78
Harper, Bland Robert	1965
Harris, Gary	1990
Harris, Kyle	1992, '93, '94
Harris, Ray	1985, '86, '87, '88
Harris, Trey	2019
Harris, Ty	2016
Harrison, Brett	1983, '84
Hart, Hunter	2016
Hartman, Jim	1985
Harvill, Jeff	2011
Hatfield, Kenneth Wahl	1963, '64, '65
Hauskey, Thomas	2007, '08, '09, '10
Haynie, Arnold Augustus	1962, '63, '64
Haynie, Bracey	1922, '23
Hays, Ben	2011
Heather, Scott	1997, '98
Heatley, Jeremy	2009, '10
Heiss, Brenden	2017
Hellbusch, Isaac	2013
Helton, Keith	1984, '85, '86, '87
Hemm, Jeff	1975 '76 '77 '78
Hemm, Warren	1975, '76
Henderson, DeMatt	1899, 1900, '01
Hendricks, Charles Lowber	1947, '48
Hendey, Waldersee	1921

	1070 170 100 101
Hennell, John	1978, '79, '80, '81
Hennesey	1911
Henson, James W.	1972
Henry, Liam	2019
Henry, Thomas Walter	1967
Hernandez, Darin	1986
Hester, Bart	1998, '99, 2000
Hicks, Quazar	1994
Highfill, H.H.	1912
Hill, Thomas Jasper Jr.	1964
Hill, Travis	2007, '08
Hilton, Howard	1984, '85
Hindman, Randy	1982
Hinds, Hubert	1919, '20
Hines, Glen Ray	1989
Hinske, Eric	1996, '97, '98
Hinton, Percy	1911, '12, '13
Hobson, Edward Louis	1957, '58, '59
Hobson, Todd	1989, '90
Hode, Scott	2002, '03, '04, '05
Hoefler, Jeff	2000, '01
Hogan, Gary Jr.	2000, '01, '02
Hogan, Max	2015
Hollensworth, Chris	2005, '06
Holloway, Max Marvin	1958, '59, '60
Holloway, Trey	2004, '05, '06
Holt, Henry Cecil	1912
Hom	1906, '09
Hon, Jackson	1925
Hopkins, Thomas Hugh	1966, '67, '68
Horn, Jack	1908
Horne, David Buford	1959, '61
Horton, Donald Clyn	1956, '57, '58
Horton, Ralph H.	unknown
Hotchkiss, Henry	1910
Houck, Jeff	1990, '91, '92, '93
House, Herbert Claude	1967, '68
House, Jacob	2008, '09
Howard, Fred	1970
Hreha, Dan	1989, '90, '92
Hrozek, Wayne	2006, '07
Huchingson, Stuart	1979, '80, '81
Huddleston, Jeff	1978, '79, '80
Hughes, Bob	1993, '94
Hughes, Howard (Dick)	1957, '58
Hunt, Claude Ruse	1957
Huntze, Rick	1983, '84, '85
Hum, David	2006



Logan Forsythe played three years with Arkansas and was drafted in the first round of the 2008 MLB Draft by the San Diego Padres.

ALL-TIME LETTERMEN ||

2	
<i>1</i> \	
\mathcal{L}	


Hyatt, Robert F	1905, '06, '08
Hyson, Cole	1989
1	
Isaacson, Charlie J	1999, 2000, '01, '02
Jackson, Jeremy	1997
Jackson, Mark	1983, '84, '85
Jackson, Randy	1944
Jackson, Zach	2014, '15, '16
Jacobs, Robert	1924, '26
Jamerson, Charles (Lefty)	1919, '20, '21
Jamerson, D.C	1922
Jameson, Jasen	1994
Jay, Jim Wilbur	1963, '64
Jenkins, John	1973
Jennings, Archie Winthrop	
Jester, Joe	1997, '98, '99
Johnson, Charles	1965
Johnson, Danny	1980
Johnson, Mark	1990, '91
Jones, Ben	1943, '44
Jones, Donald Gilbert	1956, '57
Jones, Gary	1982
Jones, Mark A.	1969, '70
Jones, Randall E.	1972, '73, '74
Jones, Sean	2007, '08
Joiner	1902
Julius, Jacob	2007
K	

Hurley, Scott

<u>K</u>	
Kauffman, Rob	1977, '78, '79, '80
Kearns, Walter Lewis	1951, '52, '53
Kee, Kevin	1985, '86
Keeter, Daniel R.	1970
Keith, Charles	1908
Kell, Skeeter	1948, '49, '50, '51
Kelly, E.L.	1897
Kemp, Jarrell R.	1921
Kenley, Jack	2017, '18, '19
Kent, Elmore	1922, '23
Kerns, Keith	1985
Kerr, John Herman	1958, '59, '60
Keuchel, Dallas	2007, '08, '09
Kilgallen, Richard	1947, '48, '49
Killian, Trey	2013, '14, '15
Kindle, Judd	2003
King, Bryan	2000
King, C.H.	1922
King, Cyrus	1923, '24, '25
King, Dave	1979
King, Jeff	1984, '85, '86
Kirby, Brian	1998, '99, 2000, 01
Kirk, Scott	1978
Kirkland, Mike	1973, '74
Kizer, Roland	1919, '20
Kjerstad, Heston	2018, '19, '20
Klein, Mike	1994
Kline, Richard	1964, '65
Knight, Blaine	2016, '17, '18
Koch, Grant	2016, '17, '18
Kopps, Kevin	2017, '19, '20
Korbal, Kendall	2008
Kostyshock, Jacob	2017, '18, '19
Kowalchuk, Christian	2009, '10
Kraus, Ralph	1983, '84, '85, '86
Kreder, Monk	2010
Kregal, Horace	1927
Kremers, Jim	1985, '86, '87, '88
Kretschmar, James Joseph	
Kreymborg, Mike	1979
Krueger, Steve	1979, '80
Kuhn, Collin	2009, '10, '11

1998, '99	L	
5, '06, '08	Lacey, Shaun	1977, '78
1989	Lahay, Bruce	1978
	Laird, Tony	1983, '84
	Lamberth, John	1973
00, '01, '02	Lambeth, Dan	1982, '84
	Lancaster, Les	1982, '83, '84
1997	Land, Lee	2005
3, '84, '85	Leach, Aaron	1998
1944	Leavitt, Chase	2008, '09
014, '15, '16	Lee, Cliff	2000
1924, '26	Lee, Evan	2017, '18
19, '20, '21	Lenox, Greg	1971
1922	Lennerton, Ryan	2004
1994	Leraris, Justin	2001, '02
1963, '64	Leuppe, Ed	1981, '82, '83
1973	Leverette, Dixie	1914
1966	Leverette, Edward Vaulx	1898, 1905
7, '98, '99	Ley, Stan	1971, '72
1965	Lidell, Finessee	1909, '10
1980	Liles, Greyson	1989, '90, '91
1990, '91	Limbocker, Scott	2007, '09
1943, '44	Lindsey, James Edgar	1964, '65
1956, '57	Linebarier, Bobby Joe	1951
1982	Lipsmeyer, David	1978
1969, '70	Little, Blake	1990, '91
72, '73, '74	Loggins, Mike	1983, '84, '85
2007, '08	Lollar, Tim	1977, '78
1902	Long, Frances Jones	1952, '53, '54
2007	Long, Gordon	1947, '48, '49
	Longonitti, Henry P.	1947
	Longoria, Keith	1981, '82
8, '79, '80	Loseke, Barrett	2016, '17, '18
51, '52, '53	Loseke, Scott	1982, '83
1985, '86	Lowery, Jackson	2014, '15
1970	Lubker, Herman	1947
1908	Lundquist, Dennis	1974, '75
49, '50, '51	Lundquist, Ryan	1996, '97, '98, '99
1897	Lundquist, Tim	1976, '77
1921	Lunney, Barry Jr.	1993, '94, '95, '97
)17, '18, '19	Lusker, Chris	1985
1922, '23	Lutes, Charles, Russell	1953
1985	Lyles, Robert Earl	1956
8, '59, '60	Lyles, Tigger	2001
7, '08, '09	Lynch, Cade	2011, '12, '13
17, '48, '49	Lynch, Cade Lyon, Earl	1926
)13, '14, '15	Lyons, Scott	2008, '09
2003	Lyons, W.A.	1922, '23
2000	Lyons, W.A.	1766, 63
1922	м	

M	
Maday, Daryl	2004, '05, '06
Magness, James Edward	1963, '64
Mahaffey, Alan	1995
Mahan, Jacob	2012, '13
Mahler, James	2008
Manatt, Jared	1999, 2000
Marshall, David	1969, '70, '71
Marquardt, John Henry	2005, '06
Martin, Casey	2018, '19, '20
Martin, E.G.	1898
Martin, Mike	1978, '79
Masanda, Daren	1994, '95, '96
Mason, Donald	1965, '66
Masters, David	2012
Matheson, Derek	1996, '97, '98, '99
Matthews, Bryce	2020
Matthews, Walter Ray	1954, '55, '56
McAfee, Brett	2013, '14, '15
McAllister, Leslie Edward	1967, '69
McAlvain, Jarred	1996
McCann, James	2009, '10, '11
McCaughtry, Floyd	1960, '61
McClain, Mark	1976, '77
McClure, Dave	1980, '81
McConnell, Jason	1995, '96, '97



McConnell, Kirk	2002, '03
McCorquodale, Knox	2005
McCowan	1902
McCrotty, Wes	1998, '99, 2000
McCullough, William Gleni	
McDaniel, Dale	1979
McDaniel, Larry L.	1972
McDaniel, Travis	1997, '98, '99, 2000
McEntire, Will	2020
McGaha, Mel	1947, '48
McGehee, Mel	1945, '47, '48
McGurk, Pat	1980
McFarland, Jordan	2017, '18, '19
McHale, Robert	1979, '80
McHan, Lamar	1952, '53
McKenzie, James Horace	1961
McKinney, Jarrod	2009, '10, '11
McKinney, Keaton	2015, '16, '18
McKissack, Stephen Louis	1967
McLelland, Brian	2004, '05, '06, '07
McNemer, Phil	1908, '09
McNiel, Donald	1975, '76, '77
McReynolds, Kevin	1979, '80, '81
McShane, Mickey Paul	1964, '65
Mercado, Jose Egardo	1951
Merrill, Bubbs	2004
Merryman, Josh	2000, '01, '02, '03
Methvin, Garrett	2010
Milburn, Frank H.	1923, '24
Milford, Clinton G.	1909, '10, '11
Miller, Donald L.	1950, '51
Miller, Grady	1908, '09, '10, '11
Miller, John	1983, '84
Miller, Ray	1995
Miller, Richard L.	1972, '73, '74
Milligan, Hunter	2018
Milwee, F.B.	1913
Mitchell, Bruce	1971, '72, '73, '74
Mitchell, S.D.	1921
Mobbs, Jimmy	2003
Monke, Caden	2019, '20
Mont, Theodore Jr.	1961, '62, '63
Montgomery, Bill	1975, '76
Moody, Billy Joe	1962
Moore, Brandon	2011, '12, '13
Moore, Kenderick	1993, '94, '95, '96
Moore, Robert	2020
Moore, Rod	1986, '87
Moore, Ron	1989, '90, '91
Mooty, James Wesley	1958
Moriarity, Mike	1996, '97, '98, 2000
,,	.,

Touriy Awaru iii 2013 ahu auueu a wo	iu series title III 2011.
Morris, Jacob	2011, '12, '13
Morris, William T.	1972, '73
Morris, Zack	2020
Mosley, Tim	1995
Muldoon, Allen Mike	1967
Mulhollen, Danny Byron	1962, '63, '64
Mulvaney, Brad	1994, '95, '96
Murphree, Aaron	2007, '08
Murphy, Bill	1974
Murphy, Gary	1984, '85
Murphy, Jon	2000
Murphy, Kacey	2016, '17, '18
Murphy, Sam	2008, '09, '10
Murrell, Easton	2018
Muse, Preston	1926
Myers, Ed	1981, '82
N	
Nauman, John	1971, '73
Neal, Tommy A.	1972, '73
Nelson, Peyton	2000
Nesbit, Jacob	2019, '20
Newland, Josh	2000
Newman, Willie	1988
Newton, C.B. Jr.	1958, '59
Nix, Bobby	1965
Nix, Lowell Edsel	1952, '53, '54
Noland, Connor	2019, '20
Nomura, Rick	2015, '16
Norcott, A.	1912, '13
Norton, Delbert	1902
Nosari, Eldon Joe	1958, '59, '60
Nutt, Jeff	2007, '08
Nye, Elmer Lloyd	1967
Nye, Richie	1996
Nye, Rodney	1998, '99
0	
Odom, Tony	1982
Oliver, Chris	2012, '13, '14
Oliver, Thomas P.	1929
Onit- Coons	2010 110 120

Odom, Tony	1982
Oliver, Chris	2012, '13, '14
Oliver, Thomas P.	1929
Opitz, Casey	2018, '19, '20
Oquist, Mike	1987, '88, '89
Ormsby, Ban	1976
Osborn, Donald Jr.	1965
Osmon, Scott	1989
Overbey, Rogers	1955, '56, '57
Р	
Pagnozzi, Tom	1983
Palen, Mike	1992, '93

A || ALL-TIME LETTERMEN

74 \	
Pallette, Peyton	2020
Parker, Blake	2004, '05, '06
Parker, Steve	1986
Parsons, Jeff	1993, '94, '95
Pate, Kyle	2015
Patten, Jonah	2015
Patterson, Dave	1985, '86
Paul, Kortney	1991, '93
Paulsen, Larry	1970, '71, '72, '73
Payne, Buck	1916
Peace, John	1971
Pearson, Jeffrey Lynn	1964, '65, '66
Pellow, Kit	1995, '96
Pennell, Tucker	2015, '16
Perdue, Monroe	1922
Person, Robert	1988
Peters, Darrell	1959, '60
Peters, Tim	1986, '87
Peters, Tony	1986
Phelan, Brian	1996, '97
Phillip, Alex	2014
Phillips, Jimmy	1987
Phillips, Lance	2014, '15
Pierce, Chad	2008
Piskor, Kirk	1989, '90, '91
Pittman, Donald	1898
Pitts, Nick	2000, '01, '02, '03
Plunkett, Zack	2018, '19
Poché, Colin	2013, '14
Pogue, Doug	1974
Pohle, Ike	1998, '99
Pomeroy, Kyler	2002, '03
Porter, A.W.	1926
Porter, Tom	1947, '48, '49
Pose, Scott	1987, '88, '89
Potts, Thomas	1898
Powell, David	1982, '83
Pratt, Haas	2003, '04
Pratt, Jordan	2010
Preston, Doyle	1993, '94
Pridemore, Harold C.	1951
Pryor, Michael Scott	1968, '69, '70, '71
Pryor, Shap Hanner	1952, '53
Ptak, V. James	1919, '20
Pufall, Ed	1974, '75
Pugh, Dennis	1973, '74
Pyle, Jason	2003

Q	
Quarnstrom, Rob	1995, '96, '97, '9

R	
Raether, Pete	1989, '91
Ragland, H.S.	1902
Ramage, Kole	2018, '19, '20
Ramirez, Jean	2013
Rankin, Jeremy	2000, '01
Ray, Johnny	1978, '79
Rayder, Jan Wayne	1955, '56, '57
Raynor, Arthur	1927, '28, '29
Reagan, Stephen Earl	1967, '68
Reese, Ken	1987, '88
Reeves, John Clay	2012
Reindl, Jake	2016, '17, '18
Renfro, Elza	1924
Reves, Arch	1905
Reyes, Mark	2012
Reynolds, Matt	2010, '11, '12
Reynolds, Ronn	1979, '80
Rhoades, Barton R.	1972
Rhoads, Chris	2006, '07
Rhodes, Dave	1977, '78
Rice, Jacob	2011
Rice, Pat	1984, '85, '86
Richards, Stephen	2007, '08, '09

Richardson, Bryant	1994
Richardson, Derrick	1984, '85
Richmond, Jonathan	2001, '02, '03
Riethmaier, Matt	1998, '99, 2000
Riley, Justin	2000
Rinehart, Jimmy Jarrell	1951, '52
Robbins	1905
Roberts, Derek	1998
Roberts, Norm	1982, '83, '84, '85
Robertson, O. Leland	1920, '22, '23
Robinson, Kyle	2010, '11
Robinson, Mike	1981, '82, '83
Robison, Stephen	2004, '05, '06, '07
Roby, Ellis	1983, '84, '85
Rock, Mike	1981, '82, '83
Rodriguez, Jordan	2016
Roehl, Scott	2001, '02, '03
Rogers, Brian	1994, '95, '96, '97
Rogers, Kenny	1980, '81
Rogers, Marty	1980, '81
Rogers, Ted Don	1957
Rogers, Weston	2016, '17, '18
Rogerson, J.B.	1920, '21
Roller, Robert Michael	1966
Rose, Glen	1927, '28
Rosson, Sam	1926
Rowlett, Casey	2004, '05
Rucker, Charles	1925
Rucker, Garrett	2014
Rucker, Jeff	1924, '25, '26
Rucker, Paul	1934, '35
Ruckerman, Charles	1923, '24, '25
Ruder, Russ	1981
Russell, Zac	2010
Rutledge, Jackson	2018

Sample, Charles	1910
Sample, Travis	2009, '10
Sanburn, Nolan	2011, '12
Sanburn, Parker	2015
Sawatski, Jay	2003, '04
Sayles, Rickey	1964
Schalchlin, George W.	1912
Schaufele, Louis J.	1949, '50, '51
Schmidt, Nick	2005, '06, '07
Schoonover, Wear	1929
Schrantz, Jeff	1981, '83
Schwanke, Willie	2013
Scott, H.A.	1969, '70, '71
Scott, John T.	1902
Scroggins, Cody	2016, '17, '18, '19
Secrist, Brad	2007
Seibert, Shaun	2005, '06, '07, '08
Sells, Carter	2019
Serrano, Joe	2012, '13, '14, '15
Seward, Tim	1981, '82
Shaddy, Carson	2015, '16, '17, '18
Shaddy, Chris	1980, '81, '82
Shawgo, Jack Edwin	1949, '50
Sheredy, Kevin	1994, '95
Sherrill, Tim	1986, '87
Shock, Billy	1980
Simms, Darien	2016
Shoptaw, Britt	1988
Simpson, Landon	2013, '14
Sisco, Mike	1986, '87
Skeels, Andy	1986, '87
Skeels, David	1992, '93, '94, '95
Skinner, Joe	2004
Slembarski, Ron	1983
Smalling, Tim	2007, '08
Smith, Austin	1925
Smith, C.S.	1913
Smith, Don Roy	1956, '57, '58

Smith, James Howard	1950, '51, '52
Smith, Jarrette Dean	1950
Smith, Josh	2005, '06
Smith, Thurman Jr.	1970, '72, '73
Smyly, Drew	2009, '10
Smyor, C.P.	1898
Snowden, Greg	1973, '74
Soden, James Paul	1962, '63, '64
Spanberger, Chad	2015, '16, '17
Spence, Jeff	2015, '16, '17 1977, '78
Spence, Thad Burke	1948
Spikes, James L.	1920, '21, '24
Spoon, Tyler	2013, '14, '15
Springston, Cliff	2008
Stafford, Joe Herman	1965, '66, '67
Stall, Carl	1992, '93
Stallings, Matt	2004
Standley, Billy Glenn	1967, '68, '69
Stanek, Ryne	2011, '12, '13
Stanley, J.H.	1905
Stanley, John	1979, '80
Stanley, Tom	1903, '06
Starkey, Chuck	1980
Stephan, Trevor	2017
Stephens, Bob	1976
Stephens, G.K.	1898
Stephens, Jason	1996
Stricklin, Clayborne Jr.	1968, '69
Stidham, Phillip	1989, '90, '91
Stillwell, Rod	1988, '89
Stinson, Ryan	1992, '93
Stoakes, Sid	1909, '10
Stolzer, Robert	1957, '58
Stone, Jacob	2014, '15
Stout, S.R.	1911, '12, '13
St. Pierre, Robert	1953
Suggs, Colby	2011, '12, '13
Sutton, Mark	1976
Swope, Mark	1988, '89, '90

Ţ	
Tabor, Scott	1979, '80, '81, '82
Taccolini, Domonic	2014, '15, '16, '17
Taft, Steve	1990, '91, '93, '94
Talbot, Jeremy	1996
Tamez, Dominic	2020
Taylor, Collin	2019
Taylor, Evan	2019, '20
Teague, James	2014, '15, '16
Tejcek, Jim	1989
Thomas	1902
Thomas, Don	1986, '87, '88, '89
Thomas, Everett William	1956, '57, '58

Thomas, O.C.	1912
Thomas, Reggie	1980, '81
Thomas, Richard	1992
Thomas, Tim	1989, '90, '92
Thomason, Dewey Jr.	1947, '48, '49, '50
Thomason, Joe Henry	1954, '55, '56
Thompson, Burl	1929
Thompson, Clark	1908
Thompson, Gerald	1978
Thompson, Henry	1976, '77, '78
Thorne, Matt	2000
Tidwell, Chad	1995, '96
Tiffee, Ronald C.	1966, '67, '68
Tisher, Mitch	2000
Todd, Jess	2007
Tollett, Cason	2020
Tompkins, Chuck	1909, '10, '11
Toops, Brady	2002, '03, '04
Trainor, Kendall	1986, '87, '88
Trapp, Charles	1930
Trest, Elijah	2019, '20
Trigg, J.W.	1903
Trigg, Tom	1905
Trimble, Claud	1928, '29
Triplett, Gerald	1903
Troglin, Mike	1990
Tschepikow, Ben	2005, '07, '08, '09
Tucker, Jeff	1992
Turney, Cole	2018
Tyra, John	1966, '67, '68
V	


V	
Van Every, Lynn	1986
Van Horn, Dave	1982
Vann, John S.	1910
Vaske, Terry	1992
Vent, Kevin	1998
Verhage, Terry	1968, '69, '70, '71
Vermillion, Zebulon	2018, '19, '20
Vidmar, Ed	1980, '81
Villanueva, Eddie	1971
Vincenheller, G. Aston	1898, '1902
Vincent, Farrell	1971
Vinson, Matt	2010, '11, '12, '13

VV	
Wachter, Scott	1980, '81
Wagner, Matt	1991, '92
Wales, Ted	1970, '71, '72
Walker, Brian	2005, '06, '07
Walker, Brian	1992
Walker, Clint	1996
Walker, Doug	1991



Drew Smyly was an All-SEC second team selection in 2010.

ALL-TIME LETTERMEN ||



Catcher Jake Wise earned four letters with the Razorbacks and was named an SEC All-Defensive player in 2014 after catching 20 base stealers.

Woodruff, Jim	1970
Woodruff, Patrick	2002
Woods, Jeremy	1995, '96
Woods, Scott	2001, '02
Workman, Richie	1993, '94, '95, '96
Wright, A.E.	1909
Wright, Dan	1997, '98, '99
Wright, Myron Ernest	1964, '65, '66
Wright, Tyler	2012, '13
Wyles, Bill	1970, '71
Υ	
Yost, Matt	2003
Young, Clint	1910, '11
Young, Donald	1948
Youngblood, Jon	2000
Z	
Zacher, Todd	1980, 81
Zambrana, Luis	1979, 80
Zane, Kelly	1987, 88
	* Current players in bold

Walker, Johnny

Walkup, Jim

Wallace, Ed Wallace, George

Wallace, Larry

Walling, David

Wanger, Fred

Warram, James

Warrior, Manual

Washburn, Kyle

Watkins, David

Watkins, James

Watson, John R.

Watson, Michael

Webb, Braydon

Webb, Richard

Weckel, Wilfin R.

Wehrle, Kendall

Wells, Justin

Welsh, Jack

Wernes, Bobby

Westerside, Kenneth

Wheller, Jerry Thomas

Westphal, Robbie

Whillock, Jack

Whitaker, Ryan

Whitekiller, Jerel

Wicklander, Patrick

White, Justin

Wiggins, Blake

Wild, Michael

Wilkins, Andy Wilkins, Charles

Willard, Matt

Willey, Doug

Williams, Allen

Williams, Chris

Williams, Alvin Lee

Williams, Darrell Dean

Williams, David Lee

Williams, Jarrell

Williams, Jaxon

Williams, Michael

Williams, L.J.

Williams, Paul

Williams, Paul X Williams, Reggie

Willis, Billy Don

Wilmith, John Alan

Wimot, J.C.

Wilson, Andy

Wilson, Doyle

Wilson, Gary

Wilson, Hunter

Wilson, Joe Bill

Wilson, Roger Wilson, Tommy

Wishy, Andrew

Wofford, Tim

Wood, David

Wood, Roy

Wise, Jake

Williams, Robert James

Wilkerson, Krisjon

Wilkinson, Spencer

Wilkerson, Lyle Allen Jr.

Wells, S.R.

Welker, Brad (Duke)

Weatherford, Luke

Weaver, Gary Francis

Watts, Kern

Watson, J.T.

Washington Jr., Curtis

Washington, Fredy Lee

Ward, Jim

1975

1922

1928, '29 1978, '79

1998, '99

1969, '70

1978, '79

2000, '01

2019. '20

1968

1992

1902

2004

1976

2020

1981

1973

2009

2007

1912

2008, '09

2014, '15

1954, '55 1961, '62

1962, '63, '64

1991, '92, '93

2019, '20

1967

2004

1998

2015

2006

1987 2008, '09, '10

2016

2014, '15

1925, '26

2006, '07

1947, '48

1960, '61, '62

1959, '60, '61

1919, '20, '21

1973, '74

1995, '96

1967, '68

1898

1968

1996

1982

1954 1988

1985, '86

2017. '18

1909, '10, '11

2011, '12, '13, '14

2001, '02, '03

1982, '83

1912, '13

1974

1949, '50, '51

1968, '69, '70, '71

1968, '69, '70, '71 1927, '28, '29

2003

2017

1991, '92, '93, '94

1952, '53, '54

1997, '98, '99, 2000

1905, '06, '08

1905, '06

2001, '02

1960, '61, '62

1925

1982, '83, '84

1976, '77, '78, '79



BATTING

Batting Average

Rank	Total (H/AB)	Year/Games
1.	.341 (723/2118)	1997 / 56
2. 3.	.334 (593/1775)	1984 / 56
3.	.326 (740/2273)	1987 / 68
4.	.325 (548/1995)	1990 / 62
5.	.321 (704/2192)	1985 / 66
6.	.316 (666/2110)	1998 / 59
7.	.313 (655/2123)	1996 / 59
8. 9.	.312 (525/1681)	1982 / 57
9.	.312 (533/1707)	1981 / 52
10.	.309 (240/777)	1973 / 28

At Bats

Game: 67, Texas A&M - 5/5/89

Rank	Total	Year / Games	Avg./Gm
1.	2402	2004 / 69	34.81
2. 3.	2347	2018 / 69	34.01
	2339	1999 / 65	35.98
4.	2279	2019 / 66	34.53
5.	2276	2010 / 64	35.56
6.	2273	1987 / 68	33.43
7.	2247	2012 / 68	33.04
8.	2233	1989 / 67	33.33
9.	2207	2009 / 65	33.95
10.	2203	2007 / 64	34.42

Runs

Inning: 14, Saint Louis (1st) - 4/7/10 **Game:** 33, Southwest Baptist - 3/21/84

Rank	Total	Year / Games	Avg./Gm
1.	589	1997 / 56	10.52
2.	575	1987 / 68	8.46
3.	543	1985 / 66	8.23
4.	529	1999 / 65	8.14
5.	498	1998 / 59	8.44
6.	491	2019 / 66	7.44
7.	482	2018 / 69	6.99
	482	1988 / 62	7.77
9.	481	2010 / 64	7.52
	481	2007 / 64	7.52

Hits

Game: 32, Southwest Baptist - 3/21/84

Rank	Total	Year / Games	Avg./Gm
1.	740	1987 / 68	10.88
2.	723	1997 / 56	12.91
3.	705	1999 / 65	10.85
4. 5.	704	1985 / 66	10.66
5.	697	2010 / 64	10.89
	697	2004 / 69	10.10
7.	695	2018 / 69	10.07
8.	686	1989 / 67	10.24
9.	679	2019 / 66	10.29
10.	666	1998 / 59	11.29

Doubles

Game: 11, Texas Tech - 4/13/85

Rank	Total	Year / Games	Avg./Gm
1.	172	1987 / 68	2.53
2. 3.	168	1997 / 56	3.00
	153	1999 / 65	2.35
4.	142	2019 / 66	2.15
		1998 / 59	2.41
	142	1989 / 67	2.12
7.	139	1985 / 66	2.11
8.	135	2007 / 64	2.11
9.	133	2005 / 61	2.18
10.	130	2010 / 64	2.03

Triples

Game: 5 3x, last vs. Memphis - 2/20/87

Rank	Total	Year / Games	Avg./Gm
1.	40	1979 / 64	.325
2.	38	1994 / 57	.667
	38	1987 / 68	.559
	38	1983 / 65	.585
5.	35	1989 / 67	.522
	35	1980 / 66	.530
7.	34	1993 / 59	.576
	34	1990 / 62	.548
	34	1984 / 56	.607
	34	1985 / 66	.515

Home Runs

Game: 9, Grambling State - 6/4/10

Rank	Total	Year / Games	Avg./Gm
1.	98	2018 / 69	1.42
2.	92	2010 / 64	1.44
3.	88	2019 / 66	1.33
4.	84	1999 / 65	1.29
5.	83	2017 / 64	1.30
6.	80	2009 / 65	1.23
	80	1997 / 56	1.43
8. 9.	77	2008 / 58	1.32
9.	75	2007 / 64	1.17
10.	74	1985 / 66	1.15

RBI

Game: 30 3x, last vs. Bucknell - 2/17/18

Rank	Total	Year / Games	Avg./Gm
1.	525	1997 / 56	9.38
2.	498	1987 / 68	7.32
3.	473	1999 / 65	7.28
4.	470	1985 / 66	7.12
5.	459	1998 / 59	7.78
6.	458	2019 / 66	6.94
7.	452	2018 / 69	6.55
8.	449	2010 / 64	7.01
9.	433	2007 / 64	6.77
10.	420	1996 / 59	7.12

Walks

Game: 19, vs. Alabama A&M - 3/12/13

Rank	Total	Year / Games	Avg./Gm
1.	361	1985 / 66	5.47
2.	355	1987 / 68	5.22
3.	325	1999 / 65	5.00
4.	324	2018 / 69	4.70
5.	321	2019 / 66	4.86
6.	309	1990 / 62	4.98
7.	304	2004 / 69	4.41
8.	301	1988 / 62	4.85
9.	290	1989 / 67	4.33
	290	1983 / 65	4.46



Arkansas set a team record with nine home runs in its 19-7 win over Grambling State in the 2010 NCAA Fayetteville Regional, including a careerhigh three homers from Brett Eibner.

TEAM RECORDS ||



Total Bases

Total	Year / Games	Avg./Gm
1198	1987 / 68	17.62
1189	1997 / 56	21.23
1133	1985 / 66	17.17
1125	2010 / 64	17.58
1124	1999 / 65	17.29
1115	2019 / 66	16.89
1114	2018 / 69	16.14
1047	1998 / 59	17.75
1012	1989 / 67	15.10
1008	2007 / 64	15.75
	1198 1189 1133 1125 1124 1115 1114 1047 1012	1198 1987 / 68 1189 1997 / 56 1133 1985 / 66 1125 2010 / 64 1124 1999 / 65 1115 2019 / 66 1114 2018 / 69 1047 1998 / 59 1012 1989 / 67

Strikeouts

Game: 25, Auburn - 5/19/94

Rank	Total	Year / Games	Avg./Gm
1.	581	2019 / 66	8.80
2.	518	2009 / 65	7.97
3.	511	2018 / 69	7.41
4.	482	2007 / 64	7.53
5.	463	2017 / 64	7.23
6.	462	2002 / 63	7.33
7.	454	2006 / 60	7.57
8.	451	2004 / 69	6.54
9.	445	2012 / 68	6.54
10.	441	2011 / 62	7.11
	441	1999 / 65	6.78

Stolen Bases

Game: 12, Central Missouri State - 2/28/92

Rank	Total	Year / Games	Avg./Gm
1.	155	1983 / 65	2.38
2.	142	1982 / 57	2.49
3.	136	1999 / 65	2.09
4.	133	1995 / 61	2.18
5.	123	1987 / 68	1.81
6.	122	2011 / 62	1.97
7.	119	1994 / 57	2.09
8.	117	1990 / 62	1.89
9.	115	1993 / 59	1.95
	115	1989 / 67	1.72

Slugging Percentage

Rank	Total	Year / Games
1.	.561	1997 / 56
2. 3.	.527	1987 / 68
3.	.517	1985 / 66
4. 5.	.504	1984 / 56
5.	.496	1998 / 59
6.	.494	2010 / 64
7.	.489	2019 / 66
8.	.488	1988 / 62
9.	.486	1990 / 62
10.	.485	1986 / 60

Sacrifice Hits

	••	
Rank	Total	Year / Games
1.	56	2011 / 62
2.	54	2014 / 54
2.3.4.	52	2013 / 61
4.	48	2012 / 68
	48	2004 / 69
6.	45	1995 / 61
	45	1982 / 57
8.	44	1987 / 68
8. 9.	43	2009 / 65
10.	42	1976 / 47



Arkansas set a school record for home runs in a single season when it hit 98 long balls during the 2018 season. Junior Eric Cole tied for the team lead with 14 home runs and was one of five Razorbacks to hit 10 or more home runs during the year.

Sacrifice Flies

Rank	Total	Year / Games
1.	42	2018 / 69
	42	1995 / 61
3.	40	1986 / 60
4.	37	1991 / 62
	37	1989 / 67
6.	36	2014 / 36
7.	34	2007 / 64
	34	2004 / 69
9.	32	2005 / 61
	32	1988 / 62

Hit By Pitch

Rank	Total	Year / Games
1.	107	2007 / 64
2.	94	2003 / 57
1. 2. 3. 4. 5. 6. 7. 8. 9.	93	2010 / 64
4.	90	1999 / 65
5.	89	2002 / 63
6.	85	2014 / 65
7.	74	2005 / 61
8.	72	2000 / 64
	69	2018 / 69
10.	68	2004 / 69
	68	1998 / 59

PITCHING

Innings Pitched

Game: 17.0, Auburn - 5/19/94

Gaille. 11.0, Aut	Julii Jiliji 14	
Rank	Total	Year / Games
1.	621.1	2004 / 69
2. 3.	613.0	2012 / 68
3.	603.1	2018 / 69
4. 5.	581.2	2019 / 66
5.	580.0	2009 / 65
6. 7.	578.0	1999 / 65
7.	576.0	1989 / 67
8.	575.1	2014 / 65
9.	574.2	2010 / 64
10.	570.2	2015 / 65

ERA (Lowest)

Rank	Total	Year / Games
1.	1.89	2013 / 61
2. 3.	2.63	2014 / 65
3.	2.74	1976 / 47
4. 5.	2.83	2012 / 68
5.	2.84	1977 / 51
6.	2.96	1971 / 41
7.	3.00	1982 / 57
	3.00	1968 / 28
9.	3.02	1979 / 64
10.	3.18	1973 / 31

ERA (Highest)

Rank	Total	Year / Games
1.	6.27	2000 / 54
2.	6.20	1997 / 56
3.	5.90	1992 / 57
4.	5.43	1988 / 62
5.	5.28	1998 / 59
6.	5.12	1999 / 65
7.	5.05	1994 / 57
8.	5.00	2016 / 55
9.	4.92	2008 / 58
10.	4.75	1995 / 61

Strikeouts

Game: 18, Missouri State - 3/25/09; Grand Canyon - 4/5/17

Total	Year / Games	Avg./Gm
619	2017 / 64	9.67
619	2018 / 69	8.97
615	2019 / 66	9.32
565	2007 / 64	8.83
554	1999 / 65	8.63
551	2010 / 64	8.61
534	2012 / 68	7.85
511	2009 / 65	7.86
506	1995 / 61	8.49
496	1987 / 68	7.87
	619 619 615 565 554 551 534 511 506	619 2017 / 64 619 2018 / 69 615 2019 / 66 565 2007 / 64 554 1999 / 65 551 2010 / 64 534 2012 / 68 511 2009 / 65 506 1995 / 61

A || TEAM RECORDS

Walks

Game: 15, Alabama - 4/29/18

Rank	Total	Year / Games	Avg./Gm
1.	315	1987 / 68	5.00
2. 3.	314	1988 / 62	5.56
3.	297	1999 / 65	4.62
4.	295	1994 / 57	5.13
5.	290	1985 / 66	4.78
6.	287	1980 / 66	5.16
7.	282	2015 / 65	4.34
8.	275	1979 / 64	4.91
9.	264	1995 / 61	4.43
10.	263	2000 / 54	4.97

Runs Allowed

Game: 25, Oklahoma State - 1948

Rank	Total	Year / Games	Avg./Gm
1.	416	2000 / 54	7.86
2.	405	1997 / 56	7.44
3.	397	1999 / 65	6.18
4.	366	1998 / 59	6.33
5.	363	2009 / 65	5.58
6.	355	1994 / 57	6.18
7.	353	1992 / 57	6.60
8.	348	1988 / 62	6.16
9.	344	2008 / 58	5.93
	344	1987 / 68	5.46

Earned Runs Allowed

Rank	Total	Year / Games	Avg./Gm
1.	338	1997 / 56	6.21
2.	332	2000 / 54	6.27
3.	329	1999 / 65	5.12
4.	316	1992 / 67	5.90
5.	307	1988 / 62	5.43
6.	305	1998 / 57	5.28
7.	301	2009 / 65	4.63
8.	290	1994 / 57	5.05
9.	288	2019 / 66	4.36
10.	283	2008 / 58	4.88
	283	1995 / 61	4.75

Hits Allowed

Rank	Total	Year / Games	Avg./Gm
1.	686	2004 / 69	9.93
2. 3.	624	2002 / 63	9.94
	595	2009 / 65	9.15
4. 5.	590	1987 / 68	9.36
5.	581	1997 / 56	10.67
6.	579	1999 / 65	9.02
7.	568	2000 / 54	10.73
8.	567	1985 / 66	9.34
9.	562	1994 / 57	9.78
10.	558	2010 / 64	8.72

Complete Games

Rank	Total	Year / Games
1.	34	1980 / 66
2. 3.	32	1979 / 64
3.	30	1982 / 57
4. 5.	29	1974 / 43
5.	27	1976 / 47
6. 7.	21	1981 / 52
	18	1973 / 31
8. 9.	16	1984 / 56
9.	15	1992 / 57
	15	1970 / 32

Consecutive Shutouts

Season: 4 - 1980 (March 15-16 - 2 DHs)

Shutouts

Rank	Total	Year / Games
1.	13	1977 / 51
2.	10	2014 / 65
	10	2012 / 68
4.	9	1980 / 66
	9	1979 / 64
	9	1978 / 44
	9	1976 / 47
8.	8	2013 / 61
	8	1986 / 60
10.	7	2007 / 64
	7	2017 / 64

Saves		
Rank	Total	Year / Games
1.	26	2018 / 69
2.	20	2011 / 62
3.	19	2013 / 61
	19	2006 / 60
5.	17	2012 / 68
	17	1989 / 67
7.	16	2009 / 65
	16	2004 / 69
	16	1987 / 68
10.	15	2019 / 66
	15	2015 / 65
	15	1995 / 61
	15	1990 / 62



The 2013 Arkansas pitching staff finished the season with a school-record 1.89 team ERA, led by Ryne Stanek's 1.39 ERA, which ranked as the third-lowest single-season ERA in school history.



Arkansas' pitching staff set a single-season record with 619 strikeouts in 2017, good for second in the SEC and sixth in the nation. Trevor Stephan led all Razorback pitchers with 120 strikeouts, the most by an Arkansas hurler in a season since 2007.

TEAM RECORDS |

TEAM FIELDING

Percentage

Season: .976 - 2017

Assists

Game: 24, 2x, last at Auburn - 4/5/19

Season: 746 - 2012

Putouts

Game: 51. Auburn - 5/19/94 **Season:** 1839 - 2012

Errors

Game: 7, 4x, last vs. Louisiana Tech - 3/20/01

Season: 115 - 1983

Double Plays

Game: 5, at South Alabama - 2/21/15

Season: 77 - 1985

Triple Plays

Game: 1, 3x

1B Dominic Ficociello to SS Tim Carver at Mississippi State, 3/25/12;

2B Mark Burnett to SS Joe Jester to 1B Rodney Nye vs. Auburn (SEC Tournament), 5/17/98;

2B Brett Harrison to SS Jim Ward to 1B Ralph Kraus vs. Texas (1983 SWC Tournament)

TEAM MISCELLANEOUS

Longest Game, innings

17 innings, Auburn - 5/19/94

Longest Game, time

6:00, vs No. 21 Missouri State (NCAA Regional) - 6/4/17

Most Runs, combined

Game: 40, Arkansas 32, Saint Louis 8 - 4/7/10

Most Runners Left on Base

Game: 19. vs. Tennessee - 4/20/02

Most Wins

Season: 51 - 1985, 1987, 1989

Most Losses

Season: 30 - 2000

Most Consecutive Wins

18 - 2/7/96-3/5/96

Most Consecutive Losses

13 - 4/30/16-5/21/16

Most Consecutive SEC Wins

10 - 3/21/99-4/11/99

Most Consecutive SEC Losses

18 - 3/12/00-4/28/00

Most Wins to Start Season

18 -2/7/96-3/5/96

Most SEC Wins

22 - 1999

Most SEC Losses

23 - 2016

ATTENDANCE

Home Game

Regular season (Tickets sold):

12,589 vs. Mississippi State - 4/25/15

Regular season (Actual):

11.103 vs. LSU - 4/9/11

Home Series

Regular season (Tickets sold):

32,800 vs. Tennessee (three dates) - 4/26/19-4/28/19

Regular season (Actual):

29,931 vs. LSU (three dates) - 5/4/07 - 5/6/07

Home Total Season

Tickets sold: 348,775 (40 dates) - 2019 **Actual:** 244,182 (39 dates) - 2018

Home Average Season

Tickets sold: 8,719 (40 dates) - 2019 Actual: 7,419 (34 dates) - 2018

NCAA Postseason Home Game

12.167 vs. Missouri State - 6/6/15 (NCAA Fayetteville Super Regional)

All Games

26,155 vs. Florida State - 6/15/19 (College World Series Game 1, Omaha, Neb.)



Arkansas has finished in the top five nationally in attendance for over a decade, including 2015 when the Razorbacks ranked second nationally with an average attendance of 7.817 fans per game. The 2015 season saw the largest crowd in Baum Stadium history with 12,169 tickets sold against Mississippi State on April 25 and the largest posteseason crowd in Baum Stadium history with 12,167 fans against Missouri State for Game 2 of the NCAA Fayetteville Super Regional on June 6.

| | TEAM RECORDS

Games

Season: 69, Heston Kjerstad, Eric Cole, Dominic Fletcher - 2018 Career: 246, Danny Hamblin - 2004-07

Batting Average

Season (min. 95 AB): .429, Zack Cox - 2010 Career (min. 300 AB): .377, Matt Erickson - 1995-97

At Bats

Game: 9, Scott Pose, Greg D'Alexander vs. Texas A&M - 5/5/89

Season: 283, Casey Martin - 2019 Career: 940, Danny Hamblin - 2004-07

Runs

Game: 6, Trevor Ezell vs. Grambling State - 4/30/19 Jeremy Jackson vs. Northeastern (Okla.) State - 4/16/97; Todd Zacher vs. Western Michigan - 2/28/81

Season: 87, Eric Hinske - 1997 **Career:** 241, Ryan Lundquist - 1996-99

Hits

Game: 6, Jeremy Jackson vs. Northeastern (Okla.) State - 4/16/97; Jason McConnell vs. Vanderbilt - 3/16/97; Kenderick Moore vs. Alabama - 5/20/95; Jeff King vs. Houston - 4/14/84

Season: 102, Zack Cox - 2010

Career: 288, Ryan Lundquist - 1996-99

Doubles

Game: 4, Rodney Nye vs. Louisiana Tech - 3/31/98

Season: 28, Jim Kremers - 1987 Career: 68, Ryan Lundquist - 1996-99

Triples

Game: 2, by many; last by Bobby Wernes vs. North Dakota - 2/14/15

Season: 12, Troy Eklund - 1989; Johnny Ray - 1979

Career: 20, Ty Bilderback - 1992-95

Home Runs

Game: 3, Chad Spanberger vs. Auburn - 5/25/17;

Brett Eibner vs. Grambling State - 6/4/10;

Tim Smalling at Ole Miss - 4/26/08;

Aaron Murphree vs. Siena - 3/7/08;

Danny Hamblin vs. Oral Roberts - 4/12/05;

Rodney Nye at South Carolina - 5/16/99;

Ryan Lundquist vs. Central Missouri State - 3/4/97;

Scott Epps vs. SMS - 4/30/92;

Kevin McReynolds vs. TCU - 4/27/80;

Greg Snowden vs. Rice - 1974

Season: 24, Ryan Lundquist - 1997 Career: 57, Danny Hamblin - 2004-07

RB

Game: 9, Ryan Lundguist vs. Central Missouri State - 3/4/97

Season: 82, Jeff King - 1985 Career: 232, Ryan Lundquist - 1996-99

Walks

Game: 5, Jake Dugger vs. Alabama - 5/5/06;

Jim Kremers vs. Northwest Missouri State - 3/4/85

Season: 68, Scott Loseke - 1983 **Career:** 163, Jake Dugger - 2004-07

Strikeouts

Game: 5, Ty Bilderback, Jeff Parsons vs. Auburn - 5/19/94;

Heston Kjerstad at LSU - 5/5/08 **Season:** 79, Casey Martin - 2019 **Career:** 235, Danny Hamblin - 2004-07



Danny Hamblin holds the UA career records for home runs (57) and games played (246).

Stolen Bases

Game: 4, four times; last by Logan Forsythe vs. Ole Miss - 5/19/07

Season: 42, Scott Loseke - 1983 Career: 95, Kenderick Moore - 1992-96

Total Bases

Game: 15, Ryan Lundquist vs. Central Missouri St. - 3/4/97

Season: 190, Ryan Lundquist - 1997 Career: 538, Ryan Lundquist - 1996-99

Extra-Base Hits

Game: 4, Brett Eibner vs. Grambling State - 6/4/10; Andy Wilkins at Oklahoma - 5/30/09; Danny Hamblin at Oral Roberts - 4/12/05; Rodney Nye vs. Louisiana Tech - 3/31/98; Ryan Lundquist vs. Central Missouri St. - 3/4/97; Greg D'Alexander vs. Indiana State - 4/1/90; Kirk Piskor vs. Wis.-0shkosh - 3/19/90; Ralph Kraus vs. TCU - 4/19/85

Season: 50, Andy Skeels - 1987 Career: 131, Ryan Lundquist - 1996-99

Slugging Percentage

Season (min. 150 AB): .819, Ryan Lundquist - 1997 **Career (min. 300 AB):** .694, Jeff King - 1984-86

Hit By Pitch

Game: 3, Collin Kuhn vs. Georgia - 4/18/10 Judd Kindle vs. Kansas St. - 3/10/03;

Jack Welsh vs. Florida - 3/25/00, vs. Centenary - 3/1/00

Season: 25, Collin Kuhn - 2010 Career: 53, Collin Kuhn - 2009-11

Sacrifice Hits

Game: 2, by many; last by Jacob Nesbit vs. EIU - 2/17/19

Season: 15, Joe Serrano - 2013 **Career:** 36, Jeff Houck - 1990-93

Sacrifice Flies

Game: 2, 14 times; last by Jax Biggers vs. Auburn - 4/7/18

Season: 12, Greg D'Alexander - 1989 Career: 20, Greg D'Alexander - 1987-90

INDIVIDUAL PITCHING

Wins

Season: 14, Blaine Knight- 2018 Career: 34. Scott Tabor - 1979-82

Appearances

Season: 36, Phillip Stidham - 1989, 1991 Career: 105, Phillip Stidham - 1989-91

Innings Pitched

Game: 11.2, Charlie Corbell vs. Rice - 1983

Season: 124.0, Nick Schmidt - 2007; Rich Erwin - 1979

Career: 383.1, Charley Boyce - 2003-06

Strikeouts

Game: 17, Jess Todd vs. South Carolina - 5/24/07

Season: 155, David Walling - 1999 Career: 345, Nick Schmidt - 2005-07

Walks

Game: 9, John Cebuhar vs. Missouri - 4/27/88; Steve Parker vs. Rice - 3/15/86

Season: 73, John Cebuhar - 1987 Career: 165, Barry Lunney - 1993-97

ERA

Season (min. 45 IP): 0.95, Phillip Stidham - 1990 **Career (min. 100 IP):** 1.62, Phillip Stidham - 1989-91

Saves

Season: 14, Matt Cronin - 2018 Career: 33, Phillip Stidham - 1989-91

Games Started

Season: 20, DJ Baxendale - 2012 Career: 55, Charley Boyce - 2003-06

Complete Games

Season: 11, Steve Krueger - 1979, 1980 **Career:** 28. Scott Tabor - 1979-82

INDIVIDUAL RECORDS ||



INDIVIDUAL FIELDING

Putouts

Game: 20, Trevor Ezell at Auburn - 4/5/19

Andy Wilkins vs. Washington St. - 5/29/09

Season: 627, Dominic Ficociello - 2012 Career: 1,301, Danny Hamblin - 2004-07

Assists

Game: 10, 2x, last - Bo Bigham vs. Vanderbilt - 3/26/11 Season, infielder: 197, Tim Carver - 2012 Season, outfielder: 11, Jay Carpenter - 1988

11, Tyler Spoon - 2014

Career: 539, Tim Thomas - 1989-92

Errors

Game: 4, Chris Shaddy vs. TCU - 4/27/80 Season: 28, Jason McConnell - 1996 Career: 57, Allen Williams - 1991-94

INDIVIDUAL MISCELLANEOUS

Longest Hit Streak

30 games, Randy Bobb - 1987

Consecutive Hits

10, Craig Gentry - 2005

Consecutive Steals

37, Chris Clark - 1994-97

Fewest Strikeouts (min. 200 AB)

6, Keith Longoria (202 AB) - 1982

Consecutive Strikeouts (start game)

9, Jess Todd - vs. South Carolina - 5/24/07

Consecutive Batters Retired

20, Richie Nye vs. Iowa State - 1996 Tim Deitz vs. Texas A&M - 1983

Consecutive Scoreless Innings Pitched

29.0, David Walling - 1998

Fewest Walks (season, min. 30 IP)

5, Marshall Denton (30.0 IP - 2019) 5. Jarrett Gardner (93.1 IP - 2003)

Fewest Hits (season, min. 30 IP)

12, Bill Bakewell (31 IP), 1977

Fewest Runs (season, min. 30 IP)

4, Michael Gunn (36.2 IP) - 2014

Fewest Earned Runs (season, min. 30 IP)

3, Michael Gunn (36.2 IP) - 2014

Most Defeats (season)

10, Charley Boyce - 2005

Longest Relief Appearance

9.0 IP, Les Lancaster vs. Oral Roberts - 5/9/82

Best Win Pct. by Pitcher (min. 10 decisions)

1.000, Blaine Knight (14-0) - 2018 1.000, Steve Krueger (13-0) - 1980



Craig Gentry patrolled the Razorbacks' outfield in 2005 and 2006. He set the Arkansas record for most consecutive hits with 10 in 2005.



DJ Baxendale set the Arkansas single-season record with 20 starts in the 2012 season.



|| CAREER BATTING RECORDS

GAMES PLAYED			
	Gms	Player	Years
1.	246	Danny Hamblin	2004-07
2.	242	Kenderick Moore	1992-96
3.	239	Jake Dugger	2004-07
4.	236	Jeff Houck	1990-93
5.	234	Don Thomas	1986-89
6.	232	Ryan Lundquist	1996-99
7.	228	Brian Kirby	1998-01
8.	226	Ralph Kraus	1983-86
9.	223	Greg D'Alexander	1987-90
	223	Troy Eklund	1986-89

BATTING AVG (MIN. 300 AB)

	AVG	Player	Years
1.	.377	Matt Erickson	1995-97
2.	.373	Dave Patterson	1985-86
3.	.372	Jeff King	1984-86
4.	.358	Andy Skeels	1986-87
5.	.356	Randy Bobb	1987-88
6.	.355	Zack Cox	2009-10
7.	.350	Jeff Hoefler	2000-01
8.	.349	Mark Johnson	1990-91
9.	.348	Ryan Hinske	1996-98
10.	.343	Heston Kjerstad	2018-20
	.343	Scott Loseke	1982-83

AT BATS

	AB	Player	Years
1.	940	Danny Hamblin	2004-07
2.	880	Kenderick Moore	1992-96
3.	874	Ryan Lundquist	1996-99
4.	863	Jake Dugger	2004-07
5.	776	Scott Hode	2002-05
6.	770	Jeff Houck	1990-93
7.	769	Allen Williams	1991-94
8.	766	Brian Kirby	1998-01
9.	759	Jack Welsh	1997-00
10.	756	Bo Bigham	2009-12
	756	Tim Carver	2009-12

HITS

	Hits	Player	Years
1.	288	Ryan Lundquist	1996-99
2.	284	Danny Hamblin	2004-07
3.	282	Kenderick Moore	1992-96
4.	260	Matt Erickson	1995-97
5.	247	Allen Williams	1991-94
6.	245	Ralph Kraus	1983-86
7.	243	Greg D'Alexander	1987-90
8.	242	Jake Dugger	2004-07
9.	237	Jeff King	1984-86
10.	229	Jack Welsh	1997-00
5. 6. 7. 8. 9.	247 245 243 242 237	Allen Williams Ralph Kraus Greg D'Alexander Jake Dugger Jeff King	1991-94 1983-86 1987-90 2004-07 1984-86

SINGLES

	1B	Player	Years
1.	209	Kenderick Moore	1992-96
2.	183	Matt Erickson	1995-97
3.	176	Jeff Houck	1990-93
4.	174	Bo Bigham	2009-12
5.	165	Joe Serrano	2012-15
	165	Jack Welsh	1997-00
7.	163	Danny Hamblin	2004-07
8.	162	Jake Dugger	2004-07
9.	161	Tim Carver	2009-12
10.	157	Ben Tschepikow	2005-09
	157	Clay Goodwin	2002-05
	157	Ryan Lundquist	1996-99

DOUBLES			
	2B	Player	Years
1.	68	Ryan Lundquist	1996-99
2.	62	Matt Erickson	1995-97
3.	61	Danny Hamblin	2004-07
4.	60	Allen Williams	1991-94
5.	58	Brian Kirby	1998-01
	58	Jim Kremers	1985-88
	58	Ralph Kraus	1983-86
8.	56	Greg D'Alexander	1987-90
	56	Jeff King	1984-86
10.	55	Eric Hinske	1996-98
	55	John Hennell	1978-81

TRIPLES

		11(11 ===	
	3B	Player	Years
1.	20	Ty Bilderback	1992-95
2.	19	Allen Williams	1991-94
3.	18	Norm Roberts	1982-85
4.	17	Troy Eklund	1986-89
	17	Ralph Kraus	1983-86
6.	15	Jason McConnell	1995-97
7.	14	Scott Epps	1989-92
	14	Kevin McReynolds	1979-81
	14	Johnny Ray	1978-79
10.	13	Kenderick Moore	1992-96
	13	Bubba Carpenter	1988-91
	13	John Hennell	1978-81

HOME RUNS

	HR	Player	Years
1.	57	Danny Hamblin	2004-07
2.	56	Ryan Lundquist	1996-99
3.	42	Brett Eibner	2008-10
	42	Andy Wilkins	2008-10
	42	Jeff King	1984-86
6.	39	Brian Kirby	1998-01
7.	35	Heston Kjerstad	2018-20
	35	Rodney Nye	1998-99
	35	Greg D'Alexander	1987-90
10.	34	Jake Dugger	2004-07

SLUGGING PCT. (MIN. 300 AB)

	SLG	Player	Years
1.	.695	Jeff King	1984-86
2.	.681	Andy Skeels	1986-87
3.	.642	Kevin McReynolds	1979-81
4.	.632	Rodney Nye	1998-99
5.	.616	Ryan Lundquist	1996-99
6.	.608	Eric Hinske	1996-98
7.	.590	Heston Kjerstad	2018-20
8.	.589	Andy Wilkins	2008-10
9.	.587	Brett Eibner	2008-10
	.587	Norm Roberts	1982-85
10.	.586	Zack Cox	2009-10

RUNS

	Runs	Player	Years
1.	241	Ryan Lundquist	1996-99
2.	212	Jack Welsh	1997-00
3.	204	Kenderick Moore	1992-96
4.	202	Danny Hamblin	2004-07
5.	193	Allen Williams	1991-94
6.	188	Matt Erickson	1995-97
7.	182	Jake Dugger	2004-07
	182	Troy Eklund	1986-89
9.	178	Eric Hinske	1996-98
	178	Jeff King	1984-86

	RBI	
RBI	Player	Years
233	Ryan Lundquist	1996-99
219	Danny Hamblin	2004-07
204	Jeff King	1984-86
184	Greg D'Alexander	1987-90
180	Troy Eklund	1986-89
173	Eric Hinske	1996-98
173	Jim Kremers	1985-88
165	Andy Wilkins	2008-10
165	Brian Kirby	1998-01
159	Jake Dugger	2004-07
	233 219 204 184 180 173 173 165 165	RBI Player 233 Ryan Lundquist 219 Danny Hamblin 204 Jeff King 184 Greg D'Alexander 180 Troy Eklund 173 Eric Hinske 173 Jim Kremers 165 Andy Wilkins 165 Brian Kirby

TOTAL BASES

	TB	Player	Years
1.	538	Ryan Lundquist	1996-99
2.	522	Danny Hamblin	2004-07
3.	443	Jeff King	1984-86
4.	416	Greg D'Alexander	1987-90
5.	400	Kenderick Moore	1992-96
	400	Ralph Kraus	1983-86
7.	399	Allen Williams	1991-94
8.	394	Jake Dugger	2004-07
9.	388	Brian Kirby	1998-01
10.	386	Troy Eklund	1986-89

EXTRA-BASE HITS

	EBH	Player	Years
1.	131	Ryan Lundquist	1996-99
2.	121	Danny Hamblin	2004-07
3.	110	Jeff King	1984-86
4.	98	Brian Kirby	1998-01
5.	97	Allen Williams	1991-94
	97	Greg D'Alexander	1987-90
7.	96	Ralph Kraus	1983-86
8.	93	Troy Eklund	1986-89
9.	91	Eric Hinske	1996-98
10.	88	Jim Kremers	1985-88

STOLEN BASES

	SB	Player	Years
1.	95	Kenderick Moore	1992-96
2.	72	Scott Bridges	2002-05
3.	71	Allen Williams	1991-94
4.	68	Scott Pose	1987-89
5.	65	Jeff Houck	1990-93
6.	63	Jeff Parsons	1993-95
7.	57	Scott Loseke	1982-83
8.	50	Collin Kuhn	2009-11
	50	Scott Bridges	2002-05
	50	Jack Welsh	1997-00

WALKS

	BB	Player	Years
1.	163	Jake Dugger	2004-07
2.	156	Tim Thomas	1989-92
3.	129	Allen Williams	1991-94
4.	121	Danny Hamblin	2004-07
	121	Bubba Carpenter	1988-91
6.	120	Jeff Houck	1990-93
7.	114	Luke Bonfield	2015-18
8.	112	Andy Wilkins	2008-10
9.	110	Scott Pose	1987-89
10.	106	Jeff Parsons	1993-95

STRIKEOUTS

	JIKIKLOUIJ			
	K	Player	Years	
1.	235	Danny Hamblin	2004-07	
2.	224	Brian Kirby	1998-01	
3.	211	Jake Dugger	2004-07	
4.	202	Carson Shaddy	2015-18	
5.	168	Ryan Lundquist	1996-99	
6.	161	Brett Eibner	2008-10	
7.	157	Casey Martin	2018-20	
8.	151	Matt Vinson	2010-13	
	151	Ryan Fox	2001-03	
10.	148	Luke Bonfield	2015-18	

SACRIFICE HITS

	SH	Player	Years
1.	36	Jeff Houck	1990-93
2.	32	Joe Serrano	2012-15
3.	24	Tim Carver	2009-12
4.	22	Scott Hode	2002-05
5.	18	Jacob Morris	2011-13
	18	Scott Bridges	2002-05
	18	Tim Thomas	1989-92
	18	Don Thomas	1986-89
9.	17	James McCann	2009-11
	17	Allen Williams	1991-94

SACRIFICE FLIES

	SF	Player	Years
1.	20	Greg D'Alexander	1987-90
2.	18	Jeff King	1984-86
3.	16	Danny Hamblin	2004-07
4.	15	Kenderick Moore	1992-96
	15	Allen Williams	1991-94
6.	13	Jack Welsh	1997-00
	13	Troy Eklund	1986-89
8.	12	Dominic Fletcher	2017-19
	12	Luke Bonfield	2015-18
	12	Dominic Ficociello	2011-13
	12	Scott Hode	2002-05
	12	Eric Hinske	1996-98
	12	Kyle Harris	1992-94

HIT BY PITCH

	HBP	Player	Years
1.	53	Collin Kuhn	2009-11
2.	52	Jack Welsh	1997-00
3.	48	Ryan Lundquist	1996-99
4.	34	Kenderick Moore	1992-96
	34	Michael Bernal	2014-16
6.	33	Heston Kjerstad	2018-20
	33	Joe Jester	1997-99
8.	32	Brady Toops	2002-04
9.	30	Carson Shaddy	2015-18
	30	Brian Anderson	2012-14

* Current players in bold

SEASON BATTING RECORDS ||



	GAMES PLAYED			
	Gms	Player	Year	
1.	69	Heston Kjerstad	2018	
	69	Eric Cole	2018	
	69	Dominic Fletcher	2018	
4.	68	Haas Pratt	2004	
	68	Casey Rowlett	2004	
6.	67	Tim Carver	2012	
	67	Dominic Ficociello	2012	
	67	Matt Reynolds	2012	
	67	Jake Dugger	2004	
	67	Jim Kremers	1987	
	67	Andy Skeels	1987	
	67	Kelly Zane	1987	

		OMINEO I EMILE	
	Gms	Player	Year
1.	69	Heston Kjerstad	2018
	69	Eric Cole	2018
	69	Dominic Fletcher	2018
4.	68	Haas Pratt	2004
	68	Casey Rowlett	2004
6.	67	Tim Carver	2012
	67	Dominic Ficociello	2012
	67	Matt Reynolds	2012
	67	Jake Dugger	2004
	67	Jim Kremers	1987
	67	Andy Skeels	1987
	67	Kelly Zane	1987
	DATE	INO AVO AND OF	A DN

	BATT	ING AVG (MIN. 95	AB)
	AVG	Player	Year
1.	.429	Zack Cox	2010
2.	.425	Jeremy Jackson	1997
3.	.417	Bill Dorothy	1969
4.	.398	Matt Erickson	1997
5.	.397	Ryan Lundquist	1997
	.397	Ralph Kraus	1986
7.	.393	Jim Kremers	1987
8.	.391	Matt Erickson	1996
9.	.387	Greg D'Alexander	1990
	.387	Dave Patterson	1986

		AT BATS	
	AB	Player	Year
1.	283	Casey Martin	2019
2.	281	Eric Cole	2018
3.	269	Rodney Nye	1999
4.	267	Dominic Fletcher	2018
5.	266	Heston Kjerstad	2019
6.	265	Dominic Fletcher	2019
7.	264	Tim Carver	2012
8.	263	Joe Jester	1999
9.	262	Heston Kjerstad	2018
	262	Ryan Lundquist	1999

HITS			
	Hits	Player	Year
1.	102	Zack Cox	2010
2.	97	Matt Erickson	1996
3.	94	Matt Erickson	1997
	94	Jeremy Jackson	1997
	94	Jim Kremers	1987
6.	93	Jeff King	1985
7.	92	Ryan Lundquist	1997
8.	91	Andy Skeels	1987
	91	Ralph Kraus	1986
	91	Dave Patterson	1986

		SINGLES	
	1B	Player	Year
1.	78	Zack Cox	2010
2.	68	Matt Erickson	1996
3.	67	Tom Pagnozzi	1983
4.	66	Scott Pose	1989
	66	Dave Patterson	1986
	66	Dave Patterson	1985
7.	64	Jason McConnell	1996
8.	62	Tim Carver	2012
9.	60	Casey Martin	2018
	60	Casey Rowlett	2004
	60	Matt Erickson	1997
	60	Kenderick Moore	1995
	60	Kirk Piskor	1990
	60	Greg D'Alexander	1989

DOUBLES			
	2B	Player	Year
1.	28	Jim Kremers	1987
2.	27	Eric Hinske	1998
	27	Matt Erickson	1997
	27	Ralph Kraus	1986
5.	26	Jeff King	1985
6.	25	Trevor Ezell	2019
	25	Andrew Wishy	2003
	25	Andy Skeels	1987
9.	24	Dominic Fletcher	2019
	24	Rodney Nye	1998
	24	Matt Erickson	1996
	24	Kelly Zane	1987

		TRIPLES	
	3B	Player	Year
1.	12	Troy Eklund	1989
	12	Johnny Ray	1979
3.	9	Bob Hughes	1994
4.	8	Kirk McConnell	2002
	8	Jeremy Jackson	1997
	8	Scott Loseke	1983
	8	Kevin McReynolds	1979
	8	Stan Ley	1971
	8	David Marshall	1971
10.	7	Jason McConnell	1996
	7	Ty Bilderback	1994
	7	Andy Skeels	1987
	7	Ralph Kraus	1986
	7	Norm Roberts	1985
	7	Chris Shaddy	1981

		HOME RUNS	
	HR	Player	Year
1.	24	Ryan Lundquist	1997
2.	22	Brett Eibner	2010
	22	Danny Hamblin	2007
4.	20	Andrew Benintendi	2015
	20	Chad Spanberger	2017
	20	Rodney Nye	1999
7.	19	Andy Wilkins	2009
	19	Ryan Fox	2003
9.	18	Andy Skeels	1987
10.	17	Heston Kjerstad	2019
	17	Danny Hamblin	2006
	17	Michael Conner	2002
	17	Eric Hinske	1997
	17	Jeff King	1986
	17	Jeff King	1985
	17	Kevin McReynolds	1980

	SLUGG	ING PCT (MIN. 150	AB)
	SLG	Player	Year
1.	.819	Ryan Lundquist	1997
2.	.802	Jeff King	1986
3.	.763	Andy Skeels	1987
4.	.734	Ralph Kraus	1986
5.	.723	Kevin McReynolds	1980
6.	.718	Brett Eibner	2010
7.	.717	Andrew Benintendi	2015
8.	.701	Jeremy Jackson	1997
	.701	Jeff King	1985
10.	.689	Greg D'Alexander	1990

RUNS			
Runs	Player	Yea	
87	Eric Hinske	199	
86	Matt Erickson	199	
83	Ryan Lundquist	199	
78	Jason McConnell	199	
76	Joe Jester	199	
72	Trevor Ezell	201	
72	Dave Patterson	198	
71	Jason McConnell	199	
71	Scott Loseke	198	
70	Andy Skeels	198	
	87 86 83 78 76 72 72 71	RunsPlayer87Eric Hinske86Matt Erickson83Ryan Lundquist78Jason McConnell76Joe Jester72Trevor Ezell72Dave Patterson71Jason McConnell71Scott Loseke	

RBI			
	RBI	Player	Year
1.	82	Jeff King	1985
2.	78	Rodney Nye	1999
	78	Ryan Lundquist	1997
4.	76	Eric Hinske	1997
	76	Jim Kremers	1987
	76	Andy Skeels	1987
7.	72	Jeremy Jackson	1997
8.	71	Brett Eibner	2010
	71	Casey Coon	2007
	71	Eric Hinske	1998

		TOTAL BASES	
	TB	Player	Year
1.	190	Ryan Lundquist	1997
2.	184	Andy Skeels	1987
3.	178	Jeff King	1985
4.	168	Ralph Kraus	1986
5.	167	Rodney Nye	1999
6.	162	Andrew Benintendi	2015
7.	161	Collin Kuhn	2010
8.	159	Kevin McReynolds	1980
9.	158	Jim Kremers	1987
10.	155	Casey Martin	2019
	155	Brett Eibner	2010
	155	Eric Hinske	1997
	155	Jeremy Jackson	1997
		EVEDA DACE IIITO	

EXTRA-BASE HITS			
	EBH	Player	Year
1.	50	Andy Skeels	1987
2.	48	Ryan Lundquist	1997
3.	47	Jeff King	1985
4.	46	Ralph Kraus	1986
5.	42	Jim Kremers	1987
	42	Jeff King	1986
7.	40	Casey Martin	2019
8.	39	Brett Eibner	2010
	39	Rodney Nye	1999
	39	Rodney Nye	1998
		CTOLEN BACEC	
	SB	STOLEN BASES Player	Year

		STOLLIN DASES	
	SB	Player	Year
1.	42	Scott Loseke	1983
2.	35	Joe Jester	1999
	35	Gary Jones	1982
4.	32	Jeff Parsons	1995
5.	29	Kenderick Moore	1996
	29	Allen Williams	1992
7.	28	Ty Bilderback	1995
	28	Scott Pose	1989
9.	27	Jim Ward	1984
10.	26	Kenderick Moore	1995
	26	Mark Johnson	1990
	26	Dan Campbell	1987

WALKS			
	BB	Player	Year
1.	68	Scott Loseke	1983
2.	58	Gary Jones	1982
3.	57	Jeff King	1986
4.	54	Tim Thomas	1990
5.	53	Mark Burnett	1999
6.	50	Andrew Benintendi	2015
	50	Jake Dugger	2004
8.	49	Chase Leavitt	2009
9.	48	Andy Wilkins	2009
	48	Tim Thomas	1992

STRIKEOUTS			
	K	Player	Year
1.	79	Casey Martin	2019
2.	73	Brian Kirby	1999
3.	69	Danny Hamblin	2007
4.	66	Christian Franklin	2019
5.	65	Heston Kjerstad	2019
	65	Zack Cox	2009
7.	64	Casey Martin	2018
8.	63	Carson Shaddy	2018
9.	62	Danny Hamblin	2006
10.	61	Tim Smalling	2008
	61	Brian Kirby	2000

	SH	SACRIFICE HITS Player	Year
1.	15	Joe Serrano	2013
2.	11	Jeff Houck	1992
3.	10	Tim Carver	2012
	10	Jacob Morris	2012
	10	Jeff Houck	1993
	10	Ron Moore	1987
7.	9	Brady Toops	2004
	9	Matt Erickson	1995
	9	David Williams	1971
10.	8	Matt Reynolds	2011
	8	Jake Arledge	2017
	8	Collin Kuhn	2009
	8	Kenderick Moore	1995
	8	Jeff Parsons	1994
	8	Jeff Houck	1991
	8	Tim Thomas	1990
	8	Don Thomas	1988
	8	Dan Lambeth	1982
		CACDIFICE FLIFS	

		SACRIFICE FLIES	
	SF	Player	Year
1.	12	Greg D'Alexander	1989
2.	9	Eric Hinske	1997
3.	8	Jacob Nesbit	2019
	8	Brian Anderson	2014
	8	Jack Welsh	1999
6.	7	Heston Kjerstad	2018
	7	Jax Biggers	2018
	7	Luke Bonfield	2017
	7	Tyler Spoon	2015
	7	Scott Hode	2004
	7	Allen Williams	1994
	7	Kyle Harris	1992
	7	Jeff King	1986
	7	Doyle Wilson	1985
	7	Kevin McReynolds	1979
		HIT BY PITCH	

		IIII DI FIICII	
	HBP	Player	Year
1.	25	Collin Kuhn	2010
2.	22	Joe Jester	1999
3.	21	Casey Coon	2007
4.	18	Heston Kjerstad	2018
	18	Michael Bernal	2014
	18	Michael Conner	2002
	18	Jack Welsh	2000
7.	17	Brady Toops	2004
8.	16	Collin Kuhn	2011
	16	Jack Welsh	1998
10.	15	Brian Anderson	2014
	15	Ryan Fox	2003
	15	Jack Welsh	1999

* Current players in bold



|| CAREER PITCHING RECORDS

	APPEARANCES				
	APP	Player	Years		
1.	105	Phillip Stidham	1989-91		
2.	87	Charley Boyce	2003-06		
3.	82	Rob Quarnstrom	1995-98		
4.	78	Josh Merryman	2000-03		
5.	77	Barrett Astin	2011-13		
6.	71	Josh Alberius	2014-17		
	71	Brandon Moore	2011-13		
	71	Wes McCrotty	1998-01		
9.	69	Dominic Taccolini	2014-17		
	69	Trent Daniel	2011-13		
	69	Zach Jackson	2014-16		

VICTORIES

	Wins	Player	Years
1.	34	Scott Tabor	1979-82
2.	30	Charley Boyce	2003-06
3.	28	Nick Schmidt	2005-07
4.	26	Dennis Fletcher	1986-89
5.	25	Brian Cook	1990-93
6.	24	Blaine Knight	2016-18
	24	Matt Carnes	1995-97
7.	23	Doug Bennett	1989-91
	23	Kevin Campbell	1984-86
	23	Steve Krueger	1979-80
	23	Rich Erwin	1976-79

SAVES

	Saves	Player	Years
1.	33	Phillip Stidham	1989-91
2.	27	Matt Cronin	2017-19
3.	15	Barrett Astin	2011-13
	15	Bill Bakewell	1977-79
5.	14	Tim Deitz	1983-85
6.	13	Colby Suggs	2011-13
	13	Stephen Richards	2007-09
	13	Les Lancaster	1982-84
9.	12	Tim Peters	1986-87
10.	11	Zach Jackson	2014-16

COMPLETE GAMES

	CG	Player	Years
1.	28	Scott Tabor	1979-82
2.	22	Steve Krueger	1979-80
3.	18	Terry Verhage	1968-71
4.	16	Kevin Campbell	1984-86
5.	15	Matt Carnes	1995-97
6.	14	Rich Erwin	1976-79
	14	Mark McClain	1976-77
	14	Larry Paulsen	1970-73
9.	13	Charlie Corbell	1982-83
10.	10	Brian Cook	1990-93
	10	Warren Hemm	1975-76

GAMES STARTED

	GS	Player	Years
1.	55	Charley Boyce	2003-06
2.	52	Nick Schmidt	2005-07
3.	49	Randall Fant	2010-13
4.	46	Kevin Campbell	1984-86
	46	Scott Tabor	1979-82
6.	45	Ryne Stanek	2011-13
7.	44	Dennis Fletcher	1986-89
8.	43	Charlie Isaacson	1999-02
9.	42	Blaine Knight	2016-18
	42	Barry Lunney Jr.	1993-97
	42	Brent Birch	1990-93
	42	Brian Cook	1990-93

INNINGS PITCHED

	IP	Player	Years
1.	383.1	Charley Boyce	2003-06
2.	368.0	Scott Tabor	1979-82
3.	340.1	Nick Schmidt	2005-07
4.	306.0	Matt Carnes	1995-97
5.	301.2	Kevin Campbell	1984-86
6.	278.0	Charlie Isaacson	1999-02
7.	272.2	Brent Birch	1990-93
8.	265.0	Rich Erwin	1976-79
9.	261.2	Ray Harris	1985-88
10.	260.0	Brian Cook	1990-93

STRIKEOUTS

	K	Player	Years
1.	345	Nick Schmidt	2005-07
2.	301	Matt Carnes	1995-97
3.	283	David Walling	1998-99
4.	261	Scott Tabor	1979-82
5.	244	Blaine Knight	2016-18
6.	229	Charley Boyce	2003-06
7.	225	Gerald Hannahs	1971-74
8.	224	Isaiah Campbell	2016-19
9.	223	Mike Oquist	1987-89
10.	219	Charlie Isaacson	1999-02

WALKS

	BB	Player	Years
1.	165	Barry Lunney Jr.	1993-97
2.	164	Kevin Campbell	1984-86
3.	161	Dennis Fletcher	1986-89
4.	158	Scott Tabor	1979-82
5.	141	John Cebuhar	1987-88
6.	140	Nick Schmidt	2005-07
7.	129	Matt Carnes	1995-97
8.	122	Charlie Isaacson	1999-02
9.	119	Butch Hopkins	1967-69
10.	118	Scott Brocail	1991-94

ERA (MIN. 100 IP)

	ERA	Player	Years
1.	1.62	Phillip Stidham	1989-91
2.	1.66	Steve Krueger	1979-80
3.	2.05	Jalen Beeks	2013-14
4.	2.11	Barrett Astin	2011-13
5.	2.17	Tim Lollar	1977-78
6.	2.28	Zach Jackson	2014-15
7.	2.35	David Rhodes	1977-78
8.	2.55	Ryne Stanek	2011-13
9.	2.64	Chris Oliver	2012-14
10.	2.67	Scott Tabor	1979-82

* Current players in bold



Charley Boyce is the Razorbacks' all-time leader in innings pitched and starts.



Dominic Taccolini, Matt Cronin and Josh Alberius combined for the 13th no-hitter in school history on May 25, 2017 vs. Auburn in the quarterfinals of the SEC Tournament. Alberius (pictured above) closed the game out over the final two innings after Taccolini started the game (2.0) and Cronin threw the middle innings (3.0).

ARKANSAS NO-HITTERS			
Player	Opponent	Score	Date
*Rich Erwin	Missouri Southern	0-0	3/12/76
David Rhodes	Northeastern (Okla.) State	2-0	3/1/77
Scott Glanz	North Dakota State	10-1	3/17/82
Tim Deitz	Texas A&M	3-0	4/2/83
#Fred Faust	Southwest Baptist	21-0	3/21/84
+Steve Parker	Texas A&M	10-0	3/29/86
Dennis Fletcher, Tim Sherrill, Tim Peters	St. Louis	9-0	3/11/87
Brian Cook, Brian Dennison	Evangel	10-0	4/2/91
Todd Abbott	Vanderbilt	6-0	4/1/94
Richie Nye	Iowa State	14-0	3/1/96
+Scott Roehl	Kansas State	2-0	3/20/01
Nick Schmidt, Brian McLelland, Devin Collis	Oklahoma State	3-0	2/11/06
+Dominic Taccolini, Matt Cronin, Josh Alberius	Auburn (SEC Tournament)	12-0	5/25/17
		*.	- 10.2 IP; # - 5.0 IP; + - 7.0 IP

SEASON PITCHING RECORDS ||

Year



		APPEARANCES	
	APP	Player	Year
1.	36	Phillip Stidham	1991
	36	Phillip Stidham	1989
3.	34	Tim Deitz	1985
4.	33	Devin Collis	2006
	33	Phillip Stidham	1990
	33	Bobby Edwards	1987
7.	32	Barrett Astin	2012
	32	Boyd Goodner	2004
	32	Les Lancaster	1983
10.	31	Stephen Richards	2009
	31	Kevin Vent	1999

		VICTORIES	
	Wins	Player	Year
1.	14	Blaine Knight	2018
2.	13	Steve Krueger	1980
	13	Rich Erwin	1979
4.	12	Isaiah Campbell	2019
5.	11	Nick Schmidt	2007
	11	Charley Boyce	2005
	11	Bobby Edwards	1988
	11	John Cebuhar	1987
	11	Fred Farwell	1985
	11	Scott Tabor	1981

SAVES			
	Sv	Player	Year
1.	14	Matt Cronin	2018
2.	13	Colby Suggs	2013
3.	12	Matt Cronin	2019
	12	Phillip Stidham	1989
	12	Tim Deitz	1985
6.	11	Barrett Astin	2012
	11	Phillip Stidham	1990
8.	10	Phillip Stidham	1991
9.	9	Zach Jackson	2015
	9	Stephen Richards	2009
	9	Devin Collis	2006
	9	Jason Stephens	1996

	С	OMPLETE GAMES	
	CG	Player	Year
1.	11	Steve Krueger	1980
	11	Steve Krueger	1979
3.	10	Scott Tabor	1981
	10	Rich Erwin	1979
	10	Larry Paulsen	1972
6.	8	Mark McClain	1976
7.	7	Charlie Corbell	1982
	7	Warren Hemm	1976
9.	6	Eight others	

GAMES STARTED

	GS	Player	Year
1.	20	DJ Baxendale	2012
2.	19	Connor Noland	2019
	19	Blaine Knight	2018
	19	Charley Boyce	2004
	19	Clint Brannon	2004
6.	18	Isaiah Campbell	2019
	18	Keaton McKinney	2015
	18	Nick Schmidt	2007
	18	Duke Welker	2007
	18	John Cebuhar	1987
	18	Kevin Campbell	1985
	18	Fred Farwell	1985

INNINGS	PITCHED
Dlaver	

	IP	Player	Year
1.	124.0	Nick Schmidt	2007
	124.0	Rich Erwin	1979
3.	122.1	Charley Boyce	2005
4.	121.1	David Walling	1999
5.	120.2	Fred Farwell	1985
6.	118.1	Isaiah Campbell	2019
7.	117.0	Nick Schmidt	2007
	117.0	Matt Carnes	1996
9.	116.2	Nick Schmidt	2006
	116.2	Scott Cunningham	1994

STRIKEOUTS		
K	Player	
155	David Walling	
145	Nick Schmidt	

1.	155	David Walling	1999
2.	145	Nick Schmidt	2006
3.	128	Jess Todd	2007
	128	David Walling	1998
5.	125	Isaiah Campbell	2019
6.	120	Trevor Stephan	2017
7.	114	Drew Smyly	2010
8.	111	Nick Schmidt	2007
	111	Matt Carnes	1995
10.	106	John Cebuhar	1987

WALKS

l		MALINO	
	BB	Player	Year
1.	73	John Cebuhar	1987
2.	71	Kevin Campbell	1985
3.	68	John Cebuhar	1988
4.	65	Barry Lunney Jr.	1994
5.	58	Scott Cunningham	1994
	58	Dennis Fletcher	1988
7.	55	Darrel Akerfelds	1982
	55	Scott Tabor	1979
9.	53	Charlie Isaacson	1999
	53	Stuart Huchingson	1980

ERA (MIN. 45 IP)

		.KA (MIIN. 45 IP)	
	ERA	Player	Year
1.	0.95	Phillip Stidham	1990
2.	1.20	Phillip Stidham	1991
3.	1.39	Ryne Stanek	2013
4.	1.49	Tim Brewer	1973
5.	1.50	Boyd Goodner	2004
6.	1.58	DJ Baxendale	2011
7.	1.59	Steve Krueger	1980
8.	1.73	Steve Krueger	1979
9.	1.79	Barrett Astin	2013
10.	1.93	David Rhodes	1978
	1.93	Gerald Hannahs	1971





Matt Cronin set a UA single-season record with 14 saves during the 2018 season.

FRESHMAN RECORDS

Games Played 2018 69 Heston Kjerstad 67 Casey Martin 2018 67 Jake Dugger 2004 **Batting Average** 1984 .383 Jeff King .345 Casey Martin 2018 At Bats 262 Heston Kjerstad 2018 Danny Hamblin 2004 253 252 Casey Martin 2018 Hits 87 Casey Martin 2018 2018 87 Heston Kjerstad Dominic Ficociello 75 2011 75 Jeff King 1984 Doubles Danny Hamblin 2004

HITTING

Triple	S	
8	Kevin McReynolds	1979
Home	Runs	
14	Heston Kjerstad	2018
13	Casey Martin	2018
13	Zack Cox	2009
12	Dominic Fletcher	2017
Runs		
65	Heston Kjerstad	2018
53	Danny Hamblin	2004
53	Jeff Houck	1990
RBI		
58	Heston Kjerstad	2018
55	Jeff King	1984
Stole	n Bases	
23	Jeff Houck	1990
Total	Bases	
145	Heston Kjerstad	2018
140	Casey Martin	2018
122	Danny Hamblin	2004

Walks	Inlia Director	2004
50	Jake Dugger	2004
Strike	outs	
65	Zack Cox	2009
Sacrif	ice Hits	
9	Matt Erickson	1995
Sacrif	ice Flies	
7	Heston Kjerstad	2018
7	Kyle Harris	1992
7	Kevin McReynolds	1979
Hit by	Pitch	
18	Heston Kjerstad	2018
12	Ryan Lundquist	1996
	PITCHING	
Wins		
10	Scott Tabor	1979
ERA (ı	min: 45 IP)	
1.93	Gerald Hannahs	197

Innings	Innings Pitched							
99.2	Nick Schmidt	2005						
99.2	Charlie Isaacson	1999						
Appear	rances							
36	Phillip Stidham	1989						
Saves								
12	Phillip Stidham	1989						
Comple	ete Games							
5	Kevin Campbell	1984						
Starts								
19	Connor Noland	2019						
Strikeouts								
111	Matt Carnes	1995						
Walks								
55	Scott Tabor	1979						

A || YEAR-BY-YEAR RESULTS

/ear	Ove W	rall L	Т	Pct.	C W	onferei L	nce Pct.	Coach
897	2	4	0	.333	**		ru.	None Appointed
901	5	1	0	.833				None Appointed
902	2	7	0	.222				None Appointed
903	6	2	0	.750				None Appointed
905	5	4	0	.556				None Appointed
908	18	5	0	.783				Hugo Bezdek
909	12	5	0	.705				Hugo Bezdek
910	12	8	0	.600				Hugo Bezdek
911	9	5	0	.791				Hugo Bezdek
912	7	8	0	.467				Hugo Bezdek
913	13	6	0	.684				Hugo Bezdek
914	14	5	0	.737				E.T. Pickering
915	19	7	0	.731				E.T. Pickering
916	10	5	0	.667				T.T. McConnell
919	5	3	0	.625				Claude Watts
920	3	3	0	.500				Claude Watts
922	0	6	0	.000	0	6	.000	Norman Coyle
923	5	11	0	.313	2	5	.286	Francis Schmidt
924	3	11	0	.214	0	8	.000	Francis Schmidt
925	5	11	0	.313	1	11	.083	Francis Schmidt
926	4	13	0	.235	1	10	.003	Francis Schmidt
920 927	8	5	0	.615	1	10	.071	Francis Schmidt
921 928	7	6	0	.538				Francis Schmidt
929	6	7	0	.461				Francis Schmidt
مرم Baseball	-							Halicis Scillillut
947	4	8	0	.333				Deke Brackett
948	12	9	0	.571				Deke Brackett
949	7	5	0	.538				Deke Brackett
950	6	6	0	.500				Bill Ferrell
950 951	10	7	0	.588				Bill Ferrell
952	6	9	0	.400				Bill Ferrell
	7	11	0					Bill Ferrell
953 054				.388				
954	5	16	0					Bill Ferrell
955	11	11	0	.500				Bill Ferrell
956	14	6	0	.700				Bill Ferrell
957	6	7	0	.462				Bill Ferrell
958	8	10	0	.444				Bill Ferrell
959	6	8	0	.429				Bill Ferrell
960	14	9	0	.609				Bill Ferrell
961	9	8	0	.529				Bill Ferrell
962	13	7	0	.650				Bill Ferrell
963	13	10	0	.565				Bill Ferrell
964	8	10	0	.444				Bill Ferrell
965	3	14	0	.176				Bill Ferrell
966	4	16	0	.200				Wayne Robbins
967	15	14	0	.517				Wayne Robbins
968	13	11	0	.541				Wayne Robbins
969	18	10	0	.643				Wayne Robbins
970	19	13	0	.594				Norm DeBriyn
971	23	18	1	.560				Norm DeBriyn
972	16	16	0	.500				Norm DeBriyn
973	23	7	1	.758				Norm DeBriyn
974	22	21	0	.512	9	15	.375	Norm DeBriyn
975	20	22	0	.476	8	14	.364	Norm DeBriyn
976	31	15	1	.670	12	12	.500	Norm DeBriyn
977	33	18	0	.647	14	10	.583	Norm DeBriyn
978	31	13	0	.705	18	6	.750	Norm DeBriyn
979	49	15	0	.766	19	5	.792	Norm DeBriyn
980	44	22	0	.667	15	8	.652	Norm DeBriyn
981	31	21	0	.596	12	9	.571	Norm DeBriyn
982	40	15	2	.719	13	8	.619	Norm DeBriyn
983	44	21	0	.677	13	8	.619	Norm DeBriyn
984	40	16	0	.714	12	9	.571	Norm DeBriyn
985	51	15	0	.773	13	7	.650	Norm DeBriyn
986	43	17	0	.717	15	6	.714	Norm DeBriyn
	51	16	1	.757	17	4	.810	Norm DeBriyn
987	39	23	0	.629	12	9	.571	Norm DeBriyn
987 988		16	0	.761	17	4	.810	Norm DeBriyn
	51	10						
988	51 47	15	0	.758	16	5	.762	Norm DeBriyn
988 989 990		15	0			5 11		
988 989	47			.758 .645 .544	16 10 10	5 11 13	.762 .476 .436	Norm DeBriyn Norm DeBriyn Norm DeBriyn

	0ve	rall			C	onfere	nce	
Year	W	L	T	Pct.	W	L	Pct.	Coach
1994	30	27	0	.526	13	13	.500	Norm DeBriyn
1995	38	23	0	.623	13	15	.448	Norm DeBriyn
1996	39	20	0	.661	15	15	.500	Norm DeBriyn
1997	36	20	0	.643	15	14	.517	Norm DeBriyn
1998	38	21	0	.644	13	14	.481	Norm DeBriyn
1999	42	23	0	.646	22	8	.733	Norm DeBriyn
2000	24	30	0	.444	8	20	.286	Norm DeBriyn
2001	27	29	0	.482	11	19	.367	Norm DeBriyn
2002	35	28	0	.556	13	14	.481	Norm DeBriyn
2003	35	22	0	.614	14	16	.467	Dave Van Horn
2004	45	24	0	.652	19	11	.633	Dave Van Horn
2005	39	22	0	.639	13	17	.433	Dave Van Horn
2006	39	21	0	.650	18	12	.600	Dave Van Horn
2007	43	21	0	.672	18	12	.600	Dave Van Horn
2008	34	24	0	.586	14	15	.483	Dave Van Horn
2009	41	24	0	.631	14	15	.483	Dave Van Horn
2010	43	21	0	.672	18	12	.600	Dave Van Horn
2011	40	22	0	.645	15	15	.500	Dave Van Horn
2012	46	22	0	.676	16	14	.533	Dave Van Horn
2013	39	22	0	.639	18	11	.621	Dave Van Horn
2014	40	25	0	.615	16	14	.533	Dave Van Horn
2015	40	25	0	.615	17	12	.586	Dave Van Horn
2016	26	29	0	.473	7	23	.233	Dave Van Horn
2017	45	19	0	.703	18	11	.621	Dave Van Horn
2018	48	21	0	.696	18	12	.600	Dave Van Horn
2019	46	20	0	.697	20	10	.667	Dave Van Horn
2020	11	5	0	.688	0	0		Dave Van Horn

Team Records - Season All-Time Record/Seasons: All-Time Conference Record/Seasons:

2,253-1,409-6 (.614)/98 Southeastern Conference - 417-393 (.515)/28 Southwest Conference - 249-190 (.567)/23 Total Conference Record - 666-583 (.533)/51

Razorback All-Time Head Coaching Records

Coach	W	L	T	Pct.	Tenure (Yrs.)
None	20	18	0	.527	1897-1905 (9)
Hugo Bezdek	81	37	0	.704	1908-13 (6)
E.T. Pickering	23	12	0	.657	1914-15 (2)
T.T. McConnell	10	5	0	.667	1916 (1)
Claude Watts	8	6	0	.571	1919-20 (2)
Norman Coyle	0	6	0	.000	1922 (0)
Francis Schmidt	38	64	0	.373	1923-29 (7)
Deke Brackett	23	22	0	.511	1947-49 (3)
Bill Ferrell	139	149	0	.483	1950-65 (16)
Wayne Robbins	50	51	0	.495	1966-69 (4)
Norm DeBriyn	1,161	650	6	.640	1970-2002 (33)
Dave Van Horn	700	381	0	.648	2003-Present (18)
Totals	2,253	1,409	6	.614	



SEC legend Norm DeBriyn and current head coach Dave Van Horn have combined for 1,861 of Arkansas' total wins in program history.

RECORD BY DATE ||

		Febr	uary		
Day	W-L	Win %	Home	Away	Neu.
2	1-0	1.000	0-0	1-0	0-0
3	0-1	.000	0-0	0-1	0-0
4	2-0	1.000	1-0	1-0	0-0
5	1-0	1.000	1-0	0-0	0-0
6	1-0	1.000	1-0	0-0	0-0
7	1-0	1.000	1-0	0-0	0-0
8	0-0	.000	0-0	0-0	0-0
9	2-3	.400	1-0	1-3	0-0
10	4-3	.571	1-0	2-3	1-0
11	10-1	.909	5-0	4-1	1-0
12	5-2	.714	4-0	0-2	1-0
13	7-3	.700	5-1	2-1	0-1
14	12-1-1	.857	9-0	2-0-1	1-1
15	12-3	.800	9-1	2-1	1-1
16	14-4	.778	12-1	2-2	0-1
17	18-2	.900	13-1	3-1	1-0
18	16-3	.842	12-2	2-1	2-0
19	17-5	.773	16-2	1-3	0-0
20	14-4	.778	12-2	2-0	0-2
21	19-2	.905	14-2	3-0	2-0
22	21-5	.808	20-2	1-2	0-1
23	19-5	.792	18-2	1-2	0-1
24	16-5	.762	14-4	2-1	0-0
25	22-6	.786	21-2	0-4	1-0
26	12-8	.600	10-4	1-3	1-1
27	19-7	.731	16-3	2-2	1-2
28	18-6	.750	10-0	2-2	6-4
29	7-2	.778	3-0	1-1	3-1
Totals	289-81-1	.779	229-29	38-36-1	22-16


		Ap	ril		
Day	W-L	Win %	Home	Away	Neu.
1	21-15	.583	11-3	10-10	0-2
2	15-15	.500	5-7	10-7	0-1
3	23-10	.697	12-2	11-7	0-1
4	19-17	.528	10-10	9-7	0-0
5	25-13	.658	18-3	7-10	0-0
6	20-16	.556	15-10	5-6	0-0
7	24-7	.774	18-3	6-4	0-0
8	23-13	.639	20-9	3-4	0-0
9	24-10	.706	19-4	5-6	0-0
10	14-15	.483	9-8	5-7	0-0
11	21-12	.636	11-4	9-9	0-0
12	13-18	.419	9-4	4-14	0-0
13	24-12	.667	17-6	7-6	0-0
14	23-14	.622	17-8	5-6	1-0
15	26-11	.703	18-3	8-8	0-0
16	17-14	.548	9-5	8-9	0-0
17	22-10	.688	14-2	8-8	0-0
18	21-12	.636	13-1	8-11	0-0
19	24-14	.632	8-6	16-7	0-1
20	20-15	.571	16-4	2-11	2-0
21	20-19	.513	14-5	5-14	1-0
22	14-15	.483	3-4	11-11	0-0
23	21-16	.568	13-5	8-10	0-1
24	20-12	.625	9-7	11-3	0-2
25	15-15	.500	7-2	6-13	2-0
26	15-16	.484	9-5	6-10	0-1
27	23-15	.605	7-4	15-11	1-0
28	17-11	.607	10-4	7-6	0-1
29	22-6	.786	15-1	6-3	1-2
30	22-9	.710	16-4	6-4	0-1
Totals	607-398	.604	371-143	228-242	8-13

June							
Day	W-L	Win %	Home	Away	Neu.		
1	8-1	.889	3-0	0-1	5-0		
2	6-4	.600	3-2	1-1	2-1		
3	6-5	.545	3-2	0-0	3-3		
4	6-2	.750	3-2	1-0	2-0		
5	6-4	.600	3-2	1-2	2-0		
6	4-5	.444	2-2	1-1	1-2		
7	3-0	1.000	2-0	1-0	0-0		
8	1-3	.250	1-0	0-1	0-2		
9	1-3	.250	1-1	0-2	0-0		
10	2-1	.667	1-1	1-0	0-0		
11	3-0	1.000	2-0	1-0	0-0		
12	1-1	.500	1-0	0-1	0-0		
13	1-2	.333	0-0	0-1	1-1		
14	0-0	.000	0-0	0-0	0-0		
15	0-3	.000	0-0	0-0	0-3		
16	1-0	1.000	0-0	0-0	1-0		
17	2-1	.667	0-0	0-0	2-1		
18	1-1	.500	0-0	0-0	1-1		
19	0-2	.000	0-0	0-0	0-2		
20	1-0	1.000	0-0	0-0	1-0		
21	0-1	.000	0-0	0-0	0-1		
22	1-1	.500	0-0	0-0	1-1		
23	0-0	.000	0-0	0-0	0-0		
24	0-0	.000	0-0	0-0	0-0		
25	0-0	.000	0-0	0-0	0-0		
26	1-0	1.000	0-0	0-0	1-0		
27	0-1	.000	0-0	0-0	0-1		
28	0-1	.000	0-0	0-0	0-1		
Totals	56-41	.577	26-11	7-10	23-21		

*Bold	indicates	2020	game	da
-------	-----------	------	------	----

	March							
Day	W-L	Win %	Home	Away	Neu.			
1	20-13	.606	12-5	3-5	5-3			
2	26-9	.743	18-3	3-3	5-3			
3	11-11	.500	7-4	1-3	3-4			
4	22-6	.786	16-2	3-3	3-1			
5	22-6	.786	18-2	4-4	0-0			
6	21-10	.677	15-6	4-3	2-1			
7	17-9	.654	16-2	0-5	1-2			
8	23-5-1	.793	21-2-1	1-3	1-0			
9	20-17	.541	18-10	2-7	0-0			
10	33-6	.846	28-4	5-2	0-0			
11	21-6	.778	19-3	2-3	0-0			
12	16-12-1	.552	14-6-1	1-6	1-0			
13	29-5	.853	26-2	3-1	0-2			
14	26-9	.743	22-2	1-7	3-0			
15	23-14	.622	21-6	0-7	2-1			
16	30-4	.882	22-1	7-2	1-1			
17	31-12	.721	20-5	7-7	4-0			
18	20-12	.625	11-6	8-5	1-1			
19	22-14-1	.595	13-2-1	8-10	1-2			
20	21-13	.618	10-3	10-9	1-1			
21	28-13	.683	18-5	10-8	0-0			
22	26-13	.667	15-6	10-7	1-0			
23	24-14	.632	14-3	10-11	0-0			
24	16-12	.571	7-6	9-5	0-1			
25	31-13	.705	25-6	4-8	1-0			
26	22-13-1	.611	17-9-1	4-3	1-1			
27	27-13	.675	19-5	6-3	1-6			
28	21-14	.600	14-5	6-4	1-5			
29	13-19	.406	9-6	4-11	0-2			
30	15-16	.484	11-5	4-11	0-0			
31	26-10	.722	14-6	10-4	2-0			
Totals	702-344-4	.669	511-138-4	148-168	42-39			

		Ma	av		
Dav	W-L	Win %	Home	Away	Neu.
1	10-13	.435	6-11	3-2	1-0
2	12-15	.444	9-9	3-6	0-0
3	13-7	.650	8-3	5-4	0-0
4	13-13	.500	10-7	3-6	0-0
5	12-8	.600	6-5	6-3	0-0
6	13-6	.684	11-3	2-3	0-0
7	11-7	.611	6-1	5-6	0-0
8	8-15	.348	5-3	3-10	0-2
9	12-8	.600	7-1	3-7	2-0
10	10-9	.526	7-3	3-5	0-1
11	11-9	.550	7-4	3-5	1-0
12	18-5	.783	7-1	10-2	1-2
13	8-13	.381	3-4	2-7	3-2
14	9-14	.391	3-5	3-7	3-2
15	14-13	.519	4-5	7-4	3-4
16	7-11	.389	0-3	5-7	2-1
17	12-5	.706	5-2	4-2	3-1
18	6-10	.375	3-2	2-7	1-1
19	9-8	.529	4-2	1-4	4-2
20	6-9	.400	1-3	1-2	4-4
21	7-8	.467	4-2	1-1	2-5
22	11-8	.579	0-2	3-1	8-5
23	8-9	.471	1-0	0-0	7-9
24	3-7	.300	0-0	0-0	3-7
25	4-7	.364	0-0	1-0	3-7
26	7-6	.538	0-0	0-1	7-5
27	4-6	.400	0-0	0-0	4-6
28	3-5	.429	1-0	0-1	2-4
29	4-3	.571	1-2	0-0	3-1
30	3-3	.500	1-0	1-0	1-3
31	7-4	.636	1-0	0-2	6-2
Totals	275-264	.510	121-83	80-106	74-76



Chad Spanberger hit nine home runs and drove in 18 runs during May of 2017, propelling Arkansas to host an NCAA Regional.



Tim Carver got off to a red hot start in 2012, hitting .462 in February with 12 hits, eight runs scored and nine RBIs.



Haas Pratt caught fire in April of 2004, hitting .351 with 27 hits, nine doubles and 21 RBIs to spark a CWS run.



Joe Serrano had a June to remember in 2012, hitting .444 with 12 hits to lead Arkansas to the CWS.



A || YEAR-BY-YEAR HITTING

1968 1969 1970 1971 1972	24 28	739	11/				3B	HR	RBI	ТВ	Slg.%	BB	HBP	SO_	SB		SH	E
970 971 972	28		146	215	.291	41	9	8	124	290	.403	125	10	118	37	-	17	
971 972		841	171	252	.300	44	7	23	145	379	.451	127	-	141	38	-	-	
972	32	890	193	247	.278	31	13	14	142	346	.389	138	7	154	49	-	30	
	41	1166	221	320	.274	53	22	17	180	468	.401	142	12	183	66	-	30	
	34	963	140	242	.251	32	16	11	116	339	.352	100	7	173	33	-	25	_
1973	28	777	167	240	.309	31	7	18	140	339	.436	124	8	117	50	-	11	-
1974	43	1256	209	335	.266	49	7	27	175	456	.363	157	12	216	42	-	28	55
1975	42	1193	186	297	.249	49	16	4	143	400	.335	169	17	183	51	-	24	75
1976	47	1382	226	379	.274	55	16	21	195	529	.383	194	9	194	72	- 10	42	-
1977	51	1459	225	356	.244	51	14	20	194	495	.339	191	20	246	79	13	14	-
1978	44	1288	235	347	.269	52	21	22	194	507	.394	224	13 22	173	89 75	14	11	60
1979	64	1978	393	600	.303	115	40	47	351	936	.473	246		245		28	23	91
1980 1981	66 52	2023 1707	408 398	624 533	.308	107 96	35 25	57 38	357 351	972 793	.480	221 236	14	268 251	78 69	22 26	11 22	108 73
											.465 .422		9	218			45	74
1982 1983	57 65	1681 2079	349 437	525 618	.312 .297	69 112	26 38	21 31	286 367	709 899	.422	223 290	13 28	345	142 155	30 26	20	115
1984	56	1775	437	593	.334	100	34	45	373	896	.504	247	32	230	103	30	25	88
1985	66	2192	543	704	.321	139	34	74	470	1133	.517	361	25	356	95	24	25	90
1986	60	1988	457	613	.308	123	33	54	416	964	.485	279	25	303	77	40	26	84
1987	68	2273	575	740	.326	172	38	70	498	1198	.527	355	23	348	123	31	44	96
1988	62	2019	482	610	.302	125	29	64	417	985	.488	301	31	309	100	32	28	67
1989	67	2233	466	686	.307	142	35	38	405	1012	.453	290	32	327	115	37	30	64
1990	62	1995	437	548	.325	115	34	46	394	969	.486	309	39	276	117	19	28	75
1991	62	1979	392	547	.276	103	31	37	329	823	.416	237	45	289	73	37	34	79
1992	57	1878	399	542	.289	101	30	29	347	790	.421	280	40	331	112	29	38	64
1993	59	1917	379	548	.286	106	34	26	326	797	.416	261	32	335	115	20	35	84
1994	57	2094	420	629	.300	119	38	36	357	932	.445	234	35	400	119	25	30	110
1995	61	2110	407	642	.304	106	34	34	342	918	.435	196	49	352	133	42	45	99
1996	59	2123	477	655	.313	127	31	38	420	968	.456	252	61	323	94	21	21	109
1997	56	2118	589	723	.341	168	29	80	525	1189	.561	236	50	355	90	27	14	91
1998	59	2110	498	666	.316	142	13	71	459	1047	.496	251	68	374	64	31	25	87
1999	65	2339	529	705	.301	153	7	84	473	1124	.481	325	90	441	136	27	33	88
2000	54	1904	381	550	.289	119	12	35	332	798	.419	229	72	358	66	26	32	101
2001	56	1954	353	570	.292	105	15	45	318	840	.430	207	61	357	73	19	32	101
2002	63	2187	399	608	.278	104	15	51	354	895	.409	241	89	462	63	21	37	80
2003	57	1994	377	574	.288	125	14	53	347	886	.444	206	94	370	43	16	38	89
2004	69	2402	446	697	.290	126	11	53	389	1004	.418	304	68	451	112	34	48	111
2005	61	2119	400	643	.303	133	10	53	368	955	.451	214	74	386	108	32	33	87
2006	60	2057	380	584	.284	118	11	64	336	916	.445	272	58	454	82	19	39	90
2007	64	2203	481	634	.288	135	7	75	433	1008	.458	288	107	482	68	34	38	85
2008	58	2004	418	582	.290	106	11	77	373	941	.470	270	59	439	61	21	40	75
2009	65	2207	412	603	.273	112	13	80	373	981	.444	279	59	518	67	15	43	82
2010	64	2276	481	697	.306	130	11	92	449	1125	.494	261	93	423	73	25	23	87
2011	62	2015	324	544	.270	100	16	38	293	790	.392	198	59	441	122	29	56	76
2012	68	2247	351	608	.271	119	9	39	319	862	.384	245	62	445	68	31	48	80
2013	61	2015	298	524	.260	75	12	27	270	704	.349	242	36	378	49	27	52 54	87
2014	65	2101	323	552	.263	92	9	28	294	746	.355	219	85	397	56	36	54	73
2015	65	2164	387	623	.288	107	18	53	343	925	.427	273	57	418	55	31	29	63
2016	55 64	1870	324	515 627	.275	90	13	49	288	778	.416	222	39	413	40	24	26 25	63 55
2017	64	2194	422	627	.286	97	13	83	385	999	.455	258	63	463	27	24	25	55
2018 2019	69	2347 2279	482 491	695 679	.296 .298	115 142	5 15	98 88	452 458	1114	.475 .489	324 321	69 56	511 581	39 81	42 30	21 27	68 67
2020	66 16	565	118	175	.310	33	15 2	21	456 111	1115 275	.487	78	15	146	17	30 7	4	67 15


Numbers in **Bold** indicate school records



Rodney Nye set the then-school record for at-bats in a single season with 269 in 1999 when he hit .320 with 11 home runs.



Eric Hinske cracked 30 home runs and 91 extra-base hits at Arkansas and continued his success in his 16-year MLB playing career.



Andy Wilkins hit 15 home runs in 2010 and played a large part in the Razorbacks setting a then-single-season record with 92 home runs.

YEAR-BY-YEAR PITCHING ||

λ	
7	•
_	١.
	L

												1		
Year	G	W-L	Pct.	IP	Н	R	ER	ERA	BB	S0	CG	SH0	SV	
1967	29	15-14	.517	213.1	215	143	109	4.60	137	214	13	2	-	
1968	24	13-11	.541	-	-	-	-	-	-	-	-	1	-	
1969	28	18-10	.643	210.0	166	95	70	3.00	114	200	13	3	-	
1970	32	19-13	.594	228.0	239	132	94	3.71	106	210	15	5	-	
1971	41	23-17	.561	298.0	261	157	98	2.96	108	262	-	4	-	
1972	34	16-18	.471	248.0	221	137	100	3.63	110	227	13	5	-	
1973	31	23- 7	.758	204.0	197	105	72	3.18	107	175	18	5	-	
1974	43	22-21	.512	330.2	341	287	162	4.41	174	281	29	3	-	
1975	42	20-22	.476	310.1	317	188	139	4.03	206	231	11	3	-	
1976	47	31-15	.674	361.1	314	147	110	2.74	131	254	27	9	-	
1977	51	33-18	.647	390.1	303	153	123	2.84	170	308	14	13	-	
1978	44	31-13	.705	343.1	282	178	132	3.46	190	320	11	9	6	
1979	64	49-15	.766	503.0	401	215	169	3.02	275	341	32	9	7	
1980	66	44-22	.667	500.2	450	286	209	3.76	287	340	34	9	5	
1981	52	31-21	.596	414.1	389	255	205	4.45	235	265	21	5	4	
1982	57	40-15	.603	447.1	335	201	149	3.00	254	349	30	6	4	
1983	65	44-21	.698	526.2	527	322	240	4.10	238	286	10	4	11	
1984	56	40-16	.714	444.2	430	253	199	4.03	224	312	16	5	12	
1985	66	51 -15	.773	546.1	567	332	277	4.56	290	361	14	5	14	
1986	60	43-17	.717	501.0	447	250	205	3.68	242	358	14	8	10	
1987	68	51 -16	.757	567.1	590	344	281	4.46	315	496	7	5	16	
1988	62	39-23	.629	508.2	489	348	307	5.43	314	401	14	5	9	
1989	67	51 -16	.761	576.0	504	255	216	3.38	249	495	12	6	17	
1990	62	47-15	.758	520.0	513	255	210	3.63	208	390	10	2	15	
1991	62	40-22	.645	518.2	472	268	207	3.59	240	387	3	3	13	
1992	57	31-26	.544	481.2	539	353	316	5.90	226	317	15	5	3	
1993	59	33-26	.559	500.1	501	288	239	4.30	222	432	6	2	9	
1994	57	30-27	.526	517.1	562	355	290	5.05	295	377	7	3	9	
1995	61	38-23	.623	536.1	547	337	283	4.75	264	506	10	2	15	
1996	59	39-20	.661	522.0	504	305	243	4.19	206	434	10	3	12	
1997	56	36-20	.643	491.0	581	405	338	6.20	248	414	3	1	9	
1998	59	38-21	.644	520.1	551	366	305	5.28	208	480	4	2	14	
1999	65	42-23	.646	578.0	579	397	329	5.12	297	554	6	0	11	
2000	54	24-30	.444	476.1	568	416	332	6.27	263	365	1	1	12	
2001	56	27-29	.482	490.2	490	325	253	4.64	209	403	2	3	10	
2002	63	35-28	.556	565.0	624	336	277	4.41	181	378	2	2	14	
2003	57	35-22	.614	513.2	557	293	233	4.08	111	383	3	0	10	
2004	69	45-24	.652	621.1	686	339	267	3.87	186	448	3	1	16	
2005	61	39-22	.639	540.1	552	300	243	4.05	196	371	3	2	13	
2006	60	39-21	.650	536.0	519	273	217	3.64	169	453	1	1	19	
2007	64	43-21	.672	569.0	532	294	249	3.94	219	565	7	5	12	
2008	58	34-24	.586	518.0	550	344	283	4.92	220	445	2	1	9	
2009	65	41-24	.631	580.0	595	363	301	4.67	245	511	1	4	16	
2010	64	43-21	.672	574.2	558	297	251	3.93	189	551	2	2	13	
2011	62	40-22	.645	542.2	474	222	193	3.20	204	447	2	6	20	
2012	68	46-22	.676	613.0	513	231	193	2.83	224	534	0	10	17	
2013	61	39-22	.639	547.1	413	166	115	1.89	195	477	1	8	19	
2014	65	40-25	.615	575.1	440	206	168	2.63	210	435	6	10	14	
2015	65	40-25	.615	570.2	543	304	259	4.08	282	484	2	5	15	
2016	55	26-29	.473	484.0	503	317	269	5.00	238	452	2	4	9	
2017	64	45-19	.703	564.0	486	254	226	3.61	207	619	2	7	14	
2018	69	48-21	.696	603.1	530	290	238	3.55	228	619	0	6	26	
2019	66	46-20	.697	581.2	485	288	252	3.90	238	615	0	5	15	
			100	4 40 0	100			0.40		4.40	•		•	

Numbers in **Bold** indicate school records

2020 16



11-5

.688

142.0

Cliff Lee posted a 4-3 record in 2000 with the Razorbacks and went on to win the American League Cy Young Award in 2008.



3.68

Blaine Knight went 14-0 in 2018, setting the program's single-season wins record. He was the only pitcher in the nation with a 14-0 record and became the second Arkansas pitcher to go undefeated throughout a season.



Matt Carnes recorded 301 strikeouts and 24 wins during his three-year career out of Miami (Okla.) High School.



HITTING (Min. 2.5 AB per game)

	10 (11111111111111111111111111111111111	5 Ab per game,
Batting _{Year}	Average AVG	Player
1952	.308	Lyle Wilkerson
1953	.394	Lamar McHan
1954	.333	Preston Carpenter
1955	.359	Joe Thompson
1956	.386	Joe Kretschmar
1957	.400	L. Drummonds
1958	.369	L. Drummonds
1959	.320	Pat Foster
1960	.341	Jerry Carlton
10.41	.341	Pat Foster
1961	.375	Jerry Carlton
1962	.382	Jerry Carlton
1963	.371	Jim Jay
1964	.383	Mike Haynie
1965	.322	Bill Gray
1966	.292	Ronnie Tiffee
1967	.341	Fredy Washington
1968	.352	Mike Pryor
1969	.417	Bill Dorothy
1970	.342	Mike Pryor
1971	.326	David Marshall
1972	.327	Stan Ley
1973	.395	Keith Cochran
1974	.372	John Jenkins
1975	.358	Wally Erwin
1976	.350	Bill Montgomery
1977	.301	Arvis Harper
1978	.356	Tim Lollar
1979	.357	Ed Wallace
1980	.386	Kevin McReynolds
1981	.378	Billy Dees
1982	.367	Dave Van Horn
1983	.362	Tom Pagnozzi
1984	.383	Jeff King
1985	.366	Jeff King
1986	.397	Ralph Kraus
1987	.393	Jim Kremers
1988	.337	Randy Bobb
1989	.383	
		Scott Pose
1990	.387	Greg D'Alexander
1991	.354	Mark Johnson
1992	.335	Scott Epps
1993	.335	Allen Williams
1994	.353	Kyle Harris
1995	.371	Ty Bilderback
1996	.391	Matt Erickson
1997	.425	Jeremy Jackson
1998	.365	Eric Hinske
1999	.338	
		Joe Jester
2000	.356	Scott Crossett
2001	.357	Jeff Hoefler
2002	.316	Scott Bridges
2003	.332	Clay Goodwin
2004	.319	Clay Goodwin
2005	.341	Danny Hamblin
2006	.326	Craig Gentry
2007	.347	Logan Forsythe
2008	.366	Chase Leavitt
2009	.319	Andy Wilkins
2010	.429	Zack Cox
2011	.335	Dominic Ficociello
2012	.323	Matt Reynolds
2013	.325	Brian Anderson
2014	.328	Brian Anderson
2015	.376	Andrew Benintendi
2016	.332	Carson Shaddy
2017	.338	Jax Biggers
2018	.345	Casey Martin
2019	.345	Matt Goodheart
2020	.448	Heston Kjerstad

2017	.343	Matt Goodlegit
2020	.448	Heston Kjerstad
At Bats		
Year	AB	Player
1967	102	Randy Marshall
1968	76	Bill Brill
1969	104	Mike Pryor
1970	98	Fred Wanger
1971	141	Stan Ley
	141	David Marshall
1972	110	Stan Ley
1973	95	Thurman Smith
1974	137	Doug Pogue
1975	134	Ralph Bradbury
1976	171	Ralph Bradbury
1977	187	Ralph Bradbury
1978	154	Johnny Ray
1979	235	Johnny Ray
1980	220	Kevin McReynolds
1981	196	Billy Dees
1982	202	Keith Longoria
1983	250	Brett Harrison
1984	196	Jeff King
1985	254	Jeff King
1986	235	Dave Patterson
1987	241	Andy Skeels
1988	215	Jim Kremers
1989	242	Greg D'Alexander
1990	247	Kirk Piskor
1991	226	Mark Johnson
1992	229	Allen Williams
1993	212	Allen Williams

		5
1994	243	Kenderick Moore
1995	252	Kenderick Moore
1996	255	Jason McConnell
1997	251 233	Jason McConnell
1998 1999	269	Eric Hinske Rodney Nye
2000	203	Brian Kirby
2001	202	Brian Kirby
2002	224 232	Michael Conner Haas Pratt
2004	258	Haas Pratt
2005	224	Clay Goodwin
2006 2007	235 232	Danny Hamblin Danny Hamblin
2007	224	Tim Smalling
2009	241	Scott Lyons
2010	259	Collin Kuhn
2011 2012	237 264	Bo Bigham Tim Carver
2013	236	Tyler Spoon
2014	241	Brian Anderson
2015 2016	245 211	Tyler Spoon Carson Shaddy
2017	248	Luke Bonfield
2018	267	Dominic Fletcher
2019	283	Casey Martin
2020	67	Heston Kjerstad
Runs		
Year 1967	Runs 31	Fredy Washington
1968	20	Fredy Washington
1969	26	Mike Pryor
1970	27	H.A. Scott
1971 1972	38 22	David Marshall Stan Lev
1973	23	Thurman Smith
1974	27	Dennis Lundquist
1975 1976	30 31	Wally Erwin Bill Montgomery
1977	27	Arvis Harper
	27	Tim Lollar
1978	27 27	Shaun Lacey
1979	55	Johnny Ray Johnny Ray
1980	57	Kevin McReynolds
1981	45	Todd Zacher
1982 1983	65 71	Gary Jones Scott Loseke
1984	52	Brett Harrison
1985	64	Jeff King
1986	72	Dave Patterson
1987 1988	70 54	Andy Skeels Troy Eklund
1989	62	Troy Eklund
1990	56	Kirk Piskor
1991 1992	69 50	Mark Johnson Allen Williams
1993	59	Allen Williams
1994	58	Allen Williams
1995 1996	61 78	Ty Bilderback
1997	10	Jason McConnell Eric Hinske
	87	
1998	87 65	Jack Welsh
1998 1999	65 76	Jack Welsh Joe Jester
1998 1999 2000	65 76 66	Jack Welsh Joe Jester Jack Welsh
1998 1999	65 76	Jack Welsh Joe Jester
1998 1999 2000 2001 2002 2003	65 76 66 39 52 50	Jack Welsh Joe Jester Jack Welsh Michael Conner Michael Conner Ryan Fox
1998 1999 2000 2001 2002 2003 2004	65 76 66 39 52 50 53	Jack Welsh Joe Jester Jack Welsh Michael Conner Michael Conner Ryan Fox Danny Hamblin
1998 1999 2000 2001 2002 2003	65 76 66 39 52 50	Jack Welsh Joe Jester Jack Welsh Michael Conner Michael Conner Ryan Fox Danny Hamblin Danny Hamblin
1998 1999 2000 2001 2002 2003 2004 2005 2006 2007	65 76 66 39 52 50 53 44 46 59	Jack Welsh Joe Jester Jack Welsh Michael Conner Michael Conner Ryan Fox Danny Hamblin Danny Hamblin Danny Hamblin
1998 1999 2000 2001 2002 2003 2004 2005 2006 2007 2008	65 76 66 39 52 50 53 44 46 59 60	Jack Welsh Joe Jester Jack Welsh Michael Conner Michael Conner Ryan Fox Danny Hamblin Danny Hamblin Danny Hamblin Chase Leavitt
1998 1999 2000 2001 2002 2003 2004 2005 2006 2007 2008 2009	65 76 66 39 52 50 53 44 46 59 60	Jack Welsh Joe Jester Jack Welsh Michael Conner Michael Conner Ryan Fox Danny Hamblin Danny Hamblin Danny Hamblin Canny Hamblin Canse Leavitt Ben Tschepikow
1998 1999 2000 2001 2002 2003 2004 2005 2006 2007 2008 2009 2010 2011	65 76 66 39 52 50 53 44 46 59 60	Jack Welsh Joe Jester Jack Welsh Michael Conner Michael Conner Ryan Fox Danny Hamblin Danny Hamblin Danny Hamblin Chase Leavitt Ben Tschepikow Zack Cox Collin Kuhn
1998 1999 2000 2001 2002 2003 2004 2005 2006 2007 2008 2009 2010 2011 2012	65 76 66 39 52 50 53 44 46 59 60 54 67 44	Jack Welsh Joe Jester Jack Welsh Michael Conner Michael Conner Ryan Fox Danny Hamblin Danny Hamblin Danny Hamblin Chase Leavitt Ben Tschepikow Zack Cox Collin Kuhn Matt Reynolds
1998 1999 2000 2001 2002 2003 2004 2005 2006 2007 2008 2009 2010 2011 2012 2013	65 76 66 39 52 50 53 44 46 59 60 54 67 44 48	Jack Welsh Joe Jester Jack Welsh Michael Conner Michael Conner Ryan Fox Danny Hamblin Danny Hamblin Danny Hamblin Chase Leavitt Ben Tschepikow Zack Cox Collin Kuhn Matt Reynolds Brian Anderson
1998 1999 2000 2001 2002 2003 2004 2005 2006 2007 2008 2009 2010 2011 2012	65 76 66 39 52 50 53 44 46 59 60 54 67 44	Jack Welsh Joe Jester Jack Welsh Michael Conner Michael Conner Ryan Fox Danny Hamblin Danny Hamblin Danny Hamblin Chase Leavitt Ben Tschepikow Zack Cox Collin Kuhn Matt Reynolds
1998 1999 2000 2001 2002 2003 2004 2005 2006 2007 2008 2009 2010 2011 2012 2013 2014	65 76 66 39 52 50 53 44 46 59 60 54 67 44 48 47 45 62 41	Jack Welsh Joe Jester Jack Welsh Michael Conner Michael Conner Ryan Fox Danny Hamblin Danny Hamblin Danny Hamblin Chase Leavitt Ben Tschepikow Zack Cox Collin Kuhn Matt Reynolds Brian Anderson Andrew Benintendi Andrew Benintendi Carson Shaddy
1998 1999 2000 2001 2002 2003 2004 2005 2006 2007 2008 2009 2010 2011 2012 2013 2014 2015 2016	65 76 66 39 52 50 53 44 46 59 60 54 67 44 48 47 45 62 41	Jack Welsh Joe Jester Jack Welsh Michael Conner Michael Conner Ryan Fox Danny Hamblin Danny Hamblin Danny Hamblin Chase Leavitt Ben Tschepikow Zack Cox Collin Kuhn Matt Reynolds Brian Anderson Andrew Benintendi Carson Shaddy Rick Nomura
1998 1999 2000 2001 2002 2003 2004 2005 2006 2007 2008 2009 2010 2011 2012 2013 2014 2015	65 76 66 39 52 50 53 44 46 59 60 54 67 44 48 47 45 62 41	Jack Welsh Joe Jester Jack Welsh Michael Conner Michael Conner Ryan Fox Danny Hamblin Danny Hamblin Danny Hamblin Chase Leavitt Ben Tschepikow Zack Cox Collin Kuhn Matt Reynolds Brian Anderson Andrew Benintendi Andrew Benintendi Carson Shaddy Rick Nomura Chad Spanberger
1998 1999 2000 2001 2002 2003 2004 2005 2007 2008 2007 2010 2011 2012 2013 2014 2015 2016 2017 2018 2019	65 76 66 39 52 50 53 44 46 59 60 54 67 44 48 47 45 62 41 41 54 65 77	Jack Welsh Joe Jester Jack Welsh Michael Conner Michael Conner Ryan Fox Danny Hamblin Danny Hamblin Danny Hamblin Chase Leavitt Ben Tschepikow Zack Cox Collin Kuhn Matt Reynolds Brian Anderson Andrew Benintendi Carson Shaddy Rick Nomura Chad Spanberger Heston Kjerstad Trevor Ezell
1998 1999 2000 2001 2002 2003 2004 2005 2006 2007 2008 2009 2010 2011 2012 2013 2014 2015 2016	65 76 66 39 52 50 53 44 46 59 60 54 67 44 48 47 45 62 41	Jack Welsh Joe Jester Jack Welsh Michael Conner Michael Conner Ryan Fox Danny Hamblin Danny Hamblin Danny Hamblin Chase Leavitt Ben Tschepikow Zack Cox Collin Kuhn Matt Reynolds Brian Anderson Andrew Benintendi Carson Shaddy Rick Nomura Chad Spanberger Heston Kjerstad
1998 1999 2000 2001 2002 2003 2004 2005 2007 2008 2007 2010 2011 2012 2013 2014 2015 2016 2017 2018 2019	65 76 66 39 52 50 53 44 46 59 60 54 67 44 48 47 45 62 41 41 54 65 77	Jack Welsh Joe Jester Jack Welsh Michael Conner Michael Conner Ryan Fox Danny Hamblin Danny Hamblin Danny Hamblin Chase Leavitt Ben Tschepikow Zack Cox Collin Kuhn Matt Reynolds Brian Anderson Andrew Benintendi Carson Shaddy Rick Nomura Chad Spanberger Heston Kjerstad Trevor Ezell
1998 1999 2000 2001 2002 2003 2004 2005 2006 2007 2008 2009 2010 2011 2012 2013 2014 2015 2016 2017 2018 2019 2020 4 4 4 4 4 5 7 7 8 7 8 8 9 8 9 9 9 9 9 9 9 9 9 9 9 9	65 76 66 39 52 50 53 44 46 59 60 54 67 44 48 47 45 62 41 41 54 65 72 21	Jack Welsh Joe Jester Jack Welsh Michael Conner Michael Conner Ryan Fox Danny Hamblin Danny Hamblin Danny Hamblin Chase Leavitt Ben Tschepikow Zack Cox Collin Kuhn Matt Reynolds Brian Anderson Andrew Benintendi Carson Shaddy Rick Nomura Chad Spanberger Heston Kjerstad Trevor Ezell Christian Franklin
1998 1999 2000 2001 2002 2003 2004 2005 2006 2007 2008 2009 2010 2011 2012 2013 2014 2015 2016 2017 2018 2019 2020 Hits	65 76 66 39 52 50 53 44 46 59 60 54 67 44 48 47 45 62 41 41 54 65 72 21	Jack Welsh Joe Jester Jack Welsh Michael Conner Michael Conner Ryan Fox Danny Hamblin Danny Hamblin Danny Hamblin Chase Leavitt Ben Tschepikow Zack Cox Collin Kuhn Matt Reynolds Brian Anderson Andrew Benintendi Carson Shaddy Rick Nomura Chad Spanberger Heston Kjerstad Trevor Ezell Christian Franklin
1998 1999 2000 2001 2002 2003 2004 2005 2006 2007 2008 2009 2010 2011 2012 2013 2014 2015 2016 2017 2018 2019 2020 4 4 4 5 7 7 8 8 9 9 9 9 9 9 9 9 9 9 9 9 9 9 9 9	65 76 66 39 52 50 53 44 46 59 60 54 67 44 48 47 45 62 41 41 54 65 72 21	Jack Welsh Joe Jester Jack Welsh Joe Jester Jack Welsh Michael Conner Ryan Fox Danny Hamblin Danny Hamblin Danny Hamblin Chase Leavitt Ben Tschepikow Zack Cox Collin Kuhn Matt Reynolds Brian Anderson Andrew Benintendi Carson Shaddy Rick Nomura Chad Spanberger Heston Kjerstad Trevor Ezell Christian Franklin Player Fredy Washington Mike Pryor Bill Dorothy Bill Dorothy
1998 1999 2000 2001 2002 2003 2004 2005 2006 2007 2008 2010 2011 2011 2012 2013 2014 2015 2016 2017 2018 2019 2029 4019 2029 4020 4020 4020 4020 4020 4020 402	65 76 66 39 52 50 53 44 46 59 60 67 44 48 47 45 62 41 41 54 65 72 21 Hits 31 25 40 33	Jack Welsh Joe Jester Jack Welsh Joe Jester Jack Welsh Michael Conner Michael Conner Ryan Fox Danny Hamblin Danny Hamblin Danny Hamblin Chase Leavitt Ben Tschepikow Zack Cox Collin Kuhn Matt Reynolds Brian Anderson Andrew Benintendi Carson Shaddy Rick Nomura Chad Spanberger Heston Kjerstad Trevor Ezell Christian Franklin Player Fredy Washington Mike Pryor Bill Dorothy Fred Wanger
1998 1999 2000 2001 2002 2003 2004 2005 2006 2007 2008 2009 2010 2011 2012 2013 2014 2015 2016 2017 2018 2019 2020 4 4 4 5 7 7 8 8 9 9 9 9 9 9 9 9 9 9 9 9 9 9 9 9	65 76 66 39 52 50 53 44 46 59 60 54 67 44 48 47 45 62 41 41 54 65 72 21	Jack Welsh Joe Jester Jack Welsh Joe Jester Jack Welsh Michael Conner Ryan Fox Danny Hamblin Danny Hamblin Danny Hamblin Danny Hamblin Chase Leavitt Ben Tschepikow Zack Cox Collin Kuhn Matt Reynolds Brian Anderson Andrew Benintendi Carson Shaddy Rick Nomura Chad Spanberger Heston Kjerstad Trevor Ezell Christian Franklin Player Fredy Washington Mike Pryor Bill Dorothy Fred Wanger David Marshall
1998 1998 1999 2000 2001 2002 2003 2004 2005 2006 2007 2008 2009 2010 2011 2012 2013 2014 2015 2016 2017 2018 2019 2020 4017 2018 2019 2020 4020 4020 4020 4020 4020 4020 402	65 76 66 39 52 50 53 44 46 59 60 67 44 48 47 45 62 41 41 54 65 72 21 Hits 31 25 40 33 46 36	Jack Welsh Joe Jester Jack Welsh Joe Jester Jack Welsh Michael Conner Michael Conner Ryan Fox Danny Hamblin Danny Hamblin Danny Hamblin Chase Leavitt Ben Tschepikow Zack Cox Collin Kuhn Matt Reynolds Brian Anderson Andrew Benintendi Carson Shaddy Rick Nomura Chad Spanbreger Heston Kjerstad Trevor Ezell Christian Franklin Player Fredy Washington Mike Pryor Bill Dorothy Fred Wanger David Marshall Stan Ley Keith Cochran
1998 1999 1998 1999 2000 2001 2002 2003 2004 2005 2006 2007 2008 2010 2011 2012 2013 2014 2015 2016 2017 2018 2019 2020 Hits Year 1967 1968 1969 1970 1971 1972 1973	65 76 66 39 52 50 53 44 46 59 60 54 67 44 48 47 45 62 41 54 65 72 21 Hits 31 25 40 33 46 36 30 48	Jack Welsh Joe Jester Jack Welsh Joe Jester Jack Welsh Michael Conner Michael Conner Ryan Fox Danny Hamblin Danny Hamblin Danny Hamblin Chase Leavitt Ben Tschepikow Zack Cox Collin Kuhn Matt Reynolds Brian Anderson Andrew Benintendi Carson Shaddy Rick Nomura Chad Spanberger Heston Kjerstad Trevor Ezell Christian Franklin Player Fredy Washington Mike Pryor Bill Dorothy Fred Wanger David Marshall Stan Ley Keith Cochran John Jenkins
1998 1999 1999 2000 2001 2002 2003 2004 2005 2006 2007 2008 2009 2010 2011 2012 2013 2014 2015 2016 2017 2018 2019 2020 Hits Year 1967 1969 1970 1971 1972 1973 1974	65 76 66 39 52 50 53 44 46 59 60 54 67 44 48 47 45 62 41 41 54 65 72 21 Hits 31 25 40 33 46 36 30 48 43	Jack Welsh Joe Jester Jack Welsh Joe Jester Jack Welsh Michael Conner Michael Conner Ryan Fox Danny Hamblin Danny Hamblin Danny Hamblin Chase Leavitt Ben Tschepikow Zack Cox Collin Kuhn Matt Reynolds Brian Anderson Andrew Benintendi Carson Shaddy Rick Nomura Chad Spanberger Heston Kjerstad Trevor Ezell Christian Franklin Player Fredy Washington Mike Pryor Bill Dorothy Fred Wanger David Marshall Stan Ley Keith Cochran John Jenkins Wally Erwin
1998 1999 1998 1999 2000 2001 2002 2003 2004 2005 2006 2007 2008 2010 2011 2012 2013 2014 2015 2016 2017 2018 2019 2020 Hits Year 1967 1968 1969 1970 1971 1972 1973	65 76 66 39 52 50 53 44 46 59 60 54 67 44 48 47 45 62 41 54 65 72 21 Hits 31 25 40 33 46 36 30 48	Jack Welsh Joe Jester Jack Welsh Joe Jester Jack Welsh Michael Conner Michael Conner Ryan Fox Danny Hamblin Danny Hamblin Danny Hamblin Chase Leavitt Ben Tschepikow Zack Cox Collin Kuhn Matt Reynolds Brian Anderson Andrew Benintendi Carson Shaddy Rick Nomura Chad Spanberger Heston Kjerstad Trevor Ezell Christian Franklin Player Fredy Washington Mike Pryor Bill Dorothy Fred Wanger David Marshall Stan Ley Keith Cochran John Jenkins
1998 1999 1998 1999 2000 2001 2002 2003 2004 2005 2006 2007 2008 2010 2011 2012 2013 2014 2015 2016 2017 2018 2019 2020 Hits Year 1967 1969 1970 1971 1973 1973 1974 1975 1976	65 76 66 39 52 50 53 44 46 59 60 54 67 44 48 47 45 62 41 41 54 65 72 21 Hits 31 25 40 33 46 36 30 48 43 31 44 47	Jack Welsh Joe Jester Jack Welsh Joe Jester Jack Welsh Michael Conner Ryan Fox Danny Hamblin Danny Hamblin Danny Hamblin Danny Hamblin Chase Leavitt Ben Tschepikow Zack Cox Collin Kuhn Matt Reynolds Brian Anderson Andrew Benintendi Carson Shaddy Rick Nomura Chad Spanberger Heston Kjerstad Trevor Ezell Christian Franklin Player Fredy Washington Mike Pryor Bill Dorothy Fred Wanger David Marshall Stan Ley Keith Cochran John Jenkins Wally Erwin Bill Montgomery Arvis Harper Johnny Ray
1998 1998 1999 2000 2001 2002 2003 2004 2005 2006 2007 2008 2010 2011 2012 2013 2014 2015 2016 2017 2018 2019 2020 Hits Year 1967 1968 1969 1970 1971 1971 1973 1974 1975 1976	65 76 66 39 52 50 53 44 46 59 60 67 44 48 47 45 62 41 41 54 65 72 21 Hits 31 25 40 33 46 36 30 48 43 31 44 47 77	Jack Welsh Joe Jester Jack Welsh Joe Jester Jack Welsh Michael Conner Michael Conner Ryan Fox Danny Hamblin Danny Hamblin Danny Hamblin Chase Leavitt Ben Tschepikow Zack Cox Collin Kuhn Matt Reynolds Brian Anderson Andrew Benintendi Carson Shaddy Rick Nomura Chad Spanbreger Heston Kjerstad Trevor Ezell Christian Franklin Player Fredy Washington Mike Pryor Bill Dorothy Fred Wanger David Marshall Stan Ley Keith Cochran John Jenkins Wally Erwin Bill Montgomery Arvis Harper Johnny Ray Johnny Ray
1998 1999 1998 1999 2000 2001 2002 2003 2004 2005 2006 2007 2008 2010 2011 2012 2013 2014 2015 2016 2017 2018 2019 2020 Hits Year 1967 1969 1970 1971 1973 1973 1974 1975 1976	65 76 66 39 52 50 53 44 46 59 60 54 67 44 48 47 45 62 41 41 54 65 72 21 Hits 31 25 40 33 46 36 30 48 43 31 44 47	Jack Welsh Joe Jester Jack Welsh Joe Jester Jack Welsh Michael Conner Ryan Fox Danny Hamblin Danny Hamblin Danny Hamblin Danny Hamblin Chase Leavitt Ben Tschepikow Zack Cox Collin Kuhn Matt Reynolds Brian Anderson Andrew Benintendi Carson Shaddy Rick Nomura Chad Spanberger Heston Kjerstad Trevor Ezell Christian Franklin Player Fredy Washington Mike Pryor Bill Dorothy Fred Wanger David Marshall Stan Ley Keith Cochran John Jenkins Wally Erwin Bill Montgomery Arvis Harper Johnny Ray
1998 1998 1999 2000 2001 2002 2003 2004 2005 2007 2008 2009 2010 2011 2012 2013 2014 2015 2016 2017 2018 2019 2020 Hits Year 1967 1968 1969 1970 1977 1978 1977 1978 1977	65 76 66 39 52 50 53 44 46 59 60 54 67 44 48 47 77 85	Jack Welsh Joe Jester Jack Welsh Joe Jester Jack Welsh Michael Conner Michael Conner Ryan Fox Danny Hamblin Danny Hamblin Danny Hamblin Chase Leavitt Ben Tschepikow Zack Cox Collin Kuhn Matt Reynolds Brian Anderson Andrew Benintendi Andrew Benintendi Carson Shaddy Rick Nomura Chad Spanberger Heston Kjerstad Trevor Ezell Christian Franklin Player Fredy Washington Mike Pryor Bill Dorothy Fred Wanger David Marshall Stan Ley Keith Cochran John Jenkins Wally Erwin Bill Montgomery Arvis Harper Johnny Ray Johnny Ray Johnny Ray Johnny Ray Johnny Ray Leven Comment of the Comment of the Cochran John Jenkins Wally Erwin Bill Montgomery Arvis Harper Johnny Ray Johnny Ray Johnny Ray Kevin McReynolds

	00	
1983	88	Tom Pagnozzi
1984	75	Jeff King
1985 1986	93 91	Jeff King Ralph Kraus
1700	91	Dave Patterson
1987	94	Jim Kremers
1988	70	Randy Bobb
1989	86	Greg D'Alexander
1990	89	Kirk Piskor
1991 1992	80 73	Mark Johnson Scott Epps
1772	73	Allen Williams
1993	71	Allen Williams
1994	76	Bob Hughes
1995	80	Kenderick Moore
1996	97 94	Matt Erickson
1997	94	Matt Erickson Jeremy Jackson
1998	85	Eric Hinske
1999	89	Joe Jester
2000	67	Scott Crossett
2001	61	Jeff Hoefler
2002	64	Michael Conner Haas Pratt
2003	72 80	Haas Pratt
2005	75	Danny Hamblin
2006	68	Danny Hamblin
2007	78	Logan Forsythe
2008	65	Logan Forsythe
2009	76	Ben Tschepikow
2010	102	Zack Cox Dominic Ficociello
2011 2012	75 79	Tim Carver
2012	68	Brian Anderson
	68	Tyler Spoon
2014	79	Brian Anderson
2015	85	Andrew Benintendi
2016	70	Carson Shaddy
2017	73	Chad Spnaberger
2018 2019	88 87	Eric Cole Heston Kjerstad
2020	30	Heston Kjerstad
		,
RBI		
Year 1967	21	Player
1968	16	Bill Brill Fredy Washington
1969	27	H.A. Scott
1970	30	Fred Howard
1971	29	H.A. Scott
1972	17	Stephen Ballard
1973	19	Stephen Ballard
1974	19 28	Tommy Neal Dennis Lundquist
1975	23	Bill Montgomery
1976	35	Bill Montgomery
1977	30	Marc Brumble
1978	28	Arvis Harper
1979	47	Johnny Ray
1077	35	Bill Montgomery Marc Brumble
1976		Arvis Harper
1977	30 28	
	30 28 47	
1977 1978	28	Johnny Ray Kevin McReynolds
1977 1978 1979 1980 1981	28 47 57 50	Johnny Ray Kevin McReynolds John Hennell
1977 1978 1979 1980 1981 1982	28 47 57 50 39	Johnny Ray Kevin McReynolds John Hennell Mike Robinson
1977 1978 1979 1980 1981 1982 1983	28 47 57 50 39 50	Johnny Ray Kevin McReynolds John Hennell Mike Robinson Tom Pagnozzi
1977 1978 1979 1980 1981 1982 1983 1984	28 47 57 50 39 50 55	Johnny Ray Kevin McReynolds John Hennell Mike Robinson Tom Pagnozzi Jeff King
1977 1978 1979 1980 1981 1982 1983	28 47 57 50 39 50	Johnny Ray Kevin McReynolds John Hennell Mike Robinson Tom Pagnozzi
1977 1978 1979 1980 1981 1982 1983 1984 1985	28 47 57 50 39 50 55 82	Johnny Ray Kevin McReynolds John Hennell Mike Robinson Tom Pagnozzi Jeff King Jeff King
1977 1978 1979 1980 1981 1982 1983 1984 1985 1986 1987	28 47 57 50 39 50 55 82 67 76	Johnny Ray Kevin McReynolds John Hennell Mike Robinson Tom Pagnozzi Jeff King Jeff King Jeff King Jim Kremers Andy Skeels
1977 1978 1979 1980 1981 1981 1982 1983 1984 1985 1986 1987	28 47 57 50 39 50 55 82 67 76 62	Johnny Ray Kevin McReynolds John Hennell Mike Robinson Tom Pagnozzi Jeff King Jeff King Jeff King Jim Kremers Andy Skeels Jim Kremers
1977 1978 1979 1980 1981 1982 1983 1984 1985 1986 1987	28 47 57 50 39 50 55 82 67 76 76 62 66	Johnny Ray Kevin McReynolds John Hennell Mike Robinson Tom Pagnozzi Jeff King Jeff King Jeff King Jim Kremers Andy Skeels Jim Kremers
1977 1978 1979 1980 1981 1982 1983 1984 1985 1986 1987	28 47 57 50 39 50 55 82 67 76 76 62 66	Johnny Ray Kevin McReynolds John Hennell Mike Robinson Tom Pagnozzi Jeff King Jeff King Jeff King Jeff King Jim Kremers Andy Skeels Jim Kremers Greg D'Alexander Greg D'Alexander
1977 1978 1979 1980 1981 1982 1983 1984 1985 1986 1987	28 47 57 50 39 50 55 82 67 76 76 62 66	Johnny Ray Kevin McReynolds John Hennell Mike Robinson Tom Pagnozzi Jeff King Jeff King Jeff King Jim Kremers Andy Skeels Jim Kremers
1977 1978 1979 1980 1981 1982 1983 1984 1985 1986 1987	28 47 57 50 39 50 55 82 67 76 76 62 66 65	Johnny Ray Kevin MeReynolds John Hennell Mike Robinson Tom Pagnozzi Jeff King Jeff King Jeff King Jeff King Jim Kremers Andy Skeels Jim Kremers Greg D'Alexander Greg D'Alexander
1977 1978 1979 1980 1981 1982 1983 1984 1985 1986 1987 1988 1989 1990 1991 1992 1993	28 47 57 50 39 50 55 82 67 76 62 66 65 51 49 43	Johnny Ray Kevin McReynolds John Hennell Mike Robinson Tom Pagnozzi Jeff King Jeff King Jeff King Jim Kremers Andy Skeels Jim Kremers Greg D'Alexander Greg D'Alexander Mark Johnson Allen Williams Bob Hughes
1977 1978 1979 1980 1981 1982 1983 1984 1985 1986 1987 1988 1989 1990 1990 1991 1992 1993 1994 1995	28 47 57 50 39 50 55 82 67 76 76 62 66 65 51 49 43 62 55	Johnny Ray Kevin McReynolds John Hennell Mike Robinson Tom Pagnozzi Jeff King Jeff King Jeff King Jim Kremers Andy Skeels Jim Kremers Greg D'Alexander Greg D'Alexander Mark Johnson Allen Williams Bob Hughes Bob Hughes
1977 1978 1979 1980 1981 1982 1983 1984 1985 1986 1987 1989 1990 1991 1991 1992 1993 1994 1995 1996	28 47 57 50 39 50 55 82 67 76 62 66 65 51 49 43 62 55	Johnny Ray Kevin McReynolds John Hennell Mike Robinson Tom Pagnozzi Jeff King Jeff King Jeff King Jeff King Jeff King Jim Kremers Andy Skeels Jim Kremers Greg D'Alexander Greg D'Alexander Mark Johnson Allen Williams Bob Hughes Bob Hughes Kit Pellow Kit Pellow
1977 1978 1979 1980 1981 1982 1983 1984 1985 1986 1987 1988 1989 1990 1991 1992 1993 1994 1995 1996 1997	28 47 57 50 39 50 55 82 67 76 62 66 65 51 49 43 62 55 66 67	Johnny Ray Kevin McRynolds John Hennell Mike Robinson Tom Pagnozzi Jeff King Jeff King Jeff King Jeff King Jim Kremers Andy Skeels Jim Kremers Greg D'Alexander Greg D'Alexander Mark Johnson Allen Williams Bob Hughes Bob Hughes Kit Pellow Kit Pellow Ryan Lundquist
1977 1978 1979 1980 1981 1981 1982 1983 1984 1985 1986 1987 1988 1989 1990 1991 1992 1993 1994 1995 1996 1997 1997	28 47 57 50 39 50 55 82 67 76 62 66 65 51 49 43 62 62 66 66 65 51	Johnny Ray Kevin McReynolds John Hennell Mike Robinson Tom Pagnozzi Jeff King Jeff King Jeff King Jim Kremers Andy Skeels Jim Kremers Greg D'Alexander Greg D'Alexander Mark Johnson Allen Williams Bob Hughes Kit Pellow Kit Pellow Kyan Lundquist Eric Hinske
1977 1978 1979 1980 1981 1982 1983 1984 1985 1986 1987 1988 1989 1990 1991 1992 1993 1994 1995 1996 1997	28 47 57 50 39 50 55 82 67 76 62 66 65 51 49 43 62 55 66 67	Johnny Ray Kevin McReynolds John Hennell Mike Robinson Tom Pagnozzi Jeff King Jeff King Jeff King Jim Kremers Andy Skeels Jim Kremers Greg D'Alexander Greg D'Alexander Mark Johnson Allen Williams Bob Hughes Kit Pellow Kit Pellow Kit Pellow Ryan Lundquist Eric Hinske Rodney Nye Kyle Washburn
1977 1978 1979 1980 1981 1982 1983 1984 1985 1986 1987 1988 1989 1990 1990 1991 1992 1993 1994 1995 1996 1997 1998 1999 2000 2001	28 47 57 50 39 50 55 82 67 76 62 66 65 51 49 43 62 55 66 67 77 81 82 82 83 84 83 83 84 84 84 84 84 84 84 84 84 84 84 84 84	Johnny Ray Kevin McReynolds John Hennell Mike Robinson Tom Pagnozzi Jeff King Jeff King Jeff King Jeff King Jim Kremers Andy Skeels Jim Kremers Greg D'Alexander Mark Johnson Allen Williams Bob Hughes Bob Hughes Kit Pellow Kit Pellow Kyan Lundquist Eric Hinske Rodney Nye Kyle Washburn Kyle Washburn
1977 1978 1979 1980 1981 1982 1983 1984 1985 1986 1987 1989 1990 1991 1991 1992 1993 1994 1995 1996 1997 1997 1998 1999 2000 2000 2002	28 47 57 50 39 50 55 82 67 76 62 66 65 51 49 43 62 55 66 78 71 78 46 38 38	Johnny Ray Kevin McRynolds John Hennell Mike Robinson Tom Pagnozzi Jeff King Kremers Greg D'Alexander Mark Johnson Allen Williams Bob Hughes Bob Hughes Rob Hughes Kit Pellow Kit Pellow Kit Pellow Ryan Lundquist Eric Hinske Rodney Nye Kyle Washburn Kyle Washburn Kyle Washburn Ryan Fox
1977 1978 1979 1980 1981 1982 1983 1984 1985 1986 1987 1988 1989 1990 1991 1992 1993 1994 1995 1996 1997 1998 1997 1998 1997 1998 1999 2000 2001 2001 2002 2002	28 47 57 50 39 50 55 82 67 76 62 66 65 51 49 43 62 55 66 67 71 78 71 78	Johnny Ray Kevin McReynolds John Hennell Mike Robinson Tom Pagnozzi Jeff King Kit Pellow Kyle Washburn Kyle Washburn Kyle Washburn Ryan Fox Andrew Wishy
1977 1978 1979 1980 1981 1982 1983 1983 1984 1985 1986 1987 1999 1990 1991 1991 1992 1993 1994 1995 1996 1997 1998 1999 2001 2002 2003 2004	28 47 57 50 39 50 55 82 67 76 62 66 65 51 49 43 62 55 66 67 71 78 48 48 49 43 55 55 55 55 55 55 57 57 57 57 57 57 57	Johnny Ray Kevin McReynolds John Hennell Mike Robinson Tom Pagnozzi Jeff King Jeff King Jeff King Jeff King Jeff King Jim Kremers Andy Skeels Jim Kremers Greg D'Alexander Mark Johnson Allen Williams Bob Hughes Bob Hughes Kit Pellow Kit Pellow Kit Pellow Kyan Lundquist Eric Hinske Rodney Nye Kyle Washburn Kyle Washburn Ryan Fox Andrew Wishy Haas Pratt
1977 1978 1979 1980 1981 1982 1983 1984 1985 1986 1987 1989 1990 1991 1992 1993 1994 1995 1996 1997 1999 2000 2002 2003 2004 2005	28 47 57 50 39 50 55 82 67 76 62 66 65 51 49 49 43 43 43 43 43 43 43 43 43 43	Johnny Ray Kevin McRynolds John Hennell Mike Robinson Tom Pagnozzi Jeff King Kremers Greg D'Alexander Mark Johnson Allen Williams Bob Hughes Bob Hughes Kit Pellow Kit Pellow Kit Pellow Ryan Lundquist Eric Hinske Rodney Nye Kyle Washburn Kyle Washburn Ryan Fox Andrew Wishy Haas Pratt Danny Hamblin
1977 1978 1979 1980 1981 1982 1983 1983 1984 1985 1986 1987 1999 1990 1991 1991 1992 1993 1994 1995 1996 1997 1998 1999 2001 2002 2003 2004	28 47 57 50 39 50 55 82 67 76 62 66 65 51 49 43 62 55 66 67 71 78 48 48 49 43 55 55 55 55 55 55 57 57 57 57 57 57 57	Johnny Ray Kevin McReynolds John Hennell Mike Robinson Tom Pagnozzi Jeff King Jeff King Jeff King Jeff King Jeff King Jim Kremers Andy Skeels Jim Kremers Greg D'Alexander Mark Johnson Allen Williams Bob Hughes Bob Hughes Kit Pellow Kit Pellow Kit Pellow Kit Pellow Kyan Lundquist Eric Hinske Rodney Nye Kyle Washburn Kyle Washburn Ryan Fox Andrew Wishy Haas Pratt
1977 1978 1979 1980 1981 1982 1983 1984 1985 1986 1987 1988 1989 1991 1992 1993 1994 1995 1996 1997 1998 1997 1998 2000 2001 2002 2003 2004 2005 2006	28 47 57 50 39 50 55 82 67 76 62 66 65 51 49 43 62 55 66 78 71 78 71 78 76 76 76 76 76 76 76 76 76 76 76 76 76	Johnny Ray Kevin McReynolds John Hennell Mike Robinson Tom Pagnozzi Jeff King Jeff King Jeff King Jeff King Jim Kremers Andy Skeels Jim Kremers Greg D'Alexander Greg D'Alexander Mark Johnson Allen Williams Bob Hughes Kit Pellow Kit Pellow Kit Pellow Kit Pellow Kit Pellow Kyle Washburn Kyle Washburn Kyle Washburn Kyle Washburn Kyle Rondrew Mishy Haas Pratt Danny Hamblin
1977 1978 1979 1980 1981 1982 1983 1984 1985 1986 1987 1988 1989 1990 1991 1992 1993 1994 1995 1996 1997 1998 1997 2000 2001 2001 2002 2003 2004 2006 2007 2008	28 47 57 50 39 50 55 82 67 76 62 66 65 51 49 43 62 55 66 78 71 78 46 38 53 50 52 49 47 48 58	Johnny Ray Kevin McReynolds John Hennell Mike Robinson Tom Pagnozzi Jeff King Keles Rodhexander Mark Johnson Allen Williams Bob Hughes Kit Pellow Kit Pellow Kit Pellow Kit Pellow Kit Pellow Ryan Lundquist Eric Hinske Rodney Nye Kyle Washburn Kyle Washburn Kyle Washburn Ryan Fox Andrew Wishy Haas Pratt Danny Hamblin Casey Coon Brett Eibner
1977 1978 1979 1980 1981 1982 1983 1984 1985 1986 1987 1988 1999 1990 1991 1992 1993 1994 1995 1996 1997 1999 2000 2000 2004 2005 2004 2005 2007 2008 2007 2008 2010	28 47 57 50 39 50 55 82 67 76 62 66 65 51 49 43 62 55 66 67 71 78 49 43 38 53 50 50 67 76 76 76 76 76 76 76 76 76	Johnny Ray Kevin McReynolds John Hennell Mike Robinson Tom Pagnozzi Jeff King Jeff King Jeff King Jeff King Jeff King Jeff King Jim Kremers Andy Skeels Jim Kremers Greg D'Alexander Mark Johnson Allen Williams Bob Hughes Bob Hughes Kit Pellow Kit Pellow Kit Pellow Kit Pellow Kit Pellow Kyan Lundquist Eric Hinske Rodney Nye Kyle Washburn Kyle Washburn Ryan Fox Andrew Wishy Haas Pratt Danny Hamblin Danny Hamblin Casey Coon Brett Eibner Andy Wilkins Brett Eibner
1977 1978 1979 1980 1981 1982 1983 1984 1985 1986 1987 1989 1990 1991 1991 1992 1993 1994 1995 1996 1997 1998 1999 2000 2001 2002 2003 2004 2005 2006 2007 2008 2009 2010	28 47 57 50 39 50 55 82 67 76 62 66 65 51 49 43 43 43 43 48 58 71 48 58 71 48 58	Johnny Ray Kevin McRynolds John Hennell Mike Robinson Tom Pagnozzi Jeff King Kremers Greg D'Alexander Mark Johnson Allen Williams Bob Hughes Bob Hughes Rob Hughes Kit Pellow Kit Pellow Kit Pellow Kit Pellow Ryan Lundquist Eric Hinske Rodney Nye Kyle Washburn Kyle Washburn Kyle Washburn Ryan Fox Andrew Wishy Haas Pratt Danny Hamblin Danny Hamblin Casey Coon Brett Eibner Andy Wilkins Brett Eibner
1977 1978 1979 1980 1981 1982 1983 1984 1985 1986 1987 1988 1989 1990 1991 1992 1993 1994 1995 1996 1997 1998 1997 1998 2000 2001 2001 2002 2003 2004 2007 2006 2007 2008 2009 2010 2010 2011 2012	28 47 57 50 39 50 55 82 67 76 62 66 65 51 49 43 62 55 66 78 71 78 78 71 78 46 38 53 50 52 49 49 43 46 38 57 11 50 50 52 49 45 54 54 55 66 66 71	Johnny Ray Kevin McReynolds John Hennell Mike Robinson Tom Pagnozzi Jeff King Rahy Skeels Jim Kremers Greg D'Alexander Mark Johnson Allen Williams Bob Hughes Kit Pellow Kit Pellom
1977 1978 1979 1980 1981 1982 1983 1984 1985 1986 1987 1988 1999 1990 1991 1991 1992 1993 1994 1995 1996 1997 1997 1998 2000 2000 2001 2002 2003 2004 2005 2006 2006 2007 2008 2009 2010 2011 2012 2012 2013	28 47 57 50 39 50 55 82 67 76 62 66 65 51 49 43 62 55 66 67 71 78 49 49 43 38 53 50 50 67 76 76 76 76 76 76 76 76 76	Johnny Ray Kevin McReynolds John Hennell Mike Robinson Tom Pagnozzi Jeff King Kremers Greg D'Alexander Mark Johnson Allen Williams Bob Hughes Bob Hughes Bob Hughes Kit Pellow Kit Pellow Kit Pellow Kit Pellow Ryan Lundquist Eric Hinske Rodney Nye Kyle Washburn Kyle Washburn Ryan Fox Andrew Wishy Haas Pratt Danny Hamblin Danny Hamblin Casey Coon Brett Eibner Andy Wilkins Brett Eibner Dominic Ficociello Matt Reynolds
1977 1978 1979 1980 1981 1982 1983 1984 1985 1986 1987 1988 1989 1990 1991 1992 1993 1994 1995 1996 1997 1998 1997 1998 2000 2001 2001 2002 2003 2004 2007 2006 2007 2008 2009 2010 2010 2011 2012	28 47 57 50 39 50 55 82 67 76 62 66 65 51 49 43 62 55 66 78 71 78 78 71 78 46 38 53 50 52 49 49 43 46 38 57 11 50 50 52 49 45 54 54 55 66 66 71	Johnny Ray Kevin McReynolds John Hennell Mike Robinson Tom Pagozzi Jeff King Jim Kremers Andy Skeels Jim Kremers Greg D'Alexander Mark Johnson Allen Williams Bob Hughes Bob Hughes Kit Pellow Ki
1977 1978 1979 1980 1981 1981 1982 1983 1984 1985 1986 1987 1989 1990 1991 1991 1992 1993 1994 1995 1996 1997 1998 1999 2000 2001 2002 2003 2004 2005 2006 2007 2008 2009 2010 2011 2012 2012 2013 2014	28 47 57 50 39 50 55 82 67 76 62 66 65 51 49 43 43 43 43 43 48 38 50 50 52 49 68 71 48 58 71 48 58 71 78 78 78 78 78 78 78 78 78 78 78 78 78	Johnny Ray Kevin McReynolds John Hennell Mike Robinson Tom Pagnozzi Jeff King Kremers Greg D'Alexander Mark Johnson Allen Williams Bob Hughes Bob Hughes Bob Hughes Kit Pellow Kit Pellow Kit Pellow Kit Pellow Kit Pellow Kit Pellow Kyan Lundquist Eric Hinske Rodney Nye Kyle Washburn Kyle Washburn Ryan Fox Andrew Wishy Haas Pratt Danny Hamblin Danny Hamblin Casey Coon Brett Eibner Andy Wilkins Brett Eibner Dominic Ficociello Matt Reynolds Tyler Spoon Brian Anderson
1977 1978 1979 1980 1981 1982 1983 1984 1985 1986 1987 1988 1989 1990 1991 1991 1992 1993 1994 1995 1996 1997 1998 2000 2001 2002 2003 2004 2005 2006 2007 2008 2009 2010 2011 2012 2013 2014 2015 2016 2017	28 47 57 50 39 50 55 82 67 76 62 66 65 51 49 43 62 55 66 78 71 78 46 38 50 50 49 68 71 48 58 71 48 58 71 49 68 71 78 78 78 78 78 78 78 78 78 78 78 78 78	Johnny Ray Kevin McRynolds John Hennell Mike Robinson Tom Pagnozzi Jeff King Jeff King Jeff King Jeff King Jeff King Jeff King Jim Kremers Andy Skeels Jim Kremers Greg D'Alexander Mark Johnson Allen Williams Bob Hughes Bob Hughes Kit Pellow Kit Pellow Kit Pellow Kit Pellow Kit Pellow Ryan Lundquist Eric Hinske Rodney Nye Kyle Washburn Kyle Washburn Ryan Fox Andrew Wishy Haas Pratt Danny Hamblin Danny Hamblin Casey Coon Brett Eibner Andy Wilkins Brett Eibner Dominic Ficociello Matt Reynolds Tyler Spoon Brian Anderson Andrew Benintendi Luke Bonfield Chad Spanberger
1977 1978 1979 1980 1981 1982 1983 1984 1985 1986 1987 1988 1989 1990 1991 1992 1992 1993 1994 1995 1996 1997 1998 1997 2000 2001 2002 2003 2004 2006 2007 2006 2007 2008 2009 2010 2011 2012 2013 2014 2015 2016 2017 2018	28 47 57 50 39 50 55 82 67 76 62 66 65 51 49 43 62 55 66 78 71 78 78 71 78 46 38 53 50 52 49 47 48 50 51 51 57 39 67 58	Johnny Ray Kevin McReynolds John Hennell Mike Robinson Tom Pagnozzi Jeff King Jeff King Jeff King Jeff King Jeff King Jeff King Jim Kremers Andy Skeels Jim Kremers Greg D'Alexander Greg D'Alexander Mark Johnson Allen Williams Bob Hughes Kit Pellow Kit P
1977 1978 1979 1980 1981 1982 1983 1984 1985 1986 1987 1988 1999 1990 1991 1991 1992 1993 1994 1995 1996 1997 1997 2000 2001 2002 2003 2004 2005 2006 2007 2008 2009 2010 2011 2012 2013 2014 2015 2016 2017 2018 2016 2017 2018 2019	28 47 57 50 39 50 55 82 67 76 62 66 65 51 49 43 62 55 66 78 71 78 46 38 53 50 52 49 68 71 48 58 71 71 78 71 78 71 78 71 78 71 78 71 78 78 78 78 79 66 79 67 79 67 79 67	Johnny Ray Kevin McReynolds John Hennell Mike Robinson Tom Pagnozzi Jeff King Released Free D'Alexander Mark Johnson Allen Williams Bob Hughes Bob Hughes Bob Hughes Bob Hughes Rob Hughes Rob Hughes Kit Pellow Kit Pellow Kit Pellow Kyel Kyle Washburn Kyle Washburn Kyle Washburn Ryan Fox Andrew Wishy Haas Pratt Danny Hamblin Danny Hamblin Casey Coon Brett Eibner Andy Wilkins Brett Eibner Dominic Ficociello Matt Reynolds Tyler Spoon Brian Anderson Andrew Benintendi Luke Bonfield Chad Spanberger Heston Kjerstad Dominic Fletcher
1977 1978 1979 1980 1981 1982 1983 1984 1985 1986 1987 1988 1989 1990 1991 1992 1992 1993 1994 1995 1996 1997 1998 1997 2000 2001 2002 2003 2004 2006 2007 2006 2007 2008 2009 2010 2011 2012 2013 2014 2015 2016 2017 2018	28 47 57 50 39 50 55 82 67 76 62 66 65 51 49 43 62 55 66 78 71 78 78 71 78 46 38 53 50 52 49 47 48 50 51 51 57 39 67 58	Johnny Ray Kevin McReynolds John Hennell Mike Robinson Tom Pagnozzi Jeff King Jeff King Jeff King Jeff King Jeff King Jeff King Jim Kremers Andy Skeels Jim Kremers Greg D'Alexander Greg D'Alexander Mark Johnson Allen Williams Bob Hughes Kit Pellow Kit P

Doubles		
Year 1967	2B 6	Player Ronnie Tiffee
	6	Fredy Washingtor
1968	9	Bill Bril
1969	10	Fred Wanger
1970	7	H.A. Scot
1071	7	Fred Wanger
1971	12 9	Stan Ley
1972 1973	7	Stan Ley Keith Cochrar
1974	8	Dennis Lundquisi
1717	8	Doug Pogue
1975	9	Dennis Lundquist
1976	13	Jeff Hemm
1977	10	Tim Lollar
1978	8	Johnny Ray
1979	17	Marc Brumble
1980	21	John Hennel
1981	18	Billy Dees
	18	John Hennel
1982	10	Mike Robinsor
	10	Chris Shaddy
1983	16	Tom Pagnozz
1984	15	Jim Ward
1985	26	Jeff Kind
1986	27	Ralph Kraus
1987	28	Jim Kremers
1988	20	Jim Kremers
1989	16	Troy Eklund
1990	18	Greg D'Alexander
	18	Tim Thomas
1991	21	Mark Johnson
1992	17	Allen Williams
1993	21	Allen Williams
1994	19	Bob Hughes
1995	16	Kit Pellov
1996	24	Matt Ericksor
1997	27	Matt Erickson
1998	27	Eric Hinske
1999	20	Joe Jester
	20	Ryan Lundquist
2000	20	Greg Blum
2001	16	Brian Kirby
2002	14	Ryan Fox
2003	25	Andrew Wishy
2004	19	Danny Hamblir
2005	19	Danny Hamblir
2006	18	Chris Hollensworth
2007	16	Logan Forsythe
	16	Jeff Nut
2008	15	Ben Tschepikow
2009	18	Andy Wilkins
2010	18	Collin Kuhr
2011	15	Dominic Ficociello
2012	20	Matt Reynolds
2013	12	Brian Andersor
2014	16	Eric Fisher
2015	20	Tyler Spoor
2016	14	Rick Nomura
2017	14	Jax Biggers
	14	Grant Koch
2018	16	Heston Kjerstad
	16	Dominic Fletcher
2019	25	Trevor Ezel
2020	6	Casey Opitz
Triples		
Year	3B	Player
1967	2	Ronnie Tiffee
1968	3	Randy Marshal
1969	3	H.A. Scot
1970	5	Freddy Howard
1971		Stan Ley
	8	
1072	8	David Marshal
	8 5	David Marshal Stan Ley
	8 5 2	David Marshal Stan Ley Tommy Nea
1973	8 5 2 2	David Marshal Stan Ley Tommy Nea Greg Snowder
1973	8 5 2 2 2	David Marshal Stan Ley Tommy Nea Greg Snowder John Jenkins
1973	8 5 2 2 2 2	David Marshal Stan Ley Tommy Nea Greg Snowder John Jenkins Mike Kirkland
1973	8 5 2 2 2 2 2 2	David Marshal Stan Ley Tommy Nea Greg Snowder John Jenkins Mike Kirklanc Greg Snowder
1973 1974 1975	8 5 2 2 2 2 2 2 6	David Marshal Stan Ley Tommy Nea Greg Snowder John Jenkins Mike Kirkland Greg Snowder Wally Erwir
1974 1975 1976	8 5 2 2 2 2 2 2 2 6 4	David Marshal Stan Ley Tommy Nea Greg Snowder John Jenkins Mike Kirkland Greg Snowder Wally Erwit Ralph Bradbury
973 974 975 976 977	8 5 2 2 2 2 2 2 6 4 5	David Marshal Stan Ley Tommy Nea Greg Snowder John Jenkins Mike Kirklan Greg Snowder Wally Erwir Ralph Bradbury Arvis Harpel
1973 1974 1975 1976 1977 1978	8 5 2 2 2 2 2 2 2 6 4 5 6	David Marshal Stan Ley Tommy Nea Greg Snowder John Jenkins Mike Kirklanc Greg Snowder Wally Erwir Ralph Bradbury Arvis Harpet Arvis Harpet
1973 1974 1975 1976 1977 1978	8 5 2 2 2 2 2 6 4 5 6	David Marshal Stan Ley Tommy Nea Greg Snowder John Jenkins Mike Kirklanc Greg Snowder Wally Erwir Ralph Bradbury Arvis Harpet Arvis Harpet Johnny Ray
1973 1974 1975 1976 1977 1978 1979 1980	8 5 2 2 2 2 2 2 6 4 5 6	David Marshal Stan Ley Tommy Nea Greg Snowder John Jenkins Mike Kirklan Greg Snowder Wally Erwir Ralph Bradbury, Arvis Harpet Arvis Harpet Johnny Ray Kevin McReynolds
1973 1974 1975 1976 1977 1978 1979 1980 1981	8 5 2 2 2 2 2 2 2 6 4 5 6 12 6 7	David Marshal Stan Ley Tommy Nea Greg Snowder John Jenkins Mike Kirklanc Greg Snowder Wally Erwir Ralph Bradbury Arvis Harpel Arvis Harpel Johnny Ray Kevin McReynolds Chris Shaddy
1973 1974 1975 1976 1977 1978 1979 1980 1981 1982	8 5 2 2 2 2 2 2 2 4 5 6 12 6 7	David Marshal Stan Ley Tommy Nea Greg Snowder John Jenkins Mike Kirklanc Greg Snowder Wally Erwir Ralph Bradbury, Arvis Harpet Arvis Harpet Johnny Ray Kevin McReynolds Chris Shaddy Gary Jones
1973 1974 1975 1976 1977 1978 1979 1980 1981 1982	8 5 2 2 2 2 2 2 2 6 4 5 6 7 6 7 6 8	David Marshal Stan Ley Tommy Nea Greg Snowder John Jenkins Mike Kirklan Greg Snowder Wally Erwir Ralph Bradbury Arvis Harpet Arvis Harpet Johnny Raj Kevin McReynolds Chris Shaddy Gary Jones Scott Loseke
1973 1974 1975 1976 1977 1978 1979 1980 1981 1982 1983 1984	8 5 2 2 2 2 2 2 2 6 4 5 6 7 6 7 6 8 5	David Marshal Stan Ley Tommy Nea Greg Snowder John Jenkins Mike Kirklann Greg Snowder Wally Erwir Ralph Bradbury Arvis Harpet Arvis Harpet Johnny Ray Kevin McReynolds Chris Shaddy Gary Jones Scott Loseke Norm Roberts
1973 1974 1975 1976 1977 1977 1979 1980 1981 1982 1983 1984 1988	8 5 2 2 2 2 2 2 6 4 5 6 7 6 8 5 7	David Marshal Stan Ley Tommy Nea Greg Snowder John Jenkins Mike Kirklanc Greg Snowder Wally Erwir Ralph Bradbury, Arvis Harpet Arvis Harpet Johnny Ray Kevin McReynolds Chris Shaddy Gary Jones Scott Loseke Norm Roberts Norm Roberts
1973 1974 1975 1976 1977 1978 1979 1980 1981 1982 1983 1983 1984 1985	8 5 2 2 2 2 2 2 2 4 5 6 7 6 7 6 8 5 7 7	David Marshal Stan Ley Tommy Nea Greg Snowder John Jenkins Mike Kirkland Greg Snowder Wally Erwir Ralph Bradbury Arvis Harpet Arvis Harpet Johnny Raj Kevin McReynolds Chris Shaddy Gary Jones Scott Loseke Norm Roberts Norm Roberts Ralph Kraus
1973 1974 1975 1976 1977 1978 1979 1980 1981 1982 1983 1984 1985 1986	8 5 2 2 2 2 2 2 6 4 5 6 7 6 7 7 7	David Marshal Stan Ley Tommy Nea Greg Snowder John Jenkins Mike Kirkland Greg Snowder Wally Erwit Ralph Bradbury Arvis Harpet Arvis Harpet Johnny Ray Kevin McReynolds Chris Shaddy Gary Jones Scott Loseke Norm Roberts Ralph Kraus Andy Skeels
1973 1974 1975 1976 1977 1978 1979 1980 1981 1982 1983 1984 1985 1986 1986	8 5 2 2 2 2 2 2 4 5 6 7 6 8 5 7 7 7	David Marshal Stan Ley Tommy Nea Greg Snowder John Jenkins Mike Kirklanc Greg Snowder Wally Erwir Ralph Bradbury, Arvis Harpet Arvis Harpet Johnny Ray Kevin McReynolds Chris Shaddy Gary Jones Scott Loseke Norm Roberts Norm Roberts Ralph Kraus Andy Skeels Scott Pose
1973 1974 1975 1976 1977 1978 1979 1980 1981 1982 1983 1984 1985 1986 1987	8 5 2 2 2 2 2 2 2 4 5 6 7 7 6 8 5 7 7 7 7	David Marshal Stan Ley Tommy Nea Greg Snowder John Jenkins Mike Kirkland Greg Snowder Wally Erwir Ralph Bradbury Arvis Harpet Arvis Harpet Johnny Raj Kevin McReynolds Chris Shaddy Gary Jones Scott Loseke Norm Roberts Norm Roberts Ralph Kraus Andy Skeels Scott Pose Scott Pose Troy Eklunc
1973 1974 1975 1976 1977 1978 1978 1979 1980 1981 1982 1983 1984 1985 1986 1987 1988 1988	8 5 2 2 2 2 2 2 6 4 5 6 7 6 7 7 7 7 7	David Marshal Stan Ley Tommy Nea Greg Snowder John Jenkins Mike Kirkland Greg Snowder Wally Erwit Ralph Bradbury Arvis Harpet Arvis Harpet Johnny Ray Kevin McReynolds Chris Shaddy Gary Jones Scott Loseke Norm Roberts Ralph Kraus Andy Skeels Scott Pose Troy Eklund Scott Epse
1973 1974 1975 1976 1977 1978 1978 1979 1980 1981 1982 1983 1984 1985 1986 1987 1988 1988	8 5 2 2 2 2 2 2 4 5 6 7 6 8 5 7 7 7 7 6 12 6	David Marshal Stan Ley Tommy Nea Greg Snowder John Jenkins Mike Kirklanc Greg Snowder Wally Erwir Ralph Bradbury, Arvis Harpet Arvis Harpet Johnny Ray Kevin McReynolds Chris Shaddy Gary Jones Scott Loseke Norm Roberts Norm Roberts Ralph Kraus Andy Skeels Scott Pose Troy Eklunc Scott Epps Bubba Carpentel
1973 1974 1975 1976 1977 1977 1979 1980 1981 1982 1983 1984 1985 1986 1987 1988 1989	8 5 2 2 2 2 2 2 2 4 5 6 7 7 7 7 7 7 7 7 7 6 12 6 6 6 6 6 6 6 6	David Marshal Stan Ley Tommy Nea Greg Snowder John Jenkins Mike Kirkland Greg Snowder Wally Erwir Ralph Bradbury Arvis Harpet Arvis Harpet Johnny Raj Kevin McReynolds Chris Shaddy Gary Jones Scott Loseke Norm Roberts Rorm Roberts Ralph Kraus Andy Skeels Scott Pose Troy Eklund Scott Epps Bubba Cart Fps Bubba Carplesone
1973 1974 1975 1976 1977 1978 1979 1980 1981 1982 1983 1984 1985 1986 1987 1988 1999 1999	8 5 2 2 2 2 2 2 6 4 5 6 12 6 8 7 7 6 8 5 7 7 7 7 7 6 8 10 10 10 10 10 10 10 10 10 10 10 10 10	David Marshal Stan Ley Tommy Nea Greg Snowder John Jenkins Mike Kirkland Greg Snowder Wally Erwir Ralph Bradbury Arvis Harpet Arvis Harpet Johnny Ray Kevin McReynolds Chris Shaddy Gary Jones Scott Loseke Norm Roberts Ralph Kraus Andy Skeels Scott Pose Troy Eklund Scott Epsp Bubba Carpentet Mark Johnsor Allen Williams
1973 1974 1975 1976 1977 1978 1979 1980 1981 1982 1983 1984 1985 1986 1987 1988 1989 1989 1999	8 5 2 2 2 2 2 2 2 6 4 5 6 7 7 7 7 7 6 8 8 5 7 7 7 7 7 6 6 6 6 6 6 6 6 6 6 7 7 7 7	David Marshal Stan Ley Tommy Nea Greg Snowder John Jenkins Mike Kirklanc Greg Snowder Wally Erwir Ralph Bradbury, Arvis Harpet Arvis Harpet Johnny Ray Kevin McReynolds Chris Shaddy Gary Jones Scott Loseke Norm Roberts Norm Roberts Norm Roberts Ralph Kraus Andy Skeels Scott Pops Troy Eklunc Scott Epps Bubba Carpentet Mark Johnsor Allen Williams
1973 1974 1975 1976 1977 1978 1979 1980 1981 1982 1983 1984 1985 1987 1988 1988 1988 1989 1990	8 5 2 2 2 2 2 2 2 2 4 5 6 6 7 7 7 7 7 7 7 7 7 6 6 6 6 6 6 6 6	David Marshal Stan Ley Tommy Nea Greg Snowder John Jenkins Mike Kirkland Greg Snowder Wally Erwir Ralph Bradbury Arvis Harpet Arvis Harpet Johnny Raj Kevin McReynolds Chris Shaddy Gary Jones Scott Loseke Norm Roberts Norm Roberts Ralph Kraus Andy Skeels Scott Pose Troy Eklunc Scott Epps Bubba Carpentel Mark Johnsor Allen Williams Bob Hughes
1973 1974 1975 1976 1977 1978 1979 1980 1981 1982 1983 1984 1985 1986 1987 1988 1999 1999 1999	8 5 2 2 2 2 2 2 4 5 6 12 6 7 7 6 8 8 5 7 7 7 7 7 7 6 6 12 6 6 6 6 6 6 6 6 6 6 6 7 7 7 7 7 7 7 7	David Marshal Stan Ley Tommy Nea Greg Snowder John Jenkins Mike Kirkland Greg Snowder Wally Erwir Ralph Bradbury Arvis Harpet Arvis Harpet Johnny Ray Kevin McReynolds Chris Shaddy Gary Jones Scott Loseke Norm Roberts Ralph Kraus Andy Skeels Scott Pose Trog Klund Scott Epps Bubba Carpentet Mark Johnsor Allen Williams Allen Williams Bob Hughes Ty Bilderback
1973 1974 1975 1976 1977 1978 1979 1980 1981 1982 1983 1984 1985 1986 1986 1987 1988 1999 1999 1999 1999 1999 1999	8 5 2 2 2 2 2 2 2 4 5 6 7 7 6 8 8 5 7 7 7 7 7 6 6 12 6 6 6 7 7	David Marshal Stan Ley Tommy Nea Greg Snowder John Jenkins Mike Kirklanc Greg Snowder Wally Erwir Ralph Bradbury Arvis Harpet Arvis Harpet Johnny Ray Kevin McReynolds Chris Shaddy Gary Jones Scott Loseke Norm Roberts Norm Roberts Norm Roberts Ralph Kraus Andy Skeels Scott Pose Troy Eklunc Scott Epps Bubba Carpentet Mark Johnsor Allen Williams Bob Hughes Ty Bilderback Jason McConnel
1972 1973 1974 1975 1976 1977 1978 1979 1980 1981 1982 1983 1983 1984 1985 1986 1986 1989 1990 1991	8 5 2 2 2 2 2 2 4 5 6 12 6 7 7 6 8 8 5 7 7 7 7 7 7 6 6 12 6 6 6 6 6 6 6 6 6 6 6 7 7 7 7 7 7 7 7	David Marshal Stan Ley Tommy Nea Greg Snowder John Jenkins Mike Kirkland Greg Snowder Wally Erwir Ralph Bradbury Arvis Harpet Arvis Harpet Johnny Ray Kevin McReynolds Chris Shaddy Gary Jones Scott Loseke Norm Roberts Ralph Kraus Andy Skeels Scott Pose Trog Klund Scott Epps Bubba Carpentet Mark Johnsor Allen Williams Allen Williams Bob Hughes Ty Bilderback

YEAR-BY-YEAR LEADERS ||

1	
7_	4
1	L

1999	3	Jack Welsh
2000	3	Jeff Hoefler
	3	Kyle Washburn
2001	2	Ryan Fox
	2	Kyle Washburn
	2	Andrew Wishy
2002	8	Kirk McConnell
2003	3	Scott Bridges
	3	Clay Goodwin
2004	3	Jake Dugger
	3	Scott Hode
2005	2	Clay Goodwin
	2	Casey Rowlett
2006	3	Craig Gentry
2007	2	Logan Forsythe
	2	Brad Secrist
2008	3	Ben Tschepikow
2009	4	Ben Tschepikow
2010	4	Collin Kuhn
2011	4	Kyle Robinson
2012	3	Derrick Bleeker
	3	Jacob Morris
2013	5	Brian Anderson
2014	3	Brian Anderson
2015	6	Bobby Wernes
2016	3	Jake Arledge
2017	4	Jax Biggers
2018	2	Carson Shaddy
2019	4	Jack Kenley
	4	Casey Martin
2020	1	Christian Franklin
	1	Casey Opitz

Home Rur Year		Diaman
Year 1967	HR 4	Player Bill Brill
1968	3	
1969	8	Randy Marshall Mike Pryor
1970	3	Bill Dorothy
1710	3	Mark Jones
	3	H.A. Scott
1971	6	Greg Palka
1711	6	H.A. Scott
1972	4	Barton Rhoades
1973	4	Mike Kirkland
1974	5	John Jenkins
1975	1	James Andree
1713	1	Jeff Hemm
	1	
	1	Dennis Lundquist
107/	5	Doug Pogue
1976		Bill Montgomery
1977	6	Marc Brumble
1978	6	Tim Lollar
1979	8	John Hennell
	8	Kevin McReynolds
1980	17	Kevin McReynolds
1981	10	Reggie Thomas
1982	6	Gary Jones
1983	6	Mike Robinson
1984	8	Jeff King
	8	Tony Laird
1985	17	Jeff King
1986	17	Jeff King
1987	18	Andy Skeels
1988	13	Greg D'Alexander
1989	9	Troy Eklund
1990	14	Greg D'Alexander
1991	7	Kirk Piskor
1992	10	Scott Epps
1993	7	Allen Williams
1994	6	Steve Taft
	6	Allen Williams
1995	12	Kit Pellow
1996	9	Kenderick Moore
1997	24	Ryan Lundquist
1998	15	Rodney Nye
1999	20	Rodney Nye
2000	9	Brian Kirby
2001	9	Michael Conner
2001	ģ	Brian Kirby
2002	17	Michael Conner
2002	19	Ryan Fox
2004	8	Jake Dugger
2004	8	Danny Hamblin
	8	Haas Pratt
2005	10	Danny Hamblin
2005	17	Danny Hamblin
2006	22	
	14	Danny Hamblin
2008	19	Aaron Murphree
2009		Andy Wilkins
2010	22	Brett Eibner
2011	10	Kyle Robinson
2012	7	Matt Reynolds
2013	4	Brian Anderson
	4	Tyler Spoon
2014	9	Eric Fisher
2015	20	Andrew Benintendi
2016	8	Carson Shaddy
	8	Michael Bernal
	8	Luke Bonfield
2017	20	Chad Spanberger
2018	14	Heston Kjerstad
	14	Casey Martin
2019	17	Heston Kjerstad
2020	6	Heston Kjerstad

Stolen Base		
Year	SB	Player
1967	6	Terry Baker
1968	12	Fredy Washington
1969	10	Mike Pryor
1970	16	David Marshall
1971	15	H.A. Scott
1972	6	Keith Cochran
	6	Stan Ley
	6	Bruce Mitchell
	6	Thurman Smith
1973	10	Thurman Smith
1974	9	James Andree
1975	18	Wally Erwin
1976	13	Michael Watson
1977	17	Hank Thompson
1978	24	Shaun Lacev
1979	19	Larry Wallace
1980	20	Todd Zacher
1981	20	Don Carter
1701	20	Todd Zacher
1982	35	Gary Jones
1983	42	Scott Loseke
1984	27	Jim Ward
1985	15	Mike Loggins
1986	17	Darin Hernandez
1987	26	Dan Campbell
1988	20	Scott Pose
1989	28	Scott Pose
1990	26	Mark Johnson
1991	23	Mark Johnson
1992	29	Allen Williams
1993	18	Allen Williams
1994	24	Kenderick Moore
1995	32	Jeff Parsons
1996	29	Kenderick Moore
1997	21	Jason McConnell
1998	19	Eric Hinske
1999	35	Joe Jester
2000	19	Jack Welsh
2001	13	Michael Conner
2002	13	Scott Bridges
2003	13	Scott Bridges
2004	24	Scott Bridges
2005	22	Scott Bridges
2006	16	Craig Gentry
2007	18	Logan Forsythe
2008	11	Logan Forsythe
2009	17	Ben Tschepikow
2010	17	Collin Kuhn
2011	24	Tim Carver
2012	16	Matt Reynolds
2013	8	Matt Vinson
2014	17	Andrew Benintendi
2015	24	Andrew Benintendi
2016	7	Jake Arledge
2017	7	Jake Arledge
2018	8	Casev Martin
2019	19	Trevor Ezell
2020	6	Casey Martin
LULU	•	cusey martin

PITCHING (min. 20% team games)

	• (0 /0 000 9
Victories		
Year	Wins	Player
1967	8	Butch Hopkins
1968	3	Joe Fair
	3	Stephan Reagan
1969	7	Jerry Blackwood
1970	6	Terry Verhage
	6	Bill Wyles
1971	7	Terry Verhage
1972	6	Larry Paulsen
1973	5	Tim Brewer
	5	Larry Paulsen
1974	5	Gerald Hannahs
	5	Dennis Pugh
1975	5	Warren Hemm
	5	Richard Miller
1976	8	Warren Hemm
1977	8	Mark McClain
1978	6	Tim Lollar
1979	13	Rich Erwin
1980	13	Steve Krueger
1981	11	Scott Tabor
1982	7	Ed Myers
1983	10	Charlie Corbell
1984	8	Kevin Campbell
1985	11	Fred Farwell
1986	9	Steve Parker
1987	11	John Cebuhar
1988	11	Bobby Edwards
1989	10	Dennis Fletcher
	10	Mike Oquist
1990	10	Doug Bennett
1991	6	Doug Bennett
	6	Brian Cook
1992	8	Scott Brocail
1993	9	Brian Cook
1994	8	Scott Cunningham
1995	9	Alan Mahaffey
1996	10	Matt Carnes
1997	7	Matt Carnes
	7	Lance Franks
1998	10	David Walling

1999	10	David Walling
2000	4	Gary Hogan Jr.
	4	Cliff Lee
2001	4	Scott Roehl
2002	7	Charlie Isaacson
2003	8	Scott Roehl
2004	10	Charley Boyce
	10	Jay Sawatski
2005	11	Charley Boyce
2006	9	Nick Schmidt
2007	11	Nick Schmidt
2008	5	Cliff Springston
2009	9	Dallas Keuchel
2010	9	Drew Smyly
2011	10	DJ Baxendale
2012	8	DJ Baxendale
	8	Ryne Stanek
2013	10	Ryne Stanek
2014	9	Chris Oliver
2015	7	Jackson Lowery
2016	5	Dominic Taccolini
2017	8	Blaine Knight
2018	14	Blaine Knight
2019	12	Isaiah Campbell
2020	2	Connor Noland
	2	Patrick Wicklander

ERA

	Pitched	
Year	IP	Player
1967	68.2	Butch Hopkins
1968		not available
1969	66.0	Butch Hopkins
1970	76.0	Terry Verhage
1971	75.0	Terry Verhage
1972	84.2	Larry Paulsen
1973	48.0	Larry Paulsen
1974	68.1	Gerald Hannahs
1975	74.0	Richard Miller
1976	90.0	Warren Hemm
1977	76.2	Mark McClain
1978	79.1	David Rhodes
1979	124.0	Rich Erwin
1980	96.0	Steve Krueger
1981	109.2	Scott Tabor
1982	80.2	Charlie Corbell
1983	115.2	Charlie Corbell
1984	86.1	Kevin Campbell
1985	120.2	Fred Farwell
1986	101.2	Kevin Campbell

1987	115.2	John Cebuhar
1988	93.2	Bobby Edwards
1989	109.0	Mike Oquist
1990	96.0	Doug Bennett
1991	60.0	Phillip Stidham
1992	92.2	Scott Brocail
1993	97.0	Brent Birch
1994	116.1	Scott Cunningham
1995	100.0	Alan Mahaffey
1996	117.0	Matt Carnes
1997	96.1	Matt Carnes
1998	103.1	David Walling
1999	121.1	David Walling
2000	65.0	Gary Hogan Jr.
2001	82.0	Charlie Isaacson
2002	90.1	Charlie Isaacson
2003	93.1	Jarrett Gardner
2004	115.1	Charley Boyce
2005	122.1	Charley Boyce
2006	116.2	Nick Schmidt
2007	124.0	Nick Schmidt
2008	87.2	Cliff Springston
2009	108.0	Dallas Keuchel
2010	103.0	Drew Smyly
2011	85.1	DJ Baxendale
2012	107.0	DJ Baxendale
2013	97.1	Ryne Stanek
2014	94.0	Trey Killian
2015	87.0	Trey Killian
	87.0	Keaton McKinney
2016	72.0	Dominic Taccolini
2017	91.0	Trevor Stephan
2018	112.1	Blaine Knight
2019	118.1	Isaiah Campbell
2020	18.0	Connor Noland

Strikeouts		
Year	S0	Player
1967	91	Butch Hopkins
1968		not available
1969	65	Butch Hopkins
1970	59	Terry Verhage
1971	55	Terry Verhage
1972	78	Larry Paulsen
1973	48	Larry Paulsen
1974	83	Gerald Hannahs
1975	75	Richard Miller
1976	66	Warren Hemm
1977	53	David Rhodes
1978	73	David Rhodes
979	75	Rich Erwin
980	74	Steve Krueger
981	65	Scott Tabor
982	76	Darrell Akerfelds
983	51	Les Lancaster
984	61	Kevin Campbell
985	90	Fred Farwell
1986	72	Kevin Campbell
1987	106	John Cebuhar
988	76	Bobby Edwards
989	93	Mike Oquist
1990	86	Doug Bennett
1991	56	Matt Wagner
1992	63	Scott Brocail
1993	84	Brent Birch
1994	87	Scott Cunningham
1995	111	Matt Carnes
1996	105	Matt Carnes
1997	85	Matt Carnes
1998	128	David Walling
1999	155	David Walling
2000	77	Cliff Lee
2001	63	Charlie Isaacson
2002	62	Gary Hogan, Jr.
2003	59	Charley Boyce
2004	86	Jay Sawatski
2005	89	Nick Schmidt
2006	145	Nick Schmidt
2007	128	Jess Todd
2008	76	Justin Wells
2009	79	Mike Bolsinger
2010	114	Drew Smyly
2011	77	DJ Baxendale
2012	96	DJ Baxendale
2013	79	Ryne Stanek
2014	68	Jalen Beeks
2015	89 66	Zach Jackson Zach Jackson
2016 2017	120	Zach Jackson Trevor Stephan
2017	102	
		Blaine Knight
2019 2020	125 19	Isaiah Campbell
2020	17	Connor Noland

Bold denotes Arkansas modern-era record (since 1967).

A || ARKANSAS VS. ALL OPPONENTS

Onnonent	c	w		Win%	^UA	^OPP	Homo	Away	Nov	Opponent	c	w		Win0/-	Alla	AODD	Homo	Away	Neu
Opponent Abilene Christian	2 2	2 2	0 0	1.000	15	4	2-0	0-0	Neu. 0-0	Opponent Navy	2 2	2 2	0	Win% 1.000	^UA	^0PP 5	0-0	0-0	Neu. 2-0
Air Force Alabama	2 91	43	1 48	.500 .473	18 500	2 512	0-0 24-18	0-0 16-25	1-1 3-5	Nebraska Nebraska-Kearney	21 2	10 1	11	.476 .500	111 5	112 4	8-7 1-1	1-3 0-0	1-1 0-0
Alabama A&M	2	2	0	1.000	33	2	2-0	0-0	0-0	Nevada	1	1	0	1.000	10	2	1-0	0-0	0-0
Albany Alcorn State	3	3	0	1.000 1.000	9 23	0 6	1-0 3-0	0-0 0-0	0-0 0-0	New Mexico New Mexico State	9	2	2	.778 1.000	43 16	24 7	3-1 0-0	1-0 1-0	3-1 1-0
American Christian Appalachian State	4	1	3	.250 1.000	3 27	9 11	1-3 3-0	0-0 0-0	0-0 0-0	New Orleans Nicholls State	5 1	3	2	.600	30 3	18 5	3-0 0-0	0-1 0-1	0-1 0-0
Arizona	7	3	4	.429	34	31	0-0	1-2	2-2	North Carolina	1	1	0	1.000	7	3	0-0	0-0	1-0
Arizona State Arkansas-Pine Bluff	11 1	3 1	8 0	.273 1.000	47 16	64 4	2-0 1-0	0-5 0-0	1-3 0-0	North Dakota North Dakota State	3	3	0	1.000 1.000	36 20	7	3-0 2-0	0-0 0-0	0-0 0-0
Auburn	93	46	47	.495	568	567	24-18	18-24	4-5	Northeastern State	27	25	2	.926	219	77	25-2	0-0	0-0
Baker Ball State	8	7	1	.875 .667	65 21	18 10	7-1 2-1	0-0 0-0	0-0 0-0	Northern Colorado Northern Illinois	8	7	1	.875 1.000	61 34	28 10	7-1 3-0	0-0 0-0	0-0 0-0
Baylor Belhaven	67 3	38 2	29 1	.567 .667	388 10	320 11	22-7 0-0	14-19 2-1	2-3 0-0	Northern Iowa North Texas	5 11	5 11	0	1.000 1.000	62 110	9 15	5-0 11-0	0-0 0-0	0-0 0-0
Benedictine	1	1	0	1.000	9	0	1-0	0-0	0-0	Northwestern State	21	18	3	.857	161	91	10-2	5-1	3-0
Binghamton Bryant	3 5	3	0	1.000	15 40	3 21	3-0 3-0	0-0 0-0	0-0 1-1	Northwest Mo. State* Northwood Institute	11 1	9	1	.864 1.000	79 9	43 1	9-1-1 1-0	0-0 0-0	0-0 0-0
Bucknell	5	5	0	1.000	69	14	3-0	0-0	2-0	Notre Dame	3	2	1	.667	16	13	1-0	0-0	1-1
Buena Vista BYU	22	14	8	.636 .667	149 18	111 7	13-8 2-0	0-0 0-0	1-0 0-1	Ohio State Oklahoma	1 26	14	0 12	1.000 .538	8 155	6 129	0-0 6-2	0-0 7-9	1-0 1-1
California	9	4	5	.444	45	46	2-1	2-3	0-1	Oklahoma Baptist	9	6	3	.667	45	40	4-2	2-1	0-0
Cal Poly Cal State Fullerton	4	0 1	1	.000 .250	3 26	4 27	0-0 0-0	0-0 0-0	0-1 1-3	Oklahoma Christian Oklahoma City	24	1 23	0	1.000 .958	14 217	4 82	1-0 15-0	0-0 8-1	0-0 0-0
Cal State Northridge Carthage*	3	3	0	1.000 .750	22 10	12 3	3-0 1-0-1	0-0 0-0	0-0	Oklahoma State Ole Miss	43 99	18 51	25 48	.419 .515	245 582	296 521	9-9 24-22	7-10 21-21	2-6 6-5
Centenary	40	32	8	.800	363	181	20-4	12-4	0-0	Omaha	2	0	2	.000	10	15	0-2	0-0	0-0
Central Connecticut St. Central Michigan	1 5	1 5	0	1.000	11 30	5 12	1-0 5-0	0-0 0-0	0-0 0-0	Oral Roberts Oregon State	105 5	70 3	35 3	.667 .500	718 16	482 19	39-14 0-0	28-20 0-0	3-1 3-3
Central Missouri	9	9	0	1.000	89	38	9-0	0-0	0-0	Pacific	1	0	1	.000	3	4	0-0	0-0	0-1
Central Oklahoma Charlotte	4	2	0	1.000 .500	6 25	2 14	1-0 1-0	0-0 0-1	0-0 1-1	Pacific Lutheran Penn State	1	1	0	1.000	8	1	0-0 0-0	0-0 0-0	1-0 1-0
Clemson	6	3	3	.500	34	40	0-1	1-2	2-0	Pepperdine Bitteburg State	2	1	1	.500	8	8	0-0	0-0	1-1
Coastal Carolina Colorado	2	2	0	.333 1.000	16 25	22 4	1-2 2-0	0-0	0-0 0-0	Pittsburg State Princeton	15 1	15 1	0	1.000 1.000	111 6	27 2	11-0 1-0	4-0 0-0	0-0 0-0
Creighton Dallas Baptist	15 19	10 12	5 7	.667 .632	78 131	46 98	5-1 10-5	5-4 1-0	0-0 1-2	Rice* Rhode Island	61 3	42 2	18 1	.697 .667	337 8	220 7	23-4-1 2-1	16-11 0-0	3-3 0-0
Dayton	2	2	0	1.000	29	1	2-0	0-0	0-0	Saint Louis	9	9	0	1.000	127	46	8-0	1-0	0-0
Delaware Delaware State	3	3	0	1.000	22 24	15 2	1-0 3-0	0-0 0-0	2-0 0-0	Sam Houston State San Diego	2	2	0	1.000	10 6	5 7	0-0 0-0	0-0 0-1	2-0 0-0
Delta State	5	2	3	.400	27	38	0-0	2-3	0-0	San Diego State	10	9	i	.900	59	27	4-0	4-1	1-0
Drake Eastern Illinois	6 34	5 32	1	.833 .941	39 312	27 85	5-1 32-2	0-0 0-0	0-0 0-0	San Francisco San Jose State	2	0	1	.000 1.000	1 19	2 12	0-0 0-0	0-0 2-0	0-1 0-0
Eastern Kentucky	1	1 14	0	1.000 .933	20 104	13 48	0-0 7-0	0-0 0-0	1-0	Santa Clara	1	1 8	0	1.000 .889	10 81	3 24	0-0 8-1	0-0 0-0	1-0 0-0
Eastern Michigan East Texas Baptist	15 2	0	2	.000	104	6	0-0	0-0	7-1 0-0	School of the Ozarks Siena	3	3	0	1.000	41	11	3-0	0-0	0-0
Eckerd Emporia State	1	1	0 5	1.000 .615	8 109	2 91	0-0 5-1	0-0 2-4	1-0 1-0	SIU-Edwardsville SMU	2 26	1 22	1	.500 .846	9 135	8 71	1-1 11-0	0-0 11-4	0-0 0-0
Evangel	20	20	0	1.000	166	33	12-0	8-0	0-0	South Alabama	8	5	3	.625	57	32	3-3	2-0	0-0
Evansville Florida	11 64	9 32	2 32	.818 .500	78 356	42 324	9-2 13-11	0-0 12-18	0-0 7-3	South Carolina South Dakota	76	42 6	34 0	.553 1.000	446 48	432 6	22-12 6-0	14-16 0-0	6-6 0-0
Florida Southern	3	2	1	.667	21	9	0-0	2-1	0-0	South Dakota State	4	3	1	.750	56	10	3-1	0-0	0-0
Florida State Fordham	6 1	5 0	1	.833	34 5	24 8	2-0 0-0	3-0 0-0	0-1 0-1	SE Missouri State SE Oklahoma State	11 2	6	5	.545 1.000	67 78	52 41	6-5 6-0	0-0 0-0	0-0 0-0
Fresno State George Mason	1 2	1 2	0	1.000 1.000	6 17	4	0-0 0-0	1-0 0-0	0-0 2-0	Southern California Southern Illinois	7	4	3	.571 .333	35 28	39 54	2-1 3-6	2-1 0-0	0-1 0-0
George Washington	3	3	0	1.000	25	14	0-0	0-0	3-0	Southern Miss	13	5	8	.385	73	89	3-1	2-7	0-0
Georgia Georgia Tech	58	34 1	24 2	.586 .333	384	288 10	20-7 0-0	13-15 0-0	1-2 1-2	Southwest Baptist SW (Okla.) State	18 4	18 1	0	1.000 .250	244 15	45 21	18-0 1-3	0-0 0-0	0-0 0-0
Gonzaga	12	7	5	.583	61	65	6-3	0-1	1-1	Stanford	4	1	3	.250	14	21	0-0	0-1	1-2
Grambling State Grand Canyon	7 4	7 4	0	1.000 1.000	72 33	25 13	7-0 4-0	0-0 0-0	0-0 0-0	St. Cloud State* St. Edwards	3	2	0	.833 .500	34 15	30 14	2-0-1 0-0	0-0 0-1	0-0 1-0
Hawaii	8	4	4	.500	51 31	46 19	0-0 0-0	4-4 3-1	0-0	Stephen F. Austin	7	7 4	0	1.000	66 38	21	6-0	0-0 0-0	1-0 1-0
Hawaii Pacific Houston	65	38	27	.750 .585	383	315	17-7	14-16	7-4	St. John's St. Mary's (Texas)	4	2	2	1.000 .500	13	18 8	3-0 0-0	2-2	0-0
Illinois Illinois-Chicago	3	3	0	1.000 .875	33 63	12 35	2-0 7-1	0-0 0-0	1-0 0-0	St. Olaf Stony Brook	2	2	0	1.000 1.000	15 22	3	2-0 3-0	0-0 0-0	0-0 0-0
Illinois State	7	5	2	.714	73	41	5-2	0-0	0-0	TCU	66	47	19	.712	423	321	27-2	19-17	1-0
Indiana Indiana State	2 15	1	1	.500 .733	8 89	16 68	1-0 9-3	0-0 2-1	0-1 0-0	Tennessee Texas	63 88	36 32	27 56	.571 .364	423 390	343 574	19-10 14-15	14-16 14-29	3-1 4-12
lowa	2	2	0	1.000	33	10	1-0	0-0	1-0	Texas A&M	86	43	43	.500	438	435	19-20	21-21	3-2
Iowa State Kansas	11 48	11 36	0 12	1.000 .750	116 352	34 215	11-0 33-9	0-0 3-3	0-0 0-0	Texas-Arlington Texas Lutheran	8	7	1 2	.875 .333	53 12	20 14	0-0 0-0	4-1 1-1	3-0 0-1
Kansas State	50	30	20	.600	347	243	28-14	0-5 0-0	2-1	Texas-Pan American	20	5	15	.250	71	100	1-0	4-11	0-4
Kent State Kentucky	4 70	3 44	1 26	.750 .629	30 493	17 384	2-1 23-10	19-14	1-0 2-2	Texas-San Antonio Texas State	13 1	10 1	3 0	.769 1.000	103 6	53 5	4-1 1-0	6-2 0-0	0-0 0-0
Lamar Le Moyne	8	5 2	3	.625 .667	57 15	46 13	5-1 1-0	0-0 0-0	0-2 1-1	Texas Tech Texas Wesleyan	61 7	46 6	15	.754 .857	491 60	317 34	22-6 6-1	20-7 0-0	4-2 0-0
Liberty	1	1	0	1.000	3	2	0-0	0-0	1-0	Trinity	4	2	2	.500	21	36	0-0	2-1	0-1
Lincoln Little Rock	2 1	2 0	0 1	1.000 .000	18 7	2 17	2-0 0-1	0-0 0-0	0-0	Troy Truman State	6	5 2	1	.833 1.000	64 28	31 13	3-0 1-0	2-1 0-0	0-0 1-0
Long Beach State	13	6	7	.461	73	83	4-3	2-4	0-0	Tulane	3	2	1	.666	13	3	0-0	1-1	1-0
Louisiana College Louisiana-Lafayette	1 5	0	1	.000 .200	5 22	12 32	0-0 1-0	0-1 0-2	0-0 0-2	Tulsa UCF	41 1	20 0	21 1	.488	221 5	211 9	13-7 0-0	7-14 0-0	0-0 0-1
Louisiana Tech	31	25	6	.806	251	133	13-2	7-3	5-1	UCLA	2	0	2	.000	7	11	0-2	0-0	0-0
Loyola (La.) Loyola Marymount	2	0	2	.000 .500	11 18	20 25	0-0 2-1	0-2 0-0	0-0 0-1	ULM Union	19 4	12 1	7	.632 .250	128 11	93 18	7-1 1-1	5-5 0-2	0-1 0-0
LSU	108	34 4	74	.315	521	743 9	18-25 4-0	12-36	4-13	UNLV	5	1	4	.250	30	36 17	1-1 2-1	0-3	0-0
Lubbock Christian Luther	4	4	0	1.000 1.000	47 34	9	4-0	0-0 0-0	0-0 0-0	Upper Iowa Utah	3	2	0	.667 1.000	16 18	7	3-0	0-0 0-0	0-0 0-0
Maine Maryland	1	1	0	1.000	14 6	0 13	0-0 0-0	0-0 0-0	1-0 0-1	UT Martin Valparaiso	1	1	0	1.000 .750	6 27	2 19	1-0 3-1	0-0 0-0	0-0 0-0
Memphis*	40	26	13	.667	240	176	12-3	11-8-1	2-3	Vanderbilt	61	32	29	.525	351	329	18-11	14-13	0-5
Miami (Fla.) Miami (Ohio)	5 6	0	5 0	.000 1.000	8 23	23 13	0-0 5-0	0-3 0-0	0-2 1-0	Villanova Virginia	3 4	3	0	1.000 .250	41 9	7 20	3-0 0-0	0-0 0-2	0-0 1-1
Mankato State	4	3	1	.750	11	11	3-1	0-0	0-0	Washington	1	0	1	.000	2	5	0-0	0-0	0-1
McNeese State Middle Tennessee	9	6 1	3	.667 1.000	53 10	42 7	4-3 0-0	2-0 0-0	0-0 1-0	Washington State Western Illinois	10 12	7 11	3 1	.700 .917	55 94	48 36	5-2 11-1	0-0 0-0	2-1 0-0
Minnesota	10	7	3	.700	59	53	4-0	2-2	1-1	Western Kentucky	2	2	0	1.000	13	5	2-0	0-0	0-0
Mississippi College Mississippi State	4 105	2 49	2 56	.500 .467	20 608	10 624	0-0 25-18	2-2 16-29	0-0 9-9	Western Michigan West Texas State	9	7 0	2	.778 .000	99 7	54 9	2-0 0-0	0-0 0-0	5-2 0-2
Miss. Valley State	10	10	0	1.000	104	10	8-0	0-0	2-0	West Virginia	1	1	0	1.000	7	2	0-0	0-0	1-0
Missouri Missouri Southern*	35 46	21 44	14 1	.600 .967	199 471	226 145	11-4 43-0-1	9-6 1-1	1-4 0-0	Wichita State William Carey	43	21	22 1	.488	214	227 1	13-2 0-0	7-17 0-1	1-3 0-0
Missouri State	81	55	26	.679	533	384	36-13	19-12	0-1	William Jewell	13	10	3	.769	79	37	10-3	0-0	0-0
Missouri-St. Louis Missouri Valley	2	2	0	1.000	25 7	4 1	2-0 1-0	0-0 0-0	0-0 0-0	Wisconsin Wisconsin-Milwaukee	9	8 9	1	.889 1.000	72 103	12 32	7-1 9-0	0-0 0-0	1-0 0-0
Missouri Western	18	17	1	.944	157	37	17-1	0-0	0-0	Wisconsin-Osh Kosh	10	9	1	.900	88	31	9-1	0-0	0-0
Morningside Murray State	2 2	1 2	0	.500 1.000	41 12	17 5	1-1 2-0	0-0 0-0	0-0 0-0	Wright State Yankton	3 5	3 5	0	1.000 1.000	21 26	11 11	3-0 5-0	0-0 0-0	0-0 0-0
.,	-	_	-			-			- •		_		_						

 $^{^{*}}$ - includes one tie (Arkansas has six ties in program history)] ^ - runs | **Bold** indicates 2021 opponent Records since the 1960 season

	W	Fayetteville, Ark.	4/8/09	8-4	W	Fayetteville, Ark.	3/17/12	ĺ		CHRISTIAN	HENE
7-6 (L	Tempe, Ariz.+	6/12/10	7-4	W	Fayetteville, Ark.	3/18/12			eries Record: 2-0	
7-5 (L	Tempe, Ariz.+	6/13/10	3-1	W	Tuscaloosa, Ala.	4/4/13			Fayetteville, Ark.: 2-0	cord in
13	L	Tempe, Ariz.+	6/5/11	6-0	W	Tuscaloosa, Ala.	4/5/13	SCORE	W/L	SITE	TE
:	L L	Surprise, Ariz.	2/28/13	5-0	L	Tuscaloosa, Ala.	4/6/13	4-3	W	Fayetteville, Ark.	/71
	L	Surprise, Ariz.	3/2/13	17-9 2-1	W	Fayetteville, Ark. Fayetteville, Ark.	3/21/14 3/22/14	11-1	W	Fayetteville, Ark.	/71
		AC DINE DIVIE	ADVANC	1-0	W	Fayetteville, Ark.	3/23/14				
		CAS-PINE BLUFF eries Record: 1-0		5-1	W	Tuscaloosa, Ala.	4/30/15				R FOR
		Fayetteville, Ark.: 1-0		8-4	W	Tuscaloosa, Ala.	5/1/15			eries Record: 1-1	
		•		4-0	W	Tuscaloosa, Ala.	5/2/15			Neutral Sites: 1-1	cord at
SCO	W/L	SITE	DATE	8-6	L	Fayetteville, Ark.	5/13/16	SCORE	W/L	SITE	TE
16-4	W	Fayetteville, Ark.	4/16/19	10-4	L	Fayetteville, Ark.	5/14/16	1-0	L	San Antonio, Texas	6/68
				7-4 7-1	W	Fayetteville, Ark. Tuscaloosa, Ala.	5/15/16 3/31/17	18-1	W	Arlington, Texas	5/02
			AUBURN	7-1	L	Tuscaloosa, Ala.	4/1/17				
		eries Record: 46-47 Fayetteville, Ark.: 24-18		8-5	W	Tuscaloosa, Ala.	4/2/17			ries Record: 43-48	ABAM.
		Auburn, Ala.: 18-24		7-3	W	Fayetteville, Ark.	4/27/18			Fayetteville, Ark.: 24-18	
		Neutral Sites: 4-5		7-4	W	Fayetteville, Ark.	4/28/18			Tuscaloosa, Ala.: 16-25	
500	w/ı	CITE	DATE	9-7	W	Fayetteville, Ark.	4/29/18			Neutral Sites: 3-5	cord at
SCO	W/L W	SITE Fayetteville, Ark.	DATE 4/11/92	12-3	W	Tuscaloosa, Ala.	3/22/19	SCORE	W/L	SITE	TE
1	W	Fayetteville, Ark.	4/11/92	10-0	L	Tuscaloosa, Ala.	3/23/19	11-2	VV/L	Fayetteville, Ark.	/92
14	L	Fayetteville, Ark.	4/12/92	10-2	W	Tuscaloosa, Ala.	3/24/19	4-3	Ĺ	Fayetteville, Ark.	/92
	W	Auburn, Ala.	4/17/93			IA ACM	ALADAL	7-3	W	Fayetteville, Ark.	/92
	Ľ	Auburn, Ala.	4/17/93			ries Record: 2-0	ALABAM Overall Se	4-2	Ĺ	Tuscaloosa, Ala.	/93
1	L	Auburn, Ala.	4/18/93			Fayetteville, Ark.: 2-0		8-1	W	Tuscaloosa, Ala.	/93
	L	Baton Rouge, La.!	5/21/93			,		10-1	L	Tuscaloosa, Ala.	/93
	W	Fayetteville, Ark.	4/15/94	SCORE	W/L	SITE	DATE	6-5	W	Fayetteville, Ark.	/94
(L	Fayetteville, Ark.	4/16/94	20-2	W	Fayetteville, Ark.	3/12/13	14-6	W	Fayetteville, Ark.	/94
10	W	Fayetteville, Ark.	4/17/94	13-0	W	Fayetteville, Ark.	3/13/13	7-3	W	Fayetteville, Ark.	/94 /05
	L	Oxford, Miss.! Auburn, Ala.	5/19/94 4/14/95			,	ALDAM	12-4 9-3	W	Tuscaloosa, Ala. Tuscaloosa, Ala.	/95 /95
	L	Auburn, Ala.	4/15/95			eries Record: 1-0	ALBANY	7-4	L VV	Tuscaloosa, Ala.	/95
1	Ĺ	Auburn, Ala.	4/16/95			Fayetteville, Ark.: 1-0		5-2	W	Starkville, Miss.!	9/95
	W	Fayetteville, Ark.	4/13/96			rayetteville, Ark 1 0		8-7	Ü.	Starkville, Miss.!	0/95
Ç	W	Fayetteville, Ark.	4/13/96	SCORE	W/L	SITE	DATE	9-3	W	Fayetteville, Ark.	/96
	L	Fayetteville, Ark.	4/14/96	9-0	W	Fayetteville, Ark.+	6/1/07	7-3	L	Fayetteville, Ark.	/96
1	L	Auburn, Ala.	4/18/97					3-2	L	Fayetteville, Ark.	/96
9	W	Auburn, Ala.	4/19/97				ALCORN	11-10	L	Tuscaloosa, Ala.	5/97
12	L	Auburn, Ala.	4/20/97			eries Record: 3-0		13-2	L	Tuscaloosa, Ala.	6/97
	L	Columbus, Ga.!	5/14/97			Fayetteville, Ark.: 3-0	Record III	11-8	W	Fayetteville, Ark.	/98
1	L	Fayetteville, Ark.	4/10/98	SCORE	W/L	SITE	DATE	9-1	L	Fayetteville, Ark.	/98
(L	Fayetteville, Ark.	4/11/98	9-1	W	Fayetteville, Ark.	4/16/08	5-3	L	Fayetteville, Ark.	/98
4	W L	Fayetteville, Ark.	4/12/98 5/17/98	3-2	W	Fayetteville, Ark.	3/14/17	8-3 15-8	L	Tuscaloosa, Ala. Tuscaloosa, Ala.	3/99
1	L	Hoover, Ala.! Auburn, Ala.	3/12/99	11-3	W	Fayetteville, Ark.	3/15/17	9-8	L	Tuscaloosa, Ala.	5/99
20	W	Auburn, Ala.	3/13/99					9-3	L I	Hoover, Ala.!	3/99
13	L L	Auburn, Ala.	3/14/99			AN CHRISTIAN		6-5	Ĺ	Fayetteville, Ark.	4/00
3-2	L	Hoover, Ala.!	5/20/99			eries Record: 1-3 Fayetteville, Ark.: 1-3		8-7	L	Fayetteville, Ark.	5/00
9	W	Hoover, Ala.!	5/22/99			rayetteville, Ark i 3	Necoru III	9-8	L	Fayetteville, Ark.	6/00
9	W	Hoover, Ala.!	5/22/99	SCORE	W/L	SITE	DATE	11-6	L	Tuscaloosa, Ala.	1/01
1	L	Fayetteville, Ark.	3/17/00	6-0	L	Fayetteville, Ark.	4/21/75	10-9	L	Tuscaloosa, Ala.	2/01
10	L	Fayetteville, Ark.	3/18/00	2-1	L	Fayetteville, Ark.	4/21/75	8-6	L	Tuscaloosa, Ala.	3/01
2	L	Fayetteville, Ark. Auburn, Ala.	3/19/00 4/13/01	2-0 1-0	W	Fayetteville, Ark. Fayetteville, Ark.	4/27/76 4/27/76	9-5 10-0	L W	Fayetteville, Ark. Fayetteville, Ark.	2/02 3/02
1	L I	Auburn, Ala.	4/14/01	1-0	L	rayetteville, ATK.	4/21/10	4-1	L	Fayetteville, Ark.	4/02
10	L	Auburn, Ala.	4/15/01			CHIAN STATE	ΔΡΟΛΙΛ	10-2	L	Tuscaloosa, Ala.	5/03
18	W	Fayetteville, Ark.	5/17/02			eries Record: 3-0		6-3	Ĺ	Tuscaloosa, Ala.	6/03
	L	Fayetteville, Ark.	5/18/02			Fayetteville, Ark.: 3-0		14-2	Ĺ	Tuscaloosa, Ala.	7/03
	W	Fayetteville, Ark.	5/19/02		w/ı	,		6-3	L	Fayetteville, Ark.	/04
	W	Hoover, Ala.!	5/23/02	SCORE 12-2	W/L W	SITE Favottovillo Ark	2/14/14	7-2	W	Fayetteville, Ark.	/04
(W	Auburn, Ala.	4/18/03	12-2 7-6	W	Fayetteville, Ark. Fayetteville, Ark.	2/14/14 2/15/14	11-6	W	Fayetteville, Ark.	/04
1	W	Auburn, Ala.	4/19/03	8-3	W	Fayetteville, Ark.	2/15/14	5-4 5-2	W	Tuscaloosa, Ala.	3/05
!	L W	Auburn, Ala. Fayetteville, Ark.	4/20/03	0.5	••	. a josse vine, rin.	_, 10, 17	5-2 3-2	L W	Tuscaloosa, Ala.	1/05 5/05
-	W	Fayetteville, Ark.	5/21/04 5/22/04			4	ARIZON	3-2 5-4	W L	Tuscaloosa, Ala. Hoover, Ala.!	6/05 5/05
15	W	Fayetteville, Ark.	5/22/04			ries Record: 3-4		4-3 (11)	W	Fayetteville, Ark.	/06
1,	L	Auburn, Ala.	4/1/05			Tucson, Ariz.: 1-2	Record in	13-6	W	Fayetteville, Ark.	/06
	Ĺ	Auburn, Ala.	4/2/05			Neutral Sites: 2-2	Record at	5-3	W	Fayetteville, Ark.	06
3	W	Auburn, Ala.	4/3/05	SCORE	W/L	SITE	DATE	4-3	Ĺ	Hoover, Ala.!	5/06
(W	Fayetteville, Ark.	5/18/06	10-3	W	Omaha, Neb.+	6/3/79	10-0	L	Tuscaloosa, Ala.	/07
10	W	Fayetteville, Ark.	5/19/06	12-11	L	Tucson, Ariz.	2/18/88	12-5	W	Tuscaloosa, Ala.	/07
1	W	Fayetteville, Ark.	5/20/06	4-3	L	Tucson, Ariz.	2/19/88	9-5	L	Tuscaloosa, Ala.	/07
1	W	Auburn, Ala.	4/27/07	7-2	W	Tucson, Ariz.	2/20/88	6-0	W	Hoover, Ala.!	3/07
1	L W	Auburn, Ala.	4/28/07	7-2	L	Omaha, Neb.+	6/19/04	11-7	L	Fayetteville, Ark.	80
	L	Auburn, Ala. Fayetteville, Ark.	4/29/07 4/4/08	3-0	L	Frisco, Texas	3/3/17	11-6 5-4	W	Fayetteville, Ark. Fayetteville, Ark.	'08 '08
	W	Fayetteville, Ark.	4/5/08	1-0	W	San Diego, Calif.	2/21/18	2-1	L L	Tuscaloosa, Ala.	/09
12-10 (L	Fayetteville, Ark.	4/6/08			A CTATE	401701	8-6	Ĺ	Tuscaloosa, Ala.	/09
12 10 (W	Auburn, Ala.	3/20/09			A STATE eries Record: 3-8	ARIZONA Overall Se	6-5	Ĺ	Tuscaloosa, Ala.	/09
10	W	Auburn, Ala.	3/21/09			Fayetteville, Ark.: 2-0		9-8	W	Fayetteville, Ark.	6/10
12	W	Auburn, Ala.	3/22/09			Tempe, Ariz.: 0-5	Record in	4-3	W	Fayetteville, Ark.	7/10
9	W	Fayetteville, Ark.	4/30/10			Neutral Sites: 1-3		10-5	W	Fayetteville, Ark.	8/10
	L	Fayetteville, Ark.	5/1/10	SCORE	W/L	SITE	DATE	5-3	L	Tuscaloosa, Ala.	/11
1:	L	Fayetteville, Ark.	5/2/10	1-0	W	Waterbury, Conn.+	5/29/89	5-3	L	Tuscaloosa, Ala.	/11
6-5	W	Auburn, Ala.	3/18/11	8-4	L.	Wichita, Kan.+	5/21/98	4-3	W	Tuscaloosa, Ala.	/11
	L	Auburn, Ala.	3/19/11	6-5	L	Tempe, Ariz.	3/11/08	7-4	L	Hoover, Ala.!	5/11
2-2 (L	Auburn, Ala.	3/20/11	7-4	Ĺ	Tempe, Ariz.	3/12/08	4-1	W	Hoover, Ala.!	/11
3-2 (L	Fayetteville, Ark.	5/10/12	7-3	W	Fayetteville, Ark.	4/7/09	4-3 (12)	W	Fayetteville, Ark.	/12

A	SERIES HISTORY
---	----------------

5/11/12	Fayetteville, Ark.	W	5-4
5/12/12	Fayetteville, Ark.	L	12-5
5/16/13	Auburn, Ala.	L	3-0
5/17/13	Auburn, Ala.	W	1-0
5/1/8/13	Auburn, Ala.	L	11-6
4/25/14	Fayetteville, Ark.	L	2-1
4/26/14	Fayetteville, Ark.	W	4-3 (10)
4/26/14	Fayetteville, Ark.	L	7-2
4/3/15	Auburn, Ala.	W	10-7
4/4/15	Auburn, Ala.	L	3-2
4/5/15	Auburn, Ala.	W	6-4
3/25/16	Fayetteville, Ark.	W	3-2
3/26/16	Fayetteville, Ark.	W	14-7
3/27/16	Fayetteville, Ark.	W	3-1
4/21/17	Auburn, Ala.	L	15-2
4/22/17	Auburn, Ala.	W	7-3
4/23/17	Auburn, Ala.	L	11-6
5/25/17	Hoover, Ala.!	W	12-0 (7)
4/6/18	Fayetteville, Ark.	W	2-1
4/7/18	Fayetteville, Ark.	W	13-2
4/8/18	Fayetteville, Ark.	W	5-4
4/5/19	Auburn, Ala.	L	6-3
4/5/19	Auburn, Ala.	W	9-6 (15)
4/6/19	Auburn, Ala.	W	8-0

$D\Lambda$	v	_	מ
DA	n		π

Overall Series Record: 7-1 Record in Fayetteville, Ark.: 7-1

DATE	SITE	W/L	SCORE
3/17/75	Fayetteville, Ark.	W	3-2
3/17/75	Fayetteville, Ark.	L	2-0
3/10/76	Fayetteville, Ark.	W	11-0
3/11/76	Fayetteville, Ark.	W	9-7
3/7/77	Fayetteville, Ark.	W	6-0
3/7/77	Fayetteville, Ark.	W	11-1
3/13/80	Fayetteville, Ark.	W	16-2
3/13/80	Fayetteville, Ark.	W	9-4

BALL STATEOverall Series Record: 2-1
Record in Fayetteville, Ark.: 2-1

DATE	SITE	W/L	SCORI
2/19/10	Fayetteville, Ark.	W	10-2
2/20/10	Fayetteville, Ark.	L	5-7
2/21/10	Fayetteville, Ark.	W	9-3

BAYLOR

Overall Series Record: 38-29 Record in Fayetteville, Ark.: 22-7 Record in Waco, Texas: 14-19 Record at Neutral Sites: 2-3

DATE	SITE	W/L	SCORE
4/14/60	Monroe, La.	W	8-0
4/6/61	Waco, Texas	L	16-2
4/6/61	Waco, Texas	L	5-1
4/19/62	Monroe, La.	L	5-0
3/21/66	Waco, Texas	L	13-7
3/8/74	Waco, Texas	L	7-6
3/9/74	Waco, Texas	L	7-2
3/9/74	Waco, Texas	L	9-0
3/7/75	Fayetteville, Ark.	L	11-2
3/8/75	Fayetteville, Ark.	W	5-4
3/8/75	Fayetteville, Ark.	W	7-4
4/9/76	Waco, Texas	L	5-0
4/10/76	Waco, Texas	L	2-0
4/10/76	Waco, Texas	L	5-2
4/8/77	Fayetteville, Ark.	L	5-3
4/9/77	Fayetteville, Ark.	W	5-2
4/9/77	Fayetteville, Ark.	W	6-1
3/17/78	Waco, Texas	L	12-1
3/18/78	Waco, Texas	W	7-6
3/18/78	Waco, Texas	L	9-8
5/12/78	Austin, Texas!	L	1-0
3/16/79	Fayetteville, Ark.	W	12-1
3/17/79	Fayetteville, Ark.	W	5-1
3/17/79	Fayetteville, Ark.	L	4-0
5/12/79	Austin, Texas!	W	6-1
4/18/80	Waco, Texas	L	2-1
4/19/80	Waco, Texas	W	3-2
4/19/80	Waco, Texas	W	7-6
3/20/81	Fayetteville, Ark.	W	11-3
3/21/81	Fayetteville, Ark.	W	3-1
3/21/81	Fayetteville, Ark.	W	12-0
3/19/82	Waco, Texas	W	8-2
3/20/82	Waco, Texas	W	8-7
3/20/82	Waco, Texas	L	5-4 (10)
3/11/83	Fayetteville, Ark.	W	8-5
3/12/83	Fayetteville, Ark.	W	5-3

3/12/83	Fayetteville, Ark.	L	3-2
3/16/84	Waco, Texas	W	10-9
3/17/84	Waco, Texas	L	8-7
3/17/84	Waco, Texas	W	10-3
4/26/85	Fayetteville, Ark.	L	7-6
4/27/85	Fayetteville, Ark.	W	5-4
4/27/85	Fayetteville, Ark.	L	11-8
5/17/85	Fayetteville, Ark.!	W	6-4
4/25/86	Waco, Texas	L	10-8
4/26/86	Waco, Texas	L	6-4
4/26/86	Waco, Texas	W	10-7
4/17/87	Fayetteville, Ark.	W	5-3
4/18/87	Fayetteville, Ark.	W	8-0
4/18/87	Fayetteville, Ark.	W	6-5
4/22/88	Waco, Texas	W	4-2
4/23/88	Waco, Texas	L	7-5
4/23/88	Waco, Texas	W	11-10
4/14/89	Fayetteville, Ark.	W	8-4
4/15/89	Fayetteville, Ark.	W	9-1
4/15/89	Fayetteville, Ark.	W	10-3
4/13/90	Waco, Texas	W	13-3
4/14/90	Waco, Texas	L	2-1
4/14/90	Waco, Texas	W	3-2
4/19/91	Fayetteville, Ark.	W	13-5
4/20/91	Fayetteville, Ark.	W	7-6
4/20/91	Fayetteville, Ark.	L	7-6
3/10/98	Fayetteville, Ark.	W	9-1
6/9/12	Waco, Texas+	L	8-1
6/10/12	Waco, Texas+	W	5-4
6/11/12	Waco, Texas+	W	1-0 (10)
3/1/20	Houston, Texas	L	3-2

BELHAVEN

Overall Series Record: 2-1 Record in Jackson, Miss.: 2-1

DATE	SITE	W/L	SCORE
3/25/69	Jackson, Miss.	L	7-2
3/26/69	Jackson, Miss.	W	4-2
3/27/69	Jackson, Miss.	W	4-2

BENEDICTINE

Overall Series Record: 1-0 Record in Fayetteville, Ark.: 1-0

DATE	SITE	W/L	SCORE
3/9/88	Fayetteville, Ark.	W	9-0

BINGHAMTON

Overall Series Record: 3-0 Record in Fayetteville, Ark.: 3-0

DATE	SITE	W/L	SCORE
3/9/12	Fayetteville, Ark.	W	4-0
3/10/12	Fayetteville, Ark.	W	5-3
3/11/12	Fayetteville, Ark.	W	6-0

BRYANT

Overall Series Record: 4-1 Record in Fayetteville, Ark.: 3-0 Record at Neutral Sites: 1-1

DATE	SITE	W/L	SCORE
5/31/13	Manhattan, Kan.+	L	4-1
6/2/13	Manhattan, Kan.+	W	12-3
2/24/17	Fayetteville, Ark.	W	11-8
2/25/17	Fayetteville, Ark.	W	13-7
2/26/17	Fayetteville, Ark.	W	16-6

BUCKNELL

Overall Series Record: 5-0 Record in Fayetteville, Ark.: 3-0 Record at Neutral Sites: 2-0

DATE	SITE	W/L	SCORE
5/31/03	Austin, Texas+	W	10-7
6/1/14	Charlottesville, Va.+	W	10-0
2/16/18	Fayetteville, Ark.	W	14-2
2/17/18	Fayetteville, Ark.	W	32-4
2/18/18	Fayetteville, Ark.	W	3-1

BUENA VISTA

Overall Series Record: 14-8 Record in Fayetteville, Ark.: 13-8 Record at Neutral Sites: 1-0

DATE	SITE	W/L	SCORE
1960	Fayetteville, Ark.	W	10-4
1960	Fayetteville, Ark.	L	3-1
3/27/61	Fayetteville, Ark.	L	10-6
3/29/61	Fayetteville, Ark.	W	2-0
3/26/62	Fayetteville, Ark.	L	8-4

3/27/62	Fayetteville, Ark.	L	8-7
3/28/62	Fayetteville, Ark.	W	5-4
3/25/63	Fayetteville, Ark.	W	9-1
3/25/63	Fayetteville, Ark.	W	8-7
3/26/63	Fayetteville, Ark.	W	11-10
3/23/64	Fayetteville, Ark.	L	6-5
3/24/64	Fayetteville, Ark.	L	16-13
3/31/66	Fayetteville, Ark.	L	3-0
4/1/66	Fayetteville, Ark.	W	16-13
3/21/67	Fayetteville, Ark.	W	6-1
3/21/67	Fayetteville, Ark.	W	4-3
3/22/67	Fayetteville, Ark.	L	6-3
4/1/69	Fayetteville, Ark.	W	16-4
4/1/69	Fayetteville, Ark.	W	14-1
3/25/71	Fayetteville, Ark.	W	5-1
3/25/71	Fayetteville, Ark.	W	3-2
3/31/72	Tulsa, Okla.	W	1-0

BYU Overall Series Record: 2-1 Record in Fayetteville, Ark.: 2-0 Record at Neutral Sites: 0-1

DATE	SITE	W/L	SCORE
3/13/90	Fresno, Calif.	L	6-5
2/28/12	Fayetteville, Ark.	W	5-0
2/29/12	Fayetteville, Ark.	W	8-1

CALIFORNIA
Overall Series Record: 4-5
Record in Fayetteville, Ark.: 2-1
Record in Berkeley, Calif.: 2-3 Record at Neutral Sites: 0-1

DATE	SITE	W/L	SCORE
5/24/80	Tulsa, Okla.+	L	7-1
3/6/09	Fayetteville, Ark.	W	5-4 (10)
3/7/09	Fayetteville, Ark.	L	12-6
3/8/09	Fayetteville, Ark.	W	13-3
3/5/10	Berkeley, Calif.	W	7-3
3/6/10	Berkeley, Calif.	W	9-5
3/7/10	Berkeley, Calif.	L	6-0
3/9/14	Berkeley, Calif.	L	4-3
3/9/14	Berkeley, Calif.	L	2-1

CAL POLY
Overall Series Record: 0-1 Record at Neutral Sites: 0-1

DATE	SITE	W/L	SCORE
2/23/18	San Diego, Calif.	L	4-3

CAL STATE FULLERTON Overall Series Record: 1-3

Record at Neutral Sites: 1-3

DATE	SITE	W/L	SCORE
6/6/79	Omaha, Neb.+	L	13-10
6/8/79	Omaha, Neb.+	L	2-1
3/7/93	Minneapolis, Minn.	L	6-5
6/13/09	Omaha, Neb.+	W	10-6

CAL STATE NORTHRIDGE

Overall Series Record: 3-0 Record in Fayetteville, Ark.: 3-0

DATE	SITE	W/L	SCORE
3/10/06	Fayetteville, Ark.	W	6-5
3/11/06	Fayetteville, Ark.	W	8-1
3/12/06	Fayetteville, Ark.	W	8-6

CARTHAGE

Overall Series Record: 1-0-1 Record in Fayetteville, Ark.: 1-0-1

DATE	SITE	W/L	SCORE
1971	Fayetteville, Ark.	W	8-1
1971	Fayetteville, Ark.	T	2-2

CENTENARY Overall Series Record: 32-8 Record in Fayetteville, Ark.: 20-4 Record in Shreveport, La.: 12-4

DATE	SITE	W/L	SCORE
1960	Shreveport, La.	L	13-12
1960	Shreveport, La.	L	3-2
4/14/61	Fayetteville, Ark.	W	10-2
4/27/62	Shreveport, La.	W	6-2
4/28/62	Shreveport, La.	W	7-2
4/8/63	Fayetteville, Ark.	L	7-6
4/9/63	Fayetteville, Ark.	W	3-2
4/3/64	Shreveport, La.	W	8-4





4/4/64	Shreveport, La.	L	8-7
4/10/65	Fayetteville, Ark.	L	10-7
4/10/65	Fayetteville, Ark.	L	8-4
4/16/66	Shreveport, La.	W	4-2
4/16/66	Shreveport, La.	W	3-2
4/1/80	Fayetteville, Ark.	W	2-1
4/1/80	Fayetteville, Ark.	W	7-5
3/20/88	Shreveport, La.	W	12-2
4/8/90	Fayetteville, Ark.	W	9-5
3/17/91	Shreveport, La.	W	7-3
4/21/92	Fayetteville, Ark.	W	9-8 (10)
3/5/94	Fayetteville, Ark.	W	11-5
3/6/94	Fayetteville, Ark.	W	13-1
3/31/99	Fayetteville, Ark.	W	18-2
2/29/00	Fayetteville, Ark.	W	7-6 (10)
3/1/00	Fayetteville, Ark.	W	21-9
3/21/01	Shreveport, La.	W	5-0
3/26/02	Fayetteville, Ark.	W	16-4
3/27/02	Fayetteville, Ark.	W	10-2
3/19/03	Shreveport, La.	W	14-9
3/16/04	Fayetteville, Ark.	W	10-9
3/17/04	Fayetteville, Ark.	W	15-3
3/22/05	Shreveport, La.	W	10-1
3/23/05	Shreveport, La.	W	14-1
3/21/06	Fayetteville, Ark.	W	10-2
3/22/06	Fayetteville, Ark.	W	8-5
3/21/07	Shreveport, La.	W	16-14
3/25/08	Fayetteville, Ark.	W	9-0
3/26/08	Fayetteville, Ark.	L	5-1
3/10/09	Shreveport, La.	L	8-3
3/30/10	Fayetteville, Ark.	W	18-2
3/31/10	Fayetteville, Ark.	W	9-4
	,		

CENTRA	L CONN	IECTICU	ISIAIL
0	: D	d. 1 A	

Overall Series Record: 1-0 Record in Fayetteville, Ark.: 1-0

DATE	SITE	W/L	SCORE
5/31/19	Fayetteville, Ark.+	W	11-5

CENTRAL MICHIGAN

Overall Series Record: 5-0 Record in Fayetteville, Ark.: 5-0

DAIL	SIIE	W/L	SCORE
3/24/98	Fayetteville, Ark.	W	4-2
3/25/98	Fayetteville, Ark.	W	7-2
2/19/16	Fayetteville, Ark.	W	6-1
2/20/16	Fayetteville, Ark.	W	9-4
2/21/16	Fayetteville, Ark.	W	4-3

CENTRAL MISSOURI

Overall Series Record: 9-0 Record in Fayetteville, Ark.: 9-0

DATE	SITE	W/L	SCORE
4/29/64	Fayetteville, Ark.	W	7-5
4/29/64	Fayetteville, Ark.	W	10-9
3/15/83	Fayetteville, Ark.	W	7-5
3/15/83	Fayetteville, Ark.	W	5-0
3/16/83	Fayetteville, Ark.	W	12-3
3/16/83	Fayetteville, Ark.	W	8-1
2/28/92	Fayetteville, Ark.	W	9-1
3/8/95	Fayetteville, Ark.	W	9-8
3/4/97	Fayetteville, Ark.	W	22-6

CENTRAL OKLAHOMA

Overall Series Record: 1-0 Record in Fayetteville, Ark.: 1-0

	,			
DATE	SITE	W/L	SCORE	
4/8/91	Fayetteville, Ark.	W	6-2	

CHARLOTTE

Overall Series Record: 2-2 Record in Fayetteville, Ark.: 1-0 Record in Charlotte, N.C.: 0-1 Record at Neutral Sites: 1-1

DATE	SITE	W/L	SCORE
6/3/11	Tempe, Ariz.+	L	3-2
6/5/11	Tempe, Ariz.+	W	11-3
3/21/18	Charlotte, N.C.	L	6-3
3/6/19	Favetteville, Ark.	W	9-2

CLEMSON

Overall Series Record: 3-3 Record in Fayetteville, Ark.: 0-1 Record in Clemson, S.C.: 1-2 Record at Neutral Sites: 2-0

DATE	SITE	W/L	SCORE
5/23/87	Huntsville, Ala.+	W	6-5 (10)
5/24/87	Huntsville, Ala.+	W	4-2
5/29/99	Fayetteville, Ark.+	L	12-4
6/7/02	Clemson, S.C.+	W	9-6
6/8/02	Clemson, S.C.+	L	8-7
6/9/02	Clemson, S.C.+	L	7-4

COASTAL CAROLINA

Overall Series Record: 1-2 Record in Fayetteville, Ark.: 1-2

DATE	SITE	W/L	SCORE
5/20/83	Fayetteville, Ark.	L	5-3
5/21/83	Fayetteville, Ark.	L	13-7
5/21/83	Fayetteville, Ark.	W	6-4

COLORADO Overall Series Record: 2-0 Record in Fayetteville, Ark.: 2-0

DATE	SITE	W/L	SCORE
1960	Fayetteville, Ark.	W	17-2
1960	Fayetteville, Ark.	W	8-2
CREIGH	TON		

Overall Series Record: 10-5

Record in Fayetteville, Ark.: 5-1 Record in Omaha, Neb.: 5-4

DATE	SITE	W/L	SCORE
5/7/71	Omaha, Neb.	L	6-4
5/7/71	Omaha, Neb.	W	2-0
5/8/71	Omaha, Neb.	L	3-2
5/8/71	Omaha, Neb.	L	2-1
4/27/73	Omaha, Neb.	W	5-1
4/27/73	Omaha, Neb.	W	11-2
4/28/73	Omaha, Neb.	W	3-1
4/28/73	Omaha, Neb.	L	6-2
3/6/74	Fayetteville, Ark.	L	12-1
3/6/74	Fayetteville, Ark.	W	12-4
3/13/77	Fayetteville, Ark.	W	8-0
2/11/03	Fayetteville, Ark.	W	9-5
6/3/07	Fayetteville, Ark.+	W	6-0
5/12/15	Omaha, Neb.	W	6-2
4/19/16	Fayetteville, Ark.	W	6-2

DALLAS BAPTIST

Overall Series Record: 12-7 Record in Fayetteville, Ark.: 10-5 Record in Dallas, Texas: 1-0 Record at Neutral Sites: 1-2

DATE	SITE	W/L	SCORE
4/30/82	Fayetteville, Ark.	W	4-2
4/30/82	Fayetteville, Ark.	W	6-1
5/1/82	Fayetteville, Ark.	L	3-1
5/1/82	Fayetteville, Ark.	W	7-2
4/29/83	Fort Smith, Ark.	L	19-9
4/30/83	Fayetteville, Ark.	W	8-4
4/30/83	Fayetteville, Ark.	W	8-7
3/19/84	Fayetteville, Ark.	W	8-2
3/20/84	Fayetteville, Ark.	L	6-3
3/20/84	Fayetteville, Ark.	W	3-0
3/28/88	Fayetteville, Ark.	L	9-6
4/10/89	Fayetteville, Ark.	L	10-8
4/16/90	Fayetteville, Ark.	W	10-6
4/22/91	Fayetteville, Ark.	L	7-4
4/23/92	Fayetteville, Ark.	W	13-3
2/14/99	Lafayette, La.	L	10-8
2/11/05	Dallas, Texas	W	13-3
2/12/05	Arlington, Texas	W	8-1
6/3/18	Fayetteville, Ark.+	W	4-3

DAYTON

Overall Series Record: 2-0 Record in Fayetteville, Ark.: 2-0

DATE	SITE	W/L	SCORE
2/28/18	Fayetteville, Ark.	W	18-1
3/1/18	Fayetteville, Ark.	W	11-0

DELAWARE

Overall Series Record: 3-0 Record in Fayetteville, Ark.: 1-0 Record at Neutral Sites: 2-0

DATE	SITE	W/L	SCORE
5/26/79	Tallahassee, Fla.+	W	8-6
5/27/79	Tallahassee, Fla.+	W	4-3
5/28/99	Fayetteville, Ark.+	W	10-6

DELAWARE STATE

Overall Series Record: 3-0 Record in Fayetteville, Ark.: 3-0

DATE	SITE	W/L	SCORE
2/18/11	Fayetteville, Ark.	W	5-0
2/19/11	Fayetteville, Ark.	W	9-2
2/20/11	Fayetteville, Ark.	W	10-0

DELTA STATE

Overall Series Record: 2-3 Record in Cleveland, Miss.: 2-3

DATE	SITE	W/L	SCORI
4/19/63	Cleveland, Miss.	W	5-7
4/20/63	Cleveland, Miss.	L	10-2
4/21/65	Cleveland, Miss.	L	5-
4/22/65	Cleveland, Miss.	L	12-
4/17/67	Cleveland, Miss.	W	12-9

DRAKE

Overall Series Record: 5-1 Record in Fayetteville, Ark.: 5-1

DATE	SITE	W/L	SCORE
3/17/71	Fayetteville, Ark.	W	6-2
3/17/71	Fayetteville, Ark.	L	7-6
3/18/72	Fayetteville, Ark.	W	9-4
3/18/72	Fayetteville, Ark.	W	4-2
3/22/73	Fayetteville, Ark.	W	11-10
3/22/73	Fayetteville, Ark.	W	3-2

EASTERN ILLINOIS

Overall Series Record: 32-2 Record in Fayetteville, Ark.: 32-2

DATE	SITE	W/L	SCORE
3/22/84	Fayetteville, Ark.	W	6-0
3/22/84	Fayetteville, Ark.	W	16-2
3/13/93	Fayetteville, Ark.	W	8-3
3/14/93	Fayetteville, Ark.	W	8-7
3/14/93	Fayetteville, Ark.	W	7-
2/20/98	Fayetteville, Ark.	W	16-0
2/21/98	Fayetteville, Ark.	L	5-4
2/22/98	Fayetteville, Ark.	W	8-
2/26/99	Fayetteville, Ark.	W	8-3
2/27/99	Fayetteville, Ark.	W	17-2
2/28/99	Fayetteville, Ark.	W	10-3
2/23/01	Fayetteville, Ark.	W	6-2
2/25/01	Fayetteville, Ark.	W	10-4
2/25/01	Fayetteville, Ark.	W	17-4
2/14/03	Fayetteville, Ark.	W	5-
2/15/03	Fayetteville, Ark.	W	17-3
3/11/05	Fayetteville, Ark.	W	17-2
3/12/05	Fayetteville, Ark.	W	12-
3/13/05	Fayetteville, Ark.	W	6-0
2/21/14	Fayetteville, Ark.	W	6-2
2/22/14	Fayetteville, Ark.	W	8-3
2/23/14	Fayetteville, Ark.	W	8-3
3/2/15	Fayetteville, Ark.	W	4-
3/2/15	Fayetteville, Ark.	W	8-
3/3/15	Fayetteville, Ark.	W	7-0
3/4/16	Fayetteville, Ark.	W	5-2
3/5/16	Fayetteville, Ark.	L	10-8
3/6/16	Fayetteville, Ark.	W	3-2
2/16/19	Fayetteville, Ark.	W	15-7
2/16/19	Fayetteville, Ark.	W	12-3
2/17/19	Fayetteville, Ark.	W	3-2
2/14/20	Fayetteville, Ark.	W	5-
2/15/20	Fayetteville, Ark.	W	10-
2/16/20	Fayetteville, Ark.	W	12-3

EASTERN KENTUCKY

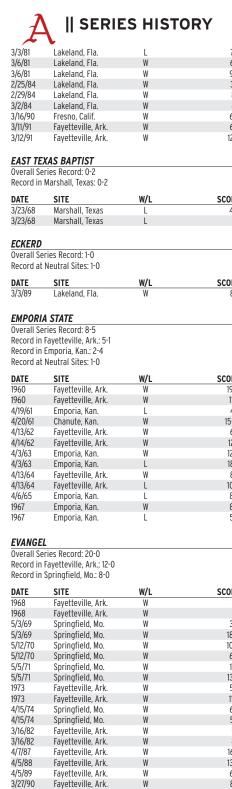
Overall Series Record: 1-0 Record at Neutral Sites: 1-0

DATE	SITE	W/L	SCORE
5/23/85	Tallahassee, Fla.+	W	20-13

EASTERN MICHIGAN

Overall Series Record: 14-1 Record in Fayetteville, Ark.: 7-0 Record at Neutral Sites: 7-1

DATE	SITE	W/L	SCORE
3/23/77	Fayetteville, Ark.	W	4-3
3/23/77	Fayetteville, Ark.	W	8-1
3/26/79	Fayetteville, Ark.	W	6-2
3/26/79	Fayetteville, Ark.	W	1-0
3/27/79	Fayetteville, Ark.	W	6-0
3/1/81	Lakeland, Fla.	W	17-10



7-5	FLORIDA	
6-2		ries Record: 32-32
9-8 3-2		Fayetteville, Ark.: 1
8-1		Gainesville, Fla.: 12 Neutral Sites: 7-3
4-1	Necora at	Neutral Sites. 1 5
6-4	DATE	SITE
6-5	5/26/79	Tallahassee, Fla
12-4	4/8/94 4/9/94	Gainesville, Fla.
	4/9/94	Gainesville, Fla. Gainesville, Fla.
	4/7/95	Fayetteville, Ark
	4/8/95	Fayetteville, Ark
	4/9/95	Fayetteville, Ark
SCORE	5/1/98	Fayetteville, Ark
4-0	5/2/98	Fayetteville, Ark
2-1	5/3/98	Fayetteville, Ark
	4/2/99 4/3/99	Gainesville, Fla. Gainesville, Fla.
	4/4/99	Gainesville, Fla.
	3/24/00	Fayetteville, Ark
	3/25/00	Fayetteville, Ark
SCORE	3/26/00	Fayetteville, Ark
8-2	3/23/01	Gainesville, Fla.
	3/24/01	Gainesville, Fla.
	3/25/01	Gainesville, Fla. Gainesville, Fla.
	3/19/04 3/20/04	Gainesville, Fla.
	3/21/04	Gainesville, Fla.
	5/6/05	Fayetteville, Ark
	5/7/05	Fayetteville, Ark
SCORE	5/8/05	Fayetteville, Ark
19-11	5/25/05	Hoover, Ala.!
11-4 4-2	3/17/06	Gainesville, Fla.
15-10	3/18/06 3/19/06	Gainesville, Fla. Gainesville, Fla.
6-2	4/14/07	Fayetteville, Ark
12-3	4/14/07	Fayetteville, Ark
12-8	4/15/07	Fayetteville, Ark
18-2	4/11/08	Gainesville, Fla.
8-3	4/12/08	Gainesville, Fla.
10-6 8-4	4/13/08	Gainesville, Fla.
8-5	3/13/09 3/14/09	Fayetteville, Ark Fayetteville, Ark
5-4	3/15/09	Fayetteville, Ark
	5/20/09	Hoover, Ala.!
	5/22/09	Hoover, Ala.!
	4/23/10	Gainesville, Fla.
	4/24/10	Gainesville, Fla.
	4/25/10 5/27/10	Gainesville, Fla.
SCORE	5/5/11	Hoover, Ala.! Fayetteville, Ark
3-1	5/6/11	Fayetteville, Ark
2-1	5/7/11	Fayetteville, Ark
3-0	4/27/12	Gainesville, Fla.
18-0	4/28/12	Gainesville, Fla.
10-0 6-0	4/29/12 4/14/14	Gainesville, Fla. Gainesville, Fla.
12-1	4/14/14	Gainesville, Fla.
13-0	3/16/14	Gainesville, Fla.
5-4	5/20/15	Hoover, Ala.!
11-0	5/22/15	Hoover, Ala.!
6-4	4/14/16	Fayetteville, Ark
5-3	4/15/16	Fayetteville, Ark
5-1 4-1	4/16/16	Fayetteville, Ark Hoover, Ala.!
16-2	5/27/17 3/23/18	Gainesville, Fla.
13-8	3/24/18	Gainesville, Fla.
6-4	3/25/18	Gainesville, Fla.
8-3	5/25/18	Hoover, Ala.!
10-0	6/22/18	Omaha, Neb.+
10-0		
		SOUTHERN
		ries Record: 2-1
	record in	Lakeland, Fla.: 2-1
	DATE	SITE
SCORE 19-9	3/4/81	Lakeland, Fla.
18-8 4-0	3/5/81 3/1/84	Lakeland, Fla.
0-0	J/1/0 4	Lakeland, Fla.

9-8

8-5

6-5

3-2

4-1

5-1

10-4

5-2

10-2

DATE

5/25/85

6/11/04

6/12/04

Record in Tallahassee, Fla.: 3-0

SITE

Tallahassee, Fla.+

Fayetteville, Ark.+

Fayetteville, Ark.+

W/L

W

SCORE

7-6

7-5 4-2

Record at Neutral Sites: 0-1

FLORIDA

DATE	SITE	W/L	SCORE
5/26/79	Tallahassee, Fla.+	W	9-
4/8/94	Gainesville, Fla.	L	5-2
4/9/94	Gainesville, Fla.	L	8-7 3-2 (11
4/10/94 4/7/95	Gainesville, Fla. Fayetteville, Ark.	W	3-2 (II) 5-4
4/8/95	Fayetteville, Ark.	W	13-5
4/9/95	Fayetteville, Ark.	Ë	5-2
5/1/98	Fayetteville, Ark.	L	7-6
5/2/98	Fayetteville, Ark.	L	13-9
5/3/98	Fayetteville, Ark.	W	4-3
4/2/99 4/3/99	Gainesville, Fla.	W	8- 6-5
4/4/99	Gainesville, Fla. Gainesville, Fla.	W	10-5
3/24/00	Fayetteville, Ark.	Ë	8-7 (11)
3/25/00	Fayetteville, Ark.	L	8-7 (10)
3/26/00	Fayetteville, Ark.	L	7-4
3/23/01	Gainesville, Fla.	L	7-4
3/24/01	Gainesville, Fla.	L	8-4
3/25/01	Gainesville, Fla.	L	4-
3/19/04 3/20/04	Gainesville, Fla. Gainesville, Fla.	W	11- ⁻ 8-2
3/21/04	Gainesville, Fla.	Ľ	7-6 (10)
5/6/05	Fayetteville, Ark.	W	4-
5/7/05	Fayetteville, Ark.	W	3-2 (10)
5/8/05	Fayetteville, Ark.	L	11-10
5/25/05	Hoover, Ala.!	L	9-8
3/17/06	Gainesville, Fla.	L	6-3
3/18/06 3/19/06	Gainesville, Fla. Gainesville, Fla.	W L	4-2 8-7
4/14/07	Fayetteville, Ark.	W	14-3
4/14/07	Fayetteville, Ark.	W	7-
4/15/07	Fayetteville, Ark.	W	10-7
4/11/08	Gainesville, Fla.	W	2-
4/12/08	Gainesville, Fla.	L	6-
4/13/08	Gainesville, Fla.	W	10-4
3/13/09	Fayetteville, Ark.	W	11-4 8-4
3/14/09 3/15/09	Fayetteville, Ark. Fayetteville, Ark.	W	4-2
5/20/09	Hoover, Ala.!	W	8-5
5/22/09	Hoover, Ala.!	W	10-7
4/23/10	Gainesville, Fla.	W	8-3
4/24/10	Gainesville, Fla.	L	8-2
4/25/10	Gainesville, Fla.	L	2-
5/27/10 5/5/11	Hoover, Ala.! Fayetteville, Ark.	L W	5-4 4-3
5/6/11	Fayetteville, Ark.	W	5-3
5/7/11	Fayetteville, Ark.	Ë	5-3
4/27/12	Gainesville, Fla.	L	3-2
4/28/12	Gainesville, Fla.	W	5-
4/29/12	Gainesville, Fla.	W	3-1 (10)
4/14/14	Gainesville, Fla.	L	2-
4/15/14	Gainesville, Fla. Gainesville, Fla.	L W	1-0
3/16/14 5/20/15	Hoover, Ala.!	W	9-3 7-6
5/22/15	Hoover, Ala.!	Ľ	10-0
4/14/16	Fayetteville, Ark.	Ĺ	12-8
4/15/16	Fayetteville, Ark.	L	9-2
4/16/16	Fayetteville, Ark.	L	8-2
5/27/17	Hoover, Ala.!	W	16-0 (7
3/23/18	Gainesville, Fla.	W	6-3
3/24/18 3/25/18	Gainesville, Fla. Gainesville, Fla.	L	17-2 5-4
5/25/18	Hoover, Ala.!	W	8-2
6/22/18	Omaha, Neb.+	W	5-2
	SOUTHERN		
	ries Record: 2-1 Lakeland, Fla.: 2-1		
DATE	SITE	W/L	SCORE
3/4/81	Lakeland, Fla.	L	5-3
3/5/81	Lakeland, Fla.	W	13-3
3/1/84	Lakeland, Fla.	W	5-

6/15/19	Omaha, Neb.+	L	1-0
FORDHA			
	ries Record: 0-1 Neutral Sites: 0-1		
DATE	SITE	W/L	SCORE
5/25/90	Wichita, Kan.+	L	8-5
FRESNO	STATE		
	ries Record: 1-0		
	Fresno, Calif.: 1-0		
DATE	SITE	W/L	SCORE
3/17/90	Fresno, Calif.	W	6-4
GEORGE			
	ries Record: 2-0		
Record at	Neutral Sites: 2-0		
DATE	SITE	W/L	SCORE
5/24/85	Tallahassee, Fla.+	W	13-9
2/10/06	Mobile, Ala.	W	4-1
050005	WACUINOTON		
	ries Record: 3-0		
	Neutral Sites: 3-0		
		wh	***
DATE 5/25/79	Tallahasson Fla +	W/L W	SCORE 12-11
5/25/19 5/26/89	Tallahassee, Fla.+ Waterbury, Conn.+	W	12-11 8-2
3/12/90	Fresno, Calif.	W	5-
GEORGIA			
	ries Record: 34-24		
	Fayetteville, Ark.: 20-7		
	Athens, Ga.: 13-15 Neutral Sites: 1-2		
necoru at	Neutral Sites. 12		
DATE	SITE	W/L	SCORE
5/31/87 3/21/92	Omaha, Neb.+ Athens, Ga.	W	5-4 1-0
3/21/92	Athens, Ga.	W	5-3
3/27/93	Fayetteville, Ark.	W	7-2
3/27/93	Fayetteville, Ark.	W	11-1
3/28/93	Fayetteville, Ark.	W	5-4 (10)
4/5/96	Athens, Ga.	L	7-3
	Athens, Ga. Athens, Ga.	W L	4-3 7-6
4/7/96		W	11-2
4/7/96 4/5/97	Fayetteville, Ark.	W	
4/7/96 4/5/97 4/5/97 4/6/97		**	15-6
4/7/96 4/5/97 4/5/97 4/6/97 4/21/00	Fayetteville, Ark. Fayetteville, Ark. Fayetteville, Ark. Athens, Ga.	W W L	15-6 17-8 10-2
4/7/96 4/5/97 4/5/97 4/6/97 4/21/00 4/22/00	Fayetteville, Ark. Fayetteville, Ark. Fayetteville, Ark. Athens, Ga. Athens, Ga.	W W L L	15-6 17-8 10-2 14-8
4/7/96 4/5/97 4/5/97 4/6/97 4/21/00 4/22/00 4/23/00	Fayetteville, Ark. Fayetteville, Ark. Fayetteville, Ark. Athens, Ga. Athens, Ga. Athens, Ga.	W W L L	15-6 17-8 10-2 14-8 15-5
4/7/96 4/5/97 4/5/97 4/6/97 4/21/00 4/22/00 4/23/00 3/16/01	Fayetteville, Ark. Fayetteville, Ark. Fayetteville, Ark. Athens, Ga. Athens, Ga. Fayetteville, Ark.	W W L L L	15-6 17-8 10-2 14-8 15-5 8-5
4/7/96 4/5/97 4/5/97 4/6/97 4/21/00 4/22/00 4/23/00 3/16/01 3/17/01	Fayetteville, Ark. Fayetteville, Ark. Fayetteville, Ark. Athens, Ga. Athens, Ga. Athens, Ga.	W W L L	15-6 17-8 10-2 14-8 15-5 8-5 20-3
4/7/96 4/5/97 4/5/97 4/6/97 4/21/00 4/22/00 4/23/00 3/16/01 3/17/01 3/18/01 3/15/02	Fayetteville, Ark. Fayetteville, Ark. Fayetteville, Ark. Athens, Ga. Athens, Ga. Athens, Ga. Fayetteville, Ark. Fayetteville, Ark. Fayetteville, Ark. Athens, Ga.	W W L L W W L L	15-6 17-8 10-2 14-8 15-5 8-5- 20-3 7-6 10-3
4/7/96 4/5/97 4/5/97 4/6/97 4/21/00 4/22/00 4/23/00 8/16/01 8/17/01 8/18/01 3/15/02	Fayetteville, Ark. Fayetteville, Ark. Fayetteville, Ark. Athens, Ga. Athens, Ga. Athens, Ga. Fayetteville, Ark. Fayetteville, Ark. Athens, Ga. Athens, Ga. Athens, Ga.	W W L L U U U U U U	15-6 17-8 10-2 14-8 15-5 8-5 20-3 7-6 10-3 8-4
4/7/96 4/5/97 4/5/97 4/6/97 4/21/00 4/22/00 4/23/00 3/16/01 3/17/01 3/18/01 3/15/02 3/17/02	Fayetteville, Ark. Fayetteville, Ark. Fayetteville, Ark. Athens, Ga. Athens, Ga. Athens, Ga. Fayetteville, Ark. Fayetteville, Ark. Fayetteville, Ark. Athens, Ga. Athens, Ga. Athens, Ga. Athens, Ga.	W U L L W W L L L W	15-6 17-8 10-2 14-8 15-5 8-5 20-3 7-6 10-3 8-4 16-12 (10)
4/7/96 4/5/97 4/5/97 4/6/97 4/21/00 4/22/00 4/23/00 3/17/01 3/15/02 3/16/02 3/17/02 4/4/03	Fayetteville, Ark. Fayetteville, Ark. Fayetteville, Ark. Athens, Ga. Athens, Ga. Athens, Ga. Fayetteville, Ark. Fayetteville, Ark. Fayetteville, Ark. Athens, Ga. Athens, Ga. Athens, Ga. Athens, Ga. Fayetteville, Ark.	W U U U U W U U U W W U U U W	15-6 17-8 10-2 14-8 15-5 8-5 20-3 7-6 10-3 8-1 16-12 (10)
4/7/96 4/5/97 4/5/97 4/6/97 4/21/00 4/22/00 4/23/00 3/17/01 3/17/02 3/16/02 3/17/02 4/4/03 4/5/03	Fayetteville, Ark. Fayetteville, Ark. Fayetteville, Ark. Athens, Ga. Athens, Ga. Athens, Ga. Fayetteville, Ark. Fayetteville, Ark. Athens, Ga. Athens, Ga. Athens, Ga. Athens, Ga. Athens, Ga. Fayetteville, Ark. Fayetteville, Ark. Fayetteville, Ark.	W U L L W W L L L W	15-6 17-8 10-2 14-8 15-5 8-5 20-3 7-6 10-3 8-4 16-12 (10) 9-4
4/7/96 4/5/97 4/5/97 4/6/97 4/21/00 4/22/00 4/23/00 3/16/01 3/17/01 3/15/02 3/16/03 3/16/03 4/5/03 4/6/03	Fayetteville, Ark. Fayetteville, Ark. Fayetteville, Ark. Athens, Ga. Athens, Ga. Athens, Ga. Fayetteville, Ark. Fayetteville, Ark. Fayetteville, Ark. Athens, Ga. Athens, Ga. Athens, Ga. Athens, Ga. Fayetteville, Ark.	W W L L W W U L L U U U U U U U U U U U	15-6 17-8 10-2 14-8 15-5 8-5 20-3 7-6 10-3 8-4 16-12 (10) 9-4 14-3
4/7/96 4/5/97 4/5/97 4/5/97 4/21/00 4/23/00 4/23/00 4/23/00 3/17/01 3/17/01 3/17/02 4/4/03 4/5/03 3/24/06 3/24/06 3/25/06	Fayetteville, Ark. Fayetteville, Ark. Fayetteville, Ark. Athens, Ga. Athens, Ga. Athens, Ga. Fayetteville, Ark. Fayetteville, Ark. Fayetteville, Ark. Athens, Ga. Athens, Ga. Athens, Ga. Athens, Ga. Fayetteville, Ark.	W W L L W W U L L U U U U U U U U U U U	15-6 17-8 10-2 14-8 15-5 8-5 20-3 7-6 10-3 8-1 16-12 (10) 9-2 14-3 10-4 2-0 8-7
4/7/96 4/5/97 4/5/97 4/6/97 4/6/97 4/21/00 4/23/00 3/16/01 3/17/01 3/15/02 3/16/02 3/16/03 4/4/03 4/5/03 4/6/03 3/25/06 3/26/06	Fayetteville, Ark. Fayetteville, Ark. Fayetteville, Ark. Athens, Ga. Athens, Ga. Athens, Ga. Fayetteville, Ark. Fayetteville, Ark. Athens, Ga. Athens, Ga. Athens, Ga. Athens, Ga. Athens, Ga. Fayetteville, Ark.	W W L L W W U L L W W L L U W W W W W W	15-6 17-8 10-2 14-8 15-5 8-5 20-3 7-6 10-3 8-7 16-12 (10) 9-4 14-3 10-4 2-0 8-7
4/7/96 4/5/97 4/5/97 4/5/97 4/21/00 4/22/00 4/23/00 3/15/02 3/16/01 3/15/02 4/4/03 4/5/03 4/6/03 3/24/06 3/26/06 4/20/07	Fayetteville, Ark. Fayetteville, Ark. Fayetteville, Ark. Athens, Ga. Athens, Ga. Athens, Ga. Fayetteville, Ark. Fayetteville, Ark. Athens, Ga. Athens, Ga. Athens, Ga. Athens, Ga. Athens, Ga. Athens, Ga. Fayetteville, Ark. Athens, Ga.	W W L L W W W L L W U U U W W W W W W U U U U	15-6 17-8 10-2 14-8 15-5 8-5 20-3 7-6 10-3 8-4 16-12 (10) 9-4 14-3 10-4 2-0 8-7 5-4 (10)
4/7/96 4/5/97 4/5/97 4/5/97 4/21/00 4/22/00 4/23/00 3/16/01 3/15/02 3/17/02 4/4/03 3/15/03 4/4/03 3/24/06 3/26/06 3/26/06 4/20/07 4/21/07	Fayetteville, Ark. Fayetteville, Ark. Fayetteville, Ark. Athens, Ga. Athens, Ga. Athens, Ga. Fayetteville, Ark. Fayetteville, Ark. Athens, Ga. Athens, Ga. Athens, Ga. Athens, Ga. Athens, Ga. Fayetteville, Ark. Athens, Ga. Athens, Ga.	W W L L W W U L L W W L L U W W W W W W	15-6 17-8 10-2 14-8 15-5 8-5 20-3 7-6 10-3 8-4 16-12 (10) 9-4 14-3 10-4 2-0 8-7 5-4 (10) 6-5
4/7/96 4/5/97 4/5/97 4/5/97 4/6/97 4/21/00 4/22/00 4/23/00 3/16/01 3/17/01 3/17/01 3/15/02 3/17/02 4/4/03 4/5/03 4/5/03 4/5/03 3/24/06 3/25/06 4/4/20/07	Fayetteville, Ark. Fayetteville, Ark. Fayetteville, Ark. Athens, Ga. Athens, Ga. Athens, Ga. Fayetteville, Ark. Fayetteville, Ark. Athens, Ga. Athens, Ga. Athens, Ga. Athens, Ga. Athens, Ga. Athens, Ga. Fayetteville, Ark. Athens, Ga.	W W L L W W W L L L W W W W W W W W W W	15-6 17-8 10-2 14-8 15-5 8-5 20-3 7-6 10-3 8-4 16-12 (10) 9-4 14-3 10-4 2-0 8-7 5-4 (10) 6- 7-6 (10)
4/7/96 4/5/97 4/5/97 4/5/97 4/21/00 4/22/00 4/22/00 4/23/00 8/16/01 8/17/01 8/18/02 8/16/03 8/16/03 8/25/06 8/26/06 4/20/07 4/21/07 4/21/07 4/21/07 4/21/07 8/16/08 8/15/08	Fayetteville, Ark. Fayetteville, Ark. Fayetteville, Ark. Athens, Ga. Athens, Ga. Athens, Ga. Fayetteville, Ark. Fayetteville, Ark. Fayetteville, Ark. Athens, Ga. Athens, Ga. Athens, Ga. Athens, Ga. Fayetteville, Ark. Athens, Ga. Athens, Ga. Athens, Ga. Athens, Ga.	W W L L W W W L L L W W W W W W W W W W	15-6 17-8 10-2 14-8 15-5 8-5 20-3 7-6 10-3 8-7 16-12 (10) 9-2 14-3 100-4 2-0 8-7 5-4 (10) 9-3 8-7-6 (10)
4/7/96 4/5/97 4/5/97 4/6/97 4/6/97 4/21/00 4/22/00 4/23/00 8/16/01 8/15/02 8/16/03 8/16/03 8/16/03 8/25/06 8/26/06 8/26/07 4/21/07 4/21/07 4/21/07 4/21/07 8/16/08 8/16/08	Fayetteville, Ark. Fayetteville, Ark. Fayetteville, Ark. Athens, Ga. Athens, Ga. Athens, Ga. Fayetteville, Ark. Fayetteville, Ark. Fayetteville, Ark. Athens, Ga. Athens, Ga. Athens, Ga. Athens, Ga. Fayetteville, Ark. Athens, Ga. Athens, Ga. Athens, Ga. Athens, Ga. Fayetteville, Ark.	W W L L W W W W L L L W W W W L L L W W W L L L W	15-6 17-8 10-2 14-8 15-5 8-5 20-3 10-3 8-4 16-12 (10) 9-4 14-3 10-4 2-0 8-7 5-4 (10) 9-3 7-6 (10) 9-3
4/7/96 4/5/97 4/5/97 4/5/97 4/6/97 4/21/00 4/22/00 4/23/00 3/16/01 3/17/01 3/15/02 3/15/02 3/15/02 3/15/03 4/5/03 3/24/06 3/25/06 4/20/07 4/21/07 4/21/07 4/21/07 4/21/07 4/21/07 4/21/07 4/21/07 4/21/07 4/21/07 4/21/07 4/21/07 4/21/07	Fayetteville, Ark. Fayetteville, Ark. Fayetteville, Ark. Athens, Ga. Athens, Ga. Athens, Ga. Fayetteville, Ark. Fayetteville, Ark. Fayetteville, Ark. Athens, Ga. Athens, Ga. Athens, Ga. Athens, Ga. Fayetteville, Ark. Athens, Ga.	W W L L W W W W L L W W W L L L W W W L L L W W W L L L W W W L L L W W W L	15-6 17-8 10-2 14-8 15-5 8-5 20-3 7-6 10-3 8-4 16-12 (10) 9-4 14-3 10-4 2-0 8-7 5-4 (10) 6-7 7-6 (10) 9-3 5-1 15-1 13-2 4-3
4/7/96 4/5/97 4/5/97 4/5/97 4/6/97 4/21/00 4/22/00 4/12/00 3/16/01 3/15/02 3/16/03 3/16/03 4/5/03 4/5/03 4/5/03 4/5/03 3/25/06 3/25/06 4/20/07 4/21/07 4/21/07 3/16/08 3/15/08 3/16/08 4/17/09	Fayetteville, Ark. Fayetteville, Ark. Fayetteville, Ark. Athens, Ga. Athens, Ga. Athens, Ga. Fayetteville, Ark. Fayetteville, Ark. Fayetteville, Ark. Athens, Ga. Athens, Ga. Athens, Ga. Athens, Ga. Fayetteville, Ark. Athens, Ga. Athens, Ga. Fayetteville, Ark.	W W L L W W W L L L W W L L L L W L	15-6 17-8 10-2 14-8 15-5 8-5 20-3 7-6 10-3 8-4 16-12 (10) 9-4 14-3 10-4 2-0 8-7 5-4 (10) 6-7 7-6 (10) 9-3 15-1 13-2 4-3 4-3
4/7/96 4/5/97 4/5/97 4/5/97 4/5/97 4/6/97 4/21/00 4/22/00 4/22/00 3/16/01 3/17/01 3/18/01 3/16/02 3/16/03 3/16/08 4/17/09 4/18/09 4/19/09	Fayetteville, Ark. Fayetteville, Ark. Fayetteville, Ark. Athens, Ga. Athens, Ga. Athens, Ga. Fayetteville, Ark. Fayetteville, Ark. Fayetteville, Ark. Athens, Ga. Athens, Ga. Athens, Ga. Athens, Ga. Fayetteville, Ark. Athens, Ga.	W W L L W W W W L L W W W L L L W W W L L L W W W L L L W W W L L L W W W L	15-6 17-8 10-2 14-8 15-5 8-5 20-3 7-6 10-3 8-4 16-12 (10) 9-4 2-0 8-7 5-4 (10) 9-3 15-1 13-2 4-3 4-3
4/7/96 4/5/97 4/5/97 4/5/97 4/5/97 4/6/97 4/21/00 4/22/00 4/22/00 4/23/00 8/16/01 8/16/01 8/16/02 8/16/03 8/16/03 8/16/03 8/25/06 8/20/07 4/21/07 4/22/07 4/21/07 4/22/07 8/16/08 8/16/08 8/16/08 8/16/08 8/16/08 8/16/09 4/19/09 4/19/09	Fayetteville, Ark. Fayetteville, Ark. Fayetteville, Ark. Athens, Ga. Athens, Ga. Athens, Ga. Fayetteville, Ark. Fayetteville, Ark. Fayetteville, Ark. Athens, Ga. Athens, Ga. Athens, Ga. Athens, Ga. Athens, Ga. Fayetteville, Ark. Fayetteville, Ark. Fayetteville, Ark. Fayetteville, Ark. Fayetteville, Ark. Fayetteville, Ark. Athens, Ga.	W W L L W W W L L W W W L L W W W W W L L W	15-6 17-8 10-2 14-8 15-5 8-5 20-3 7-6 10-3 8-4 16-12 (10) 9-4 14-3 10-4 2-0 8-7 5-4 (10) 9-5 15-1 13-2 4-3 2-0 2-1 (10)
4/7/96 4/5/97 4/5/97 4/5/97 4/5/97 4/6/97 4/21/00 4/22/00 4/22/00 3/16/01 3/17/01 3/18/01 3/15/02 3/16/03 4/5/03 4/5/03 4/5/03 4/5/03 3/26/06 4/22/07 4/21/07 4/22/07 3/14/08 3/15/08 3/16/08 4/17/09 4/18/09 4/18/09 4/16/10	Fayetteville, Ark. Fayetteville, Ark. Fayetteville, Ark. Athens, Ga. Athens, Ga. Athens, Ga. Fayetteville, Ark. Fayetteville, Ark. Fayetteville, Ark. Athens, Ga. Athens, Ga. Athens, Ga. Athens, Ga. Athens, Ga. Fayetteville, Ark.	W W L L W W W L L L W W W W L L L W	15-6 17-8 10-2 14-8 15-5 8-5 20-3 7-6 10-3 8-4 16-12 (10) 9-4 14-3 10-6 7-6 (10) 6-7 7-6 (10) 9-3 5-1 15-1 13-2 4-3 2-0 2-1 (10) 10-2
4/7/96 4/5/97 4/5/97 4/5/97 4/5/97 4/5/97 4/6/97 4/21/00 4/22/00 4/23/00 3/16/01 3/17/01 3/18/01 3/16/02 3/16/03 3/16/03 3/16/02 3/16/03 3/25/06 3/26/06 4/20/07 4/21/07 4/22/07 3/14/08 3/16/08 4/10/08 4/18/10 4/18/10 4/18/10	Fayetteville, Ark. Fayetteville, Ark. Fayetteville, Ark. Athens, Ga. Athens, Ga. Athens, Ga. Fayetteville, Ark. Fayetteville, Ark. Athens, Ga. Fayetteville, Ark. Fayetteville, Ark. Fayetteville, Ark. Fayetteville, Ark. Fayetteville, Ark. Fayetteville, Ark. Athens, Ga.	W W L L W W W L L W W W W L L L W W W W	15-6 17-8 10-2 14-8 15-5 8-5 20-3 7-6 10-3 8-4 16-12 (10) 9-4 14-3 10-4 2-0 8-7 5-4 (10) 6-6 7-6 (10) 9-3 5-15-1 13-2 4-3 2-0 2-1 (10) 10-2 10-2 11-2
4/7/96 4/5/97 4/5/97 4/5/97 4/5/97 4/5/97 4/5/97 4/6/97 4/21/00 4/22/00 4/22/00 3/16/01 3/17/01 3/18/01 3/17/02 3/16/02 3/16/02 3/16/03 3/17/02 4/4/03 4/5/03 4/6/03 3/25/06 3/26/06 4/20/07 4/21/07 3/14/08 3/15/08 4/17/09 4/18/09 4/18/09 4/18/10 4/18/10	Fayetteville, Ark. Fayetteville, Ark. Fayetteville, Ark. Athens, Ga. Athens, Ga. Athens, Ga. Athens, Ga. Fayetteville, Ark. Fayetteville, Ark. Athens, Ga. Ark. Fayetteville, Ark. Fayetteville, Ark. Fayetteville, Ark. Fayetteville, Ark. Athens, Ga.	W W L L W W W W L L L W W W W W W W W W	15-6 17-8 10-2 14-8 15-5 8-5 20-3 7-6 10-3 8-4 16-12 (10) 9-4 14-3 10-4 2-0 8-7 5-4 (10) 9-3 5-1 13-2 4-3 2-0 2-1 (10) 10-2 10-2 13-5 13-6 10-1
4/7/96 4/5/97 4/5/97 4/5/97 4/5/97 4/6/97 4/6/97 4/21/00 4/22/00 3/16/01 3/17/01 3/17/01 3/17/01 3/17/02 4/4/03 4/5/03	Fayetteville, Ark. Fayetteville, Ark. Fayetteville, Ark. Athens, Ga. Fayetteville, Ark. Fayetteville, Ark. Fayetteville, Ark. Fayetteville, Ark. Fayetteville, Ark. Athens, Ga.	W W L L W W W W W W W W W W W W W W W W	15-6 17-8 10-2 14-8 15-5 8-5 20-3 7-6 10-3 8-4 16-12 (10) 9-4 14-3 10-4 2-0 8-7 5-4 (10) 9-3 5-1 13-2 4-3 4-3 2-0 2-1 (10) 10-2 13-5 10-4 3-0 3-0
4/7/96 4/5/97 4/5/97 4/5/97 4/5/97 4/6/97 4/6/97 4/21/00 4/12/00 3/16/01 3/15/01 3/15/02 3/16/03 3/16/03 3/16/03 3/16/03 3/16/03 3/16/03 4/5/03 4/6/03 3/26/06 4/20/07 4/21/07 4/21/07 4/21/07 4/21/07 4/21/07 4/21/07 4/18/09 4/18/09 4/16/10 4/17/10 4/18/10 4/17/10 4/18/10 4/17/10 4/18/10 4/17/10 4/18/10 4/17/10 4/18/10 4/17/10 4/18/10 4/17/10 4/18/10 4/17/10 4/18/10 4/17/10 4/18/10 4/17/10	Fayetteville, Ark. Fayetteville, Ark. Fayetteville, Ark. Athens, Ga. Fayetteville, Ark.	W W L L W W W W L L L W W W W W W W W W	15-6 17-8 10-2 14-8 10-2 14-8 15-5 8-5 20-3 7-6 10-3 8-4 16-12 (10) 9-4 14-3 10-4 2-0 8-7 5-4 (10) 6-7 7-6 (10) 9-3 5-1 15-1 13-2 4-3 2-0 2-1 (10) 10-2 13-5 10-4 3-6 6-5
4/7/96 4/5/97 4/5/97 4/5/97 4/5/97 4/5/97 4/5/97 4/21/00 4/22/00 4/22/00 3/16/01 3/17/01 3/18/01 3/16/03 3/16/03 3/16/03 3/16/03 3/16/03 3/16/03 3/16/03 3/16/03 3/16/03 3/16/03 3/16/03 3/16/03 3/16/03 3/16/03 4/16/03 3/16/08 4/16/10 4/17/09 4/18/09 4/18/09 4/18/10 4/16/10 4/16/10 4/16/10	Fayetteville, Ark. Fayetteville, Ark. Fayetteville, Ark. Athens, Ga. Fayetteville, Ark. Fayetteville, Ark. Fayetteville, Ark. Fayetteville, Ark. Fayetteville, Ark. Athens, Ga.	W W L L W W W W W W W W W W W W W W W W	15-6 17-8 10-2 14-8 15-5 8-5 20-3 7-6 10-3 8-4 16-12 (10) 9-4 14-3 10-4 2-0 8-7 5-4 (10) 6-7 7-6 (10) 9-3 5-1 15-1 13-2 4-3 2-0 2-1 (10) 10-2 10-2 13-5 10-4 3-0 6-5 4-2 4-3 4-3 4-3 4-3 4-3 4-3 4-3 4-3 4-3 4-3
4/7/96 4/5/97 4/5/97 4/5/97 4/5/97 4/5/97 4/5/97 4/6/97 4/21/00 4/22/00 4/23/00 3/16/01 3/17/01 3/18/01 3/17/02 3/16/02 3/16/02 3/16/02 3/16/03 4/10/07 4/12/07 4/17/09 4/18/09 4/18/10 4/18/10 4/18/10 4/18/10 4/18/10 4/18/10 4/18/10 4/18/10 4/18/10 4/18/10 4/18/10 4/18/10 4/18/10	Fayetteville, Ark. Fayetteville, Ark. Fayetteville, Ark. Athens, Ga. Athens, Ga. Athens, Ga. Fayetteville, Ark. Fayetteville, Ark. Athens, Ga. Fayetteville, Ark. Athens, Ga. Athens, Ga. Fayetteville, Ark.	W W L L W W W W W W W W W W W W W W W W	15-6 17-8 10-2 14-8 15-5 8-5 20-3 7-6 10-3 8-4 16-12 (10) 9-4 14-3 10-4 2-0 8-7 5-4 (10) 9-3 5-1 15-1 13-2 4-3 4-3 2-0 2-1 (10) 10-2 10-2 10-2 10-2 10-4 3-0 6-5 4-2 8-3
4/7/96 4/5/97 4/5/97 4/5/97 4/5/97 4/5/97 4/6/97 4/21/00 4/22/00 4/22/00 3/16/01 3/17/01 3/18/01 3/16/02 3/16/02 3/16/03 4/4/03 4/5/03 4/5/03 4/5/03 4/5/03 4/5/03 4/5/03 4/5/03 4/5/03 4/5/04 4/6/03 3/25/06 4/20/07 4/21/07 4/18/09 4/16/10 4/17/10 4/18/10 4/5/11 4/6/12 4/7/12 4/7/12 4/7/12 4/7/12 4/7/12	Fayetteville, Ark. Fayetteville, Ark. Fayetteville, Ark. Fayetteville, Ark. Athens, Ga. Fayetteville, Ark. Fayetteville, Ark. Fayetteville, Ark. Fayetteville, Ark. Fayetteville, Ark. Fayetteville, Ark. Athens, Ga. Fayetteville, Ark.	W W L L W W W W W W W W W W W W W W W W	15-6 17-8 10-2 14-8 10-2 14-8 15-5 8-5 20-3 7-6 10-3 8-4 16-12 (10) 9-4 14-3 10-4 2-0 8-7 5-4 (10) 9-3 5-1 15-11 13-2 4-3 2-0 2-1 (10) 10-2 10-2 13-5 10-4 3-0 6-5 4-2 8-3 8-0 2-0
4/6/96 4/7/96 4/5/97 4/5/97 4/5/97 4/5/97 4/5/97 4/21/00 4/23/00 3/16/01 3/17/01 3/18/01 3/18/01 3/18/03 3/18/	Fayetteville, Ark. Fayetteville, Ark. Fayetteville, Ark. Fayetteville, Ark. Athens, Ga. Athens, Ga. Athens, Ga. Fayetteville, Ark.	W W L L W W W W W W W W W W W W W W W W	11-2 15-6 17-8 10-2 14-8 10-2 14-8 15-5 8-5 20-3 7-6 10-3 8-4 16-12 (10) 9-4 2-0 8-7 5-4 (10) 6-1 7-6 (10) 9-3 5-1 15-11 13-2 4-3 2-0 2-1 (10) 10-2 10-2 13-5 10-4 3-0 6-5 4-2 8-3 8-0 2-0 2-1 10-1

6/5/09

6/6/09

Tallahassee, Fla.+

Tallahassee, Fla.+

9-8

4/2/91

3/30/92

DATE

3/23/86 3/24/86

3/25/86

2/24/95

2/25/95

2/26/95

3/6/01

3/7/01

2/22/13

2/23/13

2/24/13

EVANSVILLE Overall Series Record: 9-2 Record in Fayetteville, Ark.: 9-2

Fayetteville, Ark.

Fayetteville, Ark.

Fayetteville, Ark.

Fayetteville, Ark.

Fayetteville, Ark.

Favetteville, Ark.

Fayetteville, Ark.

Fayetteville, Ark.

Fayetteville, Ark.

Fayetteville, Ark.

Fayetteville, Ark.

Fayetteville, Ark.

SITE Fayetteville, Ark. W

W

W/L

W

W

W

W

W

W

W

W



7	
1	Ŧ

5/15/15	Athens, Ga.	W	9-0
5/16/15	Athens, Ga.	W	8-1
4/13/17	Fayetteville, Ark.	W	14-4
4/14/17	Fayetteville, Ark.	W	5-4 (10)
4/15/17	Fayetteville, Ark.	W	11-3
5/17/18	Athens, Ga.	W	8-6
5/18/18	Athens, Ga.	L	8-7 (10)
5/19/18	Athens, Ga.	L	3-2
5/23/19	Hoover, Ala.!	L	3-1

GEORGIA TECH

Overall Series Record: 1-2 Record at Neutral Sites: 1-2

DATE	SITE	W/L	SCORE
5/26/85	Tallahassee, Fla.+	W	7-5
3/6/93	Minneapolis, Minn.	L	3-2
5/23/98	Wichita, Kan.+	L	2-0

GONZAGA

Overall Series Record: 7-5 Record in Fayetteville, Ark.: 6-3 Record in Seattle, Wash.: 0-1 Record at Neutral Sites: 1-1

DATE	SITE	W/L	SCORE
3/14/90	Fresno, Calif.	W	7-4
3/12/92	Seattle, Wash.	L	6-1
3/13/12	Fayetteville, Ark.	W	1-0
3/14/12	Fayetteville, Ark.	W	5-3
3/1/13	Surprise, Ariz.	L	3-0
3/10/15	Fayetteville, Ark.	L	6-2
3/11/15	Fayetteville, Ark.	L	15-5
3/9/16	Fayetteville, Ark.	Ĺ	15-10
2/20/20	Fayetteville, Ark.	W	7-5
2/21/20	Fayetteville, Ark.	W	9-3
2/22/20	Fayetteville, Ark.	W	5-0
2/23/20	Fayetteville, Ark.	W	9-5

GRAMBLING STATE

Overall Series Record: 7-0 Record in Fayetteville, Ark.: 6-0 Record in North Little Rock, Ark.: 1-0

DATE	SITE	W/L	SCORE
6/4/10	Fayetteville, Ark.+	W	19-7
3/18/14	Fayetteville, Ark.	W	4-3
3/19/14	Fayetteville, Ark.	W	8-0
3/15/16	Fayetteville, Ark.	W	14-4
3/16/16	Fayetteville, Ark.	W	3-2
4/10/18	North Little Rock, Ark.	W	7-6
4/30/19	Fayetteville, Ark.	W	17-3

GRAND CANYON

Overall Series Record: 4-0 Record in Fayetteville, Ark.: 4-0

DATE	SITE	W/L	SCORE
4/5/17	Fayetteville, Ark.	W	11-2
4/5/17	Fayetteville, Ark.	W	6-1
3/10/20	Fayetteville, Ark.	W	6-1
3/11/20	Fayetteville, Ark.	W	10-9

HAWAI

Overall Series Record: 4-4 Record in Honolulu, Hawaii: 4-4

DATE	SITE	W/L	SCORE
2/27/87	Honolulu, Hawaii	L	8-4
2/28/87	Honolulu, Hawaii	L	6-5 (10)
3/1/87	Honolulu, Hawaii	W	9-7 (10)
3/2/87	Honolulu, Hawaii	W	7-4
3/1/90	Honolulu, Hawaii	L	9-3
3/2/90	Honolulu, Hawaii	W	17-9
3/2/90	Honolulu, Hawaii	L	2-1
3/2/06	Honolulu Hawaii	W	5-1

HAWAII PACIFIC

Overall Series Record: 3-1 Record in Honolulu, Hawaii: 3-1

DATE	SITE	W/L	SCORE
2/25/87	Honolulu, Hawaii	L	6-4
2/26/87	Honolulu, Hawaii	W	10-7
2/27/91	Honolulu, Hawaii	W	12-2
2/28/91	Honolulu, Hawaii	W	5-4

HOUSTON

Overall Series Record: 38-27 Record in Fayetteville, Ark.: 17-7 Record in Houston, Texas: 14-16 Record at Neutral Sites: 7-4

DATE	SITE	W/L	SCORE
4/27/74	Houston, Texas	Ĺ	8-0
4/27/74	Houston, Texas	L	6-5
4/27/74	Houston, Texas	L	8-3
4/25/75	Houston, Texas	W	5-1
4/26/75	Houston, Texas	W	3-0
4/26/75	Houston, Texas	L	10-3
3/5/76	Houston, Texas	L	9-4
3/6/76	Houston, Texas	L	1-0
3/6/76	Houston, Texas	L	3-2
3/4/77	Fayetteville, Ark.	W	5-3
3/5/77	Fayetteville, Ark.	W	2-0
3/5/77	Fayetteville, Ark.	L	5-0
4/21/78	Houston, Texas	W	6-5
4/22/78	Houston, Texas	W	5-1
4/22/78	Houston, Texas	L	14-4
4/20/79	Fayetteville, Ark.	W	5-3
4/21/79	Fayetteville, Ark.	W	3-0
4/21/79	Fayetteville, Ark.	W	11-10 (8)
3/21/80	Houston, Texas	W	13-6
3/22/80	Houston, Texas	W	4-2
3/22/80	Houston, Texas	L	11-6
4/17/81	Fayetteville, Ark.	L	5-3
4/18/81	Fayetteville, Ark.	W	15-4
4/18/81	Fayetteville, Ark.	W	2-1
5/15/81	Austin, Texas!	L	7-2
5/17/81	Austin, Texas!	W L	9-3
4/16/82	Houston, Texas	_	7-3
4/17/82	Houston, Texas	L W	2-0 1-0 (10)
4/17/82 5/14/82	Houston, Texas College Station, Texas!	W	9-6
5/16/82	College Station, Texas!	L	9-8
4/10/83	Fayetteville, Ark.	W	1-0
4/10/83	Fayetteville, Ark.	L	12-8
4/11/83	Fayetteville, Ark.	W	9-1
5/13/83	Austin, Texas!	W	4-3
5/15/83	Austin, Texas!	W	9-7
4/14/84	Houston, Texas	Ë	6-5
4/14/84	Houston, Texas	W	17-4
4/15/84	Houston, Texas	Ï.	4-3
4/5/85	Fayetteville, Ark.	W	16-12
4/6/85	Fayetteville, Ark.	W	5-4
4/6/85	Fayetteville, Ark.	L	10-9
4/4/86	Houston, Texas	W	15-6
4/5/86	Houston, Texas	W	3-2
4/5/86	Houston, Texas	W	10-6
3/27/87	Fayetteville, Ark.	L	4-3
3/28/87	Fayetteville, Ark.	W	10-3
3/28/87	Fayetteville, Ark.	W	12-6
5/17/87	Austin, Texas!	W	14-9
4/1/88	Houston, Texas	L	8-2
4/2/88	Houston, Texas	W	16-7
4/2/88	Houston, Texas	L	6-5 (10)
3/24/89	Fayetteville, Ark.	W	10-1
3/25/89	Fayetteville, Ark.	W	3-0
3/25/89	Fayetteville, Ark.	W	8-3
5/19/89	College Station, Texas!	W	5-4
3/23/90	Houston, Texas	W	6-1
3/24/90	Houston, Texas	W	6-4
3/24/90	Houston, Texas	L	6-0
5/19/90	Austin, Texas!	L	7-1
3/29/91	Fayetteville, Ark.	L	4-3
3/30/91	Fayetteville, Ark.	W	6-2
3/30/91	Fayetteville, Ark.	L	6-5
3/3/12	Houston, Texas	L	4-1

ILLINOIS

Overall Series Record: 3-0 Record in Fayetteville, Ark.: 2-0 Record at Neutral Sites: 1-0

2/27/17 Houston, Texas

DATE	SITE	W/L	SCORE
3/13/84	Fayetteville, Ark.	W	18-5
3/14/84	Fayetteville, Ark.	W	6-5
5/28/89	Waterbury, Conn.+	W	9-2

ILLINOIS-CHICAGO

Overall Series Record: 7-1 Record in Fayetteville, Ark.: 7-1

DATE	SITE	W/L	SCORE
3/1/03	Fayetteville, Ark.	W	8-7 (11)
3/1/03	Fayetteville, Ark.	W	6-4
3/2/03	Fayetteville, Ark.	W	13-2
3/12/04	Fayetteville, Ark.	W	4-3
3/14/04	Fayetteville, Ark.	L	9-1
3/3/05	Fayetteville, Ark.	W	7-4
3/5/05	Fayetteville, Ark.	W	15-4
3/6/05	Fayetteville, Ark.	W	9-2

ILLINOIS STATE

Overall Series Record: 5-2 Record in Fayetteville, Ark.: 5-2

DATE	SITE	W/L	SCORE
3/6/92	Fayetteville, Ark.	W	14-3
3/7/92	Fayetteville, Ark.	W	6-5 (10)
3/8/92	Fayetteville, Ark.	W	15-4
2/23/07	Fayetteville, Ark.	W	12-1
2/24/07	Fayetteville, Ark.	L	12-10
2/25/07	Fayetteville, Ark.	W	9-8 (10)
3/3/20	Fayetteville, Ark.	L	8-7

INDIANA

Overall Series Record: 1-1 Record in Fayetteville, Ark.: 1-0 Record at Neutral Sites: 0-1

DATE	SITE	W/L	SCORE
3/28/67	San Antonio, Texas	L	13-3
3/21/82	Fayetteville, Ark.	W	5-3

INDIANA STATE

Overall Series Record: 11-4 Record in Fayetteville, Ark.: 9-3 Record in Terre Haute, Ind.: 2-1

DATE	SITE	W/L	SCORE
3/10/84	Fayetteville, Ark.	W	3-2
3/10/84	Fayetteville, Ark.	W	7-3
3/11/84	Fayetteville, Ark.	W	6-3
3/8/85	Fayetteville, Ark.	W	9-7
3/9/85	Fayetteville, Ark.	W	7-2
3/9/85	Fayetteville, Ark.	W	3-1
3/9/86	Fayetteville, Ark.	L	5-1
3/9/86	Fayetteville, Ark.	W	2-1
3/10/86	Fayetteville, Ark.	W	12-3
3/12/88	Fayetteville, Ark.	L	11-9
3/12/88	Fayetteville, Ark.	L	13-9
4/1/90	Fayetteville, Ark.	W	4-2
4/26/91	Terre Haute, Ind.	L	7-3
4/27/91	Terre Haute, Ind.	W	6-5
4/27/91	Terre Haute, Ind.	W	8-3

IOWA

Overall Series Record: 2-0 Record in Fayetteville, Ark.: 1-0 Record at Neutral Sites: 1-0

DATE	SITE	W/L	SCORI
3/27/79	Fayetteville, Ark.	W	7-4
2/14/97	Arlington, Texas	W	26-0

IOWA STATE

Overall Series Record: 11-0 Record in Fayetteville, Ark.: 11-0

SCORE
4-1
2-0
4-0
1-0
9-4
14-0
21-5
12-2
21-11
10-4
18-7

KANSAS

Overall Series Record: 36-12 Record in Fayetteville, Ark.: 33-9 Record in Lawrence, Kan.: 3-3

DATE	SITE	W/L	SCORE
3/28/60	Fayetteville, Ark.	W	11-6
3/29/60	Fayetteville, Ark.	W	18-0
4/1/63	Lawrence, Kan.	W	15-7
4/2/63	Lawrence, Kan.	L	9-
5/3/85	Fayetteville, Ark.	W	10-4
5/4/85	Fayetteville, Ark.	W	6-5
5/4/85	Fayetteville, Ark.	W	6-2
2/27/88	Fayetteville, Ark.	W	12-3
2/27/88	Fayetteville, Ark.	W	19-4
2/28/88	Fayetteville, Ark.	W	5-3
2/25/89	Fayetteville, Ark.	W	3-2
2/25/89	Fayetteville, Ark.	W	7-0
2/26/89	Fayetteville, Ark.	W	18-4
2/24/90	Fayetteville, Ark.	L	10-4
2/25/90	Fayetteville, Ark.	W	3-2



||SERIES HISTORY

2/22/91	Fayetteville, Ark.	W	8-1
2/23/91	Fayetteville, Ark.	W	6-5
2/24/91	Fayetteville, Ark.	W	17-3
2/21/92	Fayetteville, Ark.	W	13-5
2/22/92	Fayetteville, Ark.	L	7-4
2/23/92	Fayetteville, Ark.	L	4-1
3/17/92	Lawrence, Kan.	L	6-5
2/27/93	Fayetteville, Ark.	L	3-1
2/27/93	Fayetteville, Ark.	W	6-4
2/28/93	Fayetteville, Ark.	W	9-2
2/18/94	Fayetteville, Ark.	L	5-3
2/19/94	Fayetteville, Ark.	L	4-2
2/20/94	Fayetteville, Ark.	W	5-3
2/17/95	Fayetteville, Ark.	W	12-10
2/18/95	Fayetteville, Ark.	W	8-2
2/19/95	Fayetteville, Ark.	W	8-6
3/18/96	Lawrence, Kan.	L	8-3
3/18/97	Fayetteville, Ark.	W	8-5
3/19/97	Fayetteville, Ark.	L	8-2
3/18/98	Lawrence, Kan.	W	12-7
3/23/99	Fayetteville, Ark.	W	7-6
3/24/99	Fayetteville, Ark.	L	9-6
3/22/00	Lawrence, Kan.	W	10-3
3/27/01	Fayetteville, Ark.	W	6-5
3/11/03	Fayetteville, Ark.	W	2-1
3/9/07	Fayetteville, Ark.	W	8-7
3/10/07	Fayetteville, Ark.	W	4-0
3/11/07	Fayetteville, Ark.	W	5-2
2/27/08	Fayetteville, Ark.	W	2-1
2/24/09	Fayetteville, Ark.	L	9-3
2/25/09	Fayetteville, Ark.	W	9-8 (10)
3/2/10	Fayetteville, Ark.	W	15-3
3/15/11	Fayetteville, Ark.	W	4-2

KANSAS STATE

Overall Series Record: 30-20 Record in Fayetteville, Ark.: 28-14 Record in Manhattan, Kan.: 0-5

DATE	SITE	W/L	SCORE
4/4/66	Fayetteville, Ark.	L	12-3
4/4/66	Fayetteville, Ark.	L	6-2
5/8/67	Manhattan, Kan.	L	13-2
5/8/67	Manhattan, Kan.	L	3-2
4/26/69	Fayetteville, Ark.	W	10-6
4/26/69	Fayetteville, Ark.	L	6-4
3/14/73	Fayetteville, Ark.	W	9-7
3/14/73	Fayetteville, Ark.	W	8-2
3/12/74	Fayetteville, Ark.	L	2-1
3/12/74	Fayetteville, Ark.	L	2-1
3/1/75	Fayetteville, Ark.	L	3-0
3/1/75	Fayetteville, Ark.	W	6-1
3/2/75	Fayetteville, Ark.	L	5-4
3/2/75	Fayetteville, Ark.	W	11-1
3/14/80	Fayetteville, Ark.	W	8-4
3/14/80	Fayetteville, Ark.	W	8-3
3/13/83	Fayetteville, Ark.	W	12-1
2/22/85	Fayetteville, Ark.	W	5-1
2/20/86	Fayetteville, Ark.	Ĺ	8-7
3/6/87	Fayetteville, Ark.	Ī	4-3
3/7/87	Fayetteville, Ark.	W	12-7
3/4/88	Fayetteville, Ark.	W	8-7
3/5/88	Fayetteville, Ark.	W	9-5
4/30/89	Fayetteville, Ark.	W	9-4
5/1/89	Fayetteville, Ark.	Ë	7-2
2/17/90	Favetteville, Ark.	W	2-1
2/17/90	Fayetteville, Ark.	W	5-1
2/18/90	Fayetteville, Ark.	i.	5-4
2/16/91	Favetteville, Ark.	Ĺ	6-0
2/16/91	Fayetteville, Ark.	W	3-2
2/17/91	Fayetteville, Ark.	W	3-2 (10)
2/15/92	Fayetteville, Ark.	Ľ	18-13
2/15/92	Fayetteville, Ark.	W	13-0
2/16/92	Fayetteville, Ark.	W	19-9
3/16/92	Manhattan, Kan.	L	11-7
2/21/93	Fayetteville, Ark.	W	10-1
2/25/94	Fayetteville, Ark.	W	22-4
	, ,	L	
2/26/94	Fayetteville, Ark.	W	11-10 4-1
2/27/94	Fayetteville, Ark.	W	7-6 (10)
2/23/96	Fayetteville, Ark.	**	
2/24/96	Fayetteville, Ark.	W	9-5
2/25/96	Fayetteville, Ark.	W	11-3
2/15/97	Arlington, Texas	L	7-6
3/20/01	Shreveport, La.	W	2-0
3/7/03	Manhattan, Kan.	L	9-8
3/9/03	Fayetteville, Ark.	W	12-4
3/10/03	Fayetteville, Ark.	W	4-3
3/10/03	Fayetteville, Ark.	W	18-5
6/2/13	Manhattan, Kan.+	L	4-3

4/25/17	Kansas City, Mo.	W	6-5
KENT ST	ATE		

Overall Series Record: 3-1 Record in Fayetteville, Ark.: 2-1 Record at Neutral Sites: 1-0

DATE	SITE	W/L	SCORE
6/16/12	Omaha, Neb.+	W	8-1
3/9/18	Fayetteville, Ark.	W	7-2
3/9/18	Fayetteville, Ark.	L	10-4
3/11/18	Fayetteville, Ark.	W	11-4

KENTUCKY

5/5/19 5/5/19

Lexington, Ky.

Overall Ser	ries Record: 44-26		
	Tayetteville, Ark.: 23-10		
	exington, Ky.: 19-14		
Record at I	Neutral Sites: 2-2		
DATE	SITE	W/L	SCORE
2/28/89	Lakeland, Fla.	W	8-4
3/1/89	Lakeland, Fla.	ï	6-2
4/4/92	Lexington, Ky.	Ĺ	14-6
4/4/92	Lexington, Ky.	W	10-9
4/5/92	Lexington, Ky,	L	10-7
4/9/93	Fayetteville, Ark.	W	1-0
4/10/93	Fayetteville, Ark.	L	9-3
4/10/93	Fayetteville, Ark.	W	8-4
3/23/96	Lexington, Ky.	W	16-9
3/23/96	Lexington, Ky.	L W	6-5
3/24/96 5/15/96	Lexington, Ky.	L	7-5 7-5
3/21/97	Birmingham, Ala.! Fayetteville, Ark.	Ĺ	11-5
3/22/97	Fayetteville, Ark.	W	9-8 (10)
3/23/97	Fayetteville, Ark.	W	11-4
4/24/98	Lexington, Ky.	W	17-1
4/25/98	Lexington, Ky.	L	15-5
4/26/98	Lexington, Ky.	L	4-3
4/9/99	Fayetteville, Ark.	W	15-2
4/10/99	Fayetteville, Ark.	W	10-1
4/11/99	Fayetteville, Ark.	W	9-5
5/19/99	Hoover, Ala.!	W	6-4
4/28/00	Fayetteville, Ark.	L	7-6
4/29/00	Fayetteville, Ark.	W	12-10
4/30/00 4/27/01	Fayetteville, Ark. Lexington, Ky.	W L	8-5 5-4
4/28/01	Lexington, Ky.	W	16-11
4/29/01	Lexington, Ky.	W	9-5
5/3/02	Fayetteville, Ark.	W	5-1
5/4/02	Fayetteville, Ark.	Ĺ	5-2
5/5/02	Fayetteville, Ark.	L	1-0
3/28/03	Lexington, Ky.	W	9-2
3/29/03	Lexington, Ky.	W	2-1
3/30/03	Lexington, Ky.	W	10-9
4/23/04	Fayetteville, Ark.	W	9-4
4/24/04	Fayetteville, Ark.	W	5-4
4/25/04	Fayetteville, Ark.	W	11-10
4/30/05 4/30/05	Lexington, Ky. Lexington, Ky.	L	8-5 11-8
5/1/05	Lexington, Ky.	Ĺ	7-1
4/14/06	Fayetteville, Ark.	W	10-9
4/15/06	Fayetteville, Ark.	W	10-6
4/16/06	Fayetteville, Ark.	Ĺ	7-5
3/16/07	Lexington, Ky.	W	10-2
3/17/07	Lexington, Ky.	L	7-5
3/18/07	Lexington, Ky.	W	14-5
4/2/10	Fayetteville, Ark.	L	12-8
4/3/10	Fayetteville, Ark.	W	10-1
4/4/10	Fayetteville, Ark.	W	17-16
4/23/11 4/23/11	Lexington, Ky.	L L	3-2 3-1
4/24/11	Lexington, Ky. Lexington, Ky.	W	5-1 (6)
4/13/12	Fayetteville, Ark.	W	8-7
4/14/12	Fayetteville, Ark.	Ë	5-4
4/14/12	Fayetteville, Ark.	Ĺ	2-1
5/3/13	Lexington, Ky.	W	2-1
5/4/13	Lexington, Ky.	W	5-3
5/4/13	Lexington, Ky.	L	4-3
4/10/15	Fayetteville, Ark.	W	5-3
4/11/15	Fayetteville, Ark.	L	16-4
4/12/15	Fayetteville, Ark.	W	7-3
4/22/16	Lexington, Ky. Lexington, Ky.	W W	1-0
4/23/16 4/23/16	Lexington, Ky.	W L	2-0 5-4
3/16/18	Fayetteville, Ark.	W	9-4
3/17/18	Fayetteville, Ark.	W	14-2
3/17/18	Fayetteville, Ark.	W	16-9
5/3/19	Lexington, Ky.	W	5-2
5/5/19	Lexington, Ky.	W	9-1 (7)
5/5/19	Lexinaton Kv	1	4-3 (7)

LAMAR

Overall Series Record: 5-3 Record in Fayetteville, Ark.: 5-1 Record at Neutral Sites: 0-2

DATE	SITE	W/L	SCORE
3/25/74	Fayetteville, Ark.	W	5-4
3/27/91	Fayetteville, Ark.	W	14-2
3/28/91	Fayetteville, Ark.	W	6-5
5/12/93	Fayetteville, Ark.	W	5-1
5/13/93	Fayetteville, Ark.	W	12-10
5/13/93	Fayetteville, Ark.	L	14-7
5/30/03	Austin, Texas+	L	3-2
5/31/03	Austin, Texas+	L	7-6 (11)

LE MOYNE

Overall Series Record: 2-1 Record in Fayetteville, Ark.: 1-0 Record at Neutral Sites: 1-1

DATE	SITE	W/L	SCORE
5/25/89	Waterbury, Conn.+	L	7-5
5/29/89	Waterbury, Conn.+	W	6-5
6/4/04	Fayetteville, Ark.+	W	4-1

LIBERTY

Overall Series Record: 1-0 Record at Neutral Sites: 1-0

DATE	SITE	W/L	SCORE
DAIL	2115	W/L	SCURE
5/30/14	Charlottosvilla Va+	W	3-2

LINCOLN

Overall Series Record: 2-0 Record in Fayetteville, Ark.: 2-0

DATE	SITE	W/L	SCORE
3/8/72	Fayetteville, Ark.	W	8-2
3/8/72	Fayetteville, Ark.	W	10-0

LITTLE ROCK

Overall Series Record: 0-1 Record in Fayetteville, Ark.: 0-1

DATE	SITE	W/L	SCORE
4/2/19	Favetteville Ark	1	17-7

LONG BEACH STATE

Overall Series Record: 6-7 Record in Fayetteville, Ark.: 4-3 Record in Long Beach, Calif.: 2-4

DATE	SITE	W/L	SCORE
4/7/98	Fayetteville, Ark.	W	5-3
4/8/98	Fayetteville, Ark.	W	12-9
3/5/99	Long Beach, Calif.	L	5-4 (12)
3/6/99	Long Beach, Calif.	W	11-4
3/7/99	Long Beach, Calif.	L	8-0
2/25/00	Fayetteville, Ark.	L	9-8
2/26/00	Fayetteville, Ark.	L	16-3
2/27/00	Fayetteville, Ark.	L	8-6
2/17/01	Fayetteville, Ark.	W	12-4
2/18/01	Fayetteville, Ark.	W	6-3
2/22/02	Long Beach, Calif.	L	7-1
2/23/02	Long Beach, Calif.	L	4-0
2/24/02	Long Beach, Calif.	W	5-3

LOUISIANA COLLEGE Overall Series Record: 0-1

Record in Pineville, La.: 0-1

DATE	SITE	W/L	SCORE
1960	Pineville, La.	L	12-5

LOUISIANA-LAFAYETTE

4-3 (7)

Overall Series Record: 1-4 Record in Fayetteville, Ark.: 1-0 Record in Lafayette, La.: 0-2 Record at Neutral Sites: 0-2

DATE	SITE	W/L	SCORE
5/15/85	Fayetteville, Ark.	W	11-2
2/26/86	Lafayette, La.	L	5-3
3/19/89	Shreveport, La.	L	8-4
3/16/91	Shreveport, La.	L	11-2
2/12/99	Lafayette, La.	L	6-2

Second and Second Sec									9	SERIES HIS	STORY	Δ
Month Mont	LOUISIA	NA TECH		ı	4/21/96	Baton Rouge, La.	L	9-4	3/2/85	Favetteville, Ark.	W	15-1
Second and Partial All Sun-5 1997							Ĺ					4-1
Married Marr							_		3/9/87	Fayetteville, Ark.	W	13-3
STE												
March Marc												
Solitable Soli					3/21/98	Baton Rouge, La.	_					
20/09 September S. K.									DATE	SITE	w/ı	SCORE
2009 Sprightenia Ar.												6-5
April Apri	3/21/90	Fayetteville, Ark.										13-3
3/9996 Paper 1.5					3/21/99		W					5-1
2009									3/20/78	Fayetteville, Ark.	W	10-0
Section Report La L C 24 4900 Bolin Region L T T 1970 Borroll Stein Record C T							L		MAINE			
2006							L			eries Record: 1-0		
College												
2009 2009											w/ı	SCUDE
2000000 200000000000000000000000000												14-0
2000 2000							L		-,,	,		
2,000 2,00	2/19/05			10-8			L		MANKA	TO STATE		
252.06							L					
202000 Ranton La W 4-92 20200 Ranton La U 4-92 20200 Ranton Rospe, La U 4-92 20200 Ranton Ro									Record in	ı Fayetteville, Ark.: 3-1		
2000 Ruston 1.							_					SCORE
22-2070 Rosche L.											W	4-2
24/00 Miston La			L								L	9-3
Company Comp	2/4/07				4/11/04	Baton Rouge, La.		7-5				2-0 2-0
\$2000 42400 5000									3/23/10	rayetteville, AIR.	11	2.0
2,706 Feyelthrelle, Ark. 1 3-2 4,720 6 2,720 7 7 7 7 7 7 7 7 7							_		MARVI	IND		
2007 Sixton La												
30/19 Feyterbrille, Ark. W							_					
3/89/96 Fayetterille, Ark. W 4-2 SA/07 Fayetterille, Ark. U 5-5 S/50/07 Fayetterille, Ark. W 5-0 S/50/07 Fayetterille, Ark. W 5-0 S/50/07 Fayetterille, Ark. W 5-0 S/50/07 Fayetterille, Ark. U 5-1 S/50/07 Fayetterille, Ark. U 5-1 S/50/07 Fayetterille, Ark. W 5-0 S/50/07 Fayetterille, Ark. U 5-1 S/50/07 Fayetterille, Ark. U 5-0 S/50/07 Fayetterille, Ark. U 5-									DATE	SITE	w/ı	SCORE
	3/8/19	Fayetteville, Ark.									L	13-6
MOVELES STATE MCL Scroot September												
DVPLA (LA) 3/22/08 Baton Rooge, La W 14-13 (10) Coreal Series Record: 6-2 3/23/08 Baton Rooge, La L 42 57/209 Fayetteville, Ark W 13-14 Corea 57/209 Fayetteville, Ark L 4-2 57/209 Fayetteville, Ark L 4-3 57/209 Fayetteville, Ark W 1-3	3/10/19	Fayetteville, Ark.	W	11-0					MCNEES	SE STATE		
Agriculture							_		Overall Se	eries Record: 6-3		
Page					3/23/08			4-2				
DATE SITE W/L SCORE									Record in	Lake Charles, La.: 2-0		
1960 New Orleans, La							_					SCORE
1950 New Orleans, La. 1 195 1979 1970 1970 1980							L I					5-2
LOYOLA MARYMOUNT							Ĺ					14-9 4-1
April	1700	new oricans, Ea.	-	, 3	3/19/10		W					7-1
AB/II Fayeterille Ark W 4-20	LOYOLA	MARYMOUNT										7-2
April Apri				_								3-2
April Street Will Stoke Street Will Stoke Stok											W	7-6
DATE STE W/L SONE 3/30/12 Baton Rouge, La. L 10-6	кесога ат	Neutral Sites: 0-1								,	L W	8-6 8-3
Alifornia Alif							L		3/2/11	rayetteville, Ark.	**	0.3
Symbol S							L		МЕМРН	ıs		
Secord in Fayetteville, Ark: L 9-0 4/13/13 Fayetteville, Ark: W 8-3 8-8 Record in Fayetteville, Ark: 18-7 Secord in Fayetteville, Ark: 18-7 Secord in Fayetteville, Ark: 18-7 Secord in Ration Rouge, La: L 10-7 Secord in Ration Ro							L I					
LSU												
Secord and Neutral Sites: 2-1 Secord at Neutral Sites: 2-1		•									1.1	
April Baton Rouge, La. L Dotal Street Street Street April Baton Rouge, La. L Dotal Street											<u>-1</u>	
Record in Baton Rouge, La.: 12-36 Record at Neutral Sites: 4-13 Alfa/14 Baton Rouge, La. L 5-3 3/27/64 Little Rock, Ark. L 31 3/27/64 Little Rock, Ark. L 33/27/64 Little Rock												
April Apri							_					SCORE
DATE SITE W/L SCORE 5/22/14 Hoover, Ala.l L 11-1 3/30/64 Memphis, Tenn. L 6 6 6 6 6 6 6 6 6					4/13/14							5-3 13-6
1960 Fayetteville, Ark. L S-1 1960 Baton Rouge, La. W 11-5 3/20/15 Fayetteville, Ark. W S-1 4/23/65 Fayetteville, Ark. L 16-3 4/23/65 Fayetteville, Ark. L 16-3 4/23/65 Fayetteville, Ark. L 16-3 4/23/65 Fayetteville, Ark. W 4/24/66 Memphis, Tenn. L W W W W W W W W W			w/ı	COORE	5/22/14	Hoover, Ala.!	L	7-2				6-0
1960 Baton Rouge, La. L. L. L. L. L. L. L.									3/31/64			4-0
4/15/63 Baton Rouge, La. L 10-5 15/21/15 Fayetteville, Ark. L 7-4 4/16/64 Baton Rouge, La. L 10-2 15/21/15 Hoover, Ala.! L 10-5 15/16/16 Baton Rouge, La. L 8-7 15/16/16 Baton Rouge, La. L 10-9 (10) 16/3/87 Omaha, Neb.+ L 5-2 15/16/16 Baton Rouge, La. L 10-9 (10) 16/3/87 Omaha, Neb.+ L 5-2 15/16/16 Baton Rouge, La. L 10-9 (10) 16/3/87 Omaha, Neb.+ L 5-2 15/16/16 Baton Rouge, La. L 10-9 (10) 15/16/16/16/16/16/16/16/16/16/16/16/16/16/		,										6-4
4/16/63 Baton Rouge, La. L 10-2 1/2/2/86 Baton Rouge, La. L 8-7 5/6/16 Baton Rouge, La. L 5-5 4/9/66 Memphis, Tenn. L 6/2/2/3/86 Baton Rouge, La. L 10-9 (10) 5/3/87 Omaha, Neb.+ L 5-2 5/8/16 Baton Rouge, La. L 10-9 (10) 4/15/67 Memphis, Tenn. L 8-1 4/18/92 Baton Rouge, La. L 12-4 4/18/92 Baton Rouge, La. L 12-4 4/18/92 Baton Rouge, La. L 12-4 4/18/93 Baton Rouge, La. L 12-4 4/18/93 Baton Rouge, La. L 12-4 4/18/93 Reyetteville, Ark. L 10-8 15/2/17 Hoover, Ala.! L 2-1 5/2/18/3 Fayetteville, Ark. L 3-0 5/4/18/3 Fayetteville, Ark. L 3-0 5/4/18/3 Fayetteville, Ark. L 3-0 5/4/18 Baton Rouge, La. L 13-7 5/2/18/3 Baton Rouge, La. L 13-7 5/2/18/3 Baton Rouge, La. L 13-7 5/2/2/3 Baton Rouge, La. L 13-7				10-5			_					4-2
2/22/86 Baton Rouge, La. L 8-7 2/23/86 Baton Rouge, La. W 7-6 5/71/6 Baton Rouge, La. L 10-9 (10) 4/15/67 Memphis, Tenn. L 8-6 4/15/67 Memphis, Tenn. L 8-7 4/18/92 Baton Rouge, La. L 12-2 4/17/17 Fayetteville, Ark. W 9-3 4/15/68 Fayetteville, Ark. L 10-8 4/15/68 Fayetteville, Ark. L 10-8 4/15/69 Memphis, Tenn. L 6-1 Memphis, Tenn. L 10-8 4/15/67 Memphis, Tenn. L 10-8 4/15/68 Memphis, Tenn. L 10-8 4/15/68 Memphis, Tenn. L 10-8 4/15/68 Memphis, Tenn. L 10-8 4/15/69 Memphis, Ten	4/16/63	Baton Rouge, La.	L	10-2			Ĺ					9-8 6-1
5/7/16 Baton Rouge, La. L 10-9 (IO) 4/15/67 Memphis, Tenn. W 4 4/15/68 Fayetteville, Ark. L T T 4/15/68 Fayetteville, Ark. L T T T T T T T T T					5/6/16	Baton Rouge, La.	L	5-4				8-1
5/8/16 Baton Rouge, La. L. 12-2 4/18/92 Baton Rouge, La. L. L. 12-4 4/17/17 Fayetteville, Ark. L. L. L. L. L. L. L.							L					4-0
A/18/92									4/15/68	Fayetteville, Ark.	L	7-4
4/19/92 Baton Rouge, La. L 8-4 4/24/93 Fayetteville, Ark. L 3-0 5/27/17 Hoover, Ala.! L 4/24/93 Fayetteville, Ark. L 3-0 5/27/17 Hoover, Ala.! L 4-2 5/27/10 Memphis, Tenn. W 77 4/24/93 Fayetteville, Ark. L 8-2 5/5/18 Baton Rouge, La. L 6-4 4/25/93 Fayetteville, Ark. L 8-2 5/6/18 Baton Rouge, La. L 7-5 5/5/18 Baton Rouge, La. L 7-5 4/22/93 Baton Rouge, La. L 11-3 5/6/18 Baton Rouge, La. L 11-3 5/26/18 Hoover, Ala.! L 2-1 4/23/94 Baton Rouge, La. L 11-3 5/26/18 Hoover, Ala.! L 2-1 4/23/94 Baton Rouge, La. L 16-4 4/23/94 Baton Rouge, La. L 16-4 4/24/94 Baton Rouge, La. L 16-5 5/19/9 Fayetteville, Ark. W 11-6 5/20/94 Oxford, Miss.! L 6-4 4/21/95 Fayetteville, Ark. L 10-3 5/20/94 Oxford, Miss.! L 10-3 4/21/95 Fayetteville, Ark. L 10-3 4/21/95 Fayetteville, Ark. L 10-3 4/23/95 Fayetteville, Ark. L 10-3 5/21/95 Starkville, Ark. L 10-3 5/21/95 Starkville, Ark. L 10-3 5/21/95 Starkville, Miss.! L 7-6 4/19/96 Baton Rouge, La. W 3-2 5/21/95 Starkville, Miss.! L 7-6 4/19/96 Baton Rouge, La. W 3-2 5/21/95 Starkville, Miss.! L 7-6 4/19/96 Baton Rouge, La. W 3-2 5/21/95 Starkville, Miss.! L 7-6 4/19/96 Baton Rouge, La. W 3-2 5/21/96 Baton Rouge, L												13-7
5/14/93	4/19/92	Baton Rouge, La.	L	8-4			Ĺ					6-0 10-3
4/24/93 Fayetteville, Ark. L L L L L L L L L					5/27/17	Hoover, Ala.!		4-2				7-6
4/25/93 Fayetteville, Ark. L 8-2 5/6/18 Baton Rouge, La. L 7-5 4/24/11 Fayetteville, Ark. W 4/23/94 Baton Rouge, La. L 11-3 5/26/18 Hoover, Ala.! L 2-1 4/24/17 Fayetteville, Ark. W 14-4 4/23/94 Baton Rouge, La. L 16-4 4/24/94 Baton Rouge, La. W 6-5 5/20/94 Oxford, Miss.! L 6-4 4/21/95 Fayetteville, Ark. L 10-3 5/21/95 Fayetteville, Ark. L 13-7 5/21/95 Fayetteville, Ark. L 13-7 5/21/95 Starkville, Miss.! L 7-6 4/19/96 Baton Rouge, La. W 3-2 14/19/96 Baton Rouge, La.									5/2/70	Memphis, Tenn.	W	7-3
5/22/93 Baton Rouge, La.! L 13-7									4/24/71	Fayetteville, Ark.	W	6-5
4/23/94 Baton Rouge, La. L 11-3 5/9/19 Fayetteville, Ark. W 14-4 4/14/73 Fayetteville, Ark. L 3 4/23/94 Baton Rouge, La. W 6-5 5/10/19 Fayetteville, Ark. W 11-6 31/86 Little Rock, Ark. W 6-5 5/20/94 Oxford, Miss.! L 6-4 6-5 5/11/19 Fayetteville, Ark. L 31/86 Little Rock, Ark. W 6-5 4/21/95 Fayetteville, Ark. L 10-3 4/21/95 Fayetteville, Ark. L 13-7 4/23/95 Fayetteville, Ark. W 5-3 5-3 Fayetteville, Ark. W 2/21/87 Fayetteville, Ark. W 2/22/87 Fayetteville, Ark. W 14-4 4/14/73 Fayetteville, Ark. W 6-5 5/11/19 Fayetteville, Ark. L 31/86 Little Rock, Ark. W 2/14/87 Memphis, Tenn. T 2/21/87 Fayetteville, Ark. W 2/21/87 Fayetteville, Ark. W 2/22/87 Fayetteville, Ark. W 2/22/87 Fayetteville, Ark. W							_					4-3
4/23/94 Baton Rouge, La. L 16-4 d/24/94 Baton Rouge, La. W 6-5 5/10/19 Fayetteville, Ark. W 11-6 3/1/96 Little Rock, Ark. W 6-5 4/11/9 Fayetteville, Ark. L 31/966 Little Rock, Ark. W 6-6 4/14/87 Memphis, Tenn. W 6-7 4/14/87 Memphis, Tenn. W 2/14/87 Memphis, Tenn. T 4/18/14/87 Memphis, Tenn. T 2/14/87 Memphis, Tenn. T 2/14/87 Memphis, Tenn. 1/18/14/87 Memphis, Tenn. 1/18/14/87 Memphis, Tenn. 1/18/14/87 Memphis, Tenn. 2/14/87 Memphis, Tenn. 2/14/87 Memphis, Tenn. 2/14/87 Memphis, Tenn. 2/14/87 Memphis, Tenn.	4/23/94	Baton Rouge, La.	L	11-3								1-0 3-0
April Apri					5/10/19	Fayetteville, Ark.	W	11-6				6-2
2/14/87 Memphis, Tenn. T 2/14/87 Memphis, Tenn. T 2/14/87 Memphis, Tenn. T 2/14/87 Memphis, Tenn. T 2/14/87 Fayetteville, Ark. L 13-7					5/11/19	Fayetteville, Ark.	L	3-2				3-1
4/23/95 Fayetteville, Ark. L 13-7 LOBBUCA CHRISTIAN 2/21/07 Fayetteville, Ark. W 21 4/23/95 Fayetteville, Ark. W 5-3 Necord in Fayetteville, Ark.: 4-0 2/22/87 Fayetteville, Ark. W 14 5/21/95 Starkville, Miss.! L 7-6 Record in Fayetteville, Ark.: 4-0 3/15/93 Memphis, Tenn. L 6 4/19/96 Baton Rouge, La. W 3-2 DATE SITE W/L SCORE 3/16/94 Fayetteville, Ark. W									2/14/87	Memphis, Tenn.	T	2-2
4/23/95 Fayetteville, Ark. W 5-3 Overall series Record: 4-0 2/22/81 Fayetteville, Ark. W 14 5/21/95 Starkville, Miss.! L 7-6 Record in Fayetteville, Ark.: 4-0 3/15/93 Memphis, Tenn. L 8 4/19/96 Baton Rouge, La. W 3-2 DATE SITE W/L SCORE 3/17/93 Memphis, Tenn. L 8 4/19/96 Fayetteville, Ark. W 3/15/94 Fayetteville, Ark. W	4/23/95											21-5
3/21/95 Stall kVille, Miss.! L 176 4/19/96 Baton Rouge, La. W 3-2 DATE SITE W/L SCORE 3/16/94 Favetteville Ark W	4/23/95	Fayetteville, Ark.	W	5-3								14-7 6-3
4/19/90 Batton Rouge, Ed. W 3-2 DATE SITE W/L SCORE 3/16/94 Favetteville Ark W							_					8-7
4/20/96 Baton Rouge, La. L 11-4 3/1/85 Fayetteville, Ark. W 15-4	4/19/96 4/20/96	Baton Rouge, La. Baton Rouge, La.	W L	3-2 11-4					3/16/94	Fayetteville, Ark.	W	7-1



6-0

1-0

11-6

8-7

9-2

7-6 (11)

A / D A / D A	Caracilla Nica		0.0
4/24/84	Greenville, Miss.	L	9-8
4/25/84	Little Rock, Ark.	W	10-9 (10)
4/30/85	Greenville, Miss.	L	16-2
5/1/85	Little Rock, Ark.	W	13-1
6/3/85	Omaha, Neb.+	L	5-4
4/25/92	Starkville, Miss.	L	2-0
4/25/92	Starkville, Miss.	L	3-2
4/26/92	Starkville, Miss.	L	7-6
5/1/93	Fayetteville, Ark.	L	5-3
5/1/93	Fayetteville, Ark.	L	6-4
5/2/93	Fayetteville, Ark.	W	8-3
5/20/93	Baton Rouge, La.!	W	5-2
4/29/94	Starkville, Miss.	L	10-9
4/30/94	Starkville, Miss.	W	12-11
5/1/94	Starkville, Miss.	W	14-4
4/28/95	Fayetteville, Ark.	W	16-1
4/29/95	Fayetteville, Ark.	W	10-9
4/30/95	Fayetteville, Ark.	W	12-7
4/26/96	Starkville, Miss.	L	8-6
4/27/96	Starkville, Miss.	W	6-2
4/28/96	Starkville, Miss.	L	10-6
5/9/97	Fayetteville, Ark.	W	8-5
5/10/97	Fayetteville, Ark.	Ľ	13-5
5/11/97	Fayetteville, Ark.	Ĺ	17-10
5/8/98	Starkville, Miss.	W	14-10 (10)
5/9/98	Starkville, Miss.	L	17-3
5/10/98	Starkville, Miss.	W	8-3
5/14/98	Hoover, Ala.!	W	10-3
5/16/98	Hoover, Ala.!	W	7-3
		W	6-4
4/30/99	Fayetteville, Ark.		
5/1/99	Fayetteville, Ark.	W	7-4
5/2/99	Fayetteville, Ark.	W	7-5
3/31/00	Starkville, Miss.	L	3-2
3/30/01	Fayetteville, Ark.	W	6-5
3/31/01	Fayetteville, Ark.	L	9-3
4/1/01	Fayetteville, Ark.	L	10-2
4/12/02	Starkville, Miss.	L	17-4
4/13/02	Starkville, Miss.	W	7-3
4/14/02	Starkville, Miss.	L	6-4
3/21/03	Fayetteville, Ark.	L	4-3 (10)
3/22/03	Fayetteville, Ark.	L	8-3
3/23/03	Fayetteville, Ark.	L	5-1
5/15/04	Starkville, Miss.	L	3-2
5/16/04	Starkville, Miss.	L	5-4
5/16/04	Starkville, Miss.	W	4-2
3/25/05	Fayetteville, Ark.	L	5-3
3/26/05	Fayetteville, Ark.	L	13-4
3/27/05	Fayetteville, Ark.	W	10-5
4/22/06	Starkville, Miss.	W	6-2
4/22/06	Starkville, Miss.	L	9-8
4/23/06	Starkville, Miss.	W	6-4
4/6/07	Fayetteville, Ark.	Ĺ	11-9
4/7/07	Fayetteville, Ark.	Ĺ	2-1
4/8/07	Fayetteville, Ark.	W	9-3
5/15/08	Starkville, Miss.	L	6-5
5/16/08	Starkville, Miss.	Ĺ	6-5
5/17/08	Starkville, Miss.	W	15-10
3/27/09	Fayetteville, Ark.	W	20-9
3/29/09	Fayetteville, Ark.	W	5-1
3/29/09	Fayetteville, Ark.	Ľ	12-4
4/9/10	Starkville, Miss.	W	8-3
4/10/10	Starkville, Miss.	W	8-5
		W	
4/11/10	Starkville, Miss. Fayetteville, Ark.	W	13-3
4/15/11	Fayetteville, Ark.	W	6-5
4/16/11			6-1
4/17/11	Fayetteville, Ark.	L W	5-3
5/26/11	Hoover, Ala.!		7-2
3/23/12	Starkville, Miss.	L	11-2
3/24/12	Starkville, Miss.	W	8-0
3/25/12	Starkville, Miss.	W	8-5 (11)
5/22/12	Hoover, Ala.!	L	9-1
3/29/13	Fayetteville, Ark.	W	5-4
3/30/13	Fayetteville, Ark.	L	4-1
3/31/13	Fayetteville, Ark.	W	3-1
3/29/14	Starkville, Miss.	W	4-0
3/29/14	Starkville, Miss.	L	5-1
3/30/14	Starkville, Miss.	L	5-1
4/24/15	Fayetteville, Ark.	W	7-6
4/25/15	Fayetteville, Ark.	W	6-1
4/26/15	Fayetteville, Ark.	L	2-1
5/19/16	Starkville, Miss.	L	7-0
5/20/16	Starkville, Miss.	L	5-1
5/21/16	Starkville, Miss.	L	9-4
3/17/17	Fayetteville, Ark.	W	3-1
3/18/17	Fayetteville, Ark.	W	5-4
3/19/17	Fayetteville, Ark.	W	6-1
5/25/17	Hoover, Ala.!	L	4-3
5/26/17	Hoover, Ala.!	W	9-2
4/20/18	Starkville, Miss.	L	6-5
4/21/18	Starkville, Miss.	Ĺ	5-3
	•		

4/21/18	Starkville, Miss.	L	7-5
4/18/19	Fayetteville, Ark.	W	5-3
4/19/19	Fayetteville, Ark.	W	12-5
4/20/19	Fayetteville, Ark.	W	10-2
MISSISS	IPPI VALLEY STATE		
Overall Se	ries Record: 10-0		
Record in	Fayetteville, Ark.: 8-0		
Record at	Neutral Sites: 2-0		
DATE	SITE	W/L	SCORE
5/12/08	Fayetteville, Ark.	W	12-3
5/12/08 3/26/13			12-3 6-0
., ,	Fayetteville, Ark.	W	
3/26/13	Fayetteville, Ark. Fayetteville, Ark.	W	6-0
3/26/13 3/27/13	Fayetteville, Ark. Fayetteville, Ark. North Little Rock, Ark.	W W W	6-0 2-1
3/26/13 3/27/13 3/25/14	Fayetteville, Ark. Fayetteville, Ark. North Little Rock, Ark. Fayetteville, Ark.	W W W	6-0 2-1 6-0
3/26/13 3/27/13 3/25/14 3/25/14	Fayetteville, Ark. Fayetteville, Ark. North Little Rock, Ark. Fayetteville, Ark. Fayetteville, Ark.	W W W W	6-0 2-1 6-0 12-1
3/26/13 3/27/13 3/25/14 3/25/14 3/26/14	Fayetteville, Ark. Fayetteville, Ark. North Little Rock, Ark. Fayetteville, Ark. Fayetteville, Ark. North Little Rock, Ark.	W W W W	6-0 2-1 6-0 12-1 3-0
3/26/13 3/27/13 3/25/14 3/25/14 3/26/14 4/7/15	Fayetteville, Ark. Fayetteville, Ark. North Little Rock, Ark. Fayetteville, Ark. Fayetteville, Ark. North Little Rock, Ark. Fayetteville, Ark.	W W W W W	6-0 2-1 6-0 12-1 3-0 8-1

MISSOURI

Overall Series Record: 21-14 Record in Fayetteville, Ark.: 11-4 Record in Columbia, Mo.: 9-6 Record at Neutral Sites: 1-4

DATE	SITE	W/L	SCORE
1960	Fayetteville, Ark.	L	21-8
1960	Fayetteville, Ark.	W	9-8
4/3/62	Columbia, Mo.	L	15-7
4/4/62	Columbia, Mo.	L	10-4
3/30/63	Fayetteville, Ark.	L	10-6
3/30/63	Fayetteville, Ark.	W	6-5
3/27/68	San Antonio, Texas	L	8-4
3/22/72	Columbia, Mo.	W	9-6
3/22/72	Columbia, Mo.	L	3-1
5/23/80	Tulsa, Okla.+	L	6-0
3/2/81	Lakeland, Fla.	W	7-5
3/3/81	Lakeland, Fla.	L	8-6
2/27/84	Lakeland, Fla.	L	4-0
5/10/87	Columbia, Mo.	L	12-11 (10)
4/27/88	Fayetteville, Ark.	W	8-6
4/11/89	Columbia, Mo.	W	7-4
4/16/91	Columbia, Mo.	L	11-3
4/1/97	Fayetteville, Ark.	W	4-3
4/15/97	Columbia, Mo.	W	8-6
3/19/02	Columbia, Mo.	W	11-10
6/5/04	Fayetteville, Ark.+	W	10-7
5/1/12	Fayetteville, Ark.	W	6-3
5/2/12	Fayetteville, Ark.	W	2-0
5/15/14	Columbia, Mo.	W	9-4
5/16/14	Columbia, Mo.	W	4-0
5/17/14	Columbia, Mo.	W	7-5 (10)
4/1/16	Fayetteville, Ark.	W	7-6
4/2/16	Fayetteville, Ark.	L	8-5
4/3/16	Fayetteville, Ark.	L	10-1
3/24/17	Columbia, Mo.	W	9-2
3/25/17	Columbia, Mo.	L	7-2
3/26/17	Columbia, Mo.	W	9-8
3/15/19	Fayetteville, Ark.	W	2-0
3/16/19	Fayetteville, Ark.	W	4-3
3/17/19	Fayetteville, Ark.	W	3-2

MISSOURI SOUTHERN

Overall Series Record: 44-1-1 Record in Fayetteville, Ark.: 43-0-1 Record in Joplin, Mo.: 1-1

DATE	SITE	W/L	SCORE
3/12/76	Fayetteville, Ark.	W	7-0
3/12/76	Fayetteville, Ark.	T	0-0 (12)
3/9/77	Fayetteville, Ark.	W	6-0
3/9/77	Fayetteville, Ark.	W	7-6
2/17/78	Fayetteville, Ark.	W	5-3
2/17/78	Fayetteville, Ark.	W	6-0
2/27/79	Fayetteville, Ark.	W	5-0
2/27/79	Fayetteville, Ark.	W	3-2
1979	Joplin, Mo.	L	9-8
1979	Joplin, Mo.	W	6-5
2/22/80	Fayetteville, Ark.	W	15-0
2/22/80	Fayetteville, Ark.	W	7-0
2/24/81	Fayetteville, Ark.	W	8-2
2/24/81	Fayetteville, Ark.	W	7-4
2/20/82	Fayetteville, Ark.	W	7-2
2/20/82	Fayetteville, Ark.	W	14-2
2/25/83	Fayetteville, Ark.	W	11-3
2/25/83	Fayetteville, Ark.	W	8-6
4/9/84	Fayetteville, Ark.	W	12-1

5/4/70

4/23/80

4/29/81

4/28/82

4/26/83

4/27/83

Starkville, Miss.

Greenville, Miss.

Greenville, Miss.

Greenville, Miss.

Greenville, Miss.

Helena, Ark.

SERIES HISTORY	
----------------	--

7	
7-	·
	L

2/25/85	Fayetteville, Ark.	W	12-1
2/25/85	Fayetteville, Ark.	W	8-3
4/30/86	Fayetteville, Ark.	W	4-1
2/23/87	Fayetteville, Ark.	W	4-3
2/23/87	Fayetteville, Ark.	W	13-10
4/29/87	Fayetteville, Ark.	W	20-5
2/13/88	Fayetteville, Ark.	W	12-4
2/14/88	Fayetteville, Ark.	W	17-5
2/24/89	Fayetteville, Ark.	W	6-2
2/16/90	Fayetteville, Ark.	W	12-6
2/15/91	Fayetteville, Ark.	W	7-5
2/14/92	Fayetteville, Ark.	W	12-1
2/13/93	Fayetteville, Ark.	W	17-1
2/14/93	Fayetteville, Ark.	W	10-5
3/2/94	Fayetteville, Ark.	W	10-3
2/10/95	Fayetteville, Ark.	W	5-4
2/7/96	Fayetteville, Ark.	W	15-2
4/16/96	Fayetteville, Ark.	W	4-2
2/11/97	Fayetteville, Ark.	W	24-1
4/2/97	Fayetteville, Ark.	W	12-8
2/11/98	Fayetteville, Ark.	W	24-5
4/21/98	Fayetteville, Ark.	W	11-2
2/6/99	Fayetteville, Ark.	W	7-6
2/5/00	Fayetteville, Ark.	W	18-5
2/4/01	Fayetteville, Ark.	W	25-6
2/11/02	Fayetteville, Ark.	W	13-1
4/29/03	Fayetteville, Ark.	W	7-3

MISSOURI :	STA	TE
------------	-----	----

Overall Series Record: 55-26 Record in Fayetteville, Ark.: 36-13 Record in Springfield, Mo.: 19-12 Record at Neutral Sites: 0-1

DATE	SITE	W/L	SCORE
3/26/66	Fayetteville, Ark.	W	7-5
4/22/67	Springfield, Mo.	L	6-5
4/22/67	Springfield, Mo.	L	4-3
1968	Springfield, Mo.	W	12-9
5/6/69	Fayetteville, Ark.	W	3-2
5/6/69	Fayetteville, Ark.	L	2-0
4/18/70	Springfield, Mo.	W	6-4
4/13/71	Fayetteville, Ark.	W	6-2
4/13/71	Fayetteville, Ark.	L	3-2
4/18/72	Springfield, Mo.	L	7-2
4/18/72	Springfield, Mo.	W	8-7
1973	Fayetteville, Ark.	W	7-5
1973	Fayetteville, Ark.	W	13-4
4/9/74	Springfield, Mo.	W	9-5
4/9/74	Springfield, Mo.	W	10-8
4/6/76	Fayetteville, Ark.	W	11-3
4/6/76	Fayetteville, Ark.	W	8-5
4/5/77	Fayetteville, Ark.	W	4-3
4/5/77	Fayetteville, Ark.	W	6-3
4/5/78	Springfield, Mo.	L	15-4
4/5/78	Springfield, Mo.	W	3-2
4/3/79	Fayetteville, Ark.	W	5-1
4/3/79	Fayetteville, Ark.	W	4-3
4/27/81	Fayetteville, Ark.	W	6-4
4/27/81	Fayetteville, Ark.	L	4-3
4/20/82	Fayetteville, Ark.	W	9-8
4/20/82	Fayetteville, Ark.	W	6-2
4/19/83	Springfield, Mo.	W	6-3
4/19/83	Springfield, Mo.	L	3-2
4/17/84	Fayetteville, Ark.	W	9-5
4/17/84	Fayetteville, Ark.	W	5-1
4/16/85	Fayetteville, Ark.	W	6-5
4/8/86	Fayetteville, Ark.	W	6-2
5/10/88	Springfield, Mo.	L	9-5
3/2/90	Fayetteville, Ark.	W	12-11
4/18/90	Fayetteville, Ark.	W	7-2
4/24/91	Fayetteville, Ark.	W	1-0
4/30/91	Springfield, Mo.	L	6-4
3/4/92	Fayetteville, Ark.	W	15-8
4/30/92	Springfield, Mo.	W	12-10
3/24/93	Fayetteville, Ark.	W	8-4
4/28/93	Springfield, Mo.	Ë	11-10
4/19/94	Springfield, Mo.	W	16-7
2/21/96	Springfield, Mo.	W	6-0
2/24/98	Fayetteville, Ark.	Ĺ	4-2
3/2/99	Springfield, Mo.	Ī	9-3
5/29/99	Fayetteville, Ark.+	Ī	9-8 (10)
5/2/00	Fayetteville, Ark.	W	7-2
4/3/01	Springfield, Mo.	L	10-9
2/16/02	Arlington, Texas	Ĺ	3-2
		W	3-2 10-1
3/5/02	Fayetteville, Ark.		
4/3/02	Springfield, Mo.	W	7-4
5/1/02	Fayetteville, Ark.	L	10-7
3/25/03	Fayetteville, Ark.	W	5-4
4/6/04	Fayetteville, Ark.	L	6-5 (16)

4/13/05	Fayetteville, Ark.	W	14-5
4/19/05	Springfield, Mo.	W	9-4
4/4/06	Fayetteville, Ark.	L	10-5
4/11/06	Springfield, Mo.	L	4-2
4/11/07	Fayetteville, Ark.	W	2-0
4/18/07	Springfield, Mo.	W	16-2
4/1/08	Springfield, Mo.	W	7-6 (10)
4/30/08	Fayetteville, Ark.	W	14-6
3/25/09	Fayetteville, Ark.	W	10-0
3/31/09	Springfield, Mo.	W	2-0
4/28/10	Fayetteville, Ark.	W	5-4
4/12/11	Springfield, Mo.	W	2-1
4/30/13	Fayetteville, Ark.	W	6-3
4/29/14	Springfield, Mo.	W	4-1
3/31/15	Fayetteville, Ark.	L	2-0
6/5/15	Fayetteville, Ark.+	W	18-4
6/6/15	Fayetteville, Ark.+	L	3-1
6/7/15	Fayetteville, Ark.+	W	3-2
5/3/16	Springfield, Mo.	L	14-6
5/17/16	Fayetteville, Ark.	L	8-2
4/11/17	Springfield, Mo.	W	12-4
6/3/17	Fayetteville, Ark.+	L	5-4
6/4/17	Fayetteville, Ark.+	W	11-10
6/5/17	Fayetteville, Ark.+	L	3-2
4/17/18	Fayetteville, Ark.	W	11-7
3/26/19	Springfield, Mo.	W	8-2

MISSOURI-ST. LOUIS

Overall Series Record: 2-0 Record in Fayetteville, Ark.: 2-0

DATE	SITE	W/L	SCORE
3/31/87	Fayetteville, Ark.	W	11-2
3/31/87	Favetteville, Ark.	W	14-2

MISSOURI VALLEY

Overall Series Record: 1-0
Record in Fayetteville, Ark.: 1-0

DATE	SITE	W/L	SCORE
2/27/02	Fayetteville, Ark.	W	7-1

MISSOURI WESTERN

Overall Series Record: 17-1 Record in Fayetteville, Ark.: 17-1

DATE	SITE	W/L	SCORE
4/7/72	Fayetteville, Ark.	W	8-5
4/7/72	Fayetteville, Ark.	W	4-3
3/5/74	Fayetteville, Ark.	W	4-0
3/5/74	Fayetteville, Ark.	W	5-2
3/21/78	Fayetteville, Ark.	W	6-3
3/21/78	Fayetteville, Ark.	L	9-8
3/19/79	Fayetteville, Ark.	W	13-0
3/19/79	Fayetteville, Ark.	W	7-6 (11)
3/16/81	Fayetteville, Ark.	W	15-2
3/16/81	Fayetteville, Ark.	W	10-0
3/14/82	Fayetteville, Ark.	W	11-1
3/15/82	Fayetteville, Ark.	W	11-0
3/15/82	Fayetteville, Ark.	W	7-0
3/14/83	Fayetteville, Ark.	W	9-4
3/14/83	Fayetteville, Ark.	W	13-2
3/18/85	Fayetteville, Ark.	W	10-0
3/18/85	Fayetteville, Ark.	W	4-0
3/11/86	Fayetteville, Ark.	W	12-0

MORNINGSIDE

Overall Series Record: 1-1 Record in Fayetteville, Ark.: 1-1

DATE	SITE	W/L	SCORE
4/5/68	Fayetteville, Ark.	L	13-12
4/6/68	Fayetteville, Ark.	W	29-4

MURRAY STATE

Overall Series Record: 2-0 Record in Fayetteville, Ark.: 2-0

SITE	W/L	SCORE
Fayetteville, Ark.	W	9-3
Fayetteville, Ark.	W	3-2
F	ayetteville, Ark.	ayetteville, Ark. W

NAVY

Overall Series Record: 2-0 Record at Neutral Sites: 2-0

DATE	SITE	W/L	SCORE
2/28/97	Millington, Texas	W	6-4
2/21/03	Memphis, Tenn.	W	8-1

NEBRASKA

Overall Series Record: 10-11 Record in Fayetteville, Ark.: 8-7 Record in Lincoln, Neb.: 1-3 Record at Neutral Sites: 1-1

DATE	SITE	W/L	SCORE
3/24/75	Fayetteville, Ark.	W	15-6
3/24/75	Fayetteville, Ark.	W	10-4
3/25/75	Fayetteville, Ark.	L	5-4
3/25/75	Fayetteville, Ark.	W	4-2
3/13/88	Fayetteville, Ark.	W	7-4
3/13/88	Fayetteville, Ark.	L	8-5
3/12/89	Fayetteville, Ark.	W	4-1
3/6/91	Fayetteville, Ark.	W	4-3
3/6/91	Fayetteville, Ark.	L	5-3
2/20/00	Arlington, Texas	L	13-2
3/14/00	Fayetteville, Ark.	L,	10-4
3/15/00	Fayetteville, Ark.	L	10-3
3/18/08	Lincoln, Neb.	L	6-1
3/19/08	Lincoln, Neb.	W	9-4
3/17/09	Fayetteville, Ark.	W	7-3
3/18/09	Fayetteville, Ark.	L	7-4
4/16/13	Lincoln, Neb.	L,	3-0
4/16/13	Lincoln, Neb.	L	4-2
4/1/14	Fayetteville, Ark.	W	4-3
4/2/14	Fayetteville, Ark.	L	6-4
3/4/17	Frisco, Texas	W	15-5

NEBRASKA-KEARNEY

Overall Series Record: 1-1 Record in Fayetteville, Ark.: 1-1

DATE	SITE	W/L	SCORE
4/4/70	Fayetteville, Ark.	W	5-0
4/4/70	Favetteville Ark	1	4-0

NEVADA

Overall Series Record: 1-0 Record in Fayetteville, Ark.: 1-0

DATE	SITE	W/L	SCORE
3/21/12	Fayetteville, Ark.	W	10-2
NEW ME	XICO		

Overall Series Record: 7-2 Record in Fayetteville, Ark.: 3-1

DATE	SITE
Record	at Neutral Sites: 3-1
Record	in Las Cruces, N.M.: 1-0
Record	in Fayetteville, Ark.: 3-1

DAIL	2115	W/L	SCUKE
3/17/73	Las Cruces, N.M.	W	8-4
2/27/04	College Station, Texas	L	3-
2/28/04	College Station, Texas	W	13-3
2/29/04	College Station, Texas	W	5-2
4/13/10	Fayetteville, Ark.	W	4-3 (11)
4/14/10	Fayetteville, Ark.	W	5-4
6/4/11	Tempe, Ariz.+	W	3-0
4/9/13	Fayetteville, Ark.	L	3-0
4/9/13	Fayetteville, Ark.	W	4-3

w/ı

NEW MEXICO STATE

Overall Series Record: 2-0 Record in Las Cruces, N.M.: 1-0 Record at Neutral Sites: 1-0

DATE	SITE	W/L	SCORE	
3/17/73	Las Cruces, N.M.	W	8-4	
3/14/91	Shreveport, La.	W	8-3	

NEW ORLEANS

Overall Series Record: 3-2 Record in Fayetteville, Ark: 3-0 Record in New Orleans, La.: 0-1 Record at Neutral Sites: 0-1

DATE	SITE	W/L	SCORE
3/15/91	Shreveport, La.	L	3-2
3/1/98	New Orleans, La.	L	13-6
2/19/13	Fayetteville, Ark.	W	14-0 (7)
2/19/13	Fayetteville, Ark.	W	3-0
3/22/17	Fayetteville, Ark.	W	5-2

NICHOLLS STATE

Overall Series Record: 0-1 Record in Thibodaux, La.: 0-1

DATE	SITE	W/L	SCORE
2/25/86	Thibodaux, La.	L	5-3



	ries Record: 1-0		
Record at	Neutral Sites: 1-0		
DATE 6/4/89	SITE Omaha, Neb.+	W/L W	SCORE 7-3
0,1,0	omana, nos.		
NORTH I	Pries Record: 3-0		
	Fayetteville, Ark.: 3-0		
DATE	SITE	W/L	SCORE
2/13/15	Fayetteville, Ark.	W	11-4
2/14/15	Fayetteville, Ark.	W	13-2
2/14/15	Fayetteville, Ark.	W	12-1
	PAKOTA STATE Pries Record: 2-0		
Record in	Fayetteville, Ark.: 2-0		
DATE	SITE	W/L	SCORE
3/17/82	Fayetteville, Ark.	W	10-2
3/17/82	Fayetteville, Ark.	W	10-
NORTHE	ASTERN (OKLA.) STA	TF	
	ries Record: 25-2	,,	
Record in	Fayetteville, Ark.: 25-2		
DATE	SITE	W/L	SCORE
1972 1972	Fayetteville, Ark.	L W	5-4 2-0
3/2/74	Fayetteville, Ark. Fayetteville, Ark.	W	2-U 8-4
3/2/74	Fayetteville, Ark.	W	4-
3/4/75	Fayetteville, Ark.	W	7-6
3/4/75 4/3/75	Fayetteville, Ark. Favetteville, Ark.	W	8-6 9-7
4/3/75	Fayetteville, Ark.	W	4-0
2/28/76	Fayetteville, Ark.	W	2-0
2/28/76	Fayetteville, Ark.	W	7-6
2/19/77 2/19/77	Fayetteville, Ark. Fayetteville, Ark.	W	11-2 5-0
3/2/77	Fayetteville, Ark.	W	11-0
2/26/82	Fayetteville, Ark.	W	5-0
2/26/82	Fayetteville, Ark.	W	7-1
2/22/83 4/21/86	Fayetteville, Ark. Fayetteville, Ark.	W	19-3 15-4
4/19/89	Fayetteville, Ark.	W	9-8
4/17/90	Fayetteville, Ark.	W	12-5
2/12/91 4/14/92	Fayetteville, Ark. Fayetteville, Ark.	W	6-2 6-5
3/25/93	Fayetteville, Ark.	W	5-2
4/21/93	Fayetteville, Ark.	Ĺ	9-7
4/27/94	Fayetteville, Ark.	W	4-0
3/29/95 5/1/96	Fayetteville, Ark. Fayetteville, Ark.	W	11-0 7-3
4/16/97	Fayetteville, Ark.	W	24-3
NODTUE	DW 0010D4D0		
	RN COLORADO ries Record: 7-1		
Record in	Fayetteville, Ark.: 7-1		
DATE	SITE	W/L	SCORE
4/5/05	Fayetteville, Ark.	W	9-3
4/6/05 4/18/06	Fayetteville, Ark. Fayetteville, Ark.	W	7-4 2-
4/19/06	Fayetteville, Ark.	L	4-2
4/3/07	Fayetteville, Ark.	W	14-6
4/4/07	Fayetteville, Ark.	W	9-7
4/22/08 4/23/08	Fayetteville, Ark. Fayetteville, Ark.	W	9-2 9-1
., 23, 50	rajoccornio, Air.	.,	
	RN ILLINOIS		
	ries Record: 3-0		
	Fayetteville, Ark.: 3-0		
DATE	SITE	W/L	SCORE
3/20/93 3/21/93	Fayetteville, Ark. Fayetteville, Ark.	W	12-2 11-3
3/21/93	Fayetteville, Ark.	W	11-5
	•		
NORTHE	RN IOWA		
	ries Record: 5-0 Fayetteville, Ark.: 5-0		
Overall Se	ravetteville, ALK., 3"U		
Overall Se Record in	,		
Overall Se Record in DATE	SITE	W/L	SCORE
Overall Se Record in DATE 3/13/87	SITE Fayetteville, Ark.	W	10-3
Overall Se Record in DATE 3/13/87 3/21/88	SITE Fayetteville, Ark. Fayetteville, Ark.		
Overall Se Record in DATE 3/13/87	SITE Fayetteville, Ark.	W W	10-3 6-0

NORTH TI			
	ies Record: 11-0 ayetteville, Ark.: 11-0		
DATE	SITE	W/L	SCORE
4/13/78	Fayetteville, Ark.	W	4-0
4/13/78	Fayetteville, Ark.	W	12-0
4/14/78	Fayetteville, Ark.	W	9-0
4/14/78 2/15/86	Fayetteville, Ark. Fayetteville, Ark.	W	6-0 10-0
2/15/86	Fayetteville, Ark.	W	9-0
2/16/86	Fayetteville, Ark.	W	26-1
3/8/87	Fayetteville, Ark.	W	13-4
3/6/88	Fayetteville, Ark.	W	10-1
3/7/88 3/7/88	Fayetteville, Ark. Fayetteville, Ark.	W	5-4 6-5
3/1/00	rayetteville, Ark.	W	0.3
	ESTERN STATE		
	ies Record: 18-3		
	ayetteville, Ark.: 10-2 latchitoches, La.: 5-1		
	Veutral Sites: 3-0		
DATE	SITE	W/L	SCORE
1960	Natchitoches, La.	W	4-3
4/20/62	Monroe, La.	W	13-8
4/21/62	Monroe, La.	W	8-4
4/25/62	Natchitoches, La.	L	4-2
4/26/62	Natchitoches, La.	W	2-1
3/17/89 2/29/92	Shreveport, La. Fayetteville, Ark.	W	3-2 6-5 (11)
2/29/92	Fayetteville, Ark.	W	7-2
5/2/95	Fayetteville, Ark.	W	5-2
2/16/96	Natchitoches, La.	W	13-6
2/17/96	Natchitoches, La.	W	14-5
2/18/96	Natchitoches, La.	W	10-5
3/25/97 3/26/97	Fayetteville, Ark. Fayetteville, Ark.	W	5-4 13-8
2/27/01	Fayetteville, Ark.	Ľ	8-4
2/21/12	Fayetteville, Ark.	W	8-7
2/22/12	Fayetteville, Ark.	W	6-2
4/22/14	Fayetteville, Ark.	W	8-1
4/22/14 4/23/19	Fayetteville, Ark. Fayetteville, Ark.	W	15-3 19-2 (8)
4/23/19	Fayetteville, Ark.	L	19-2 (6)
		_	
	EST MISSOURI STATE		
	ies Record: 9-1-1 ayetteville, Ark.: 9-1-1		
	ayetteville, AIK 7 1 1		
DATE	SITE	W/L	SCORE
3/6/78 3/6/78	Fayetteville, Ark. Fayetteville, Ark.	W L	7-6 4-2
3/10/80	Fayetteville, Ark.	W	11-6
3/10/80	Fayetteville, Ark.	W	7-1
3/7/82	Fayetteville, Ark.	W	3-1
3/7/82	Fayetteville, Ark.	W	4-1
3/8/82	Fayetteville, Ark.	W	3-0
3/8/82 3/3/85	Fayetteville, Ark. Fayetteville, Ark.	T W	7-7 11-3
3/8/90	Fayetteville, Ark.	W	17-9
3/13/91	Fayetteville, Ark.	W	7-5
	,		
	OOD INSTITUTE		
	ies Record: 1-0 ayetteville, Ark.: 1-0		
	•		
DATE 3/4/90	SITE	W/L	SCORE
3/4/90	Fayetteville, Ark.	W	9-1
NOTRE DA	AME		
	ies Record: 2-1		
	ayetteville, Ark.: 1-0 Neutral Sites: 1-1		
DATE 2/17/72	SITE Las Crusos N.M.	W/L W	SCORE 6-5
3/17/73 3/17/83	Las Cruces, N.M. Fayetteville, Ark.	W	5-0
2/28/97	Millington, Texas	Ľ	8-5
OHIO STA			
	ies Record: 1-0 Veutral Sites: 1-0		
		w/·	
DATE 3/2/08	SITE College Station, Texas	W/L W	SCORE 8-6
J, L, 00	Joinege Judion, 16803	**	0.0

OKLAHON	4Δ					
	ies Record: 14-12					
Record in Fayetteville, Ark.: 6-2						
Record in Norman, Okla.: 7-9						
Record at N	leutral Sites: 1-1					
DATE	SITE	W/L				
5/11/70	Fayetteville, Ark.	L				
5/11/70 5/2/72	Fayetteville, Ark. Norman, Okla.	W L				
5/2/72	Norman, Okla.	Ĺ				
4/11/77	Norman, Okla.	W				
4/11/77	Norman, Okla.	L				
3/5/83 3/5/83	Norman, Okla. Norman, Okla.	L W				
3/6/83	Norman, Okla.	W				
4/15/87	Fayetteville, Ark.	W				
4/12/88	Norman, Okla.	L				
4/26/89	Fayetteville, Ark.	L				
3/20/91 3/23/93	Norman, Okla. Fayetteville, Ark.	W W				
4/6/94	Norman, Okla.	Ľ				
2/27/96	Fayetteville, Ark.	W				
4/10/01	Norman, Okla.	W				
3/12/02	Norman, Okla.	L W				
4/9/02 5/31/02	Fayetteville, Ark. Wichita, Kan.+	W				
4/28/09	Fayetteville, Ark.	W				
5/30/09	Norman, Okla.+	W				
5/31/09	Norman, Okla.+	W				
5/18/10	Norman, Okla. Norman, Okla.	L				
4/10/12 2/28/20	Houston, Texas	L				
2,20,20	Troductori, Toxad	-				
	NA BAPTIST					
	ies Record: 6-3					
	ayetteville, Ark.: 4-2 hawnee, Okla.: 2-1					
DATE	SITE	W/L				
4/29/67 4/29/67	Fayetteville, Ark. Fayetteville, Ark.	W				
4/22/68	Fayetteville, Ark.	L				
4/22/68	Fayetteville, Ark.	W				
4/18/69	Shawnee, Okla.	W				
4/13/70	Fayetteville, Ark.	W				
	•					
4/13/70	Fayetteville, Ark.	L				
4/13/70 3/20/71	Fayetteville, Ark. Shawnee, Okla.	L W L				
4/13/70	Fayetteville, Ark.	W				
4/13/70 3/20/71 3/20/71	Fayetteville, Ark. Shawnee, Okla.	W				
4/13/70 3/20/71 3/20/71 OKLAHON Overall Ser	Fayetteville, Ark. Shawnee, Okla. Shawnee, Okla. ### CHRISTIAN ies Record: 1-0	W				
4/13/70 3/20/71 3/20/71 OKLAHON Overall Ser	Fayetteville, Ark. Shawnee, Okla. Shawnee, Okla.	W				
4/13/70 3/20/71 3/20/71 OKLAHON Overall Ser Record in F	Fayetteville, Ark. Shawnee, Okla. Shawnee, Okla. IA CHRISTIAN ies Record: 1-0 ayetteville, Ark.: 1-0 SITE	W L				
4/13/70 3/20/71 3/20/71 OKLAHON Overall Ser Record in F	Fayetteville, Ark. Shawnee, Okla. Shawnee, Okla. IA CHRISTIAN ies Record: 1-0 ayetteville, Ark.: 1-0	W L				
4/13/70 3/20/71 3/20/71 OKLAHON Overall Ser Record in F DATE 5/6/85	Fayetteville, Ark. Shawnee, Okla. Shawnee, Okla. MA CHRISTIAN ies Record: 1-0 ayetteville, Ark.: 1-0 SITE Fayetteville, Ark.	W L				
4/13/70 3/20/71 3/20/71 OKLAHON Overall Ser Record in F DATE 5/6/85	Fayetteville, Ark. Shawnee, Okla. Shawnee, Okla. MA CHRISTIAN ies Record: 1-0 ayetteville, Ark.: 1-0 SITE Fayetteville, Ark.	W L				
4/13/70 3/20/71 3/20/71 0VELAHON Overall Ser Record in F DATE 5/6/85 0VELAHON Overall Ser	Fayetteville, Ark. Shawnee, Okla. Shawnee, Okla. MA CHRISTIAN ies Record: 1-0 ayetteville, Ark.: 1-0 SITE Fayetteville, Ark.	W L				
4/13/70 3/20/71 3/20/71 OKLAHON Overall Ser Record in F DATE 5/6/85 OKLAHON Overall Ser Record in F	Fayetteville, Ark. Shawnee, Okla. Shawnee, Okla. MA CHRISTIAN ies Record: 1-0 ayetteville, Ark.: 1-0 SITE Fayetteville, Ark. MA CITY ies Record: 23-1	W L				
4/13/70 3/20/71 3/20/71 OKLAHOM Overall Ser Record in F DATE 5/6/85 OKLAHOM Overall Ser Record in F Record in C	Fayetteville, Ark. Shawnee, Okla. Shawnee, Okla. MA CHRISTIAN ies Record: 1-0 ayetteville, Ark.: 1-0 SITE Fayetteville, Ark. MA CITY ies Record: 23-1 ayetteville, Ark.: 15-0 kklahoma City, Okla.: 8-1	W L				
4/13/70 3/20/71 3/20/71 3/20/71 OKLAHON Overall Ser Execord in F DATE 5/6/85 OKLAHON Overall Ser Record in C DATE 4/7/61	Fayetteville, Ark. Shawnee, Okla. Shawnee, Okla. A CHRISTIAN ies Record: 1-0 ayetteville, Ark.: 1-0 SITE Fayetteville, Ark. IA CITY ies Record: 23-1 ayetteville, Ark.: 15-0	W/L W/L				
4/13/70 3/20/71 3/20/71 3/20/71 OKLAHON Overall Ser Record in F 5/6/85 OKLAHON Overall Ser Record in C DATE 4/7/61 4/9/68	Fayetteville, Ark. Shawnee, Okla. Shawnee, Okla. AA CHRISTIAN ies Record: 1-0 ayetteville, Ark.: 1-0 SITE Fayetteville, Ark. AA CITY ies Record: 23-1 ayetteville, Ark.: 15-0 iklahoma City, Okla.: 8-1 SITE Oklahoma City, Okla. Fayetteville, Ark.	W/L W/L W/L W/W/W				
4/13/70 3/20/71 3/20/71 3/20/71 OKLAHON Overall Ser Record in F 5/6/85 OKLAHON Overall Ser Record in C DATE 4/7/61 4/9/68 4/19/69	Fayetteville, Ark. Shawnee, Okla. Shawnee, Okla. MA CHRISTIAN ies Record: 1-0 ayetteville, Ark.: 1-0 SITE Fayetteville, Ark. MA CITY ies Record: 23-1 ayetteville, Ark.: 15-0 iklahoma City, Okla.: 8-1 SITE Oklahoma City, Okla. Fayetteville, Ark. Oklahoma City, Okla.	W/L W/L W W/W W				
4/13/70 3/20/71 3/20/71 3/20/71 OKLAHON Overall Ser Record in F DATE 5/6/85 OKLAHON Overall Ser Record in C DATE 4/7/61 4/7/68 4/19/68 4/19/69 4/21/70	Fayetteville, Ark. Shawnee, Okla. Shawnee, Okla. A CHRISTIAN ies Record: 1-0 ayetteville, Ark.: 1-0 SITE Fayetteville, Ark. IA CITY ies Record: 23-1 ayetteville, Ark.: 15-0 iklahoma City, Okla.: 8-1 SITE Oklahoma City, Okla. Fayetteville, Ark. Fayetteville, Ark. Fayetteville, Ark.	W/L W/L W W/L W W W				
4/13/70 3/20/71 3/20/71 3/20/71 OKLAHON Overall Ser Record in F 5/6/85 OKLAHON Overall Ser Record in C DATE 4/7/61 4/9/68 4/19/69	Fayetteville, Ark. Shawnee, Okla. Shawnee, Okla. MA CHRISTIAN ies Record: 1-0 ayetteville, Ark.: 1-0 SITE Fayetteville, Ark. MA CITY ies Record: 23-1 ayetteville, Ark.: 15-0 iklahoma City, Okla.: 8-1 SITE Oklahoma City, Okla. Fayetteville, Ark. Oklahoma City, Okla.	W/L W/L W W/W W				
4/13/70 3/20/71 3/20/71 3/20/71 OKLAHON Overall Ser Record in F 5/6/85 OKLAHON Overall Ser Record in C DATE 4/7/61 4/9/68 4/19/69 4/21/70 4/21/70 4/21/71 4/19/71	Fayetteville, Ark. Shawnee, Okla. Shawnee, Okla. Shawnee, Okla. ### CHRISTIAN ies Record: 1-0 ayetteville, Ark.: 1-0 SITE Fayetteville, Ark. #### CITY ies Record: 23-1 ayetteville, Ark.: 15-0 iklahoma City, Okla.: 8-1 SITE Oklahoma City, Okla. Fayetteville, Ark. Oklahoma City, Okla. Fayetteville, Ark. Oklahoma City, Okla.	W/L W/L W W/L W W W W W				
4/13/70 3/20/71 3/20/71 3/20/71 OKLAHON Overall Ser Record in F 5/6/85 OKLAHON Overall Ser Record in C DATE 4/7/61 4/9/68 4/19/69 4/21/70 4/21/70 4/21/71 1973	Fayetteville, Ark. Shawnee, Okla. Shawnee, Okla. Shawnee, Okla. MA CHRISTIAN ies Record: 1-0 ayetteville, Ark.: 1-0 SITE Fayetteville, Ark. MA CITY ies Record: 23-1 ayetteville, Ark.: 15-0 iklahoma City, Okla.: 8-1 SITE Oklahoma City, Okla. Fayetteville, Ark. Oklahoma City, Okla. Fayetteville, Ark. Oklahoma City, Okla.	W/L W/L W W W W W W W				
4/13/70 3/20/71 3/20/71 3/20/71 OKLAHON Overall Ser Record in F DATE 5/6/85 OKLAHON Overall Ser Record in C Overall Ser Record in C DATE 4/7/61 4/19/69 4/21/70 4/19/71 4/19/71 4/19/71 1973 1973	Fayetteville, Ark. Shawnee, Okla. Shawnee, Okla. Shawnee, Okla. AA CHRISTIAN ies Record: 1-0 ayetteville, Ark.: 1-0 SITE Fayetteville, Ark. AA CITY ies Record: 23-1 ayetteville, Ark.: 15-0 iklahoma City, Okla.: 8-1 SITE Oklahoma City, Okla.: 8-1 Asyetteville, Ark. Fayetteville, Ark. Coklahoma City, Okla. Ark. Coklahoma City, Okla. Oklahoma City, Okla.	W/L W/L W W W W W W W W				
4/13/70 3/20/71 3/20/71 3/20/71 OKLAHON Overall Ser Record in F DATE 5/6/85 OKLAHON Overall Ser Record in C DATE 4/7/61 4/9/68 4/19/68 4/19/68 4/19/70 4/21/70 4/19/71 1973 1973 4/21/73	Fayetteville, Ark. Shawnee, Okla. Shawnee, Okla. Shawnee, Okla. ### CHRISTIAN ies Record: 1-0 ayetteville, Ark.: 1-0 SITE Fayetteville, Ark. #### CITY ies Record: 23-1 ayetteville, Ark.: 15-0 iklahoma City, Okla.: 8-1 SITE Oklahoma City, Okla.: 8-1 SITE Oklahoma City, Okla. Fayetteville, Ark. Oklahoma City, Okla. Chayetteville, Ark. Oklahoma City, Okla.	W/L W/L W W W W W W W				
4/13/70 3/20/71 3/20/71 3/20/71 OKLAHON Overall Ser Record in F DATE 5/6/85 OKLAHON Overall Ser Record in C DATE 4/7/61 4/9/68 4/19/69 4/21/70 4/21/70 4/21/73 4/21/73 4/21/73 4/21/73 4/21/73 4/21/73	Fayetteville, Ark. Shawnee, Okla. Shawnee, Okla. Shawnee, Okla. AA CHRISTIAN ies Record: 1-0 ayetteville, Ark.: 1-0 SITE Fayetteville, Ark. AA CITY ies Record: 23-1 ayetteville, Ark.: 15-0 iklahoma City, Okla.: 8-1 SITE Oklahoma City, Okla.: 8-1 Asyetteville, Ark. Fayetteville, Ark. Coklahoma City, Okla. Ark. Coklahoma City, Okla. Oklahoma City, Okla.	W L W/L W W W W W W W W W W W W W W W W				
4/13/70 3/20/71 3/20/71 3/20/71 OKLAHON Overall Ser Record in F 5/6/85 OKLAHON Overall Ser Record in G Overall Ser Record in G 4/19/61 4/19/69 4/21/70 4/19/71	Fayetteville, Ark. Shawnee, Okla. Shawnee, Okla. Shawnee, Okla. AA CHRISTIAN ies Record: 1-0 ayetteville, Ark.: 1-0 SITE Fayetteville, Ark. AA CITY ies Record: 23-1 ayetteville, Ark.: 15-0 iklahoma City, Okla.: 8-1 SITE Oklahoma City, Okla.: 8-1 SITE Oklahoma City, Okla. Fayetteville, Ark. Coklahoma City, Okla. Oklahoma City, Okla.	W/L W/L W W W W W W W W W W				
4/13/70 3/20/71 3/20/71 3/20/71 OKLAHON Overall Ser Record in F 5/6/85 OKLAHON Overall Ser Record in C DATE 4/7/61 4/9/68 4/19/69 4/21/70 4/19/71 1973 1973 4/21/73 4/21/73 4/21/73 4/21/74 3/6/83	Fayetteville, Ark. Shawnee, Okla. Shawnee, Okla. Shawnee, Okla. Shawnee, Okla. AA CHRISTIAN ies Record: 1-0 ayetteville, Ark.: 1-0 SITE Fayetteville, Ark. AA CITY ies Record: 23-1 ayetteville, Ark.: 15-0 iklahoma City, Okla.: 8-1 SITE Oklahoma City, Okla.: 8-1 SITE Oklahoma City, Okla. Fayetteville, Ark. Coklahoma City, Okla. Oklahoma City, Okla. Coklahoma City, Okla. Oklahoma City, Okla.	W/L W/L W W W W W W W W W W W W W W W W				
4/13/70 3/20/71 3/20/71 3/20/71 3/20/71 OKLAHON Overall Ser Record in F The Stock of the Stock	Fayetteville, Ark. Shawnee, Okla. Shawnee, Okla. Shawnee, Okla. ### CHRISTIAN ies Record: 1-0 ayetteville, Ark. #### Fayetteville, Ark. ###################################	W/L W/L W W W W W W W W W W				
4/13/70 3/20/71 3/20/71 3/20/71 OKLAHON Overall Ser Record in F 5/6/85 OKLAHON Overall Ser Record in C DATE 4/7/61 4/9/68 4/19/69 4/21/70 4/19/71 1973 1973 4/21/73 4/21/73 4/21/73 4/21/74 3/6/83	Fayetteville, Ark. Shawnee, Okla. Shawnee, Okla. Shawnee, Okla. Shawnee, Okla. AA CHRISTIAN ies Record: 1-0 ayetteville, Ark.: 1-0 SITE Fayetteville, Ark. AA CITY ies Record: 23-1 ayetteville, Ark.: 15-0 iklahoma City, Okla.: 8-1 SITE Oklahoma City, Okla.: 8-1 SITE Oklahoma City, Okla. Fayetteville, Ark. Coklahoma City, Okla. Oklahoma City, Okla. Coklahoma City, Okla. Oklahoma City, Okla.	W/L W/L W W W W W W W W W W W W W W W W				
4/13/70 3/20/71 3/20/71 3/20/71 OKLAHON Overall Ser Record in F DATE 5/6/85 OKLAHON Overall Ser Record in C DATE 4/7/61 4/9/63 4/19/69 4/21/70 4/19/71 4/1	Fayetteville, Ark. Shawnee, Okla. Shawnee, Okla. Shawnee, Okla. Shawnee, Okla. AA CHRISTIAN ies Record: 1-0 ayetteville, Ark.: 1-0 SITE Fayetteville, Ark. AA CITY ies Record: 23-1 ayetteville, Ark.: 15-0 iklahoma City, Okla.: 8-1 SITE Oklahoma City, Okla.: 8-1 SITE Oklahoma City, Okla. Fayetteville, Ark. Coklahoma City, Okla. Oklahoma City, Okla. Fayetteville, Ark.	W/L W/L W W W W W W W W W W W W W W W W				
4/13/70 3/20/71 3/20/71 3/20/71 3/20/71 3/20/71 OKLAHON Overall Ser Record in F The state of th	Fayetteville, Ark. Shawnee, Okla. Shawnee, Okla. Shawnee, Okla. Shawnee, Okla. SA CHRISTIAN ies Record: 1-0 ayetteville, Ark. Ies Record: 23-1 ayetteville, Ark. Is ayetteville, Ark. Is ayetteville, Ark. Oklahoma City, Okla. Fayetteville, Ark. Oklahoma City, Okla. Fayetteville, Ark. Oklahoma City, Okla. Fayetteville, Ark.	W L W/L W W W W W W W W W W W W W W W W				
4/13/70 3/20/71 3/20/71 3/20/71 3/20/71 OKLAHON Overall Ser Record in F 5/6/85 OKLAHON Overall Ser Record in C DATE 4/7/61 4/9/68 4/19/68 4/19/69 4/21/70 4/19/71 4/19/71 1973 4/21/73 4/21/73 4/21/73 4/21/73 4/21/73 4/21/73 4/21/73 4/21/73 4/21/73 4/21/73 4/21/73 4/21/73 4/21/73 4/21/73 4/21/73 4/21/73 4/21/73 4/21/74 4/21/79 3/4/88	Fayetteville, Ark. Shawnee, Okla. Shawnee, Okla. Shawnee, Okla. ACHRISTIAN ies Record: 1-0 ayetteville, Ark.: 1-0 SITE Fayetteville, Ark.: 15-0 iklahoma City, Okla. Fayetteville, Ark. Oklahoma City, Okla. Fayetteville, Ark.	W/L W/L W W W W W W W W W W W W W W W W				
4/13/70 3/20/71 3/20/71 3/20/71 OKLAHON Overall Ser Record in F 5/6/85 OKLAHON Overall Ser Record in G Overall Ser Record in G A/19/61 4/19/61 4/19/61 4/19/71 4/19/71 1973 1973 1973 4/21/73 4/21/73 4/21/74	Fayetteville, Ark. Shawnee, Okla. Shawnee, Okla. Shawnee, Okla. Shawnee, Okla. A CHRISTIAN ies Record: 1-0 ayetteville, Ark. IEF Fayetteville, Ark. IEF Fayetteville, Ark. IEF Fayetteville, Ark. IEF Fayetteville, Ark. IEF Oklahoma City, Okla. Fayetteville, Ark. Coklahoma City, Okla. Fayetteville, Ark. Coklahoma City, Okla. Oklahoma City, Okla. Coklahoma City, Okla. Oklahoma City, Okla. Fayetteville, Ark.	W L W/L W W W W W W W W W W W W W W W W				
4/13/70 3/20/71 3/20/71 3/20/71 3/20/71 3/20/71 OKLAHON Overall Ser Record in F The Stokes OKLAHON Overall Ser Record in C DATE 4/7/61 4/9/68 4/19/68 4/19/68 4/19/68 4/19/68 4/19/71 4/19/71 1973 1973 4/21/73 4/21/73 4/21/73 4/21/73 4/21/73 4/21/73 4/21/73 4/21/73 4/21/73 4/21/73 4/21/73 4/21/73 4/21/73 4/21/73 4/21/74 3/6/83 2/16/85	Fayetteville, Ark. Shawnee, Okla. Shawnee, Okla. Shawnee, Okla. Shawnee, Okla. AA CHRISTIAN ies Record: 1-0 ayetteville, Ark. IEF Fayetteville, Ark. IEF Fayetteville, Ark. IEF Fayetteville, Ark. IEF Fayetteville, Ark. IEF Oklahoma City, Okla. Fayetteville, Ark. Oklahoma City, Okla. Fayetteville, Ark. Oklahoma City, Okla. Fayetteville, Ark.	W/L W/L W W W W W W W W W W W W W W W W				
4/13/70 3/20/71 3/20/71 3/20/71 OKLAHON Overall Ser Record in F 5/6/85 OKLAHON Overall Ser Record in G Overall Ser Record in C DATE 4/7/61 4/19/61 4/19/69 4/21/70 4/19/71 4/19/71 1973 1973 1973 4/21/73 4/21/74 4/2/74 4/2/74 4/2/74 4/2/74 3/6/83 2/16/85	Fayetteville, Ark. Shawnee, Okla. Shawnee, Okla. Shawnee, Okla. Shawnee, Okla. AA CHRISTIAN ies Record: 1-0 ayetteville, Ark. IEF Fayetteville, Ark. IEF Fayetteville, Ark. IEF Fayetteville, Ark. IEF Fayetteville, Ark. IEF Oklahoma City, Okla. IE	W/L W/L W W W W W W W W W W W W W W W W				

2-1 5-2 3-2 4-3 5-2

4-3 11-4 14-3 7-2 12-11 11-3 3-2 11-2 8-0 11-2 9-8 5-4 7-1 9-6 8-5 8-7 (10) 17-6 11-0 5-2 4-0 6-3

SCORE

2-1 6-0 12-0 4-3 5-2 9-6 9-4 13-3 4-2

SCORE 14-4

9-2
12-3
2-0
9-4
9-3
11-0
13-1
6-1
10-0
8-2
3-2
5-4
4-0
20-13
5-2
11-9
14-6
9-6
10-8
7-3
14-4
5-4

5-4 2-0

5-1 4-2 6-5 6-3 7-0 2-0 5-2 7-3 5-0 4-2 3-2 6-3 11-6 8-6 5-1 8-2 10-3 9-4 10-4 6-3 11-3 8-3 4-1

								S	ERIES HIS	STORY
	MA STATE			5/10/02	Oxford, Miss.	W	5-4	3/25/72	Tulsa, Okla.	W
	ries Record: 18-25			5/11/02	Oxford, Miss.	W	11-5	1973	Tulsa, Okla.	W
	Fayetteville, Ark.: 9-9			5/12/02	Oxford, Miss.	W	10-8	1973	Tulsa, Okla.	L
	Stillwater, Okla.: 7-10			5/2/03	Fayetteville, Ark.	L	5-2	3/27/74	Tulsa, Okla.	W
Record at	Neutral Sites: 2-6			5/3/03	Fayetteville, Ark.	W	7-6 6-3	3/27/74 4/15/75	Tulsa, Okla.	L W
DATE	SITE	W/L	SCORE	5/4/03 5/23/03	Fayetteville, Ark. Hoover, Ala.!	W L		4/15/75	Fayetteville, Ark. Fayetteville, Ark.	W
4/15/70	Fayetteville, Ark.	W	5-3	5/7/04	Oxford, Miss.	L	8-7 (11) 1-0	3/30/76	Tulsa, Okla.	W
4/15/70	Fayetteville, Ark.	W	3-1	5/8/04	Oxford, Miss.	W	3-1	3/30/76	Tulsa, Okla.	L
4/21/71	Stillwater, Okla.	L	6-4	5/9/04	Oxford, Miss.	Ľ	5-3	2/22/77	Fayetteville, Ark.	W
4/21/71	Stillwater, Okla.	L	7-4	5/27/04	Hoover, Ala.!	W	4-3	2/22/77	Fayetteville, Ark.	Ü
4/29/80	Tulsa, Okla.	W	7-6	5/20/05	Fayetteville, Ark.	L	5-3	4/17/79	Tulsa, Okla.	L
2/21/81	Fayetteville, Ark.	L	5-4 (11)	5/21/05	Fayetteville, Ark.	L	10-2	3/11/80	Fayetteville, Ark.	L
3/26/85	Stillwater, Okla.	L	3-1	5/22/05	Fayetteville, Ark.	L	9-1	3/11/80	Fayetteville, Ark.	L
4/2/85 4/1/86	Fayetteville, Ark.	L L	14-6 11-9	5/12/06	Oxford, Miss.	W	12-3	5/3/80	Tulsa, Okla.	W
4/15/86	Fayetteville, Ark. Stillwater, Okla.	L	8-7	5/13/06	Oxford, Miss.	Ļ	7-3	5/22/80	Tulsa, Okla.+	W
3/25/87	Stillwater, Okla.	L	8-1	5/14/06	Oxford, Miss.	L	5-4	3/10/81	Fayetteville, Ark.	L
4/21/87	Fayetteville, Ark.	W	9-8	5/24/06 3/2/07	Hoover, Ala.!	L	9-4 5-4	3/10/81	Fayetteville, Ark.	L W
3/19/88	Shreveport, La.	Ĺ	5-4	5/17/07	Minneapolis, Minn. Fayetteville, Ark.	L	5-4	5/1/81 5/2/81	Tulsa, Okla. Tulsa, Okla.	L VV
4/11/88	Stillwater, Okla.	W	6-5	5/18/07	Fayetteville, Ark.	W	4-3 (10)	5/2/81	Tulsa, Okla.	Ĺ
5/28/88	Stillwater, Okla.+	L	13-7	5/19/07	Fayetteville, Ark.	L	5-0	5/8/82	Fayetteville, Ark.	W
3/18/89	Shreveport, La.	L	10-2	4/25/08	Oxford, Miss.	Ĺ	12-4	5/8/82	Fayetteville, Ark.	ï
4/4/89	Stillwater, Okla.	W	10-4	4/26/08	Oxford, Miss.	W	13-11 (10)	5/9/82	Tulsa, Okla.	Ī
5/10/89	Fayetteville, Ark.	W	10-6	4/27/08	Oxford, Miss.	W	12-4	5/9/82	Tulsa, Okla.	W
4/24/90	Stillwater, Okla.	W	7-5	5/14/09	Fayetteville, Ark.	L	7-5	5/6/83	Fayetteville, Ark.	W
3/19/91	Stillwater, Okla.	L	9-5	5/15/09	Fayetteville, Ark.	L	9-3	5/6/83	Fayetteville, Ark.	W
4/9/91	Fayetteville, Ark.	W	9-4	5/16/09	Fayetteville, Ark.	L	16-3	5/7/83	Tulsa, Okla.	L
3/31/92 4/19/93	Fayetteville, Ark. Fayetteville, Ark.	L W	7-4 4-1	5/7/10	Oxford, Miss.	W	11-4	5/7/83	Tulsa, Okla.	W
4/26/93	Stillwater, Okla.	L	4-1	5/8/10	Oxford, Miss.	L	3-2	5/26/83	Stillwater, Okla.+	L
3/15/94	Fayetteville, Ark.	W	10-5	5/9/10	Oxford, Miss.	W	7-0	5/4/84	Fayetteville, Ark.	W
3/23/94	Stillwater, Okla.	W	13-9	5/19/11 5/21/11	Fayetteville, Ark.	L W	2-1 2-0	5/4/84 5/5/84	Fayetteville, Ark. Tulsa, Okla.	W L
3/20/95	Stillwater, Okla.	L	18-6	5/21/11	Fayetteville, Ark. Fayetteville, Ark.	W	5-3	5/5/84	Tulsa, Okla.	W
3/22/95	Fayetteville, Ark.	L	22-9	4/21/12	Oxford, Miss.	L	8-2	5/9/85	Fayetteville, Ark.	W
5/23/96	Lubbock, Texas+	L	6-5	4/21/12	Oxford, Miss.	Ĺ	1-0	5/10/85	Fayetteville, Ark.	W
4/1/98	Tulsa, Okla.	L	7-3	4/22/12	Oxford, Miss.	W	11-3	5/11/85	Fayetteville, Ark.	W
3/21/00	Stillwater, Okla.	W	10-8	5/23/12	Hoover, Ala.!	L	2-0	5/8/86	Fayetteville, Ark.	W
3/28/00	Fayetteville, Ark.	L	2-1	3/15/13	Fayetteville, Ark.	L	7-1	5/9/86	Tulsa, Okla.	W
4/24/01	Tulsa, Okla.	L W	6-5	3/16/13	Fayetteville, Ark.	W	10-1	5/12/86	Tulsa, Okla.	W
4/20/04 3/8/05	Fayetteville, Ark. Stillwater, Okla.	W	5-2 11-7	3/17/13	Fayetteville, Ark.	L	6-4 (13)	5/7/87	Fayetteville, Ark.	W
2/11/06	Mobile, Ala.	W	3-0	5/22/13	Hoover, Ala.!	W	2-1 (10)	5/8/87	Fayetteville, Ark.	W
6/4/06	Fayetteville, Ark.+	Ľ	6-5	5/2/14 5/3/14	Oxford, Miss.	L	3-2 7-4	5/10/87	Tulsa, Okla.	L W
6/2/07	Fayetteville, Ark.+	Ĺ	14-3	5/4/14	Oxford, Miss. Oxford, Miss.	W	11-1	5/15/88 5/16/88	Fayetteville, Ark. Tulsa, Okla.	L VV
6/3/07	Fayetteville, Ark.+	L	7-6	5/21/14	Hoover, Ala.!	W	2-1	4/23/90	Fayetteville, Ark.	W
5/30/15	Stillwater, Okla.+	W	7-5	5/23/14	Hoover, Ala.!	W	8-7	2/21/91	Fayetteville, Ark.	W
3/29/16	Stillwater, Okla.	L	5-4	3/26/15	Fayetteville, Ark.	W	10-3	3/25/92	Fayetteville, Ark.	Ü
4/26/16	Fayetteville, Ark.	W	7-6	3/27/15	Fayetteville, Ark.	L	5-4	3/31/93	Fayetteville, Ark.	W
3/5/17	Frisco, Texas	L	8-3	3/28/15	Fayetteville, Ark.	W	5-2	4/20/93	Tulsa, Okla.	W
				4/8/16	Oxford, Miss.	L	7-3	3/30/94	Tulsa, Okla.	L
OLE MIS	S			4/9/16	Oxford, Miss.	L	14-9	3/31/94	Fayetteville, Ark.	W
Overall Se	ries Record: 51-51			4/10/16	Oxford, Miss.	L	8-7	4/12/94	Tulsa, Okla.	L
	Fayetteville, Ark.: 24-22			4/27/17	Fayetteville, Ark.	L	9-1	4/20/94	Fayetteville, Ark.	L
	Oxford, Miss.: 21-24			4/28/17	Fayetteville, Ark.	L	4-1	3/21/95	Tulsa, Okla.	W
Record at	Neutral Sites: 6-5			4/28/17 3/29/18	Fayetteville, Ark. Oxford, Miss.	W	7-4 6-4	4/4/95 4/25/95	Tulsa, Okla. Tulsa, Okla.	
DATE	SITE	W/L	SCORE	3/29/16	Oxford, Miss.	L	5-4 5-4	4/25/95	Fayetteville, Ark.	L W
4/11/82	Fayetteville, Ark.	W	7-2	3/31/18	Oxford, Miss.	L	11-10	2/20/96	Fayetteville, Ark.	W
5/9/92	Fayetteville, Ark.	L	8-4	3/29/19	Fayetteville, Ark.	W	5-3	4/2/96	Tulsa, Okla.	W
5/9/92	Fayetteville, Ark.	W	15-3	3/30/19	Fayetteville, Ark.	Ë	4-3	4/10/96	Tulsa, Okla.	Ë
5/10/92	Fayetteville, Ark.	W	10-0	3/31/19	Fayetteville, Ark	L	17-7	4/24/96	Fayetteville, Ark.	W
5/15/93	Oxford, Miss.	W	8-7	5/22/19	Hoover, Ala.!	W	5-3	4/22/97	Tulsa, Okla.	W
5/15/93	Oxford, Miss.	W	5-1	5/24/19	Hoover, Ala.!	L	3-2	4/23/97	Fayetteville, Ark.	W
5/16/93	Oxford, Miss.	L	3-1	6/8/19	Fayetteville, Ark.+	W	11-2	4/15/98	Fayetteville, Ark.	W
5/13/94 5/14/94	Fayetteville, Ark.	L	12-6 7-2	6/9/19	Fayetteville, Ark.+	L	13-5	4/22/98	Tulsa, Okla.	W
5/15/94	Fayetteville, Ark. Fayetteville, Ark.	L W	7-2 8-5	6/10/19	Fayetteville, Ark.+	W	14-1	4/14/99	Tulsa, Okla.	W
5/12/95	Oxford, Miss.	L	3-1					4/21/99	Fayetteville, Ark.	L
5/13/95	Oxford, Miss.	L	11-2	OMAHA	· D			4/11/00	Tulsa, Okla.	W
5/14/95	Oxford, Miss.	W	5-4		eries Record: 0-2			4/18/00 4/17/01	Fayetteville, Ark. Tulsa, Okla.	L W
5/18/95	Starkville, Miss.!	W	5-2	Record in	Fayetteville, Ark.: 0-2			5/1/01	Fayetteville, Ark.	W
5/10/96	Oxford, Miss.	W	18-4	DATE	SITE	W/L	SCORE	4/16/02	Tulsa, Okla.	W
5/11/96	Oxford, Miss.	L	3-2	4/13/65	Fayetteville, Ark.	Ĺ	9-7	4/30/02	Favetteville Ark	W

5/16/93	Oxford, Miss.	L	3-1
5/13/94	Fayetteville, Ark.	L	12-6
5/14/94	Fayetteville, Ark.	L	7-2
5/15/94	Fayetteville, Ark.	W	8-5
5/12/95	Oxford, Miss.	L	3-1
5/13/95	Oxford, Miss.	L	11-2
5/14/95	Oxford, Miss.	W	5-4
5/18/95	Starkville, Miss.!	W	5-2
5/10/96	Oxford, Miss.	W	18-4
5/11/96	Oxford, Miss.	L	3-2
5/12/96	Oxford, Miss.	W	8-3
4/11/97	Fayetteville, Ark.	W	14-13 (10)
4/12/97	Fayetteville, Ark.	W	12-7
4/13/97	Fayetteville, Ark.	W	8-6
3/27/98	Oxford, Miss.	W	12-10
3/28/98	Oxford, Miss.	W	16-8
3/29/98	Oxford, Miss.	L	13-10
5/7/99	Fayetteville, Ark.	W	8-1
5/8/99	Fayetteville, Ark.	W	9-4
5/9/99	Fayetteville, Ark.	W	7-4
5/12/00	Oxford, Miss.	W	6-1
5/13/00	Oxford, Miss.	L	12-5
5/14/00	Oxford, Miss.	W	8-1
1/1/01	Favottovilla Ark	W	າາ

Fayetteville, Ark.

Fayetteville, Ark.

Fayetteville, Ark.

4/6/01

4/7/01

4/8/01

W

W

6-1 12-5

8-1

3-2

11-6 10-3

5/4/71 3/25/72

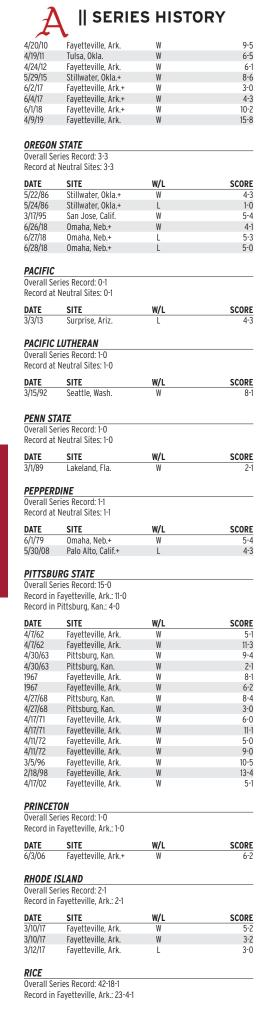
DATE	SITE	W/L	SCORE
4/13/65	Fayetteville, Ark.	L	9-7
4/13/65	Fayetteville, Ark.	L	6-3
ORAL RO			
Overall Se	ries Record: 70-35		
Record in	Fayetteville, Ark.: 39-14		
Record in	Tulsa, Okla.: 28-20		
Record at	Neutral Sites: 3-1		
DATE	SITE	W/L	SCORE
4/29/70	Fayetteville, Ark.	W	7-0
4/29/70	Fayetteville, Ark.	W	8-0
4/27/71	Tulsa, Okla.	W	6-1
4/27/71	Tulsa, Okla.	L	6-4

5-2

8-4

Fayetteville, Ark.

Tulsa, Okla.



DATE	SITE	W/L	SCOR
4/2/71	Edinburg, Texas	L	5-
4/3/71 4/6/74	Edinburg, Texas	L	4- 6-
4/6/74 4/6/74	Fayetteville, Ark. Fayetteville, Ark.	W	6-
4/6/74	Fayetteville, Ark.	W	9-
4/4/75	Houston, Texas	W	5-
4/5/75	Houston, Texas	L	5-
4/5/75	Houston, Texas	L	9-1
4/16/76 4/17/76	Fayetteville, Ark. Fayetteville, Ark.	W	4· 4·
4/17/76	Fayetteville, Ark.	W	1-1
4/15/77	Houston, Texas	Ë	8-
4/16/77	Houston, Texas	W	7
4/16/77	Houston, Texas	W	9-
3/10/78	Fayetteville, Ark.	W	6-
3/11/78 3/11/78	Fayetteville, Ark. Fayetteville, Ark.	W	1- 6-
3/9/79	Houston, Texas	W	6-
3/10/79	Houston, Texas	W	7-
3/10/79	Houston, Texas	W	12-
4/11/80	Fayetteville, Ark.	W	14-
4/12/80	Fayetteville, Ark.	W	5-
4/12/80	Fayetteville, Ark.	L	9-
3/27/81 3/28/81	Houston, Texas Houston, Texas	W L	3- 5-
3/28/81	Houston, Texas	L	5- 4-
5/16/81	Austin, Texas!	W	5-
3/26/82	Fayetteville, Ark.	T	4-4 (1
3/27/82	Fayetteville, Ark.	W	2
3/27/82	Fayetteville, Ark.	W	17-
3/28/82	Fayetteville, Ark.	W	6
3/19/83	Houston, Texas	L	2.2.41
3/19/83 3/20/83	Houston, Texas Houston, Texas	L W	3-2 (12 7-4 (10
3/25/84	Fayetteville, Ark.	W	7-4 (IC
3/25/84	Fayetteville, Ark.	W	6-
3/26/84	Fayetteville, Ark.	ï	7-
5/12/84	Austin, Texas!	L	8
3/17/85	Houston, Texas	W	8-
3/17/85	Houston, Texas	L	13-
3/15/86	Fayetteville, Ark.	W	6-
3/15/86	Fayetteville, Ark.	W	10-
3/15/86 4/24/87	Fayetteville, Ark. Houston, Texas	W	15- 4-
4/25/87	Houston, Texas	W	5
4/25/87	Houston, Texas	W	3-
5/13/88	Fayetteville, Ark.	W	6
5/14/88	Fayetteville, Ark.	W	10
5/14/88	Fayetteville, Ark.	W	9-
4/21/89	Houston, Texas	W	10-
4/22/89	Houston, Texas	L	3
4/22/89 4/20/90	Fayetteville, Ark.	W	8- 9
4/21/90	Fayetteville, Ark.	L	2-1 (1
4/21/90	Fayetteville, Ark.	W	6-
5/17/90	Austin, Texas!	W	7-
3/8/91	Houston, Texas	L	4
3/9/91	Houston, Texas	W	8-
3/9/91	Houston, Texas	L	9-
6/2/12	Houston, Texas+	W	1-
2/26/16	Houston, Texas	W	5.
SAINT LO	viic .		
	ries Record: 9-0		
Record in	Fayetteville, Ark.: 8-0 St. Louis, Mo.: 1-0		
DATE	SITE	W/L	SCOR
3/10/87	Fayetteville, Ark.	W	20-1
3/11/87	Fayetteville, Ark.	W	9-
3/11/87	Fayetteville, Ark.	W	15-
3/3/90	Fayetteville, Ark.	W	14-
3/3/90	Fayetteville, Ark.	W	10:
3/7/00 3/8/00	Fayetteville, Ark.	W	7- 1/-
3/8/00 3/20/02	Fayetteville, Ark. St. Louis, Mo.	W	14- 6-
4/7/10	Fayetteville, Ark.	W	32-
	JSTON STATE		
	ries Record: 2-0 Neutral Sites: 2-0		
DATE	SITE	W/L	SCOR
6/1/12	Houston, Texas+	W	5-
6/3/12	Houston, Texas+	W	5

Record in	ries Record: 0-1		
	San Diego, Calif.: 0-1		
DATE	SITE	W/L	SCORE
2/25/18	San Diego, Calif.	L	7-6
SAN DIF	GO STATE		
	ries Record: 9-1		
	Fayetteville, Ark: 4-0		
	San Diego, Calif.: 4-1		
Record at	Neutral Sites: 1-0		
DATE	SITE	W/L	SCORE
3/3/01	Minneapolis, Minn.	W	6-4
3/10/11 3/11/11	San Diego, Calif. San Diego, Calif.	W	12-4 11-6
3/12/11	San Diego, Calif.	ï.	3-2
3/13/11	San Diego, Calif.	W	5-2
3/7/13	Fayetteville, Ark.	W	2-0
3/8/13 3/9/13	Fayetteville, Ark.	W	4-3 8-2
3/9/13	Fayetteville, Ark. Fayetteville, Ark.	W	6-2 4-1
2/24/18	San Diego, Calif.	W	5-2
SAN FRA			
	ries Record: 0-1		
кесогd at	Neutral Sites: 0-1		
DATE	SITE	W/L	SCORE
3/7/14	Berkeley, Calif.	L	2-1
SAN JOS	ries Record: 2-0		
	ries Record: 2-0 San Jose, Calif.: 2-0		
DATE	SITE Con Jose Colif	W/L W	SCORE 12-8
3/18/95 3/19/95	San Jose, Calif. San Jose, Calif.	W	7-4
3/17/73	Sull Sosc, Culli.	"	1 7
SANTA C	LARA		
Overall Se	ries Record: 1-0		
Record at	Neutral Sites: 1-0		
DATE	SITE	W/L	SCORE
3/17/95	San Jose, Calif.	W	10-3
	OF THE OZARKS		
	ries Record: 8-1		
Record in	Fayetteville, Ark.: 8-1		
DATE	SITE	W/L	SCORE
3/23/84	Fayetteville, Ark.	W	6-2
3/19/85 3/19/85	Fayetteville, Ark. Fayetteville, Ark.	W	4-3
	ravelleville. Alk.	W	
4//0/8/			6-0 12-1
4/20/87 3/22/89	Fayetteville, Ark. Fayetteville, Ark.	W	6-0 12-1 14-5
3/22/89 3/22/89	Fayetteville, Ark.	**	12-1 14-5 10-0
3/22/89 3/22/89 4/4/90	Fayetteville, Ark. Fayetteville, Ark. Fayetteville, Ark. Fayetteville, Ark.	W W L	12-1 14-5 10-0 5-1
3/22/89 3/22/89 4/4/90 2/19/91	Fayetteville, Ark. Fayetteville, Ark. Fayetteville, Ark. Fayetteville, Ark. Fayetteville, Ark.	W W L W	12-1 14-5 10-0 5-1 15-5
3/22/89 3/22/89 4/4/90 2/19/91 3/26/92	Fayetteville, Ark. Fayetteville, Ark. Fayetteville, Ark. Fayetteville, Ark.	W W L	12-1 14-5 10-0 5-1
3/22/89 3/22/89 4/4/90 2/19/91 3/26/92 SIENA	Fayetteville, Ark. Fayetteville, Ark. Fayetteville, Ark. Fayetteville, Ark. Fayetteville, Ark. Fayetteville, Ark.	W W L W	12-1 14-5 10-0 5-1 15-5
3/22/89 3/22/89 4/4/90 2/19/91 3/26/92 SIENA Overall Se	Fayetteville, Ark. Fayetteville, Ark. Fayetteville, Ark. Fayetteville, Ark. Fayetteville, Ark.	W W L W	12-1 14-5 10-0 5-1 15-5
3/22/89 3/22/89 4/4/90 2/19/91 3/26/92 SIENA Overall Se Record in	Fayetteville, Ark. Fayetteville, Ark. Fayetteville, Ark. Fayetteville, Ark. Fayetteville, Ark. Fayetteville, Ark. ries Record: 3-0 Fayetteville, Ark.: 3-0	W W L W	12-1 14-5 10-0 5-1 15-5 13-3
3/22/89 3/22/89 4/4/90 2/19/91 3/26/92 SIENA Overall Se Record in	Fayetteville, Ark. STE	W W L W W	12-1 14-5 10-0 5-1 15-5 13-3
3/22/89 3/22/89 4/4/90 2/19/91 3/26/92 SIENA Overall Se Record in DATE 3/7/08	Fayetteville, Ark. Soorties Fayetteville, Ark. Fayetteville, Ark.	W W L W	12-1 14-5 10-0 5-1 15-5 13-3 SCORE
3/22/89 3/22/89 4/4/90 2/19/91 3/26/92 SIENA Overall Se Record in	Fayetteville, Ark. STE	W W L W W	12-1 14-5 10-0 5-1 15-5 13-3
3/22/89 3/22/89 4/4/90 2/19/91 3/26/92 SIENA Overall Se Record in DATE 3/7/08 3/8/08	Fayetteville, Ark. Fayetteville, Ark. Fayetteville, Ark. Fayetteville, Ark. Fayetteville, Ark. Fayetteville, Ark. ries Record: 3-0 Fayetteville, Ark.: 3-0 SITE Fayetteville, Ark. Fayetteville, Ark. Fayetteville, Ark.	W W L W W	12-1 14-5 10-0 5-1 15-5 13-3 SCORE 14-5 17-2
3/22/89 3/22/89 4/4/90 2/19/91 3/26/92 SIENA Overall Se Record in DATE 3/7/08 3/8/08 3/9/08	Fayetteville, Ark. Fies Record: 3-0 Fayetteville, Ark.: 3-0 SITE Fayetteville, Ark. Fayetteville, Ark. Fayetteville, Ark. Fayetteville, Ark.	W W L W W	12-1 14-5 10-0 5-1 15-5 13-3 SCORE 14-5 17-2
3/22/89 3/22/89 4/4/90 2/19/91 3/26/92 SIENA Overall Se Record in DATE 3/7/08 3/8/08 3/9/08 SIU-EDM Overall Se	Fayetteville, Ark. SITE Fayetteville, Ark.	W W L W W	12-1 14-5 10-0 5-1 15-5 13-3 SCORE 14-5 17-2
3/22/89 3/22/89 4/4/90 2/19/91 3/26/92 SIENA Overall Se Record in DATE 3/7/08 3/8/08 3/9/08 SIU-EDM Overall Se	Fayetteville, Ark. Fies Record: 3-0 Fayetteville, Ark.: 3-0 SITE Fayetteville, Ark. Fayetteville, Ark. Fayetteville, Ark. Fayetteville, Ark.	W W L W W	12-1 14-5 10-0 5-1 15-5 13-3 SCORE 14-5 17-2
3/22/89 3/22/89 4/4/90 4/4/90 3/26/92 SIENA Overall Se Record in DATE 3/7/08 3/8/08 3/9/08 SIU-EDM Overall Se Record in DATE	Fayetteville, Ark.	W W L W W W W W W W W W W W W W W W W W	12-1 14-5 10-0 5-1 15-5 13-3 SCORE 14-5 17-2 10-4
3/22/89 3/22/89 4/4/90 2/19/91 3/26/92 SIENA Overall Se Record in DATE 3/7/08 3/8/08 3/9/08 SIU-EDN Overall Se Record in DATE 3/29/76	Fayetteville, Ark. Fayetteville, Ark.: 1-1 SITE Fayetteville, Ark.	W W L W W W W W W W W W W W W W W W W W	12-1 14-5 10-0 5-1 15-5 13-3 SCORE 14-5 17-2 10-4
3/22/89 3/22/89 4/4/90 4/4/90 3/26/92 SIENA Overall Se Record in DATE 3/7/08 3/8/08 3/9/08 SIU-EDM Overall Se Record in DATE	Fayetteville, Ark.	W W L W W W W W W W W W W W W W W W W W	12-1 14-5 10-0 5-1 15-5 13-3 SCORE 14-5 17-2 10-4
3/22/89 3/22/89 4/4/90 2/19/91 3/26/92 SIENA Overall Se Record in DATE 3/8/08 3/8/08 3/9/08 SIU-EDI Overall Se Record in DATE 3/29/76 3/29/76	Fayetteville, Ark. Fayetteville, Ark.: 1-1 SITE Fayetteville, Ark.	W W L W W W W W W W W W W W W W W W W W	12-1 14-5 10-0 5-1 15-5 13-3 SCORE 14-5 17-2 10-4
3/22/89 3/22/89 4/4/90 4/4/90 3/26/92 SIENA Overall Se Record in DATE 3/7/08 3/8/08 3/9/08 SIU-EDIA Overall Se Record in DATE 3/29/76 3/29/76	Fayetteville, Ark. Fayetteville, Ark.: 1-1 SITE Fayetteville, Ark.	W W L W W W W W W W W W W W W W W W W W	12-1 14-5 10-0 5-1 15-5 13-3 SCORE 14-5 17-2 10-4
3/22/89 3/22/89 3/22/89 4/4/90 4/4/90 3/26/92 SIENA Overall Se Record in DATE 3/7/08 3/8/08 3/9/08 SIU-EDM Overall Se Record in DATE 3/29/76 3/29/76 3/29/76 SMU Overall Se Record in	Fayetteville, Ark.	W W L W W W W W W W W W W W W W W W W W	12-1 14-5 10-0 5-1 15-5 13-3 SCORE 14-5 17-2 10-4
3/22/89 3/22/89 3/22/89 4/4/90 4/4/90 3/26/92 SIENA Overall Se Record in DATE 3/7/08 3/8/08 3/9/08 SIU-EDM Overall Se Record in DATE 3/29/76 3/29/76 3/29/76 SMU Overall Se Record in	Fayetteville, Ark.	W W L W W W W W W W W W W W W W W W W W	12-1 14-5 10-0 5-1 15-5 13-3 SCORE 14-5 17-2 10-4
3/22/89 3/22/89 3/22/89 4/4/90 4/4/90 3/26/92 SIENA Overall Se Record in DATE 3/7/08 3/8/08 3/9/08 SIU-EDM Overall Se Record in DATE 3/29/76 3/29/76 3/29/76 SMU Overall Se Record in	Fayetteville, Ark.	W W L W W W W W W W W W W W W W W W W W	12-1 14-5 10-0 5-1 15-5 13-3 SCORE 14-5 17-2 10-4
3/22/89 3/22/89 3/22/89 3/22/89 4/4/90 2/19/91 3/26/92 SIENA Overall Se Record in DATE 3/7/08 SIU-EDN Overall Se Record in DATE 3/29/76 3/29/76 SMU Overall Se Record in Record in Record in Record in Record in Record in	Fayetteville, Ark.	W W L W W W W W W W W W W W W W W W W W	12-1 14-5 10-0 5-1 15-5 13-3 SCORE 14-5 17-2 10-4 SCORE 5-2 7-3 SCORE 7-1
3/22/89 3/22/89 3/22/89 3/22/89 4/4/90 2/19/91 3/26/92 SIENA Overall Se Record in DATE 3/7/08 3/8/08 3/9/08 SIU-EDIN Overall Se Record in DATE 3/29/76 3/29/76 SMU Overall Se Record in DATE Record in DATE 4/4/61 4/5/61	Fayetteville, Ark.	W W L W W W W W W W W W W W W W W W W W	12-1 14-5 10-0 5-1 15-5 13-3 SCORE 14-5 17-2 10-4 SCORE 5-2 7-3
3/22/89 3/22/89 3/22/89 3/22/89 4/4/90 2/19/91 3/26/92 SIENA Overall Se Record in DATE 3/7/08 3/8/08 SIU-EDIN Overall Se Record in DATE 3/29/76 3/29/76 SMU Overall Se Record in Record in Record in PATE 4/4/6/1 4/4/6/1	Fayetteville, Ark.	W W L W W W W W W W W W W W W W W W W W	12-1 14-5 10-0 5-1 15-5 13-3 SCORE 14-5 17-2 10-4 SCORE 5-2 7-3
3/22/89 3/22/89 3/22/89 4/4/90 4/4/90 3/26/92 SIENA Overall Se Record in DATE 3/7/08 3/8/08 3/9/08 SIU-EDM Overall Se Record in DATE 3/29/76 3/29/76 SMU Overall Se Record in Record in PATE 4/4/61 4/4/67	Fayetteville, Ark. SITE Dallas, Texas Dallas, Texas Dallas, Texas Fayetteville, Ark. Fayetteville, Ark. Fayetteville, Ark. Fayetteville, Ark.	W W L W W W W W W W W W W W W W W W W W	12-1 14-5 10-0 5-1 15-5 13-3 SCORE 14-5 17-2 10-4 SCORE 5-2 7-3 SCORE 7-1 11-7 4-1 8-7
3/22/89 3/22/89 3/22/89 3/22/89 4/4/90 3/26/92 SIENA Overall Se Record in DATE 3/8/08 3/9/08 SIU-EDN Overall Se Record in DATE 3/29/76 3/29/76 SMU Overall Se Record in DATE 4/4/61 4/5/61 4/4/67 4/22/69	Fayetteville, Ark.	W W L W W W W W W W W W W W W W W W W W	12-1 14-5 10-0 5-1 15-5 13-3 SCORE 14-5 17-2 10-4 SCORE 5-2 7-3
3/22/89 3/22/89 3/22/89 4/4/90 4/4/90 3/26/92 SIENA Overall Se Record in DATE 3/7/08 3/8/08 3/9/08 SIU-EDM Overall Se Record in DATE 3/29/76 3/29/76 SMU Overall Se Record in Record in PATE 4/4/61 4/4/67	Fayetteville, Ark. SITE Dallas, Texas Dallas, Texas Dallas, Texas Fayetteville, Ark. Fayetteville, Ark. Fayetteville, Ark. Fayetteville, Ark.	W W L W W W W W W W W W W W W W W W W W	12-1 14-5 10-0 5-1 15-5 13-3 SCORE 14-5 17-2 10-4 SCORE 5-2 7-3 SCORE 7-1 11-7 4-1 8-7 8-3

SERIES HISTORY ||

/K i	' A
W	7-6 (8 inn.)
W	6-3

3/4/18	Fayetteville, Ark.	W	7-6 (8 inn.)
2/21/19	Los Angeles, Calif.	W	6-3
2/22/19	Los Angeles, Calif.	W	8-6
2/23/19	Los Angeles, Calif.	L	6-4 (10 inn.)

SOUTHERN ILLINOIS

Overall Series Record: 3-6 Record in Fayetteville, Ark.: 3-6

DATE	SITE	W/L	SCORE
5/5/66	Fayetteville, Ark.	L	7-0
3/4/79	Fayetteville, Ark.	L	3-2
3/4/79	Fayetteville, Ark.	L	18-5
3/9/80	Fayetteville, Ark.	W	6-5
3/9/80	Fayetteville, Ark.	L	8-4
3/2/82	Fayetteville, Ark.	L	3-0
3/2/82	Fayetteville, Ark.	W	2-1
3/1/83	Fayetteville, Ark.	L	7-3
3/1/83	Fayetteville, Ark.	W	6-2

SOUTHERN MISS

Overall Series Record: 5-8
Record in Fayetteville, Ark.: 3-1 Record in Hattiesburg, Miss.: 2-7 CITE

SIIE	W/L	SCORE
Hattiesburg, Miss.	L	5-4
Hattiesburg, Miss.	L	4-0
Hattiesburg, Miss.	L	4-1
Hattiesburg, Miss.	L	15-9
Hattiesburg, Miss.	L	13-0
Hattiesburg, Miss.	L	19-0
Fayetteville, Ark.	W	4-2
Fayetteville, Ark.	W	16-9
Fayetteville, Ark.	L	9-8 (10)
Hattiesburg, Miss.	W	10-1
Hattiesburg, Miss.	L	4-3 (12)
Hattiesburg, Miss.	W	8-2
Fayetteville, Ark.+	W	10-2
	Hattiesburg, Miss. Hattiesburg, Miss. Hattiesburg, Miss. Hattiesburg, Miss. Hattiesburg, Miss. Hattiesburg, Miss. Fayetteville, Ark. Fayetteville, Ark. Fayetteville, Ark. Hattiesburg, Miss. Hattiesburg, Miss. Hattiesburg, Miss.	Hattiesburg, Miss. L Fayetteville, Ark. W Fayetteville, Ark. W Fayetteville, Ark. L Hattiesburg, Miss. W Hattiesburg, Miss. W Hattiesburg, Miss. W

14/1

SOUTHWEST BAPTIST

Overall Series Record: 18-0 Record in Fayetteville, Ark.: 18-0

DATE	SITE	W/L	SCORE
3/13/76	Fayetteville, Ark.	W	9-1
3/13/76	Fayetteville, Ark.	W	6-1
3/5/79	Fayetteville, Ark.	W	5-0
3/5/79	Fayetteville, Ark.	W	9-2
3/12/80	Fayetteville, Ark.	W	10-3
3/12/80	Fayetteville, Ark.	W	11-1
3/17/81	Fayetteville, Ark.	W	20-9
3/17/81	Fayetteville, Ark.	W	8-3
2/26/83	Fayetteville, Ark.	W	10-1
2/26/83	Fayetteville, Ark.	W	8-2
	Fayetteville, Ark.	W	21-0
3/21/84	Fayetteville, Ark.	W	33-4
4/18/88	Fayetteville, Ark.	W	16-3
3/21/89	Fayetteville, Ark.	W	12-1
2/22/93	Fayetteville, Ark.	W	21-5
2/22/94	Fayetteville, Ark.	W	15-6
2/21/95	Fayetteville, Ark.	W	10-1
2/23/98	Fayetteville, Ark.	W	20-2
3/21/84 3/21/84 4/18/88 3/21/89 2/22/93 2/22/94 2/21/95	Faýetteville, Ark. Fayetteville, Ark. Fayetteville, Ark. Fayetteville, Ark. Fayetteville, Ark. Fayetteville, Ark. Fayetteville, Ark.	W W W W W	2 3 1 2 1 1

SOUTHWESTERN (OKLA.) STATE

Overall Series Record: 1-3 Record in Fayetteville, Ark.: 1-3

DATE	SITE	W/L	SCORE
4/6/72	Fayetteville, Ark.	L	6-2
4/8/75	Fayetteville, Ark.	L	8-7
4/8/75	Fayetteville, Ark.	L	7-4
3/1/77	Favetteville Ark	W	2-0

STANFORD

Overall Series Record: 1-3 Record in Palo Alto, Calif.: 0-1 Record at Neutral Sites: 1-2

DATE	SITE	W/L	SCORE
6/6/85	Omaha, Neb.+	W	10-4
5/24/86	Stillwater, Okla.+	L	1-0
5/27/95	Wichita, Kan.+	L	10-3
5/31/08	Palo Alto, Calif.+	L	5-1

STONY BROOK

Overall Series Record: 3-0 Record in Fayetteville, Ark.: 3-0

DATE	SITE	W/L	SCORE
3/1/19	Fayetteville, Ark.	W	3-
3/1/19	Fayetteville, Ark.	W	4-3
3/2/19	Fayetteville, Ark.	W	15-7

3/15/74	Fayetteville, Ark.	W	4-2
3/16/74	Fayetteville, Ark.	W	11-3
3/16/74	Fayetteville, Ark.	W	6-2
1975	Dallas, Texas	W	4-1
3/26/76	Dallas, Texas	W	17-2
3/27/76	Dallas, Texas	W	10-1
3/27/76	Dallas, Texas	W	2-1
3/25/77	Fayetteville, Ark.	W	1-0
3/26/77	Fayetteville, Ark.	W	4-1
3/26/77	Fayetteville, Ark.	W	3-1
3/31/78	Dallas, Texas	W	5-2
4/1/78	Dallas, Texas	W	9-2
4/1/78	Dallas, Texas	W	6-4
3/30/79	Fayetteville, Ark.	W	3-1
3/31/79	Fayetteville, Ark.	W	3-1
3/31/79	Fayetteville, Ark.	W	9-2
2/29/80	Dallas, Texas	W	2-0
3/1/80	Dallas, Texas	L	2-1
3/1/80	Dallas, Texas	L	9-1

SOUTH ALABAMA

Overall Series Record: 5-3 Record in Fayetteville, Ark.: 3-3 Record in Mobile, Ala.: 2-0

DATE	SITE	W/L	SCORE
2/12/06	Mobile, Ala.	W	8-7
2/28/14	Fayetteville, Ark.	W	2-1
3/1/14	Fayetteville, Ark.	L	2-1
3/1/14	Fayetteville, Ark.	L	5-3
2/21/15	Mobile, Ala.	W	7-0
3/6/20	Fayetteville, Ark.	L	13-6
3/7/20	Fayetteville, Ark.	W	15-2
3/8/20	Favetteville, Ark.	W	5-3

w/i

SOUTH CAROLINA

DATE

Overall Series Record: 42-34 Record in Fayetteville, Ark.: 22-12 Record in Columbia, S.C.: 14-16 Record at Neutral Sites: 6-6

SITE

DATE	SITE	W/L	SCORE
5/31/85	Omaha, Neb.+	W	1-0
3/28/92	Fayetteville, Ark.	W	8-3
3/28/92	Fayetteville, Ark.	W	7-2
3/29/92	Fayetteville, Ark.	L	20-11
5/13/92	New Orleans, La.!	W	8-6
5/15/92	New Orleans, La.!	L	9-5
4/3/93	Columbia, S.C.	L	18-11
4/3/93	Columbia, S.C.	L	8-1
4/4/93	Columbia, S.C.	L	5-3
3/29/96	Fayetteville, Ark.	W	8-1
3/30/96	Fayetteville, Ark.	W	2-1
3/31/96	Fayetteville, Ark.	L	13-2
3/28/97	Columbia, S.C.	W	11-8
3/29/97	Columbia, S.C.	L	14-9
3/30/97	Columbia, S.C.	W	30-7
3/6/98	Fayetteville, Ark.	W	11-1
3/8/98	Fayetteville, Ark.	W	17-16
5/14/99	Columbia, S.C.	W	8-2
5/15/99	Columbia, S.C.	L	16-6
5/16/99	Columbia, S.C.	W	13-5
5/5/00	Fayetteville, Ark.	L	8-2
5/6/00	Fayetteville, Ark.	W	11-10
5/7/00	Fayetteville, Ark.	W	9-3
3/9/01	Columbia, S.C.	L	16-5
3/10/01	Columbia, S.C.	L	7-4
3/11/01	Columbia, S.C.	L	9-3
4/5/02	Fayetteville, Ark.	W	7-4
4/6/02	Fayetteville, Ark.	W	8-7 (15)
5/22/02	Hoover, Ala.!	L	10-1
5/24/02	Hoover, Ala.!	L	4-1
3/14/03	Columbia, S.C.	L	7-2
3/16/03	Columbia, S.C.	W	2-1
3/16/03	Columbia, S.C.	W	4-1
3/26/04	Fayetteville, Ark.	W	5-3
3/27/04	Fayetteville, Ark.	W	5-4
3/28/04	Fayetteville, Ark.	L	10-2
5/29/04	Hoover, Ala.!	L	3-2
3/18/05	Columbia, S.C.	W	9-1
3/19/05	Columbia, S.C.	Ë	12-3
3/20/05	Columbia, S.C.	W	5-3
5/24/07	Hoover, Ala.!	W	6-0
5/26/07	Hoover, Ala.!	W	3-2
5/9/08	Fayetteville, Ark.	W	12-11
5/10/08	Fayetteville, Ark.	W	6-3
5/11/08	Fayetteville, Ark.	W	4-2
4/3/09	Columbia, S.C.	W	6-4
4/4/09	Columbia, S.C.	Ľ	9-1
4/5/09	Columbia, S.C.	W	7-4
, -, -,			

5/14/10	Fayetteville, Ark.	L	3-2
5/15/10	Fayetteville, Ark.	L	5-0
5/16/10	Fayetteville, Ark.	L	5-3
5/13/11	Columbia, S.C.	W	6-2
5/14/11	Columbia, S.C.	L	6-5
5/15/11	Columbia, S.C.	L	7-1
5/4/12	Fayetteville, Ark.	L	8-6 (10)
5/5/12	Fayetteville, Ark.	W	7-6
5/6/12	Fayetteville, Ark.	L	10-7
6/18/12	Omaha, Neb.+	W	2-1
6/21/12	Omaha, Neb.+	L	2-0
6/22/12	Omaha, Neb.+	L	3-2
3/22/13	Columbia, S.C.	W	15-3
3/23/13	Columbia, S.C.	W	4-2
3/24/13	Columbia, S.C.	W	5-3 (11)
4/4/14	Fayetteville, Ark.	L	2-1
4/4/14	Fayetteville, Ark.	W	4-1
4/5/14	Fayetteville, Ark.	W	7-0
3/18/16	Columbia, S.C.	L	10-6
3/19/16	Columbia, S.C.	L	6-2
3/20/16	Columbia, S.C.	L	8-6
4/12/18	Fayetteville, Ark.	L	3-2
4/14/18	Fayetteville, Ark.	W	2-0
4/14/18	Fayetteville, Ark.	W	3-0
5/23/18	Hoover, Ala.!	W	13-8
6/9/18	Fayetteville, Ark.+	W	9-3
6/10/18	Fayetteville, Ark.+	L	8-5
6/11/18	Fayetteville, Ark.+	W	14-4

SOUTH DAKOTA

Overall Series Record: 6-0 Record in Fayetteville, Ala.: 6-0

DATE	SITE	W/L	SCORE
4/13/79	Fayetteville, Ark.	W	4-0
4/13/79	Fayetteville, Ark.	W	7-0
4/14/79	Fayetteville, Ark.	W	7-1
4/14/79	Fayetteville, Ark.	W	8-1
3/9/82	Fayetteville, Ark.	W	12-4
3/9/82	Favetteville, Ark.	W	10-0

SOUTH DAKOTA STATE

SCODE

Overall Series Record: 3-1 Record in Fayetteville, Ark.: 3-1

DATE	SITE	W/L	SCORE
3/5/08	Fayetteville, Ark.	W	13-1
3/5/08	Fayetteville, Ark.	W	20-4
3/9/10	Fayetteville, Ark.	L	3-2
3/10/10	Fayetteville, Ark.	W	21-2

SOUTHEAST MISSOURI STATE

Overall Series Record: 6-5 Record in Fayetteville, Ark.: 6-5

DATE	SITE	W/L	SCORE
4/12/95	Fayetteville, Ark.	W	10-6
3/26/96	Fayetteville, Ark.	W	8-3
2/11/00	Fayetteville, Ark.	W	4-3
2/12/00	Fayetteville, Ark.	W	3-1
2/13/00	Fayetteville, Ark.	L	8-7
5/14/02	Fayetteville, Ark.	L	5-1
5/15/02	Fayetteville, Ark.	L	5-4
5/3/11	Fayetteville, Ark.	W	10-0
5/4/11	Fayetteville, Ark.	L	5-6
3/17/15	Fayetteville, Ark.	W	4-3
3/18/15	Fayetteville, Ark.	L	12-11

SOUTHEAST OKLAHOMA STATE

Overall Series Record: 6-0 Record in Fayetteville, Ark.: 6-0

SITE	W/L	SCORE
Fayetteville, Ark.	W	15-6
Fayetteville, Ark.	W	14-10
Fayetteville, Ark.	W	10-5
Fayetteville, Ark.	W	15-13
Fayetteville, Ark.	W	11-1
Fayetteville, Ark.	W	13-6
	Fayetteville, Ark. Fayetteville, Ark. Fayetteville, Ark. Fayetteville, Ark. Fayetteville, Ark.	Fayetteville, Ark. W

SOUTHERN CALIFORNIA

Overall Series Record: 4-3 Record in Fayetteville, Ark.: 2-1 Record in Los Angeles, Calif.: 2-1 Record at Neutral Sites: 0-1

DATE	SITE	W/L	SCORE
5/24/96	Lubbock, Texas+	L	15-5
3/2/18	Fayetteville, Ark.	W	4-0
3/3/18	Fayetteville, Ark.	L	3-1



ST. CLOU	D STATE		1	4/26/80	
	ries Record: 2-0-1			3/13/81	
	Fayetteville, Ark.: 2-0-1			3/14/81	
	,			3/14/81	
DATE	SITE	W/L	SCORE	3/13/82	
1971	Fayetteville, Ark.	W	8-7	3/13/82	
3/20/72	Fayetteville, Ark.	W	9-6	3/13/82	
3/19/73	Fayetteville, Ark.	T	17-17	4/23/83	
				4/23/83	
ST. EDW				4/24/83	
	ries Record: 1-1			4/28/84	
Record in	Austin, Texas: 0-1			4/28/84	
Record at	Neutral Sites: 1-0			4/29/84	
DATE	SITE	W/L	SCORE	4/19/85	
3/31/67	San Antonio, Texas	W	8-6	4/20/85	
1970		L	8-7	4/20/85	
1910	Austin, Texas	L	0-1	4/18/86	
CTERUE	I F AUGTIN			4/20/86	
	I F. AUSTIN			4/20/86	
	ries Record: 7-0			4/10/87	
	Fayetteville, Ark.: 6-0			4/11/87	
кесоrd at	Neutral Sites: 1-0			4/11/87	
DATE	SITE	W/L	SCORE	4/15/88	
3/13/89	Fayetteville, Ark.	W	9-1	4/16/88	
2/18/06	Edinburg, Texas	W	15-7	4/16/88	
4/17/12	Fayetteville, Ark.	W	8-3	4/7/89	
4/17/12	Fayetteville, Ark.	W	4-3	4/8/89	
4/15/14	Fayetteville, Ark.	W	7-2	4/8/89	
4/14/15	Fayetteville, Ark.	W	8-2	4/6/90	
4/15/15	Fayetteville, Ark.	W	15-3	4/7/90	
., .0, 10	. 27 0000 1.110, 11110	••	15 5	4/7/90	
ST. JOHI	ציו			4/12/91	
	ries Record: 4-0			4/13/91	
				4/14/91	
	Fayetteville, Ark.: 3-0 Neutral Sites: 1-0			2/11/94	
necolu dl	iveutiai sites. I'U			2/12/94	
DATE	SITE	W/L	SCORE	2/13/94	
2/20/04	Fayetteville, Ark.	W	14-7	3/4/95	
2/21/04	Fayetteville, Ark.	W	6-5	3/5/95	
2/22/04	Fayetteville, Ark.	W	14-3	3/5/95	
5/31/15	Stillwater, Okla.+	W	4-3	2/17/06	
				6/1/19	
CT MAD	('S (TEXAS)			6/2/19	
	ries Record: 2-2		_		
Record in	San Antonio, Texas: 2-2			TENNESS	_
DATE	SITE	W/L	SCORE	Overall Se	
3/25/68	San Antonio, Texas	W	3-2	Record in	
1970	San Antonio, Texas	W	8-1	Record in Record at	
3/26/70	San Antonio, Texas	L	1-0	лесога ат	ı٧
3/29/71	San Antonio, Texas	Ĺ	4-2	DATE	
-,,11	zan / meanio, renus	_		3/14/92	
ST. OLAF				3/25/94	
	ries Record: 2-0			3/26/94	
	Fayetteville, Texas: 2-0			3/27/94	
NECOLU III	ayetteville, lexds. 2-U			3/24/95	
		W/L	SCORE	3/25/95	
DATE	SITE				
DATE 3/27/73	Fayetteville, Ark.	W	4-0	3/26/95	
				3/26/95 3/9/96	
3/27/73	Fayetteville, Ark.	W	4-0		
3/27/73 3/27/89	Fayetteville, Ark.	W	4-0	3/9/96	
3/27/73 3/27/89 TCU	Fayetteville, Ark. Fayetteville, Ark.	W	4-0	3/9/96 3/9/96	
3/27/73 3/27/89 TCU Overall Se	Fayetteville, Ark. Fayetteville, Ark. ries Record: 47-19	W	4-0	3/9/96 3/9/96 3/10/96	
3/27/73 3/27/89 TCU Overall Se Record in	Fayetteville, Ark. Fayetteville, Ark. ries Record: 47-19 Fayetteville, Ark.: 27-2	W	4-0	3/9/96 3/9/96 3/10/96 3/7/97	
3/27/73 3/27/89 TCU Overall Se Record in Record in	Fayetteville, Ark. Fayetteville, Ark. ries Record: 47-19 Fayetteville, Ark.: 27-2 Fort Worth, Texas: 19-17	W	4-0	3/9/96 3/9/96 3/10/96 3/7/97 3/8/97	
3/27/73 3/27/89 TCU Overall Se Record in Record in	Fayetteville, Ark. Fayetteville, Ark. ries Record: 47-19 Fayetteville, Ark.: 27-2	W	4-0	3/9/96 3/9/96 3/10/96 3/7/97 3/8/97	
3/27/73 3/27/89 TCU Overall Se Record in Record in	Fayetteville, Ark. Fayetteville, Ark. ries Record: 47-19 Fayetteville, Ark.: 27-2 Fort Worth, Texas: 19-17 Neutral Sites: 1-0 SITE	W	4-0	3/9/96 3/9/96 3/10/96 3/7/97 3/8/97 3/9/97 4/17/98	
3/27/73 3/27/89 TCU Overall Se Record in Record at	Fayetteville, Ark. Fayetteville, Ark. ries Record: 47-19 Fayetteville, Ark.: 27-2 Fort Worth, Texas: 19-17 Neutral Sites: 1-0 SITE	W W	4·0 11·3	3/9/96 3/9/96 3/10/96 3/7/97 3/8/97 3/9/97 4/17/98 3/26/99	
3/27/73 3/27/89 TCU Overall Se Record in Record at DATE	Fayetteville, Ark. Fayetteville, Ark. ries Record: 47-19 Fayetteville, Ark.: 27-2 Fort Worth, Texas: 19-17 Neutral Sites: 1-0	W W	4·0 11·3	3/9/96 3/9/96 3/10/96 3/7/97 3/8/97 3/9/97 4/17/98 3/26/99 3/27/99 3/28/99	
3/27/73 3/27/89 TCU Overall Se Record in Record at DATE 4/3/61	Fayetteville, Ark. Fayetteville, Ark. ries Record: 47-19 Fayetteville, Ark.: 27-2 Fort Worth, Texas: 19-17 Neutral Sites: 1-0 SITE Fort Worth, Texas	W W/L W	4·0 11·3 SCORE 7·4	3/9/96 3/9/96 3/10/96 3/7/97 3/8/97 3/9/97 4/17/98 3/26/99 3/27/99 3/28/99 3/10/00	
3/27/73 3/27/89 TCU Overall Se Record in Record at DATE 4/3/61 3/22/66 4/21/69	Fayetteville, Ark. Fayetteville, Ark. ries Record: 47-19 Fayetteville, Ark.: 27-2 Fort Worth, Texas: 19-17 Neutral Sites: 1-0 SITE Fort Worth, Texas Fort Worth, Texas Fort Worth, Texas Fort Worth, Texas	W W/L W L	4-0 11-3 SCORE 7-4 9-3 14-13	3/9/96 3/9/96 3/10/96 3/7/97 3/8/97 3/9/97 4/17/98 3/26/99 3/27/99 3/28/99 3/10/00 3/11/00	
3/27/73 3/27/89 TCU Overall Se Record in Record at DATE 4/3/61 3/22/66 4/21/69 4/12/74	Fayetteville, Ark. Fayetteville, Ark. ries Record: 47-19 Fayetteville, Ark.: 27-2 Fort Worth, Texas: 19-17 Neutral Sites: 1-0 SITE Fort Worth, Texas	W W/L W L	3CORE 7-4 9-3 14-13 8-2	3/9/96 3/9/96 3/10/96 3/7/97 3/8/97 4/17/98 3/26/99 3/27/99 3/28/99 3/10/00 3/11/00 3/12/00	
3/27/73 3/27/89 TCU Overall Se Record in Record at DATE 4/3/61 3/22/66 4/21/69 4/12/74 4/13/74	Fayetteville, Ark. Fayetteville, Ark. Fayetteville, Ark. ries Record: 47-19 Fayetteville, Ark.: 27-2 Fort Worth, Texas: 19-17 Neutral Sites: 1-0 SITE Fort Worth, Texas	W W/L W L L L L L	4·0 11·3 SCORE 7·4 9·3 14·13 8·2 6·5	3/9/96 3/9/96 3/10/96 3/10/97 3/8/97 4/17/98 3/26/99 3/27/99 3/10/00 3/11/00 4/20/01	
3/27/73 3/27/89 TCU Overall Se Record in Record at DATE 4/3/61 3/22/66 4/21/69 4/12/74 4/13/74 4/13/74	Fayetteville, Ark. Fayetteville, Ark. Fayetteville, Ark. ries Record: 47-19 Fayetteville, Ark.: 27-2 Fort Worth, Texas: 19-17 Neutral Sites: 1-0 SITE Fort Worth, Texas	W W W L L L L L L L	3 SCORE 7-4 9-3 14-13 8-2 6-5 5-3	3/9/96 3/9/96 3/10/96 3/7/97 3/8/97 3/9/97 4/17/98 3/26/99 3/27/99 3/28/99 3/10/00 3/11/00 4/20/01 4/21/01	
3/27/73 3/27/89 TCU Overall Se Record in Record at DATE 4/3/61 3/22/66 4/21/69 4/12/74 4/13/74 4/13/74 4/13/74 4/11/75	Fayetteville, Ark. Fayetteville, Ark. Fayetteville, Ark. ries Record: 47-19 Fayetteville, Ark.: 27-2 Fort Worth, Texas: 19-17 Neutral Sites: 1-0 SITE Fort Worth, Texas	W/L W L L L L	4·0 11·3 SCORE 7·4 9·3 14·13 8·2 6·5 5·3 9·8	3/9/96 3/9/96 3/10/96 3/10/97 3/8/97 4/17/98 3/26/99 3/26/99 3/10/00 3/11/00 3/12/00 4/20/01 4/21/01	
3/27/73 3/27/89 TCU Overall Se Record in Record at DATE 4/3/61 3/22/66 4/12/74 4/13/74 4/13/74	Fayetteville, Ark. Fayetteville, Ark. Fayetteville, Ark. ries Record: 47-19 Fayetteville, Ark.: 27-2 Fort Worth, Texas: 19-17 Neutral Sites: 1-0 SITE Fort Worth, Texas	W W W L L L L L L L	3 SCORE 7-4 9-3 14-13 8-2 6-5 5-3	3/9/96 3/9/96 3/10/96 3/7/97 3/8/97 3/9/97 4/17/98 3/26/99 3/27/99 3/28/99 3/10/00 3/11/00 4/20/01 4/21/01	

4/26/80	Fayetteville, Ark.	W	18-17
3/13/81	Fort Worth, Texas	W	4-1
3/14/81	Fort Worth, Texas	L	6-5
3/14/81	Fort Worth, Texas	L	6-5
3/13/82	Fayetteville, Ark.	W	3-1
3/13/82	Fayetteville, Ark.	W	2-1
3/13/82	Fayetteville, Ark.	W	8-4
4/23/83	Fort Worth, Texas	W	4-3
4/23/83	Fort Worth, Texas	W	10-5
4/24/83	Fort Worth, Texas	W	9-3
4/28/84	Fayetteville, Ark.	W	6-5
4/28/84	Fayetteville, Ark.	W	8-5
4/29/84	Fayetteville, Ark.	W	6-5 (10)
4/19/85	Fort Worth, Texas	W	19-7
4/20/85	Fort Worth, Texas	L	4-3
4/20/85	Fort Worth, Texas	W	12-6
4/18/86	Fayetteville, Ark.	W	13-3
4/20/86	Fayetteville, Ark.	W	7-6
4/20/86	Fayetteville, Ark.	W	6-5 (10)
4/10/87	Fort Worth, Texas	W	9-7
4/11/87	Fort Worth, Texas	L	7-6
4/11/87	Fort Worth, Texas	W	13-7
4/15/88	Fayetteville, Ark.	W	3-2
4/16/88	Fayetteville, Ark.	L	3-1
4/16/88	Fayetteville, Ark.	W	3-2
4/7/89	Fort Worth, Texas	W	5-4
4/8/89	Fort Worth, Texas	W	8-6
4/8/89	Fort Worth, Texas	W	11-3
4/6/90	Fayetteville, Ark.	W	10-3
4/7/90	Fayetteville, Ark.	W	4-3
4/7/90	Fayetteville, Ark.	W	7-3
4/12/91	Fort Worth, Texas	L	4-1
4/13/91	Fort Worth, Texas	W	12-2
4/14/91	Fort Worth, Texas	W	12-6
2/11/94	Fort Worth, Texas	L	7-3
2/12/94	Fort Worth, Texas	L	21-4
2/13/94	Fort Worth, Texas	L	6-4 (13)
3/4/95	Fayetteville, Ark.	W	9-7
3/5/95	Fayetteville, Ark.	W	8-4
3/5/95	Fayetteville, Ark.	W	3-2
2/17/06	Edinburg, Texas	W	5-2
6/1/19	Fayetteville, Ark.+	W	3-1
6/2/19	Fayetteville, Ark.+	W	6-0
TENNESS	FF		

Record: 36-27 etteville, Ark.: 19-10 oxville, Tenn.: 14-16 utral Sites: 3-1

4-2

7-5

6-5

7-6

5-2

3-0

6-5

6-3 4-3 7-2 7-1

10-1

9-4 5-1

3-2

DATE	SITE	W/L	SCORE
3/14/92	Seattle, Wash.	W	1-0
3/25/94	Fayetteville, Ark.	L	8-4
3/26/94	Fayetteville, Ark.	L	12-11 (10)
3/27/94	Fayetteville, Ark.	W	17-11
3/24/95	Knoxville, Tenn.	L	7-0
3/25/95	Knoxville, Tenn.	L	5-4 (12)
3/26/95	Knoxville, Tenn.	L	5-4
3/9/96	Fayetteville, Ark.	L	9-3
3/9/96	Fayetteville, Ark.	L	4-3
3/10/96	Fayetteville, Ark.	W	15-3
3/7/97	Knoxville, Tenn.	L	5-3
3/8/97	Knoxville, Tenn.	L	13-10
3/9/97	Knoxville, Tenn.	L	13-12
4/17/98	Knoxville, Tenn.	W	11-8
3/26/99	Fayetteville, Ark.	W	10-6
3/27/99	Fayetteville, Ark.	W	7-3
3/28/99	Fayetteville, Ark.	W	13-12
3/10/00	Knoxville, Tenn.	W	10-5
3/11/00	Knoxville, Tenn.	W	14-5
3/12/00	Knoxville, Tenn.	L	14-0
4/20/01	Knoxville, Tenn.	L	8-7
4/21/01	Knoxville, Tenn.	L	6-3
4/22/01	Knoxville, Tenn.	W	14-1
4/19/02	Fayetteville, Ark.	L	14-9
4/20/02	Fayetteville, Ark.	W	7-6 (12)
4/21/02	Fayetteville, Ark.	W	9-2
5/9/03	Knoxville, Tenn.	L	1-0 (12)
5/10/03	Knoxville, Tenn.	L	8-1
5/11/03	Knoxville, Tenn.	L	4-3 (11)
4/30/04	Fayetteville, Ark.	L	9-3
5/1/04	Fayetteville, Ark.	W	4-1
5/2/04	Fayetteville, Ark.	W	5-3
5/26/04	Hoover, Ala.!	L	8-6
5/28/04	Hoover, Ala.!	W	4-1
4/15/05	Knoxville, Tenn.	W	4-1
4/16/05	Knoxville, Tenn.	L	8-2
4/17/05	Knoxville, Tenn.	L	4-3
3/31/06	Fayetteville, Ark.	W	6-1
4/1/06	Fayetteville, Ark.	L	11-6

4/2/06	Fayetteville, Ark.	W	13-11
3/30/07	Knoxville, Tenn.	W	6-2
3/31/07	Knoxville, Tenn.	W	4-3
4/1/07	Knoxville, Tenn.	W	11-7
4/18/08	Fayetteville, Ark.	W	5-4
4/19/08	Fayetteville, Ark.	W	5-4 (10)
4/20/08	Fayetteville, Ark.	L	7-6 (10)
4/24/09	Knoxville, Tenn.	W	9-3
4/25/09	Knoxville, Tenn.	L	5-4
4/26/09	Knoxville, Tenn.	W	15-8
5/17/12	Knoxville, Tenn.	W	8-0
5/18/12	Knoxville, Tenn.	W	10-3
5/19/12	Knoxville, Tenn.	W	8-2
5/10/13	Fayetteville, Ark.	L	8-3
5/11/13	Fayetteville, Ark.	W	11-1
5/12/13	Fayetteville, Ark.	W	10-2
5/8/15	Fayetteville, Ark.	L	5-4
5/10/15	Fayetteville, Ark.	W	5-2
5/19/15	Hoover, Ala.!	W	2-1
5/4/17	Knoxville, Tenn.	L	5-4
5/6/17	Knoxville, Tenn.	W	2-0
4/26/19	Fayetteville, Ark.	W	11-9
4/27/19	Fayetteville, Ark.	W	15-3
4/28/19	Fayetteville, Ark.	W	4-3 (10)

TEXAS

5/2/87

Fayetteville, Ark.

Overall Series Record: 32-56 Record in Fayetteville, Ark.: 14-15 Record in Austin, Texas: 14-29 Record at Neutral Sites: 4-12

DATE	SITE	W/L	SCORE
3/29/74	Fayetteville, Ark.	L	19-4
3/30/74	Fayetteville, Ark.	L	3-2
3/30/74	Fayetteville, Ark.	W	8-5
3/29/75	Austin, Texas	L	6-1
3/29/75	Austin, Texas	L	5-1
3/29/75	Austin, Texas	L	3-2
4/23/76	Austin, Texas	L	10-1
4/24/76	Austin, Texas	L	6-3
4/24/76	Austin, Texas	W	5-2
4/22/77	Fayetteville, Ark.	L	5-1
4/23/77	Fayetteville, Ark.	L	7-1
4/23/77	Fayetteville, Ark.	W	1-0
5/14/77	Austin, Texas!	Ĺ	8-1
3/3/78	Austin, Texas	W	5-4
3/4/78	Austin, Texas	W	2-1
3/4/78	Austin, Texas	Ü.	8-3
3/2/79	Favetteville, Ark.	W	2-0
3/3/79	Fayetteville, Ark.	L	3-2
3/3/79	Fayetteville, Ark.	L	1-0
5/13/79	Austin, Texas!	L	6-2
	Austin, Texas!	L	12-6
5/14/79		W	
6/5/79	Omaha, Neb.+		9-4
4/4/80	Austin, Texas	W	2-1
4/5/80	Austin, Texas	L	15-3
4/5/80	Austin, Texas	W	8-6
5/8/80	College Station, Texas!	L	6-4
5/9/80	College Station, Texas!	W	8-7
5/10/80	College Station, Texas!	L	9-4
4/3/81	Fayetteville, Ark.	W	7-0
4/4/81	Fayetteville, Ark.	L	5-4
4/4/81	Fayetteville, Ark.	L	8-6
5/18/81	Austin, Texas!	L	11-1
4/2/82	Austin, Texas	W	8-1
4/3/82	Austin, Texas	L	11-5
4/3/82	Austin, Texas	L	5-2
5/15/82	College Station, Texas!	L	8-0
3/27/83	Little Rock, Ark.	L	9-4
3/27/83	Little Rock, Ark.	L	6-1
3/27/83	Little Rock, Ark.	L	11-9
5/14/83	Austin, Texas!	L	9-2
5/15/83	Austin, Texas!	W	5-4
5/16/83	Austin, Texas!	L	14-0
3/30/84	Austin, Texas	L	5-2
3/31/84	Austin, Texas	L	7-5
3/31/84	Austin, Texas	W	13-4
5/11/84	Austin, Texas!	L	8-1
3/22/85	Fayetteville, Ark.	W	5-4
3/23/85	Fayetteville, Ark.	W	2-
3/23/85	Fayetteville, Ark.	Ĺ	13-3
5/18/85	Fayetteville, Ark.!	W	9-5
5/19/85	Fayetteville, Ark.!	W	10-6
6/8/85	Omaha, Neb.+	L	8-7
3/21/86	Austin, Texas	L	8-0
3/22/86	Austin, Texas	W	3-0
3/22/86	Austin, Texas	L	12-3
5/1/87		L	9-5
	Fayetteville, Ark.	W	
5/2/87	Fayetteville, Ark.	VV	9-3

Fort Worth, Texas

Fayetteville, Ark.

Fayetteville, Ark.

Fayetteville, Ark.

Fort Worth, Texas

Fort Worth, Texas

Fort Worth, Texas

Fayetteville, Ark.

Fayetteville, Ark.

Fayetteville, Ark.

Fort Worth, Texas

Fort Worth, Texas

Fort Worth, Texas Fayetteville, Ark.

Fayetteville, Ark.

W W

W

W

W

W W

W

4/12/75

4/2/76

4/3/76

4/3/76

4/1/77

4/2/77

4/2/77

3/24/78

3/25/78

3/25/78

3/23/79

3/24/79

3/24/79 4/25/80

4/26/80

SERIES HISTORY ||



Record in San Antonio, Texas: 6-2

DATE	SITE	W/L	SCORE
2/10/96	San Antonio, Texas	W	9-6
2/10/96	San Antonio, Texas	W	10-7
2/11/96	San Antonio, Texas	W	18-1
2/22/97	Fayetteville, Ark.	W	8-4
2/22/97	Fayetteville, Ark.	W	13-5
2/23/97	Fayetteville, Ark.	L	7-2
2/14/98	San Antonio, Texas	W	4-1
2/15/98	San Antonio, Texas	W	10-5
2/19/99	Fayetteville, Ark.	W	12-2
2/21/99	Fayetteville, Ark.	W	5-3
2/9/01	San Antonio, Texas	L	7-6
2/10/01	San Antonio, Texas	L	4-2
2/11/01	San Antonio, Texas	W	4-1

TEXAS STATE

Overall Series Record: 1-0 Record in Fayetteville, Ark.: 1-0

DATE	SITE	W/L	SCORE
4/6/11	Fayetteville, Ark.	W	6-5

TEXAS TECH

6/17/19

Omaha, Neb.+

Overall Series Record: 46-15
Record in Fayetteville, Ark.: 22-6
Record in Lubbock, Texas: 20-7
Record at Neutral Sites: 4-2

DATE	SITE	W/L	SCORE
4/19/74	Fayetteville, Ark.	W	9-3
4/20/74	Fayetteville, Ark.	W	15-6
4/20/74	Fayetteville, Ark.	W	7-6
4/18/75	Lubbock, Texas	W	6-4
4/19/75	Lubbock, Texas	L	14-5
4/19/75	Lubbock, Texas	Ĺ	13-11
3/19/76	Fayetteville, Ark.	W	5-4
3/20/76	Fayetteville, Ark.	W	4-3
3/20/76	Fayetteville, Ark.	W	10-2
3/18/77	Lubbock, Texas	W	13-10
3/19/77	Lubbock, Texas	L	7-4
3/19/77	Lubbock, Texas	W	14-7
4/7/78	Fayetteville, Ark.	W	6-1
4/8/78	Fayetteville, Ark.	W	13-2
4/8/78	Fayetteville, Ark.	W	2-1
4/6/79	Lubbock, Texas	Ľ	9-8
4/7/79	Lubbock, Texas	W	6-2
4/7/79	Lubbock, Texas	W	12-9
3/7/80	Fayetteville, Ark.	W	2-1
3/8/80	Fayetteville, Ark.	Ľ	5-3
3/8/80	Fayetteville, Ark.	W	9-2
5/9/80	College Station, Texas!	W	6-5
4/24/81	Lubbock, Texas	W	13-4
4/25/81	Lubbock, Texas	W	8-5
4/25/81	Lubbock, Texas	Ľ	7-5
4/23/82	Fayetteville, Ark.	W	7-6
4/24/82	Fayetteville, Ark.	Ľ	4-3
4/24/82	Fayetteville, Ark.	Ĺ	11-8
4/16/83	Lubbock, Texas	W	7-1
4/16/83	Lubbock, Texas	W	8-7
4/17/83	Lubbock, Texas	Ľ	9-10
4/20/84	Fayetteville, Ark.	Ĺ	8-6
4/21/84	Fayetteville, Ark.	Ĺ	9-8
4/21/84	Fayetteville, Ark.	W	9-7
4/12/85	Lubbock, Texas	W	14-4
4/13/85	Lubbock, Texas	W	14-11
4/13/85	Lubbock, Texas	W	22-5
4/11/86	Fayetteville, Ark.	W	20-3
4/12/86	Fayetteville, Ark.	W	9-4
4/12/86	Fayetteville, Ark.	W	8-3
4/3/87	Lubbock, Texas	W	2-0
4/4/87	Lubbock, Texas	W	8-6
4/4/87	Lubbock, Texas	W	9-0
4/8/88	Fayetteville, Ark.	W	7-6 (10)
4/9/88	Fayetteville, Ark.	Ĺ	11-8
4/9/88	Fayetteville, Ark.	W	5-4
3/31/89	Lubbock, Texas	W	12-0
4/1/89	Lubbock, Texas	W	3-2
4/1/89	Lubbock, Texas	W	6-5
3/30/90	Fayetteville, Ark.	W	6-5
3/31/90	Fayetteville, Ark.	W	7-6
3/31/90	Fayetteville, Ark.	W	12-4
4/5/91	Lubbock, Texas	Ë	4-1
4/6/91	Lubbock, Texas	W	18-10
4/6/91	Lubbock, Texas	W	6-2
5/28/95	Wichita, Kan.+	Ë	14-10
3/2/12	Houston, Texas	W	3-1
2/28/16	Houston, Texas	W	10-6
4/24/18	Fayetteville, Ark.	W	5-1
6/20/18	Omaha, Neb.+	W	7-4
6/17/10	Omaha Nob i	i	E-1

ctin Toyacl	1	10-3
		3-2
	_	13-6
	_	5-0
		8-
	_	o- 15-2
	_	7-1
	_	5-4
,		8-4
		14-7
	L	8-3
llege Station, Texas!	L	9-1
stin, Texas	W	13-1
stin, Texas	L	4-3
stin, Texas	W	6-5
stin, Texas!	L	11-4
yetteville, Ark.	L	4-2
vetteville, Ark.	L	3-2
vetteville, Ark.	W	4-2
naha, Neb.+	L	13-2
stin. Texas+	W	9-2
stin. Texas+	L	19-8
stin. Texas+	L	5-2
uston. Texas	W	7-3
	W	13-4
		7-5
		11-5
		11-4
		7-6
		8-7
accord, rendo	_	01
	stin, Texas stin, Texas! stin, Texas! retteville, Ark. retteville, Ark. retteville, Ark. naha, Neb.+ stin, Texas+ stin, Texas+	stin, Texas! L laha, Neb.+ L stin, Texas W stin, Texas L stin, Texas L stin, Texas L stin, Texas L letteville, Ark. L letteville, Ark. W letteville, Ark. W lege Station, Texas! L lege Station, Texas! L lege Station, Texas! L stin, Texas W stin, Texas W stin, Texas L stin, Texas L

TEXAS A&M

Overall Series Record: 43-43 Record in Fayetteville, Ark.: 19-20 Record in College Station, Texas: 21-21 Record at Neutral Sites: 3-2

3/22/74
3/23/74 College Station, Texas L 3/21/75 Fayetteville, Ark. W 3/22/75 Fayetteville, Ark. L 3/22/75 Fayetteville, Ark. L 3/22/75 Fayetteville, Ark. L 5/3/26 Fayetteville, Ark. L 5/1/76 Fayetteville, Ark. L 5/1/76 Fayetteville, Ark. L 5/1/76 Fayetteville, Ark. L 5/1/77 College Station, Texas L 2/25/77 College Station, Texas L 2/26/77 College Station, Texas L 2/26/77 College Station, Texas L 4/28/78 Fayetteville, Ark. L 5/3/3/77 Austin, Texas! L 4/28/78 Fayetteville, Ark. L 4/29/78 Fayetteville, Ark. L 5/3/378 Austin, Texas! L 5/3/3/78 Austin, Texas! L 5/3/3/79 College Station, Texas L 6/2/28/79 College Station, Texas W 5/14/79 Austin, Texas! W 5/14/79 College Station, Texas W 5/14/79 Austin, Texas! W 6/28/800 Fayetteville, Ark. W 6/28/800 Fayetteville, Ark. U 6/28/800
3/21/75 Fayetfeville, Ark. W 3/22/75 Fayetteville, Ark. L 3/22/75 Fayetteville, Ark. L 3/22/75 Fayetteville, Ark. L 5/1/76 Fayetteville, Ark. L 5/1/76 Fayetteville, Ark. L 5/1/76 Fayetteville, Ark. L 5/1/76 Fayetteville, Ark. L 5/1/77 College Station, Texas L 2/25/77 College Station, Texas L 2/26/77 College Station, Texas L 2/26/77 College Station, Texas L 4/28/78 Fayetteville, Ark. L 4/29/78 Fayetteville, Ark. L 4/29/78 Fayetteville, Ark. L 4/29/78 Fayetteville, Ark. W 5/13/78 Austin, Texas! L 5/13/78 Austin, Texas! L 5/13/78 Austin, Texas! L 6/27/79 College Station, Texas W 6/28/79 College Station, Texas W 6/28/79 College Station, Texas W 5/14/79 Austin, Texas! W 5/14/79 Austin, Texas! W 5/14/79 Austin, Texas! W 6/28/80 Fayetteville, Ark. W 6/28/80 Fayetteville, Ark. U 8/28/80 Fayetteville, Ark. U 8/28/80 Fayetteville, Ark. U 8/4/1/81 College Station, Texas W 4/10/82 Fayetteville, Ark. U 6/4/1/83 College Station, Texas W 4/10/82 Fayetteville, Ark. U 6/4/1/83 College Station, Texas W 4/2/83 College Station, Texas W 4/2/83 College Station, Texas W 4/6/84 Fayetteville, Ark. U 6/6/84 Fayetteville, Ark. U
3/22/75 Fayetteville, Ark. L 3/22/75 Fayetteville, Ark. L 4/30/76 Fayetteville, Ark. L 4/30/76 Fayetteville, Ark. L 5/1/76 Fayetteville, Ark. L 2/25/77 College Station, Texas L 2/26/77 College Station, Texas L 2/26/77 Austin, Texasl L 5/3/77 Austin, Texasl L 5/3/78 Fayetteville, Ark. L 4/29/78 Fayetteville, Ark. L 4/29/78 Fayetteville, Ark. L 5/3/3/78 Austin, Texasl L 5/3/378 Austin, Texasl L 5/3/378 Austin, Texasl L 6/28/79 College Station, Texas W 6/28/79 College Station, Texas W 6/28/79 College Station, Texas W 6/4/28/79 College Station, Texas W 6/4/0/81 College Station, Texas W 6/4/0/81 College Station, Texas W 6/4/0/82 Fayetteville, Ark. W 6/82 Fayetteville, Ark. W 6/84 Fayetteville, Ark. L 6/4/84 Fayetteville, Ark. L 6/4/84 Fayetteville, Ark. L 6/4/84 Fayetteville, Ark. L 6/4/84 Fayetteville, Ark. L
3/22/75 Fayetteville, Ark. L 5 4/30/76 Fayetteville, Ark. L 7 5/1/76 Fayetteville, Ark. L 7 5/1/76 Fayetteville, Ark. L 7 2/25/77 College Station, Texas L 4 2/26/77 College Station, Texas L 4 2/26/77 College Station, Texas L 4 4/28/78 Fayetteville, Ark. L 5 5/13/77 Austin, Texas! L 5 4/29/78 Fayetteville, Ark. L 5 4/29/78 Fayetteville, Ark. W 6 5/13/78 Austin, Texas! L 5 4/27/79 College Station, Texas W 2 4/28/79 College Station, Texas W 2 4/28/79 College Station, Texas W 2 5/14/79 Austin, Texas! W 2 3/28/80 Fayetteville, Ark. W 2 3/28/80
4/30/76 Fayetteville, Ark. L 5/1/76 Fayetteville, Ark. L 5/1/76 Fayetteville, Ark. L 5/1/76 Fayetteville, Ark. L 2/25/77 College Station, Texas L 2/26/77 College Station, Texas L 4/26/77 College Station, Texas L 4/28/78 Fayetteville, Ark. L 4/29/78 Fayetteville, Ark. L 4/29/78 Fayetteville, Ark. W 5/13/78 Austin, Texas! L 4/27/79 College Station, Texas L 4/28/79 College Station, Texas W 4/28/79 College Station, Texas W 5/14/79 Austin, Texas! W 3/28/80 Fayetteville, Ark. W 3/28/80 Fayetteville, Ark. W 4/0/81 College Station, Texas! W 4/10/81 College Station, Texas W 4/1/81 College Station, Texas W 4/1/82
5/1/76 Fayetteville, Ark. L 5/1/76 Fayetteville, Ark. L 2/25/77 College Station, Texas L 2/26/77 College Station, Texas L 2/26/77 College Station, Texas L 4/27/77 College Station, Texas L 4/28/78 Fayetteville, Ark. L 4/29/78 Fayetteville, Ark. L 4/29/78 Fayetteville, Ark. W 6/29/78 Fayetteville, Ark. W 5/13/78 Austin, Texas! L 4/27/79 College Station, Texas L 4/28/79 College Station, Texas W 5/14/79 Austin, Texas! W 3/28/80 Fayetteville, Ark. W 3/28/80 Fayetteville, Ark. W 4/10/81 College Station, Texas! W 4/10/81 College Station, Texas W 4/11/81 College Station, Texas W 4/10/82 Fayetteville, Ark. L 4/10/82
5/1/76 Fayetteville, Ark. L 7 2/25/77 College Station, Texas L 6 2/26/77 College Station, Texas L 4 2/26/77 College Station, Texas L 4 5/13/77 Austin, Texas! L 5 4/28/78 Fayetteville, Ark. L 5 4/29/78 Fayetteville, Ark. L 6 4/29/78 Fayetteville, Ark. L 6 4/29/78 Fayetteville, Ark. L 6 4/28/79 College Station, Texas W 6 4/28/79 College Station, Texas W 6 3/28/80 Fayetteville, Ark. W 4 4/10/80 Fayetteville, Ark. L 8 4/10/81 College Station, Texas W 4 <t< td=""></t<>
2/25/77 College Station, Texas L 2/26/77 College Station, Texas L 2/26/77 College Station, Texas L 4/26/78 College Station, Texas! L 4/28/78 Fayetteville, Ark. L 4/29/78 Fayetteville, Ark. L 4/29/78 Fayetteville, Ark. W 5/3/78 Austin, Texas! L 4/27/79 College Station, Texas L 4/28/79 College Station, Texas W 4/28/79 College Station, Texas W 5/14/79 Austin, Texas! W 3/28/80 Fayetteville, Ark. W 3/28/80 Fayetteville, Ark. W 4/10/81 College Station, Texas! W 4/10/81 College Station, Texas W 4/11/81 College Station, Texas W 4/19/82 Fayetteville, Ark. W 4/10/82 Fayetteville, Ark. W 4/10/82 Fayetteville, Ark. W 4/10/82
2/26/77 College Station, Texas L 2/26/77 2/26/77 College Station, Texas L 4/26/78 5/13/77 Austin, Texas! L 5/2 4/28/78 Fayetteville, Ark. L 5/2 4/29/78 Fayetteville, Ark. W 6/2 4/29/78 Fayetteville, Ark. W 2/2 4/27/79 College Station, Texas L 6/2 4/28/79 College Station, Texas W 2/2 4/28/79 College Station, Texas W 2/2 3/28/80 Fayetteville, Ark. W 2/2 3/28/80 Fayetteville, Ark. W 2/2 4/10/81 College Station, Texas W 4/2 4/10/81 College Station, Texas W 4/2 4/1/81 College Station, Texas W
2/26/77 College Station, Texas L 4 5/13/77 Austin, Texas! L 5 4/28/78 Fayetteville, Ark. L 5 4/29/78 Fayetteville, Ark. W 6 4/29/78 Fayetteville, Ark. W 6 5/13/78 Fayetteville, Ark. W 6 4/28/79 College Station, Texas L 6 4/28/79 College Station, Texas W 2 5/14/79 Austin, Texas! W 6 5/14/79 Austin, Texas! W 6 3/28/80 Fayetteville, Ark. L 8 3/28/80 Fayetteville, Ark. L 8 4/10/81 College Station, Texas! W 19 4/10/81 College Station, Texas W 4 4/1/81 College Station, Texas W 4 4/1/82 Fayetteville, Ark. W 6 4/1/82 Fayetteville, Ark. W 6 4/10/8
2/26/77 College Station, Texas L 5/13/77 Austin, Texas! L 4/28/78 Fayetteville, Ark. L 4/29/78 Fayetteville, Ark. L 4/29/78 Fayetteville, Ark. W 5/13/78 Austin, Texas! L 4/29/79 College Station, Texas L 4/28/79 College Station, Texas W 4/28/79 College Station, Texas W 5/14/79 Austin, Texas! W 3/28/80 Fayetteville, Ark. W 3/28/80 Fayetteville, Ark. W 4/0/81 College Station, Texas! W 4/10/81 College Station, Texas W 4/10/81 College Station, Texas W 4/19/82 Fayetteville, Ark. W 4/19/82 Fayetteville, Ark. L 4/10/82 Fayetteville, Ark. W 4/10/82 Fayetteville, Ark. W 4/1/83 College Station, Texas W 4/2/83
5/13/77 Austin, Texas! L 4/28/78 Fayetteville, Ark. L 4/29/78 Fayetteville, Ark. L 4/29/78 Fayetteville, Ark. W 6/29/78 Fayetteville, Ark. W 5/13/78 Austin, Texas! L 4/28/79 College Station, Texas W 4/28/79 College Station, Texas W 5/14/79 Austin, Texas! W 5/14/79 Austin, Texas! W 3/28/80 Fayetteville, Ark. L 3/28/80 Fayetteville, Ark. L 4/10/81 College Station, Texas! W 4/10/81 College Station, Texas W 4/1/81 College Station, Texas W 4/1/82 Fayetteville, Ark. L 4/10/82 Fayetteville, Ark. L 4/10/82 Fayetteville, Ark. W 4/10/83 College Station, Texas W 4/1/83 College Station, Texas W 4/2/83 College S
4/28/78 Fayetteville, Ark. L 4/29/78 Fayetteville, Ark. L 5 4/29/78 Fayetteville, Ark. W 6 5/13/78 Austin, Texasl L 5 4/27/79 College Station, Texas L 6 4/28/79 College Station, Texasl W 6 5/14/79 Austin, Texasl W 6 3/28/80 Fayetteville, Ark. L 8 3/28/80 Fayetteville, Ark. L 8 4/10/81 College Station, Texasl W 9 4/10/81 College Station, Texasl W 4 4/11/81 College Station, Texasl W 4 4/19/82 Fayetteville, Ark. W 6 4/10/82 Fayetteville, Ark. W 6 4/10/82 Fayetteville, Ark. W 6 4/10/83 College Station, Texasl W 6 4/1/83 College Station, Texasl W 6 4/183
4/29/78 Fayetteville, Ark. L 5 4/29/78 Fayetteville, Ark. W 6 5/13/78 Austin, Texas! L 6 4/27/79 College Station, Texas L 6 4/28/79 College Station, Texas W 2-0 4/28/79 College Station, Texas! W 6 3/28/80 Fayetteville, Ark. W 2 3/28/80 Fayetteville, Ark. L 8 5/7/80 College Station, Texas! W 19 4/10/81 College Station, Texas W 4 4/10/81 College Station, Texas W 4 4/11/81 College Station, Texas W 19 4/19/82 Fayetteville, Ark. W 6 4/10/82 Fayetteville, Ark. L 5 4/10/82 Fayetteville, Ark. W 16 4/2/83 College Station, Texas W 10 4/2/83 College Station, Texas W 10
4/29/78 Fayetteville, Ark. W 66 5/13/78 Austin, Texas! L 5 4/27/79 College Station, Texas L 6 4/28/79 College Station, Texas W 2-0 4/28/79 College Station, Texas W 6 5/14/79 Austin, Texas! W 2 3/28/80 Fayetteville, Ark. W 2 3/28/80 Fayetteville, Ark. L 8 5/7/80 College Station, Texas! W 4 4/10/81 College Station, Texas W 4 4/11/81 College Station, Texas W 4 4/9/82 Fayetteville, Ark. W 6 4/10/82 Fayetteville, Ark. L 5 4/10/82 Fayetteville, Ark. W 6 4/10/82 Fayetteville, Ark. W 6 4/10/82 Fayetteville, Ark. W 6 4/10/83 College Station, Texas W 10
5/13/78 Austin, Texas! L 5 4/27/79 College Station, Texas L 6 4/28/79 College Station, Texas W 2-0 4/28/79 College Station, Texas W 6 5/14/79 Austin, Texas! W 6 3/28/80 Fayetteville, Ark. L 8 3/28/80 Fayetteville, Ark. L 8 4/10/81 College Station, Texas! W 19 4/10/81 College Station, Texas W 4 4/19/82 Fayetteville, Ark. W 6 4/10/82 Fayetteville, Ark. L 5 4/10/82 Fayetteville, Ark. L 5 4/10/82 Fayetteville, Ark. W 6 4/1/83 College Station, Texas W 16 4/2/83 College Station, Texas W 3 4/2/83 College Station, Texas W 3 4/2/84 Fayetteville, Ark. L 10
4/27/79 College Station, Texas L 6 4/28/79 College Station, Texas W 2-0 (4/28/79 College Station, Texas W 6 5/14/79 Austin, Texas! W 6 3/28/80 Fayetteville, Ark. L 8 5/7/80 College Station, Texas! W 19 4/10/81 College Station, Texas W 4 4/11/81 College Station, Texas W 19 4/9/82 Fayetteville, Ark. W 6 4/10/82 Fayetteville, Ark. L 5 4/10/82 Fayetteville, Ark. W 6 4/1/83 College Station, Texas W 10 4/2/83 College Station, Texas W 3 4/2/83 College Station, Texas W 3 4/2/84 Fayetteville, Ark. L 10 4/8/84 Fayetteville, Ark. L 10 4/1/84 Fayetteville, Ark. L 10
4/28/79 College Station, Texas W 2-0 (4) 4/28/79 College Station, Texas W 6 5/4/79 Austin, Texas! W 6 3/28/80 Fayetteville, Ark. L 8 3/28/80 Fayetteville, Ark. L 8 5/7/80 College Station, Texas! W 19 4/10/81 College Station, Texas W 4 4/11/81 College Station, Texas L 5 4/11/81 College Station, Texas W 6 4/9/82 Fayetteville, Ark. W 6 4/10/82 Fayetteville, Ark. L 5 4/10/82 Fayetteville, Ark. W 16 4/2/83 College Station, Texas W 10 4/2/83 College Station, Texas W 10 4/2/84 Fayetteville, Ark. L 10 4/6/84 Fayetteville, Ark. L 10 4/1/84 Fayetteville, Ark. L 10
4/28/79 College Station, Texas W 5/14/79 Austin, Texas! W 3/28/80 Fayetteville, Ark. W 3/28/80 Fayetteville, Ark. L 5/7/80 College Station, Texas! W 4/10/81 College Station, Texas W 4/11/81 College Station, Texas L 4/11/82 Fayetteville, Ark. W 4/9/82 Fayetteville, Ark. W 4/10/82 Fayetteville, Ark. L 4/10/82 Fayetteville, Ark. W 4/10/82 Fayetteville, Ark. W 4/10/83 College Station, Texas W 4/2/83 College Station, Texas W 4/2/83 College Station, Texas W 4/6/84 Fayetteville, Ark. L 4/7/84 Fayetteville, Ark. L 4/7/84 Fayetteville, Ark. L
5/14/79 Austin, Texas! W 6 3/28/80 Fayetteville, Ark. W 4 3/28/80 Fayetteville, Ark. L 8 5/7/80 College Station, Texas! W 19 4/10/81 College Station, Texas W 4 4/11/81 College Station, Texas W 19 4/9/82 Fayetteville, Ark. W 6 4/10/82 Fayetteville, Ark. L 5 4/10/82 Fayetteville, Ark. W 16 4/1/83 College Station, Texas W 10 4/2/83 College Station, Texas W 3 4/2/83 College Station, Texas W 3 4/6/84 Fayetteville, Ark. L 10 4/7/84 Fayetteville, Ark. W 10
3/28/80 Fayetteville, Ark. W 3/28/80 Fayetteville, Ark. L 8 5/7/80 College Station, Texas! W 19 4/10/81 College Station, Texas W 4 4/11/81 College Station, Texas L 9 4/11/81 College Station, Texas W 15 4/9/82 Fayetteville, Ark. W 6 4/10/82 Fayetteville, Ark. W 16 4/1/83 College Station, Texas W 10 4/2/83 College Station, Texas W 3 4/2/83 College Station, Texas W 3 4/2/84 Fayetteville, Ark. L 10 4/7/84 Fayetteville, Ark. L 10 4/7/84 Fayetteville, Ark. W 10
3/28/80 Fayetteville, Ark. L 8 5/7/80 College Station, Texas! W 19 4/10/81 College Station, Texas W 4 4/11/81 College Station, Texas L 9 4/11/81 College Station, Texas W 19 4/10/82 Fayetteville, Ark. W 6 4/10/82 Fayetteville, Ark. L 5 4/10/82 Fayetteville, Ark. W 16 4/1/83 College Station, Texas W 10 4/2/83 College Station, Texas W 10 4/2/83 College Station, Texas W 10 4/6/84 Fayetteville, Ark. L 10 4/7/84 Fayetteville, Ark. W 10
5/7/80 College Station, Texas! W 19-4/10/81 College Station, Texas W 4/4/1/81 College Station, Texas L 4/4/1/81 College Station, Texas L 5/2 4/4/1/82 Fayetteville, Ark. W 6/2 4/4/1/82 Fayetteville, Ark. L 5/2 4/10/82 Fayetteville, Ark. L 5/2 4/10/82 Fayetteville, Ark. W 16/2 4/1/83 College Station, Texas W 10/2 4/2/83 College Station, Texas W 10/2 4/6/84 Fayetteville, Ark. L 10/2 4/6/84 Fayetteville, Ark. L 10/2 4/7/84 Fayetteville, Ark. W 10/2 4/7/84 Fayettevil
4/10/81 College Station, Texas W 4 4/11/81 College Station, Texas L 5 4/11/81 College Station, Texas W 19 4/9/82 Fayetteville, Ark. W 6 4/10/82 Fayetteville, Ark. L 5 4/10/82 Fayetteville, Ark. W 16 4/10/82 Fayetteville, Ark. W 10 4/2/83 College Station, Texas W 10 4/2/83 College Station, Texas W 3 4/6/84 Fayetteville, Ark. L 10 4/7/84 Fayetteville, Ark. W 11
4/11/81 College Station, Texas L 4/11/81 College Station, Texas W 4/9/82 Fayetteville, Ark. W 6.6 4/10/82 Fayetteville, Ark. L 5.6 4/10/82 Fayetteville, Ark. W 16. 4/1/83 College Station, Texas W 10. 4/2/83 College Station, Texas W 3. 4/2/83 College Station, Texas W 10. 4/6/84 Fayetteville, Ark. L 10. 4/7/84 Fayetteville, Ark. W 1.
4/11/81 College Station, Texas W 19 4/9/82 Fayetteville, Ark. W 6 4/10/82 Fayetteville, Ark. L 5 4/10/82 Fayetteville, Ark. W 16 4/1/83 College Station, Texas W 10 4/2/83 College Station, Texas W 10 4/2/83 College Station, Texas W 10 4/6/84 Fayetteville, Ark. L 10 4/7/84 Fayetteville, Ark. W 11
4/9/82 Fayetteville, Ark. W 6 4/10/82 Fayetteville, Ark. L 5 4/10/82 Fayetteville, Ark. W 16 4/1/83 College Station, Texas W 10 4/2/83 College Station, Texas W 10 4/2/83 College Station, Texas W 10 4/6/84 Fayetteville, Ark. L 10 4/7/84 Fayetteville, Ark. W 11
4/10/82 Fayetteville, Ark. L 5 4/10/82 Fayetteville, Ark. W 16 4/1/83 College Station, Texas W 10 4/2/83 College Station, Texas W 13 4/2/83 College Station, Texas W 10 4/6/84 Fayetteville, Ark. L 10 4/7/84 Fayetteville, Ark. W 11
4/10/82 Fayetteville, Ark. W 16 4/1/83 College Station, Texas W 10 4/2/83 College Station, Texas W 3 4/2/83 College Station, Texas W 10 4/6/84 Fayetteville, Ark. L 10 4/7/84 Fayetteville, Ark. W 11
4/1/83 College Station, Texas W 10 4/2/83 College Station, Texas W 3 4/2/83 College Station, Texas W 10 4/6/84 Fayetteville, Ark. L 10 4/7/84 Fayetteville, Ark. W 11
4/2/83 College Station, Texas W 3 4/2/83 College Station, Texas W 10 4/6/84 Fayetteville, Ark. L 10 4/7/84 Fayetteville, Ark. W 1
4/2/83 College Station, Texas W 10 4/6/84 Fayetteville, Ark. L 10 4/7/84 Fayetteville, Ark. W 1
4/6/84 Fayetteville, Ark. L 10 4/7/84 Fayetteville, Ark. W 1
4/7/84 Fayetteville, Ark. W
7,7-
4/7/84 Fayetteville, Ark. W
3/29/85 College Station, Texas L
3/31/85 College Station, Texas W
3/31/85 College Station, Texas W
3/28/86 Fayetteville, Ark. L 6
3/29/86 Fayetteville, Ark. W 10
3/29/86 Fayetteville, Ark. L
5/16/86 College Station, Texas! L 4
3/20/87 College Station, Texas W 17-
3/21/87 College Station, Texas W
3/21/87 College Station, Texas W
5/15/87 Austin, Texas! W
3/25/88 Fayetteville, Ark. W
3/26/88 Fayetteville, Ark. L
3/26/88 Fayetteville, Ark. L
5/19/88 Fayetteville, Ark.! L
5/5/89 College Station, Texas W 11-9 (1

5/6/89	College Station, Texas	L	3-2
5/7/89	College Station, Texas	L	9-0
5/5/90	Fayetteville, Ark.	L	4-3
5/5/90	Fayetteville, Ark.	W	6-2
5/6/90	Fayetteville, Ark.	W	13-4
3/22/91	College Station, Texas	L	9-3
3/23/91	College Station, Texas	L	2-0
3/23/91	College Station, Texas	W	7-4
2/27/04	College Station, Texas	L	7-5
2/28/04	College Station, Texas	W	6-4
2/29/04	College Station, Texas	L	9-7
3/1/08	College Station, Texas	L	15-7
4/19/13	Fayetteville, Ark.	L	5-3
4/20/13	Fayetteville, Ark.	W	12-2
4/21/13	Fayetteville, Ark.	W	2-1
5/9/14	Fayetteville, Ark.	W	3-2
5/10/14	Fayetteville, Ark.	W	7-3
5/11/14	Fayetteville, Ark.	L	6-5 (10)
5/20/14	Hoover, Ala.!	W	4-0
4/18/15	College Station, Texas	L	13-6
4/18/15	College Station, Texas	W	9-8
4/19/15	College Station, Texas	W	8-2
4/30/16	Fayetteville, Ark.	W	9-5
4/30/16	Fayetteville, Ark.	L	11-8
5/1/16	Fayetteville, Ark.	L	6-2
5/18/17	College Station, Texas	W	6-4 (10)
5/19/17	College Station, Texas	L	5-2
5/20/17	College Station, Texas	W	8-0
5/11/18	Fayetteville, Ark.	W	9-3
5/12/18	Fayetteville, Ark.	W	3-1
5/13/18	Fayetteville, Ark.	W	6-3
5/16/19	College Station, Texas	W	7-3
5/17/19	College Station, Texas	L	6-2
5/18/19	College Station, Texas	L	6-1

TEXAS-ARLINGTON

Overall Series Record: 7-1 Record in Arlington, Texas: 4-1 Record at Neutral Sites: 3-0

DATE	SITE	W/L	SCORE
2/16/97	Arlington, Texas	W	11-1
2/19/00	Arlington, Texas	L	8-5
2/17/02	Arlington, Texas	W	7-1
2/13/05	Arlington, Texas	W	2-1
2/13/05	Arlington, Texas	W	4-1 (12)
3/1/06	Honolulu, Hawaii	W	12-4
3/3/06	Honolulu, Hawaii	W	5-3
3/4/06	Honolulu, Hawaii	W	7-1

TEXAS LUTHERAN

Overall Series Record: 1-2 Record in Seguin, Texas: 1-1 Record at Neutral Sites: 0-1

DATE	SITE	W/L	SCORE
3/27/67	San Antonio, Texas	L	2-1
3/25/70	Seguin, Texas	L	11-5
3/31/71	Seguin, Texas	W	6-1

TEXAS-PAN AMERICAN

Overall Series Record: 5-15 Record in Fayetteville, Ark.: 1-0 Record in Edinburg, Texas: 4-11 Record at Neutral Sites: 0-4

DATE	SITE	W/L	SCORE	
3/28/67	San Antonio, Texas	L	4-0	
3/29/67	San Antonio, Texas	L	10-4	
3/29/67	San Antonio, Texas	L	2-1	
3/28/68	Edinburg, Texas	L	7-2	
3/29/68	Edinburg, Texas	L	10-5	
3/23/70	Edinburg, Texas	L	8-6	
3/28/70	Edinburg, Texas	W	4-3	
4/1/71	Edinburg, Texas	L	10-0	
4/1/71	Edinburg, Texas	L	5-0	
5/28/73	Arlington, Texas+	L	4-2	
2/15/80	Edinburg, Texas	W	9-3	
2/15/80	Edinburg, Texas	L	2-0	
2/16/80	Edinburg, Texas	L	3-1	
2/16/80	Edinburg, Texas	L	5-0	
2/17/80	Edinburg, Texas	W	4-2	
2/17/80	Edinburg, Texas	L	3-2	
3/6/04	Edinburg, Texas	L	4-1	
3/7/04	Edinburg, Texas	L	11-4	
5/11/04	Fayetteville, Ark.	W	13-2	
2/19/06	Edinburg, Texas	W	13-2	
TFXAS-SAN ANTONIO				

TEXAS-SAN ANTONIO

Overall Series Record: 10-3 Record in Fayetteville, Ark.: 4-1



TEXAS N	/ESLEYAN		
Overall Se	ries Record: 6-1		
Record in	Fayetteville, Ark.: 6-1		
DATE	SITE	W/L	SCORE
2/18/83	Fayetteville, Ark.	W	8-7
2/19/83	Fayetteville, Ark.	L	2-0
2/19/83	Fayetteville, Ark.	W	11-5
2/17/84	Fayetteville, Ark.	W	6-2
2/18/84	Fayetteville, Ark.	W	9-8
2/18/84	Fayetteville, Ark.	W	13-5
3/23/88	Fayetteville, Ark.	W	13-5
TRINITY			
	ries Record: 2-2		
	San Antonio, Texas: 2-1 Neutral Sites: 0-1		
DATE	SITE	W/L	SCORE

DATE	SITE	W/L	SCORE
4/1/67	San Antonio, Texas	W	11-9
3/30/68	San Antonio, Texas	L	19-7
3/29/71	San Antonio, Texas	W	3-2
5/27/73	Arlington, Texas+	Ĺ	6-0

1101		
Overall Se	ries Record: 5-1	
Record in	Fayetteville, Ark.: 3	3-0
Record in	Troy, Ala.: 2-1	
DATE	SITE	W/L
	4112	
2/9/07	Troy, Ala.	W
040107		

TROY

DAIL	SIIE	W/L	SCORE
2/9/07	Troy, Ala.	W	13-1
2/10/07	Troy, Ala.	L	13-8
2/11/07	Troy, Ala.	W	16-2
2/26/10	Fayetteville, Ark.	W	10-1
2/27/10	Fayetteville, Ark.	W	10-8
2/28/10	Fayetteville, Ark.	W	7-6

TRUMA	N STATE		
Overall S	eries Record: 2-0		
Record in	Fayetteville, Ark.: 1-0		
Record a	t Neutral Sites: 1-0		
DATE	SITE	W/L	SCORE
1070	Can Antonia Tayaa	1A/	10.1

DATE	SITE	W/L	SCORE
1970	San Antonio, Texas	W	10-5
3/4/85	Fayetteville, Ark.	W	18-8
TIII AME			

Overall Se	ries Record: 2-1		
Record in	New Orleans, La.: 1-1		
Record at	Neutral Sites: 1-0		
DATE	SITE	W/L	SCORE
2/24/86	New Orleans, La.	Ĺ	3-0
2/27/98	New Orleans, La.	W	9-0

DAIL	3115	W/L	SCURE
2/24/86	New Orleans, La.	L	3-0
2/27/98	New Orleans, La.	W	9-0
3/8/14	Berkeley, Calif.	W	4-0
TIII SA			

IULUA
Overall Series Record: 20-21
Record in Fayetteville, Ark.: 13-7
Record in Tulsa, Okla.: 7-14

DATE	SITE	W/L	SCORE
3/28/61	Tulsa, Okla.	W	9-6
3/28/61	Tulsa, Okla.	L	8-2
4/25/61	Fayetteville, Ark.	W	12-2
4/25/61	Fayetteville, Ark.	W	12-3
4/23/63	Fayetteville, Ark.	W	3-1
4/23/63	Fayetteville, Ark.	W	9-4
4/10/64	Fayetteville, Ark.	W	9-4
4/10/64	Fayetteville, Ark.	L	6-4
4/24/64	Tulsa, Okla.	W	18-9
4/24/64	Tulsa, Okla.	W	16-5
4/27/65	Tulsa, Okla.	L	5-4
4/27/65	Tulsa, Okla.	W	7-1
4/19/66	Tulsa, Okla.	L	12-6
4/19/66	Tulsa, Okla.	L	14-4
4/11/70	Tulsa, Okla.	L	8-7
3/3/71	Tulsa, Okla.	L	4-3
3/3/71	Tulsa, Okla.	L	18-2
1972	Fayetteville, Ark.	L	15-3
1972	Fayetteville, Ark.	L	4-3
3/30/72	Tulsa, Okla.	L	3-2
4/1/72	Tulsa, Okla.	L	3-0
4/2/72	Tulsa, Okla.	L	5-3
3/18/73	Tulsa, Okla.	L	10-0
4/24/73	Fayetteville, Ark.	W	2-0
4/24/73	Fayetteville, Ark.	L	7-2
3/15/76	Fayetteville, Ark.	W	1-0
3/15/76	Fayetteville, Ark.	W	1-0
3/15/77	Tulsa, Okla.	L	2-1
3/15/77	Tulsa, Okla.	L	6-4

4/19/77	
2/25/78 Fayetteville, Ark. W	6-3
, ,, , , , , , , , , , , , , , , , , , ,	6-1
2/25/78 Favetteville, Ark. L	9-4
	10-0
4/25/78 Tulsa, Okla. W	8-6
5/3/78 Tulsa, Okla. L	3-2
3/6/79 Fayetteville, Ark. W	4-1
3/6/79 Fayetteville, Ark. W	8-1
2/23/80 Fayetteville, Ark. W	10-0
2/23/80 Fayetteville, Ark. W	12-0
4/15/80 Tulsa, Okla. W	8-3
4/15/80 Tulsa, Okla. W	17-6
UCF	

Overall Series Record: 0-1	
Record at Neutral Sites.: 0-1	

DATE	SITE	W/L	SCORE
2/20/15	Mobile, Ala.	L	9-5

U	C	LA
_		

Overall Series Record: 0-2 Record in Fayetteville, Ark.: 0-2

DATE	SITE	W/L	SCORE
4/6/99	Fayetteville, Ark.	L	6-3
4/7/99	Fayetteville, Ark.	L	5-4

Overall Series Record: 12-7 Record in Fayetteville, Ark.: 6-1 Record in North Little Rock, Ark.: 1-0 Record in Monroe, La.: 5-5 Record at Neutral Sites: 0-1

DATE	SITE	W/L	SCORE
1960	Monroe, La.	W	11-8
4/20/62	Monroe, La.	L	3-2
4/21/62	Monroe, La.	W	5-4
4/23/62	Monroe, La.	W	10-7
4/23/62	Monroe, La.	W	6-1
4/1/64	Monroe, La.	L	1-0
4/2/64	Monroe, La.	L	7-5
4/20/65	Monroe, La.	L	11-10
4/20/65	Monroe, La.	L	2-1
2/9/97	Fayetteville, Ark.	W	10-6
2/13/99	Lafayette, La.	L	8-6
3/17/99	Monroe, La.	W	10-8
4/14/09	Fayetteville, Ark.	L	3-2
4/15/09	Fayetteville, Ark.	W	10-9 (10)
4/12/16	North Little Rock, Ark.	W	3-1
3/7/17	Fayetteville, Ark.	W	12-3
3/8/17	Fayetteville, Ark.	W	11-2
4/3/18	Fayetteville, Ark.	W	10-9 (10)
4/4/18	Fayetteville, Ark.	W	4-0

UNION

Overall Series Record: 1-3 Record in Fayetteville, Ark.: 1-1 Record in Jackson, Tenn.: 0-2

DATE	SITE	W/L	SCORE
5/15/71	Fayetteville, Ark.	W	5-2
5/15/71	Fayetteville, Ark.	L	6-2
4/22/72	Jackson, Tenn.	L	4-2
4/22/72	Jackson, Tenn.	L	6-2

Overall Series Record: 1-4 Record in Fayetteville, Ark.: 1-1 Record in Las Vegas, Nev.: 0-3

DATE	SITE	W/L	SCORE
3/19/94	Las Vegas, Nev.	L	9-3
3/20/94	Las Vegas, Nev.	L	7-4 (11)
3/21/94	Las Vegas, Nev.	L	8-7
4/8/14	Fayetteville, Ark.	L	10-7
4/9/14	Fayetteville, Ark.	W	9-2

UPPER IOWA

Overall Series Record: 2-1 Record in Fayetteville, Ark.: 2-1

DATE	SITE	W/L	SCORE
4/5/69	Fayetteville, Ark.	L	12-5
4/5/69	Fayetteville, Ark.	W	7-4
4/5/69	Fayetteville, Ark.	W	4-1

UTAH

Overall Series Record: 3-0 Record in Fayetteville, Ark.: 3-0

DATE	SITE	W/L	SCORE
2/25/11	Fayetteville, Ark.	W	3-2
2/26/11	Fayetteville, Ark.	W	5-4
2/27/11	Fayetteville, Ark.	W	10-1

UT MARTIN

Overall Series Record: 1-0 Record in Fayetteville, Ark.: 1-0

DATE	SITE	W/L	SCOR
5/17/11	Fayetteville, Ark.	W	6-

VALPARAISO

Overall Series Record: 3-1 Record in Fayetteville, Ark.: 3-1

DATE	SITE	W/L	SCORE
	3115	W/L	SCURE
3/3/09	Fayetteville, Ark.	W	7-3
2/24/12	Fayetteville, Ark.	W	7-3
2/25/12	Fayetteville, Ark.	W	4-3
2/26/12	Favetteville, Ark.	L	9-10 (10)

VANDERBILT

4/14/19

Nashville, Tenn.

14-12

Overall Series Record: 32-29 Record in Fayetteville, Ark.: 18-11 Record in Nashville, Tenn.: 14-13 Record at Neutral Sites: 0-5

DATE	SITE	W/L	SCORE
5/8/70	Covington, Tenn.	L	9-6
4/1/94	Nashville, Tenn.	W	6-0
4/2/94	Nashville, Tenn.	W	12-7
4/3/94	Nashville, Tenn.	W	7-5
3/31/95	Fayetteville, Ark.	W	10-7
4/1/95	Fayetteville, Ark.	W	15-5
4/2/95	Fayetteville, Ark.	L	7-6 (10)
3/15/96	Fayetteville, Ark.	L	5-2
3/16/96	Fayetteville, Ark.	W	6-3
3/17/96	Fayetteville, Ark.	W	16-11
3/14/97	Nashville, Tenn.	W	13-4
3/15/97	Nashville, Tenn.	L	13-10 (12)
3/16/97	Nashville, Tenn.	W	18-5
3/13/98	Fayetteville, Ark.	W	5-3
3/14/98	Fayetteville, Ark.	W	10-4
3/15/98	Fayetteville, Ark.	L	9-4
4/16/99	Nashville, Tenn.	L	6-5
4/17/99	Nashville, Tenn.	W	5-2
4/18/99	Nashville, Tenn.	W	10-7
3/30/02	Nashville, Tenn.	L	4-3
4/11/03	Fayetteville, Ark.	L	6-4
4/12/03	Fayetteville, Ark.	W	17-7
4/13/03	Fayetteville, Ark.	W	8-5
4/16/04	Nashville, Tenn.	W	6-3
4/17/04	Nashville, Tenn.	W	9-4
4/18/04	Nashville, Tenn.	L	14-8
4/8/05	Fayetteville, Ark.	W	6-5
4/9/05	Fayetteville, Ark.	W	5-4 (10)
4/10/05	Fayetteville, Ark.	W	3-0
4/7/06	Nashville, Tenn.	L	7-1
4/8/06	Nashville, Tenn.	W	5-3
4/9/06	Nashville, Tenn.	W	4-3
3/23/07	Fayetteville, Ark.	W	8-7 (10)
3/24/07	Fayetteville, Ark.	L	6-3
3/25/07	Fayetteville, Ark.	W	8-3
5/27/07	Hoover, Ala.!	L	7-4
3/29/08	Nashville, Tenn.	L	6-5 (12)
3/30/08	Nashville, Tenn.	L	6-2
4/10/09	Fayetteville, Ark.	L	9-0
4/11/09	Fayetteville, Ark.	L	13-6
5/23/09	Hoover, Ala.!	L	11-1 (7)
5/20/10	Nashville, Tenn.	L	4-3
5/21/10	Nashville, Tenn.	W	4-3
5/22/10	Nashville, Tenn.	W	7-5
5/26/10	Hoover, Ala.!	L	2-0
3/25/11	Fayetteville, Ark.	W	2-1
3/26/11	Fayetteville, Ark.	L	4-1
3/27/11	Fayetteville, Ark.	L	2-1
5/28/11	Hoover, Ala.!	L	3-2
4/18/14	Fayetteville, Ark.	W	6-2
4/19/14	Fayetteville, Ark.	L	2-1
4/20/14	Fayetteville, Ark.	W	3-1
3/14/15	Nashville, Tenn.	L	8-7 (12)
3/14/15	Nashville, Tenn.	L	9-1
3/15/15	Nashville, Tenn.	L	1-0
5/12/17	Fayetteville, Ark.	W	4-3
5/13/17	Fayetteville, Ark.	L	6-2
5/14/17	Fayetteville, Ark.	W	7-1
4/12/19	Nashville, Tenn.	L	3-2
4/13/19	Nashville, Tenn.	L	12-2



7	
1	ł

VILLANOVA
Overall Series Record: 3-0
Record in Fayetteville, Ark.: 3-0

DATE	SITE	W/L	SCORE
2/17/12	Fayetteville, Ark.	W	11-5
2/18/12	Fayetteville, Ark.	W	13-1
2/19/12	Fayetteville, Ark.	W	17-1

VIRGINIA

Overall Series Record: 1-3 Record in Charlottesville, Va.: 0-2 Record at Neutral Sites: 1-1

DATE	SITE	W/L	SCORE
6/17/09	Omaha, Neb.+	W	4-3 (12)
5/31/14	Charlottesville, Va.+	L	3-0
6/1/14	Charlottesville, Va.+	L	9-2
6/13/15	Omaha, Neb.+	L	5-3

WASHINGTON

Overall Series Record: 0-1
Record at Neutral Sites: 0-1

DATE	SITE	W/L	SCORE
2/28/06	Honolulu, Hawaii	L	5-2

WASHINGTON STATE

Overall Series Record: 7-3 Record in Fayetteville, Ark.: 5-2 Record at Neutral Sites: 2-1

DATE	SITE	W/L	SCORE
3/15/87	Fayetteville, Ark.	L	11-5
3/13/92	Seattle, Wash.	L	8-4
2/18/00	Arlington, Texas	W	1-0
2/20/09	Fayetteville, Ark.	W	4-2
2/20/09	Fayetteville, Ark.	W	7-5 (10)
2/22/09	Fayetteville, Ark.	W	4-3
5/29/09	Norman, Okla.+	W	10-3
6/5/10	Fayetteville, Ark.+	W	6-4
6/6/10	Fayetteville, Ark.+	L	10-7
6/7/10	Fayetteville, Ark.+	W	7-2

WESTERN ILLINOIS

Overall Series Record: 11-1 Record in Fayetteville, Ark.: 11-1

DATE	SITE	W/L	SCORE
3/17/86	Fayetteville, Ark.	W	12-5
3/18/86	Fayetteville, Ark.	W	7-2
5/19/08	Fayetteville, Ark.	W	12-6
2/27/09	Fayetteville, Ark.	W	8-7 (10)
2/15/13	Fayetteville, Ark.	W	9-1
2/16/13	Fayetteville, Ark.	W	7-2
2/17/13	Fayetteville, Ark.	L	7-5
3/11/16	Fayetteville, Ark.	W	3-2
3/12/16	Fayetteville, Ark.	W	9-3
3/13/16	Fayetteville, Ark.	W	3-0
3/12/19	Fayetteville, Ark.	W	8-0
3/13/19	Fayetteville, Ark.	W	11-1 (8)

WESTERN KENTUCKY

Overall Series Record: 2-0 Record in Fayetteville, Ark.: 2-0

DATE	SITE	W/L	SCORE
3/14/87	Fayetteville, Ark.	W	8-3
3/15/87	Favetteville Ark	W	5-2

WESTERN MICHIGAN

Overall Series Record: 7-2 Record in Fayetteville, Ark.: 2-0 Record at Neutral Sites: 5-2

DATE	SITE	W/L	SCORE
2/28/81	Lakeland, Fla.	W	25-5
3/7/81	Lakeland, Fla.	W	15-11
2/26/84	Lakeland, Fla.	L	15-10
3/1/84	Lakeland, Fla.	W	13-8
3/2/84	Lakeland, Fla.	W	9-4
3/2/89	Lakeland, Fla.	L	6-2
3/4/89	Lakeland, Fla.	W	15-0
3/4/03	Fayetteville, Ark.	W	6-2
3/5/03	Fayetteville, Ark.	W	4-3

WEST TEXAS STATE

Overall Series Record: 0-2 Record at Neutral Sites: 0-2

DATE	SITE	W/L	SCORE
3/28/72	Tulsa, Okla.	L	5-4
4/1/72	Tulsa, Okla.	L	4-3

WEST VIRGINIA

Overall Series Record: 1-0 Record at Neutral Sites: 1-0

DATE	SITE	W/L	SCORE
5/22/87	Huntsville, Ala.+	W	7-2

WICHITA STATE

Overall Series Record: 21-22 Record in Fayetteville, Ark.: 13-2 Record in Wichita, Kan.: 7-17 Record at Neutral Sites: 1-3

DATE	SITE	W/L	SCORE
1960	Fayetteville, Ark.	W	7-6
1960	Fayetteville, Ark.	W	9-5
4/17/61	Wichita, Kan.	L	7-2
4/18/61	Wichita, Kan.	L	5-4
4/7/65	Wichita, Kan.	W	3-0
4/7/65	Wichita, Kan.	L	2-0
5/9/67	Wichita, Kan.	L	6-3
1979	Wichita, Kan.	L	7-6
1979	Wichita, Kan.	L	5-4
5/4/80	Wichita, Kan.	L	6-2
5/4/80	Wichita, Kan.	L	14-0
5/27/83	Stillwater, Okla.+	L	6-3
3/8/86	Fayetteville, Ark.	W	6-5 (10)
5/11/86	Wichita, Kan.	W	12-3
2/19/89	Fayetteville, Ark.	W	5-1
6/2/89	Omaha, Neb.+	L	3-1
6/6/89	Omaha, Neb.+	L	8-4
5/12/90	Wichita, Kan.	W	6-4
5/13/90	Wichita, Kan.	L	3-0
5/26/90	Wichita, Kan.+	L	7-6
5/11/91	Fayetteville, Ark.	W	10-1
5/12/91	Fayetteville, Ark.	W	6-5
4/7/92	Wichita, Kan.	W	5-4
4/8/92	Wichita, Kan.	L	22-4
3/30/93	Fayetteville, Ark.	W	4-3
4/5/93	Wichita, Kan.	L	9-1
4/5/95	Wichita, Kan.	L	5-1
3/13/96	Fayetteville, Ark.	W	5-0
4/29/97	Wichita, Kan.	L	9-7 (10)
4/28/98	Fayetteville, Ark.	W	16-5
5/22/98	Wichita, Kan.+	W	3-2 (11)
4/27/99	Wichita, Kan.	L	5-4 (14)
4/25/00	Wichita, Kan.	W	15-14
3/13/01	Wichita, Kan.	L	5-0
4/23/02	Fayetteville, Ark.	L	3-2
4/22/03	Wichita, Kan.	L	6-5 (10)
3/30/04	Fayetteville, Ark.	W	10-4
6/5/04	Fayetteville, Ark.+	L	4-1
6/6/04	Fayetteville, Ark.+	W	11-9
6/6/04	Fayetteville, Ark.+	W	4-3
3/28/06	Wichita, Kan.	W	4-3 (11)
4/25/07	Fayetteville, Ark.	W	10-2
6/1/13	Manhattan, Kan.+	W	3-1

WILLIAM CAREY

Overall Series Record: 0-1 Record in Hattiesburg, Miss.: 0-1

DATE	SITE	W/L	SCORE
1969	Hattiesburg, Miss.	L	1-0

WILLIAM JEWELL

Overall Series Record: 10-3 Record in Fayetteville, Ark.: 10-3

DATE	SITE	W/L	SCORE
4/8/67	Fayetteville, Ark.	W	8-5
4/8/67	Fayetteville, Ark.	L	8-2
4/30/69	Fayetteville, Ark.	W	12-1
4/30/69	Fayetteville, Ark.	L	4-0
4/8/70	Fayetteville, Ark.	W	7-2
4/8/70	Fayetteville, Ark.	L	3-2
3/10/72	Fayetteville, Ark.	W	12-4
3/11/72	Fayetteville, Ark.	W	3-2
3/14/76	Fayetteville, Ark.	W	6-4
3/10/77	Fayetteville, Ark.	W	5-1
3/10/77	Fayetteville, Ark.	W	2-0
2/23/79	Fayetteville, Ark.	W	7-1
2/23/79	Fayetteville, Ark.	W	13-2

WISCONSIN

Overall Series Record: 8-1 Record in Fayetteville, Ark.: 7-1 Record at Neutral Sites: 1-0

DATE	SITE	W/L	SCORE
3/25/67	San Antonio, Texas	W	5-3
3/15/80	Fayetteville, Ark.	W	9-0
3/15/80	Fayetteville, Ark.	W	3-0
3/16/80	Fayetteville, Ark.	W	9-0
3/16/80	Fayetteville, Ark.	W	9-0
3/9/90	Fayetteville, Ark.	W	8-1
3/9/90	Fayetteville, Ark.	L	6-4
3/10/90	Fayetteville, Ark.	W	9-0
3/10/90	Fayetteville, Ark.	W	16-2

WISCONSIN-MILWAUKEE

Overall Series Record: 9-0 Record in Fayetteville, Ark.: 9-0

DATE	SITE	W/L	SCORE
2/18/07	Fayetteville, Ark.	W	8-3
2/18/07	Fayetteville, Ark.	W	28-2
2/19/07	Fayetteville, Ark.	W	8-1
3/12/10	Fayetteville, Ark.	W	14-6
3/13/10	Fayetteville, Ark.	W	7-0
3/14/10	Fayetteville, Ark.	W	3-2 (10)
3/4/11	Fayetteville, Ark.	W	15-6
3/5/11	Fayetteville, Ark.	W	13-9
3/6/11	Fayetteville, Ark.	W	7-3

WISCONSIN-OSH KOSH

Overall Series Record: 9-1 Record in Fayetteville, Ark.: 9-1

DATE	SITE	W/L	SCORE
3/19/86	Fayetteville, Ark.	W	14-3
3/19/86	Fayetteville, Ark.	W	4-3
3/16/88	Fayetteville, Ark.	W	16-3
3/14/89	Fayetteville, Ark.	W	13-4
3/15/89	Fayetteville, Ark.	W	9-4
3/19/90	Fayetteville, Ark.	W	7-5
3/20/90	Fayetteville, Ark.	W	13-2
3/18/91	Fayetteville, Ark.	W	3-0
3/18/92	Fayetteville, Ark.	L	3-2
3/15/95	Fayetteville, Ark.	W	7-4

WRIGHT STATE

Overall Series Record: 3-0 Record in Fayetteville, Ark.: 3-0

DATE	SITE	W/L	SCORI
2/22/08	Fayetteville, Ark.	W	9-,
2/23/08	Fayetteville, Ark.	W	5-4
2/24/08	Fayetteville, Ark.	W	7-:

YANKTON

Overall Series Record: 5-0 Record in Fayetteville, Ark.: 5-0

DATE	SITE	W/L	SCORE
1968	Fayetteville, Ark.	W	4-3
1968	Fayetteville, Ark.	W	7-2
1968	Fayetteville, Ark.	W	4-3
4/8/69	Fayetteville, Ark.	W	5-2
4/8/69	Favetteville Ark	W	6-1

! - Conference Tournament Game + - NCAA Tournament Game Records since the 1960 season



A || ALL-TIME RESULTS

1960 (14-9) Bill Ferrell

Date	Result	Opponent	Location
	W, 7-6	Wichita State	Fayetteville
	W, 9-5	Wichita State	Fayetteville
3/28	W, 11-6	Kansas	Fayetteville
3/29	W, 18-0	Kansas	Fayetteville
	W, 19-11	Emporia State	Fayetteville
	W, 11-4	Emporia State	Fayetteville
	L, 8-21	Missouri	Fayetteville
	W, 9-8	Missouri	Fayetteville
	W, 10-4	Buena Vista	Fayetteville
	L, 1-3	Buena Vista	Fayetteville
	W, 17-2	Colorado	Fayetteville
	W, 8-2	Colorado	Fayetteville
4/14	W, 8-0	Baylor	Monroe, La.
	L, 1-5	LSÜ	Fayetteville
	W, 4-3	Northwestern St.	Natchitoches, La.
	L, 2-3	Mississippi State	Fayetteville
	W, 11-8	Louisiana-Monroe	Monroe, La.
	L, 6-11	Loyola (La.)	New Orleans, La.
	L, 5-9	Loyola (La.)	New Orleans, La.
	W, 11-5	LSU	Baton Rouge, La.
	L, 5-12	Louisiana College	Pineville, La.
	L, 12-13	Centenary	Shreveport, La.
	L, 2-3	Centenary	Shreveport, La.

1961 (9-8) Bill Ferrell

Date	Result	Opponent	Location
3/27	L, 6-10	Buena Vista	Fayetteville
3/28	W, 9-6	Tulsa	Tulsa, Okla.
3/28	L, 2-8	Tulsa	Tulsa, Okla.
3/29	W, 2-0	Buena Vista	Fayetteville
4/3	W, 7-4	TCU	Fort Worth, Texas
4/4	L, 1-7	SMU	Dallas, Texas
4/5	W, 11-7	SMU	Dallas, Texas
4/6	L, 2-16	Baylor	Waco, Texas
4/6	L, 1-5	Baylor	Waco, Texas
4/7	W, 9-2	Oklahoma City	Oklahoma City, Okla.
4/14	W, 10-2	Centenary	Fayetteville
4/17	L, 2-7	Wichita State	Wichita, Kan.
4/18	L, 4-5	Wichita State	Wichita, Kan.
4/19	L, 2-4	Emporia State	Emporia, Kan.
4/20	W, 15-10	Emporia State	Chanute, Kan.
4/25	W, 12-2	Tulsa	Fayetteville
4/25	W, 12-3	Tulsa	Fayetteville

1962 (13-7) Bill Ferrell

Date	Result	Opponent	Location
3/26	L, 4-8	Buena Vista	Fayetteville
3/27	L, 7-8	Buena Vista	Fayetteville
3/28	W, 5-4	Buena Vista	Fayetteville
4/3	L, 7-15	Missouri	Columbia, Mo.
4/4	L, 4-10	Missouri	Columbia, Mo.
4/7	W, 5-1	Pittsburg State	Fayetteville
4/7	W, 11-3	Pittsburg State	Fayetteville
4/13	W, 6-2	Emporia State	Fayetteville
4/14	W, 12-3	Emporia State	Fayetteville
4/19	L, 0-5	Baylor	Monroe, La.
4/20	L, 2-3	Louisiana-Monroe	Monroe, La.
4/20	W, 13-8	Northwestern State	Monroe, La.
4/21	W, 5-4	Louisiana-Monroe	Monroe, La.
4/21	W, 8-4	Northwestern State	Monroe, La.
4/23	W, 10-7	Louisiana-Monroe	Monroe, La.
4/23	W, 6-1	Louisiana-Monroe	Monroe, La.
4/25	L, 2-4	Northwestern St.	Natchitoches, La.
4/26	W, 2-1	Northwestern St.	Natchitoches, La.
4/27	W, 6-2	Centenary	Shreveport, La.
4/28	W, 7-2	Centenary	Shreveport, La.

1963 (13-10) Bill Ferrell

Date	Result	Opponent	Location
3/25	W, 9-1	Buena Vista	Fayetteville
3/25	W, 8-7	Buena Vista	Fayetteville
3/26	W, 11-10	Buena Vista	Fayetteville
3/30	L, 6-10	Missouri	Fayetteville
3/30	W, 6-5	Missouri	Fayetteville
4/1	W, 15-7	Kansas	Lawrence, Kan.
4/2	L, 1-9	Kansas	Lawrence, Kan.
4/3	W, 12-8	Emporia State	Emporia, Kan.
4/3	L, 2-18	Emporia State	Emporia, Kan.
4/8	L, 6-7	Centenary	Fayetteville
4/9	W, 3-2	Centenary	Fayetteville
4/12	L, 4-5	Southern Miss.	Hattiesburg, Miss.
4/13	L, 0-4	Southern Miss.	Hattiesburg, Miss.
4/15	L, 5-10	LSU	Baton Rouge, La.
4/16	L, 2-10	LSU	Baton Rouge, La.
4/17	W, 7-3	Miss. College	Clinton, Miss.
4/18	L, 0-3	Miss. College	Clinton, Miss.
4/19	W, 5-2	Delta State	Cleveland, Miss.
4/20	L, 2-10	Delta State	Cleveland, Miss.
4/23	W, 3-1	Tulsa	Fayetteville
4/23	W, 9-4	Tulsa	Fayetteville
4/30	W, 9-4	Pittsburg State	Pittsburg, Kan.
4/30	W, 2-1	Pittsburg State	Pittsburg, Kan.

1964 (8-10) Bill Ferrell

Date	Result	Opponent	Location
3/23	L, 5-6	Buena Vista	Fayetteville
3/24	L, 13-16	Buena Vista	Fayetteville
3/27	L, 3-5	Memphis	Little Rock, Ark.
3/28	L, 6-13	Memphis	Little Rock, Ark.
3/30	L, 0-6	Memphis	Memphis, Tenn.
3/31	W, 4-0	Memphis	Memphis, Tenn.
4/1	L, 0-1	Louisiana-Monroe	Monroe, La.
4/2	L, 5-7	Louisiana-Monroe	Monroe, La.
4/3	W, 8-4	Centenary	Shreveport, La.
4/4	L, 7-8	Centenary	Shreveport, La.
4/10	W, 9-4	Tulsa	Fayetteville
4/10	L, 4-6	Tulsa	Fayetteville
4/13	W, 8-3	Emporia State	Fayetteville
4/13	L, 6-10	Emporia State	Fayetteville
4/24	W, 18-9	Tulsa	Tulsa, Okla.
4/24	W, 16-5	Tulsa	Tulsa, Okla.
4/29	W, 7-5	Central Missouri St.	Fayetteville
4/29	W, 10-9	Central Missouri St.	Fayetteville

1965 (3-14) Bill Ferrell

Date	Result	Opponent	Location
4/6	L, 4-8	Emporia State	Emporia, Kan.
4/7	W, 3-0	Wichita State	Wichita, Kan.
4/7	L, 0-2	Wichita State	Wichita, Kan.
4/10	L, 7-10	Centenary	Fayetteville
4/10	L, 4-8	Centenary	Fayetteville
4/13	L, 7-9	Omaha	Fayetteville
4/13	L, 3-6	Omaha	Fayetteville
4/16	L, 1-4	Southern Miss	Hattiesburg, Miss.
4/17	L, 9-15	Southern Miss	Hattiesburg, Miss.
4/20	L, 10-11	Louisiana-Monroe	Monroe, La.
4/20	L, 1-2	Louisiana-Monroe	Monroe, La.
4/21	L, 1-5	Delta State	Cleveland, Miss.
4/22	L, 7-12	Delta State	Cleveland, Miss.
4/23	L, 4-6	Memphis	Fayetteville
4/23	W, 4-2	Memphis	Fayetteville
4/27	L, 4-5	Tulsa	Tulsa, Okla.
4/27	W, 7-1	Tulsa	Tulsa, Okla.

1966 (4-16) Wayne Robbins

Date	Result	Opponent	Location
3/21	L, 7-13	Baylor	Waco, Texas
3/22	L, 3-9	TCÚ	Fort Worth, Texas
3/26	W, 7-5	SMS	Fayetteville
3/31	L, 0-3	Buena Vista	Fayetteville
4/1	W, 16-13	Buena Vista	Fayetteville
4/4	L, 3-12	Kansas State	Fayetteville
4/4	L, 2-6	Kansas State	Fayetteville
4/9	L, 8-9	Memphis	Memphis, Tenn.
4/9	L, 1-6	Memphis	Memphis, Tenn.
4/11	L, 3-9	Mississippi State	Starkville, Miss.
4/12	L, 0-18	Mississippi State	Starkville, Miss.
4/13	L, 0-13	Southern Miss	Hattiesburg, Miss.
4/14	L, 0-19	Southern Miss	Hattiesburg, Miss.
4/16	W, 4-2	Centenary	Shreveport, La.
4/16	W, 3-2	Centenary	Shreveport, La.
4/19	L, 6-12	Tulsa	Tulsa, Okla.
4/19	L, 4-14	Tulsa	Tulsa, Okla.
5/5	L, 0-7	Southern Illinois	Fayetteville

1967 (15-14) Wayne Robbins

Date	Result	Opponent	Location
3/21	W, 6-1	Buena Vista	Fayetteville
3/21	W, 4-3	Buena Vista	Fayetteville
3/22	L, 3-6	Buena Vista	Fayetteville
3/25	W, 5-3	Wisconsin	San Antonio, Texas
3/27	L, 1-2	Texas Lutheran	San Antonio, Texas
3/28	L, 3-13	Indiana	San Antonio, Texas
3/28	L, 0-4	Texas-Pan American	San Antonio, Texas
3/29	L, 4-10	Texas-Pan American	San Antonio, Texas
3/29	L, 1-2	Texas-Pan American	San Antonio, Texas
3/31	W, 8-6	St. Edwards	San Antonio, Texas
4/1	W, 11-9	Trinity	San Antonio, Texas
4/4	W, 4-1	SMU	Fayetteville


4/4	W, 8-7	SMU	Fayetteville
4/8	W, 8-5	William Jewell	Fayetteville
4/8	L, 2-8	William Jewell	Fayetteville
4/15	L, 1-8	Memphis	Memphis, Tenn.
4/15	W, 4-0	Memphis	Memphis, Tenn.
4/17	W, 12-9	Delta State	Cleveland, Miss.
	W, 8-1	Pittsburg State	Fayetteville
	W, 6-2	Pittsburg State	Fayetteville
4/22	L, 5-6	SMS	Springfield, Mo.
4/22	L, 3-4	SMS	Springfield, Mo.
4/29	W, 2-1	Oklahoma Baptist	Fayetteville
4/29	W, 6-0	Oklahoma Baptist	Fayetteville
5/8	L, 2-13	Kansas State	Manhattan, Kan.
5/8	L, 2-3	Kansas State	Manhattan, Kan.
5/9	L, 3-6	Wichita State	Wichita, Kan.
	W, 8-5	Emporia State	Emporia, Kan.
	L, 4-5	Emporia State	Emporia, Kan.

1968 (13-11) Wayne Robbins

Date	Result	Opponent	Location
3/23	L, 0-4	East Texas Baptist	Marshall, Texas
3/23	L, 1-2	East Texas Baptist	Marshall, Texas
3/25	W, 3-2	St. Mary's (Texas)	San Antonio
3/26	L, 0-1	Air Force	San Antonio
3/27	L, 4-8	Missouri	San Antonio
3/28	L, 2-7	Texas-Pan Am.	Edinburg, Texas
3/29	L, 5-10	Texas-Pan Am.	Edinburg, Texas
3/30	L, 7-19	Trinity	San Antonio, Texas
4/5	L, 12-13	Morningside	Fayetteville
4/6	W, 29-4	Morningside	Fayetteville
	W, 4-3	Yankton	Fayetteville
	W, 7-2	Yankton	Fayetteville
4/9	W, 12-3	Oklahoma City	Fayetteville
	W, 4-3	Yankton	Fayetteville
4/12	L, 11-19	Mississippi State	Starkville, Miss.
4/15	L, 4-7	Memphis	Fayetteville
4/15	W, 13-7	Memphis	Fayetteville
4/22	L, 0-12	Oklahoma Baptist	Fayetteville
4/22	W, 4-3	Oklahoma Baptist	Fayetteville
4/27	W, 8-4	Pittsburg State	Pittsburg, Kan.
4/27	W, 3-0	Pittsburg State	Pittsburg, Kan.
	W, 12-9	SMS	Springfield, Mo.
	W, 3-1	Evangel	Fayetteville
	W, 2-1	Evangel	Fayetteville

1969 (18-10) Wayne Robbins

Date	Result	Opponent	Location
3/22	W, 13-3	Mississippi College	Clinton, Miss.
3/24	L, 0-1	Mississippi College	Clinton, Miss.
3/25	L, 2-7	Belhaven	Jackson, Miss.
3/26	W, 4-2	Belhaven	Jackson, Miss.
3/27	W, 4-2	Belhaven	Jackson, Miss.
	L, 0-1	William Carey	Hattiesburg, Miss.
4/1	W, 16-4	Buena Vista	Fayetteville
4/1	W, 14-1	Buena Vista	Fayetteville
4/5	L, 5-12	Upper Iowa	Fayetteville
4/5	W, 7-4	Upper Iowa	Fayetteville
4/5	W, 4-1	Upper Iowa	Fayetteville
4/8	W, 5-2	Yankton	Fayetteville
4/8	W, 6-1	Yankton	Fayetteville
4/12	L, 0-6	Memphis	Memphis, Tenn.
4/12	W, 10-3	Memphis	Memphis, Tenn.
4/18	W, 5-2	Okla. Baptist	Shawnee, Okla.
4/19	W, 2-0	Oklahoma City	Oklahoma City
4/21	L, 13-14	TCU	Fort Worth, Texas
4/22	L, 3-8	SMU	Dallas, Texas
4/26	W, 10-6	Kansas State	Fayetteville
4/26	L, 4-6	Kansas State	Fayetteville
4/30	W, 12-1	William Jewell	Fayetteville
4/30	L, 0-4	William Jewell	Fayetteville
5/3	W, 3-0	Evangel	Springfield, Mo.
5/3	W, 18-0	Evangel	Springfield, Mo.
5/6	W, 3-2	SMS	Fayetteville
5/6	L, 0-2	SMS	Fayetteville



Bill 'Groundhog' Ferrell coached Arkansas from 1950-65 and compiled a 139-149 record.

1970 (19-13) Norm DeBriyn

Date	Result	Opponent	Location
	W, 8-1	St. Mary's (Tx)	San Antonio
3/23	L, 6-8	Texas-Pan Am.	Edinburg, Texas
	L, 7-8	St. Edwards	Austin, Texas
	W, 10-5	NE Missouri St	San Antonio
3/25	L, 5-11	Texas Lutheran	Seguin, Texas
3/26	L, 0-1	St. Mary's (Texas)	San Antonio
3/28	L, 1-10	Minnesota	San Antonio, Texas
3/28	W, 8-7	Minnesota	San Antonio, Texas
3/28	W, 4-3	Texas-Pan Am.	Edinburg, Texas
4/4	W, 5-0	Nebraska-Kearney	Fayetteville
4/4	L, 0-4	Nebraska-Kearney	Fayetteville
4/8	W, 7-2	William Jewell	Fayetteville
4/8	L, 2-3	William Jewell	Fayetteville
4/11	L, 7-8	Tulsa	Tulsa, Okla.
4/13	W, 9-6	Oklahoma Baptist	Fayetteville
4/13	L, 4-9	Oklahoma Baptist	Fayetteville
4/15	W, 5-3	Oklahoma State	Fayetteville
4/15	W, 3-1	Oklahoma State	Fayetteville
4/18	W, 6-4	SMS	Springfield, Mo.
4/21	W, 9-4	Oklahoma City	Fayetteville
4/21	W, 9-3	Oklahoma City	Fayetteville
4/29	W, 7-0	Oral Roberts	Fayetteville
4/29	W, 8-0	Oral Roberts	Fayetteville
5/2	W, 7-6	Memphis	Memphis, Tenn.
5/2	W, 7-3	Memphis	Memphis, Tenn.
5/4	L, 0-6	Mississippi State	Starkville, Miss.
5/4	L, 0-1	Mississippi State	Starkville, Miss.
5/8	L, 6-9	Vanderbilt	Covington, Tenn.
5/11	L, 1-2	Oklahoma	Fayetteville
5/11	W, 5-2	Oklahoma	Fayetteville
5/12	W, 10-0	Evangel	Springfield, Mo.
5/12	W, 6-0	Evangel	Springfield, Mo.
		•	



The 1912 Razorback baseball team went 7-8 on the season under head coach Hugo Bezdek.

ALL-TIME RESULTS ||

1971 (23-18) Norm DeBriyn

Date	Result	Opponent	Location
3/3	L. 3-4	Tulsa	Tulsa, Okla,
3/3	L. 2-18	Tulsa	Tulsa, Okla.
3/17	W. 6-2	Drake	Favetteville
3/17	L. 6-7	Drake	Favetteville
3/20	W. 13-3	Okla. Baptist	Shawnee, Okla,
3/20	L. 2-4	Okla. Baptist	Shawnee, Okla.
JILU	W. 8-7	St. Cloud State	Favetteville
3/25	W, 5-1	Buena Vista	Fayetteville
3/25	W. 3-2	Buena Vista	Fayetteville
3/29	W. 3-2	Trinity	San Antonio, Texas
3/29	L, 2-4	St. Mary's (Texas)	San Antonio, Texas
3/31	W. 6-1	Texas Lutheran	Seguin, Texas
4/1	L, 0-10	Texas-Pan Am.	Edinburg, Texas
4/1	L, 0-5	Texas-Pan Am.	Edinburg, Texas
4/2	L, 2-5	Rice	Edinburg, Texas
4/3	L, 3-4	Rice	Edinburg, Texas
4/6	W, 4-3	Abeline Christian	Fayetteville
4/6	W. 11-1	Abeline Christian	Favetteville
1/0	W, 8-1	Carthage	Fayetteville
	T, 2-2	Carthage	Fayetteville
4/13	W. 6-2	SMS	Favetteville
4/13	L, 2-3	SMS	Fayetteville
4/17	W. 6-0	Pittsburg State	Fayetteville
4/17	W. 11-1	Pittsburg State	Fayetteville
4/19	W. 11-0	Oklahoma City	Oklahoma City
4/19	W. 13-1	Oklahoma City	Oklahoma City
4/21	L, 4-6	Oklahoma St.	Stillwater, Okla,
4/21	L. 4-7	Oklahoma St.	Stillwater, Okla.
4/24	W. 6-5	Memphis	Fayetteville
4/24	W. 4-3	Memphis	Favetteville
4/27	W. 6-1	Oral Roberts	Tulsa, Okla,
4/27	L. 4-6	Oral Roberts	Tulsa, Okla.
5/4	W, 12-11	Oral Roberts	Fayetteville
5/4	L, 2-5	Oral Roberts	Favetteville
5/5	W, 12-1	Evangel	Springfield, Mo.
5/5	W, 13-0	Evangel	Springfield, Mo.
5/7	L, 4-6	Creighton	Omaha, Neb.
5/7	W. 2-0	Creighton	Omaha, Neb.
5/8	L, 2-3	Creighton	Omaha, Neb.
5/8	L. 1-2	Creighton	Omaha, Neb.
5/15	W. 5-2	Union	Fayetteville
5/15	L, 2-6	Union	Fayetteville
.,			,

1972 (16-16) Norm DeBriyn

Date	Result	Opponent	Location
3/8	W, 8-2	Lincoln	Fayetteville
3/8	W, 10-0	Lincoln	Fayetteville
3/10	W, 12-4	William Jewell	Fayetteville
3/11	W, 3-2	William Jewell	Fayetteville
	L, 3-15	Tulsa	Fayetteville
	L, 3-4	Tulsa	Fayetteville
	L, 4-5	Northeastern St.	Fayetteville
	W, 2-0	Northeastern St.	Fayetteville
3/18	W, 9-4	Drake	Fayetteville
3/18	W, 4-2	Drake	Fayetteville
3/20	W, 9-6	St. Cloud State	Fayetteville
3/22	W, 9-6	Missouri	Columbia, Mo.
3/22	L, 1-3	Missouri	Columbia, Mo.
3/25	L, 4-8	Oral Roberts	Tulsa, Okla.
3/25	W, 2-1	Oral Roberts	Tulsa, Okla.
3/28	L, 4-5	West Texas State	Tulsa, Okla.
3/30	L, 2-3	Tulsa	Tulsa, Okla.
3/31	W, 1-0	Buena Vista	Tulsa, Okla.
4/1	L, 0-3	Tulsa	Tulsa, Okla.
4/1	L, 3-4	West Texas State	Tulsa, Okla.
4/2	L, 3-5	Tulsa	Tulsa, Okla.
4/6	L, 2-6	Southwestern St.	Fayetteville
4/7	W, 8-5	Missouri Western	Fayetteville
4/7	W, 4-3	Missouri Western	Fayetteville
4/11	W, 5-0	Pittsburg State	Fayetteville
4/11	W, 9-0	Pittsburg State	Fayetteville
4/18	L, 2-7	SMS	Springfield, Mo.
4/18	W, 8-7	SMS	Springfield, Mo.
4/22	L, 2-4	Union	Jackson, Tenn.
4/22	L, 2-6	Union	Jackson, Tenn.
5/2	L, 2-3	Oklahoma	Norman, Okla.
5/2	L, 3-4	Oklahoma	Norman, Okla.



Norm DeBriyn took over the Razorbacks in 1970 and built the program into a national power over his 33 years at the helm. He won a school-record 1,161 games & three conference titles.

1973 (23-7) Norm DeBriyn

Date	Result	Opponent	Location		
	W. 3-1	SMU	Dallas, Texas		
	W. 4-3	SMU	Dallas, Texas		
3/14	W. 9-7	Kansas State	Favetteville		
3/14	W. 8-2	Kansas State	Favetteville		
3/17	W, 6-5	Notre Dame	Las Cruces, N.M.		
3/17	W. 8-4	New Mexico St.	Las Cruces, N.M.		
3/18	L, 0-10	Tulsa	Tulsa, Okla		
3/19	T, 17-17	St. Cloud State	Fayetteville		
3/22	W, 11-10	Drake	Fayetteville		
3/22	W, 3-2	Drake	Fayetteville		
3/27	W, 4-0	St. Olaf	Fayetteville		
	W, 6-1	Oklahoma City	Oklahoma City, Okla		
	W, 10-0	Oklahoma City	Oklahoma City, Okla		
	W, 7-5	SMS	Fayetteville		
	W, 13-4	SMS	Fayetteville		
4/14	W, 1-0	Memphis	Fayetteville		
4/14	L, 0-3	Memphis	Fayetteville		
	W, 5-4	Evangel	Fayetteville		
	W, 11-0	Evangel	Fayetteville		
	W, 5-4	Oral Roberts	Tulsa, Okla		
	L, 0-2	Oral Roberts	Tulsa, Okla		
4/21	W, 8-2	Oklahoma City	Fayetteville		
4/21	W, 3-2	Oklahoma City	Fayetteville		
4/24	W, 2-0	Tulsa	Fayetteville		
4/24	L, 2-7	Tulsa	Fayetteville		
4/27	W, 5-1	Creighton	Omaha, Neb		
4/27	W, 11-2	Creighton	Omaha, Neb		
4/28	W, 3-1	Creighton	Omaha, Neb		
4/28	L, 2-6	Creighton	Omaha, Neb		
5/27	L, 0-6	Trinity+	Arlington, Texas		
5/28	L, 2-4	Texas-Pan Am+	Arlington, Texas		
+ - NCAA District VI Tournament					

1974 (22-21; 9-15 7th SWC) Norm DeBriyn

Date	Result	Opponent	Location
3/2	W, 8-4	Northeastern (Okla.) St	Fayetteville
3/2	W, 4-1	Northeastern (Okla.) St	Fayetteville
3/5	W, 4-0	Missouri Western	Fayetteville
3/5	W, 5-2	Missouri Western	Fayetteville
3/6	L, 1-12	Creighton	Fayetteville
3/6	W, 12-4	Creighton	Fayetteville
3/8	L, 6-7	Baylor*	Waco, Texas
3/9	L, 2-7	Baylor*	Waco, Texas
3/9	L, 0-9	Baylor*	Waco, Texas
3/12	L, 1-2	Kansas State	Fayetteville
3/12	L, 1-2	Kansas State	Fayetteville
3/15	W. 4-2	SMU*	Favetteville
3/16	W. 11-3	SMU*	Favetteville
3/16	W. 6-2	SMU*	Favetteville
3/18	W. 4-2	Mankato State	Favetteville
3/18	L, 3-9	Mankato State	Fayetteville
3/22	L, 2-5	Texas A&M*	College Station
3/23	L. 1-15	Texas A&M*	College Station
3/23	L. 0-15	Texas A&M*	College Station
3/25	W, 5-4	Lamar	Fayetteville
3/27	W. 1-0	Oral Roberts	Tulsa, Okla.
3/27	L. 0-1	Oral Roberts	Tulsa, Okla.
3/29	L, 4-19	Texas*	Fayetteville
3/30	L. 2-3	Texas*	Favetteville
3/30	W. 8-5	Texas*	Fayetteville
4/2	L, 4-5	Oklahoma City	Oklahoma City
4/2	W. 9-0	Oklahoma City	Oklahoma City
4/6	L, 5-6	Rice*	Favetteville
4/6	W. 6-3	Rice*	Fayetteville
4/6	W. 9-7	Rice*	Fayetteville
4/9	W. 9-5	SMS	Springfield, Mo.
4/9	W. 10-8	SMS	Springfield, Mo.
4/12	L. 2-8		Fort Worth, Texas
4/13	L, 5-6		Fort Worth, Texas
4/13	L, 3-5		Fort Worth, Texas
4/15	W. 6-4	Evangel	Springfield, Mo.
4/15	W, 6-4 W, 5-3	Evangel	Springfield, Mo.
4/19	W, 9-3	Texas Tech*	Fayetteville
4/19	W, 9-3 W. 15-6	Texas Tech*	Favetteville
4/20	W, 15-6 W, 7-6	Texas Tech*	
			Fayetteville
4/27	L, 0-8	Houston*	Houston, Texas
4/27	L, 5-6	Houston*	Houston, Texas
4/27 * CW	L, 3-8	Houston*	Houston, Texas
- 2W	C Game		

1975 (20-22; 8-14 7th SWC) Norm DeBriyn

Date	Result	Opponent	Location
3/1	L, 0-3	Kansas State	Fayetteville
3/1	W, 6-1	Kansas State	Fayetteville
3/2	L, 4-5	Kansas State	Fayetteville
3/2	W, 11-1	Kansas State	Fayetteville
3/4	W, 7-6	Northeastern St.	Fayetteville
3/4	W, 8-6	Northeastern St.	Fayetteville
3/7	L, 2-11	Baylor*	Fayetteville
3/8	W, 5-4	Baylor*	Fayetteville
3/8	W, 7-4	Baylor*	Fayetteville
	W, 4-1	SMU*	Dallas, Texas
3/17	W, 3-2	Baker	Fayetteville
3/17	L, 0-2	Baker	Fayetteville
3/21	W, 4-1	Texas A&M*	Fayetteville
3/22	L, 2-3	Texas A&M*	Fayetteville
3/22	L, 0-5	Texas A&M*	Fayetteville
3/24	W, 15-6	Nebraska	Fayetteville
3/24	W, 10-4	Nebraska	Fayetteville
3/25	1 4-5	Nehraska	Favetteville

3/25	W. 4-2	Nebraska	Fayetteville
3/29	L, 1-6	Texas*	Austin, Texas
3/29	L, 1-5	Texas*	Austin, Texas
3/29	L, 2-3	Texas*	Austin, Texas
3/3	W, 9-2	Northeastern St.	Fayetteville
3/3	W, 4-0	Northeastern St.	Fayetteville
4/4	W, 5-0	Rice*	Houston, Texas
4/5	L, 1-5	Rice*	Houston, Texas
4/5	L, 0-9	Rice*	Houston, Texas
4/8	L, 7-8	Southwestern St.	Fayetteville
4/8	L, 4-7	Southwestern St.	Fayetteville
4/11	L, 8-9	TCU*	Fort Worth, Texas
4/12	L, 1-13	TCU*	Fort Worth, Texas
4/12	L, 2-4	TCU*	Fort Worth, Texas
4/15	W, 5-1	Oral Roberts	Fayetteville
4/15	W, 4-2	Oral Roberts	Fayetteville
4/18	W, 6-4	Texas Tech*	Lubbock, Texas
4/19	L, 5-14	Texas Tech*	Lubbock, Texas
4/19	L, 11-13	Texas Tech*	Lubbock, Texas
4/21	L, 0-6	American Christian	Fayetteville
4/21	L, 1-2	American Christian	Fayetteville
4/25	W, 5-1	Houston*	Houston, Texas
4/26	W, 3-0	Houston*	Houston, Texas
4/26	L, 3-10	Houston*	Houston, Texas
* - SW(C Game		

1976 (31-15-1; 12-12 5th SWC) Norm DeBriyn

Date	Result	Opponent	Location
2/28	W, 2-0	Northeastern (Okla.) St	Fayetteville
2/28	W, 7-6	Northeastern (Okla.) St	Fayetteville
3/5	L, 4-9	Houston*	Houston, Texas
3/6	L, 0-1	Houston*	Houston, Texas
3/6	L, 2-3	Houston*	Houston, Texas
3/10	W, 11-0	Baker	Fayetteville
3/11	W, 9-7	Baker	Fayetteville
3/12	W, 7-0	Missouri Southern	Fayetteville
3/12	T, 0-0 (12)	Missouri Southern\$	Fayetteville
3/13	W, 9-1	Southwest Baptist	Fayetteville
3/13	W, 6-1	Southwest Baptist	Fayetteville
3/14	W, 6-4	William Jewell	Fayetteville
3/15	W, 1-0	Tulsa	Fayetteville
3/15	W, 1-0	Tulsa	Fayetteville
3/19	W, 5-4	Texas Tech*	Fayetteville
3/20	W, 4-3	Texas Tech*	Fayetteville
3/20	W, 10-2	Texas Tech*	Fayetteville
3/22	W, 6-5	Luther	Fayetteville
3/22	W. 13-3	Luther	Favetteville
3/23	W, 2-0	Mankato State	Fayetteville
3/23	W, 2-0	Mankato State	Fayetteville
3/26	W. 17-2	SMU*	Dallas, Texas
3/27	W. 10-1	SMU*	Dallas, Texas
3/27	W. 2-1	SMU*	Dallas, Texas
3/29	L. 2-5	Illinois-Edwardsville	Fayetteville
3/29	W. 7-3	Illinois-Edwardsville	Fayetteville
3/30	W, 6-5	Oral Roberts	Tulsa, Okla.
3/30	L, 3-6	Oral Roberts	Tulsa, Okla,
4/2	W, 7-5	TCU*	Fayetteville
4/3	L, 5-6	TCU*	Fayetteville
4/3	W. 7-6	TCU*	Favetteville
4/6	W. 11-3	SMS	Favetteville
4/6	W, 8-5	SMS	Fayetteville
4/9	L, 0-5	Baylor*	Waco, Texas
4/10	L. 0-2	Baylor*	Waco, Texas
4/10	L. 2-5	Baylor*	Waco, Texas
4/16	W, 4-1	Rice*	Fayetteville
4/17	W. 4-1	Rice*	Favetteville
4/17	W. 1-0	Rice*	Favetteville
4/23	L, 1-10	Texas*	Austin, Texas
4/24	L. 3-6	Texas*	Austin, Texas
4/24	W. 5-2	Texas*	Austin, Texas
4/27	W, 2-0	American Christian	Fayetteville
4/27	L. 0-1	American Christian	Fayetteville
4/30	L. 6-7	Texas A&M*	Fayetteville
5/1	L, 1-3	Texas A&M*	Fayetteville
5/1	L. 5-7	Texas A&M*	Favetteville
	C Game		. 4,000011110
		12 innings	

1977 (33-18; 14-10 4th SWC) Norm DeBriyn

Date	Result	Opponent		Location
2/19	W, 11-2	Northeastern (Ok	la.) St	Fayetteville
2/19	W, 5-0	Northeastern (Ok	la.) St	Fayetteville
2/22	W, 7-0	Oral Roberts		Fayetteville
2/22	L, 0-2	Oral Roberts		Fayetteville
2/25	L, 0-6	Texas A&M*	College	e Station, Texas
2/26	L, 3-4	Texas A&M*	College	e Station, Texas
2/26	L, 0-4	Texas A&M*	College	Station, Texas
3/1	W, 2-0	Southwestern St.		Fayetteville
3/2	W, 11-0	Northeastern St.		Fayetteville
3/4	W, 5-3	Houston*		Fayetteville
3/5	W, 2-0	Houston*		Fayetteville
3/5	L, 0-5	Houston*		Fayetteville
3/7	W, 6-0	Baker		Fayetteville
3/7	W, 11-1	Baker		Fayetteville
3/9	W, 6-0	Missouri South	ern	Fayetteville
3/9	W, 7-6	Missouri South	ern	Fayetteville
3/10	W, 5-1	William Jewell		Fayetteville
3/10	W, 2-0	William Jewell		Fayetteville
3/13	W, 8-0	Creighton		Fayetteville
3/14	W, 4-1	Iowa State		Fayetteville
3/14	W, 2-0	Iowa State		Fayetteville
3/15	L, 1-2	Tulsa		Tulsa, Okla.
3/15	L, 4-6	Tulsa		Tulsa, Okla.
3/18	W, 13-10	Texas Tech*		Lubbock, Texas
3/19	L. 4-7	Texas Tech*		Lubbock, Texas

3/19	W, 14-7	Texas Tech*	Lubbock, Texas
3/23	W, 4-3	Eastern Michigan	Fayetteville
3/23	W, 8-1	Eastern Michigan	Fayetteville
3/25	W, 1-0	SMU*	Fayetteville
3/26	W, 4-1	SMU*	Fayetteville
3/26	W, 3-1	SMU*	Fayetteville
4/1	L, 2-5	TCU*	Fort Worth, Texas
4/2	W, 3-0	TCU*	Fort Worth, Texas
4/2	W, 6-5	TCU*	Fort Worth, Texas
4/5	W, 4-3	SMS	Fayetteville
4/5	W, 6-3	SMS	Fayetteville
4/8	L, 3-5	Baylor*	Fayetteville
4/9	W, 5-2	Baylor*	Fayetteville
4/9	W, 6-1	Baylor*	Fayetteville
4/11	W, 5-2	Oklahoma	Norman, Okla
4/11	L, 3-4	Oklahoma	Norman, Okla.
4/15	L, 3-8	Rice*	Houston, Texas
4/16	W, 7-1	Rice*	Houston, Texas
4/16	W, 9-4	Rice*	Houston, Texas
4/19	L, 3-6	Tulsa	Fayetteville
4/19	L, 1-6	Tulsa	Fayetteville
4/22	L, 1-5	Texas*	Fayetteville
4/23	L, 1-7	Texas*	Fayetteville
4/23	W, 1-0	Texas*	Fayetteville
5/13	L, 2-5	Texas A&M!	Austin, Texas
5/14	L, 1-8	Texas!	Austin, Texas
* - SW	'C Game		

^{! -} SWC Tournament

1978 (31-13; 18-6 2nd SWC) Norm DeBriyn

Date	Result	Opponent	Location
2/17	W, 5-3	Missouri Southern	Fayetteville
2/17	W, 6-0	Missouri Southern	Fayetteville
2/25	W, 9-4	Tulsa	Fayetteville
2/25	L. 0-10	Tulsa	Fayetteville
3/3	W. 5-4	Texas*	Austin, Texas
3/4	W. 2-1	Texas*	Austin, Texas
3/4	L, 3-18	Texas*	Austin, Texas
3/6	W, 7-6	Northwestern Mo. St.	Fayetteville
3/6	L, 2-4	Northwestern Mo. St.	Fayetteville
3/10	W. 6-0	Rice*	Fayetteville
3/11	W. 1-0	Rice*	Fayetteville
3/11	W. 6-0	Rice*	Fayetteville
3/17	L. 11-12	Baylor*	Waco, Texas
3/18	W. 7-6	Baylor*	Waco, Texas
3/18	L, 8-9	Baylor*	Waco, Texas
3/20	W. 5-1	Luther	Favetteville
3/20	W, 10-0	Luther	
		Missouri Western	Fayetteville
3/21	W, 6-3		Fayetteville
3/21	L, 8-9	Missouri Western	Fayetteville
3/24	W, 6-3	TCU*	Fayetteville
3/25	W, 4-3	TCU*	Fayetteville
3/25	W, 7-2	TCU*	Fayetteville
3/31	W, 5-2	SMU*	Dallas, Texas
4/1	W, 9-2	SMU*	Dallas, Texas
4/1	W, 6-4	SMU*	Dallas, Texas
4/5	L, 4-15	SMS	Springfield, Mo.
4/5	W, 3-2	SMS	Springfield, Mo.
4/7	W, 6-1	Texas Tech*	Fayetteville
4/8	W, 13-2	Texas Tech*	Fayetteville
4/8	W, 2-1	Texas Tech*	Fayetteville
4/13	W, 4-0	North Texas	Fayetteville
4/13	W, 12-0	North Texas	Fayetteville
4/14	W, 9-0	North Texas	Fayetteville
4/14	W, 6-0	North Texas	Fayetteville
4/21	W, 6-5	Houston*	Houston, Texas
4/22	W, 5-1	Houston*	Houston, Texas
4/22	L, 4-14	Houston*	Houston, Texas
4/25	W, 8-6	Tulsa	Tulsa, Okla.
4/28	L, 1-6	Texas A&M*	Fayetteville
4/29	L. 0-5	Texas A&M*	Favetteville
4/29	W, 6-5	Texas A&M*	Fayetteville
5/3	L, 2-3	Tulsa	Tulsa, Okla.
5/12	L, 0-1	Baylor!	Austin, Texas
5/13	L. 0-5	Texas A&M!	Austin, Texas
	C Game		. idotiii, roxuo
	Tournament		

|| ALL-TIME RESULTS

1979 (49-15; 19-5 2nd SWC) Norm DeBriyn

		могт ревгіуп	
Date	Result	Opponent	Location
2/23	W, 7-1 W, 13-2	William Jewell	Fayetteville
2/23	W, 13-2	William Jewell	Fayetteville
2/27	W, 5-0	Missouri Southern	Fayetteville
2/27	W, 3-2	Missouri Southern	Fayetteville
3/2	W, 2-0	Texas*	Fayetteville
3/3	L, 2-3	Texas*	Fayetteville
3/3 3/4	L, 0-1 L, 2-3	Texas*	Fayetteville
3/4	L, 2-3 L, 5-18	Southern Illinois Southern Illinois	Fayetteville Fayetteville
3/5	W, 5-0	Southwest Baptist	Fayetteville
3/5	W, 9-2	Southwest Baptist	Fayetteville
3/6	W, 4-1	Tulsa	Fayetteville
3/6	W. 8-1	Tulsa	Fayetteville
3/9	W, 6-3	Rice*	Houston, Texas
3/10	W, 7-2	Rice*	Houston, Texas
3/10	W, 12-3	Rice*	Houston, Texas
3/16	W, 12-1	Baylor*	Fayetteville
3/17	W, 5-1	Baylor*	Fayetteville
3/17	L, 0-4	Baylor*	Fayetteville
3/19	W, 13-0	Missouri Western	Fayetteville
3/19	W, 7-6 (11)	Missouri Western	Fayetteville
3/23 3/24	W, 7-1 W, 10-1	TCU* TCU*	Fort Worth, Texas
3/24	W, 10-1 W, 9-4	TCU*	Fort Worth, Texas Fort Worth, Texas
3/26	W, 9-4 W, 6-2	Eastern Michigan	Fayetteville
3/26	W. 1-0	Eastern Michigan	Fayetteville
3/27	W. 7-4	lowa	Fayetteville
3/27	W, 6-0	Eastern Michigan	Favetteville
3/30	W, 3-1	SMU*	Fayetteville
3/31	W, 3-1	SMU*	Fayetteville
3/31	W, 9-2	SMU*	Fayetteville
4/3	W, 5-1	SMS	Fayetteville
4/3	W, 4-3	SMS	Fayetteville
4/6	L, 8-9	Texas Tech*	Lubbock, Texas
4/7	W, 6-2	Texas Tech*	Lubbock, Texas
4/7	W, 12-9	Texas Tech*	Lubbock, Texas
4/13	W, 4-0	South Dakota	Fayetteville
4/13 4/14	W, 7-0	South Dakota South Dakota	Fayetteville
4/14	W, 7-1 W, 8-1	South Dakota	Fayetteville Fayetteville
4/17	L, 2-5	Oral Roberts	Tulsa, Okla.
4/20	W, 5-3	Houston*	Fayetteville
4/21	W, 3-0	Houston*	Fayetteville
4/21	W, 11-10 (8)	Houston*	Fayetteville
4/27		Texas A&M* Co	
4/28	L, 0-6 W, 2-0 (11)	Texas A&M* Co	lege Station, Texas lege Station, Texas
4/28	W, 9-1	Texas A&M* Co	lege Station, Texas
	L, 8-9	Missouri Southern	Joplin, Mo.
	W, 6-5	Missouri Southern	Joplin, Mo.
	L, 6-7	Wichita State	Wichita, Kan.
F 40	L, 4-5	Wichita State	Wichita, Kan.
5/12	W, 6-1	Baylor!	Austin, Texas
5/13	L, 2-6	Texas!	Austin, Texas
5/14 5/14	W, 6-2	Texas A&M! Texas!	Austin, Texas Austin, Texas
5/25	L, 6-12 W, 12-11	George Wash+	Tallahassee, Fla.
5/26	W. 9-1	Florida+	Tallahassee, Fla.
5/26	W, 8-6	Delaware+	Tallahassee, Fla.
5/27	W, 4-3	Delaware+	Tallahassee, Fla.
6/1	W, 5-4	Pepperdine#	Omaha, Neb.
6/3	W, 10-3	Arizona#	Omaha, Neb.
6/5	W. 9-4	Texas#	Omaha, Neb.
6/6	L, 10-13 L, 1-2	Cal St. Fullerton#	Omaha, Neb.
6/8	L, 1-2	Cal St. Fullerton#	Omaha, Neb.
* - SW	C Game		

- * SWC Game ! SWC Tournament + NCAA East Regional # College World Series

1980 (44-22; 15-8 3rd SWC) Norm DeBriyn

Date	Result	Opponent	Location
2/15	W, 9-3	Texas-Pan Am	Edinburg, Texas
2/15	L, 0-2	Texas-Pan Am	Edinburg, Texas
2/16	L, 1-3	Texas-Pan Am	Edinburg, Texas
2/16	L, 0-5	Texas-Pan Am	Edinburg, Texas
2/17	W, 4-2	Texas-Pan Am	Edinburg, Texas
2/17	L, 2-3	Texas-Pan Am	Edinburg, Texas
2/22	W, 15-0	Missouri Southern	Fayetteville
2/22	W, 7-0	Missouri Southern	Fayetteville
2/23	W, 10-0	Tulsa	Fayetteville
2/23	W, 12-0	Tulsa	Fayetteville
2/29	W, 2-0	SMU*	Dallas, Texas
3/1	L, 1-2	SMU*	Dallas, Texas
3/1	L, 1-9	SMU*	Dallas, Texas

3/7	W, 2-1	Texas Tech*	Fayetteville
3/8	L, 3-5	Texas Tech*	Fayetteville
3/8	W, 9-2	Texas Tech*	Fayetteville
3/9	W. 6-5	Southern Illino	
3/9	L. 4-8	Southern Illino	is Fayetteville
3/10	W, 11-6	Northwestern Mo	
3/10	W, 7-1	Northwestern Mo	
3/11	L, 3-7	Oral Roberts	Fayetteville
3/11	L. 0-5	Oral Roberts	Fayetteville
3/12	W. 10-3	Southwest Bap	
3/12	W, 10-3 W, 11-1	Southwest Bap	
3/13	W, 16-2	Baker	Fayetteville
3/13	W. 9-4	Baker	Favetteville
3/14	W, 8-4	Kansas State	Fayetteville
3/14	W, 8-3	Kansas State	Fayetteville
3/15	W. 9-0	Wisconsin	
3/15			Fayetteville
	W, 3-0	Wisconsin	Fayetteville
3/16	W, 9-0	Wisconsin	Fayetteville
3/16	W, 9-0	Wisconsin	Fayetteville
3/21	W, 13-6	Houston*	Houston, Texas
3/22	W, 4-2	Houston*	Houston, Texas
3/22	L, 6-11	Houston*	Houston, Texas
3/28	W, 4-2	Texas A&M*	Fayetteville
3/28	L, 5-8	Texas A&M*	Fayetteville
4/1	W, 2-1	Centenary	Fayetteville
4/1	W, 7-5	Centenary	Fayetteville
4/4	W, 2-1	Texas*	Austin, Texas
4/5	L, 3-15	Texas*	Austin, Texas
4/5	W, 8-6	Texas*	Austin, Texas
4/11	W, 14-6	Rice*	Fayetteville
4/12	W, 5-2	Rice*	Fayetteville
4/12	L, 8-9	Rice*	Fayetteville
4/15	W, 8-3	Tulsa	Tulsa, Okla.
4/15	W, 17-6	Tulsa	Tulsa, Okla.
4/18	L, 1-2	Baylor*	Waco, Texas
4/19	W, 3-2	Baylor*	Waco, Texas
4/19	W, 7-6	Baylor*	Waco, Texas
4/23	L, 6-7 (11)	Mississippi St.	Greenville, Miss.
4/25	W, 5-1	TCU*	Fayetteville
4/26	W, 3-2	TCU*	Favetteville
4/26	W, 18-17	TCU*	Fayetteville
4/29	W, 7-6	Oklahoma Stat	
5/3	W, 4-2	Oral Roberts	Tulsa, Okla.
5/4	L. 2-6	Wichita State	Wichita, Kan.
5/4	L, 0-14	Wichita State	Wichita, Kan.
5/7	W, 19-10	Texas A&M!	College Station, Texas
5/8	L, 4-6	Texas!	College Station, Texas
5/9	W, 6-5	Texas Tech!	College Station, Texas
5/9	W, 8-7	Texas!	College Station, Texas
5/10	L, 4-9	Texas!	College Station, Texas
5/22	W, 3-2	Oral Roberts+	Tulsa, Okla.
5/23	L, 0-6	Missouri+	Tulsa, Okla.
5/24	L, 0-0 L, 1-7	California+	Tulsa, Okla.
JILT	L, 1 1	ouillolling.	ruisu, UNIA.

- 5/24 L, 1-7 Calife
 *- SWC Game
 ! SWC Tournament
 +- NCAA Midwest Regional

1981 (31-21; 12-9 2nd SWC) Norm DeBriyn

Date	Result	Opponent	Location
2/21	L, 4-5 (11)	Oklahoma State	Fayetteville
2/24	W, 8-2	Missouri Southern	Fayetteville
2/24	W, 7-4	Missouri Southern	Fayetteville
2/28	W, 25-5	Western Michigan	Lakeland, Fla.
3/1	W, 17-10	Eastern Michigan	Lakeland, Fla.
3/2	W, 7-5	Missouri	Lakeland, Fla.
3/3	L, 5-7	Eastern Michigan	Lakeland, Fla.
3/3	L, 6-8	Missouri	Lakeland, Fla.
3/4	L, 3-5	Florida Southern	Lakeland, Fla.
3/5	W, 13-3	Florida Southern	Lakeland, Fla.
3/6	W, 6-2	Eastern Michigan	Lakeland, Fla.
3/6	W, 9-8	Eastern Michigan	Lakeland, Fla.
3/7	W, 15-11	Western Michigan	Lakeland, Fla.
3/10	L, 3-6	Oral Roberts	Fayetteville
3/10	L, 6-11	Oral Roberts	Fayetteville
3/13	W, 4-1	TCU*	Fort Worth, Texas
3/14	L, 5-6	TCU*	Fort Worth, Texas
3/14	L, 5-6	TCU*	Fort Worth, Texas
3/16	W, 15-2	Missouri Western	Fayetteville
3/16	W, 10-0	Missouri Western	Fayetteville
3/17	W, 20-9	Southwest Baptist	Fayetteville
3/17	W, 8-3	Southwest Baptist	Fayetteville
3/20	W, 11-3	Baylor*	Fayetteville
3/21	W, 3-1	Baylor*	Fayetteville
3/21	W, 12-0	Baylor*	Fayetteville
3/27	W, 3-2	Rice*	Houston, Texas
3/28	L, 4-5	Rice*	Houston, Texas
3/28	L, 3-4	Rice*	Houston, Texas
4/3	W, 7-0	Texas*	Fayetteville
4/4	L, 4-5	Texas*	Fayetteville



Arkansas' 1979 team made the school's first appearance in the College World Series and finished second.



Kevin McReynolds was the Southwest Conference's first triple crown winner in 1980. He was drafted No. 6 overall by the Padres in 1981 and ended his career at Arkansas leading 12 offensive categories.

in 1981 and ended his career at Arkansas leading 12 offensive cal				
4/4	L, 6-8	Texas*	Fayetteville	
4/10	W, 4-0	Texas A&M*	College Station, Texas	
4/11	L, 2-9	Texas A&M*	College Station, Texas	
4/11	W, 19-6	Texas A&M*	College Station, Texas	
4/17	L, 3-5	Houston*	Fayetteville	
4/18	W, 15-4	Houston*	Fayetteville	
4/18	W, 2-1	Houston*	Fayetteville	
4/24	W, 13-4	Texas Tech*	Lubbock, Texas	
4/25	W, 8-5	Texas Tech*	Lubbock, Texas	
4/25	L, 5-7	Texas Tech*	Lubbock, Texas	
4/27	W, 6-4	SMS	Fayetteville	
4/27	L, 3-4	SMS	Fayetteville	
4/29	L, 6-11	Mississippi St.	Greenville, Miss.	
5/1	W, 8-6	Oral Roberts	Tulsa, Okla.	
5/2	L, 1-5	Oral Roberts	Tulsa, Okla.	
5/2	L, 2-8	Oral Roberts	Tulsa, Okla.	
5/15	L, 2-7	Houston!	Austin, Texas	
5/16	W, 5-4	Rice!	Austin, Texas	
5/17	W, 9-3	Houston!	Austin, Texas	
5/18	L, 1-11	Texas!	Austin, Texas	
	C Game			
1 - SW(: Tournament			

1982 (40-15-2; 13-8 3rd SWC) Norm DeBriyn

Date	Result	Opponent	Location
2/20	W, 7-2	Missouri South	
2/20	W, 14-2	Missouri South	ern Fayetteville
2/26	W, 5-0	Northeastern (Ok	da.) St Fayetteville
2/26	W, 7-1	Northeastern (Ok	da.) St Fayetteville
3/2	L, 0-3	Southern Illino	is Fayetteville
3/2	W, 2-1	Southern Illino	is Fayetteville
3/7	W, 3-1	Northwest Misso	uri St Fayetteville
3/7	W, 4-1	Northwest Misso	uri St Fayetteville
3/8	W, 3-0	Northwest Misso	uri St Fayetteville
3/8	T, 7-7	Northwest Misso	uri St Fayetteville
3/9	W, 12-4	South Dakota	Fayetteville
3/9	W, 10-0	South Dakota	Fayetteville
3/13	W, 3-1	TCU*	Fayetteville
3/13	W, 2-1	TCU*	Fayetteville
3/13	W. 8-4	TCU*	Favetteville
3/14	W. 11-1	Missouri Weste	rn Favetteville
3/15	W. 11-0	Missouri Weste	rn Fayetteville
3/15	W. 7-0	Missouri Weste	
3/16	W. 5-1	Evangel	Favetteville
3/16	W, 4-1	Evangel	Fayetteville
3/17	W, 10-2	North Dakota S	
3/17	W, 10-1	North Dakota S	
3/19	W, 8-2	Baylor*	Waco, Texas
3/20	W. 8-7	Baylor*	Waco, Texas
3/20	L, 4-5 (10)	Baylor*	Waco, Texas
3/21	W, 5-3	Indiana	Fayetteville
3/26	T, 4-4 (11)	Rice*	Fayetteville
3/27	W, 2-1	Rice*	
3/27	W, 2-1 W, 17-2	Rice*	Fayetteville Fayetteville
3/28	W, 11-2 W, 6-1	Rice*	Favetteville
4/2	W, 6-1 W, 8-1	Texas*	
4/2		Texas*	Austin, Texas
4/3	L, 5-11 L, 2-5	Texas*	Austin, Texas Austin, Texas
		Texas A&M*	
4/9	W, 6-5		Fayetteville
4/10	L, 2-5	Texas A&M*	Fayetteville
4/10	W, 16-9	Texas A&M*	Fayetteville
4/11	W, 7-2	Ole Miss	Fayetteville
4/16	L, 3-7	Houston*	Houston, Texas
4/17	L, 0-2	Houston*	Houston, Texas
4/17	W, 1-0 (10)	Houston*	Houston, Texas
4/20	W, 9-8	SMS	Fayetteville
4/20	W, 6-2	SMS	Fayetteville
4/23	W, 7-6	Texas Tech*	Fayetteville
4/24	L, 3-4	Texas Tech*	Fayetteville
4/24	L, 8-11	Texas Tech*	Fayetteville
4/28	L, 7-8	Mississippi St.	Greenville, Miss.
4/30	W, 4-2	Dallas Baptist	Fayetteville
4/30	W, 6-1	Dallas Baptist	Fayetteville
5/1	L, 1-3	Dallas Baptist	Fayetteville
5/1	W, 7-2	Dallas Baptist	Fayetteville
5/8	W, 10-3	Oral Roberts	Fayetteville
5/8	L, 1-9	Oral Roberts	Fayetteville
5/9	L, 4-9	Oral Roberts	Tulsa, Okla.
5/9	W, 10-4	Oral Roberts	Tulsa, Okla.
5/14	W, 9-6	Houston!	College Station, Texas
5/15	L, 0-8	Texas!	College Station, Texas
5/16	L, 8-9	Houston!	College Station, Texas
	C Game		, , ,, , ondo

* - SWC Game ! - SWC Tournament

1983 (44-21; 13-8 2nd SWC) Norm DeBriyn

W, 8-7 L, 0-2 W. 11-5	Texas Wesleyan Texas Wesleyan	Fayetteville Fayetteville
		rayetteville
		F44 10
	Texas Wesleyan	Fayetteville
W, 19-3	Northeastern (Okl	
W, II-3		
W, 10-1		
W, 8-2		
L, 3-7		
		Norman, Okla
		Norman, Okla
		Oklahoma City, Okla
		Norman, Okla
W, 8-5	Baylor*	Fayetteville
W, 5-3	Baylor*	Fayetteville
L, 2-3		Fayetteville
W, 12-1		Fayetteville
W, 9-4		
W, 13-2		
	Central Mo. Stat	
	Central Mo. Stat	
		Fayetteville
	Rice*	Houston, Texas
L, 2-3 (12)	Rice*	Houston, Texas
W, 7-4 (10)		Houston, Texas Houston, Texas
L, 4-9	Texas*	Little Rock, Ark
L, 1-6	Texas*	Little Rock, Ark
L. 9-11	Texas*	Little Rock, Ark
W, 10-8	Texas A&M*	College Station, Texas
W, 3-0		College Station, Texas
W, 10-9	Texas A&M*	College Station, Texas
W, 8-5	Minnesota	Fayetteville
W, 1-0	Houston*	Fayetteville
L, 8-12	Houston*	Fayetteville
W, 9-1	Houston*	Fayetteville
W, 7-1	Texas Tech*	Lubbock, Texas Lubbock, Texas
W, 8-7	Texas Tech*	Lubbock, Texas
L, 9-10	Texas Tech*	Lubbock, Texas
W, 6-3	SMS	Springfield, Mo
L, 2-3	SMS	Springfield, Mo
W, 4-3	TCU*	Fort Worth, Texas
W, 10-5	TCU*	Fort Worth, Texas
W. 9-3	TCU*	Fort Worth, Texas
L. 2-9		Greenville, Miss
W. 5-3	Mississippi Stat	e Helena, Ark
		Fort Smith, Ark
W. 8-4		Favetteville
		Fayetteville
		Fayetteville
		Fayetteville
1 3-8		Tulsa, Okla
		Tulsa, Okla
		Austin, Texas
		Austin, Texas Austin, Texas
		Fayetteville
L, J J		
L, 1-13 W 6-4		
		Stillwater, Okla
	MICHIEG SEGE+	Stillwater, Okla
. Game : Tournament		
. www.nament		
	W, 11-3 W, 8-6 W, 8-6 W, 10-1 W, 8-2 L, 4-11 W, 6-2 L, 4-11 W, 13-4 W, 13-4 W, 13-4 W, 13-3 W, 12-1 W, 9-1 W, 12-3 W, 12-3 W, 12-3 W, 12-1 W, 12-3 W, 12-3 W, 12-1 W, 12-3 W,	W, 11-3

ALL-TIME RESULTS |

1984 (40-16; 12-9 4th SWC) Norm DeBriyn

Date	Result	Opponent	Location
2/17	W, 6-2	Texas Wesleyan	Fayetteville
2/18	W, 9-8	Texas Wesleyan	Fayetteville
2/18	W, 13-5	Texas Wesleyan	Fayetteville
2/25	W, 3-2	Eastern Michigan	Lakeland, Fla.
2/26	L, 10-15	Western Michigan	Lakeland, Fla.
2/27	L, 0-4	Missouri	Lakeland, Fla.
2/29	W, 8-1	Eastern Michigan	Lakeland, Fla.
3/1	W, 13-8	Western Michigan	Lakeland, Fla.
3/1	W, 5-1	Florida Southern	Lakeland, Fla.
3/2	W, 9-4	Western Michigan	Lakeland, Fla.
3/2	W, 4-1	Eastern Michigan	Lakeland, Fla.
3/10	W, 3-2	Indiana State	Fayetteville
3/10	W, 7-3	Indiana State	Fayetteville
3/11	W. 6-3	Indiana State	Fayetteville
3/13	W. 18-5	Illinois	Favetteville
3/14	W. 6-5	Illinois	Fayetteville
3/16	W, 10-9	Baylor*	Waco, Texas
3/17	L, 7-8	Baylor*	Waco, Texas
3/17	W. 10-3	Baylor*	Waco, Texas
3/19	W. 8-2	Dallas Baptist	Fayetteville
3/20	L, 3-6	Dallas Baptist	Fayetteville
3/20	W, 3-0	Dallas Baptist	Fayetteville
3/21	W. 21-0	Southwest Baptist	Fayetteville
3/21	W, 33-4	Southwest Baptist	Fayetteville
3/22	W, 6-0	Eastern Illinois	Fayetteville
3/22	W, 16-2	Fastern Illinois	Favetteville
3/23	W, 10 2 W, 6-2	School of Ozarks	Fayetteville
3/25	W, 5-3	Rice*	Fayetteville
3/25	W, 6-3	Rice*	Favetteville
3/25		Rice*	
	L, 2-7		Fayetteville
3/30 3/31	L, 2-5	Texas* Texas*	Austin, Texas
	L, 5-7		Austin, Texas
3/31	W, 13-4	Texas*	Austin, Texas
4/6	L, 8-10	Texas A&M*	Fayetteville
4/7	W, 1-0	Texas A&M*	Fayetteville
4/7	W, 4-0	Texas A&M*	Fayetteville
4/9	W, 12-1	Missouri Southern	Fayetteville
4/14	L, 5-6	Houston*	Houston, Texas
4/14	W, 17-4	Houston*	Houston, Texas
4/15	L, 3-4	Houston*	Houston, Texas
4/17	W, 9-5	SMS	Fayetteville
4/17	W, 5-1	SMS	Fayetteville
4/20	L, 6-8	Texas Tech*	Fayetteville
4/21	L, 8-9	Texas Tech*	Fayetteville
4/21	W, 9-7	Texas Tech*	Fayetteville
4/24	L, 8-9	Mississippi St.	Greenville, Miss.
4/25	W, 10-9 (10)	Mississippi St.	Little Rock, Ark.
4/28	W, 6-5	TCU*	Fayetteville
4/28	W, 8-5	TCU*	Fayetteville
4/29	W, 6-5 (10)	TCU*	Fayetteville
5/4	W, 13-1	Oral Roberts	Fayetteville
5/4	W, 12-4	Oral Roberts	Fayetteville
5/5	L, 8-9	Oral Roberts	Tulsa, Okla.
5/5	W, 3-1	Oral Roberts	Tulsa, Okla.
5/11	L, 1-8	Texas!	Austin, Texas
5/12	L, 1-8	Rice!	Austin, Texas
	C Game		ridotiii, rendo

1985 (51-15; 13-7 3rd SWC) Norm DeBriyn

Date	Result	Opponent	Location
2/9	L, 2-5	Miami (Fla.)	Coral Gables, Fla.
2/9	L, 1-2	Miami (Fla.)	Coral Gables, Fla.
2/10	L, 0-4	Miami (Fla.)	Coral Gables, Fla.
2/16	W, 4-0	Oklahoma City	Fayetteville
2/16	W, 20-13	Oklahoma City	Fayetteville
2/17	W, 5-2	Oklahoma City	Fayetteville
2/22	W, 5-1	Kansas State	Fayetteville
2/25	W, 12-1	Missouri Souther	n Fayetteville
2/25	W, 8-3	Missouri Souther	n Fayetteville
3/1	W, 15-4	Lubbock Christian	n Fayetteville
3/2	W, 15-1	Lubbock Christian	n Fayetteville
3/2	W, 4-1	Lubbock Christian	n Fayetteville
3/3	W, 11-3	Northwest Missouri	St Fayetteville
3/4	W, 18-8	Northeast Missour	i St Fayetteville
3/5	W, 15-6	Southeast Okla. St.	Fayetteville
3/8	W, 9-7	Indiana State	Fayetteville
3/9	W, 7-2	Indiana State	Fayetteville
3/9	W, 3-1	Indiana State	Fayetteville
3/17	W, 8-4	Rice*	Houston, Texas
3/17	L, 2-13	Rice*	Houston, Texas
3/18	W, 10-0	Missouri Western	Fayetteville
3/18	W, 4-0	Missouri Western	Fayetteville
3/19	W, 4-3	School of Ozarks	Fayetteville
3/19	W, 6-0	School of Ozarks	Fayetteville
3/22	W, 5-4	Texas*	Fayetteville
3/23	W, 2-1	Texas*	Fayetteville
3/23	L, 3-13	Texas*	Fayetteville
3/26	L, 1-3	Oklahoma St.	Stillwater, Okla.
3/29	L, 2-6		ollege Station, Texas
3/31	W, 6-4		ollege Station, Texas
3/31	W, 15-4		ollege Station, Texas
4/2	L, 6-14	Oklahoma State	Fayetteville
4/5	W, 16-12	Houston*	Fayetteville
4/6	W, 5-4	Houston*	Fayetteville
4/6	L, 9-10	Houston*	Fayetteville
4/12	W, 14-4	Texas Tech*	Lubbock, Texas
4/13	W, 14-11	Texas Tech*	Lubbock, Texas
4/13	W, 22-5	Texas Tech*	Lubbock, Texas
4/16	W, 6-5	SMS	Fayetteville
4/19	W, 19-7	TCU*	Fort Worth, Texas
4/20	L, 3-4	TCU*	Fort Worth, Texas

4/20	W, 12-6	TCU*	Fort Worth, Texas
4/26	L, 6-7	Baylor*	Fayetteville
4/27	W, 5-4	Baylor*	Fayetteville
4/27	L, 8-11	Baylor*	Fayetteville
4/30	L, 2-16	Mississippi St.	Greenville, Miss.
5/1	W, 13-1	Mississippi St.	Little Rock, Ark.
5/3	W, 10-4	Kansas	Fayetteville
5/4	W, 6-5	Kansas	Fayetteville
5/4	W, 6-2	Kansas	Fayetteville
5/6	W, 14-4	Oklahoma Christian	Fayetteville
5/9	W, 6-4	Oral Roberts	Fayetteville
5/10	W, 5-1	Oral Roberts	Fayetteville
5/11	W, 9-5	Oral Roberts	Tulsa, Okla.
5/15	W, 11-2	Louisiana-Lafayette	! Fayetteville
5/17	W, 6-4	Baylor!	Fayetteville
5/18	W, 9-5	Texas!	Fayetteville
5/19	W, 10-6	Texas!	Fayetteville
5/23	W, 20-13	Eastern Kent.+	Tallahassee, Fla.
5/24	W, 13-9	George Mason+	Tallahassee, Fla.
5/25	W, 7-6	Florida State+	Tallahassee, Fla.
5/26	W, 7-5	Georgia Tech+	Tallahassee, Fla.
5/31	W, 1-0	South Carolina#	Omaha, Neb.
6/3	L, 4-5	Mississippi State#	Omaha, Neb.
6/6	W, 10-4	Stanford#	Omaha, Neb.
6/8	L, 7-8	Texas#	Omaha, Neb.
* - SW(C Game		

- ! SWC Tournament + NCAA South II Regional # College World Series

1986 (43-17; 15-6 3rd SWC) Norm DeBriyn

Date	Result	Opponent	Location
2/15	W, 10-0	North Texas	Fayetteville
2/15	W, 9-0	North Texas	Fayetteville
2/16	W, 26-1	North Texas	Fayetteville
2/20	L, 7-8	Kansas State	Fayetteville
2/22	L, 7-8	LSU	Baton Rouge, La.
2/23	W, 7-6	LSU	Baton Rouge, La.
2/24	L, 0-3	Tulane	New Orleans, La.
2/25	L, 3-5	Nicholls State	Thibodaux, La.
2/26	L, 3-5	La-Lafayette	Lafayette, La.
2/27	W, 12-2	Louisiana Tech	Ruston, La.
3/1	W, 6-2	Memphis	Little Rock, Ark.
3/8	W, 6-5 (10)	Wichita State	Fayetteville
3/9	L, 1-5	Indiana State	Fayetteville
3/9	W, 2-1	Indiana State	Fayetteville
3/10	W, 12-3	Indiana State	Fayetteville
3/11	W, 12-0	Missouri Western	Fayetteville
3/15	W, 6-0	Rice*	Fayetteville
3/15	W, 10-5	Rice*	Fayetteville
3/15	W, 15-7	Rice*	Fayetteville
3/16	W, 4-0	Iowa State	Fayetteville
3/17 3/18	W, 12-5 W, 7-2	Western Illinois Western Illinois	Fayetteville Fayetteville
3/19	W, 1-2 W, 14-3	Wisconsin-Osh Kosh	Fayetteville
3/19	W, 14-3 W. 4-3	Wisconsin-Osh Kosh	Fayetteville
3/21	w, 4-3 L, 0-8	Texas*	
3/22	W, 3-0	Texas*	Austin, Texas Austin, Texas
3/22	L. 3-12	Texas*	Austin, Texas
3/23	W. 18-8	Evansville	Fayetteville
3/24	W, 4-0	Evansville	Fayetteville
3/25	W. 9-8	Evansville	Fayetteville
3/28	L, 0-6	Texas A&M*	Fayetteville
3/29	W, 10-0	Texas A&M*	Fayetteville
3/29	L, 2-5	Texas A&M*	Fayetteville
4/1	L, 9-11	Oklahoma State	Fayetteville
4/4	W, 15-6	Houston*	Houston, Texas
4/5	W, 3-2	Houston*	Houston, Texas
4/5	W. 10-6	Houston*	Houston, Texas
4/8	W, 6-2	SMS	Fayetteville
4/11	W, 20-3	Texas Tech*	Fayetteville
4/12	W, 9-4	Texas Tech*	Fayetteville
4/12	W. 8-3	Texas Tech*	Fayetteville
4/15	L, 7-8	Oklahoma State	Stillwater, Okla.
4/18	W. 13-3	TCU*	Fayetteville
4/20	W, 7-6	TCU*	Fayetteville
4/20	W, 6-5 (10)	TCU*	Fayetteville
4/21	W, 15-4	Northeastern (Okla.) St	
4/25	L, 8-10	Baylor*	Waco, Texas
4/26	L, 4-6	Baylor*	Waco, Texas
4/26	W, 10-7	Baylor*	Waco, Texas
4/30	W, 4-1	Missouri Southern	Fayetteville
5/2	W, 9-3	Murray State	Fayetteville
5/3	W, 3-2	Murray State	Fayetteville
5/8	W, 7-5	Oral Roberts	Fayetteville
5/9	W, 15-6	Oral Roberts	Tulsa, Okla.
5/11	W, 12-3	Wichita State	Wichita, Kan.
5/12	W, 9-8 (12)	Oral Roberts	Tulsa, Okla.
5/16	L, 0-4	Texas A&M! Colle	ge Station, Texas
5/22	W, 4-3	Oregon State+	Stillwater, Okla.
5/23	L, 0-2	Stanford+	Stillwater, Okla.
5/24	L, 0-1	Oregon State+	Stillwater, Okla.
	C Game		

- ! SWC Tournament + NCAA Midwest Regional

1987 (51-16-1; 17-4 2nd SWC) Norm DeBriyn

Date	Result	Opponent	Location
2/14	W. 3-1	Memphis	Memphis, Tenn.
2/14	W, 3-1 T, 2-2	Memphis	Memphis, Tenn. Memphis, Tenn.
2/21	W, 21-5	Memphis	Fayetteville
2/22	W, 14-7	Memphis	Fayetteville
2/23	W, 4-3	Missouri Southern	Fayetteville
2/23	W, 13-10	Missouri Southern	Fayetteville
2/25	L, 4-6	Hawaii Pacific	Honolulu, Hawaii
2/26	W, 10-7	Hawaii Pacific	Honolulu, Hawaii
2/27	L, 4-8	Hawaii	Honolulu, Hawaii
2/28	L, 5-6 (10)	Hawaii	Honolulu, Hawaii
3/1	W, 9-7 (10)	Hawaii	Honolulu, Hawaii
3/2	W, 7-4	Hawaii	Honolulu, Hawaii
3/6 3/7	L, 3-4 W. 12-7	Kansas State Kansas State	Fayetteville Favetteville
3/8	W, 13-4	North Texas	Fayetteville
3/9	W, 13-3	Lubbock Christian	Fayetteville
3/10	W, 20-10	Saint Louis	Fayetteville
3/11	W, 9-0	Saint Louis	Fayetteville
3/11	W, 15-5	Saint Louis	Fayetteville
3/13	W, 10-3	Northern Iowa	Fayetteville
3/14	W, 8-3	Western Kentucky	Fayetteville
3/15	W, 5-2	Western Kentucky	Fayetteville
3/15	L, 5-11	Washington State	Fayetteville
3/20	W, 17-10	Texas A&M* Coll	ege Station, Texas
3/21	W, 8-2	Texas A&M* Coll	ege Station, Texas ege Station, Texas
3/21	W, 7-3	Texas A&M* Coll	ege Station, Texas
3/25	L, 1-8	Oklahoma State	Stillwater, Okla.
3/27 3/28	L, 3-4 W, 10-3	Houston*	Fayetteville
3/28	W, 10-3 W, 12-6	Houston*	Fayetteville Fayetteville
3/31	W, 12-6 W, 11-2	Missouri-St. Louis	Fayetteville
3/31	W, 14-2	Missouri-St. Louis	Fayetteville
4/3	W, 2-0	Texas Tech*	Lubbock Texas
4/4	W, 8-6	Texas Tech*	Lubbock, Texas
4/4	W, 9-0	Texas Tech* Texas Tech*	Lubbock, Texas Lubbock, Texas Lubbock, Texas
4/7	W, 16-2	Evangel	Fayetteville
4/10	W, 9-7	TCU*	Fort Worth, Texas
4/11	L, 6-7	TCU*	Fort Worth, Texas
4/11	W, 13-7	TCU*	Fort Worth, Texas
4/15	W, 12-11	Oklahoma	Fayetteville
4/17	W, 5-3	Baylor*	Fayetteville
4/18 4/18	W, 8-0	Baylor*	Fayetteville
4/10	W, 6-5 W, 12-1	Baylor* School of Ozarks	Fayetteville Fayetteville
4/21	W, 9-8	Oklahoma State	Fayetteville
4/24	W, 4-3	Rice*	Houston, Texas
4/25	W. 5-1	Rice*	Houston, Texas
4/25	W, 3-0	Rice*	Houston, Texas
4/28	W, 14-10	Southeast Okla. State	Fayetteville
4/29	W, 20-5	Missouri Southern	Fayetteville
5/1	L, 5-9 W, 9-3	Texas*	Fayetteville
5/2	W, 9-3	Texas*	Fayetteville
5/2	L, 1-4	Texas*	Fayetteville
5/7	W, 14-4	Oral Roberts	Fayetteville
5/8	W, 17-5	Oral Roberts	Fayetteville
5/10	L, 2-10	Oral Roberts	Tulsa, Okla.
5/10 5/15	L, 11-12 (10) W, 4-3	Missouri Texas A&M!	Columbia, Mo. Austin, Texas
5/17	W, 4-3 I 2-10	Texas!	Austin, Texas
5/17	L, 3-10 W, 14-9	Houston!	Austin, Texas Austin, Texas
5/18	L, 2-3	Texas!	Austin, Texas
5/22	W, 10-7	Middle Tenn.+	Huntsville, Ala.
5/22	W, 7-2	West Virginia+	Huntsville, Ala.
5/23	W, 6-5 (10)	Clemson+	Huntsville, Ala.
5/24	W, 4-2	Clemson+	Huntsville, Ala.
5/30	L, 6-13	Texas#	Omaha, Neb.
5/31	W, 5-4 L, 2-5	Georgia#	Omaha, Neb.
6/3	L, 2-5	LSU#	Omaha, Neb.
* - SW(C Game		

- *- SWC Game !- SWC Tournament +- NCAA South I Regional #- College World Series



Jeff King was the heart of a dangerous Razorback lineup in the mid-1980s. He finished his career as the all-time leader in home runs, RBI, runs scored and total bases. King was the No. 1 overall pick of the Pirates in the 1986 MLB Draft.

1988 (39-23; 12-9 3rd SWC) Norm DeBriyn

		ioim Debiijn	
Date	Result	Opponent	Location
2/13	W, 12-4	Missouri Southern	Fayetteville
2/14	W, 17-5	Missouri Southern	Fayetteville
2/18 2/19	L, 11-12	Arizona Arizona	Tucson, Ariz.
2/20	L, 3-4 W, 7-2	Arizona	Tucson, Ariz. Tucson, Ariz.
2/27	W, 12-3	Kansas	Fayetteville
2/27	W, 19-4	Kansas	Fayetteville
2/28	W, 5-3	Kansas	Fayetteville
3/4	W. 8-7	Kansas State	Fayetteville
3/5	W, 9-5	Kansas State	Fayetteville
3/6	W, 10-1	North Texas	Fayetteville
3/7	W, 5-4	North Texas	Fayetteville
3/7	W, 6-5	North Texas	Fayetteville
3/9	W, 9-0	Benedictine	Fayetteville
3/12	L, 9-11	Indiana State	Fayetteville
3/12	L, 9-13	Indiana State	Fayetteville
3/13 3/13	W, 7-4	Nebraska	Fayetteville
3/13 3/16	L, 5-8 W, 16-3	Nebraska Wisconsin-Osh Kosh	Fayetteville Fayetteville
3/18	W, 10 3 W, 4-2	Louisiana Tech	Shreveport, La.
3/19	L. 4-5	Oklahoma State	Shreveport, La.
3/20	W. 12-2	Centenary	Shreveport, La.
3/21	W, 6-0	Northern Iowa	Fayetteville
3/22	W, 17-0	Northern Iowa	Fayetteville
3/22	W, 15-2	Northern Iowa	Fayetteville
3/23	W, 13-5	Texas Wesleyan	Fayetteville
3/25	W, 5-0	Texas A&M*	Fayetteville
3/26	L, 1-6	Texas A&M*	Fayetteville
3/26	L, 6-8	Texas A&M*	Fayetteville
3/28	L, 6-9	Dallas Baptist	Fayetteville
4/1 4/2	L, 2-8 W, 16-7	Houston*	Houston, Texas Houston, Texas
4/2	L, 5-6 (10)	Houston*	Houston, Texas
4/5	W, 13-8	Evangel	Fayetteville
4/8	W, 7-6 (10)	Texas Tech*	Fayetteville
4/9	L, 8-11	Texas Tech*	Fayetteville
4/9	W, 5-4	Texas Tech*	Fayetteville
4/11	W, 6-5	Oklahoma State	Stillwater, Okla.
4/12	L, 3-11	Oklahoma	Norman, Okla.
4/15	W, 3-2	TCU*	Fayetteville
4/16	L, 1-3	TCU*	Fayetteville
4/16	W, 3-2	TCU*	Fayetteville
4/18	W, 16-3	Southwest Baptist	Fayetteville
4/22 4/23	W, 4-2	Baylor* Baylor*	Waco, Texas Waco, Texas
4/23	L, 5-7 W, 11-10	Baylor*	Waco, Texas
4/25	W, 10-5	Southeastern St.	Fayetteville
4/26	W, 15-13	Southeastern St.	Fayetteville
4/27	W, 8-6	Missouri	Fayetteville
5/7	W, 5-0	Texas*	Austin, Texas
5/8	L, 1-8	Texas*	Austin, Texas
5/8	L, 2-15	Texas*	Austin, Texas
5/10	L, 5-9	SMS	Springfield, Mo.
5/13	W, 6-1	Rice*	Fayetteville
5/14	W, 10-1	Rice*	Fayetteville
5/14	W, 9-8	Rice*	Fayetteville
5/15 5/16	W, 18-7 L, 3-11	Oral Roberts Oral Roberts	Fayetteville
5/16 5/19	L, 3-11 L, 3-4	Texas A&M!	Tulsa, Okla. Fayetteville
5/20	L, 1-7	Texas!	Fayetteville
5/27	L, 3-8	Loyola Marymount+	Stillwater, Okla.
5/28	L, 7-13	Oklahoma State+	Stillwater, Okla.
* - SW	C Game		
- SWC	Tournament		

- ! SWC Tournament + NCAA Midwest Regional



1989 (51-16; 17-4 T-1st SWC) Norm DeBriyn

Date	Result	Opponent	Location
2/19	W, 5-1	Wichita State	Fayetteville
2/24	W, 6-2	Missouri Souther	
2/25	W, 3-2	Kansas	Fayetteville
2/25	W, 7-0	Kansas	Fayetteville
2/26	W, 18-4	Kansas	Fayetteville
2/28	W, 8-4	Kentucky	Lakeland, Fla.
3/1 3/1	W, 2-1 L, 2-6	Penn State Kentucky	Lakeland, Fla. Lakeland, Fla.
3/2	L, 2-6	Western Michiga	
3/3	W, 8-2	Eckerd	Lakeland, Fla.
3/4	W, 15-0	Western Michiga	
3/10	W, 1-0	Iowa State	Fayetteville
3/11	W, 9-4	Iowa State	Fayetteville
3/12	W. 4-1	Nebraska	Fayetteville
3/13	W, 9-1	Stephen F. Austin	n Fayetteville
3/14	W, 13-4	Wisconsin-Osh K	osh Fayetteville
3/15	W, 9-4	Wisconsin-Osh K	osh Fayetteville
3/17	W, 3-2	Northwestern St	Shreveport, La.
3/18	L, 2-10	Oklahoma State	Shreveport, La.
3/19	L, 4-8	La-Lafayette	Shreveport, La.
3/20	W, 14-4	Northern Iowa	Fayetteville
3/21	W, 12-1	Southwest Bapti	
3/22	W, 14-5	School of Ozarks	
3/22	W, 10-0	School of Ozarks	
3/24	W, 10-1	Houston*	Fayetteville
3/25 3/25	W, 3-0 W, 8-3	Houston* Houston*	Fayetteville Fayetteville
3/27	W, 0-3 W, 11-3	St. Olaf	Fayetteville
3/31	W, 11 3 W, 12-0	Texas Tech*	Lubbock, Texas
4/1	W, 3-2	Texas Tech*	Lubbock, Texas
4/1	W. 6-5	Texas Tech*	Lubbock, Texas
4/4	W, 10-4	Oklahoma State	Stillwater, Okla.
4/5	W, 6-4	Evangel	Fayetteville
4/7	W, 5-4	TCU*	Fort Worth, Texas
4/8	W, 8-6	TCU*	Fort Worth, Texas
4/8	W, 11-3	TCU*	Fort Worth, Texas
4/9	W, 11-1	Southeastern (Okla	
4/10	L, 8-10	Dallas Baptist	Fayetteville
4/11	W, 7-4 W, 8-4	Missouri	Columbia, Mo.
4/14	W, 8-4	Baylor*	Fayetteville
4/15 4/15	W, 9-1	Baylor*	Fayetteville
4/15	W, 10-3 W. 9-8	Baylor* Northeastern (Okla	Fayetteville a.) St Fayetteville
4/21	W, 10-2	Rice*	Houston, Texas
4/22	L, 1-3	Rice*	Houston, Texas
4/22	W, 8-4	Rice*	Houston, Texas
4/26	L, 2-3	Oklahoma	Fayetteville
4/28	L. 4-5	Texas*	Fayetteville
4/29	W, 8-4	Texas*	Fayetteville
4/29	W. 14-7	Texas*	Fayetteville
4/30	W, 9-4	Kansas State	Fayetteville
5/1	L, 2-7	Kansas State	Fayetteville
5/5	W, 11-9 (16)		College Station, Texas
5/6	L, 2-3		College Station, Texas
5/7	L, 0-9	Texas A&M* C	College Station, Texas
5/10	W, 10-6	Oklahoma State	Fayetteville
5/18	L, 3-8 W, 5-4	Texas! C	College Station, Texas
5/19			College Station, Texas
5/20 5/25	L, 1-9 L, 5-7		College Station, Texas
5/26	U, 8-2	Le Moyne+	Waterbury, Conn.
5/28	W, 6-2 W, 9-2	George Wa.+ Illinois+	Waterbury, Conn. Waterbury, Conn.
5/29	W, 1-0	Arizona St.+	Waterbury, Conn.
5/29	W, 6-5	Le Moyne+	Waterbury, Conn.
6/2	L, 1-3	Wichita State#	Omaha, Neb.
6/4	W, 7-3	North Carolina#	Omaha, Neb.
6/6	L, 4-8	Wichita State#	Omaha, Neb.
* CIII	Cama		

1990 (47-15; 16-5 1st SWC) Norm DeBriyn

Date	Result	Opponent	Location
2/16	W, 12-6	Missouri Southern	Fayetteville
2/17	W, 2-1	Kansas State	Fayetteville
2/17	W, 5-1	Kansas State	Fayetteville
2/18	L, 4-5	Kansas State	Fayetteville
2/24	L, 4-10	Kansas	Fayetteville
2/25	W, 3-2	Kansas	Fayetteville
3/2	W, 12-11	SMS	Fayetteville
3/3	W, 14-4	Saint Louis	Fayetteville
3/3	W, 10-7	Saint Louis	Fayetteville
3/4	W, 9-1	Northwood Inst.	Fayetteville
3/8	W, 17-9	Northwest Mo. St.	Fayetteville
3/9	W, 8-1	Wisconsin	Fayetteville
3/9	L, 4-6	Wisconsin	Fayetteville
3/10	W, 9-0	Wisconsin	Fayetteville
3/10	W, 16-2	Wisconsin	Fayetteville
3/12	W, 5-1	George Washington	Fresno, Calif.
3/13	L, 5-6	BYU	Fresno, Calif.
3/14	W, 7-4	Gonzaga	Fresno, Calif.
3/15	W, 14-0	Maine	Fresno, Calif.
3/16	W, 9-2	Eastern Michigan	Fresno, Calif.
3/17	W, 6-4	Fresno State	Fresno, Calif.
3/19	W, 7-5	Wisconsin-Osh Kosh	Fayetteville
3/20	W, 13-2	Wisconsin-Osh Kosh	Fayetteville
3/21	W, 6-3	Louisiana Tech	Fayetteville
3/21	W, 4-1	Louisiana Tech	Fayetteville
3/23	W, 6-1	Houston*	Houston, Texas
3/24	W, 6-4	Houston*	Houston, Texas
3/24	L, 0-6	Houston*	Houston, Texas
3/27	W, 8-3	Evangel	Fayetteville

3/30	W, 6-5	Texas Tech*	Fayetteville
3/31	W, 7-6	Texas Tech*	Fayetteville
3/31	W, 12-4	Texas Tech*	Fayetteville
4/1	W, 4-2	Indiana State	Fayetteville
4/4	L, 1-5	School of Ozarks	Fayetteville
4/6	W, 10-3	TCU*	Fayetteville
4/7	W, 4-3	TCU*	Fayetteville
4/7	W, 7-3	TCU*	Fayetteville
4/8	W, 9-5	Centenary	Fayetteville
4/13	W, 13-3	Baylor*	Waco, Texas
4/14	L, 1-2	Baylor*	Waco, Texas
4/14	W, 3-2	Baylor*	Waco, Texas
4/16	W, 10-6	Dallas Baptist	Fayetteville
4/17	W, 12-5	Northeastern State	Fayetteville
4/18	W, 7-2	SMS	Fayetteville
4/20	W, 9-1	Rice*	Fayetteville
4/21	L, 1-2 (11)	Rice*	Fayetteville
4/21	W, 6-5	Rice*	Fayetteville
4/23	W, 10-3	Oral Roberts	Fayetteville
4/24	W, 7-5	Oklahoma St.	Stillwater, Okla.
4/27	W, 13-11	Texas*	Austin, Texas
4/28	L, 3-4	Texas*	Austin, Texas
4/28	W, 6-5	Texas*	Austin, Texas
5/5	L, 3-4	Texas A&M*	Fayetteville
5/5	W, 6-2	Texas A&M*	Fayetteville
5/6	W, 13-4	Texas A&M*	Fayetteville
5/12	W, 6-4	Wichita State	Wichita, Kan.
5/13	L, 0-3	Wichita State	Wichita, Kan.
5/17	W, 7-5	Rice!	Austin, Texas
5/18	L, 4-11	Texas!	Austin, Texas
5/19	L, 1-7	Houston!	Austin, Texas
5/25	L, 5-8	Fordham+	Wichita, Kan.
5/26	L, 6-7	Wichita State+	Wichita, Kan.

1991 (40-22; 10-11 T-4th SWC) Norm DeBriyn

Date	Result	Opponent	Location
2/12	W, 6-2	Northeastern (Okla.)	
2/15	W, 7-5	Missouri Southern	
2/16	L, 0-6	Kansas State	Fayetteville
2/16	W. 3-2	Kansas State	Fayetteville
2/17	W, 3-2 (10)	Kansas State	Favetteville
2/19	W, 15-5	School of Ozarks	Favetteville
2/21	W, 13 3 W, 2-1	Oral Roberts	Fayetteville
2/22	W, 8-1	Kansas	Fayetteville
2/23	W, 6-5	Kansas	Fayetteville
2/24	W, 17-3	Kansas	Fayetteville
2/27	W, 12-2	Hawaii Pacific	Honolulu, Hawaii
2/28	W, 5-4	Hawaii Pacific	Honolulu, Hawaii
3/1	L, 3-9	Hawaii	Honolulu, Hawaii
3/2	W, 17-9	Hawaii	Honolulu, Hawaii
3/2	L, 1-2	Hawaii	Honolulu, Hawaii
3/6	W, 4-3	Nebraska	Fayetteville
3/6	L, 3-5	Nebraska	Fayetteville
3/8	L, 3-4	Rice*	Houston, Texas
3/9	W, 8-4	Rice*	Houston, Texas
3/9	L, 8-9	Rice*	Houston, Texas
3/11	W, 6-5	Eastern Michigan	Fayetteville
3/12	W, 12-4	Eastern Michigan	Fayetteville
3/13	W, 7-5	Northwest Missouri	St Fayetteville
3/14	W, 8-3	New Mexico St.	Shreveport, La
3/15	L, 2-3	New Orleans	Shreveport, La
3/16	L, 2-11	La-Lafayette	Shreveport, La
3/17	W, 7-3	Centenary	Shreveport, La
3/18	W, 3-0	Wisconsin-Osh Kos	
3/19	L, 5-9	Oklahoma State	Stillwater, Okla
3/20	W. 11-2	Oklahoma	Norman, Okla
3/22	L, 3-9		llege Station, Texas
3/23	L, 0-2		llege Station, Texas
3/23	W, 7-4		llege Station, Texas
3/27	W, 14-2	Lamar	Fayetteville
3/28	W, 6-5	Lamar	Fayetteville
3/29	L, 3-4	Houston*	Fayetteville
3/30	W. 6-2	Houston*	Fayetteville
3/30	L, 5-6	Houston*	Fayetteville
4/2	W. 10-0	Evangel	Favetteville
4/5	L, 1-4	Texas Tech*	Lubbock, Texas
4/6	W, 18-10	Texas Tech*	
4/6	W, 16-10 W, 6-2	Texas Tech*	Lubbock, Texas Lubbock, Texas
4/8		Central Oklahoma	
4/9	W, 6-2		Fayetteville
	W, 9-4	Oklahoma State	Fayetteville
4/12	L, 1-4	TCU*	Fort Worth, Texas Fort Worth, Texas
4/13	W, 12-2	TCU*	Fort Worth, Texas
4/14	W, 12-6	TCU*	Fort Worth, Texas
4/16	L, 3-11	Missouri	Columbia, Mo.
4/19	W, 13-5	Baylor*	Fayetteville
4/20	W, 7-6	Baylor*	Fayetteville
4/20	L, 6-7	Baylor*	Fayetteville
4/22	L, 4-7	Dallas Baptist	Fayetteville
4/24	W, 1-0	SMS	Fayetteville
4/26	L, 3-7	Indiana State	Terre Haute, Ind.
4/27	W, 6-5	Indiana State	Terre Haute, Ind.
4/27	W, 8-3	Indiana State	Terre Haute, Ind.
4/30	L, 4-6	SMS	Springfield, Mo.
5/3	L, 2-4	Texas*	Fayetteville
5/4	L, 2-3	Texas*	Fayetteville
5/4	W, 4-2	Texas*	Fayetteville
5/11	W, 10-1	Wichita State	Fayetteville
	W, 6-5	Wichita State	Fayetteville
5/12			

1992 (31-26; 10-13 3rd SEC West) Norm DeBriyn

Date	Result	Opponent	Location
2/14 2/15	W, 12-1	Missouri Southern Kansas State	Fayetteville
	L, 13-18	Kansas State	Fayetteville
2/15	W, 13-0 W, 19-9		Fayetteville
2/16		Kansas State	Fayetteville
2/21	W, 13-5	Kansas	Fayetteville
2/22	L, 4-7	Kansas	Fayetteville
2/23	L, 1-4 W. 9-1	Kansas Cantral Missauri St	Fayetteville
2/28		Central Missouri St	Fayetteville
2/29	W, 6-5 (11)	Northwestern State	Fayetteville
3/1	W, 7-2	Northwestern State SMS	Fayetteville
3/4	W, 15-8		Fayetteville
3/6	W, 14-3	Illinois State	Fayetteville
3/7	W, 6-5 (10)	Illinois State	Fayetteville
3/8	W, 15-4	Illinois State	Fayetteville
3/12	L, 1-6	Gonzaga	Seattle, Wash
3/13	L, 4-8	Washington State	Seattle, Wash
3/14	W, 1-0	Tennessee	Seattle, Wash
3/15	W, 8-1	Pacific Lutheran	Seattle, Wash
3/16	L, 7-11	Kansas State	Manhattan, Kan
3/17	L, 5-6	Kansas	Lawrence, Kan
3/18	L, 2-3	Wisconsin-Osh Kosh	Fayetteville
3/21	W, 1-0	Georgia*	Athens, Ga
3/21	W, 5-3	Georgia*	Athens, Ga
3/25	L, 3-5	Oral Roberts	Fayetteville
3/26	W, 13-3	School of Ozarks	Fayetteville
3/28	W, 8-3	South Carolina*	Fayetteville
3/28	W, 7-2	South Carolina*	Fayetteville
3/29	L, 11-20	South Carolina*	Fayetteville
3/30	W, 10-0	Evangel	Fayetteville
3/31	L, 4-7	Oklahoma State	Fayetteville
4/4	L, 6-14	Kentucky*	Lexington, Ky
4/4	W, 10-9	Kentucky*	Lexington, Ky
4/5	L, 7-10	Kentucky*	Lexington, Ky
4/7	W, 5-4	Wichita State	Wichita, Kan
4/8	L, 4-22	Wichita State	Wichita, Kan
4/11	W, 9-7	Auburn*	Fayetteville
4/11	W, 4-1	Auburn*	Fayetteville
4/12	L, 4-14	Auburn*	Fayetteville
4/14	W, 6-5	Northeastern St.	Fayetteville
4/18	L, 2-12	LSU*	Baton Rouge, La.
4/18	L, 4-12	LSU*	Baton Rouge, La.
4/19	L, 4-8	LSU*	Baton Rouge, La.
4/21	W, 9-8 (10)	Centenary	Fayetteville
4/23	W, 13-3	Dallas Baptist	Fayetteville
4/25	L, 0-2	Mississippi State*	Starkville, Miss.
4/25	L, 2-3	Mississippi St.*	Starkville, Miss.
4/26	L, 6-7	Mississippi St.*	Starkville, Miss.
4/30	W, 12-10	SMS	Springfield, Mo.
5/2	L, 2-11	Alabama*	Fayetteville
5/2	L, 3-4	Alabama*	Fayetteville
5/3	W, 7-3	Alabama*	Fayetteville
5/9	L, 4-8	Ole Miss*	Fayetteville
5/9	W, 15-3	Ole Miss*	Fayetteville
5/10	W, 10-0	Ole Miss*	Fayetteville
5/13	W, 8-6	S. Carolina!	New Orleans, La.
5/14	L, 1-8	LSU!	New Orleans, La.
5/15	L, 5-9	S. Carolina!	New Orleans, La.
	C Game		

1993 (33-26; 11-16 4th SEC West) Norm DeBriyn

Date	Result	Opponent	Location
2/13	W. 17-1	Missouri Southern	Favetteville
2/14	W. 10-5	Missouri Southern	Favetteville
2/21	W. 10-1	Kansas State	Favetteville
2/22	W. 21-5	Southwest Baptist	Fayetteville
2/27	L. 1-3	Kansas	Favetteville
2/27	W. 6-4	Kansas	Fayetteville
2/28	W. 9-2	Kansas	Favetteville
3/5	W. 11-4	Minnesota	Minneapolis, Minn.
3/6	L, 2-3		Minneapolis, Minn.
3/7	L. 5-6		Minneapolis, Minn.
3/13	W. 8-3	Fastern Illinois	Favetteville
3/14	W. 8-7	Fastern Illinois	Fayetteville
3/14	W, 7-1	Fastern Illinois	Fayetteville
3/15	L, 3-6	Memphis	Memphis, Tenn.
3/17	L. 7-8	Memphis	Memphis, Tenn.
3/20	W. 12-2	Northern Illinois	Favetteville
3/21	W. 11-3	Northern Illinois	Fayetteville
3/21	W. 11-5	Northern Illinois	Favetteville
3/23	W. 8-0	Oklahoma	Fayetteville
3/24	W, 8-4	SMS	Fayetteville
3/25	W. 5-2	Northeastern St.	Fayetteville
3/27	W, 7-2	Georgia*	Fayetteville
3/27	W. 11-1	Georgia*	Fayetteville
3/28	W, 5-4 (10)	Georgia*	Fayetteville
3/30	W, 4-3	Wichita State	Fayetteville
3/31	W, 13-5	Oral Roberts	Fayetteville
4/3	L, 11-18	South Carolina*	Columbia, S.C.
4/3	L, 1-8	South Carolina*	Columbia, S.C.
4/4	L, 3-5	South Carolina*	Columbia, S.C.
4/5	L, 1-9	Wichita State	Wichita, Kan.
4/9	W, 1-0	Kentucky*	Fayetteville
4/10	L, 3-9	Kentucky*	Fayetteville
4/10	W, 8-4	Kentucky*	Fayetteville
4/17	W, 8-7	Auburn*	Auburn, Ala.
4/17	L, 1-6	Auburn*	Auburn, Ala.
4/18	L, 3-8	Auburn*	Auburn, Ala.
4/19	W, 4-1	Oklahoma State	Fayetteville
4/20	W, 16-1	Oral Roberts	Tulsa, Okla.
4/21	L, 7-9	Northeastern (Okla.)	
4/24	L, 0-3	LSU*	Fayetteville
4/24	L, 2-4	LSU*	Fayetteville



Phillip Stidham was a dominating player for the Razorbacks in the late '80s and early '90s. He was a freshman All-American in 1989 and three-time All-SWC selection.

4/25	L, 2-8	LSU*	Fayetteville
4/26	L, 1-4	Oklahoma State	Stillwater, Okla.
4/28	L, 10-11	SMS	Springfield, Mo.
5/1	L, 3-5	Mississippi State*	Fayetteville
5/1	L, 4-6	Mississippi State*	Fayetteville
5/2	W, 8-3	Mississippi State*	Fayetteville
5/8	L, 2-4	Alabama*	Tuscaloosa, Ala.
5/8	W, 8-1	Alabama*	Tuscaloosa, Ala.
5/9	L, 1-10	Alabama*	Tuscaloosa, Ala.
5/12	W, 5-1	Lamar	Fayetteville
5/13	W, 12-10	Lamar	Fayetteville
5/13	L, 7-14	Lamar	Fayetteville
5/15	W, 8-7	Ole Miss*	Oxford, Miss.
5/15	W, 5-1	Ole Miss*	Oxford, Miss.
5/16	L, 1-3	Ole Miss*	Oxford, Miss.
5/20	W, 5-2	Mississippi St.!	Baton Rouge, La.
5/21	L, 1-3	Auburn!	Baton Rouge, La.
5/22	L, 7-13	LSU!	Baton Rouge, La.
* - SEC			

^{! -} SEC Tournament

1994 (30-27; 13-13 4th SEC West) Norm DeBriyn

Date	Result	Opponent	Location
2/11	L, 3-7	TCU	Fort Worth, Texas
2/12	L, 4-21	TCU	Fort Worth, Texas
2/13	L, 4-6 (13)	TCU	Fort Worth, Texas
2/18	L, 3-5	Kansas	Fayetteville
2/19	L, 2-4	Kansas	Fayetteville
2/20	W, 5-3	Kansas	Fayetteville
2/22	W, 15-6	Southwest Baptist	Favetteville
2/25	W, 22-4	Kansas State	Fayetteville
2/26	L, 10-11	Kansas State	Fayetteville
2/27	W, 4-1	Kansas State	Fayetteville
3/2	W. 10-3	Missouri Southern	Fayetteville
3/4	W, 13-6	Southeastern (Okla.) S	
3/5	W. 11-5	Centenary	Fayetteville
3/6	W, 13-1	Centenary	Fayetteville
3/11	W, 4-2	Southern Miss	Fayetteville
3/12	W, 16-9	Southern Miss	Fayetteville
3/13	L, 8-9 (10)	Southern Miss	Fayetteville
3/15	W, 10-5 W. 7-1	Oklahoma State	Fayetteville
3/16	W, 7-1 W, 6-3	Memphis	Fayetteville
3/17		Memphis	Fayetteville
3/19	L, 3-9	UNLV	Las Vegas, Nev.
3/20	L, 4-7 (11)	UNLV	Las Vegas, Nev.
3/21	L, 7-8	UNLV	Las Vegas, Nev.
3/23	W, 13-9	Oklahoma State	Stillwater, Okla.
3/25	L, 4-8	Tennessee*	Fayetteville
3/26	L, 11-12 (10)	Tennessee*	Fayetteville
3/27	W, 17-11	Tennessee*	Fayetteville
3/30	L, 7-8	Oral Roberts	Tulsa, Okla.
3/31	W, 7-4	Oral Roberts	Fayetteville
4/1	W, 6-0	Vanderbilt*	Nashville, Tenn.
4/2	W, 12-7	Vanderbilt*	Nashville, Tenn.
4/3	W, 7-5	Vanderbilt*	Nashville, Tenn.
4/6	L, 2-11	Oklahoma	Norman, Okla.
4/8	L, 2-5	Florida*	Gainesville, Fla.
4/9	L, 7-8	Florida*	Gainesville, Fla.
4/10	L, 2-3 (11)	Florida*	Gainesville, Fla.
4/12	L, 1-3	Oral Roberts	Tulsa, Okla.
4/15	W, 7-6	Auburn*	Fayetteville
4/16	L, 3-6	Auburn*	Fayetteville
4/17	W, 10-0	Auburn*	Fayetteville
4/19	W, 16-7	SMS	Springfield, Mo.
4/20	L, 2-12	Oral Roberts	Fayetteville
4/23	L, 3-11	LSU*	Baton Rouge, La.
4/23	L, 4-16	LSU*	Baton Rouge, La.
4/24	W, 6-5	LSU*	Baton Rouge, La.
4/27	W. 4-0	Northeastern (Okla.) S	
4/29	L, 9-10	Mississippi St.*	Starkville, Miss.
4/30	W, 12-11	Mississippi St.*	Starkville, Miss.
5/1	W, 14-4	Mississippi St.*	Starkville, Miss.
5/6	W, 14 4 W, 6-5	Alabama*	Fayetteville
	W, 14-6	Alabama*	
5/7 5/8	W, 14-6 W, 7-3		Fayetteville
		Alabama*	Fayetteville
5/13	L, 6-12	Ole Miss*	Fayetteville
5/14	L, 2-7	Ole Miss*	Fayetteville
5/15	W, 8-5	Ole Miss*	Fayetteville
5/19	L, 1-3	Auburn!	Oxford, Miss.
5/20	L, 4-6	LSU!	Oxford, Miss.
* - SEC			
- SEC	Western Divisio	n Iournament	

^{! -} SEC Western Division Tournament

^{* -} SWC Game ! - SWC Tournament + - NCAA Midwest Regional # - College World Series

^{* -} SWC Game ! - SWC Tournament Game + - NCAA Midwest Regional

ALL-TIME RESULTS ||

1995 (38-23; 13-15 5th SEC West) Norm DeBriyn

W, 14-5 W, 10-5 W, 19-7 W, 6-0

W, 7-6 (10) W, 9-5

W, 11-3 W, 9-8 W, 14-0 W, 21-5 W, 12-2 W, 10-5

N. Western St. N. Western St.

Oral Roberts

Kansas State

Kansas State

Kansas State Oklahoma Iowa State

Iowa State

Iowa State

Pittsburg State Tennessee* Tennessee* Tennessee*

Wichita State Vanderbilt* Vanderbilt*

Vanderbilt* Kansas

Kentucky* Kentucky*

Kentucky* Southeast Mo. St.

SMS

Natchitoches, La. Natchitoches, La.

Fayetteville Springfield, Mo.

Fayetteville Fayetteville

Fayetteville Fayetteville

Fayetteville

Fayetteville Fayetteville

Fayetteville Fayetteville

Fayetteville Fayetteville

Fayetteville Fayetteville Fayetteville Fayetteville

Lawrence, Kan.

Lexington, Ky. Lexinaton, Kv.

Lexington, Ky. Fayetteville

2/17 W, 14-5 2/18 W, 10-5 2/20 W, 19-7 2/21 W, 6-0 2/23 W, 7-6 (I 2/23 W, 7-6 (I 2/24 W, 9-8 3/3 W, 12-2 3/10 W, 15-3 3/10 W, 15-3 3/15 L, 2-5 3/16 W, 6-3 3/17 W, 16-11 3/18 L, 3-8 3/23 L, 3-6 3/23 L, 3-6 3/23 L, 5-6 3/24 W, 7-5 3/26 W, 8-3

<i>погт ревгіуп</i>					
Date	Result	Opponent	Location		
2/10	W, 5-4	Missouri Southern	Fayetteville		
2/17	W, 12-10	Kansas	Fayetteville		
2/18	W, 8-2	Kansas	Fayetteville		
2/19	W, 8-6	Kansas	Fayetteville		
2/21	W, 10-1	Southwest Baptist	Fayetteville		
2/24	W, 8-5	Evansville	Fayetteville		
2/25	W, 6-5	Evansville	Fayetteville		
2/26	L, 2-3	Evansville	Fayetteville		
3/4 3/5	W, 9-7 W, 8-4	TCU TCU	Fayetteville		
3/5	W, 6-4 W, 3-2	TCU	Fayetteville Fayetteville		
3/8	W. 9-8	Central Missouri St	Favetteville		
3/10	W, 10-1	Southern Miss.	Hattiesburg, Miss.		
3/11	L, 3-4 (12)	Southern Miss.	Hattiesburg, Miss.		
3/12	W. 8-2	Southern Miss.	Hattiesburg, Miss.		
3/15	W. 7-4	Wisconsin-Osh Kosh	Fayetteville		
3/17	W, 5-4	Oregon State	San Jose, Calif.		
3/17	W, 10-3	Santa Clara	San Jose, Calif.		
3/18	W, 12-8	San Jose State	San Jose, Calif.		
3/19	W, 7-4	San Jose State	San Jose, Calif.		
3/20	L, 6-18	Oklahoma State	Stillwater, Okla.		
3/21	W, 7-0	Oral Roberts	Tulsa, Okla.		
3/22	L, 9-22	Oklahoma State	Fayetteville		
3/24	L, 0-7	Tennessee*	Knoxville, Tenn.		
3/25	L, 4-5 (12)	Tennessee*	Knoxville, Tenn.		
3/26	L, 4-5	Tennessee*	Knoxville, Tenn.		
3/29	W, 11-0	Northeastern (Okla.) St			
3/31 4/1	W, 10-7	Vanderbilt* Vanderbilt*	Fayetteville		
4/1	W, 15-5 L, 6-7 (10)	Vanderbilt*	Fayetteville Fayetteville		
4/4	W, 8-2 (11)	Oral Roberts	Tulsa, Okla.		
4/5	L, 1-5	Wichita State	Wichita, Kan.		
4/7	W, 5-4	Florida*	Favetteville		
4/8	W, 13-5	Florida*	Fayetteville		
4/9	L, 2-5	Florida*	Fayetteville		
4/12	W, 10-6	Southeast Mo. St.	Fayetteville		
4/14	L, 1-7	Auburn*	Auburn, Ala.		
4/15	L, 1-3	Auburn*	Auburn, Ala.		
4/16	L, 7-11	Auburn*	Auburn, Ala.		
4/21	L, 3-10	LSU*	Fayetteville		
4/23	L, 7-13	LSU*	Fayetteville		
4/23	W, 5-3	LSU*	Fayetteville		
4/25	L, 0-5	Oral Roberts	Tulsa, Okla.		
4/26	W, 9-1	Oral Roberts	Fayetteville		
4/28 4/29	W, 16-1 W, 10-9	Mississippi State* Mississippi State*	Fayetteville Fayetteville		
4/29	W, 10-9 W, 12-7	Mississippi State*	Fayetteville		
5/2	W, 5-2	Northwestern State	Fayetteville		
5/5	W, 12-4	Alabama*	Tuscaloosa, Ala.		
5/6	W, 9-3	Alabama*	Tuscaloosa, Ala.		
5/7	L. 4-7	Alabama*	Tuscaloosa, Ala.		
5/12	L, 1-3	Ole Miss*	Oxford, Miss.		
5/13	L, 2-11	Ole Miss*	Oxford, Miss.		
5/14	W, 5-4	Ole Miss*	Oxford, Miss.		
5/15	W, 1-0	Memphis	Memphis, Tenn.		
5/18	W, 5-2	Ole Miss!	Starkville, Miss.		
5/19	W, 5-2	Alabama!	Starkville, Miss.		
5/20	L, 7-8	Alabama!	Starkville, Miss.		
5/21	L, 6-7	LSU!	Starkville, Miss.		
5/27	L, 3-10	Stanford+	Wichita, Kan.		
5/28	L, 10-14	Texas Tech+	Wichita, Kan.		
1 - CEC	Game Wootorn Divisi	on Tournament			

^{1 -} SEC Western Division Tournament

1996 (39-20; 15-15 4th SEC West) Norm DeBriyn

Date	Result	Opponent	Location
2/7	W, 15-2	Missouri Southern	Fayetteville
2/10	W, 9-6	Texas-San Antonio	San Antonio, Texas
2/10	W, 10-7	Texas-San Antonio	San Antonio, Texas
2/11	W, 18-1	Texas-San Antonio	San Antonio, Texas
2/13	W, 11-9	Oklahoma City	Fayetteville
2/16	W, 13-6	N. Western St.	Natchitoches, La.

3/30 W. 3/31 L. 4/2 W. 4/5 L. 4/6 W. 4/7 L. 4/10 L. 4/13 W. 4/13 W. 4/14 L. 4/13 W. 4/14 W. 4/19 W. 4/20 L. 4/24 W. 4/27 W. 4/28 L. 5/10 W. 5/3 W. 5/1 L. 5/10 W. 5/3 W. 5/12 L. 5/12 L. 5/12 L. 6/14 L. 6/14 W. 1/14 W. 1/15 L. 1/15 L. 1/16 W. 1/16 W. 1/17 L. 1/16 W. 1/17 L. 1/18 W. 1/19	urnament Central II Reg P97 (36-2 N esult , 10-6 , 24-1 , 26-6 6-7 , 11-1 , 114-6 , 8-4	Oklahoma St.+ Southern Cal+	Fayetteville Fayetteville Fayetteville Oxford, Miss. Oxford, Miss. Oxford, Miss. Birmingham, Ala. Lubbock, Texas Lubbock, Texas CC West) Location Fayetteville Fayetteville Arlington, Texas Arlington, Texas Fayetteville Fayetteville Fayetteville Fayetteville Fayetteville Fayetteville
3/31 L. 4/22 W. 4/45 L. 4/6 W. 4/10 L. 4/13 W. 4/14 L. 4/16 W. 4/14 L. 4/16 W. 4/24 W. 4/26 L. 4/27 W. 4/28 L. 5/1 W. 5/3 W. 5/4 L. 5/10 W. 5/15 L. 5/10 W. 5/11 L. 5/22 L. 2/28 U. 2/22 W. 2/22 W. 2/22 W. 2/22 W. 2/22 W. 2/22 W. 2/28 W. 2/28 W. 2/28 W. 2/28 W. 2/28 W. 3/7 L. 3/9 L. 3/9 L. 3/9 L. 3/9 L. 3/10 W.	2-13 , 3-2 , 3-7 , 4-3 , 3-7 , 4-3 , 6-7 , 7-8 (10) , 9-2 , 9-6 , 2-4 , 4-1 , 4-2 , 3-2 , 4-11 , 4-9 , 18-5 , 6-8 , 6-2 , 6-10 , 7-3 , 3-7 , 2-3 , 18-4 , 2-3 , 18-4 , 8-3 , 5-7 , 5-5 , 5-15 , 8-3 , 8-3 , 8-3 , 8-3 , 8-3 , 18-4 , 10-6 , 2-4-1 , 11-1 , 2-6-6 , 2-4-1 , 11-1 , 14-6 , 18-4	South Carolina* Oral Roberts Georgia* Georgia* Georgia* Georgia* Oral Roberts Auburn* Auburn* Auburn* Missouri Southern LSU* LSU* LSU* LSU* LSU* LSU* LSU* LSU*	Fayetteville Tulsa, Okla, Athens, Ga. Athens, Ga. Athens, Ga. Athens, Ga. Athens, Ga. Tulsa, Okla. Fayetteville Fayetteville Fayetteville Baton Rouge, La. Baton Rouge, La. Baton Rouge, La. Sayetteville Starkville, Miss. Starkville, Aiss. Expetteville Fayetteville Fayetteville Fayetteville Fayetteville Arlington, Texas Fayetteville
4/2 W. 4/5 L. 4/6 W. 4/7 L. 4/10 L. 4/13 W. 4/13 W. 4/13 W. 4/14 L. 4/16 W. 4/20 L. 4/21 L. 4/21 L. 4/21 L. 4/21 L. 4/21 L. 4/22 W. 4/26 L. 5/3 W. 5/3 L. 5/4 L. 5/12 W. 6/12 V. 6/12	3-2 3-7 3-7 3-7 3-7 3-7 3-7 3-7 3-7 3-7 3-7	Oral Roberts Georgia* Georgia* Georgia* Georgia* Oral Roberts Auburn* Auburn* Missouri Southern LSU* LSU* LSU* LSU* Mississippi St.* Mississip	Tulsa, Okla, Athens, Ga. Athens, Ga. Athens, Ga. Athens, Ga. Athens, Ga. Tulsa, Okla, Fayetteville Fayetteville Fayetteville Baton Rouge, La. Baton Rouge, La. Baton Rouge, La. Fayetteville Starkville, Miss. Lostord, Miss. Oxford, Miss. Oxford, Miss. Oxford, Miss. Lubbock, Texas
4/5 L, 4/6 W, 4/7 L, 4/10 L, 4/13 W, 4/14 L, 4/19 W, 4/19 W, 4/20 L, 4/24 W, 4/27 W, 4/28 L, 5/3 W, 5/3 L, 5/5 L, 5/10 W, 5/15 L, 5/24 L, 5/25 L, 5/24 L, 5/24 L, 5/24 L, 5/25 L, 5/24 L, 5/24 L, 5/25 L, 5/24 L, 5/24 L, 5/25 L, 5/24 L, 5/24 L, 5/24 L, 5/25 L, 5/24 L, 5/24 L, 5/24 L, 5/25 L, 5/24 L, 5/24 L, 5/24 L, 5/24 L, 5/25 L, 5/27	3-7 ,4-3 6-7 7-8 (10) 9-2 9-6 2-4 4-1 9-7 1,18-5 6-8 6-1 6-8 6-1 1,18-5 6-1 1,18-1 1,1	Georgia* Georgia* Georgia* Georgia* Georgia* Oral Roberts Auburn* Auburn* Missouri Southern LSU* LSU* LSU* Oral Roberts Mississippi St.* Alabama* Alabama* Alabama* Ole Miss* Cole	Athens, Ga. Athens, Ga. Athens, Ga. Athens, Ga. Tulsa, Okla. Fayetteville Fayetteville Fayetteville Baton Rouge, La. Baton Rouge, La. Baton Rouge, La. Fayetteville Starkville, Miss. Starkville, Miss. Starkville, Miss. Starkville, Miss. Oxford, Miss. Oxford, Miss. Oxford, Miss. Oxford, Miss. Lubbock, Texas Lubbock, Texas Lubbock, Texas Lubbock, Texas Arlington, Texas Arlington, Texas Fayetteville
4/6 W. 4/17 L. 4/13 W. 4/14 L. 4/13 W. 4/14 L. 4/16 W. 4/14 L. 4/16 W. 4/20 L. 4/21 W. 4/26 L. 4/27 W. 4/28 L. 5/1 W. 5/3 W. 5/4 L. 5/1 U. 5/15 L. 5/10 W. 5/15 L. 5/24 L. 5/12 W. 5/15 L. 7/26 V. 7/27 W. 7/27 U. 7/27 U. 7/28 W. 7/28 W. 7/28 W. 7/29 W. 7/20 W. 7/2	,4-3 6-7 7-8 (10) 9-9-6 2-4 4-1 4-9 9-6 2-4 4-1 4-9 4-9 1-8-5 6-8 6-6-2 6-10 7-3 3-7 2-3 3-7 2-3 1,18-4 2-3 8-8-3 5-7 5-6 5-15 same urmament Central II Reg 097 (36-2 N esult 1,10-6 6-7 1,11-1 1,14-6 1,8-4	Georgia* Oral Roberts Auburn* Auburn* Auburn* Missouri Southern LSU* LSU* LSU* Oral Roberts Mississippi St.* Mississippi St.* Mississippi St.* Mississippi St.* Alabama* Alabama* Alabama* Alabama* Ole Miss* Ole Miss* Ole Miss* Ole Miss* Oral Roberts Mississippi St.* Alabama* Alabama* Alabama* Alabama* Alabama* Alabama* Ole Miss* Ole Miss* Ole Miss* Ole Miss* Ole Miss* Coll Miss* Ole Miss*	Athens, Ga. Athens, Ga. Athens, Ga. Tulsa, Okla. Fayetteville Fayetteville Fayetteville Fayetteville Baton Rouge, La. Baton Rouge, La. Baton Rouge, La. Sator Rouge, La. Sator Rouge, La. Fayetteville Starkville, Miss. Starkville Fayetteville Fayette
4/10 L. 4/13 W. 4/14 L. 4/18 W. 4/14 L. 4/19 W. 4/20 L. 4/24 W. 4/28 L. 5/1 W. 5/11 L. 5/10 W. 5/15 L. 5/10 W. 5/15 L. 5/10 W. 5/11 L. 5/10 W. 5/11 L. 5/24 L. 5/24 L. 5/24 L. 2/28 L. 2/28 L. 2/28 W. 2/22 W. 2/22 W. 2/22 W. 2/28 W. 2/28 W. 2/28 W. 3/7 L. 3/9 L. 3/9 L. 3/9 L. 3/10 W. 3/1	7-8 (10) 9-2 9-6 9-6 2-4 4-1 4-9 3-2 4-11 4-9 1,18-5 6-8 6-6-2 6-10 7-7-3 3-7 2-3 1,18-4 2-3 8-3 5-7 5-6 5-15 5-6 5-15 5-6 8-8 8-3 8-3 8-3 8-3 8-3 8-3 8-3 8-3 8-3	Oral Roberts Auburn* Auburn* Auburn* Auburn* Auburn* Missouri Southern LSU* LSU* Oral Roberts Mississippi St.* Mississippi St.* Mississippi St.* Mississippi St.* Mississippi St.* Alabama* Alabama* Alabama* Alabama* Ole Miss* Ole Miss* Ole Miss* Ole Miss* Ole Miss* Contact Alabama* Alabama* Alabama* Alabama* Alabama* Alabama* Alabama* Ole Miss* Ole Miss* Ole Miss* Ole Miss* Ole Miss* Contact Alabama* Alabama* Alabama* Alabama* Alabama* Alabama* Alabama* Alabama* Ole Miss* Ole Miss* Contact Alabama* Contact Alabama* Alaba	Tulsa, Okla, Fayetteville Fayetteville Fayetteville Fayetteville Fayetteville Baton Rouge, La. Baton Rouge, La. Baton Rouge, La. Fayetteville Starkville, Miss. Oxford, Miss. Oxford, Miss. Oxford, Miss. Oxford, Miss. Lubbock, Texas Lubbock, Texas Lubbock, Texas Lubbock, Texas Arlington, Texas Arlington, Texas Arlington, Texas Fayetteville
4/13 W 4/13 W 4/14 L 4/16 W 4/19 W 4/20 L 4/21 L 4/21 L 5/1 W 5/3 W 5/3 W 5/3 L 5/12 W 5/12 W 5/12 W 5/15 L 5/12 W 6/12 W 1/24 L 6/14 W 1/25 L 1/24 W 1/26 L 1/27 W	9-2 (9-6) (9	Auburn* Auburn* Auburn* Missouri Southern LSU* LSU* LSU* LSU* LSU* LSU* Mississippi St.* Mi	Fayetteville Fayetteville Fayetteville Fayetteville Fayetteville Baton Rouge, La. Baton Rouge, La. Baton Rouge, La. Fayetteville Starkville, Miss. Starkville, Miss. Starkville, Miss. Fayetteville Arlington, Texas Arlington, Texas Fayetteville
4/13 W 4/13 W 4/14 L 4/16 W 4/19 W 4/20 L 4/21 L 4/21 L 5/1 W 5/3 W 5/3 W 5/3 L 5/12 W 5/12 W 5/12 W 5/15 L 5/12 W 6/12 W 1/24 L 6/14 W 1/25 L 1/24 W 1/26 L 1/27 W	9-2 (9-6) (9	Auburn* Auburn* Missouri Southern LSU* LSU* LSU* Oral Roberts Mississippi St.* Mississippi St.* Mississippi St.* Mississippi St.* Mississippi St.* Alabama* Alabama* Alabama* Ole Miss* Ole Miss* Ole Miss* Outhern Cal+ ** ** ** ** ** ** ** ** ** ** ** ** *	Fayetteville Fayetteville Fayetteville Baton Rouge, La. Baton Rouge, La. Baton Rouge, La. Fayetteville Starkville, Miss. Starkville, Miss. Starkville, Miss. Starkville, Miss. Starkville, Fayetteville Fayetteville Fayetteville Fayetteville Fayetteville Fayetteville Ardrd, Miss. Oxford, Miss. Oxford, Miss. Lubbock, Texas Lubbock, Texas Lubbock, Texas Lubbock, Texas Fayetteville
4/13 W, 4/14 L, 4/16 W, 4/19 W, 4/20 L, 4/21 L, 5/10 W, 5/3 W, 5/5 L, 5/10 W, 5/15 L, 5/15 L, 5/15 L, 5/124 L, 4/24 L, 4/27 W, 4/28 L, 5/24 L, 4/27 W, 4/28 L, 5/24 L, 4/27 W, 4/2/2 W, 2/15 L, 5/23 L, 2/28 W, 2/16 W, 2/16 W, 2/16 W, 2/16 W, 2/16 W, 2/17 W, 2/18 W, 2/18 W, 2/18 W, 2/18 W, 2/18 W, 2/19 W, 2/22 W, 2/28 W, 2/28 L, 3/9 L, 3/9 L, 3/9 L, 3/9 L, 3/9 L, 3/10 W, 3/1	2-4 ,4-2 ,3-2 ,4-11 ,4-9 ,18-5 ,6-2 ,6-2 ,6-2 ,7-3 ,9-3 ,3-7 ,2-3 ,18-4 ,18-4 ,2-3 ,8-3 ,5-7 ,5-15 ,5-15 ,8-3 ,9-1 ,10-6 ,2-4-1 ,10-6 ,1	Auburn* Missouri Southern LSU* LSU* LSU* USU* Oral Roberts Mississippi St.* Ole Miss* Ole Miss* Vole Miss* Vole Miss* Vole Miss* Vole Miss* Vole Miss* Mississippi St.* Vole Miss*	Fayetteville Fayetteville Fayetteville Baton Rouge, La. Baton Rouge, La. Baton Rouge, La. Fayetteville Starkville, Miss. Starkville, Miss. Starkville, Miss. Starkville, Miss. Starkville, Fayetteville Fayetteville Fayetteville Fayetteville Fayetteville Fayetteville Ardrd, Miss. Oxford, Miss. Oxford, Miss. Lubbock, Texas Lubbock, Texas Lubbock, Texas Lubbock, Texas Fayetteville
4/14 L, 4/16 W, 4/20 L, 4/21 L, 4/24 W, 4/26 L, 4/27 W, 4/28 L, 5/1 W, 5/15 L, 5/10 W, 5/15 L, 5/10 W, 5/15 L, 5/10 W, 5/15 L, 5/10 W, 5/15 L, 5/23 L, 5/24 L, 5/23 L, 1 - SEC GG 1 - SEC GG 1 - SEC GG 2/11 W, 2/15 L, 2/16 W, 2/2 W, 3/7 L, 3/9 L, 3/9 L, 3/9 L, 3/10 W, 3/1	2-4 ,4-2 ,3-2 ,4-11 ,4-9 ,18-5 ,6-2 ,6-2 ,6-2 ,7-3 ,9-3 ,3-7 ,2-3 ,18-4 ,18-4 ,2-3 ,8-3 ,5-7 ,5-15 ,5-15 ,8-3 ,9-1 ,10-6 ,2-4-1 ,10-6 ,1	Missouri Southern LSU* LSU* LSU* LSU* USU* Oral Roberts Mississippi St.* Mississippi St.* Mississippi St.* Mississippi St.* Mississippi St.* Alabama* Alabama* Alabama* Ole Miss* Ole Miss	Fayetteville Baton Rouge, La. Baton Rouge, La. Baton Rouge, La. Fayetteville Starkville, Miss. Starkville, Miss. Starkville, Miss. Fayetteville Airond, Miss. District, Miss. Oxford, Miss. District, Miss. District, Exas Lubbock, Texas Lubbock, Texas Lubbock, Texas Lubbock, Texas Arlington, Texas Arlington, Texas Arlington, Texas Fayetteville
4/16 W, 4/19 W, 4/20 L, 4/21 L, 4/21 L, 4/26 L, 4/27 W, 4/26 E, 5/1 W, 5/3 W, 5/3 L, 5/24 L, 5/15 L, 5/12 W, 5/15 L, 5/15 L, 5/15 L, 5/23 L, 5/24 L, 6/27 W, 2/15 L, 2/16 W, 2/15 L, 2/18 W, 2	.4-2 .3-2 .4-11 .4-9 .18-5 .6-8 .6-12 .6-12 .6-12 .6-12 .6-12 .6-13 .3-7 .2-3 .3-7 .2-3 .3-7 .2-3 .3-7 .2-3 .8-3 .5-7 .5-6 .5-15 .5-15 .5-15 .5-15 .5-15 .5-16 .7-3 .7-3 .7-3 .7-3 .7-3 .7-3 .7-3 .7-3	LSU* LSU* LSU* LSU* Oral Roberts Mississippi St.* Alabama* Alabama* Alabama* Ole Miss* Ole Miss* Ole Miss* Ole Miss* Colt Miss* Colt Miss* Ole Miss* Monal Or, 15-14 5th SE Iorm DeBriyn Opponent Louisiana-Monroe Missouri Southern Lowa Missour	Fayetteville Baton Rouge, La. Baton Rouge, La. Baton Rouge, La. Fayetteville Starkville, Miss. Starkville, Miss. Starkville, Miss. Fayetteville Airond, Miss. District, Miss. Oxford, Miss. District, Miss. District, Exas Lubbock, Texas Lubbock, Texas Lubbock, Texas Lubbock, Texas Arlington, Texas Arlington, Texas Arlington, Texas Fayetteville
4/19 W 4/20 L, 4/24 W 4/21 L, 4/24 W 4/26 L, 4/27 L, 5/10 W 5/3 W 5/3 L, 5/15 L, 5/10 W 5/3 L, 5/12 L, 5/12 L, 5/12 L, 5/12 L, 5/12 L, 5/12 L, 5/13 L, 5/12 L,	3-2 44-11 4-9 1,18-5 6-6-8 6-8 6-6-2 6-10 7,7-3 3-7 2-3 1,18-4 2-3 8-3 5-7 5-6 5-15 ame urnament Central II Reg N N esult 1,10-6 1,24-1 2,6-6 6-7 1,11-1 1,14-6 1,8-4	LSU* LSU* USU* Oral Roberts Mississippi St.* Mississippi St.* Mississippi St.* Northeastern (Okla.) St Alabama* Alabama* Alabama* Ole Miss* Ole Miss* Kentucky! Oklahoma St.+ Southern Cal+ 100; 15-14 5th SE Form DeBriyn Opponent Louisiana-Monroe Missouri Southern Iowa Missouri Missour	Baton Rouge, La. Baton Rouge, La. Fayetteville Starkville, Miss. Starkville, Miss. Starkville, Miss. Starkville, Miss. Fayetteville Coxford, Miss. Suford, Miss. Suford, Miss. Birmingham, Ala. Lubbock, Texas Lubbock, Texas Lubbock, Texas Fayetteville
4/21 L, 4/24 W, 4/26 L, 5/1 W, 5/3 W, 5/3 L, 5/10 W, 5/15 L, 5/10 L, 5/12 M, 5/12 M, 6/16 L, 6/17 L, 6	4-9 (18-5 (6-8 (6-2 (6-10 (18-5 (18-	LSU* Oral Roberts Mississippi St.* Alabama* Alabama* Alabama* Ole Miss* Ole Miss* Ole Miss* Ole Miss* Ole Miss* Ole Miss* Mindal Mississippi St.* M	Baton Rouge, La. Fayetteville Starkville, Miss. Starkville, Miss. Starkville, Miss. Fayetteville Fayetteville Fayetteville Fayetteville Fayetteville Fayetteville Fayetteville Oxford, Miss. Oxford, Miss. Birmingham, Ala. Lubbock, Texas Lubbock, Texas Lubbock, Texas Lubbock, Texas Fayetteville
4/24 W, 4/26 L, 4/27 W, 4/28 L, 5/1 W, 5/15 L, 5/10 W, 5/15 L, 5/10 W, 5/15 L, 5/24 L, 8/27 W, 4/28 L, 4/28 W,	, 18-5 6-8 6-6-2 6-10 , 7-3 , 9-3 3-7 2-3 , 18-4 2-3 5-7 5-6 5-15 5-8 8-3 997 (36-2 N 097 (36-2 1, 10-6 1, 24-1 1, 10-6 1, 24-1 1, 10-6 1, 24-1 1, 14-6 1, 14-	Oral Roberts Mississippi St.* Mississippi St.* Mississippi St.* Mississippi St.* Mississippi St.* Mississippi St.* Alabama* Alabama* Ole Miss* Ole Miss* Ole Miss* Kentucky! Oklahoma St.+ Southern Cal+ Or, 15-14 5th SE Jorm DeBriyn Opponent Louisiana-Monroe Missouri Southern Iowa Kansas State Texas-Arlington Oklahoma City Texas-San Antonio	Baton Rouge, La. Fayetteville Starkville, Miss. Starkville, Miss. Starkville, Miss. Fayetteville Fayetteville Fayetteville Fayetteville Fayetteville Fayetteville Fayetteville Oxford, Miss. Oxford, Miss. Birmingham, Ala. Lubbock, Texas Lubbock, Texas Lubbock, Texas Lubbock, Texas Fayetteville
4/24 W, 4/26 L, 4/27 W, 4/28 L, 5/1 W, 5/1 L, 5/10 W, 5/15 L, 5/10 W, 5/15 L, 5/10 W, 5/15 L, 5/23 L, 5/24 L, 5/24 L, 5/24 L, 5/24 L, 2/26 W, 2/22 W, 2/23 L, 3/4 W, 3/7 L, 3/9 L, 3/10 W, 3/10	6-8 ,6-2 6-10 7-3 3-7 2-3 3-7 2-3 3-7 2-3 1,8-4 2-3 1,8-3 5-7 5-6 5-15 3me urnament Central II Reg 097 (36-2 N 10-6 1,24-1 1,26-6 6-7 1,11-1 1,14-6 1,8-4	Mississippi St.* Mississippi St.* Mississippi St.* Northeastern (Okla.) St. Alabama* Alabama* Alabama* Ole Miss* Ole	Fayetteville, Miss. Starkville, Miss. Starkville, Miss. Starkville, Miss. Starkville, Miss. Fayetteville Fayetteville Fayetteville Oxford, Miss. Oxford, Miss. Oxford, Miss. Lubbock, Texas Lubbock, Texas Lubbock, Texas Fayetteville
4/27 W, 4/28 L, 5/1 W, 5/3 W, 5/3 L, 5/5 L, 5/10 W, 5/13 L, 5/12 W, 5/15 L, 5/12 W, 1/5/12 W, 1/5/12 W, 1/5/12 W, 1/5/12 W, 1/14 W, 1/15 L, 1/16 W, 1/16 W, 1/16 W, 1/17 L, 1/18 W, 1/19 W, 1/17 L, 1/18 W, 1/19 W, 1/17 L, 1/18 W, 1/19 W, 1/	, 6-2 6-10 7-3 9-3 3-7 2-3 1,8-4 2-3 1,8-3 5-7 5-6 5-15 5-6 5-15 5-10 7-10 7-10 8-3 8-3 8-3 8-7 8-3 8-7 8-7 8-7 8-7 8-7 8-7 8-7 8-7	Mississippi St.* Alabama* Alabama* Alabama* Ole Miss* Ole Miss* Ole Miss* Ole Miss* Southern Cal+ Mississippi St.* Mississipp	Starkville, Miss. Starkville, Miss. Fayetteville Fayetteville Fayetteville Fayetteville Fayetteville Oxford, Miss. Oxford, Miss. Oxford, Miss. Birmingham, Ala. Lubbock, Texas Lubbock, Texas Lubbock, Texas CC West) Location Fayetteville
4/28 L, 5/1 W, 5/3 W, 5/4 L, 5/5 L, 5/10 W, 5/15 L, 5/10 W, 5/15 L, 5/23 L, 5/24 L, 5/24 L, 1- SEC GG 1 - SEC GG 1 - SEC GG 2/14 W, 2/15 L, 2/16 W, 2/11 W, 2/12 W, 2/22 W, 2/23 L, 2/28 W, 2/23 L, 3/3 W, 3/7 L, 3/9 L, 3/9 L, 3/9 L, 3/10 W,	6-10 ,7-3 ,9-3 ,3-7 2-3 ,18-4 2-3 ,18-4 2-3 5-7 5-6 5-15 5-8 5-16 10-6 10-6 10-6 10-6 10-6 10-6 10-6 1	Mississippi St.* Northeastern (Okla.) St Alabama* Alabama* Ole Miss* Ole Miss* Ole Miss* Kentucky! Oklahoma St.+ Southern Cal+ Vional Opponent Louisiana-Monroe Missouri Southern Iowa Missouri Southern Iowa Oklahoma St.+ Southern Cal+ Corn DeBriyn Opponent Coustana-Monroe Missouri Southern Iowa Oklahoma City Texas-San Antonio	Starkville, Miss. Fayetteville Fayetteville Fayetteville Coxford, Miss. Oxford, Miss. Oxford, Miss. Oxford, Miss. Dxford, Miss. Oxford, Miss.
4/28 L, 5/1 W, 5/3 W, 5/4 L, 5/5 L, 5/10 W, 5/15 L, 5/10 W, 5/15 L, 5/23 L, 5/24 L, 5/24 L, 1- SEC GG 1 - SEC GG 1 - SEC GG 2/14 W, 2/15 L, 2/16 W, 2/11 W, 2/12 W, 2/22 W, 2/23 L, 2/28 W, 2/23 L, 3/3 W, 3/7 L, 3/9 L, 3/9 L, 3/9 L, 3/10 W,	7.73 9.9-3 3.7 2-3 1,18-4 2-3 2,8-3 5-6 5-15 5-6 5-16 5-15 997 (36-2 N esult 1,10-6 2,24-1 2,26-6 6-7 1,11-1 1,4-6 1,4-6 1,4-6	Northeastern (Okla.) St Alabama* Alabama* Ole Miss* Ole Miss* Ole Miss* Kentucky! Oklahoma St.+ Southern Cal+ Alabama* Or, 15-14 5th SE Form DeBriyn Opponent Louisiana-Monroe Missouri Southern Iowa Kansas State Texas-Arlington Oklahoma City Texas-San Antonio	Fayetteville Fayetteville Fayetteville Fayetteville Fayetteville Oxford, Miss. Oxford, Miss. Sirmingham, Ala. Lubbock, Texas
5/3 W, 5/4 L, 5/10 W, 5/15 L, 5/10 W, 5/15 L, 5/12 L, 5/12 L, 5/24 L, 1-5/24 L, 1-5/24 L, 1-SEC Go 1NCAA 19 Date R, 2/9 W, 2/11 W, 2/16 W, 2/16 W, 2/16 W, 2/18 W, 2/12 W, 2/28 W, 2/29 W, 2/29 W, 2/29 W, 2/20 W, 2/20 W, 2/20 W, 2/20 W, 2/21 W, 2/20 W, 2/21 W, 2/22 W, 2/22 W, 2/23 L, 2/28 W, 2/23 L, 2/28 W, 2/20 W,	9-93 3-7 2-23 1,18-4 2-2-3 8-8-3 5-7 5-6 5-15 5-16 5-16 Central II Reg N N 0-997 (36-2 N 1,10-6 1,24-1 1,10-6 1,24-1 1,11-1 1,14-6 1,8-4	Alabama* Alabama* Alabama* Ole Miss* Ole Miss* Ole Miss* Kentucky! Oklahoma St.+ Southern Cal+ sional O; 15-14 5th SE form DeBriyn Opponent Louisiana-Monroe Missouri Southern lowa Kansas State Texas-Arlington Oklahoma City Texas-San Antonio	Fayetteville Fayetteville Fayetteville Oxford, Miss. Oxford, Miss. Oxford, Miss. Birmingham, Ala. Lubbock, Texas Lubbock, Texas CC West) Location Fayetteville Fayetteville Arlington, Texas Arlington, Texas Fayetteville Fayetteville Fayetteville Fayetteville Fayetteville Fayetteville
5/4 L, 5/5 L, 5/10 W, 5/11 L, 5/13 L, 5/15 L, 5/15 L, 5/24 L, 6/24 L,	3-7 2-3 1,18-4 2-3 5-7 5-6 5-15 3-7 5-7 5-6 5-15 3-7 997 (36-2 N 10-6 1,24-1 1,10-6 1,24-1 1,11-1 1,14-6 1,14-6 1,14-6 1,14-6 1,14-6	Alabama* Alabama* Ole Miss* Ole Miss* Ole Miss* Kentucky! Oklahoma St.+ Southern Cal+ Olorinal Opponent Louisiana-Monroe Missouri Southern Iowa Example Missouri Southern Iowa Change Missouri Misso	Fayetteville Fayetteville Oxford, Miss. Oxford, Miss. Oxford, Miss. Birmingham, Ala. Lubbock, Texas Lubbock, Texas Lubbock, Texas Fayetteville
5/5 L, 5/10 W, 5/11 L, 5/12 W, 5/13 L, 5/23 L, 5/24 L, 5/24 L,	2-3 , 18-4 2-2-3 , 8-3 5-7 5-6 5-15 5-6 5-15 5-6 2-7 17 18-2 1997 (36-2 N 8-2 1997 (36-2 N 10-6 1, 24-1 1, 26-6 1, 26-	Alabama* Ole Miss* Ole Miss* Ole Miss* Kentucky! Oklahoma St.+ Southern Cal+ O; 15-14 5th SE Corm DeBriyn Opponent Louisiana-Monroe Missouri Southern lowa Kansas State Texas-Arlington Oklahoma City Texas-San Antonio	Fayetteville Oxford, Miss. Oxford, Miss. Oxford, Miss. Sirmingham, Ala. Lubbock, Texas
5/5 L, 5/10 W, 5/11 L, 5/12 W, 5/13 L, 5/23 L, 5/24 L, 5/24 L,	2-3 , 18-4 2-2-3 , 8-3 5-7 5-6 5-15 5-6 5-15 5-6 2-7 17 18-2 1997 (36-2 N 8-2 1997 (36-2 N 10-6 1, 24-1 1, 26-6 1, 26-	Ole Miss* Ole Miss* Ole Miss* Ole Miss* Kentucky! Oklahoma St.+ Southern Cal+ Or, 15-14 5th SE Iorm DeBriyn Opponent Louisiana-Monroe Missouri Southern Iowa Texas-Arlington Oklahoma City Texas-San Antonio	Oxford, Miss. Oxford, Miss. Oxford, Miss. Oxford, Miss. Birmingham, Ala. Lubbock, Texas Lubbock, Texas Lubbock, Texas CC West) Location Fayetteville Fayetteville Arlington, Texas Arlington, Texas Fayetteville Fayetteville Fayetteville Fayetteville
5/11 L, 5/12 W, 5/15 L, 5/23 L, 5/23 L, 5/23 L, 18 - SEC To + - SEC To + - NCAA 19 Date R, 2/9 W, 2/14 W, 2/15 L, 2/14 W, 2/15 L, 2/16 W, 2/19 W, 2/22 W, 2/23 L, 3/4 W, 3/7 L, 3/8 L, 3/9 L, 3/9 L, 3/9 L, 3/10 W, 3/10 W, 3/10 W, 3/10 W, 3/10 M, 3/10 W, 3/10 M,	2-3 1, 8-3 5-7 5-6 5-15 5-8 5-15 5-16 5-17 Meant of the properties of the p	Ole Miss* Ole Miss* Kentucky! Oklahoma St.+ Southern Cal+ 10; 15-14 5th SE Corm DeBriyn Opponent Louisiana-Monroe Missouri Southern Iowa Kansas State Texas-Arlington Oklahoma City Texas-San Antonio	Oxford, Miss. Oxford, Miss. Oxford, Miss. Birmingham, Ala. Lubbock, Texas Lubbock, Texas Lubbock, Texas Lybbock, Texas Lybbock
5/12 W, 5/23 L, 5/24 L, 5/24 L, 5/24 L, 1- SEC 50 + - NCAA 19 Date R 2/9 W, 2/11 W, 2/15 L, 2/16 W, 2/15 L, 2/16 W, 2/15 L, 2/18 W, 2/22 W, 2/23 L, 2/28 W, 2/28 W, 2/23 L, 3/9 J, 3/14 W, 3/10 M, 3/10 W, 3/10 M, 3	, 8-3 5-7 5-6 5-15 5-15 5-16 5-15 ame urnament Central II Reg 997 (36-2 N esult 1,10-6 2,24-1 2,26-6 6-7 1,11-1 1,14-6 8,8-4	Ole Miss* Kentucky! Oklahoma St.+ Southern Cal+ **Touthern Cal+ **Touthe	Oxford, Miss. Birmigham, Ala. Lubbock, Texas Lubbock, Texas Lubbock, Texas CC West) Location Fayetteville Arlington, Texas Arlington, Texas Fayetteville Fayetteville Fayetteville Fayetteville
5/15 L, 5/23 L, 5/24 L, *- SEC 36 !-	5-7 5-6 5-15 ame urnament Central II Reg 997 (36-2 N esult 10-6 24-1 26-6 6-7 11-1 14-6 8-8	Kentucky! Oklahoma St.+ Southern Cal+ IO; 15-14 5th SE IORM DeBriyn Opponent Louisiana-Monroe Missouri Southern Iowa Kansas State Texas-Arlington Oklahoma City Texas-San Antonio	Birmingham, Ala. Lubbock, Texas Lubbock, Texas CC West) Location Fayetteville Fayetteville Arlington, Texas Arlington, Texas Fayetteville Fayetteville Fayetteville Fayetteville
5/23 L, 5/24 L,	5-6 5-15 ame urnament Central II Reg 997 (36-2 N esult 1,10-6 1,24-1 2,6-6 6-7 1,11-1 1,14-6 8-4	Oklahoma St.+ Southern Cal+ sional O; 15-14 5th SE form DeBriyn Opponent Louisiana-Monroe Missouri Southern Iowa Kansas State Texas-Arlington Oklahoma City Texas-San Antonio	Birmingham, Ala. Lubbock, Texas Lubbock, Texas CC West) Location Fayetteville Fayetteville Arlington, Texas Arlington, Texas Fayetteville Fayetteville Fayetteville Fayetteville
5/23 L, 5/24 L,	5-6 5-15 ame urnament Central II Reg 997 (36-2 N esult 1,10-6 1,24-1 2,6-6 6-7 1,11-1 1,14-6 8-4	Oklahoma St.+ Southern Cal+ sional O; 15-14 5th SE form DeBriyn Opponent Louisiana-Monroe Missouri Southern Iowa Kansas State Texas-Arlington Oklahoma City Texas-San Antonio	Lubbock, Texas Lubbock, Texas CC West) Location Fayetteville Arlington, Texas Arlington, Texas Fayetteville Fayetteville Fayetteville
*- SEC GE!- SEC TOI+- NCAA 19 Date R. 2/9 W. 2/14 W. 2/15 L. 2/16 W. 2/19 W. 2/12 W. 2/123 L. 2/28 W. 2/23 L. 3/9 L. 3/9 L. 3/9 L. 3/9 L. 3/9 L. 3/9 L. 3/14 W. 3/10 W. 3/10 W. 3/14 W. 3/10 W. 3/14 W. 3/10	esult 11-6 1	CO; 15-14 5th SE FORM DEBRIYN Opponent Louisiana-Monroe Missouri Southern Iowa Kansas State Texas-Arlington Oklahoma City Texas-San Antonio	Lubbock, Texas CC West) Location Fayetteville Arlington, Texas Arlington, Texas Fayetteville Fayetteville
* - SEC Ge ! - SEC To + - NCAA 19 Date R- 2/9 W 2/14 W, 2/14 W, 2/15 L, 2/16 W, 2/19 W, 2/12 W, 2/23 L, 2/28 W, 2/23 L, 3/4 W, 3/8 L, 3/9 L, 3/10 W, 3/10 W, 3/10 W,	esult 11-6 1	O; 15-14 5th SE lorm DeBriyn Opponent Louisiana-Monroe Missouri Southern Iowa Kansas State Texas-Arlington Oklahoma City Texas-San Antonio	Location Fayetteville Fayetteville Arlington, Texas Arlington, Texas Arlington, Texas Fayetteville Fayetteville
19 Date R. 2/19 W. 2/11 W. 2/14 W. 2/16 W. 2/19 W. 2/12 W. 2/23 L. 2/23 L. 2/28 W. 2/23 L. 3/4 W. 3/9 L. 3/9 L. 3/9 L. 3/14 W. 3/14 W	Central II Reg P97 (36-2 N esult , 10-6 , 24-1 , 26-6 6-7 , 11-1 , 114-6 , 8-4	O; 15-14 5th SE lorm DeBriyn Opponent Louisiana-Monroe Missouri Southern Iowa Kansas State Texas-Arlington Oklahoma City Texas-San Antonio	Location Fayetteville Fayetteville Arlington, Texas Arlington, Texas Fayetteville Fayetteville
2/9 W, 2/11 W, 2/14 W, 2/15 L, 2/16 W, 2/19 W, 2/22 W, 2/22 W, 2/28 W, 2/28 L, 3/4 W, 3/7 L, 3/8 L, 3/9 L, 3/14 W, 3/14 W, 3/14 W, 3/14 W, 2/14 W, 2/1	, 10-6 , 24-1 , 26-6 , 6-7 , 11-1 , 14-6 , 8-4	Louisiana-Monroe Missouri Southern Iowa Kansas State Texas-Arlington Oklahoma City Texas-San Antonio	Fayetteville Fayetteville Arlington, Texas Arlington, Texas Arlington, Texas Fayetteville Fayetteville
2/9 W, 2/11 W, 2/14 W, 2/15 L, 2/16 W, 2/19 W, 2/22 W, 2/22 W, 2/28 W, 2/28 L, 3/4 W, 3/7 L, 3/8 L, 3/9 L, 3/14 W, 3/14 W, 3/14 W, 3/14 W, 2/14 W, 2/1	, 10-6 , 24-1 , 26-6 , 6-7 , 11-1 , 14-6 , 8-4	Louisiana-Monroe Missouri Southern Iowa Kansas State Texas-Arlington Oklahoma City Texas-San Antonio	Fayetteville Fayetteville Arlington, Texas Arlington, Texas Arlington, Texas Fayetteville Fayetteville
2/11 W, 2/14 W, 2/15 L, 2/16 W, 2/29 W, 2/22 W, 2/22 W, 2/28 L, 3/4 W, 3/7 L, 3/9 L, 3/9 L, 3/14 W, 3/14 W, 3/14 W, 3/14 W, 2/14 W, 2/	, 24-1 , 26-6 , 6-7 , 11-1 , 14-6 , 8-4	Missouri Southern Iowa Kansas State Texas-Arlington Oklahoma City Texas-San Antonio	Fayetteville Arlington, Texas Arlington, Texas Arlington, Texas Fayetteville Fayetteville
2/14 W, 2/15 L, 2/16 W, 2/19 W, 2/22 W, 2/23 L, 2/28 W, 2/28 L, 3/4 W, 3/7 L, 3/8 L, 3/10 W, 3/10 W, 3/14 W, 3/14 W, 3/14 W, 3/14 W,	, 26-6 , 6-7 , 11-1 , 14-6 , 8-4	lowa Kansas State Texas-Arlington Oklahoma City Texas-San Antonio	Arlington, Texas Arlington, Texas Arlington, Texas Fayetteville Fayetteville
2/15 L, 2/16 W, 2/19 W, 2/22 W, 2/22 L, 2/28 L, 3/4 W, 3/7 L, 3/8 L, 3/10 W, 3/14 W,	, 6-7 , 11-1 , 14-6 , 8-4	Texas-Arlington Oklahoma City Texas-San Antonio	Arlington, Texas Arlington, Texas Fayetteville Fayetteville
2/19 W, 2/22 W, 2/22 W, 2/23 L, 2/28 W, 2/28 L, 3/4 W, 3/7 L, 3/8 L, 3/9 L, 3/10 W, 3/14 W,	, 14-6 , 8-4	Oklahoma City Texas-San Antonio	Arlington, Texas Fayetteville Fayetteville
2/19 W, 2/22 W, 2/22 W, 2/23 L, 2/28 W, 2/28 L, 3/4 W, 3/7 L, 3/8 L, 3/9 L, 3/10 W, 3/14 W,	, 14-6 , 8-4	Texas-San Antonio	Fayetteville Fayetteville
2/22 W, 2/23 L, 2/28 W, 2/28 L, 3/4 W, 3/7 L, 3/8 L, 3/9 L, 3/10 W, 3/14 W,	, 8-4	Texas-San Antonio	Fayetteville
2/23 L, 2/28 W, 2/28 L, 3/4 W, 3/7 L, 3/8 L, 3/9 L, 3/10 W, 3/14 W,		Texas-San Antonio	
2/28 W, 2/28 L, 3/4 W, 3/7 L, 3/8 L, 3/9 L, 3/10 W, 3/14 W,	, 13-5		Fayetteville
2/28 L, 3/4 W, 3/7 L, 3/8 L, 3/9 L, 3/10 W, 3/14 W,	2-7	Texas-San Antonio	Fayetteville
3/4 W, 3/7 L, 3/8 L, 3/9 L, 3/10 W, 3/14 W,	, 6-4	Navy	Millington, Texas
3/7 L, 3/8 L, 3/9 L, 3/10 W, 3/14 W,	5-8	Notre Dame	Millington, Texas
3/8 L, 3/9 L, 3/10 W, 3/14 W,	, 22-6	Central Mo. State	Fayetteville
3/9 L, 3/10 W, 3/14 W,	3-5	Tennessee*	Knoxville, Tenn.
3/10 W, 3/14 W,	10-13	Tennessee*	Knoxville, Tenn.
3/14 W	12-13	Tennessee*	Knoxville, Tenn.
	, 21-11	Iowa State	Fayetteville
3/15 L,	, 13-4	Vanderbilt*	Nashville, Tenn.
	10-13 (12)	Vanderbilt*	Nashville, Tenn.
PA.			and the same of th
WHAT THE PARTY OF		UNSAS	



Norm DeBriyn accepting the 1999 SEC Championship trophy after his Razorbacks posted a 22-8 record in conference play for their first SEC crown

W,	18-5	
14/	0_E	

3/16	W, 18-5	Vanderbilt*	Nashville, Tenn.
3/18	W, 8-5	Kansas	Fayetteville
3/19	L, 2-8	Kansas	Fayetteville
3/21	L, 5-11	Kentucky*	Fayetteville
3/22	W, 9-8(10)	Kentucky*	Fayetteville
3/23	W, 11-4	Kentucky*	Fayetteville
3/25	W, 5-4	Northwestern State	Fayetteville
3/26	W, 13-8	Northwestern State	Fayetteville
3/28	W, 11-8	South Carolina*	Columbia, S.C.
3/29	L, 9-14	South Carolina*	Columbia, S.C.
3/30	W, 30-7	South Carolina*	Columbia, S.C.
4/1	W, 4-3	Missouri	Fayetteville
4/2	W, 12-8	Missouri Southern	Fayetteville
4/5	W, 11-2	Georgia*	Fayetteville
4/5	W, 15-6	Georgia*	Fayetteville
4/6	W, 17-8	Georgia*	Fayetteville
4/9	W, 8-0	Louisiana Tech	Fayetteville
4/9	W, 3-2	Louisiana Tech	Fayetteville
4/11	W, 14-13 (10)	Ole Miss*	Fayetteville
4/12	W, 12-7	Ole Miss*	Fayetteville
4/13	W, 8-6	Ole Miss*	Fayetteville
4/15	W, 8-6	Missouri	Columbia, Mo.
4/16	W, 24-3	Northeastern St.	Fayetteville
4/18	L, 4-11	Auburn*	Auburn, Ala.
4/19	W, 9-5	Auburn*	Auburn, Ala.
4/20	L, 3-12	Auburn*	Auburn, Ala.
4/22	W, 11-6	Oral Roberts	Tulsa, Okla.
4/23	W, 15-5	Oral Roberts	Fayetteville
4/25	L, 10-11	Alabama*	Tuscaloosa, Ala.
4/26	L, 2-13	Alabama*	Tuscaloosa, Ala.
4/29	L, 7-9 (10)	Wichita State	Wichita, Kan.
5/2	L, 8-13	LSU*	Fayetteville
5/3	L, 5-11	LSU*	Fayetteville
5/4	W, 16-1	LSU*	Fayetteville
5/9	W, 8-5	Mississippi State*	Fayetteville
5/10	L, 5-13	Mississippi State*	Fayetteville
5/11	L, 10-17	Mississippi State*	Fayetteville
E H A	1 2 7	Audional	C - I C -

5/10 L, 5-13 5/11 L, 10-17 5/14 L, 3-7 * - SEC Game ! - SEC Tournament

1998 (38-21; 13-14 5th SEC West) Norm DeBriyn

Columbus, Ga.

	Date	Result	Opponent	Location
2/15 W, 10-5 Texas-San Antonio San Antonio, Texas 2/18 W, 13-4 Pittsburg State Fayetteville 2/20 W, 16-0 Eastern Illinois Fayetteville 2/21 L, 4-5 Eastern Illinois Fayetteville 2/23 W, 20-2 Southwest Baptist Fayetteville 2/23 W, 20-2 Southwest Baptist Fayetteville 2/23 W, 20-2 Southwest Baptist Fayetteville 2/23 W, 6-5 (10) LSU New Orleans, La. 3/1 L, 6-13 New Orleans, La. New Orleans, La. 3/2 W, 6-5 (10) LSU New Orleans, La. 3/6 W, 11-1 South Carolina* Fayetteville 3/8 W, 17-16 South Carolina* Fayetteville 3/19 W, 5-3 Vanderbilt* Fayetteville 3/13 W, 5-3 Vanderbilt* Fayetteville 3/18 W, 12-4 Vanderbilt* Fayetteville 3/18 W, 12-4 Vanderbilt* Fayetteville	2/11	W, 24-5	Missouri Southern	Fayetteville
2/18 W, 13-4 Pittsburg State Fayetteville 2/21 L, 4-5 Eastern Illinois Fayetteville 2/22 W, 8-1 Eastern Illinois Fayetteville 2/23 W, 20-2 Southwest Baptist Fayetteville 2/24 L, 2-4 SMS Fayetteville Fayet		W, 4-1	Texas-San Antonio	San Antonio, Texas
2/20	2/15	W, 10-5	Texas-San Antonio	San Antonio, Texas
2/21	2/18	W, 13-4	Pittsburg State	Fayetteville
2/22 W, 8-1 Eastern Illinois Fayetteville 2/23 W, 20-2 Southwest Baptist Fayetteville 2/24 L, 2-4 SMS Fayetteville 2/27 W, 9-0 Tulane New Orleans, La. 3/1 L, 6-13 New Orleans New Orleans, La. 3/2 W, 9-6 Oklahoma City Fayetteville 3/8 W, 17-16 South Carolina* Fayetteville 3/10 W, 9-1 Baylor Fayetteville 3/13 W, 5-3 Vanderbilt* Fayetteville 3/15 L, 4-9 Vanderbilt* Fayetteville 3/16 W, 12-9 Baton Rouge, La. Sayetteville 3/18 M,	2/20		Eastern Illinois	Fayetteville
2/22 W, 8-1 Eastern Illinois Fayetteville 2/23 W, 20-2 Southwest Baptist Fayetteville 2/24 L, 2-4 SMS Fayetteville 2/27 W, 9-0 Tulane New Orleans, La. 3/1 L, 6-13 New Orleans New Orleans, La. 3/2 W, 9-6 Oklahoma City Fayetteville 3/8 W, 17-16 South Carolina* Fayetteville 3/10 W, 9-1 Baylor Fayetteville 3/13 W, 5-3 Vanderbilt* Fayetteville 3/15 L, 4-9 Vanderbilt* Fayetteville 3/16 W, 12-9 Baton Rouge, La. Sayetteville 3/18 M,	2/21	L, 4-5	Eastern Illinois	Fayetteville
2/24 L, 2-4 SMS Fayetteville 2/27 W, 9-0 Tulane New Orleans, La. 3/1 L, 6-13 New Orleans, La. New Orleans, La. 3/4 W, 9-6 Oklahoma City Fayetteville 3/6 W, 11-1 South Carolina* Fayetteville 3/8 W, 17-16 South Carolina* Fayetteville 3/10 W, 9-1 Baylor Fayetteville 3/13 W, 5-3 Vanderbilt* Fayetteville 3/14 W, 10-4 Vanderbilt* Fayetteville 3/18 W, 12-7 Kansas Lawrence, Kan. 3/18 W, 12-7 Kansas Lawrence, Kan. 3/20 L, 5-9 LSU* Baton Rouge, La. 3/21 L, 3-6 LSU* Baton Rouge, La. 3/22 W, 7-2 Central Michigan Fayetteville 3/24 W, 4-2 Central Michigan Fayetteville 3/27 W, 16-8 Ole Miss* Oxford, Miss. 3/28 W, 16-8 <td>2/22</td> <td></td> <td>Eastern Illinois</td> <td>Fayetteville</td>	2/22		Eastern Illinois	Fayetteville
2/27 W, 9-0 Tulane New Orleans, La. 2/28 W, 6-5 (10) LSU New Orleans, La. 2/28 W, 6-5 (10) New Orleans, La. 3/1 L, 6-13 New Orleans, La. 3/1 L, 6-13 New Orleans, La. 3/2 New Orleans, La. 3/8 W, 17-1 South Carolina* Fayetteville 3/8 W, 17-1 South Carolina* Fayetteville 3/13 W, 5-3 Vanderbilt* Fayetteville 3/13 W, 5-3 Vanderbilt* Fayetteville 3/18 W, 12-7 Kansas Lawrence, Kan. 3/20 L, 5-9 LSU* Baton Rouge, La. 3/21 L, 3-6 LSU* Baton Rouge, La. 3/22 L, 6-27 LSU* Baton Rouge, La. 3/25 W, 7-2 Central Michigan Fayetteville 3/27 W, 10-10 Ole Miss* Oxford, Miss. 3/28 L, 10-13 Ole Miss* Oxford, Miss. 3/29 L, 10-13	2/23	W, 20-2	Southwest Baptist	Fayetteville
2/28 W, 6-5 (10) LSU New Orleans, La.	2/24	L, 2-4	SMS	Fayetteville
2/28 W, 6-5 (10) LSU New Orleans, La.	2/27	W, 9-0	Tulane	New Orleans, La.
3/1	2/28	W, 6-5 (10)	LSU	
3/6 W, 11-1 South Carolina* Fayetteville 3/8 W, 17-16 South Carolina* Fayetteville 3/10 W, 9-1 Baylor Fayetteville 3/10 W, 9-1 Baylor Fayetteville 3/13 W, 5-3 Vanderbilt* Fayetteville 3/15 L, 4-9 Vanderbilt* Fayetteville 3/18 W, 12-7 Kansas Lawrence, Kan. 3/20 L, 5-9 LSU* Baton Rouge, La. 3/21 L, 6-7 LSU* Baton Rouge, La. 3/22 L, 6-7 LSU* Baton Rouge, La. 3/24 W, 4-2 Central Michigan Fayetteville 3/25 W, 7-2 Central Michigan Fayetteville 3/27 W, 16-8 Ole Miss* Oxford, Miss. 3/28 W, 10-8 Ole Miss* Oxford, Miss. 3/29 L, 10-13 Ole Miss* Oxford, Miss. 3/29 L, 10-13 Ole Miss* Oxford, Miss. 3/31 W, 19-8	3/1	L, 6-13	New Orleans	New Orleans, La.
3/8	3/4	W, 9-6	Oklahoma City	Fayetteville
3/10 W, 9-1 Baylor Fayetteville 3/13 W, 5-3 Vanderbilt* Fayetteville 3/14 W, 10-4 Vanderbilt* Fayetteville 3/15 L, 4-9 Vanderbilt* Fayetteville 3/18 W, 12-7 Kansas Lawrence, Kan. 3/20 L, 5-9 LSU* Baton Rouge, La. 3/21 L, 6-27 LSU* Baton Rouge, La. 3/22 W, 4-2 Central Michigan Fayetteville 3/27 W, 12-10 Ole Miss* Oxford, Miss. 3/28 W, 16-8 Ole Miss* Oxford, Miss. 3/29 L, 10-13 Oklahoma State Tulsa, Okla. 4/1 L, 3-7 Oklahoma State Tulsa, Okla. 4/3 W, 18-8 Alabama* Fayetteville 4/3 W, 18-8 Alabama* Fayetteville 4/4 L, 1-9 Alabama* Fayetteville 4/7 W, 5-3 Long Beach State Fayetteville 4/10 L, 2-11	3/6	W, 11-1	South Carolina*	Fayetteville
3/13 W, 5-3 Vanderbilt* Fayetteville 3/15 Vanderbilt* Fayetteville 3/15 Vanderbilt* Fayetteville 3/16 W, 12-7 Vanderbilt* Fayetteville 3/16 W, 12-7 Vanderbilt* Fayetteville S/16 Vanderbilt* Fayetteville Fayetteville S/16 Vanderbilt* Fayetteville Fayetteville S/16 Vanderbilt* Fayetteville Fayet	3/8	W, 17-16	South Carolina*	Fayetteville
3/14 W, 10-4 Vanderbilt* Fayetteville 3/15 L, 4-9 Vanderbilt* Fayetteville 3/16 L, 4-9 Vanderbilt* Fayetteville 3/20 L, 5-9 LSU* Baton Rouge, La. 3/21 L, 3-6 LSU* Baton Rouge, La. 3/22 L, 6-27 LSU* Baton Rouge, La. 3/22 L, 6-27 LSU* Baton Rouge, La. 3/24 W, 4-2 Central Michigan Fayetteville 3/27 W, 12-10 Ole Miss* Oxford, Miss. 3/28 W, 16-8 Ole Miss* Oxford, Miss. 3/29 L, 10-13 Ole Miss* Oxford, Miss. 3/31 W, 19-8 Louisiana Tech Fayetteville 4/11 L, 3-7 Oklahoma State Tulsa, Okla. 4/3 W, 18-8 Alabama* Fayetteville 4/3 W, 18-8 Alabama* Fayetteville 4/15 L, 3-5 Alabama* Fayetteville 4/16 L, 2-11 Auburn* Fayetteville 4/17 W, 5-3 Long Beach State Fayetteville 4/10 L, 2-11 Auburn* Fayetteville 4/11 L, 5-6 Auburn* Fayetteville 4/12 W, 4-2 Auburn* Fayetteville 4/15 W, 19-7 Oral Roberts Fayetteville 4/17 W, 18-8 Tennessee* Knoxville, Tenn. Fayetteville 4/17 W, 18-8 Tennessee* Knoxville, Tenn. Fayetteville 4/12 W, 19-7 Oral Roberts Fayetteville Fayetteville 4/12 W, 19-7 Oral Roberts Fayetteville Fayetteville 5/13 W, 4-3 Florida* Fayetteville Fayetteville 5/13 W, 4-3 Florida* Fayetteville Fayetteville 5/18 W, 4-3 Florida* Fayetteville Fayetteville 5/18 W, 4-3 Florida* Fayetteville Fayetteville 5/18 W, 4-3 Florida* Fayetteville Fay	3/10	W, 9-1	Baylor	Fayetteville
3/15	3/13	W, 5-3	Vanderbilt*	Fayetteville
3/18 W, 12-7 Kansas	3/14	W, 10-4	Vanderbilt*	Fayetteville
3/20	3/15	L, 4-9	Vanderbilt*	Fayetteville
3/21 L, 3-6 LSU* Baton Rouge, La.	3/18		Kansas	Lawrence, Kan.
3/21 L, 3-6 LSU* Baton Rouge, La.	3/20	L, 5-9	LSU*	Baton Rouge, La.
3/24 W. 4-2 Central Michigan Fayetteville	3/21	L, 3-6	LSU*	Baton Rouge, La.
3/25 W. 7-2 Central Michigan Fayetteville	3/22		LSU*	Baton Rouge, La.
3/27 W, 12-10 Ole Miss* Oxford, Miss. 3/28 W, 16-8 Ole Miss* Oxford, Miss. 3/28 W, 16-8 Ole Miss* Oxford, Miss. 3/28 W, 19-8 Louisiana Tech Fayetteville 4/1 L, 3-7 Oklahoma State Tulsa, Okla. 4/3 W, 11-8 Alabama* Fayetteville 4/4 L, 1-9 Alabama* Fayetteville 4/5 L, 3-5 Alabama* Fayetteville 4/7 W, 5-3 Long Beach State Fayetteville 4/10 L, 2-11 Auburn* Fayetteville 4/10 L, 2-11 Auburn* Fayetteville 4/11 L, 5-6 Auburn* Fayetteville 4/12 W, 4-2 Auburn* Fayetteville 4/13 W, 19-7 Oral Roberts Fayetteville 4/14 W, 11-8 Tennessee* Knoxville, Tenn. 4/21 W, 11-8 Missouri Southern Fayetteville 4/12 W, 17-1 Kentucky* Lexington, Ky. 4/28 W, 16-5 Wichita State Fayetteville 5/2 L, 9-13 Florida* Fayetteville 5/3 W, 4-3 Florida* Fayetteville 5/8 W, 14-10 (10) Mississippi St.* Starkville, Miss. 5/10 W, 8-3 Mississippi St.* Starkville, Miss. 5/10 W, 8-3 Mississippi St.* Starkville, Miss. 5/10 W, 7-3 Mississippi State! Hoover, Ala. 5/14 W, 10-3 Mississippi State! Hoover, Ala. 5/17 L, 5-7 Auburn! Hoover, Ala. 5/22 W, 3-2 (11) Wichita State+ Wichita, Kan. 5/23 L, 0-2 Georgia Tech+ Wichita, Kan. 5/23 L, 0-2 Georgia Tech+ Wichita, Kan. 5/24 W, 10-14 Wichita, Kan. 5/25 W, 10-14 Wichita, Kan. 5/26 W, 10-14 Wichita, Kan. 5/27 Wichita, Kan. Wichita, Kan. 5/28 W, 10-2 Georgia Tech+ Wichita, Kan. 5/20 Wichita, Kan. Wichita, Kan. 5/20 Wichita, Kan. Wichita, Kan. Wichita, Kan. 5/20 W, 20 Wichita, Kan. Wichita, Kan. Wichita, Kan. 5/20 W, 20 Wichita, Kan. Wichi	3/24	W, 4-2	Central Michigan	Fayetteville
3/28 W, 16-8 Ole Miss* Oxford, Miss.	3/25	W, 7-2	Central Michigan	Fayetteville
3/29	3/27	W, 12-10	Ole Miss*	Oxford, Miss.
3/31 W, 19-8 Louisiana Tech Fayetteville Tulsa, Okla.		W, 16-8	Ole Miss*	
4/1 L, 3-7 Oklahoma State Tulsa, Okla. 4/3 W, 11-8 Alabama* Fayetteville 4/4 L, 1-9 Alabama* Fayetteville 4/5 L, 3-5 Alabama* Fayetteville 4/7 W, 5-3 Long Beach State Fayetteville 4/8 W, 12-9 Long Beach State Fayetteville 4/10 L, 2-11 Auburn* Fayetteville 4/11 L, 5-6 Auburn* Fayetteville 4/12 W, 4-2 Auburn* Fayetteville 4/17 W, 18-8 Tennessee* Knoxville, Tenn. 4/17 W, 18-8 Tennessee* Knoxville, Tenn. 4/21 W, 17-1 Kentucky* Lexington, Ky. 4/22 W, 8-5 Oral Roberts Tulsa, Okla. 4/24 W, 17-1 Kentucky* Lexington, Ky. 4/25 L, 5-15 Kentucky* Lexington, Ky. 4/28 W, 16-5 Wilchita State Fayetteville 5/1 L, 6-7	3/29	L, 10-13	Ole Miss*	Oxford, Miss.
4/3 W, 11-8 Alabama* Fayetteville 4/4 L, 1-9 Alabama* Fayetteville 4/5 L, 3-5 Alabama* Fayetteville 4/7 W, 5-3 Long Beach State Fayetteville 4/8 W, 12-9 Long Beach State Fayetteville 4/10 L, 2-11 Auburn* Fayetteville 4/11 L, 5-6 Auburn* Fayetteville 4/12 W, 4-2 Auburn* Fayetteville 4/17 W, 19-7 Oral Roberts Knoxville, Tenn. 4/21 W, 11-2 Missouri Southern Fayetteville 4/22 W, 8-5 Oral Roberts Tufsa, Okla. 4/24 W, 17-1 Kentucky* Lexington, Ky. 4/25 L, 5-15 Kentucky* Lexington, Ky. 4/26 L, 3-4 Kentucky* Lexington, Ky. 4/28 W, 16-5 Wilchita State Fayetteville 5/1 L, 6-7 Florida* Fayetteville 5/2 L, 9-13	3/31	W, 19-8	Louisiana Tech	Fayetteville
4/4 L, 1-9 Alabama* Fayetteville 4/5 L, 3-5 Alabama* Fayetteville 4/7 W, 5-3 Long Beach State Fayetteville 4/8 W, 12-9 Long Beach State Fayetteville 4/10 L, 2-11 Auburn* Fayetteville 4/12 W, 4-2 Auburn* Fayetteville 4/12 W, 4-2 Auburn* Fayetteville 4/15 W, 19-7 Oral Roberts Fayetteville 4/17 W, 11-8 Tennessee* Knoxville, Tenn. 4/21 W, 18-5 Oral Roberts Tulsa, Okla. 4/24 W, 17-1 Kentucky* Lexington, Ky. 4/25 L, 5-15 Kentucky* Lexington, Ky. 4/26 L, 3-4 Kentucky* Lexington, Ky. 4/28 W, 16-5 Wichita State Fayetteville 5/1 L, 6-7 Florida* Fayetteville 5/2 L, 9-13 Florida* Fayetteville 5/8 W, 14-10 (10)	4/1	L, 3-7	Oklahoma State	Tulsa, Okla.
4/5 L. 3-5 Alabama* Fayetteville 4/7 W, 5-3 Long Beach State Fayetteville 4/8 W, 12-9 Long Beach State Fayetteville 4/10 L, 2-11 Auburn* Fayetteville 4/12 W, 4-2 Auburn* Fayetteville 4/12 W, 4-2 Auburn* Fayetteville 4/17 W, 18-3 Tensesse* Knoxville, Tenn. 4/17 W, 11-2 Missouri Southern Fayetteville 4/22 W, 8-5 Oral Roberts Tulsa, Okla. 4/22 W, 8-5 Oral Roberts Tulsa, Okla. 4/24 W, 17-1 Kentucky* Lexington, Ky. 4/25 L, 5-15 Kentucky* Lexington, Ky. 4/26 L, 3-4 Kentucky* Lexington, Ky. 4/28 W, 16-5 Witchita State Fayetteville 5/1 L, 6-7 Florida* Fayetteville 5/2 L, 9-13 Florida* Fayetteville 5/8 W, 14-10 (10)	4/3		Alabama*	Fayetteville
4/7 W, 5-3 Long Beach State Fayetteville Fayetteville Fayetteville Long Beach State 4/8 W, 12-9 Auburn* Fayetteville Fayetteville 4/10 L, 2-11 Auburn* Fayetteville 4/11 L, 5-6 Auburn* Fayetteville 4/12 W, 4-2 Auburn* Fayetteville 4/17 W, 11-2 Missouri Southern Fayetteville 4/21 W, 11-2 Missouri Southern Fayetteville 4/22 W, 8-5 Oral Roberts Tulsa, Okla. 4/24 W, 17-1 Kentucky* Lexington, Ky. 4/25 L, 5-15 Kentucky* Lexington, Ky. 4/26 L, 3-4 Kentucky* Lexington, Ky. 4/28 W, 16-5 Wichita State Fayetteville 5/1 L, 6-7 Florida* Fayetteville 5/2 L, 9-13 Florida* Fayetteville 5/3 W, 4-3 Mississippi St.* Starkville, Miss. 5/9 L, 3-17 Mississippi St.* Starkville, Miss	4/4	L, 1-9	Alabama*	Fayetteville
4/8 W, 12-9 Long Beach State Fayetteville 4/10 L, 2-11 Auburn* Fayetteville 4/11 L, 5-6 Auburn* Fayetteville 4/12 W, 4-2 Auburn* Fayetteville 4/15 W, 19-7 Ora Roberts Fayetteville 4/17 W, 11-8 Tennessee* Knoxville, Tenn. 4/21 W, 11-8 Missouri Southern Fayetteville 4/22 W, 11-1 Missouri Southern Fayetteville 4/24 W, 17-1 Kentucky* Lexington, Ky. 4/25 L, 5-15 Kentucky* Lexington, Ky. 4/26 L, 3-4 Kentucky* Lexington, Ky. 4/28 W, 16-5 Wifehita State Fayetteville 5/1 L, 6-7 Florida* Fayetteville 5/3 W, 4-3 Florida* Fayetteville 5/8 W, 14-10 (10) Mississispipi St.* Starkville, Miss. 5/10 W, 8-3 Mississispipi St.* Starkville, Miss. <t< td=""><td>4/5</td><td>L, 3-5</td><td>Alabama*</td><td>Fayetteville</td></t<>	4/5	L, 3-5	Alabama*	Fayetteville
4/10	4/7	W, 5-3	Long Beach State	Fayetteville
4/11 L, 5-6 Auburn* Fayetteville Fayetteville 4/15 W, 4-2 Auburn* Fayetteville 4/15 W, 19-7 Oral Roberts Fayetteville 4/17 W, 11-2 Missouri Southern Fayetteville 4/21 W, 11-2 Missouri Southern Fayetteville 4/22 W, 8-5 Oral Roberts Tulsa, Okla. 4/24 W, 17-1 Kentucky* Lexington, Ky. 4/25 L, 5-15 Kentucky* Lexington, Ky. 4/28 W, 16-5 Wichita State Fayetteville 5/1 L, 6-7 Florida* Fayetteville 5/2 L, 9-13 Florida* Fayetteville 5/3 W, 4-3 Florida* Fayetteville 5/8 W, 14-10 (IO) Mississispipi St.* Starkville, Miss. 5/9 L, 3-17 Mississispipi St.* Starkville, Miss. 5/10 W, 8-3 Mississippi St.* Starkville, Miss. 5/10 W, 7-3 Mississippi State! Hoover, Ala. <td>4/8</td> <td>W, 12-9</td> <td>Long Beach State</td> <td>Fayetteville</td>	4/8	W, 12-9	Long Beach State	Fayetteville
4/12 W, 4-2 Auburn* Fayetteville Fayetteville 4/15 W, 19-7 Oral Roberts Fayetteville 4/17 W, 11-8 Tennessee* Knoxville, Tenn. 4/21 W, 11-8 Missouri Southern Fayetteville 4/22 W, 8-5 Oral Roberts Tulsa, Okla. 4/24 W, 17-1 Kentucky* Lexington, Ky. 4/25 L, 5-15 Kentucky* Lexington, Ky. 4/28 W, 16-5 Wichita State Fayetteville 5/1 L, 6-7 Florida* Fayetteville 5/2 L, 9-13 Florida* Fayetteville 5/3 W, 4-3 Florida* Fayetteville, Miss. 5/8 W, 14-10 (10) Mississippi St.* Starkville, Miss. 5/10 W, 8-3 Mississippi St.* Starkville, Miss. 5/10 W, 7-3 Mississippi Statel Hoover, Ala. 5/14 W, 10-3 Mississippi Statel Hoover, Ala. 5/17 L, 5-7 Auburn! Hoover, Ala.	4/10	L, 2-11		Fayetteville
4/15 W, 19-7 Oral Roberts Fayetteville 4/17 W, 11-8 Tennessee* Knoxville, Tenn. 4/17 W, 11-2 Missouri Southern Fayetteville 4/22 W, 8-5 Oral Roberts Tulsa, Okla. 4/24 W, 17-1 Kentucky* Lexington, Ky. 4/25 L, 5-15 Kentucky* Lexington, Ky. 4/28 W, 16-5 Wichita State Fayetteville 5/1 L, 6-7 Florida* Fayetteville 5/2 L, 9-13 Florida* Fayetteville 5/3 W, 4-3 Florida* Fayetteville, Miss. 5/9 L, 3-17 Mississippi St.* Starkville, Miss. 5/10 W, 8-3 Mississippi St.* Starkville, Miss. 5/13 W, 8-4 LSU! Hoover, Ala. 5/14 W, 10-3 Mississippi State! Hoover, Ala. 5/16 W, 7-3 Mississippi State! Hoover, Ala. 5/17 L, 5-7 Auburn! Hoover, Ala.	4/11	L, 5-6	Auburn*	Fayetteville
4/17 W, 11-8 Tennessee* Knoxville, Tennessee* 4/22 W, 8-5 Oral Roberts Tulsa, Okla, O				
4/21 W, 11-2 Missouri Southern Fayetteville 1/22 W, 8-5 Oral Roberts Tulsa, Okla. 4/22 W, 8-5 Oral Roberts Tulsa, Okla. 4/24 W, 17-1 Kentucky* Lexington, Ky. 4/25 L, 5-15 Kentucky* Lexington, Ky. 4/26 L, 3-4 Kentucky* Lexington, Ky. 4/28 W, 16-5 Wichita State Fayetteville 5/1 L, 6-7 Florida* Fayetteville 5/3 W, 4-3 Florida* Fayetteville 5/3 W, 4-3 Florida* Fayetteville 5/8 W, 14-10 (10) Mississippi St.* Starkville, Miss. 5/10 W, 8-3 Mississippi St.* Starkville, Miss. 5/10 W, 8-3 Mississippi St.* Starkville, Miss. 5/10 W, 8-3 Mississippi St.* Starkville, Miss. 5/10 W, 7-3 Mississippi Statel Hoover, Ala. 5/14 W, 10-3 Mississippi Statel Hoover, Ala. 5/17 L, 5-7 Aubrurl Hoover, Ala. 5/21 L, 4-8 Arizona State+ Wichita, Kan. 5/22 W, 3-2 (II) Wichita State+ Wichita, Kan. 5/23 L, 0-2 Georgia Tech+ Wichita, Kan. 5/23 L, 0-2 Georgia Tech+ Wichita, Kan. 5/24 Wichita, Kan. 5/25 Wichita, Kan. 5/26 Wichita, Kan. 5/27 Wichita, Kan. 5/28 Wichita, Kan. 5/28 Wichita, Kan. 5/29 Wichita, Kan. 5/20 Wichita, Wi	4/15	W, 19-7	Oral Roberts	Fayetteville
4/22 W, 8-5 Oral Roberts Tuísa, Okla. 4/24 W, 17-1 Kentucky* Lexington, Ky. 4/25 L, 5-15 Kentucky* Lexington, Ky. 4/26 L, 3-4 Kentucky* Lexington, Ky. 4/28 W, 16-5 Wichita State Fayetteville 5/1 L, 6-7 Florida* Fayetteville 5/2 L, 9-13 Florida* Fayetteville 5/3 W, 4-3 Florida* Fayetteville, Miss. 5/9 L, 3-17 Mississippi St.* Starkville, Miss. 5/10 W, 8-3 Mississippi St.* Starkville, Miss. 5/10 W, 8-4 LSU! Hoover, Ala. 5/14 W, 10-3 Mississippi State! Hoover, Ala. 5/16 W, 7-3 Mississippi State! Hoover, Ala. 5/17 L, 5-7 Auburn! Hoover, Ala. 5/21 L, 4-8 Arizona State+ Wichita, Kan. 5/23 L, 0-2 Georgia Tech+ Wichita, Kan.				
4/24 W, 17-1 Kentucky* Lexington, Ky. 4/25 L, 5-15 Kentucky* Lexington, Ky. 4/26 L, 3-4 Kentucky* Lexington, Ky. 4/28 W, 16-5 Wichita State Fayetteville 5/1 L, 6-7 Florida* Fayetteville 5/2 L, 9-13 Florida* Fayetteville 5/8 W, 14-10 (10) Mississippi St.* Starkville, Miss. 5/9 L, 3-17 Mississippi St.* Starkville, Miss. 5/10 W, 8-3 Mississippi St.* Starkville, Miss. 5/13 W, 8-4 LSU! Hoover, Ala. 5/14 W, 10-3 Mississippi State! Hoover, Ala. 5/16 W, 7-3 Mississippi State! Hoover, Ala. 5/17 L, 5-7 Auburn! Hoover, Ala. 5/21 L, 4-8 Arizona State+ Wichita, Kan. 5/22 W, 3-2 (II) Wichita State+ Wichita, Kan. 5/23 L, 0-2 Georgia Tech+ Wichita, Kan. <td></td> <td></td> <td></td> <td>Fayetteville</td>				Fayetteville
4/25 L, 5-15 Kentucky* Lexington, Ky. 4/26 L, 3-4 Kentucky* Lexington, Ky. 4/28 W, 16-5 Wichita State Fayetteville 5/1 L, 6-7 Florida* Fayetteville 5/2 L, 9-13 Florida* Fayetteville 5/8 W, 14-10 (10) Mississippi St.* Starkville, Miss. 5/9 L, 3-17 Mississippi St.* Starkville, Miss. 5/10 W, 8-3 Mississippi St.* Starkville, Miss. 5/13 W, 8-4 LSU! Hoover, Ala. 5/16 W, 7-3 Mississippi State! Hoover, Ala. 5/17 L, 5-7 Auburn! Hoover, Ala. 5/17 L, 5-7 Auburn! Hoover, Ala. 5/21 L, 4-8 Arizona State+ Wichita, Kan. 5/22 W, 3-2 (11) Wichita State+ Wichita, Kan. 5/23 L, 0-2 Georgia Tech+ Wichita, Kan.				
4/26 L, 3-4 Kentucky* Lexington, Ky. 4/28 W, 16-5 Wichita State Fayetteville 5/2 L, 9-13 Florida* Fayetteville 5/3 W, 4-3 Florida* Fayetteville 5/8 W, 14-10 (10) Mississippi St.* Starkville, Miss. 5/9 L, 3-17 Mississippi St.* Starkville, Miss. 5/10 W, 8-3 Mississippi St.* Starkville, Miss. 5/10 W, 8-3 Mississippi St.* Starkville, Miss. 5/10 W, 8-3 Mississippi St.* Hoover, Ala. 5/10 W, 8-3 Hoover, Ala. Hoover, Ala. 5/10 W, 7-3 Mississippi Statel Hoover, Ala. 5/16 W, 7-3 Mississippi Statel Hoover, Ala. 5/17 L, 5-7 Auburn! Hoover, Ala. 5/21 L, 4-8 Arizona State+ Wichita, Kan. 5/22 W, 3-2 Wichita, Kan. 5/23 L, 0-2 Georgia Tech+ Wichita, Kan.				
4/28 W, 16-5 Wichita State Fayetteville 5/1 L, 6-7 Florida* Fayetteville 5/2 L, 9-13 Florida* Fayetteville 5/3 W, 4-3 Florida* Fayetteville 5/8 W, 14-10 (10) Mississippi St.* Starkville, Miss. 5/9 L, 3-17 Mississippi St.* Starkville, Miss. 5/10 W, 8-3 Mississippi St.* Starkville, Miss. 5/13 W, 8-4 LSUI Hoover, Ala. 5/14 W, 10-3 Mississippi State! Hoover, Ala. 5/16 W, 7-3 Mississippi State! Hoover, Ala. 5/17 L, 5-7 Auburn! Hoover, Ala. 5/21 L, 4-8 Arizona State+ Wichita, Kan. 5/22 W, 3-2 (11) Wichita State+ Wichita, Kan. 5/23 L, 0-2 Georgia Tech+ Wichita, Kan.				
5/1 L, 6-7 Florida* Fayetteville 5/2 L, 9-13 Florida* Fayetteville 5/8 W, 4-3 Florida* Fayetteville 5/8 W, 14-10 (10) Mississippi St.* Starkville, Miss. 5/9 L, 3-17 Mississippi St.* Starkville, Miss. 5/10 W, 8-3 Mississippi St.* Starkville, Miss. 5/10 W, 8-4 LSU! Hoover, Ala. 5/14 W, 10-3 Mississippi State! Hoover, Ala. 5/16 W, 7-3 Mississippi State! Hoover, Ala. 5/17 L, 5-7 Auburn! Hoover, Ala. 5/21 L, 4-8 Arizona State+ Wichita, Kan. 5/22 W, 3-2 (11) Wichita State+ Wichita, Kan. 5/23 L, 0-2 Georgia Tech+ Wichita, Kan.				
5/2 L. 9-13 Florida* Fayetteville 5/8 W. 4-3 Florida* Fayetteville 5/9 W. 14-10 (10) Mississispipi St.* Starkville, Miss. 5/9 L. 3-17 Mississispipi St.* Starkville, Miss. 5/10 W. 8-3 Mississippi St.* Starkville, Miss. 5/13 W. 8-4 L.SU! Hoover, Ala. 5/16 W. 7-3 Mississippi State! Hoover, Ala. 5/16 W. 7-3 Mississippi State! Hoover, Ala. 5/17 L, 5-7 Auburn! Hoover, Ala. 5/21 L, 4-8 Arizona State+ Wichita, Kan. 5/22 W. 3-2 (11) Wichita, State+ Wichita, Kan. 5/23 L, 0-2 Georgia Tech+ Wichita, Kan.				
5/3 W, 4-3 Florida* Fayetteville 5/8 W, 14-10 (10) Mississippi St.* Starkville, Miss. 5/9 L, 3-17 Mississippi St.* Starkville, Miss. 5/10 W, 8-3 Mississippi St.* Starkville, Miss. 5/13 W, 8-4 LSUI Hoover, Ala. 5/14 W, 10-3 Mississippi State! Hoover, Ala. 5/16 W, 7-3 Mississippi State! Hoover, Ala. 5/17 L, 5-7 Auburn! Hoover, Ala. 5/21 L, 4-8 Arizona State+ Wichita, Kan. 5/22 W, 3-2 (11) Wichita, State+ Wichita, Kan. 5/23 L, 0-2 Georgia Tech+ Wichita, Kan.				
5/8 W, 14-10 (10) Mississippi St.* Starkville, Miss. 5/9 L, 3-17 Mississippi St.* Starkville, Miss. 5/10 W, 8-3 Mississippi St.* Starkville, Miss. 5/13 W, 8-4 LSU! Hoover, Ala. 5/14 W, 10-3 Mississippi State! Hoover, Ala. 5/16 W, 7-3 Mississippi State! Hoover, Ala. 5/17 L, 5-7 Auburn! Hoover, Ala. 5/21 L, 4-8 Arizona State+ Wichita, Kan. 5/22 W, 3-2 (11) Wichita State+ Wichita, Kan. 5/23 L, 0-2 Georgia Tech+ Wichita, Kan.				
5/9 L, 3-17 Mississippi St.* Starkville, Miss. 5/10 W, 8-3 Mississippi St.* Starkville, Miss. 5/13 W, 8-4 LSU! Hoover, Ala. 5/14 W, 10-3 Mississippi State! Hoover, Ala. 5/16 W, 7-3 Mississippi State! Hoover, Ala. 5/17 L, 5-7 Auburn! Hoover, Ala. 5/21 L, 4-8 Arizona State+ Wichita, Kan. 5/22 W, 3-2 (II) Wichita State+ Wichita, Kan. 5/23 L, 0-2 Georgia Tech+ Wichita, Kan.				
5/10 W, 8-3 Mississippi St.* Starkville, Miss. 5/13 W, 8-4 LSU! Hoover, Ala. 5/14 W, 10-3 Mississippi State! Hoover, Ala. 5/16 W, 7-3 Mississippi State! Hoover, Ala. 5/17 L, 5-7 Auburn! Hoover, Ala. 5/21 L, 4-8 Arizona State+ Wichita, Kan. 5/22 W, 3-2 (II) Wichita State+ Wichita, Kan. 5/23 L, 0-2 Georgia Tech+ Wichita, Kan.				
5/13 W, 8-4 LSUI Hoover, Ala. 5/14 W, 10-3 Mississippi State! Hoover, Ala. 5/16 W, 7-3 Mississippi State! Hoover, Ala. 5/17 L, 5-7 Auburn! Hoover, Ala. 5/21 L, 4-8 Arizona State+ Wichita, Kan. 5/22 W, 3-2 (II) Wichita State+ Wichita, Kan. 5/23 L, 0-2 Georgia Tech+ Wichita, Kan.				
5/14 W, 10-3 Mississippi State! Hoover, Ala. 5/16 W, 7-3 Mississippi State! Hoover, Ala. 5/17 L, 5-7 Auburn! Hoover, Ala. 5/21 L, 4-8 Arizona State+ Wichita, Kan. 5/22 W, 3-2 (II) Wichita State+ Wichita, Kan. 5/23 L, 0-2 Georgia Tech+ Wichita, Kan.				
5/16 W, 7-3 Mississippi Statel Hoover, Ala. 5/17 L, 5-7 Auburn! Hoover, Ala. 5/21 L, 4-8 Arizona State+ Wichita, Kan. 5/22 W, 3-2 (11) Wichita State+ Wichita, Kan. 5/23 L, 0-2 Georgia Tech+ Wichita, Kan.				
5/17 L,5-7 Auburn! Hoover, Ala. 5/21 L,4-8 Arizona State+ Wichita, Kan. 5/22 W,3-2 (11) Wichita State+ Wichita, Kan. 5/23 L,0-2 Georgia Tech+ Wichita, Kan.				
5/21 L, 4-8 Arizona State+ Wichita, Kan. 5/22 W, 3-2 (11) Wichita State+ Wichita, Kan. 5/23 L, 0-2 Georgia Tech+ Wichita, Kan.				
5/22 W, 3-2 (11) Wichita State+ Wichita, Kan. 5/23 L, 0-2 Georgia Tech+ Wichita, Kan.				
5/23 L, 0-2 Georgia Tech+ Wichita, Kan.				
* - SFC Game			Georgia lech+	Wichita, Kan.

^{* -} SFC Game



Ryan Lundquist is Arkansas' single-season home run leader with 24 in 1997.

1999 (42-23; 22-8 SEC Champs) Norm DeBriyn

Date	Result	Opponent	Location
2/6	W, 7-6	Missouri Southern	Fayetteville
2/12	L, 2-6	La-Lafeyette	Lafayette, La.
2/13	L, 6-8	Louisiana-Monroe	Lafayette, La.
2/14	L, 8-10	Dallas Baptist	Lafayette, La.
2/19	W, 12-2	Texas-San Antonio	Fayetteville
2/20	W, 10-4	Iowa State	Fayetteville
2/21 2/21	W, 5-3 W, 18-7	Texas-San Antonio Iowa State	Fayetteville Fayetteville
2/23	W, 10-8	Oklahoma City	Fayetteville
2/26	W, 8-3	Eastern Illinois	Fayetteville
2/27	W. 17-2	Eastern Illinois	Fayetteville
2/28	W, 10-3	Eastern Illinois	Fayetteville
3/2	L, 3-9	SMS	Springfield, Mo.
3/5	L, 4-5 (12)	Long Beach St.	Long Beach, Calif.
3/6	W, 11-4	Long Beach St.	Long Beach, Calif.
3/7	L, 0-8	Long Beach St.	Long Beach, Calif.
3/12	L, 4-11	Auburn*	Auburn, Ala.
3/13 3/14	W, 20-9	Auburn*	Auburn, Ala.
3/16	L, 12-13 W, 10-3	Auburn* Louisiana Tech	Auburn, Ala. Ruston, La.
3/17	W, 10-8	Louisiana-Monroe	Monroe, La.
3/19	W. 11-4	LSU*	Fayetteville
3/20	L, 4-10	LSU*	Fayetteville
3/21	W, 7-6	LSU*	Fayetteville
3/23	W, 7-6	Kansas	Fayetteville
3/24	L, 6-9	Kansas	Fayetteville
3/26	W, 10-6	Tennessee*	Fayetteville
3/27	W, 7-3	Tennessee*	Fayetteville
3/28	W, 13-12 W, 18-2	Tennessee*	Fayetteville
3/31 4/2	W, 16-2 W, 8-1	Centenary Florida*	Fayetteville Gainesville, Fla.
4/3	W, 6-5	Florida*	Gainesville, Fla.
4/4	W. 10-5	Florida*	Gainesville, Fla.
4/6	L, 3-6	UCLA	Fayetteville
4/7	L, 4-5	UCLA	Fayetteville
4/9	W, 15-2	Kentucky*	Fayetteville
4/10	W, 10-1	Kentucky*	Fayetteville
4/11	W, 9-5	Kentucky*	Fayetteville
4/14	W, 15-6	Oral Roberts	Tulsa, Okla.
4/16	L, 5-6	Vanderbilt* Vanderbilt*	Nashville, Tenn.
4/17 4/18	W, 5-2 W, 10-7	Vanderbilt*	Nashville, Tenn. Nashville, Tenn.
4/21	L, 5-12	Oral Roberts	Fayetteville
4/23	L, 3-8	Alabama*	Tuscaloosa, Ala.
4/24	L, 8-15	Alabama*	Tuscaloosa, Ala.
4/25	L, 8-9	Alabama*	Tuscaloosa, Ala.
4/27	L, 4-5 (14)	Wichita State	Wichita, Kan.
4/30	W, 6-4	Mississippi State*	Fayetteville
5/1	W, 7-4	Mississippi State*	Fayetteville
5/2	W, 7-5	Mississippi State*	Fayetteville
5/7	W, 8-1	Ole Miss*	Fayetteville
5/8 5/9	W, 9-4 W. 7-4	Ole Miss* Ole Miss*	Fayetteville
5/14	W, 1-4 W, 8-2	South Carolina*	Fayetteville Columbia, S.C.
5/15	L, 6-16	South Carolina*	Columbia S C
5/16	W, 13-5	South Carolina*	Columbia, S.C. Columbia, S.C.
5/19	W, 6-4	Kentucky!	Hoover, Ala.
5/20	L, 2-3 (11)	Auburn!	Hoover, Ala.
5/21	W, 9-8	LSU!	Hoover, Ala.
5/22	W, 9-5	Auburn!	Hoover, Ala.
5/22	W, 9-6	Auburn!	Hoover, Ala.
5/23	L, 3-9	Alabama!	Hoover, Ala.
5/28	W, 10-6	Delaware+	Fayetteville
5/29 5/29	L, 8-9 (10) L, 4-12	SMS+ Clemson+	Fayetteville Fayetteville
	C Game	oreniaon'	rayetteville
	Tournament		

^{+ -} NCAA Midwest I Regional

^{! -} SEC Tournament + - NCAA Midwest Regional

^{! -} SEC Tournament + - NCAA Fayetteville Regional

|| ALL-TIME RESULTS



Dave Van Horn became Razorback Baseball's fourth head coach since 1950 when he was hired prior to the 2003 season. He has $\it taken\ Arkansas\ to\ the\ College\ World\ Series\ in\ six\ of\ his\ 18\ seasons.$

2000 (24-30; 8-20 6th SEC West) Norm DeBriyn

Date	Result	Opponent	Location
2/5	W, 18-5	Missouri Southern	Fayetteville
2/11	W, 4-3	Southeast Mo. St	Fayetteville
2/12	W, 3-1	Southeast Mo. St	Favetteville
2/13	L, 7-8	Southeast Mo. St	Fayetteville
2/18	W, 1-0	Washington St.	Arlington, Texas
2/19	L, 5-8	Texas-Arlington	Arlington, Texas
2/20	L. 2-13	Nebraska	Arlington, Texas
2/22	W. 7-3	Oklahoma City	Fayetteville
2/25	w, 1-3 L, 8-9		Favetteville
2/26		Long Beach State	
	L, 3-16	Long Beach State	Fayetteville
2/27	L, 6-8	Long Beach State	Fayetteville
2/29	W, 7-6 (10)	Centenary	Fayetteville
3/1	W, 21-9	Centenary	Fayetteville
3/4	W, 15-5	Miami (Ohio)	Fayetteville
3/5	W, 5-1	Miami (Ohio)	Fayetteville
3/7	W, 7-4	Saint Louis	Fayetteville
3/8	W, 14-4	Saint Louis	Fayetteville
3/10	W, 10-5	Tennessee*	Knoxville, Tenn.
3/11	W, 14-5	Tennessee*	Knoxville, Tenn.
3/12	L. 0-14	Tennessee*	Knoxville, Tenn.
3/14	L. 4-10	Nebraska	Fayetteville
3/15	L, 3-10	Nebraska	Fayetteville
3/17	L, 6-11	Auburn*	Favetteville
3/18	L, 7-10	Auburn*	Fayetteville
3/19	L, 11-21	Auburn*	Fayetteville
3/21	W. 10-8	Oklahoma State	Stillwater, Okla.
3/22	W. 10-3	Kansas	Lawrence, Kan.
3/24	L, 7-8 (11)	Florida*	Fayetteville
3/25	L, 7-8 (10)	Florida*	Fayetteville
3/26	L, 1-6 (10)	Florida*	Favetteville
3/28		Oklahoma State	Fayetteville
	L, 1-2		
3/31	L, 2-3	Mississippi St.*	Starkville, Miss.
4/7	L, 3-12	LSU*	Baton Rouge, La.
4/8	L, 5-12	LSU*	Baton Rouge, La.
4/9	L, 11-17	LSU*	Baton Rouge, La.
4/11	W, 5-4	Oral Roberts	Tulsa, Okla.
4/14	L, 5-6	Alabama*	Fayetteville
4/15	L, 7-8	Alabama*	Fayetteville
4/16	L, 8-9	Alabama*	Fayetteville
4/18	L, 4-8	Oral Roberts	Fayetteville
4/21	L, 2-10	Georgia*	Athens, Ga.
4/22	L, 8-14	Georgia*	Athens, Ga.
4/23	L, 5-15	Georgia*	Athens, Ga.
4/25	W, 15-14	Wichita State	Wichita, Kan.
4/28	L, 6-7	Kentucky*	Fayetteville
4/29	W, 12-10	Kentucky*	Fayetteville
4/30	W, 8-5	Kentucky*	Fayetteville
5/2	W, 7-2	SMS	Fayetteville
5/5	L, 2-8	South Carolina*	Fayetteville
5/6	W, 11-10	South Carolina*	Fayetteville
5/7	W, 9-3	South Carolina*	Fayetteville
5/12	W, 6-1	Ole Miss*	Oxford, Miss.
5/13	L, 5-12	Ole Miss*	Oxford, Miss.
5/14	W, 8-1	Ole Miss*	Oxford, Miss.
* - SEC			

2001 (27-29; 11-19 6th SEC West) Norm DeBriyn

Date 2/4	Result W, 25-6	Opponent Missouri Southern	Location Fayetteville
2/9	W, 23-6 L, 6-7	Texas-San Antonio	San Antonio, Texa
2/10	L, 2-4	Texas-San Antonio	San Antonio, Texa
2/11	W. 4-1	Texas-San Antonio	San Antonio, Texa
2/17	W. 12-4	Long Beach State	Favetteville
2/18	W. 6-3	Long Beach State	Favetteville
2/21	W, 14-4	Oklahoma City	Fayetteville
2/23	W. 6-2	Eastern Illinois	
2/25	W, 6-2 W. 10-4	Fastern Illinois	Fayetteville Favetteville
2/25	W, 10-4 W, 17-4	Eastern Illinois	Fayetteville
2/27	W, 11-4 L, 4-8		
3/2	L, 4-6 L, 0-6	Northwestern Stat Minnesota	
3/2 3/3	L, U-6 W. 6-4		Minneapolis, Minn
		San Diego St.	Minneapolis, Minn
3/4	L, 2-8	Miami (Fla.)	Minneapolis, Minn
3/6	L, 1-4	Evansville	Fayetteville
3/7	W, 5-1	Evansville	Fayetteville
3/9	L, 5-16	South Carolina*	Columbia, S.C
3/10	L, 4-7	South Carolina*	Columbia, S.C
3/11	L, 3-9	South Carolina*	Columbia, S.C
3/13	L, 0-5	Wichita State	Wichita, Kan
3/16	W, 8-5	Georgia*	Fayetteville
3/17	W, 20-3	Georgia*	Fayetteville
3/18	L, 6-7	Georgia*	Fayetteville
3/20	W, 2-0	Kansas State	Shreveport, La
3/20	L, 1-12	Louisiana Tech	Shreveport, La
3/21	W, 5-0	Centenary	Shreveport, La
3/23	L, 4-7	Florida*	Gainesville, Fla
3/24	L, 4-8	Florida*	Gainesville, Fla
3/25	L, 1-4	Florida*	Gainesville, Fla
3/27	W, 6-5	Kansas	Fayetteville
3/30	W, 6-5	Mississippi State*	Fayetteville
3/31	L, 3-9	Mississippi State*	Fayetteville
4/1	L, 2-10	Mississippi State*	Fayetteville
4/3	L, 9-10	SMS	Springfield, Mo
4/6	W, 3-2	Ole Miss*	Fayetteville
4/7	L. 6-11	Ole Miss*	Favetteville
4/8	W, 10-3	Ole Miss*	Fayetteville
4/10	W, 5-4	Oklahoma	Norman, Okla
4/13	L, 1-10	Auburn*	Auburn, Ala
4/14	L, 4-11	Auburn*	Auburn, Ala
4/15	L. 5-10	Auburn*	Auburn, Ala
4/17	W. 4-2	Oral Roberts	Tulsa, Okla
4/20	L, 7-8	Tennessee*	Knoxville, Tenn
4/21	L, 3-6	Tennessee*	Knoxville, Tenn
4/22	W. 14-1	Tennessee*	Knoxville, Tenn
4/24	L, 5-6	Oklahoma State	Tulsa, Okla
4/27	L. 4-5	Kentucky*	Lexington, Ky
4/28	W, 16-11	Kentucky*	Lexington, Ky
4/29	W. 9-5	Kentucky*	Lexington, Ky
5/1	W, 10-0	Oral Roberts	Favetteville
5/4	W. 8-1	LSU*	Fayetteville
5/5	W. 5-4	LSU*	Fayetteville
5/6	W, 3-4 W. 4-3	LSU*	Favetteville
5/11	w, 4-3 L, 6-11	Alabama*	Tuscaloosa, Ala
5/11 5/12	L, 6-11 L. 9-10	Alabama*	Tuscaloosa, Ala
5/12 5/13	L, 9-10 L. 6-8	Alabama*	Tuscaloosa, Ala
J/13	L, 0-0	MIDUDIIID	ruscalousa, Ald

2002 (35-28; 13-14 5th SEC West) Norm DeBriyn

Date Result Opponent Locat Z/12 IV, 5-4 Oklahoma City Fayettev 2/12 W, 5-4 Oklahoma City Fayettev 2/15 W, 18-1 Air Force Arlington, Te 2/16 L, 2-3 SMS Arlington, Te 2/17 W, 7-1 Texas-Arlington Arlington, Te 2/22 L, 1-7 Long Beach, St. Long Beach, C 2/23 L, 0-4 Long Beach, St. Long Beach, C	ille ille kas kas kas elif. elif.
2/12 W, 5-4 Oklahoma City Fayettev 2/15 W, 18-1 Air Force Arlington, Te 2/16 L, 2-3 SMS Arlington, Te 2/17 W, 7-1 Texas-Arlington Arlington, Te 2/22 L, 1-7 Long Beach, St. Long Beach, C 2/23 L, 0-4 Long Beach, St. Long Beach, C	ille xas xas xas alif. alif. alif.
2/15 W, 18-1 Air Force Arlington, Te 2/16 L, 2-3 SMS Arlington, Te 2/17 W, 7-1 Texas-Arlington Arlington, Te 2/22 L, 1-7 Long Beach St. Long Beach, C 2/23 L, 0-4 Long Beach St. Long Beach, C	xas xas xas alif. alif.
2/16 L, 2-3 SMS Arlington, Te 2/17 W, 7-1 Texas-Arlington Arlington, Te 2/22 L, 1-7 Long Beach, St. Long Beach, C 2/23 L, 0-4 Long Beach, C Long Beach, C	kas kas elif. elif. elif.
2/17 W, 7-1 Texas-Arlington Arlington, Te 2/22 L, 1-7 Long Beach St. Long Beach, C 2/23 L, 0-4 Long Beach St. Long Beach, C	xas alif. alif. alif.
2/23 L, 0-4 Long Beach St. Long Beach, C	alif. alif.
	alif.
2/24 W, 5-3 Long Beach St. Long Beach, C	
2/27 W, 7-1 Missouri Valley Fayettev	
3/5 W, 10-1 SMS Fayettev	
3/8 W, 5-2 McNeese State Fayettev	
3/9 L, 9-14 McNeese State Fayettev	
3/10 L, 1-4 McNeese State Fayettev 3/12 L, 1-7 Oklahoma Norman, 0	
3/12 L, 1-7 Oklahoma Norman, 0/ 3/15 L, 3-10 Georgia* Athens,	
3/16 L, 4-8 Georgia* Athens,	
3/17 W, 16-12 (10) Georgia* Athens,	
3/19 W, 11-10 Missouri Columbia,	
3/20 W, 6-4 Saint Louis St. Louis,	
3/22 L, 5-9 Alabama* Fayettev	
3/23 W, 10-0 Alabama* Fayettev	
3/24 L, 1-4 Alabama* Fayettev	ille
3/26 W, 16-4 Centenary Fayettev	ille
3/27 W, 10-2 Centenary Fayettev	ille
3/30 L, 3-4 Vanderbilt* Nashville, Te	
4/3 W, 7-4 SMS Springfield,	
4/5 W, 7-4 South Carolina* Fayettev	
4/6 W, 8-7 (15) South Carolina* Fayettev	
4/9 W, 9-6 Oklahoma Fayettev	
4/12 L, 4-17 Mississippi St.* Starkville, M	
4/13 W, 7-3 Mississippi St.* Starkville, M 4/14 L, 4-6 Mississippi St.* Starkville, M	
4/16 W, 14-0 Oral Roberts Tulsa, 0	
4/17 W, 5-1 Pittsburg State Fayettev	
4/19 L, 9-14 Tennessee* Fayettev	
4/20 W, 7-6 (12) Tennessee* Fayettev	
4/21 W, 9-2 Tennessee* Fayettev	
4/23 L, 2-3 Wichita State Fayettev	
4/26 L, 0-3 LSU* Baton Rouge,	La.
4/27 L, 0-8 LSU* Baton Rouge,	La.
4/28 L, 5-13 LSU* Baton Rouge,	La.
4/30 W, 6-3 Oral Roberts Fayettev	
5/1 L, 7-10 SMS Fayettev 5/3 W, 5-1 Kentucky* Fayettev	
5/4 L, 2-5 Kentucky* Fayettev	
5/5 L, 0-1 Kentucky* Fayettev 5/10 W, 5-4 Ole Miss* Oxford, M	
5/10 W, 5-4 Ole Miss* Oxford, M 5/11 W, 11-5 Ole Miss* Oxford, M	
5/12 W. 10-8 Ole Miss* Oxford, M	
5/14 L, 1-5 Southeast Mo. St. Fayettev	
5/15 L, 4-5 Southeast Mo. St. Fayettev	
5/17 W, 18-5 Auburn* Fayettev	
5/18 L, 3-7 Auburn* Fayettev	
5/19 W, 4-1 Auburn* Fayettev	
5/22 L, 1-10 South Carolina! Hoover, A	∖la.
5/23 W, 7-3 Auburn! Hoover, A	∖la.
5/24 L, 1-4 South Carolina! Hoover, A	
5/31 W, 8-5 Oklahoma+ Wichita, K	
6/1 W, 7-6 Oral Roberts+ Wichita, K	
6/2 W, 11-6 Oral Roberts+ Wichita, K	
6/7 W, 9-6 Clemson\$ Clemson,	s.C.
6/8 L, 7-8 Clemson\$ Clemson, 6/9 L, 4-7 Clemson\$ Clemson,	
6/9 L, 4-7 Clemson\$ Clemson, 5 * - SEC Game	J.U.

- * SEC Game ! SEC Tournament + NCAA Wichita Regional \$ NCAA Clemson Super Regional

2003 (35-22; 14-16 6th SEC West) Dave Van Horn

Date	Result	Opponent	Location
2/11	W, 9-5	Creighton	Fayetteville
2/14	W, 5-1	Eastern Illinois	Fayetteville
2/15	W, 17-3	Eastern Illinois	Fayetteville
2/21	W, 8-1	Navy	Memphis, Tenn.
2/23	W, 10-9	Memphis	Memphis, Tenn.
3/1	W, 8-7 (11)	Illinois-Chicago	Fayetteville
3/1	W, 6-4	Illinois-Chicago	Fayetteville
3/2	W, 13-2	Illinois-Chicago	Fayetteville
3/4	W, 6-2	Western Michigan	Fayetteville
3/5	W, 4-3	Western Michigan	Fayetteville
3/7	L, 8-9	Kansas State	Manhattan, Kan.
3/9	W, 12-4	Kansas State	Fayetteville
3/10	W, 4-3	Kansas State	Fayetteville
3/10	W, 18-5	Kansas State	Fayetteville
3/11	W, 2-1	Kansas	Fayetteville
3/14	L, 2-7	South Carolina*	Columbia, S.C.
3/16	W, 2-1	South Carolina*	Columbia, S.C.
3/16	W, 4-1	South Carolina*	Columbia, S.C.
3/19	W, 14-9	Centenary	Shreveport, La.
3/19	W, 19-7	Louisiana Tech	Shreveport, La.
3/21	L, 3-4 (10)	Mississippi State*	Fayetteville
3/22	L, 3-8	Mississippi State*	Fayetteville
3/23	L, 1-5	Mississippi State*	Fayetteville
3/25	W, 5-4	SMS	Fayetteville
3/28	W, 9-2	Kentucky*	Lexington, Ky.
3/29	W, 2-1	Kentucky*	Lexington, Ky.
3/30	W, 10-9	Kentucky*	Lexington, Ky.
4/1	W, 9-3	Oral Roberts	Fayetteville
4/4	W, 9-4	Georgia*	Fayetteville
4/5	W, 14-3	Georgia*	Fayetteville
4/6	L, 4-10	Georgia*	Fayetteville
4/11	L, 4-6	Vanderbilt*	Fayetteville
4/12	W, 17-7 W, 8-5	Vanderbilt*	Fayetteville
4/13		Vanderbilt*	Fayetteville
4/15	W, 8-2	Oral Roberts	Tulsa, Okla.
4/18	W, 9-7	Auburn*	Auburn, Ala.
4/19	W, 11-6	Auburn*	Auburn, Ala.
4/20	L, 2-5	Auburn*	Auburn, Ala.
4/22	L, 5-6 (10)	Wichita State	Wichita, Kan.
4/25	L, 2-10	Alabama*	Tuscaloosa, Ala.
4/26	L, 3-6	Alabama*	Tuscaloosa, Ala.
4/27	L, 2-14	Alabama*	Tuscaloosa, Ala.
4/29	W, 7-3 L, 2-5	Missouri Southern	Fayetteville
5/2 5/3		Ole Miss*	Fayetteville
5/4	W, 7-6 W. 6-3	Ole Miss*	Fayetteville
5/9	w, 6-3 L, 0-1 (12)	Ole Miss*	Fayetteville
5/10		Tennessee*	Knoxville, Tenn.
5/10	L, 1-8	Tennessee*	Knoxville, Tenn. Knoxville, Tenn.
5/16	L, 3-4 (11) L, 3-11	Tennessee* LSU*	
		LSU*	Fayetteville
5/17 5/18	W, 6-5 (10) L, 2-6	LSU*	Fayetteville
5/22	L, 2-6 L, 4-5	LSU!	Fayetteville Hoover, Ala.
5/23	L, 4-5 L, 7-8 (11)	Ole Miss!	Hoover, Ala.
5/30	L, 1-6 (II) L, 2-3	Lamar+	
5/31	L, 2-3 W, 10-7	Bucknell+	Austin, Texas Austin, Texas
5/31	W, 10-7 L, 6-7 (11)	Lamar+	Austin, Texas
	Game	Lailldl T	Austili, lexas

- * -SEC Game ! -SEC Tournament + NCAA Austin Regional



Cliff Lee was a fourth-round draft pick in 2000 by the Montreal Expos. He won the 2008 American League Cy Young Award with the Cleveland Indians and was a four-time All-Star for the Indians and the Philadelphia Phillies.

ALL-TIME RESULTS ||

2004 (45-24; 19-11 SEC Champs) Dave Van Horn

			-
Date	Result	Opponent	Location
2/13 2/14	W, 2-0 W, 22-2	Louisiana Tech Louisiana Tech	Fayetteville Fayetteville
2/15	W. 13-2	Louisiana Tech	Favetteville
2/20	W, 14-7	St. John's	Fayetteville
2/21	W, 6-5	St. John's	Fayetteville
2/22	W, 14-3	St. John's	Fayetteville
2/24	W, 7-1	McNeese State	Fayetteville
2/25 2/27	W, 7-2	McNeese State New Mexico C	Fayetteville ollege Station, Texas
2/27	L, 1-3 L, 5-7		ollege Station, Texas
2/28	W. 13-3		ollege Station, Texas
2/28	W, 6-4	Texas A&M C	ollege Station, Texas
2/29	L, 7-9 W, 5-2	Texas A&M C	ollege Station, Texas ollege Station, Texas
2/29		New Mexico C	ollege Station, Texas
3/6 3/7	L, 1-4 L, 4-11	Texas-Pan Am Texas-Pan Am	Edinburg, Texas
3/12	U, 4-11 W, 4-3	Illinois-Chicago	Edinburg, Texas Fayetteville
3/14	L, 1-9	Illinois-Chicago	Fayetteville
3/16	W, 10-9	Centenary	Fayetteville
3/17	W, 15-3	Centenary	Fayetteville
3/19	L, 1-11	Florida*	Gainesville, Fla.
3/20	W, 8-2	Florida*	Gainesville, Fla.
3/21 3/26	L, 6-7 (10) W, 5-3	Florida* South Carolina*	Gainesville, Fla. Fayetteville
3/27	W, 5-4	South Carolina*	Fayetteville
3/28	L, 2-10	South Carolina*	Fayetteville
3/30	W, 10-4	Wichita State	Fayetteville
4/2	L, 3-6	Alabama*	Fayetteville
4/3	W, 7-2	Alabama*	Fayetteville
4/4 4/6	W, 11-6 L, 5-6 (16)	Alabama* SMS	Fayetteville Fayetteville
4/9	W, 11-8	LSU*	Baton Rouge, La.
4/10		LSU*	Baton Rouge, La.
4/11	W, 11-10 W, 7-5	LSU*	Baton Rouge, La.
4/13	L, 4-6	Oral Roberts	Fayetteville
4/16	W, 6-3	Vanderbilt*	Nashville, Tenn.
4/17 4/18	W, 9-4 L, 8-14	Vanderbilt* Vanderbilt*	Nashville, Tenn. Nashville, Tenn.
4/20	W. 5-2	Oklahoma State	Fayetteville
4/23	W. 9-4	Kentucky*	Fayetteville
4/24	W, 5-4	Kentucky*	Fayetteville
4/25	W, 11-10	Kentucky*	Fayetteville
4/27	W, 8-4	Oral Roberts	Tulsa, Okla.
4/30 5/1	L, 3-9 W, 4-1	Tennessee* Tennessee*	Fayetteville Fayetteville
5/2	W, 5-3	Tennessee*	Fayetteville
5/7	L, 0-1	Ole Miss*	Oxford, Miss.
5/8	W, 3-1	Ole Miss*	Oxford, Miss.
5/9	L, 3-5	Ole Miss*	Oxford, Miss.
5/11	W, 13-2	Texas-Pan Ameri	
5/15 5/16	L, 2-3 L, 4-5	Mississippi State Mississippi State	 Starkville, Miss. Starkville, Miss.
5/16	W, 4-2	Mississippi State	
5/21	W, 9-7	Auburn*	Fayetteville
5/22	L, 4-7	Auburn*	Fayetteville
5/23	W, 15-3	Auburn*	Fayetteville
5/26	L, 6-8	Tennessee!	Hoover, Ala.
5/27 5/28	W, 4-3 W. 4-1	Ole Miss! Tennessee!	Hoover, Ala. Hoover, Ala.
5/29	W, 4-1 L, 2-3	South Carolina!	Hoover, Ala.
6/4	W, 4-1	Le Moyne+	Fayetteville
6/5	L, 1-4	Wichita State+	Fayetteville
6/5	W, 10-7	Missouri+	Fayetteville
6/6	W, 11-9	Wichita State+	Fayetteville
6/6 6/11	W, 4-3 W, 7-5	Wichita State+ Florida State\$	Fayetteville Fayetteville
6/12	W, 1-3 W. 4-2	Florida State\$	Fayetteville
6/18	L, 2-13	Texas#	Omaha, Neb.
6/19	L, 2-7	Arizona#	Omaha, Neb.


- 6/19 L, 2-7 Arizona#

 *- SEC Game
 !- SEC Tournament
 +- NCAA Fayetteville Regional
 \$- NCAA Fayetteville Super Regional
 #- College World Series

2005 (39-22; 13-17 T-5th SEC West) Dave Van Horn

Date	Result	Opponent	Location
2/11	W, 13-3	Dallas Baptist	Dallas, Texas
2/12	W, 8-1	Dallas Baptist	Arlington, Texas
2/13	W, 2-1	Texas-Arlington	Arlington, Texas
2/13	W, 4-1 (12)	Texas-Arlington	Arlington, Texas
2/18	W, 5-2	Louisiana Tech	Ruston, La.
2/19	L, 8-10	Louisiana Tech	Ruston, La.
2/20	W, 9-4	Louisiana Tech	Ruston, La.
2/25	W, 5-4	Minnesota	Fayetteville
2/26	W, 12-3	Minnesota	Fayetteville
2/27	W, 4-3	Minnesota	Fayetteville
3/3	W, 7-4	Illinois-Chicago	Fayetteville
3/5	W, 15-4	Illinois-Chicago	Fayetteville
3/6	W, 9-2	Illinois-Chicago	Fayetteville
3/8	W, 11-7	Oklahoma State	Stillwater, Okla.
3/11	W, 17-2	Eastern Illinois	Fayetteville
3/12	W, 12-1	Eastern Illinois	Fayetteville
3/13	W, 6-0	Eastern Illinois	Fayetteville
3/18	W, 9-1	South Carolina*	Columbia, S.C.
3/19	L, 3-12	South Carolina*	Columbia, S.C.
3/20	W, 5-3	South Carolina*	Columbia, S.C.
3/22	W, 10-1	Centenary	Shreveport, La.
3/23	W, 14-1	Centenary	Shreveport, La.
3/25	L, 3-5	Mississippi State*	Fayetteville
3/26	L, 4-13	Mississippi State*	Fayetteville
3/27	W, 10-5	Mississippi State*	Fayetteville
4/1	L, 1-5	Auburn*	Auburn, Ala.
4/2	L, 7-8	Auburn*	Auburn, Ala.
4/3	W, 8-6	Auburn*	Auburn, Ala.
4/5	W, 9-3	Northern Colorado	Fayetteville
4/6	W, 7-4	Northern Colorado	Fayetteville
4/8	W, 6-5	Vanderbilt*	Fayetteville
4/9	W, 5-4 (10)	Vanderbilt*	Fayetteville
4/10	W, 3-0	Vanderbilt*	Fayetteville
4/12	W, 15-8	Oral Roberts	Tulsa, Okla.
4/13	W, 14-5	SMS	Fayetteville
4/15	W, 4-1	Tennessee*	Knoxville, Tenn.
4/16	L, 2-8	Tennessee*	Knoxville, Tenn.
4/17	L, 3-4	Tennessee*	Knoxville, Tenn.
4/19	W, 9-4	SMS	Springfield, Mo.
4/22	L, 7-10	LSU*	Fayetteville
4/23	L, 0-7	LSU*	Fayetteville
4/24	L, 0-6	LSU*	Fayetteville
4/26	W, 5-2	Oral Roberts	Fayetteville
4/30	W, 8-5	Kentucky*	Lexington, Ky.
4/30	L, 8-11	Kentucky*	Lexington, Ky.
5/1	L, 1-7	Kentucky*	Lexington, Ky.
5/6	W, 4-1	Florida* Florida*	Fayetteville
5/7 5/8	W, 3-2 (10)	Florida*	Fayetteville
	L, 10-11	Alabama*	Fayetteville
5/13 5/14	W, 5-4	Alabama*	Tuscaloosa, Ala.
5/15	L, 2-5	Alabama*	Tuscaloosa, Ala. Tuscaloosa, Ala.
5/20	W, 3-2 L. 3-5	Ole Miss*	Fayetteville
5/21		Ole Miss*	
5/22	L, 2-10 L, 1-9	Ole Miss*	Fayetteville Fayetteville
5/25	L, 8-9	Florida!	
5/26	L, 6-9 L, 4-5	Alabama!	Hoover, Ala.
6/3	L, 4-5 W, 9-5	Miami (Ohio)+	Hoover, Ala. Austin, Texas
6/4	W, 9-5 W, 9-2	Texas+	Austin, Texas
6/5	L, 8-19	Texas+	Austin, Texas
6/6	L, 0-19 L, 2-5	Texas+	Austin, Texas
* - CEC	Camo	ICAU3'	AUSLIII, IEAGS

- * SEC Game ! SEC Tournament + NCAA Austin Regional



Jess Todd was an integral part of Arkansas' stellar pitching staff in 2007. He was one of three Razorback pitchers to be drafted in the first two rounds of the MLB Draft.

2006 (39-21; 18-12 2nd SEC West) Dave Van Horn

Date	Result	Opponent	Location
2/10	W, 4-1	George Mason^	Mobile, Ala.
2/11	W, 3-0	Oklahoma State*	Mobile, Ala.
2/12	W, 8-7	South Alabama^	Mobile, Ala.
2/17	W, 5-2	TCU%	Edinburg, Texas
2/18	W, 15-7	SF Austin%	Edinburg, Texas
2/19	W, 13-2	Texas-Pan Am%	Edinburg, Texas
2/24	W, 10-9	Louisiana Tech	Fayetteville
2/24	W, 13-2	Louisiana Tech	Fayetteville
2/25	W, 10-2	Louisiana Tech	Fayetteville
2/28	L, 2-5	Washington\$	Honolulu, Hawaii
3/1	W, 12-4	Texas-Arlington\$	Honolulu
3/2	W, 5-1 W. 5-3	Hawaii\$	Honolulu
3/3 3/4	W, 5-3 W, 7-1	Texas-Arlington\$	Honolulu
3/10	W, 1-1 W. 6-5	Texas-Arlington\$ Cal State Northridge	Honolulu Favetteville
3/11	W, 8-3 W, 8-1	Cal State Northridge	
3/12	W. 8-6	Cal State Northridge	
3/17	L. 3-6	Florida*	Gainesville, Fla.
3/18	W, 4-2	Florida*	Gainesville, Fla.
3/19	L. 7-8	Florida*	Gainesville, Fla.
3/21	W, 10-2	Centenary	Fayetteville
3/22	W, 8-5	Centenary	Fayetteville
3/24	L, 0-2	Georgia*	Fayetteville
3/25	L, 7-8	Georgia*	Fayetteville
3/26	W, 5-4 (10)	Georgia*	Fayetteville
3/28	W, 4-3 (11)	Wichita State	Wichita, Kan.
3/31	W, 6-1	Tennessee*	Fayetteville
4/1	L, 6-11	Tennessee*	Fayetteville
4/2	W, 13-11	Tennessee*	Fayetteville
4/4	L, 5-10	Missouri State	Fayetteville
4/7	L, 1-7	Vanderbilt*	Nashville, Tenn.
4/8	W, 5-3	Vanderbilt*	Nashville, Tenn.
4/9	W, 4-3	Vanderbilt*	Nashville, Tenn.
4/11	L, 2-4	Missouri State	Springfield, Mo.
4/14	W, 10-9	Kentucky*	Fayetteville
4/15	W, 10-6	Kentucky*	Fayetteville
4/16	L, 5-7	Kentucky*	Fayetteville
4/18	W, 2-1	Northern Colorado	Fayetteville
4/19	L, 2-4	Northern Colorado	Fayetteville
4/22	W, 6-2	Mississippi State*	Starkville, Miss.
4/22 4/23	L, 8-9	Mississippi State*	Starkville, Miss.
4/28	W, 6-4 L, 6-7	Mississippi State* LSU*	Starkville, Miss. Baton Rouge, La.
4/29	W. 4-2	LSU*	Baton Rouge, La.
4/30	W, 4-2 L, 5-7	LSU*	Baton Rouge, La.
5/2	L, 4-5	Oral Roberts	Tulsa, Okla.
5/5	W, 4-3 (11)	Alabama*	Fayetteville
5/6	W, 43 (II) W, 13-6	Alabama*	Fayetteville
5/7	W, 5-3	Alabama*	Fayetteville
5/12	W. 12-3	Ole Miss*	Oxford, Miss.
5/13	L, 3-7	Ole Miss*	Oxford, Miss.
5/14	L, 4-5	Ole Miss*	Oxford, Miss.
5/18	W, 6-3	Auburn*	Fayetteville
5/19	W, 10-5	Auburn*	Fayetteville
5/20	W, 11-2	Auburn*	Fayetteville
5/24	L, 4-9	Ole Miss!	Hoover, Ala.
5/25	L, 3-4	Alabama!	Hoover, Ala.
6/2	L, 3-4 (11)	Oral Roberts+	Fayetteville
6/3	W, 6-2	Princeton+	Fayetteville
6/4	L, 5-6	Oklahoma State+	Fayetteville
	uar Invitationa	1	

- ^ Jaguar Invitational
- * Jaguar Invitational

 % Al Ogletree Classic

 \$ Rainbow Baseball Tournament

 * SEC Game
 ! SEC Tournament

 + NCAA Fayetteville Regional

2007 (43-21; 18-12 1st SEC West) Dave Van Horn

Date	Result	Opponent	Location
2/2	W, 4-2	Louisiana Tech	Ruston, La
2/3	L, 2-9	Louisiana Tech	Ruston, La
2/4	W, 6-2	Louisiana Tech	Ruston, La
2/9	W, 13-1	Troy	Troy, Ala
2/10	L, 8-13	Troy	Troy, Ala
2/11	W, 16-2	Troy	Troy, Ala
2/18	W, 8-3	WiscMilwaukee	Fayetteville
2/18	W, 28-2	WiscMilwaukee	Fayetteville
2/19	W. 8-1	WiscMilwaukee	Favetteville
2/23	W, 12-1	Illinois State	Fayetteville
2/24	L, 10-12	Illinois State	Fayetteville
2/25	W, 9-8 (10)	Illinois State	Fayetteville
3/2	L. 4-5	Ole Miss^	Minneapolis, Minn
3/4	W. 5-1	Minnesota^	Minneapolis, Minn
3/4	L, 5-10	Minnesota^	Minneapolis, Minn
3/9	W, 8-7		Fayetteville
		Kansas	
3/10	W, 4-0 W, 5-2	Kansas	Fayetteville
3/11		Kansas	Fayetteville
3/13	W, 10-2	Oral Roberts	Fayetteville
3/16	W, 10-2	Kentucky*	Lexington, Ky
3/17	L, 5-7	Kentucky*	Lexington, Ky
3/18	W, 14-5	Kentucky*	Lexington, Ky
3/21	W, 16-14	Centenary	Shreveport, La
3/23	W, 8-7 (10)	Vanderbilt	Fayetteville
3/24	L, 3-6	Vanderbilt	Fayetteville
3/25	W, 8-3	Vanderbilt	Fayetteville
3/27	L, 3-5	Oral Roberts	Tulsa, Okla
3/30	W, 6-2	Tennessee*	Knoxville, Tenn
3/31	W, 4-3	Tennessee*	Knoxville, Tenn Knoxville, Tenn
4/1	W, 11-7	Tennessee*	
4/3	W, 14-6	Northern Colorado	
4/4	W, 9-7	Northern Colorado	
4/6	L, 9-11	Mississippi State*	Fayetteville
4/7	L, 1-2	Mississippi State*	Fayetteville
4/8	W, 9-3	Mississippi State*	Fayetteville
4/11	W, 2-0	Missouri State	Fayetteville
4/14	W, 14-3	Florida*	Fayetteville
4/14	W, 7-1	Florida*	Fayetteville
4/15	W, 10-7	Florida*	Fayetteville
4/18	W, 16-2	Missouri State	Springfield, Mo
4/20	L, 1-6	Georgia*	Athens, Ga
4/21	W, 7-6 (10)	Georgia*	Athens, Ga
4/22	W, 9-3	Georgia*	Athens, Ga
4/25	W, 10-2	Wichita State	Fayetteville
4/27	W, 12-1	Auburn*	Auburn, Ala
4/28	L, 9-11	Auburn*	Auburn, Ala
4/29	W, 8-1	Auburn*	Auburn, Ala
5/4	L, 5-6	LSU*	Fayetteville
5/5	W, 5-0	LSU*	Fayetteville
5/6	L, 3-5	LSU*	Fayetteville
5/11	L, 0-10	Alabama*	Tuscaloosa, Ala
5/12	W, 12-5	Alabama*	Tuscaloosa, Ala
5/13	L, 5-9	Alabama*	Tuscaloosa, Ala
5/17	L, 4-5	Ole Miss*	Fayetteville
5/18	W, 4-3 (10)	Ole Miss*	Fayetteville
5/19	L, 0-5	Ole Miss*	Fayetteville
5/23	W. 6-0	Alabama!	Hoover, Ala
5/24	W, 6-0	South Carolina!	Hoover, Ala
5/26	W, 3-2	South Carolina!	Hoover, Ala
5/27	L, 4-7	Vanderbilt!	Hoover, Ala
6/1	W. 9-0	Albany+	Fayetteville
6/2	L, 3-14	Oklahoma State+	Fayetteville
6/3	W, 6-0	Creighton+	Fayetteville
6/3	L, 6-7	Oklahoma State+	Fayetteville
	ry Queen Class		,

- ^ Dairy Queen Classic * SEC Game ! SEC Tournament + NCAA Fayetteville Regional



Scott Hode hit .293 with seven home runs and a team-leading 53 RBIs to lead Arkansas to the College World Series in 2004.

|| ALL-TIME RESULTS

2008 (34-24; 14-15 4th SEC West) Dave Van Horn

Dave van nom			
Date	Result	Opponent	Location
2/22	W, 9-4	Wright State	Fayetteville
2/23	W, 5-4	Wright State	Fayetteville
2/24	W, 7-3	Wright State	Fayetteville
2/27	W, 2-1	Kansas	Fayetteville
2/29	W, 9-8		ollege Station, Texas
3/1	L, 7-15		ollege Station, Texas
3/2	W, 8-6		ollege Station, Texas
3/5	W, 13-1	South Dakota Sta	
3/5	W, 20-4	South Dakota Sta	
3/7	W, 14-5	Siena	Fayetteville
3/8	W, 17-2	Siena	Fayetteville
3/9	W, 10-4	Siena Arizana Stata	Fayetteville
3/11 3/12	L, 5-6 L, 4-7	Arizona State Arizona State	Tempe, Ariz.
	U, 4-1 W, 5-1		Tempe, Ariz.
3/14 3/15	L, 11-15	Georgia* Georgia*	Fayetteville Fayetteville
3/16	L, 11 13 L, 2-13	Georgia*	Fayetteville
3/18	L, 1-6	Nebraska	Lincoln, Neb.
3/19	W. 9-4	Nebraska	Lincoln, Neb.
3/21	L, 7-8 (11)	LSU*	Baton Rouge, La.
3/22	W, 14-13 (10)	LSU*	Baton Rouge, La.
3/23	L, 2-4	LSU*	Baton Rouge, La.
3/25	W, 9-0	Centenary	Fayetteville
3/26	L, 1-5	Centenary	Fayetteville
3/29	L, 5-6 (12)	Vanderbilt*	Nashville, Tenn.
3/30	L, 2-6	Vanderbilt*	Nashville, Tenn.
4/1	W, 7-6 (10)	Missouri State	Springfield, Mo.
4/4	L, 2-5	Auburn*	Fayetteville
4/5	W, 5-4	Auburn*	Fayetteville
4/6	L, 10-12 (10)	Auburn*	Fayetteville
4/8	L, 4-9	Oral Roberts	Fayetteville
4/11	W, 2-1	Florida*	Gainesville, Fla.
4/12	L, 1-6	Florida*	Gainesville, Fla.
4/13	W, 10-4	Florida*	Gainesville, Fla.
4/15	L, 2-12	Oral Roberts	Tulsa, Okla.
4/16	W, 9-1	Alcorn State	Fayetteville
4/18 4/19	W, 5-4 W, 5-4 (10)	Tennessee* Tennessee*	Fayetteville
4/19		Tennessee*	Fayetteville Favetteville
4/22	L, 6-7 (10) W, 9-2	Northern Colorad	
4/23	W, 9-1	Northern Colorad	
4/25	L. 4-12	Ole Miss*	Oxford, Miss.
4/26	W, 13-11 (10)	Ole Miss*	Oxford, Miss.
4/27	W, 12-4	Ole Miss*	Oxford, Miss.
4/30	W, 14-6	Missouri State	Fayetteville
5/2	L, 7-11	Alabama*	Fayetteville
5/3	L, 6-11	Alabama*	Fayetteville
5/4	W, 5-4	Alabama*	Fayetteville
5/9	W, 12-11	South Carolina*	Fayetteville
5/10	W, 6-3	South Carolina*	Fayetteville
5/11	W, 4-2	South Carolina*	Fayetteville
5/12	W, 12-3	Mississippi Valley	St Fayetteville
5/15	L, 5-6	Mississippi State*	Starkville, Miss.
5/16	L, 5-6	Mississippi State*	
5/17	W, 15-10	Mississippi State*	
5/19	W, 12-6	Western Illinois	Fayetteville
5/30	L, 3-4	Pepperdine+	Palo Alto, Calif.
5/31	L, 1-5	Stanford+	Palo Alto, Calif.

- ^ Dominos Pizza Classic * SEC Game
- + NCAA Stanford Regional

2009 (41-24; 14-15 4th SEC West) Dave Van Horn

Date	Result	Opponent	Location
2/20	W, 4-2	Washington State	Fayetteville
2/20	W, 7-5 (10)	Washington State	Fayetteville
2/22	W, 4-3	Washington State	Fayetteville
2/24	L, 3-9	Kansas	Fayetteville
2/25	W, 9-8 (10)	Kansas	Fayetteville
2/27	W, 8-7 (10)	Western Illinois	Fayetteville
3/3	W, 7-3	Valparaiso	Fayetteville
3/6	W, 5-4 (10)	California	Fayetteville
3/7	L, 6-12	California	Fayetteville
3/8	W, 13-3	California	Fayetteville
3/10	L, 3-8	Centenary	Shreveport, La.
3/13	W, 11-4	Florida*	Fayetteville
3/14	W, 8-4	Florida*	Fayetteville
3/15	W, 4-2	Florida*	Fayetteville
3/17	W, 7-3	Nebraska	Fayetteville
3/18	L, 4-7	Nebraska	Fayetteville
3/20	W, 3-2	Auburn*	Auburn, Ala.
3/21	W, 10-6	Auburn*	Auburn, Ala.
3/22	W, 12-6	Auburn*	Auburn, Ala.
3/25	W, 10-0	Missouri State	Fayetteville
3/27	W, 20-9	Mississippi State*	Fayetteville
3/29	W, 5-1	Mississippi State*	Fayetteville
3/29	L, 4-12	Mississippi State*	Fayetteville
3/31	W, 2-0	Missouri State	Springfield, Mo.
4/3	W, 6-4	South Carolina*	Columbia, S.C.
4/4	L, 1-9	South Carolina*	Columbia, S.C.
4/5	W, 7-4	South Carolina*	Columbia, S.C.
4/7	W, 7-3	Arizona State	Fayetteville
4/8	W, 8-7	Arizona State	Fayetteville
4/10	L, 0-9	Vanderbilt*	Fayetteville
4/11	L, 6-13	Vanderbilt*	Fayetteville
4/14	L, 2-3	ULM	Fayetteville
4/15	W, 10-9 (10)	ULM	Fayetteville
4/17	L, 3-4	Georgia*	Athens, Ga.
4/18	L, 3-4	Georgia*	Athens, Ga.
4/19	W, 2-0	Georgia*	Athens, Ga.
4/21	W, 9-6	Oral Roberts	Tulsa, Okla.
4/24	W, 9-3	Tennessee*	Knoxville, Tenn.
4/25	L, 4-5	Tennessee*	Knoxville, Tenn.

4/26	W, 15-8	Tennessee*	Knoxville, Tenn.
4/28	W, 8-7 (10)	Oklahoma	Fayetteville
5/2	W, 11-4	LSU*	Fayetteville
5/2	L, 0-5	LSU*	Fayetteville
5/3	L, 3-4	LSU*	Fayetteville
5/8	L, 1-2	Alabama*	Tuscaloosa, Ala.
5/9	L, 6-8	Alabama*	Tuscaloosa, Ala.
5/10	L, 5-6	Alabama*	Tuscaloosa, Ala.
5/12	W, 3-2	Oral Roberts	Fayetteville
5/14	L, 5-7	Ole Miss*	Fayetteville
5/15	L, 3-9	Ole Miss*	Fayetteville
5/16	L, 3-16	Ole Miss*	Fayetteville
5/20	W, 8-5	Florida!	Hoover, Ala.
5/21	L, 1-2 (10)	Georgia!	Hoover, Ala.
5/22	W, 10-7	Florida!	Hoover, Ala.
5/23	L, 1-11 (7)	Vanderbilt!	Hoover, Ala.
5/29	W, 10-3	Washington St.+	Norman, Okla.
5/30	W, 17-6	Oklahoma+	Norman, Okla.
5/31	W, 11-0	Oklahoma+	Norman, Okla.
6/5	W, 7-2	Florida State\$	Tallahassee, Fla.
6/6	W, 9-8	Florida State\$	Tallahassee, Fla.
6/13	W, 10-6	Cal St. Fullerton#	Omaha, Neb.
6/15	L, 1-9	LSU#	Omaha, Neb.
6/17	W, 4-3 (12)	Virginia#	Omaha, Neb.
6/19	L. 5-14	LSU#	Omaha, Neb.

- 6/19 L, 5-14 * SEC Game
- ! SEC Tournament + NCAA Norman Regional
- \$ NCAA Tallahassee Super Regional # College World Series

2010 (43-21; 18-12 2nd SEC West) Dave Van Horn

Date	Result	Opponent	Location
2/19	W, 10-2	Ball State	Fayetteville
2/20	L, 2-5	Ball State	Fayetteville
2/21	W, 9-3	Ball State	Fayetteville
2/26	W, 10-1	Troy	Fayetteville
2/27	W, 10-8 W, 7-6	Troy	Fayetteville
2/28 3/2	W, 15-3	Troy Kansas	Fayetteville Fayetteville
3/5	W, 15-5 W, 7-3	California	Berkeley, Calif
3/6	W, 1-3 W, 9-5	California	
3/7	L, 0-6	California	Berkeley, Calif Berkeley, Calif
3/9	L, 2-3	South Dakota State	
3/10	W, 21-2	South Dakota State	
3/12	W, 14-6	WiscMilwaukee	Fayetteville
3/13	W, 7-0	WiscMilwaukee	Fayetteville
3/14	W, 3-2 (10)	WiscMilwaukee	Fayetteville
3/19	W, 6-3	LSU*	Baton Rouge, La
3/20	L, 7-8	LSU*	Baton Rouge, La
3/21	L, 1-5	LSU*	Baton Rouge, La
3/23	W, 3-2	McNeese State	Lake Charles, La
3/24	W, 7-6	McNeese State	Lake Charles, La
3/26	W, 9-8	Alabama*	Fayetteville
3/27	W, 4-3	Alabama*	Fayetteville
3/28	W, 10-5	Alabama*	Fayetteville
3/30	W, 18-2	Centenary	Fayetteville
3/31	W, 9-4	Centenary	Fayetteville
4/2	L, 8-12	Kentucky*	Fayetteville
4/3	W, 10-1	Kentucky*	Fayetteville
4/4 4/7	W, 17-16 W. 32-8	Kentucky*	Fayetteville
4/9	W, 32-6 W, 8-3	Saint Louis Mississippi State*	Fayetteville Starkville, Miss
4/10	W, 8-5	Mississippi State*	Starkville, Miss
4/11	W, 0 3 W, 13-3	Mississippi State*	Starkville, Miss
4/13	W, 4-3 (11)	New Mexico	Fayetteville
4/14	W. 5-4	New Mexico	Fayetteville
4/16	W, 10-2	Georgia*	Fayetteville
4/17	W, 10-2	Georgia*	Fayetteville
4/18	W, 13-5	Georgia*	Favetteville
4/20	W, 9-5	Oral Roberts	Fayetteville
4/23	W, 8-3	Florida*	Gainesville, Fla
4/24	L, 2-8	Florida*	Gainesville, Fla
4/25	L, 1-2	Florida*	Gainesville, Fla
4/28	W, 5-4	Missouri State	Fayetteville
4/30	W, 9-4	Auburn*	Fayetteville
5/1	L, 7-8	Auburn*	Fayetteville
5/2	L, 2-13	Auburn*	Fayetteville
5/7	W, 11-4	Ole Miss*	Oxford, Miss
5/8	L, 2-3	Ole Miss*	Oxford, Miss
5/9	W, 7-0	Ole Miss*	Oxford, Miss
5/11	W, 5-4 (10)		N. Little Rock, Ark
5/14	L, 2-3	South Carolina*	Fayetteville
5/15	L, 0-5	South Carolina*	Fayetteville
5/16	L, 3-5	South Carolina*	Fayetteville
5/18 5/20	L, 2-5 L, 3-4	Oklahoma Vanderbilt*	Norman, Okla Nashville, Tenn
5/21	L, 3-4 W. 4-3	Vanderbilt*	Nashville, Tenn
5/22	W, 4-5 W, 7-5	Vanderbilt*	Nashville, Tenn
5/26	L, 0-2	Vanderbilt!	Hoover, Ala
5/27	L, 0-2 L, 4-5	Florida!	Hoover, Ala
6/4	W, 19-7	Grambling State+	Fayetteville
6/5	W, 6-4	Washington State+	Fayetteville
6/6	L, 7-10	Washington State+	Fayetteville
6/7	W, 7-2	Washington State+	Fayetteville
6/12	L, 6-7 (12)	Arizona State\$	Tempe, Ariz
6/13	L, 5-7 (12)	Arizona State\$	Tempe, Ariz
· CE/	C Game		

- % Game played at Dickey-Stephens Park ! SEC Tournament
- + NCAA Fayetteville Regional \$ NCAA Tempe Super Regional

2011 (40-22; 15-15 1st SEC West) Dave Van Horn

Date	Result	Opponent	Location
2/18	W, 5-0	Delaware State	Fayetteville
2/19	W, 9-2	Delaware State	Fayetteville
2/20	W, 10-0	Delaware State	Fayetteville
2/25	W, 3-2	Utah	Fayetteville
2/26	W, 5-4	Utah	Fayetteville
2/27	W, 10-1	Utah	Fayetteville
3/1	L, 6-8	McNeese State	Fayetteville
3/2	W, 8-3	McNeese State	Fayetteville
3/4	W, 15-6	WiscMilwaukee	Fayetteville
3/5	W, 13-9	WiscMilwaukee	Fayetteville
3/6	W, 7-3	WiscMilwaukee	Fayetteville
3/10	W, 12-4	San Diego St.	San Diego, Calif.
3/11	W, 11-6	San Diego St.	San Diego, Calif.
3/12	L, 2-3	San Diego St.	San Diego, Calif.
3/13	W, 5-2	San Diego St.	San Diego, Calif.
3/15	W, 4-2	Kansas	Fayetteville
3/18	W, 6-5 (11)	Auburn*	Auburn, Ala.
3/19	L, 5-9	Auburn*	Auburn, Ala.
3/20	L, 7-8	Auburn*	Auburn, Ala.
3/22	W, 7-2	Memphis%	N. Little Rock, Ark.
3/23	W, 7-3	Memphis	Memphis, Tenn.
3/25	W, 2-1	Vanderbilt*	Fayetteville
3/26	L, 1-4	Vanderbilt*	Fayetteville
3/27	L, 1-2	Vanderbilt*	Fayetteville
4/1	L, 3-5	Alabama*	Tuscaloosa, Ala.
4/2	L, 3-5	Alabama*	Tuscaloosa, Ala.
4/3	W, 4-3	Alabama*	Tuscaloosa, Ala.
4/6	W, 6-5	Texas State	Fayetteville
4/8	W, 2-0	LSU*	Fayetteville
4/9	W, 4-3 W, 5-4	LSU* LSU*	Fayetteville
4/10 4/12	W, 2-1	Missouri State	Fayetteville Springfield, Mo.
4/12	W, 2-1 W, 6-5	Mississippi State*	Fayetteville
4/16	W, 6-1	Mississippi State*	Favetteville
4/17	L, 3-5	Mississippi State*	Fayetteville
4/19	W, 6-5	Oral Roberts	Tulsa, Okla.
4/23	L, 2-3	Kentucky*	Lexington, Ky.
4/23	L, 1-3	Kentucky*	Lexington, Ky.
4/24	W, 5-1 (6)	Kentucky*	Lexington, Ky.
4/29	W. 10-4	Georgia*	Athens, Ga.
4/30	L, 0-3	Georgia*	Athens, Ga.
5/1	L, 5-6	Georgia*	Athens, Ga.
5/3	W, 10-0	Southeast Mo. St.	Fayetteville
5/4	L, 5-6	Southeast Mo. St	Fayetteville
5/5	W, 4-3	Florida*	Fayetteville
5/6	W, 5-3	Florida*	Fayetteville
5/7	L, 3-5	Florida*	Fayetteville
5/13	W, 6-2	South Carolina*	Columbia, S.C.
5/14	L, 5-6	South Carolina*	Columbia, S.C.
5/15	L, 1-7	South Carolina*	Columbia, S.C.
5/17	W, 6-2	UT Martin	Fayetteville
5/19	L, 1-2	Ole Miss*	Fayetteville
5/21	W, 2-0	Ole Miss*	Fayetteville
5/21	W, 5-3	Ole Miss*	Fayetteville
5/25	L, 4-7	Alabama!	Hoover, Ala.
5/26	W, 7-2	Mississippi State!	Hoover, Ala.
5/27	W, 4-1	Alabama!	Hoover, Ala.
5/28	L, 2-3	Vanderbilt!	Hoover, Ala.
6/3	L, 2-3	Charlotte+	Tempe, Ariz.
6/4	W, 3-0	New Mexico+	Tempe, Ariz.
6/5	W, 11-3	Charlotte+	Tempe, Ariz.
6/5	L, 4-13	Arizona State+	Tempe, Ariz.
	C Game		
% - Gá	ame plaved at l	Dickev-Stephens Park	(

- % Game played at Dickey-Stephens Park ! SEC Tournament + NCAA Tempe Regional

2012 (46-22; 16-14 T-2nd SEC West) Dave Van Horn

Date	Result	Opponent	Location
2/17	W, 11-5	Villanova	Fayetteville
2/18	W, 13-1	Villanova	Fayetteville
2/19	W, 17-1	Villanova	Fayetteville
2/21	W, 8-7	Northwestern State	
2/22	W, 6-2	Northwestern State	
2/24	W, 7-3	Valparaiso	Fayetteville
2/25	W, 4-3	Valparaiso	Fayetteville
2/26	L, 9-10 (10)	Valparaiso	Fayetteville
2/28	W, 5-0	BYU	Fayetteville
2/29 3/2	W, 8-1 W, 3-1	BYU Texas Tech^	Fayetteville Houston, Texas
3/3	L, 1-4	Houston*	Houston, Texas
3/4	W, 7-3	Texas^	Houston, Texas
3/9	W, 4-0	Binghamton	Fayetteville
3/10		Binghamton	Fayetteville
3/10	W, 5-3 W, 6-0	Binghamton	Fayetteville
3/13	W, 1-0	Gonzaga	Fayetteville
3/14	W, 5-3	Gonzaga	Fayetteville
3/16	W, 4-3 (12)	Alabama*	Fayetteville
3/17	W, 8-4	Alabama*	Fayetteville
3/18	W, 7-4	Alabama*	Fayetteville
3/21	W, 10-2	Nevada	Fayetteville
3/23	L, 2-11	Mississippi St.*	Starkville, Miss.
3/24 3/25	W, 8-0 W, 8-5 (11)	Mississippi St.*	Starkville, Miss.
3/30	L, 6-10	Mississippi St.* LSU*	Starkville, Miss. Baton Rouge, La.
3/31	L, 1-2	LSU*	Baton Rouge, La.
4/1	L, 2-3 (11)	LSU*	Baton Rouge, La.
4/6	L, 2-4	Georgia*	Fayetteville
4/7	W, 8-3	Georgia*	Fayetteville
4/8	W, 8-0	Georgia*	Fayetteville
4/10	L, 0-4	Oklahoma	Norman, Okla.
4/13	W, 8-7	Kentucky*	Fayetteville
4/14	L, 4-5	Kentucky*	Fayetteville
4/14	L, 1-2	Kentucky*	Fayetteville
4/17	W, 8-3	Stephen F. Austin	Fayetteville
4/17 4/21	W, 4-3 L, 2-8	Stephen F. Austin	Fayetteville
4/21	L, 2-0 L, 0-1	Ole Miss* Ole Miss*	Oxford, Miss. Oxford, Miss.
4/22	W, 11-3	Ole Miss*	Oxford, Miss.
4/24	W, 6-1	Oral Roberts	Fayetteville
4/27	L, 2-3	Florida*	Gainesville, Fla.
4/28	W, 5-1	Florida*	Gainesville, Fla.
4/29	W, 3-1 (10)	Florida*	Gainesville, Fla.
5/1	W, 6-3	Missouri	Fayetteville
5/2	W, 2-0	Missouri	Fayetteville
5/4	L, 6-8 (10)	South Carolina*	Fayetteville
5/5	W, 7-6	South Carolina*	Fayetteville
5/6	L, 7-10	South Carolina* Auburn*	Fayetteville
5/10 5/11	L, 2-3 (10) W, 5-4	Auburn*	Fayetteville Fayetteville
5/12	L, 5-12	Auburn*	Fayetteville
5/15	W, 6-5 (10)		N. Little Rock, Ark.
5/17	W, 8-0	Tennessee*	Knoxville, Tenn.
5/18	W, 10-3	Tennessee*	Knoxville, Tenn.
5/19	W, 8-2	Tennessee*	Knoxville, Tenn.
5/22	L, 1-9	Mississippi State!	Hoover, Ala.
5/23	L, 0-2	Ole Miss!	Hoover, Ala.
6/1	W, 5-4	Sam Houston St+	Houston, Texas
6/2	W, 1-0	Rice+	Houston, Texas
6/3	W, 5-1	Sam Houston St+	Houston, Texas Waco, Texas
6/9	L, 1-8	Baylor\$	Waco, Iexas
6/10 6/11	W, 5-4	Baylor\$	Waco, Texas
6/16	W, 1-0 (10) W. 8-1	Baylor\$ Kent State#	Waco, Texas Omaha, Neb.
	W, 0-1 W, 2-1	South Carolina#	Omaha, Neb.
6/21		South Carolina#	Omaha, Neb.
6/22	L, 0-2 L, 2-3	South Carolina#	Omaha, Neb.
	uston College C		

- *- Houston College Classic

 *- SEC Game

 %- Game played at Dickey-Stephens Park

 !- SEC Tournament

 -- NCAA Houston Regional

- \$ NCAA Waco Super Regional # College World Series



In three years at Arkansas, Nick Schmidt went 22-8 with a 2.83 ERA. The southpaw was the No. 23 pick of the San Diego Padres

ALL-TIME RESULTS ||

2013 (39-22; 18-11 2nd SEC West) Dave Van Horn

	υ	ave van Horn	
Date	Result	Opponent	Location
2/15	W, 9-1	Western Illinois	Fayetteville
2/16	W, 7-2	Western Illinois	Fayetteville
2/17	L, 5-7	Western Illinois	Favetteville
2/19	W, 14-0 (7)	New Orleans	Fayetteville
2/19	W, 3-0	New Orleans	Fayetteville
2/22	W, 10-4	Evansville	Fayetteville
2/23	W. 5-2	Evansville	Fayetteville
2/24	W, 10-2	Evansville	Fayetteville
2/28	L, 2-3	vs. Arizona State^	Surprise, Ariz.
3/1	L, 0-3	vs. Gonzaga^	Surprise, Ariz.
3/2	L, 1-3	vs. Arizona State^	Surprise, Ariz.
3/3	L, 3-4	vs. Pacific^	Surprise, Ariz.
3/7	W, 2-0	San Diego State	Fayetteville
3/8	W, 4-3	San Diego State	Fayetteville
3/9	W, 8-2	San Diego State	Favetteville
3/9	W, 4-1	San Diego State	Fayetteville
3/12	W, 20-2	Alabama A&M	Fayetteville
3/13	W, 13-0	Alabama A&M	Fayetteville
3/15	L, 1-7	Ole Miss*	Fayetteville
3/16	W, 10-1	Ole Miss*	Fayetteville
3/17	L, 4-6 (13)	Ole Miss*	Fayetteville
3/22	W, 15-3	South Carolina*	Columbia, S.C.
3/23	W, 4-2	South Carolina*	Columbia, S.C.
3/24	W, 5-3 (11)	South Carolina*	Columbia, S.C.
3/26	W, 5 5 (11)	Miss. Valley St.	Fayetteville
3/27	W, 2-1	Miss. Valley St%	N. Little Rock, Ark.
3/29	W, 5-4	Mississippi St.*	Fayetteville
3/30	L. 1-4	Mississippi St.*	Fayetteville
3/31	W, 3-1	Mississippi St.*	Fayetteville
4/4	W, 3-1	at Alabama*	Tuscaloosa, Ala.
4/5	W, 6-0	at Alabama*	Tuscaloosa, Ala.
4/6	L, 0-5	at Alabama*	Tuscaloosa, Ala.
4/9	L, 0-3	New Mexico	Fayetteville
4/9	W, 4-3	New Mexico	Fayetteville
4/12	L, 2-6	LSU*	Fayetteville
4/13	W, 8-3	LSU*	Fayetteville
4/14	L, 3-5 (10)	LSU*	Fayetteville
4/16	L, 0-3	at Nebraska	Lincoln, Neb.
4/16	L, 2-4	at Nebraska	Lincoln, Neb.
4/19	L, 3-5	Texas A&M*	Fayetteville
4/20	W, 12-2	Texas A&M*	Fayetteville
4/21	W, 2-1	Texas A&M*	Fayetteville
4/26	W. 2-0	at Georgia*	Athens, Ga.
4/27	W, 2-1	at Georgia*	Athens, Ga.
4/30	W, 6-3	Missouri State	Fayetteville
5/3	W, 2-1	at Kentucky*	Lexington, Ky.
5/4	W, 5-3	at Kentucky*	Lexington, Ky.
5/4	L, 3-4	at Kentucky*	Lexington, Ky.
5/10	L. 3-8	Tennessee*	Fayetteville
5/11	W, 11-1	Tennessee*	Fayetteville
5/12	W, 10-2	Tennessee*	Fayetteville
5/16	L, 0-3	at Auburn*	Auburn, Ala.
5/17	W, 1-0	at Auburn*	Auburn, Ala.
5/18	L, 6-11	at Auburn*	Auburn, Ala.
5/22	W, 2-1 (10)	vs. Ole Miss!	Hoover, Ala.
5/23	W, 4-1	vs. LSU!	Hoover, Ala.
5/25	L, 1-3	vs. LSU!	Hoover, Ala.
5/31	L, 1-4	vs. Bryant+	Manhattan, Kan.
6/1	W, 3-1	vs. Wichita St+	Manhattan, Kan.
6/2	W, 12-3	vs. Bryant+	Manhattan, Kan.
6/2	L, 3-4	at Kansas St.+	Manhattan, Kan.
0/L	L, J 4	at numbus st.	mainiattan, Nan.

- 6/2 L, 3-4 at Kansas St.+
 ^- Coca-Cola Classic
 *- SEC Game
 %- Game played at Dickey-Stephens Park
 !- SEC Tournament
 +- NCAA Manhattan Regional

2014 (40-25; 16-14 4th SEC West) Dave Van Horn

Date	Result	Opponent	Location
2/14	W, 12-2	Appalachian St.	Fayetteville
2/15	W, 7-6	Appalachian St.	Fayetteville
2/16	W, 8-3	Appalachian St.	Fayetteville
2/21	W, 6-2	Eastern Illinois	Fayetteville
2/22	W, 8-3	Eastern Illinois	Fayetteville
2/23	W, 8-3	Eastern Illinois	Fayetteville
2/28 3/1	W, 12-1	South Alabama	Fayetteville
3/1	L, 1-2 L, 3-5	South Alabama South Alabama	Fayetteville Fayetteville
3/7	L, 1-2	vs. San Francisco [^]	Berkeley, Calif.
3/8	W, 4-0	vs. Tulane^	Berkeley, Calif.
3/9	L, 3-4	at California^	Berkeley, Calif.
3/9	L, 1-2	at California*	Berkeley, Calif.
3/14	L, 1-2	at Florida*	Gainesville, Fla.
3/15	L. 0-1	at Florida*	Gainesville, Fla.
3/15 3/16	L, 0-1 W, 9-3	at Florida*	Gainesville, Fla. Gainesville, Fla.
3/18	W, 4-3	Grambling St.	Fayetteville
3/19	W, 8-0	Grambling St.	Fayetteville
3/21	L, 9-17	Alabama*	Fayetteville
3/22	W, 2-1	Alabama*	Fayetteville
3/23	W, 1-0	Alabama*	Fayetteville
3/25	W, 6-0	Miss. Valley St.	Fayetteville
3/25	W, 12-1	Miss. Valley St.	Fayetteville
3/26	W, 3-0	vs. Miss. Valley St.9	
3/29	W, 4-0	at Mississippi St.*	Starkville, Miss.
3/29	L, 1-5	at Mississippi St.*	Starkville, Miss.
3/30	L, 1-5	at Mississippi St.*	Starkville, Miss.
4/1	W, 4-3	Nebraska	Fayetteville
4/2	L, 4-6	Nebraska	Fayetteville
4/4	L, 1-2	South Carolina*	Fayetteville
4/4	W, 4-1	South Carolina*	Fayetteville
4/5 4/8	W, 7-0	South Carolina*	Fayetteville
4/0 4/9	L, 7-10	UNLV	Fayetteville
4/9 4/11	W, 9-2 L, 3-5	at LSU*	Fayetteville Baton Rouge, La.
4/12	L, 4-5	at LSU*	Baton Rouge, La.
4/13	W, 10-4	at LSU*	Baton Rouge, La.
4/15	W, 7-2	Stephen F. Austin	Fayetteville
4/18	W, 6-2	Vanderbilt*	Fayetteville
4/19	L, 1-2	Vanderbilt*	Fayetteville
4/20	W. 3-1	Vanderbilt*	Fayetteville
4/22	W, 8-1	Northwestern St.	Fayetteville
4/23	W, 15-3	Northwestern St.	Fayetteville
4/25	L, 1-2	Auburn*	Fayetteville
4/26	W, 4-3 (10)	Auburn*	Fayetteville
4/26	L, 2-7	Auburn*	Fayetteville
4/29	W, 4-1	at Missouri State	Springfield, Mo.
5/2	L, 2-3	at Ole Miss*	Oxford, Miss.
5/3	L, 4-7	at Ole Miss*	Oxford, Miss.
5/4	W, 11-1	at Ole Miss*	Oxford, Miss.
5/9	W, 3-2	Texas A&M*	Fayetteville
5/10	W, 7-3	Texas A&M*	Fayetteville
5/11	L, 5-6 (10)	Texas A&M*	Fayetteville
5/15	W, 9-4	at Missouri*	Columbia, Mo.
5/16	W, 4-0	at Missouri*	Columbia, Mo.
5/17 5/20	W, 7-5 (10) W, 4-0	at Missouri* vs. Texas A&M!	Columbia, Mo.
5/21	W. 2-1	vs. Ole Miss!	Hoover, Ala. Hoover, Ala.
5/22	L, 2-7	vs. LSU!	Hoover, Ala.
5/23	W, 8-7	vs. Ole Miss!	Hoover, Ala.
5/24	L, 1-11	vs. LSU!	Hoover, Ala.
5/30	W, 3-2		Charlottesville, Va.
5/31	L. 0-3	at Virginia+	Charlottesville, Va.
6/1	W, 10-0		Charlottesville, Va.
6/1	L, 2-9		Charlottesville, Va.
	Baseball Classic		

- * SEC Game
- % Game played at Dickey-Stephens Park ! SEC Tournament
- + NCAA Charlottesville Regional



Arkansas advanced to the College World Series for the seventh time in program history in 2012 after winning two of three games over No. 4 Baylor in the Waco Super Regional.



The Razorbacks won a thrilling game three in the NCAA Fayetteville Super Regional to advance to the 2015 College World Series - the school's eighth appearance in Omaha.

2015 (40-25; 17-12 3rd SEC West) Dave Van Horn

Date Mesult Opponent Location Fayetteville 2/14 W, 13-1 North Dakota Fayetteville 2/14 W, 12-1 North Dakota Fayetteville 2/20 L, 5-9 vs. UCF^ Mobile, Ala. Alabama^ Mobile, Ala. Alabama^ Mobile, Ala. Alabama^ Mobile, Ala. 3/2 W, 4-1 Eastern Illinois Fayetteville 3/2 W, 8-1 Eastern Illinois Fayetteville Fayetteville 3/3 W, 4-1 Eastern Illinois Fayetteville Fayetteville 3/3 W, 7-0 Eastern Illinois Fayetteville Alabama^ Mobile, Ala. Alabama^ Mobile, Ala. Alabama^ Mobile, Ala. 3/2 W, 8-1 Loyola Marymount Fayetteville Alabama^ Alabama, Neb. Alabama^ Alabama, Neb. Alabama^ Alabama, Neb. Alabama^ Alabama, Neb. Alabama Alabama, Neb. Alabama^ Alabama, Neb. Ala	D-4-	D 14	0	1 41
2/14 W, 13-2 North Dakota	<u>Date</u>	Result W 11-4	Opponent North Dakota	Location Favetteville
		W. 13-2		
2/22 L, 6-13 vs. Maryland^ Mobile, Ala. 3/2 W, 4-1 Eastern Illinois Fayetteville 3/2 W, 8-1 Eastern Illinois Fayetteville 3/3 W, 7-0 Loyola Marymount Fayetteville 3/6 W, 2-1 Loyola Marymount Fayetteville 3/7 W, 13-7 Loyola Marymount Fayetteville 3/10 L, 2-6 Gonzaga Fayetteville 3/11 L, 7-8 at Vanderbilt* Nashville, Tenn. 3/14 L, 7-9 at Vanderbilt* Nashville, Tenn. 3/15 L, 0-1 at Vanderbilt* Nashville, Tenn. 3/16 L, 1-9 at Vanderbilt* Nashville, Tenn. 3/17 W, 4-3 Southeast Mo. St. Fayetteville 3/18 L, 1-12 Southeast Mo. St. Fayetteville 3/19 L, 4-7 LSU* Fayetteville 3/20 L, 3-16 LSU* Fayetteville 3/21 L, 4-7 LSU* Fayetteville <t< td=""><td></td><td>L, 5-9</td><td>vs. UCF^</td><td>Mobile, Ala.</td></t<>		L, 5-9	vs. UCF^	Mobile, Ala.
		L, 6-13		
3/3 W, 7-0		W, 4-1 W 0-1		
3/6 W. 2-1 Loyola Marymount Fayetteville 3/7 W, 13-7 Loyola Marymount Fayetteville 3/8 L. 0-9 Loyola Marymount Fayetteville 3/10 L. 2-6 Gonzaga Fayetteville 3/11 L. 5-15 Gonzaga Fayetteville 3/14 L. 1-8 at Vanderbilt* Nashville, Tenn. 3/15 L. 0-1 at Vanderbilt* Nashville, Tenn. 3/17 W, 4-3 Southeast Mo. St. Fayetteville 3/18 L. 11-12 Southeast Mo. St. Fayetteville 3/18 L. 11-12 Southeast Mo. St. Fayetteville 3/18 L. 14-12 Southeast Mo. St. Fayetteville 3/18 L. 4-7 L SU* Fayetteville 3/20 L. 3-16 L SU* Fayetteville 3/21 L. 4-7 L SU* Fayetteville 3/25 W, 7-3 at Memphis Memphis, Tenn. 3/26 W, 10-3 Ole Miss* Fayetteville 3/27 </td <td></td> <td></td> <td></td> <td></td>				
13/7				
3/10				
		L, 0-9	Loyola Marymount	Fayetteville
3/14 L, 7-8 at Vanderbilt* Nashville, Tenn. 3/15 L, 0-1 at Vanderbilt* Nashville, Tenn. 3/17 W, 4-3 Southeast Mo. St. Fayetteville 3/18 L, 11-12 Southeast Mo. St. Fayetteville 3/18 L, 11-12 Southeast Mo. St. Fayetteville 3/19 W, 5-1 LSU* Fayetteville 3/20 L, 3-16 LSU* Fayetteville 3/21 L, 4-7 LSU* Fayetteville 3/22 L, 4-7 Us. Memphis Memphis, Tenn. 3/25 W, 7-3 at Memphis Memphis, Tenn. 3/26 W, 10-3 Ole Miss* Fayetteville 3/28 W, 5-2 Ole Miss* Fayetteville 3/31 L, 0-2 Missouri State Fayetteville 3/31 L, 0-2 Missouri State Fayetteville 4/3 W, 10-7 at Aluburn* Auburn, Ala. 4/5 W, 6-4 At Suburn* Auburn, Ala. 4/7 <t< td=""><td></td><td>L, 2-6</td><td></td><td></td></t<>		L, 2-6		
3/14 L. 1-9 at Vanderbilt* Nashville, Tenn. 3/15 L. 0-1 at Vanderbilt* Nashville, Tenn. 3/17 W. 4-3 Southeast Mo. St. Fayetteville 3/18 L. 11-12 Southeast Mo. St. Fayetteville 3/19 W, 5-1 LSU* Fayetteville 3/20 L, 3-16 LSU* Fayetteville 3/21 L, 4-7 LSU* Fayetteville 3/22 L, 4-5 vs. Memphis M. Memphis, Tenn. 3/26 W, 10-3 Ole Miss* Fayetteville 3/27 L, 4-5 Ole Miss* Fayetteville 3/28 W, 5-2 Ole Miss* Fayetteville 3/31 L, 0-2 Missouri State Fayetteville 4/3 W, 10-7 at Auburn* Auburn, Ala. 4/3 W, 10-7 at Auburn* Auburn, Ala. 4/3 W, 10-7 at Auburn* Auburn, Ala. 4/17 W, 8-1 Miss. Valley St. Fayetteville 4/18 W, 1				
3/15				
3/17				Nashville, Tenn
3/18		W. 4-3		
3/21				
3/24				Fayetteville
3/25 W, 7-3 at Memphis Memphis, Tenn. 3/26 W, 10-3 Ole Miss* Fayetteville 3/27 L, 4-5 Ole Miss* Fayetteville 3/28 W, 5-2 Ole Miss* Fayetteville 3/28 W, 5-2 Ole Miss* Fayetteville 4/3 W, 10-7 at Auburn* Auburn, Ala. 4/4 L, 2-3 at Auburn* Auburn, Ala. 4/5 W, 6-4 at Auburn* Auburn, Ala. 4/7 W, 8-1 Miss. Valley St. Fayetteville 4/8 W, 14-0 Miss. Valley St. Fayetteville 4/10 W, 5-3 Kentucky* Fayetteville 4/11 L, 4-16 Kentucky* Fayetteville 4/12 W, 7-3 Kentucky* Fayetteville 4/14 W, 8-2 Stephen F. Austin Fayetteville 4/15 W, 15-3 Stephen F. Austin Fayetteville 4/16 W, 8-2 Stephen F. Austin Fayetteville 4/17 W, 8-1 Austin Fayetteville 4/18 W, 8-2 Stephen F. Austin Fayetteville 4/19 W, 8-2 Austin Fayetteville 4/19 W, 8-2 Austin Fayetteville 4/19 W, 8-1 Austin Fayetteville 4/19 W, 8-2 Austin Fayetteville 4/19 W, 8-1 Austin Fayetteville 4/19 W, 8-2 Austin Fayetteville 4/20 W, 6-1 Mississisppi State* Fayetteville 4/25 W, 6-1 Mississisppi State* Fayetteville 4/26 W, 6-1 Mississisppi State* Fayetteville 4/27 W, 6-1 Austin Fayetteville 4/28 W, 6-1 Austin Fayetteville 4/29 W, 6-1 Austin Fayetteville 4/29 W, 6-1 Austin Fayetteville 4/29 W, 6-1 Austin Fayetteville 4/20 W, 6-1 Austin Fayetteville 4/20 W, 6-1 Austin Fayetteville 4/20 W, 6-1 Austin Fayetteville 5/10 W, 8-2 Austin Fayetteville 5/10 W, 8-1 Austin Fayetteville 5/10 W, 8-2 Austin Fayetteville 5/10 W, 8-1 Austin Fayetteville 5/10 W, 8-2 Austin Fayetteville 5/10 W, 8-2 Austin Fayetteville 5/10 W, 8-1 Austin Fayetteville 6/10 W, 8-2 Austin Fayetteville 6/10 W, 8-1 Austin Fayetteville 6/10 W, 8-2 Austin Fayetteville 6/10 W, 8-2 Austin Fayetteville 6/10 W, 8-3 Austin Fayetteville 6/10 W, 8-1 Austin Fayetteville 6/10 W, 8-2 Austin Fayetteville 6/10 W, 8-3 Aust				
3/26 W. 10-3 Ole Miss* Fayetteville 3/28 W. 5-2 Ole Miss* Fayetteville 3/28 W. 5-2 Ole Miss* Fayetteville 3/31 L. 0-2 Missouri State Fayetteville 4/3 W. 10-7 at Auburn* Auburn, Ala. 4/4 L. 2-3 at Auburn* Auburn, Ala. 4/5 W. 6-4 at Auburn* Auburn, Ala. 4/6 W. 6-8 at Auburn* Auburn, Ala. 4/7 W. 8-1 Miss. Valley St. Fayetteville 4/10 W. 5-3 Kentucky* Fayetteville 4/10 W. 5-3 Kentucky* Fayetteville 4/11 W. 8-2 Stephen F. Austin Fayetteville 4/12 W. 7-3 Kentucky* Fayetteville 4/15 W. 8-2 Stephen F. Austin Fayetteville 4/16 W. 8-2 Stephen F. Austin Fayetteville 4/18 W. 8-2 At Easa A&M* College Station, Texas 4/19 W. 8-2 at Texas A&M* College Station, Tex				
3/27				
3/28 W, 5-2 Ole Miss* Fayetteville 4/3 W, 10-7 at Auburn* Auburn, Ala. Ald				
3/31 L. 0-2 Missouri State Fayetteville 4/3 W. 10-7 at Auburn* Auburn, Ala. 4/4 L. 2-3 at Auburn* Auburn, Ala. 4/5 W. 6-4 at Auburn* Auburn, Ala. 4/7 W. 8-1 Miss. Valley St. Fayetteville 4/8 W. 14-0 Miss. Valley St. Fayetteville 4/8 W. 14-0 Miss. Valley St. Fayetteville 4/10 W. 5-3 Kentucky* Fayetteville 4/11 L. 4-16 Kentucky* Fayetteville 4/12 W. 7-3 Kentucky* Fayetteville 4/12 W. 7-3 Kentucky* Fayetteville 4/15 W. 15-3 Stephen F. Austin Fayetteville 4/16 W. 8-2 Stephen F. Austin Fayetteville 4/17 W. 8-2 Stephen F. Austin Fayetteville 4/18 W. 9-8 at Texas A&M* College Station, Texas 4/19 W. 8-2 at Texas A&M* College Station, Texas 4/19 W. 8-2 at Texas A&M* College Station, Texas 4/19 W. 8-2 at Texas A&M* College Station, Texas 4/19 W. 8-1 Mississippi State* Fayetteville 4/26 W. 7-6 Mississippi State* Fayetteville 4/26 W. 7-6 Mississippi State* Fayetteville 4/26 W. 8-1 Alabama* Hoover, Ala. 5/10 W. 5-1 Tennessee* Fayetteville 5/10 W. 5-2 Tennessee* Fayetteville 5/10 W. 6-2 At Alabama* Hoover, Ala. 5/8 L. 4-5 Tennessee* Fayetteville 5/10 W. 6-2 Tennessee* Fayetteville 5/10 W. 6-2 Tennessee* Fayetteville 5/10 W. 6-3 At Georgia* Athens, Ga. 5/15 W. 8-1 At Georgia* Athens, Ga. 5/15 W. 8-1 At Georgia* Athens, Ga. 5/16 W. 8-1 At Georgia* Athens, Ga. 5/16 W. 8-1 Athens, Ga. 5/17 W. 8-2 V. S. Floridal Hoover, Ala. 5/20 W. 7-6 V. S. Floridal Hoover, Ala. 5/21 L. 5-10 V. S. Floridal Hoover, Ala. 5/22 W. 8-6 V. S. Floridal Hoover, Ala. 5/23 W. 7-5 Athens, Ga. 6/5 W. 8-1 Athens, Ga. 6/5 W. 8-1 Athens, Ga. 6/6 W. 8-1 Athens, Ga. 6/7 W. 8-2 W. S. Gral Roberts+ Stillwater, Okla. 6/8 W. 8-1 Athens, Ga. 6/9 W. 8-2 V. S. Floridal Hoover, Ala. 5/20 W. 7-6 V. S. Floridal Hoover, Ala. 5/20 W. 7-6 V. S. Floridal Hoover, Ala. 5/21 L. 5-10 V. S. Floridal Hoover, Ala. 5/22 V. 7-6 V. S. Floridal Hoover, Ala. 5/23 W. 7-5 Athens, Ga. 6/7 W. 8-2 V. S. Missouri States Fayetteville 6/7 W. 3-2 W. S. S. John's+ Stillwater, Ok		L, 4 J W 5-2		
4/3 W, 10-7 at Auburn* Auburn, Ala.				
4/4 L, 2-3 at Auburn* Auburn, Ala. 4/5 W, 6-4 at Auburn* Auburn, Ala. 4/7 W, 8-1 Miss. Valley St. Fayetteville 4/8 W, 14-0 Miss. Valley St. Fayetteville 4/10 W, 5-3 Kentucky* Fayetteville 4/11 L, 4-16 Kentucky* Fayetteville 4/12 W, 7-3 Kentucky* Fayetteville 4/14 W, 8-2 Stephen F. Austin Fayetteville 4/18 W, 9-8 at Texas A&M* College Station, Texas 4/19 W, 9-8 at Texas A&M* College Station, Texas 4/24 W, 7-6 Mississispipi State* Fayetteville 4/25 W, 6-1 Mississispipi State* Fayetteville 4/20 W, 5-1 at Alabama* Hoover, Ala. 5/1 W, 8-4 at Alabama* Hoover, Ala. 5/2 W, 4-0 at Creighton Omaha, Neb. 5/10 W, 5-2 Tennessee* Fayetteville 5/10 W, 5-2 Tennessee* Fayetteville 5/10 W, 6-2 at Creighton Omaha, Neb. 5/10 W, 8-1 at Georgia* Athens, Ga.		W. 10-7		
4/7 W, 8-1 Miss. Valley St. Fayetteville 4/8 W, 14-0 Miss. Valley St. Fayetteville 4/10 W, 5-3 Kentucky* Fayetteville 4/11 L, 4-16 Kentucky* Fayetteville 4/12 W, 7-3 Kentucky* Fayetteville 4/12 W, 7-3 Kentucky* Fayetteville 4/12 W, 15-3 Stephen F. Austin Fayetteville 4/18 L, 6-13 at Texas A&M* College Station, Texas 4/18 W, 6-1 Mississispip State* Fayetteville 4/25 W, 6-1 Mississippi State* Fayetteville 4/25 W, 6-1 Mississippi State* Fayetteville 4/25 W, 6-1 Mississippi State* Fayetteville 4/20 W, 5-1 at Alabama* Hoover, Ala. 5/1 W, 8-4 at Alabama* Hoover, Ala. 5/1 W, 6-2 at Creighton Omaha, Neb. 5/12 W, 6-2 at Creighton Omaha, Neb. 5/15 <td></td> <td></td> <td></td> <td></td>				
4/8 W, 14-0 Miss. Valley St. Fayetteville 4/10 W, 5-3 Kentucky* Fayetteville 4/11 L, 4-16 Kentucky* Fayetteville 4/12 W, 7-3 Kentucky* Fayetteville 4/15 W, 15-3 Stephen F. Austin Fayetteville 4/18 W, 9-8 at Texas A&M* College Station, Texas 4/19 W, 8-2 at Texas A&M* College Station, Texas 4/19 W, 8-2 at Texas A&M* College Station, Texas 4/19 W, 7-6 Mississippi State* Fayetteville 4/25 W, 6-1 Mississippi State* Fayetteville 4/20 W, 5-1 at Alabama* Hoover, Ala. 5/1 W, 8-2 at Alabama* Hoover, Ala. 5/2 W, 4-0 at Alabama* Hoover, Ala. 5/1 W, 8-1 at Creighton Omaha, Neb. 5/1 W, 6-2 at Creighton Omaha, Neb. 5/1 W, 6-2 at Creighton Omaha, Neb. 5/1 W, 6-2				Auburn, Ala.
4/10 W, 5-3 Kentucky* Fayetteville 4/11 L, 4-16 Kentucky* Fayetteville 4/12 W, 7-3 Kentucky* Fayetteville 4/12 W, 7-3 Kentucky* Fayetteville 4/14 W, 8-2 Stephen F. Austin Fayetteville 4/18 L, 6-13 at Texas A&M* College Station, Texas 4/19 W, 8-2 at Texas A&M* College Station, Texas 4/29 W, 8-2 at Texas A&M* College Station, Texas 4/25 W, 6-1 Mississippi State* Fayetteville 4/26 L, 1-2 Mississippi State* Fayetteville 4/30 W, 5-1 Mississippi State* Fayetteville 5/1 W, 8-4 at Alabama* Hoover, Ala. 5/2 W, 4-0 at Alabama* Hoover, Ala. 5/10 W, 5-2 Tennessee* Fayetteville 5/12 W, 6-2 at Georgia* Athens, Ga. 5/16 W, 8-1 at Georgia* Athens, Ga. 5/16 W, 8-1				
4/11 L, 4-16 Kentucky* Fayetteville 4/12 W, 7-3 Kentucky* Fayetteville 4/12 W, 7-3 Kentucky* Fayetteville 4/14 W, 8-2 Stephen F. Austin Fayetteville 4/18 L, 6-13 at Texas A&M* College Station, Texas 4/18 W, 9-8 at Texas A&M* College Station, Texas 4/19 W, 8-2 at Texas A&M* College Station, Texas 4/24 W, 7-6 Mississispip State* Fayetteville 4/25 W, 6-1 Mississippi State* Fayetteville 4/20 W, 5-1 at Alabama* Hoover, Ala. 5/1 W, 8-4 at Alabama* Hoover, Ala. 5/2 W, 4-0 at Creighton Omaha, Neb. 5/12 W, 6-2 at Creighton Omaha, Neb. 5/12 W, 6-2 at Creighton Omaha, Neb. 5/16 W, 8-1 at Georgia* Athens, Ga. 5/16 W, 8-1 at Georgia* Athens, Ga. 5/16 W, 8-1				
4/12 W, 7-3 Kentucky* Fayetteville 4/14 W, 8-2 Stephen F. Austin Fayetteville 4/15 W, 15-3 Stephen F. Austin Fayetteville 4/18 L, 6-13 at Texas A&M* College Station, Texas 4/19 W, 9-8 at Texas A&M* College Station, Texas 4/19 W, 8-2 at Texas A&M* College Station, Texas 4/24 W, 7-6 Mississippi State* Fayetteville 4/25 W, 6-1 Mississippi State* Fayetteville 4/26 L, 1-2 Mississippi State* Fayetteville 4/30 W, 5-1 at Alabama* Hoover, Ala. 5/1 W, 8-4 at Alabama* Hoover, Ala. 5/8 L, 4-5 Tennessee* Fayetteville 5/10 W, 5-2 Tennessee* Fayetteville 5/12 W, 6-2 at Georgia* Athens, Ga. 5/15 W, 9-0 at Georgia* Athens, Ga. 5/16 W, 8-1 vs. Floridal Hoover, Ala. 5/20 W, 7				
4/14 W, 8-2 Stephen F. Austin Fayetteville 4/15 W, 15-3 Stephen F. Austin Fayetteville 4/18 L, 6-13 at Texas A&M* College Station, Texas 4/18 W, 9-8 at Texas A&M* College Station, Texas 4/19 W, 8-2 at Texas A&M* College Station, Texas 4/24 W, 7-6 Mississispipi State* Fayetteville 4/25 W, 6-1 Mississippi State* Fayetteville 4/26 L, 1-2 Mississippi State* Fayetteville 5/1 W, 8-1 at Alabama* Hoover, Ala. 5/1 W, 8-1 at Alabama* Hoover, Ala. 5/2 W, 4-0 at Alabama* Hoover, Ala. 5/10 W, 5-2 Tennessee* Fayetteville 5/12 W, 6-2 at Georgia* Athens, Ga. 5/15 W, 9-0 at Georgia* Athens, Ga. 5/16 W, 8-1 at Georgia* Athens, Ga. 5/20 W, 7-6 vs. Florida! Hoover, Ala. 5/20 W				
4/15 W, 15-3 Stephen F, Austin Fayetteville 4/18 L, 6-13 at Texas A&M* College Station, Texas 4/18 W, 9-8 at Texas A&M* College Station, Texas 4/19 W, 8-2 at Texas A&M* College Station, Texas 4/24 W, 7-6 Mississippi State* Fayetteville 4/25 W, 6-1 Mississippi State* Fayetteville 4/26 L, 1-2 Mississippi State* Fayetteville 4/30 W, 5-1 at Alabama* Hoover, Ala. 5/1 W, 8-4 at Alabama* Hoover, Ala. 5/2 W, 4-0 at Creighton Omaha, Neb. 5/10 W, 5-2 Tennessee* Fayetteville 5/12 W, 6-2 at Creighton Omaha, Neb. 5/12 W, 6-2 at Georgia* Athens, Ga. 5/16 W, 8-1 at Georgia* Athens, Ga. 5/16 W, 8-1 at Georgia* Athens, Ga. 5/19 W, 2-1 vs. Florida! Hoover, Ala. 5/20 W, 7-6 </td <td></td> <td></td> <td>Stenhen F Austin</td> <td></td>			Stenhen F Austin	
4/18 L, 6-13 at Texas A&M* College Station, Texas 4/19 W, 9-8 at Texas A&M* College Station, Texas 4/19 W, 8-2 at Texas A&M* College Station, Texas 4/24 W, 7-6 Mississippi State* Fayetteville 4/25 W, 6-1 Mississippi State* Fayetteville 4/26 L, 1-2 Mississippi State* Fayetteville 4/30 W, 5-1 At Alabama* Hoover, Ala. 5/1 W, 8-4 at Alabama* Hoover, Ala. 5/2 W, 4-0 at Alabama* Hoover, Ala. 5/10 W, 5-2 Tennessee* Fayetteville 5/10 W, 5-2 Tennessee* Fayetteville 5/10 W, 5-2 Tennessee* Fayetteville 5/12 W, 6-2 at Georgia* Athens, Ga. 3/16 W, 8-1 at Georgia* Athens, Ga. 4/16 W, 8-1 vs. Floridal Hoover, Ala. 5/20 W, 7-6 vs. Floridal Hoover, Ala. 5/21 L, 5-10 vs. Eol Hoover, Ala. 5/20 W, 8-6 vs. Oral Roberts* Stillwater, Okla.		W. 15-3	Stephen F. Austin	
4/19 W, 8-2 at Texas A&M* College Station, Texas 4/24 4/24 W, 7-6 Mississippi State* Fayetteville 4/25 4/25 W, 6-1 Mississippi State* Fayetteville 4/26 4/26 L, 1-2 Mississippi State* Fayetteville 4/26 4/30 W, 5-1 at Alabama* Hoover, Ala. 5/1 W, 8-4 at Alabama* Hoover, Ala. 5/8 L, 4-5 Tennessee* Fayetteville 5/10 W, 5-2 Tennessee* Fayetteville 5/12 W, 6-2 at Cerojai* Athens, Ga. 5/14 L, 1-10 at Georgia* Athens, Ga. 5/16 W, 8-1 at Georgia* Athens, Ga. 5/19 W, 2-1 vs. Tennessee! Hoover, Ala. 5/20 W, 7-6 vs. Florida! Hoover, Ala. 5/21 L, 5-10 vs. LSU! Hoover, Ala. 5/29 W, 8-6 vs. Oral Roberts* Stillwater, Okla. 5/30 W, 7-5 at Oklahoma State* Stillwater, Okla. <		L, 6-13		
4/24 W, 7-6 Mississippi State* Fayetteville 4/25 W, 6-1 Mississippi State* Fayetteville 4/26 L, 1-2 Mississippi State* Fayetteville 4/30 W, 5-1 Mississippi State* Fayetteville 5/1 W, 8-4 at Alabama* Hoover, Ala. 5/2 W, 4-0 at Alabama* Hoover, Ala. 5/8 L, 4-5 Tennessee* Fayetteville 5/10 W, 5-2 Tennessee* Fayetteville 5/10 W, 6-2 at Georgia* Athens, Ga. 5/14 L, 1-10 at Georgia* Athens, Ga. 5/15 W, 9-0 at Georgia* Athens, Ga. 5/16 W, 8-1 vs. Tennessee! Hoover, Ala. 5/19 W, 2-1 vs. Tennessee! Hoover, Ala. 5/20 W, 7-6 vs. Florida! Hoover, Ala. 5/20 W, 8-6 vs. Oral Roberts* Stillwater, Okla. 5/30 W, 7-5 at Oklahoma State* Stillwater, Okla. 5				
4/25 W, 6-1 Mississippi State* Fayetteville 4/26 L, 1-2 Mississippi State* Fayetteville 4/20 W, 5-1 at Alabama* Hoover, Ala. 5/1 W, 8-4 at Alabama* Hoover, Ala. 5/2 W, 4-0 at Alabama* Hoover, Ala. 5/12 W, 5-1 Tennessee* Fayetteville 5/10 W, 5-2 Tennessee* Fayetteville 5/12 W, 6-2 at Creighton Omaha, Neb. 5/14 L, 1-10 at Georgia* Athens, Ga. 5/16 W, 8-1 at Georgia* Athens, Ga. 5/19 W, 2-1 vs. Tennessee! Hoover, Ala. 5/20 W, 7-6 vs. Florida! Hoover, Ala. 5/21 L, 5-10 vs. Florida! Hoover, Ala. 5/22 L, 0-10 vs. Florida! Hoover, Ala. 5/22 W, 8-6 vs. Oral Roberts+ Stillwater, Okla. 5/29 W, 8-6 vs. St. John's+ Stillwater, Okla. 5/				
4/26 L.1-2 Mississipis Istate* Fayetteville 4/30 W, 5-1 at Alabama* Hoover, Ala. 5/1 W, 8-4 at Alabama* Hoover, Ala. 5/2 W, 4-0 at Alabama* Hoover, Ala. 5/8 L, 4-5 Tennessee* Fayetteville 5/10 W, 5-2 Tennessee* Fayetteville 5/12 W, 6-2 at Creighton Omaha, Neb. 5/14 L, 1-10 at Georgia* Athens, Ga. 5/16 W, 8-1 at Georgia* Athens, Ga. 5/16 W, 8-1 vs. Florida! Hoover, Ala. 5/20 W, 7-6 vs. Florida! Hoover, Ala. 5/21 L, 5-10 vs. LSU! Hoover, Ala. 5/22 L, 0-10 vs. Florida! Hoover, Ala. 5/29 W, 8-6 vs. Oral Roberts* Stillwater, Okla. 5/30 W, 7-5 at Oklahoma State* Stillwater, Okla. 5/31 W, 4-3 vs. St. John's* Stillwater, Okla. 6/5<				
4/30 W, 5-1 at Alabama* Hoover, Ala. 5/1 W, 8-4 at Alabama* Hoover, Ala. 5/2 W, 4-0 at Alabama* Hoover, Ala. 5/8 L, 4-5 Tennessee* Fayetteville 5/10 W, 5-2 Tennessee* Fayetteville 5/10 W, 5-2 at Creighton Omaha, Neb. 5/14 L, 1-10 at Georgia* Athens, Ga. 5/15 W, 9-0 at Georgia* Athens, Ga. 5/16 W, 8-1 at Georgia* Athens, Ga. 5/19 W, 2-1 vs. Tennessee! Hoover, Ala. 5/20 W, 7-6 vs. ISUI! Hoover, Ala. 5/20 W, 7-6 vs. ISUI! Hoover, Ala. 5/20 W, 8-6 vs. Florida! Hoover, Ala. 5/21 L, 5-10 vs. ISU! Hoover, Ala. 5/22 L, 0-10 vs. Florida! Hoover, Ala. 5/23 W, 8-6 vs. Oral Roberts+ Stillwater, Okla. 5/30 W, 7-5 at Oklahoma States 5/31 W, 4-3 vs. St. JohnS+ Stillwater, Okla. 5/31 W, 4-3 vs. St. JohnS+ Stillwater, Okla. 6/5 W, 18-4 Missouri StateS Fayetteville 6/7 W, 3-2 Missouri StateS Fayetteville 6/7 W, 3-2 Wissouri StateS Fayetteville 6/7 W, 3-2 Ws. Virginia# Omaha, Neb. 6/13 L, 3-5 vs. Miamii# Omaha, Neb.				
5/1 W, 8-4 at Alabama* Hoover, Ala. 5/2 W, 4-0 at Alabama* Hoover, Ala. 5/12 W, 4-0 at Alabama* Hoover, Ala. 5/10 W, 5-2 Tennessee* Fayetteville 5/12 W, 6-2 at Creighton Omaha, Neb. 5/15 W, 9-0 at Georgia* Athens, Ga. 5/16 W, 9-0 at Georgia* Athens, Ga. 5/16 W, 8-1 at Georgia* Athens, Ga. 5/19 W, 2-1 vs. Tennessee! Hoover, Ala. 5/20 W, 7-6 vs. Florida! Hoover, Ala. 5/21 L, 5-10 vs. Florida! Hoover, Ala. 5/22 L, 0-10 vs. Florida! Hoover, Ala. 5/20 W, 8-6 vs. Oral Roberts+ Stillwater, Okla. 5/30 W, 7-5 at Oklahoma State+ Stillwater, Okla. 5/31 W, 4-3 vs. St. John's+ Stillwater, Okla. 6/5 W, 18-4 Missouri State\$ Fayetteville 6				
5/2 W, 4-0 at Alabama* Hoover, Ala. 5/8 L, 4-5 Tennessee* Fayetteville 5/10 W, 5-2 Tennessee* Fayetteville 5/12 W, 6-2 at Creighton Omaha, Neb. 5/14 L, 1-10 at Georgia* Athens, Ga. 5/15 W, 9-0 at Georgia* Athens, Ga. 5/16 W, 8-1 at Georgia* Athens, Ga. 5/19 W, 2-1 vs. Tennessee! Hoover, Ala. 5/20 W, 7-6 vs. Florida! Hoover, Ala. 5/21 L, 5-10 vs. LSU! Hoover, Ala. 5/22 W, 8-6 vs. Oral Roberts* Stillwater, Okla. 5/30 W, 7-5 at Oklahoma State* Stillwater, Okla. 5/31 W, 4-3 vs. St. John's* Stillwater, Okla. 6/5 W, 18-4 Missouri State's Fayetteville 6/6 L, 1-3 Missouri State's Fayetteville 6/13 L, 3-4 vs. Virginia# Omaha, Neb.				
5/8 L, 4-5 Tennessee* Fayetteville 5/10 W, 5-2 Tennessee* Fayetteville 5/12 W, 6-2 at Creighton Omaha, Neb. 5/12 L, 1-10 at Georgia* Athens, Ga. 5/15 W, 9-0 at Georgia* Athens, Ga. 5/16 W, 8-1 at Georgia* Athens, Ga. 5/10 W, 2-1 vs. Tennessee! Hoover, Ala. 5/20 W, 7-6 vs. Florida! Hoover, Ala. 5/21 L, 5-10 vs. Florida! Hoover, Ala. 5/22 W, 8-6 vs. Oral Roberts+ Stillwater, Okla. 5/29 W, 8-6 vs. St. John's+ Stillwater, Okla. 5/30 W, 7-5 at Oklahoma States Stillwater, Okla. 5/31 W, 4-3 ws. St. John's+ Stillwater, Okla. 6/5 W, 18-4 Missouri State's Fayetteville 6/6 L, 1-3 Missouri State's Fayetteville 6/13 L, 3-5 vs. Virginia# Omaha, Neb.				
5/12 W, 6-2 at Creighton Omäha, Neb. 5/14 L, 1-10 at Georgia* Athens, Ga. 5/15 W, 9-0 at Georgia* Athens, Ga. 5/16 W, 8-1 at Georgia* Athens, Ga. 5/19 W, 2-1 vs. Tennesseel Hoover, Ala. 5/20 W, 7-6 vs. Florida! Hoover, Ala. 5/21 L, 5-10 vs. LSU! Hoover, Ala. 5/22 L, 0-10 vs. Florida! Hoover, Ala. 5/29 W, 8-6 vs. Oral Roberts* Stillwater, Okla. 5/30 W, 7-5 at Oklahoma State* Stillwater, Okla. 6/5 W, 18-4 Missouri State\$ Fayetteville 6/6 L, 1-3 Missouri State\$ Fayetteville 6/7 W, 3-2 Missouri State\$ Fayetteville 6/13 L, 3-5 vs. Virginia# Omäha, Neb.				
5/14 L,1-10 at Georgia* Athens, Ga. 5/15 W, 9-0 at Georgia* Athens, Ga. 5/16 W, 9-1 at Georgia* Athens, Ga. 5/19 W, 2-1 vs. Tennesseel Hoover, Ala. 5/20 W, 7-6 vs. Floridal Hoover, Ala. 5/21 L, 5-10 vs. ISUI Hoover, Ala. 5/22 L, 0-10 vs. Oral Roberts+ Stillwater, Okla. 5/30 W, 7-5 at Oklahoma States Stillwater, Okla. 5/31 W, 4-3 vs. St. John's+ Stillwater, Okla. 6/5 W, 18-4 Missouri StateS Fayetteville 6/6 L, 1-3 Missouri StateS Fayetteville 6/7 W, 3-2 Missouri StateS Fayetteville 6/13 L, 3-5 vs. Virginia# Omaha, Neb.			Tennessee*	Fayetteville
5/15 W, 9-0 at Georgia* Athens, Ga. 5/16 W, 8-1 at Georgia* Athens, Ga. 5/19 W, 2-1 vs. Tennesseel Hoover, Ala. 5/20 W, 7-6 vs. Floridal Hoover, Ala. 5/21 L, 5-10 vs. EU! Hoover, Ala. 5/22 L, 0-10 vs. Floridal Hoover, Ala. 5/29 W, 8-6 vs. Oral Roberts* Stillwater, Okla. 5/30 W, 7-5 at Oklahoma State* Stillwater, Okla. 5/31 W, 4-3 vs. St. John's* Stillwater, Okla. 6/5 W, 18-4 Missouri State's Fayetteville 6/6 L, 1-3 Missouri State's Fayetteville 6/7 W, 3-2 Missouri State's Fayetteville 6/13 L, 3-5 vs. Virginia# Omaha, Neb. 6/15 L, 3-4 vs. Miamit# Omaha, Neb.				
5/16 W, 8-1 at Georgia* Athens, Ga. 5/19 W, 2-1 vs. Tennessee! Hoover, Ala. 5/20 W, 7-6 vs. Florida! Hoover, Ala. 5/21 L, 5-10 vs. LSU! Hoover, Ala. 5/22 L, 0-10 vs. Florida! Hoover, Ala. 5/30 W, 7-5 at Oklahoma State+ Stillwater, Okla. 5/31 W, 4-3 vs. St. John's+ Stillwater, Okla. 6/5 W, 18-4 Missouri State\$ Fayetteville 6/6 L, 1-3 Missouri State\$ Fayetteville 6/1 W, 3-2 Missouri State\$ Fayetteville 6/13 L, 3-5 vs. Virginia# Omaha, Neb.				
5/19 W, 2-1 vs. Tennéssee! Hoover, Ala. 5/20 W, 7-6 vs. Florida! Hoover, Ala. 5/21 L, 5-10 vs. ISU! Hoover, Ala. 5/22 L, 0-10 vs. Florida! Hoover, Ala. 5/29 W, 8-6 vs. Oral Roberts+ Stillwater, Okla. 5/30 W, 7-5 at Oklahoma States Stillwater, Okla. 5/31 W, 4-3 vs. St. John's+ Stillwater, Okla. 6/5 W, 18-4 Missouri State\$ Fayetteville 6/6 L, 1-3 Missouri State\$ Fayetteville 6/7 W, 3-2 Missouri State\$ Fayetteville 6/13 L, 3-5 vs. Virginia# Omaha, Neb. 6/15 L, 3-4 vs. Miamii# Omaha, Neb.				
5/20 W, 7-6 vs. Floridal Hoover, Ala. 5/21 L, 5-10 vs. LSU! Hoover, Ala. 5/22 L, 0-10 vs. Florida! Hoover, Ala. 5/29 W, 8-6 vs. Oral Roberts+ Stillwater, Okla. 5/30 W, 7-5 at Oklahoma State+ Stillwater, Okla. 5/31 W, 4-3 vs. St. John's+ Stillwater, Okla. 6/5 W, 18-4 Missouri StateS Fayetteville 6/6 L, 1-3 Missouri StateS Fayetteville 6/7 W, 3-2 Missouri StateS Fayetteville 6/13 L, 3-5 vs. Virginia# Omaha, Neb. 6/15 L, 3-4 vs. Miamit# Omaha, Neb.				
5/21 L, 5-10 vs. LSU! Hoover, Ala. 5/22 L, 0-10 vs. Florida! Hoover, Ala. 5/29 W, 8-6 vs. Oral Roberts+ Stillwater, Okla. 5/30 W, 7-5 at Oklahoma State+ Stillwater, Okla. 5/31 W, 4-3 vs. St. John's+ Stillwater, Okla. 6/5 W, 18-4 Missouri StateS Fayetteville 6/6 L, 1-3 Missouri StateS Fayetteville 6/7 W, 3-2 Missouri StateS Fayetteville 6/13 L, 3-5 vs. Virginia# Omaha, Neb. 6/15 L, 3-4 vs. Miamil# Omaha, Neb.				
5/22 L, 0-10 vs. Floridal Hoover, Ala. 5/29 W, 8-6 vs. Oral Roberts+ Stillwater, Okla. 5/30 W, 7-5 at Oklahoma States Stillwater, Okla. 5/31 W, 4-3 vs. St. John's+ Stillwater, Okla. 6/5 W, 18-4 Missouri StateS Fayetteville 6/6 L, 1-3 Missouri StateS Fayetteville 6/7 W, 3-2 Missouri StateS Fayetteville 6/13 L, 3-5 vs. Virginia# Omaha, Neb. 6/15 L, 3-4 vs. Miamii# Omaha, Neb.				
5/29 W, 8-6 vs. Oral Roberts+ Stillwater, Okla. 5/30 W, 7-5 at Oklahoma State+ Stillwater, Okla. 5/31 W, 4-3 vs. St. John's+ Stillwater, Okla. 6/5 W, 18-4 Missouri StateS Fayetteville 6/6 L, 1-3 Missouri StateS Fayetteville 6/7 W, 3-2 Missouri StateS Fayetteville 6/13 L, 3-5 vs. Virginia# Omaha, Neb. 6/15 L, 3-4 vs. Miamii# Omaha, Neb.				
5/30 W, 7-5 at Oklahoma State+ Stillwater, Okla. 5/31 W, 4-3 vs. St. John's+ Stillwater, Okla. 6/5 W, 18-4 Missouri StateS Fayetteville 6/6 L, 1-3 Missouri StateS Fayetteville 6/7 W, 3-2 Missouri StateS Fayetteville 6/13 L, 3-5 vs. Virginia# Omaha, Neb. 6/15 L, 3-4 vs. Miamii# Omaha, Neb.				
5/31 W, 4-3 vs. St. John's+ Stillwater, Okla. 6/5 W, 18-4 Missouri StateS Fayetteville 6/6 L, 1-3 Missouri StateS Fayetteville 6/7 W, 3-2 Missouri StateS Fayetteville 6/13 L, 3-5 vs. Virginia# Omaha, Neb. 6/15 L, 3-4 vs. Miamii# Omaha, Neb.	5/30	W, 7-5		Stillwater, Okla.
6/6 L, 1-3 Missouri State\$ Fayetteville 6/7 W, 3-2 Missouri State\$ Fayetteville 6/13 L, 3-5 vs. Virginia# Omaha, Neb. 6/15 L, 3-4 vs. Miami# Omaha, Neb.		W, 4-3		Stillwater, Okla.
6/7 W, 3-2 Missouri State\$ Fayetteville 6/13 L, 3-5 vs. Virginia# Omaha, Neb. 6/15 L, 3-4 vs. Miami# Omaha, Neb.				
6/13 L, 3-5 vs. Virginia# Omaha, Neb. 6/15 L, 3-4 vs. Miami# Omaha, Neb.				
6/15 L, 3-4 vs. Miami# Omaha, Neb.				
				Omana, Neb.

- * SEC Game
- *- Stc Game
 % Game played at Dickey-Stephens Park
 ! SEC Tournament
 + NCAA Stillwater Regional
 \$ NCAA Fayetteville Super Regional
 # College World Series

2016 (26-29; 7-23 7th SEC West) Dave Van Horn

)ate	Result	Opponent	Location
/19	W, 6-1	Central Michigan	Fayetteville
/20	W, 4-3	Central Michigan	Fayetteville
/21	W, 9-4 (8)	Central Michigan	Fayetteville
/23	W, 21-4	Mississippi Valley St	
/24	W, 20-0	Mississippi Valley St	
/26	W, 5-2	vs. Rice^	Houston, Texas
/27	W, 12-3	vs. Houston^	Houston, Texas
/28	W, 10-6	vs. Texas Tech^	Houston, Texas
/2	L, 2-3	Louisiana Tech	Fayetteville
/4	W, 5-2	Eastern Illinois	Fayetteville
/5	L, 8-10 (12)	Eastern Illinois	Fayetteville
/6	W, 3-2	Eastern Illinois	Fayetteville
/9	L, 10-15	Gonzaga	Fayetteville
/11	W, 3-2 (10)	Western Illinois	Fayetteville
/12	W, 9-3	Western Illinois	Fayetteville
/13	W, 3-0	Western Illinois	Fayetteville
/15	W, 14-4	Grambling State	Fayetteville
/16	W, 3-2	Grambling State	Fayetteville
/18	L, 6-10	at South Carolina*	Columbia, S.C.
/19	L, 2-6	at South Carolina*	Columbia, S.C.
/20	L, 6-8	at South Carolina*	Columbia, S.C.
/25	W, 3-2	Auburn*	Fayetteville
/26	W, 14-7	Auburn*	Fayetteville
/27	W, 3-1	Auburn*	Fayetteville
/29	L, 4-5	at Oklahoma State	Stillwater, Okla.
/1	W, 7-6	Missouri*	Fayetteville
/2	L, 5-8	Missouri*	Fayetteville
/3	L, 1-10	Missouri*	Fayetteville
/6	W, 12-4	at Memphis\$	Memphis, Tenn.
/8	L, 3-7	at Ole Miss*	Oxford, Miss.
/9	L, 9-14	at Ole Miss*	Oxford, Miss.
/10	L, 7-8	at Ole Miss*	Oxford, Miss.
/12	W, 3-1	ULM% N	I. Little Rock, Ark.
/14	L, 8-12	Florida*	Fayetteville
/15	L, 2-9	Florida*	Fayetteville
/16	L, 2-8	Florida*	Fayetteville
/19	W, 6-2	Creighton	Fayetteville
/22	W, 1-0 (10)	at Kentucky*	Lexington, Ky.
/23	W, 2-0 (7)	at Kentucky*	Lexington, Ky.
/23	L, 4-5 (7)	at Kentucky*	Lexington, Ky.
/26	W, 7-6	Oklahoma State	Fayetteville
/30	W, 9-5	Texas A&M*	Fayetteville
/30	L, 8-11	Texas A&M*	Fayetteville
/1	L, 2-6	Texas A&M*	Fayetteville
/3	L, 6-14	at Missouri State	Springfield, Mo.
/6	L, 4-5	at LSU*	Baton Rouge, La.
/7	L, 9-10 (10)	at LSU*	Baton Rouge, La.
/8	L, 1-7	at LSU*	Baton Rouge, La.
/13	L, 6-8	Alabama*	Fayetteville
/14	L, 4-10	Alabama*	Fayetteville
/15	L, 4-7	Alabama*	Fayetteville
/17	L, 2-8	Missouri State	Fayetteville
/19	L, 0-7	at Mississippi State	
/20	L, 1-5	at Mississippi State*	
/21	L, 4-9	at Mississippi State*	
		lassic at Minute Maid	

- * SEC Game \$ Game played at AutoZone Park
- % Game played at Dickey-Stephens Park

|| ALL-TIME RESULTS

2017 (45-19; 18-11 2nd SEC West) Dave Van Horn

Date 2/17	Result W 7-0	Opponent Miami (Ohio)	Location Fayetteville
2/18	W, 7-0 W, 5-1	Miami (Ohio)	Fayetteville
2/19	W, 11-1	Miami (Ohio)	Favetteville
2/24	W, 11-8	Bryant	Fayetteville
2/25	W, 13-7	Bryant	Fayetteville
2/26	W, 16-6	Bryant	Fayetteville
2/28	L, 3-4 W, 13-10	at Louisiana Tech	Ruston, La.
3/1		at Louisiana Tech	Ruston, La.
3/3	L, 0-3	vs. Arizona^	Frisco, Texas
3/4	W, 15-5	vs. Nebraska^	Frisco, Texas
3/5 3/7	L, 3-8 W, 12-3	vs. Oklahoma State^ ULM	Frisco, Texas
3/8	W, 12-3 W, 11-2	ULM	Fayetteville Fayetteville
3/10	W, 5-2	Rhode Island	Fayetteville
3/10	W. 3-2	Rhode Island	Favetteville
3/12	L, 0-3	Rhode Island	Fayetteville
3/14	W, 3-2	Alcorn State	Fayetteville
3/15	W, 11-3	Alcorn State	Fayetteville
3/17	W, 3-1	Mississippi State*	Fayetteville
3/18	W, 5-4	Mississippi State*	Fayetteville
3/19	W, 6-1	Mississippi State*	Fayetteville
3/22	W, 5-2	New Orleans	Fayetteville
3/24 3/25	W, 9-2 L, 2-7	at Missouri* at Missouri*	Columbia, Mo. Columbia, Mo.
3/26	W, 9-8	at Missouri*	Columbia, Mo.
3/29	Cancelled	Grambling State	Fayetteville
3/31	W, 7-1	at Alabama*	Tuscaloosa, Ala.
4/1	L, 1-7	at Alabama*	Tuscaloosa, Ala.
4/2	W, 8-5	at Alabama*	Tuscaloosa, Ala.
4/5	W, 11-2	Grand Canyon	Fayetteville
4/5	W, 6-1	Grand Canyon	Fayetteville
4/7	W, 9-3	LSU*	Fayetteville
4/8	L, 8-10	LSU*	Fayetteville
4/9 4/11	L, 0-2 W, 12-4	LSU* at Missouri State	Fayetteville Springfield, Mo.
4/13	W, 12-4 W, 14-4	Georgia*	Fayetteville
4/14	W, 5-4 (10)	Georgia*	Fayetteville
4/15	W, 11-3	Georgia*	Fayetteville
4/18	W, 16-7	Memphis	Fayetteville
4/19	W, 2-0	Memphis\$ N	I. Little Rock, Ark.
4/21	L, 2-15	at Auburn*	Auburn, Ala.
4/22	W, 7-3	at Auburn*	Auburn, Ala.
4/23	L, 6-11	at Auburn*	Auburn, Ala.
4/25 4/27	W, 6-5 L, 1-9	vs. Kansas State% Ole Miss*	Kansas City, Mo. Fayetteville
4/28	L, 1-4	Ole Miss*	Fayetteville
4/28	W. 7-4	Ole Miss*	Fayetteville
5/4	L, 4-5	at Tennessee*	Knoxville, Tenn.
5/6	W, 2-0	at Tennessee*	Knoxville, Tenn.
5/12	W, 4-3	Vanderbilt*	Fayetteville
5/13	L, 2-6	Vanderbilt*	Fayetteville
5/14	W, 7-1	Vanderbilt*	Fayetteville
5/18	W, 6-4 (10)	Texas A&M* Colle	ge Station, Texas ge Station, Texas
5/19	L, 2-5	Texas A&M* Colle	ge Station, Texas
5/20	W, 8-0		ge Station, Texas
5/25 5/25	L, 3-4 W. 12-0 (7)	vs. Mississippi State vs. Auburn&	& Hoover, Ala. Hoover, Ala.
5/26	W, 12 0 (1)	vs. Mississippi State	
5/27	W, 16-0 (7)	vs. Florida&	Hoover, Ala.
5/28	L, 2-4	vs. LSU&	Hoover, Ala.
6/2	W, 3-0	Oral Roberts#	Fayetteville
6/3	L, 4-5	Missouri State#	Fayetteville
6/4	W, 4-3	Oral Roberts#	Fayetteville
6/4	W, 11-10	Missouri State#	Fayetteville
6/5	L, 2-3	Missouri State#	Fayetteville
^ - HIS	sco College Cla	ssic at Dr. Pepper Ballp	агк

- * SEC Game
- % Game played at Kauffman Stadium & SEC Tournament
- # NCAA Fayetteville Regional

2018 (48-21; 18-12 T-1st SEC West) Dave Van Horn

Date	Result	Opponent	Location
2/16	W, 14-2	Bucknell	Fayetteville
2/17	W, 32-4	Bucknell	Fayetteville
2/18	W, 3-1	Bucknell	Fayetteville
2/21	W, 1-0	vs. Arizona@	San Diego, Calif.
2/23	L, 4-3	vs. Cal Poly [^]	San Diego, Calif.
2/24	W, 5-2	at San Diego State*	San Diego, Calif.
2/25	L, 7-6	at San Diego^	San Diego, Calif.
2/28	W, 18-1	Dayton	Fayetteville
3/1	W, 11-0	Dayton	Fayetteville
3/2	W, 4-0	USC	Fayetteville
3/3	L, 3-1	USC	Fayetteville
3/4	W, 7-6 (8)	USC	Fayetteville
3/9	W, 7-2	Kent State	Fayetteville
3/9	L, 10-4	Kent State	Fayetteville
3/11	W, 11-4	Kent State	Fayetteville
3/13	W, 13-4	Texas	Fayetteville
3/14	W, 7-5	Texas	Fayetteville
3/16	W, 9-4	Kentucky*	Fayetteville
3/17	W, 14-2	Kentucky*	Fayetteville
3/17	W, 16-9	Kentucky*	Fayetteville
3/21	L, 6-3	at Charlotte	Charlotte, N.C.
3/23	W, 6-3	at Florida*	Gainesville, Fla.
3/24	L, 17-2	at Florida*	Gainesville, Fla.
3/25	L, 5-4	at Florida*	Gainesville, Fla.
3/27	W, 8-7	at Memphis#	Memphis, Tenn.
3/29	W, 6-4	at Ole Miss*	Oxford, Miss.
3/30	L, 5-4	at Ole Miss*	Oxford, Miss.
3/31	L, 11-10	at Ole Miss*	Oxford, Miss.
4/3	W, 10-9 (10)	ULM	Fayetteville
4/4	W, 4-0	ULM	Fayetteville

4/6	W, 2-1	Auburn*	Fayetteville
4/7	W, 13-2	Auburn*	Fayetteville
4/8	W, 5-4	Auburn*	Fayetteville
4/10	W, 7-6		. Little Rock, Ark.
4/12	L, 3-2	South Carolina*	Fayetteville
4/14	W, 2-0	South Carolina*	Fayetteville
4/14	W, 3-0	South Carolina*	Fayetteville
4/17	W, 11-7	Missouri State	Fayetteville
4/20	L, 6-5	at Mississippi State*	Starkville, Miss.
4/21	L, 5-3	at Mississippi State*	Starkville, Miss.
4/21	L, 7-5	at Mississippi State*	Starkville, Miss.
4/24	W, 5-1	Texas Tech	Fayetteville
4/27	W, 7-3	Alabama*	Fayetteville
4/28	W, 7-4	Alabama*	Fayetteville
4/29	W, 9-7	Alabama*	Fayetteville
5/4	W, 5-4	at LSU*	Baton Rouge, La.
5/5	L, 6-4	at LSU*	Baton Rouge ,La.
5/6	L, 7-5	at LSU*	Baton Rouge, La.
5/11	W, 9-3	Texas A&M*	Fayetteville
5/12	W, 3-1	Texas A&M*	Fayetteville
5/13	W, 6-3	Texas A&M*	Fayetteville
5/17	W, 8-6	at Georgia*	Athens, Ga.
5/18	L, 8-7 (10)	at Georgia*	Athens, Ga.
5/19	L, 3-2	at Georgia*	Athens, Ga.
5/23	W, 13-8	vs. South Carolina\$	Hoover, Ala.
5/25	W, 8-2	vs. Florida\$	Hoover, Ala.
5/26	L, 2-1	vs. LSU\$	Hoover, Ala.
6/1	W, 10-2	Oral Roberts!	Fayetteville
6/2	W, 10-2	Southern Miss!	Fayetteville
6/3	W, 4-3	Dallas Baptist!	Fayetteville
6/9	W. 9-3	South Carolina+	Fayetteville
6/10	L, 8-5	South Carolina+	Fayetteville
6/11	W, 14-4	South Carolina+	Fayetteville
6/17	W. 11-5	vs. Texas%	Omaha, Neb.
6/20	W, 7-4	vs. Texas Tech%	Omaha, Neb.
6/22	W. 5-2	vs. Florida%	Omaha, Neb.
6/26	W. 4-1	vs. Oregon State%	Omaha, Neb.
6/27	L, 5-3	vs. Oregon State%	Omaha, Neb.
6/28	L, 5-0	vs. Oregon State%	Omaha, Neb.
		Tony Curunn Stadium (S:	

- @ Game played at Tony Gwynn Stadium (San Diego, Calif.)
 ^ Tony Gwynn Legacy Tournament (San Diego, Calif.)
 * SEC Game
- # Game played at AutoZone Park (Memphis, Tenn.) & Game played at Dickey-Stephens Park (NLR, Ark.) \$ SEC Tournament (Hoover, Ala.)

- ! NCAA Fayetteville Regional + NCAA Fayetteville Super Regional % College World Series

Date Result 2/16 W, 15-7

2019 (46-20; 20-10 T-1st SEC West) Dave Van Horn

Opponent Eastern Illinois-1

Location Fayetteville

2/10	W, IJ I	Lasterii illillois i	rayetteville
2/16	W, 12-3	Eastern Illinois-2	Fayetteville
2/17	W, 3-2	Eastern Illinois	Fayetteville
2/21	W, 6-3	at USC	Los Angeles, Calif.
2/22	W, 8-6	at USC	Los Angeles, Calif.
2/23	L, 6-4 (10)	at USC	Los Angeles, Calif.
2/27	W, 10-3	Memphis	Fayetteville
3/1	W, 3-1	Stony Brook-1	Fayetteville
3/1	W. 4-3	Stony Brook-2	Fayetteville
3/2	W, 15-7	Stony Brook	Fayetteville
3/6	W. 9-2	Charlotte	Fayetteville
3/8	W, 4-2	Louisiana Tech	Fayetteville
3/9	L. 12-7	Louisiana Tech	Fayetteville
3/10	W. 11-0	Louisiana Tech	Fayetteville
3/12	W, 8-0	Western Illinois	Fayetteville
3/13	W, 11-1 (8)	Western Illinois	Fayetteville
3/15	W. 2-0	Missouri*	Fayetteville
3/16	W, 4-3	Missouri*	Fayetteville
3/17	W, 3-2	Missouri*	Fayetteville
3/19	W. 11-4	at Texas	Austin, Texas
3/20	L, 7-6	at Texas	Austin, Texas
3/22	W, 12-3	at Alabama*	Tuscaloosa, Ala.
3/23	w, 12-3 L. 10-0	at Alabama*	
			Tuscaloosa, Ala.
3/24	W, 10-2	at Alabama*	Tuscaloosa, Ala.
3/26	W, 8-2	at Missouri State	Sprinfield, Mo.
3/29	W, 5-3	Ole Miss*	Fayetteville
3/30	L, 4-3	Ole Miss*	Fayetteville
3/31	L, 10-5	Ole Miss*	Fayetteville
4/2	L, 17-7	Little Rock	Fayetteville
4/5	L, 6-3	at Auburn-1*	Auburn, Ala.
4/5	W, 9-6 (15)	at Auburn-2*	Auburn, Ala.
4/6	W, 8-0	at Auburn*	Auburn, Ala.
4/9	W, 15-8	Oral Roberts	Fayetteville
4/12	L, 3-2	at Vanderbilt*	Nashville, Tenn.
4/13	L, 12-2	at Vanderbilt*	Nashville, Tenn.
4/14	W, 14-12	at Vanderbilt*	Nashville, Tenn.
4/16	W, 16-4 (7)	Arkansas-Pine Bluf	
4/18	W, 5-3	Mississippi State*	Fayetteville
4/19	W, 12-5	Mississippi State*	Fayetteville
4/20	W, 10-2	Mississippi State*	Fayetteville
4/23	W, 19-2 (8)	Northwestern State	e Fayetteville
4/24	L, 10-7	Northwestern State	e Fayetteville
4/26	W, 11-9	Tennessee*	Fayetteville
4/27	W, 15-3	Tennessee*	Fayetteville
4/28	W, 4-3 (10)	Tennessee*	Fayetteville
4/30	W, 17-3	Grambling State	Fayetteville
5/3	W, 5-2	at Kentucky*	Lexington, Ky.
5/5	W, 9-1 (7)	at Kentucky-1*	Lexington, Ky.
5/5	L, 4-3 (7)	at Kentucky-2*	Lexington, Ky.
5/9	W, 14-4	LSU*	Fayetteville
5/10	W, 11-6	LSU*	Fayetteville
5/11	L, 3-2	LSU*	Fayetteville
5/16	W, 7-3		lege Station, Texas
5/17	L, 6-2		lege Station, Texas
5/18	L, 6-1		lege Station, Texas
5/22	W, 5-3	vs. Ole Miss\$	Hoover, Ala.
5/23	L, 3-1	vs. Georgia\$	Hoover, Ala.
JILJ	L, J I	vs. seei giuş	Hoover, Ala.



In one of the wildest and most memorable games in Razorback history, Arkansas was on the brink of elimination in the 2017 NCAA Fayetteville Regional against Missouri State. After enduring a 9 p.m. start and multiple rain delays, the Hogs and Bears played into the wee hours of the morning, finishing well after 3 a.m. Junior Jared Gates' go-ahead home run in eighth inning was enough to force a regional-deciding game, which was played later that day.

5/24	L, 3-2	vs. Ole Miss\$	Hoover, Ala.
5/31	W, 11-5	Central Connecticut St.!	Fayetteville
6/1	W, 3-1	TCU!	Fayetteville
6/2	W, 6-0	TCU!	Fayetteville
6/8	W, 11-2	Ole Miss+	Fayetteville
6/9	L, 13-5	Ole Miss+	Fayetteville
6/10	W, 14-1	Ole Miss+	Fayetteville
6/15	L, 1-0	Florida State%	Omaha, Neb.
6/17	L, 5-4	Texas Tech%	Omaha, Neb.
* - SEC	Game		

- Sec Gallie S SEC Tournament (Hoover, Ala.) ! NCAA Fayetteville Regional + NCAA Fayetteville Super Regional % College World Series

2020 (11-5; 0-0 SEC) Dave Van Horn

Date	Result	Opponent	Location
2/14	W, 5-1	Eastern Illinois	Fayetteville
2/15	W, 10-1	Eastern Illinois	Fayetteville
2/16	W, 12-3	Eastern Illinois	Fayetteville
2/20	W, 7-5	Gonzaga	Fayetteville
2/21	W, 9-3	Gonzaga	Fayetteville
2/22	W, 5-0	Gonzaga	Fayetteville
2/23	W, 9-5	Gonzaga	Fayetteville
2/28	L, 6-3	vs. Oklahoma^	Houston, Texas
2/29	L, 8-7	vs. Texas^	Houston, Texas
3/1	L, 3-2	vs. Baylor^	Houston, Texas
3/3	L, 8-7	Illinois State	Fayetteville
3/6	L, 13-6	South Alabama	Fayetteville
3/7	W, 15-2	South Alabama	Fayetteville
3/8	W, 5-3	South Alabama	Fayetteville
3/10	W, 6-1	Grand Canyon	Fayetteville
3/11	W, 10-9	Grand Canyon	Fayetteville
		lassic at Minute Maid Pa	
NOTE:	Season suspen	ded due to COVID-19 pai	ndemic



| | MEDIA INFORMATION

GAME CREDENTIALS

Members of the media should contact Oliver Grigg to request individual game credentials for Razorback home games. However, due to the ongoing pandemic media capacity for the 2021 season will be severly limited. Credential requests should be made no later than noon (CT) the day before the scheduled contest and should be directed by e-mail to Oliver Grigg. Credential requests for away games should be made to the communications contact of the home team. Only fully accredited personnel directly involved in the coverage of the game will be admitted. Credentials are non-transferable.

INTERVIEW POLICIES

Please direct all requests for interviews with coaches and players to Oliver Grigg. For home SEC weekends, Coach Dave Van Horn will hold his weekly press conference via Zoom on Thursday with players and assistant coaches available prior to Van Horn. On road SEC weekends, Coach Van Horn will hold his weekly press conference via Zoom on Wednesday with players and assistant coaches available prior to Wednesday's practice. Players are not available for interviews on game days, except for post-game interviews. Post-game press conferences will be held via Zoom. Coach Van Horn and two or three Razorback student-athletes will address the media. The Arkansas clubhouse is off limits to the media at all times.

E-MAIL UPDATES

Members of the media may request to be added to the Arkansas communications baseball e-mail group. Subscribers will receive game notes, game stories and other information. To subscribe, send a request to Oliver Grigg. Please identify yourself and your organization in your request as this service is only available to members of the media.

GAMEDAY MEDIA SERVICES

The Arkansas communications staff provides scorecards, rosters, updated statistics and results for each team. During the 2021 season only scorecards will be printed for the media, all other information will only be available digitally. Box scores, play-by-play and any postgame notes are disseminated approximately 10 minutes after the conclusion of the game. An Associated Press-style game story is also produced by the communications office. Members of the media may request these stories be sent to their organization via e-mail by contacting a member of the communications office.

WIRELESS INTERNET

The Baum-Walker Stadium press box is equipped with wireless internet for use by the media. Media members should log on to the #RazorbackWIFI network by entering in your email to the login portal.



Oliver Grigg (Tulane, 2017)

Assistant Director of Communications

ARKANSAS ATHLETIC COMMUNICATIONS

The University of Arkansas athletic communications office is located on the second floor of the Broyles Athletic Center on North Razorback Road with office hours from 8 a.m. to 5 p.m., Monday through Friday. You can often reach us after hours by phone, but if not, please leave a message on our voice mail system.

Office: 479-575-2751 | Fax: 479-575-7481 | Press Box: 479-575-6622

Mailing Address University of Arkansas Razorbacks Communications Broyles Athletic Center 350 N Razorback Road Fayetteville AR 72701

GAMEDAY LIVE STATS

Live in-game stats will be provided at http://arkansas.statbroadcast.com.

FACILITIES/PARKING

The Arkansas baseball team conducts all games at Baum-Walker Stadium at George Cole Field. Baum-Walker Stadium is located just off Razorback Road south of Martin Luther King, Jr., Boulevard. There is space for media parking on game day. Only cars with a parking credential will be allowed access to the parking lot.

PHOTOGRAPHERS

No cameras are allowed on the Baum-Walker Stadium playing surface during games. Photographers will be assigned shooting locations by the Arkansas communications staff this season.



RAZORBACK SPORTS PROPERTIES ||





For the 30th consecutive season, every pitch of the Arkansas baseball season can be heard on the Razorback Sports Network from IMG College. The network spans the state of Arkansas and can also be heard in neighboring states as well as across the globe via the internet.

The Razorback Baseball Radio Network is one of the largest collegiate baseball radio networks in the nation. With more than 10 affiliates, Razorback baseball games are never more than a dial away no matter where an Arkansas fan resides.

Phil Elson begins his seventh season as the play-by-play announcer for the Razorbacks. Named the 2009 and 2018 Arkansas Sportscaster of the Year, Elson has 19 years of professional baseball broadcasting experience, including 14 seasons as the Director of Broadcasting and Media Relations for the Arkansas Travelers, the former AA affiliate of the Los Angeles Angels.

Bubba Carpenter begins his fourth season as the radio analyst for the Razorbacks. A three-time All-Southwest Conference player and four-year letterwinner for the Hogs from 1988 to 1991, Carpenter was part of an Arkansas team that reached the 1989 College World Series, and he was a member of three NCAA Tournament teams (1988-90). He is still scattered in the Razorback records book, tied for fourth all-time with 121 walks and tied for 10th with 13 career triples. Carpenter finished his career with a .332 batting average, 195 hits, 141 runs, 10 home runs and 119 RBI.



Phil Elson Play-by-Play



Bubba Carpenter Analyst



David Shoemaker General Manager

2021 RAZORBACK BASEBALL SPORTS NETWORK AFFILIATES

Conway	KASR-FM	92.7
El Dorado	KELD-FM	106.5
Fayetteville	KQSM-FM	92.1
Forrest City	KXJK-AM	950
Forrest City	KXJK-FM	106.5
Fort Smith	KERX-FM	95.3
Little Rock	KABZ-FM	103.7
Marshall	KBCN-FM	104.3
Mena	KTTG-FM	96.3
Rogers	KURM-AM	790
Rogers	KURM-FM	100.3
Stuttgart	KWAK-FM	105.5
Texarkana, Texas	KKTK-AM	1400



| | UNIVERSITY OF ARKANSAS



DR. JOSEPH E. STEINMETZ | CHANCELLOR

Joseph E. Steinmetz became the sixth chancellor of the University of Arkansas on Jan. 1, 2016. As chief executive officer, Dr. Steinmetz oversaw the establishment of the university's 8 Guiding Priorities, which have led to new programs and initiatives like the Advance Arkansas scholarship program to improve access for underrepresented students and the Chancellor's Discovery and Innovation Fund, as well as major investments in research and commercialization. More recently, he announced ten action items that would help distinguish the University as it looked to 2020 and beyond.

During his tenure, the university has received several significant gifts, including a \$120 million gift from the Walton Family Charitable Support Foundation to establish a School of Art, as well as \$194.7 million grant from the same foundation to establish the Institute for Integrative and Innovative Research (I3R). Steinmetz has also led efforts to construct a 71,000 square foot student success center, which is currently under construction in the heart of campus. He continues to meet

with a broad range of stakeholders across the state to advocate for public education and to learn how they can work together for the common goal of strengthening the flagship.

A nationally respected behavioral neuroscientist, Dr. Steinmetz was recognized in 1996 by the National Academy of Sciences for his contributions to the fields of experimental psychology and neuroscience. In 2012 he was named an AAAS Fellow. Prior to his appointment as chancellor, he was Ohio State's chief academic officer. As executive vice president and provost, he oversaw the administration, coordination, and development of all academic functions of the university.

Dr. Steinmetz earned his bachelor's and master's degrees at Central Michigan University and his doctorate at Ohio University. He and his wife, Sandy, have two sons and five grandchildren.



GERALD JORDAN | FACULTY ATHLETICS REPRESENTATIVE

Gerald Jordan, associate professor of journalism, worked 25 years for metropolitan daily newspapers before he joined the U of A faculty. His appointment as the faculty athletics representative marks a return to his start as a student covering the Razorbacks.

As his predecessor, Dr. Sharon Hunt, Jordan is an Arkansas alumnus and he becomes only the fourth U of A faculty member to fill this position. Chancellor Joe Steinmetz appointed Jordan to be the faculty member who certifies the eligibility of student-athletes and will be the university's faculty representative to the NCAA and the Southeastern Conference.

Jordan graduated from the University of Arkansas in 1970 with a degree in journalism, and earned his master's degree in journalism at Northwestern University in 1971. He is a 1982 Nieman Fellow at Harvard University.

Jordan began his career as a sports reporter for The Kansas City Star, where he subsequently wrote editorials and was a TV columnist. He wrote editorials for The Boston Globe. At The Philadelphia Inquirer, Jordan was a reporter, a Washington correspondent and worked as an editor in several departments before joining the journalism faculty. He returned to The Inquirer as an editor for 15 summers. He also worked two summers on News21, a national investigative journalism project at the Walter Cronkite School, Arizona State University.

Jordan has been an innovative teacher, developing the Digital Media Lab, a semester block of journalism courses designed to provide intensive teaching and training for a limited number of students in a realistic multimedia news environment. He also helped create the Lemke Journalism Project, which has brought minority high school students interested in journalism to the university for the past 18 years. He was awarded the 2017 Barry Bingham Sr. Fellowship, presented by the American Society of News Editors. The award is given in recognition of an educator's outstanding efforts to encourage students of color in the field of journalism.

Jordan served as president of the Arkansas Alumni Association Board of Directors, and he is the founding leader of two alumni societies for U of A graduates.

He received the UofA's Silas Hunt Legacy Award in 2010, and a Lifetime Achievement Award from the Northwest Arkansas Martin Luther King Jr. Planning Committee.

He was also the first faculty member to receive the university's national award as Volunteer of the Year.

As the U of A faculty athletics representative Jordan will work closely with the athletics department, be involved with the student-athlete advisory council, in addition to attending SEC and NCAA meetings.

UNIVERSITY OF ARKANSAS LEADERSHIP



The Board of Trustees of the University of Arkansas serve as the institution's governing body. The board is comprised of 10 trustees representing each of the state's four congressional districts. The president is the chief executive officer of the University of Arkansas System and reports to the Board of Trustees. Each campus has a chancellor as its chief executive officer, reporting directly to the president.

Donald R. Bobbitt System President



Joseph E. Steinmetz Chancellor

John Goodson Chairman Texarkana (2021)



Stephen Broughton, M.D. Vice Chairman Pine Bluff (2022)



BOARD OF TRUSTEES

Kelly Eichler Assistant Secretary Little Rock (2026)



Morril Harriman Assistant Secretary Little Rock (2024)

A MESSAGE FROM CHANCELLOR STEINMETZ

Welcome to another exciting season of Razorback baseball. And I do mean season.

Like you, I was sorely disappointed to see last season cut short by the COVID-19 pandemic. Our athletic teams are a source of tremendous pride for the entire Razorback nation, and they remind us of the importance of teamwork, discipline and commitment to a common goal. Nothing brings our campus community, and state, together like Razorback victories. So it was a real blow to our fans, our campus, and especially our student-athletes that their season ended prematurely. They worked hard and put in long hours to earn the right to win as Razorbacks.

We don't anticipate a repeat of last year. With the gradual rollout of a vaccine, we've begun to see the light at the end of the tunnel in terms of the pandemic, though we will continue to have reduced capacity attendance — among other safety protocols in place — until we can be reasonably assured of everyone's safety. At the time of this writing, we feel confident we can have a full season of scheduled games – and maybe even make another run at the College World Series. As usual under Coach Van Horn, this year's team is expected to be among the best in the country.

Finally, it bears mentioning that Razorback Athletics is one of the nation's few financially self-sustaining athletics programs and does not receive state funding or student fees. Your great fan support, combined with the careful management of resources, allows the department to be self-sustaining. In fact, if you look to right field, you'll see the new J.B. and Johnelle Hunt Family Baseball Development Center - a \$27 million facility funded entirely by athletic revenues, gifts and bond proceeds from a bond issue. It's expected to be the best player development facility in the country.

So on behalf of the University of Arkansas, thank you for your ongoing and ardent support through these unusual times. We couldn't do it without you.

Go Hogs and stay safe! Joe Steinmetz Chancellor



C.C. "Cliff" Gibson III Monticello (2023)



Sheffield Nelson Little Rock (2025)



Tommy Boyer Fayetteville (2027)



Steve Cox Jonesboro (2028)



Ed Fryar, PH.D. Rogers (2029)



Ted Dickey Stuttgart/Little Rock (2030)

UNIVERSITY OF ARKANSAS CAMPUS LEADERSHIP FAYETTEVILLE EXECUTIVE COMMITTEE

Joseph E. Steinmetz

Chancellor

Ann Bordelon

Vice Chancellor for Finance & Administration

Laura Jacobs

Associate Vice Chancellor and Chief of Staff

Bill Kincaid

Associate General Counsel

Randy Massanelli

Vice Chancellor for Governmental Relations

Yvette Murphy-Erby

Vice Chancellor for Diversity & Inclusion

Marcia Overby

Associate Vice Chancellor for Administration

Mark Power

Vice Chancellor for University Advancement

Charles Robinson

Interim Provost & Vice Chancellor for Student & Academic Affairs

Todd Shields

Dean of the J. William Fulbright College of Arts & Sciences

David Snow

Interim Vice Chancellor for Economic Development

Daniel Sui

Vice Chancellor for Research & Innovation

Hunter Yurachek

Vice Chancellor for Intercollegiate Athletics

| HUNTER YURACHEK

Entering his third full year as vice chancellor and director of athletics at the University of Arkansas for the 2020-21 season, Hunter Yurachek has made the most of his time since Chancellor Joseph Steinmetz announced him as vice chancellor and director of athletics on Dec. 4, 2017.

Yurachek has implemented a program-wide strategic plan that focused on fostering student-athlete success and centered on achieving the program's mission of building Champions and Razorbacks for Life. Thanks to the dedicated efforts of Razorback student-athletes, coaches, administrators, Razorback Foundation members and fans, results are being realized on and off the field.

Even in an abbreviated 2019-20 competition schedule, Razorback Athletics built an impressive resume, including accomplishing a couple of program milestones. Arkansas won its first NCAA championship in women's cross country and its first SEC title in soccer. In addition, the Razorbacks earned SEC championships in women's cross country and men's and women's indoor track and field. Razorback student-athletes followed suit in the classroom, earning a 3.24 cumulative GPA with 107 student-athletes adding their names to Senior Walk as University of Arkansas graduates. The 3.43 term GPA for the spring semester was a program record and marked the 21st consecutive semester for a department GPA of 3.0 or better.

Razorback Athletics was also at the forefront of several key initiatives in 2019-20. Yurachek was named to the Governor's Economic Recovery Task Force, to help guide state reopening in the wake of COVID-19. Yurachek was also added to the NCAA Football Competition Committee. In October, Nolan Richardson Court was dedicated at Bud Walton Arena. The Eddie Sutton Men's Basketball Practice gymnasium was created at the Basketball Performance Center. Construction continues on a number of facility projects including the J.B. and Johnelle Hunt Family Baseball Development Center, Frank O'Mara Track Performance Center and a renovation of the Randal Tyson Track Center.

In 2018-19, Arkansas finished No. 23 in the Learfield IMG College Directors' Cup, including finishing first among programs with 19 or fewer teams. Arkansas captured two NCAA team championships (women's indoor and outdoor track and field), four SEC team championships (women's cross country, women's indoor and outdoor track and field, men's golf) and four SEC team runner-up finishes (soccer, men's cross country, men's indoor track and field and women's basketball).

In addition, the Razorback Baseball team won a share of the SEC Western Division title and advanced to its second straight College World Series. A total of 14 programs were nationally ranked during 2018-19, including five in the top 10. Arkansas had four NCAA individual and 22 SEC individual champions.

Razorback student-athletes continue to achieve at a high level in the classroom, posting a cumulative GPA of 3.24. The program graduated 98% of student-athletes who exhausted their athletic eligibility.

In 2018-19, Arkansas hosted its first NCAA Men's and Women's Golf Championships at Blessings Golf Club. In addition, Arkansas was home to the 2019 SEC Indoor and Outdoor Track and Field Championships as well as both an NCAA Baseball Regional and Super Regional at Baum-Walker Stadium.

Yurachek launched several initiatives to further engage Arkansas and Razorback fans around the world. In August 2018, as part of the One Razorback campaign, the inaugural One Hog Call event was held in Fayetteville, Little Rock and around the globe. Razorback fans from more than 16 countries and 40 states participated in a simultaneous Hog Call.

Yurachek's first full year in Fayetteville saw tremendous success. Arkansas tied a program record with a No. 16 finish in the 2017-18 Learfield Sports Directors Cup, and first in the nation among schools with 19 or fewer sports.



The Yurachek family (I-r): Brooks, Jennifer, Hunter, Ryan, and Jake.



In 2017-18, Arkansas captured four SEC championships (men's and women's cross country, women's indoor track, women's golf), including the school's first SEC crown in women's golf. The Razorbacks earned three top-five national finishes including national championship runner-up finishes at the 2018 NCAA Women's Indoor Track and Field Championships and the 2018 College World Series. Four Arkansas student-athletes earned individual national championships.

In the 2018 spring semester, Razorback student-athletes earned a record-tying 3.25 GPA and 282 student-athletes secured a spot on the department honor roll. Nearly 125 Razorback student-athletes added their name to Senior Walk as graduates of the University of Arkansas.

Yurachek came to Arkansas from the University of Houston where he served as the vice president for athletics. Prior to Houston, Yurachek served as Director of Athletics at Coastal Carolina University, where Coastal won 29 Big South Conference championships. Yurachek was named Under Armor FCS Athletic Director of the Year in 2014. He has also worked at the University of Akron, the University of Virginia, Western Carolina University, Vanderbilt University and Wake Forest University.

In Yurachek's first two years at Houston, the Cougars' sport programs eclipsed 225 points in the Learfield Directors' Cup in back-to-back years for the first time in department history, securing top-three finishes in The American Athletic Conference both years. The Cougars improved to second in 2016-17 after finishing third in 2015-16. Houston's programs combined for a league-leading five American Conference team championships and 22 American Conference individual titles.

The success was not limited to the field of play, however, as UH student-athletes opened the fall semester with a record 96 student-athletes on the Dean's List. That record was short lived as 109 student-athletes earned Dean's List honors in the spring semester. Houston student-athletes combined for the highest spring GPA (2.95), highest cumulative GPA following a spring semester (2.93) and the highest average hours passed in a spring semester (14.1) in department history.

The 2016-17 year also saw the continuation of an aggressive facilities plan as construction began on the \$60 million renovation of the Fertitta Center, the football indoor practice facility and a baseball player development center and clubhouse with more than \$85 million of projects all privately funded.

In his first year in the role, Houston recorded its highest finish in the Learfield Directors' Cup since 1999-2000 and its second-highest finish in school history with 296.5 points to finish 73rd nationally. The 2015-16 academic year saw the Houston Football program capture The American Athletic Conference Championship and a Chick-fil-A Peach Bowl win over Florida State, the Houston Men's Track & Field program win The American Indoor and Outdoor Championships and the Houston Women's Golf program claim an American Championship in only its second year with a full team. In addition, the Men's Basketball program returned to the NCAA postseason for the 29th time in program history and the Men's Golf program advanced to the NCAA Championships for the third straight year.

All of the athletic achievements occurred while UH student-athletes recorded the second-best fall GPA, 2.91, and second-best spring GPA, 2.87, in athletic department history while placing a record 88 student-athletes on the University's Dean's Honor List in the spring.

Yurachek led the Houston Athletics fundraising charge with a record amount \$5.2 million in private donations to the Athletics general scholarship fund in the 2014-15 fiscal year. Focused on improving the student-athlete experience, Yurachek has also led a department that unveiled the completed Guy V. Lewis Development Center for the Houston Men's and Women's Basketball programs, Carolyn and Ron Yokubaitis Field at Carl Lewis International Track & Field Complex, one of the

HUNTER YURACHEK ||



nation's largest collegiate baseball video boards, a renovated Houston Football locker room and a short game facility for the Houston Men's and Women's Golf programs.

Named by Chancellor Dr. Renu Khator as Chair for a campus-wide steering committee established to oversee the grand opening events for the \$128 million TDECU Stadium, Yurachek assisted in the cultivation, solicitation and securing of a 10-year, \$15 million-naming rights agreement for TDECU Stadium with the per year value ranking in the top ten nationally for collegiate venue naming rights agreements.

Yurachek was instrumental in the national search and hiring of football and men and women's basketball head coaches (Tom Herman, Kelvin Sampson, Ronald Hughey) while overseeing the development and implementation of a \$500,000 remodeling project to the men and women's basketball locker rooms.

He served as liaison with an architectural design firm on the plans for the \$25-million Guy V. Lewis Development Center as well as overseeing the development and implementation of a \$500,000 facility enhancement to the Athletics/Alumni Center, including the addition of Cougar Cafe, a student-athlete nutrition center.

Yurachek came to Houston after serving four years as Director of Athletics at Coastal Carolina University where he oversaw a department featuring 18 men's and women's NCAA Division I sport programs. A testament of his vision, Yurachek was named the 2014 Under Armour FCS Athletic Director of the Year in May of 2014.

Under Yurachek's leadership, the Chanticleers won a total of 29 Big South Championships (both regular season and tournament championships), made 30 NCAA appearances and finished a program-best 79th in the 2012-13 Learfield Director's Cup.

During Yurachek's time of leadership, Coastal hosted an NCAA Baseball Regional; NCAA Baseball Super Regional; NCAA Division I Football championship contests in 2010 and '13; and NCAA Men's Soccer Championship matches in 2011, '12 and '13, as well as winning a competitive bid to host the VisitMyrtleBeach.com Men's and Women's Big South Basketball Championships in 2013, 2014 and 2015, sponsored by the Myrtle Beach Area Chamber of Commerce.

Coastal Carolina student-athletes posted a 3.028 grade point average (GPA) for the fall 2013 semester and saw its overall GPA rise from 3.053 to 3.108. Of the 434 student-athletes, 253 - or 58.3 percent - posted a GPA between 4.0 and 3.0, including 28 who earned President's List (4.0 GPA for the semester) and an additional 117 who earned Dean's List recognition. Further breakdown shows that 125 of the 175 women student-athletes (71.4 percent) posted a GPA between 4.0 and 3.0, while 128 of the 259 men (49.4 percent) accomplished the feat.

In addition, during Yurachek's tenure Coastal Carolina student-athletes earned:

363 All-Big South honors

31 All-Big South Player of the Year honors along with 13 Big South Freshman of the Year honors

28 All-America honors

11 Big South Scholar-Athlete of the Year honors in their respective sports

5 Academic All-America honors

4 national postgraduate scholarships

3 Big South Conference Christenberry Awards for Academic Excellence

With all the success, the Coastal Carolina department operated within a balanced budget during Yurachek's tenure, thanks to his zero-budget initiative and the unprecedented revenues generated since his arrival with his restructuring of the external relations department. In his first year, the department revenue was at \$560,000, including \$316,000 in ticket sales and sponsorships at \$250,000. After the 2012-13 year, revenue came in at \$1.4 million, thanks to \$549,000 in ticket sales and \$600,000 in sponsorships.

Since 2010, the Department of Athletics added women's lacrosse; launched Champions for Life, a life skills enhancement program for student-athletes; signed a five-year \$1.1 million contract with an athletic apparel provider; established the Letterwinners Association; successfully completed NCAA Cycle 3 Recertification; and has been featured on the front page of the sports section of USA Today with the headline reading "Coastal Carolina Piles up Sports Success."

Also, during Yurachek's tenure, several major projects that supported intercollegiate athletics totaling more than \$250 million were included in the University's in ongoing capital improvements across the campus.

The HTC Center opened in 2012 and is the home for Coastal Carolina's men's and women's basketball and women's volleyball programs – as well as the three-year home to the Big South Men's and Women's Basketball Championships. In addition, Adkins Field House, the Boni Belle Baseball/Softball Hitting & Practice Facility, the Will Garland Academic Enhancement Center and the Richard M. Ward MD Sports Performance Center were completed and dedicated while the \$10.2 million Baseball/Softball complex will be completed in 2014. Yurachek also secured a 12-court tennis facility and a student-athlete training table facility.

Prior to his appointment at Coastal Carolina University, Yurachek was executive senior associate athletics director at the University of Akron. He led and managed the Zips' external relations unit, which included marketing and promotions, media relations, ticket operations, development (Z-Fund), video operations and merchandising. In addition, he was the sport administrator for men's basketball, men's golf and women's golf and worked closely with the football program.

Yurachek has also held various athletics administration leadership positions at the University of Virginia, Western Carolina University, Vanderbilt University and Wake Forest University.

He earned his bachelor's degree in business management at Guilford College in 1990, where he was a four-year letter winner in basketball. He earned his master's degree in sports administration from the University of Richmond in 1994.

Born in Richmond, Va., and raised in Charlotte, N.C., Yurachek, and his wife Jennifer have three sons: Ryan, Jake and Brooks. Ryan is a former Marshall University football student-athlete and is a graduate assistant on the Razorback Football staff. Jake is a redshirt-sophomore football student-athlete at the University of Arkansas. Brooks is a sophomore at Fayetteville High School and is a member of the football and boy's basketball teams.







Corey Wood Athletic Trainer



Blaine Kinsley Strength & Conditioning



Kelly Moore Administrative Assistant Camp Coordinator



Zach Barr Video Coordinator



Kevin TrainorSenior Associate AD/
Public Relations
Baseball Administrator



Mark Taylor Equipment



Lauren Lyons Nutritionist



Brock Randels Academics



Roy Jacobson Event Management



Oliver Grigg Communications



Jimmy Sanchez Marketing



A.J. Enloe Graphic Design



ABOUT THE RAZORBACK FOUNDATION

The mission of The Razorback Foundation, Inc., is to support the athletic endeavors of the University of Arkansas Razorbacks. Razorback Athletics is one of a handful of NCAA Division I Athletic Departments in the nation that is financially self-sustaining and requires no UA student fees or taxpayer support.

Razorback Foundation members supply student-athletes with a first-class education and championship-caliber facilities while providing the yearly financial support needed to operate 19 Razorback sport programs.

THE BENEFITS OF BECOMING A MEMBER INCLUDE:

Priority seating

Priority parking

Invitations to special events

15% off at Hog Heaven



Member gifts

Complimentary media guides

IMPACT STUDENT-ATHLETES TODAY!

VALUE OF AN ATHLE	TIC SCHOLARSHIP
Room, Board & Books	\$15,660
Academic & Personal Development	\$6,101
Media & Promotions	\$11,107
Tuition & Fees	\$10,484
Apparel & Equipment	\$9,689
Medical & Sports Performance	\$16,851
ANNUAL TOTAL	\$69,892
(based off 2019-20 school year)	


UNIQUE WAYS TO BECOME A RAZORBACK FOUNDATION MEMBER

Cardinal & White - Cardinal & White is a philanthropic gift fund of the Razorback Foundation to support facility construction and renovations, student-athlete development opportunities, scholarships and other operations of the Athletic Department designed to enhance the student-athlete experience. Gifts (\$25,000 and above) made to Cardinal & White are philanthropic in nature and are not associated with seating or parking benefits. Supporters of Cardinal & White receive a variety of unique experiences.

ONERazorback Fund - You can now become a member of the Razorback Foundation's ONERazorback Fund with a minimum donation of just \$15. This tax-deducible gift will continue to support the Razorback student-athletes and other athletic endeavors. Whether you live in Arkansas, another state or even another country, the goal of the ONERazorback Fund is simple - generate support from EVERY Razorback alumnus, friend, family member and fan who loves the Hogs.

Small Business Member Program - Small Business Member Program is a new and innovative way for small businesses to partner with the Foundation and to support Razorback student-athletes. For just \$100 annually, Small Business Members receive a Razorback Foundation Small Business Member window cling, priority points, a Razorback Foundation membership packet and a business listing on our website for other members to browse.

PROLOGS





BRIAN ANDERSON

JALEN BEEKS

ANDREW BENINTENDI



LOGAN FORSYTHE



DALLAS KEUCHEL



JAMES McCANN




BLAKE PARKER

DREW SMYLY

RYNE STANEK

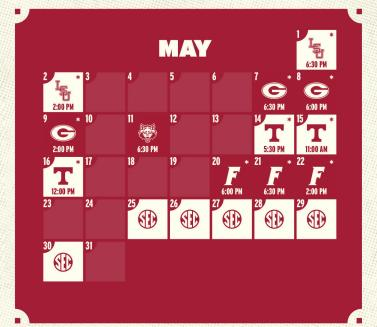
This is BASEBALL

2021 SCHEDULE









ARLINGTON, TX (GLOBE LIFE FIELD) ★ SEC GAME ☐ HOME ■ AWAY REGIONALS | JUNE 4-7, 2021 SUPER REGIONALS | JUNE 11-14, 2021



